

THE CLUB
SPECIAL

COMPENSATED ACOUSTICS

ACOUSTIC COMPEN-SATED SUPERHET

LATEST S.W. NEWS FULL SCHEDULE



Here are the 1941 Crown Trolitul components — improved in performance and in range. All coils, I.F.'s, etc. in the Crown range will in future incorporate Trolitul as a base, because we have definitely proved the superiority of this type of insulation. Read these facts —

The specific gravity of Trolitul is approximately 1.05, so that it will almost float in water, to which, inciden-

tally, it is impervious. Mechanically it is very strong, while electrically its internal and surface resistances are both listed as being infinite. Electric break-down resistance is 50 kilo-volts per millimetre. Thus it is strong, light, an excellent insulator, and is easily moulded, properties that make it ideal for use in radio components. The use of Trolitul also guarantees the highest possible "Q."



AVAILABLE FROM OUR AUTHORISED DISTRIBUTORS

The Australasian

RADIO WORLD

Incorporating the

ALL-WAVE ALL-WORLD DX NEWS

Vol. 5

MARCH, 1941

No. 10

CONTENTS:

CONSTRUCTIONAL —	
The Club Special	5
Acoustic Compensated Superhet	25
GENERAL TECHNICAL —	
Compensated Acoustics	15
Code Practice Oscillator	40
Radio Tools	45
TRADE PARADE —	
Radiola Review	41
New Lines from Levenson's	42
Parts Required?	42
Paramount Review	47
SHORT-WAVE SECTION —	
Review	32
Loggings	34
SPEEDY QUERY SERVICE -	
Answers to Readers' Problems	49

The "Australasian Radio World" is published monthly by A. G. Hull.

Editorial Offices: 117 Reservoir St., Sydney, N.S.W.
Telephone: MA 2455.

Subscription rates: 1/- per copy, 10/6 per year (12 issues), post free to Australia and New Zealand.



BRITANNIC DUAL WAVE UNIT

S FEATURED IN THE

JONMAR KIT

for the

Acoustic Compensated SUPERHET

"Radio World's" latest and greatest triumph was specially designed to incorporate the new Britannic Coils. You can duplicate the superb performance of the original laboratory model if you specify a JONMAR Kitset — featuring the Britannic Dual-wave Unit. JONMAR Kitsets are complete and compact — carefully tested and perfectly matched. You'll have no missits, no missing parts, no worries, with the "Acoustic Compensated Superhet" if you specify a JONMAR Kitset. BK-1. D.W. Unit 27/6

EVERYTHING RADIO AND ELECTRICAL FROM JOHN MARTIN

- RING-GRIP Radio and Electrical Accessories
- CROWN Radio Products
 R.C.S. Radio Products
- EFCO Dials
- AIRZONE Filters
- EMMCO Headphones
- E.T.C. Solar Capacitors
- E.T.C. Yaxley Switches and Potentiometers
- I.R.C. Resistors, metallised and power types
- KEN-RAD "The Fine Valves of Radio"

Rola

The World's Finest Sound Reproducer

Unrivalled for tonal brilliance, efficient performance and dependability, Rola Speakers lead the way with every new development. For the "Acoustic Compensated Superhet" use Rola K12, 52/6, or Rola K12 De-Luxe, 56/-.
For the "Club Special" use Rola K5, 26/3.



For Short-wave and Ultra-short-wave Work, Raymart Geor is universally acclaimed as supreme. Write to John Martin for Price List.

Telegrams: "Jonmar, Sydney"

Telephone: BW 3109 (3 lines)

JOHN MARTINES



RADIO & ELECTRICAL
SUPPLIES

116-118 CLARENCE STREET, SYDNEY

Run like mad to MARTIN DE LAUNAY'S



FOR A BETTER DEAL!

SEE that apparition up top? We call it "BROKEN PROMISES."

Last time it tried to creep into our business, we gave it such a hiding it hasn't shown its face here again. But we hear it is pretty busy elsewhere around town. If "BROKEN PROMISES" is frightening the growth out of YOUR business, call on MARTIN DE LAUNAY'S for help. Enormous stock . . . keen prices . . . good products . . . service as slick as greased lightning — you'd like doing business with this enterprising electrical and rodio supplies organisation. You'll find PLEASURE as well as PROFIT in dealing with —

MARTIN de LAUNAY PTY. LTD.

Cr. DRUITT and CLARENCE STREETS, SYDNEY

M 2691 (5 lines) - - - And at Newcostle and Wallongong

DERSONAL

From the papers we learn of the terrible bombing of London; in the news reels we see the awful destruction of the incendiaries; we get an impression of complete ruin and utter desolation.

But then, we are fortunate enough to get hold of a copy of an English technical radio monthly, such as the "Wireless World", and it all seems so incredible.

We feel that we must pay tribute to this publication, which is maintaining a high standard in spite of the difficulties which abound. That technicians in England should spend their time worrying out the theoretical effects of inverse feedback applications to quiescent push-pull circuits is a certain indication that, in spite of everything, England carries on.

The latest issue of "Wireless World" carries a strong support of advertising, and, strangely enough, little of it deals directly, or even indirectly, with war activity.

Perhaps it carries a lesson to us in Australia.

Australia is playing a big part in this war. Australian troops are participating in spectacular victories abroad. Not so spectacular, but equally effective, is the home effort of the Australian factories, which are really producing war materials.

Not all of us can take an active part in either of these activities, and it is plain that our duty is to conserve the normal business and economic life.

All of which is an introduction to express our policy of maintaining our editorial standard. We are most fortunate in having the fullest support of our advertisers and as you will notice from this issue, there is no shortage of up-and-coming ideas for technical articles. Our only difficulty is in regard to paper supplies. At the worst, a further shortage may mean that copies will be available only to subscribers and those who have placed regular orders. Already about 90 per cent. of our circulation is ordered in this way, and the effect would be merely to eliminate the wastage of copies which have to lie about on counters on the off-chance of meeting the eye of someone interested in technical radio.

Fortunately the "Radio World" has been established for many years and there are few radio enthusiasts who do not appreciate its regular monthly appearance without having to be reminded of the fact.

This statement, by the way, is not a reply to those of our readers who have asked us why we have discontinued our own advertising in "Radio and Hobbies". The position is simply that Associated Newspapers refuse to accept it.

A. G. HULL

The CLUB SPECIAL

Build this dandy short-wave receiver, described in full in this article.

LOSELY associated with the "Australasian Radio World" is the All-wave All-world DX Club, formed several years ago and making steady progress.

From the correspondence received from members, it became very evident that it would be a grand idea to design a special receiver for club members. Running through a few letters we gained the impression that most were interested in short-wave reception, and wanted a quiet little receiver with tons of gain, but a low noise level, rather than anything gigantic in the way of the usual super-powered set.


It was also evident that quite a few members were not in a position to put out a lot of money for a receiver, the purse usually stretching up to about ten pounds, but no further.

At first it seemed pretty hopeless to attempt to develop a receiver which would fill all requirements and yet be available as a kit at a price below a tenner.

Mantel Model Practice

Thinking along the lines of modern midget and mantel model design, we ran over several of the ideas em-bodied in sets of that kind and found that one or two of them were ideally suited for application to the type of set we had in mind.

First big step in the direction of



Above: A chassis photo of the Club Special. Note special diol.

economy is the use of a low-powered comparatively high impedance of the output valve, with its low current drain which permits the use of one of the smallest (and cheapest) types of power transformer. The low-powered output valve is only capable of delivering half a watt of power, as against three watts from the modern "big" receivers, but even this little half-watt provides plenty of signal when it is handled by one of the efficient 5-inch speakers which are now available to suit an output valve of this type. These speakers have input transformers with an effective load of 20,000 ohms, matching the

valve and giving good power transference.

Ways to Economy.

The next big step in the direction of economy was to design the set as a short-wave receiver only, thereby avoiding the use of costly dual-wave coil assemblies. Tuning boxes and brackets for dual-wavers without an r.f. stage are fairly reasonable in price, but when you want the luxury of having an r.f. stage to give you increased range without increased noise level, well, that's where you feel the purse lightened to the tune of an extra pound or two.

But that is not the position with this set.

Left: Another view of this receiver complete in an attractive cabinet. The third knob is for tone control, not shown in the circuit.

Special arrangements have been made with the coil manufacturers to have individual short-wave coils made available as separate units, and at a much cheaper cost. It becomes possible to have the r.f. stage and yet keep the coil cost down to a moderate figure.

Pride in Appearance

Every DX Club member takes a pride in making his receiving station attractive, and so we had to give

(Continued overleaf)



The Australasian Radia Warld, March, 1941

CLUB SPECIAL

(continued)

thought to appearance, firstly, in regard to the cabinet and, secondly, in regard to a suitable dial to show only the short-wave calibrations.

Most enthusiasts have seen photographs of American communications and amateur receivers, and so we modelled our cabinet design along those lines, but with regard to cost, of course. In this matter we were fortunate in having the co-operation of the cabinet designers at the Arcadian factory, where steel chassis and cabinets are stamped out and folded to shape and then finished to taste.

The Cabinet

We think they made a grand job of this cabinet, a low, long affair, shaped to match up with the dial, and snugly rounded off at the corners. The original cabinet, as shown in our photographs, was finished off in a flat duco of battleship grey, which was not only most effective in appearance, but also one of the cheaper types of

Those who are prepared to pay a little more can have a similar cabinet, finished off in a black satin crackle or in a special imitation mahogany



Forget That Soap-box Complex Your "Club Special" will LOOK BETTER

WORK BETTER BE BETTER

on an Arcadian Chassis and in an Arcodion modern steel Cabinet

Leading set manufacturers and Government Departments use Arcadian Chassis and metalwork because they are designed and made by technicians trained in radio as well as steel fabrication.

Build your set on a firm foundation

Us an Arcadian Chassis - there's ane for every circuit

Arcadian Radio Pty. Ltd.

"wood" grain, applied to the steel by | the latest photo-litho process.

We still like the battleship grey!

Dial and Scale

Obtaining a suitable dial was a rather more difficult problem, for the dial people scorned the idea of turning out a special dial for the DX Club, until we had the good fortune to mention the subject to Mr. Cranch, manager of the Crown factory. He

SEE PAGE 11 FOR THE SPECIAL SCALE

pointed out that the Crown dial type ST1 was just the dial, except for the actual scale, but that this could be easily replaced by a suitably printed one which we could publish for the use of all those who wanted it. And that is the scheme worked out, and we feel sure you'll agree that it is just the thing.

All you have to do is to cut out the scale as indicated, punch the screw holes through the paper and then you'll find that it will replace the original scale on the Crown ST1 dial. and give you a dial that you'll be proud to have on your own special

short-wave receiver.

The Circuit

Apart from the use of the lowpowered output valve, the circuit fol-

THE CLUB SPECIAL Ports List

1—Base as specified (Arcadian)
1—Power transformer 40 m.a. type.
1—Coil kit—aerial, R.F. and ascillator—2
1.F.'s (R.C.S., Radiokes, Crown)
1—3-gang (Stromberg-Carlson "H")
1—Dial (Crown S.T.1)
3—Trimmers (R.C.S., Radiokes) RESISTORS:

RESISTORS:
1—50 ahm wire-wound 2-watt (I.R.C.)
1—100 ohm wire-wound 2-watt (I.R.C.)
1—.05 meg. 1-watt carbon (I.R.C.)
1—.1 meg. 1-watt carbon (I.R.C.)
3—1 meg. 1-watt carbon (I.R.C.)
1—22 meg. 1-watt carbon (I.R.C.)
1—2 meg. 1-watt carbon (I.R.C.)

1—.5 meg. potentiometer (I.R.C.) 1—15,000 ohm voltage divider (R.C.S., Radiokes)

CONDENSERS:

2-.0001 mfd. mica (T.C.C.) 1-.0005 mfd. mica (T.C.C.) 1-.002 mfd. micg (T.C.C.)

2-.01 mfd. tubular (T.C.C.) 1-.05 mfd. tubular (T.C.C.)

1—.05 mrd. tubular (T.C.C.)
1—.5 mrd. tubular (T.C.C.)
1—.5 mrd. tubular (T.C.C.)
1—25 mrd. electrolytics, 40v. (T.C.C.)
2—8 mrd. electrolytics, 500v. (T.C.C.)

1-5" 2,500 ohm (Rola, Amplion)

VALVES: 6U7G, 2—6J8G's, 1—6B8G, 1—5Y3G (Mullard, Brimar, Philips, Radiatron) 1---6U7G. SUNDRIES:

Power flex, 4 midget grid clips, 5 ectal sockets, solder lugs, nuts and bolts, diel lights, etc.

back bias and a few other refinements to make reliability and performance a certainty.

There are only a few parts used, and they will be found to fit in readily. as the layout has been arranged to make it easy enough to have all the components fit in position according to the circuit. What we mean is, that if the usual tried and tested style, with you notice on the circuit that there

TO DX

Owing to shortage of paper, we have been forced to discontinue the printing of "Log Sheets."

We have a limited quantity of other DX stationery, and members wishing to obtain some are strongly advised to write as soon os possible. Although paper prices have risen sharply, while stocks last the following stationery is available at the prices shown.

- * REPORT FORMS.—Save time and make sure of supplying all the information required by using these official forms, which identify you with an established DX organisation. Price 1/6 for 50, post free
- * NOTEPAPER.—Headed Club notepoyer for members' correspondence is also available. Price 1/6 for 50 sheets, post free
- * DX CLUB STICKERS.—Enlarged two-colour replicos of the Club badge, in the form of gummed stickers, designed for attaching to envelopes, QSL cords, etc. 5 dozen for 1/6, past free


is a .5 mfd. by-pass condenser on the screen of a certain valve, it will work out that way in practice. You'll find that the condenser can be soldered directly to the screen pin terminal on that valve socket, and so on. It makes for easy wiring and certain satisfaction in final results.

The Valve Line-up

The valve line-up is rather unusual and worthy of a few comments.

We start off with conventional practice, using a 6U7G as r.f. amplifier to get extra gain, more effective selectivity and low noise level. Then we have a 6J8G as converter valve, this valve proving to be one of the most effective converters on shortwaves, and running well within its limits when covering a comparatively narrow band of from 13 to 40 metres. But when we get to the intermediate stage we start the tricks.

The actual intermediate amplifier is the pentode portion of another 6J8G. Primarily designed for use as a frequency converter, the 6J8G has two sets of elements, one set having pentode characteristics, and the other triode characteristics. We use the pentode portion as intermediate amplifier and the triode portion as audio amplifier. Detection and a.v.c. voltages, however, are obtained from the diode plates of the output valve,



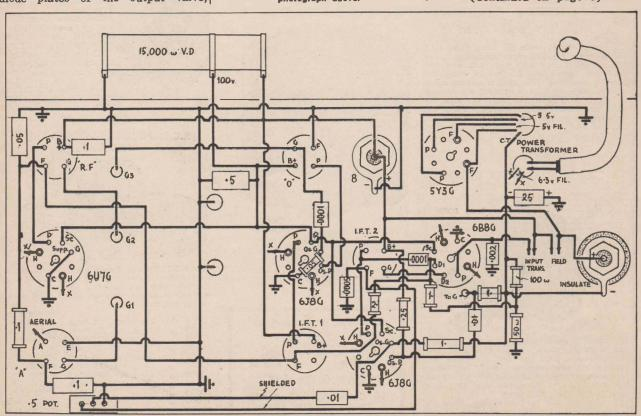
Above: This photograph gives you a good idea of the layout and wiring of this receiver.

which in this set is really a diodepentode type of detector valve being operated as an output valve. When operating in this condition it provides a sensitive output valve, capable of delivering enough power to drive a little five-inch speaker, yet taking such a low high-tension current drain that a very cheap power transformer can be used.

Below: Compare this picture diagram with the photograph above.

By using the two portions of the second 6J8G to handle the signal at i.f. and audio frequency we avoid the likelihood of inter-action between them. Even if a certain amount of coupling finds its way into the circuit, no harm should result. The only precaution necessary is to keep the wiring as short and direct as possible, at the same time adhering strictly to the layout indicated in our photographs and diagrams.

(Continued on page 9)



RCS ROLITUL TROUBLICATED TROUBL

"ACOUSTIC COMPENSATED SUPERHET"

"CLUB SPECIAL"

To duplicate the outstanding performance of the original laboratory model, specify R.C.S. Coil Kit K170. R.C.S. have perfected specially-designed coils for the "Club Speciol"—insulated throughout with Trolitul, designed for easy mounting, the last word in sensitivity and selectivity.

Specify Coil Kit Code K170£1 14 6

R.C.S. KIT DIAL - DA7

The new D.W. Portable Kit Dial, Code DA7, has all parts supplied reody to assemble, and it has a glass scale with both B.C. and S.W. bands clearly marked, finished in white with green background. The special walnut escutehean is easy to fit and requires an aperture of 3" x 3." It is the only portable dial which can be edge-lit. Available for use with "H" type gang condenser on 1600 and 550 k.c. and 13.7 to 40 metres S.W. bands.


Code DA7 Price 9/-

R.C.S. DUAL-WAVE UNIT



Type DW36, as illustrated, consists of Aerial and Oscillator Coils, Wave Change Switch, the necessary B.C. and S.W. Trimmers and Padders mounted together, wired up, ready to assemble in a set utilising 465 k.c. Bands are: S.W., 13.7 to 40 metres, and B.C., 1600 to 550 k.c. For "H" gang.

Code DW36 Price £1/7/6



Code DA-7

Obtainable from your local dealer

R. C. S.
RADIO Pty. Ltd.

50 GLEBE STREET, GLEBE Telephone: MW 2405

R.C.S. PERM. TUNED I.F.'S



The new R.C.S. Permeability tuned Intermediates are wound an special Trolitul formers into which are inserted the adjustable iron cores. These R.C.S. Permeability tuned I.F.'s are the most dependable and efficient intermediates it is possible to produce. They should be used whenever the optimum in results is required.

500	Code				Price
	4	65	k.c.	1.F.'s	
	When	two	1.F./s	are	used:
	IF162	1st	I.F.		13/9
	IF163	2nd	I.F.		13/9
	Whe	n th	ree l	.F.'s	are
			used:		
	IF164	1st	I.F.		13/9

IF154	2nd	I.F.		13/9
IF163	3rd	I.F.		13/9
AIR C	ORE	465	K.C.	I.F.'s
IF107,	1st	I.F.		7/6
IF108,				
AIR				
1 E 68				. 7/6
1E69				

R.C.S. POTENTIOMETERS AND RHEOSTATS



The R.C.S. Volume Controls are the result of improved and new methods of manufacture, together with alterations in design and final testing. Noiseless, they are constructed so as to cut off all volume.

6	ohm	Rheostat	.25 Amp.	Code PT40	Price
	OIIIII	Kilcostat		FITU	2/-
10	"	"	.25 Amp.	PT38	5/-
20	11	"	.25 Amp.	PT39	5/-
30	"	"	.25 Amp.	PT34	5/-
400	"	Potentiom.	50 M/A	PT46	5/-
1000	"	"	35 M/A	PT47	5/-
2500	11	**	30 M/A	PT49	5/-
5000	"	"	30 M/A	PT51	5/-
10000	"	"	20 M/A	PT52	5/-
15000	##	11	20 M/A	PT53	6/6
20000	"	"	15 M/A	PT54	6/9

The "Club Special." owaiting o final laborotory check - over with a latest model Colstan 223A multitester, designed for operation either from the a.c. moins or a six-volt accumulator. Model 223 is for a.c. operation only.



CLUB SPECIAL

(continued)

The Parts

First step in the construction is to get a suitable kit of parts, with particular attention to getting the correct base and coils. The template of the drilling of the original chassis has been supplied to the Arcadian factory and your dealer can easily get you an identical base. This will be a great help to you and will ensure that all the layout is according to design.

With regard to the coils, these are a new line specially designed for the job, and we can only advise you to

coils. They are separate units, and quite cheap. It will be noticed that no padder is required, as a fixed padder is built into the oscillator coil unit.

The Speaker

The speaker required is just an ordinary baby five-inch speaker with a 2,500 ohm field coil, but the input transformer has to have an especially high impedance. About the highest practical impedance is 20,000 ohms, and this should be used.

The Gang Condenser In order to get proper tracking for

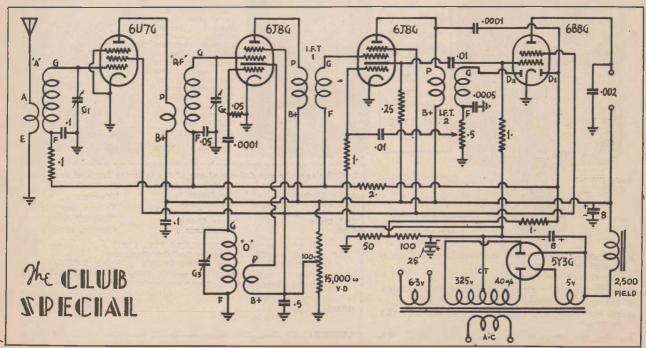
Below: The circuit of "The Club Special."

insist on getting the right type of our special dial scale it is necessary to use a Stromberg-Carlson threegang condenser of the "H" type. Any other type of condenser is sure to make the stations fall out according to the calibrations. With the correct gang, on the other hand, it is a valuable guide to correct alignment to know that with the trimmers properly peaked the stations should be tuned in according to the dial, which was marked on the original actually tuning.

The Trimmers

Small trimmers are necessary for the gang, and these must be most effectively mounted, with a short "re-

(Continued on page 11)



adjoit es

"The Name to Know in Radio"

Guarantees High Fidelity Reception

"Acoustic Compensated Superhet"

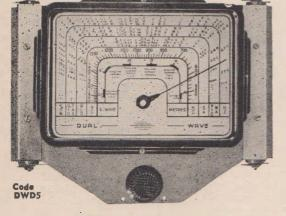
Radiokes steps to the fore with a perfect Coil Kit for the "Acoustic Compensated Superhet! Trolitul throughout ensures num consitivity and selectivity

maximum sensitivity one selectivity.			
Radiokes Coil Kit CK1032	£1	7	6
Permeability I.F.'s for same each		13	9
Radiokes Dial DWD-5	£1	2	6

Radiokes Coil Kit for the "Club Special"


Perfectly made, Radiokes Coil Kit CK1029 will guarantee you the same autstanding results with the "Club Special" as the Editar achieved with the original set. Radiokes Cail Kit CK1029 ... £1 14 6

NEW RADIOKES DUAL-WAVE COIL (below at left). Litz wire windings; lugs already tinned. Short-wave range 16 to 50 metres. B.C. range 1500 to 550 k.c.



NEW RADIOKES DIALS

Radiokes Dials DWD-1, DWD-2, DWD-5, are edge lit and wedge driven, and dial apertures required are 7" x 47/8". DWD-1 Standard D.W., "F" Type Condenser ... 22/6 DWD-2 Communications Dial, "H" Type Condenser ... 22/6 DWD-5 13.7 to 40 metres D.W. Dial, "H" Condenser ... 22/6



RADIOKES "H" TYPE COILS WILL TRACK ONLY WITH RADIOKES "H" TYPE DIALS

Code DWD-7



RADIOKES DIAL DWD-7

- Dial shows broadcast and dual-wave stations clearly marked in white an green.
- This diat can be edge-lit!
- Neatly finished walnut escutcheon of attractive design.
- The aperture required for the diat is 3" x 3."
- For "H" Gang, B.C. 1600 to 550 k.c., and S.W. 13.7 to 40 metres.

Radiokes Dial, Type DWD-7 9/-




NEW RADIOKES INTERMEDIATE TRANSFORMER (at right)

One - piece mechanically sound Trolitul formers and base — the highest standard I.F.'s avoilable. A special feature is the round base suitable for round or square cans.

Type List Price Type Lis core)

I.I.F. (iron core) 11/-(Perm.) .. 13/9



Radiokes	can	give	yo
Audio Tr	ansf	ormei	75
Audio Ci			
Bakelite			
Coils of		types	
Coil Unit	18		
Dials			

I.F. Transformers Line Filters Laminations Midget Condensers Power Chokes Solder Lugs

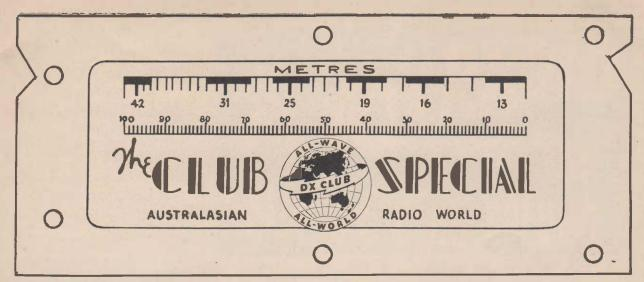
u delivery of any of the following Precision Products— Terminals **Valume Controls** "Trolitul" Mouldings Formers, etc.

RADIO SUPPLIERS PTY. LTD.

Sole Agents for Radiokes Products, Wingello House, Angel Place, Sydney. 'Phone B 4586.

If you have difficulty in obtaining any of these lines, let us have your name and address. Our new Radiokes Leaflet is available post free.

i	NAME:	
	ADDRES	



CLUB SPECIAL.

(continued)

turn" to earth. Any long leads or distributed capacity at this point would throw the tuning out of alignment and upset the dial calibrations, and so the point needs to be watched carefully. For preference the trimmers should be soldered in position to support on their own lugs.

Minor Components

All the minor components should be selected with particular care, as a set of this kind should last a lifetime if the best of components are used. While on this subject we would like to point out that, although short leads are desirable, it is not sound practice to cut the pigtails on resistors and condensers in order to shorten them up too much. Leave the pigtails at least half an inch to an inch long, as otherwise the heat from the soldering iron will stand a chance of melting the internal connections of the condensers, resistors or what have you.

Speaking of heat from the soldering iron again brings up the thought that great care is needed when soldering leads to coil terminals. The terminals are mounted in a trolitul base. This trolitul material is a most efficient substance when it comes to handling radio frequency currents, but when it comes to heat, well, it just melts like butter. This is no drawback if reasonable care is taken, the terminals being first scraped and carefully tinned without too much heat, and then the lead also tinned before the actual connection is attempted.

Should the trolitul become melted, however, the main thing is to avoid jogging the terminal until the trolitul Cut this scale out along the outside line and punch holes as indicated.

has had time to cool down and set again. If the terminal is held steady until the trolitul sets, no harm should result. On the other hand, if the terminal is pulled and pushed about while the trolitul is soft, then there is every chance of breaking off an internal connection.

Such a fault may put the set right out of action and prove quite difficult to trace.

At all times it is a good plan to practice soldering with as little heat as will allow an efficient joint to be

(Continued overleaf)

All-Wave All-World DX Club New Members

	TACA TITETTIDETS
AW646DX	J. Sydney Smith 128 Murriverie Road, North Bondi
647	B. T. Kelly Burrowes Street. Gold Square, Bendigo, Vic.
648	M. Stevens
649	H. S. Phillips 53 Cabramatta Road, Mosman
650	C. Roseler 12 James Street, Cairns, N.Q.
651	K. W. Parker 113 Hampton Street, Hampton, Vic.
652	J. A. Grant C/- Post Office, Dee Why
653	D. L. Dunn 3 Monanore Street, Alphington
654	Roy Hallett 36 Baker Street, Enfield
655	A. T. Johnson 20 Ferguson Street, Maryland, W.A.
656	R. C. Bate Malanda, North Queensland
657	I. D. Revel 5 The Strand, Baywater, W.A.
658	C. Reese Green Gables, Appel Street, Brisbane South
659	D. L. Overdeu Donnybrook, W.A.
660	R. F. Hambridge "Oakleigh," Yerrinbool, N.S.W.
661	L. G. McPherson 801 Sebastopol Street, Ballarat, Vic.
662	W. Chadwick Farrawonga, Yerrinbool, N.S.W.
663	A. T. Craig Nawar, Perak, Federal Malay States
664	L. Suleau
665	R. S. Young 9 Hill Street, Campsie, N.S.W.
666	J. Cottee
667	D. R. Garrett Mocultra, S.A.
668	Selwyn Handcock Port Hacking Road, Sylvania
669	H. A. Angee "Continental House," Hepburn Springs, Vic.
670	S. Hunt 413 Murray Street, Perth, W.A.
671	L. H. Livingston Wau, Territory of New Guinea
672	J. S. Woodburn Wamdobah, Dunkeld, Vic.
673	P. Byard 76 John Street, Launceston, Tas.
674	E. G. Brunskill 49 Walker Street, City, Townsville, Q.
675	J. Kearney Quairading, via York, W.A.
676	J. Waugh Newington College, Stanmore Road, Stanmore
677	S. N. Burford 68 Hurtle Street, Croydon Park, S.A.

CLUB SPECIAL

(continued)

made. We notice many sets coming into our laboratory looking as though they have been just about cooked in the wiring process.

Mounting the Power Transformer

on the top side of the base and has bend over sharply on the edge of the several leads running through to the hole in the base it is almost certain underside of the base. Some care is to be damaged. A short-circuit of the necessary at this point, as otherwise high tension then becomes possible, there is a chance of the insulation being scraped from the wires as they causing irreparable damage to the pass through the rough edge of the power transformer and blowing out hole in the metal base. This is par- the rectifier valve. ticularly true of the leads which are insulated only with a length of spag- is appreciated it can be dealt with by The power transformer is mounted hetti sleeving. If this is allowed to means of a rubber bushing for the

which can be a most serious fault,

Once the danger of a short-circuit

Everything for the RADIO FAN .

AT VEALL'S 6 BIG RADIO AND ELECTRICAL STORES

MORSE KEYS

"Tommy Tapper" Keys for slow practice, 4/6 ea.
The "Clipsal" Heavy Duty, last a life-time, 21/6 ea.
The "Ace." Good medium-price Key, 15/6.

HI-TONE BUZZERS

Velco Metai Cose, 5/-. Velco Bakelite Case, 5/6. Kit-Cat Diaphragm type, 8/6.

VEALL'S BIG CATALOGUE

We regret our 1940 Edition is now out of print. A new edition will be pub-lished early in 1941.

VEALLS PAY FREIGHT

On all Victorian Retail orders excepting Cabinets, and on all Interstate Retail Orders excepting Batteries and Cabinets.

The VELCO HI-FIDELITY

RIBBON

HAND MODEL Complete with flex.

Hondsome Chrome Hi-Fidelity Ribbon microphone, mode in Australia to specifications. Price, £5/5/-. Veall's

Veall's Six Big Stores are packed with thousands of Radio and Electrical items awaiting your selection. Everything for the Radio Fan, Handyman and Housewife.

V.R. VIBRATORS

ELIMINATE "B" BATTERIES	
VPS2. 2V. 150V. 25MA £4/4/0	
VPS6. 6V. 150V. 25MA £4/4/0	
Filtered type £5/5/0	
VPC12. 12V. 250V. 45MA £6/6/0	
VPS32. 32V. 150V. 25MA £5/5/-	
VPST6. 6V. Tapped 60V.	
90V. 150V. 25MA £4/15/0	
Or Filtered Model £5/19/6	

R.C.S. PRODUCTS

Vealls are Victorian Distributors for R.C.S. Products, Coils, Kits, I.F.'s, Condensers, etc. Write for complete price list of R.C.S. parts.

J. VEALL Pty.

BOX 2135 T, G.P.O., MELBOURNE, C.1

299 Chapel Street, Prahran.

490 Elizabeth Street, Melbourne. 168 Swanston Street, Melbourne.

5 Riversdale Road, Camberwell. 243 Swonston Street, Melbourne.

82 Puckie Street, Moonee Ponds.

hole or a special wrapping of insulation tape around the wires.


Similar care is necessary with the main power flex, which runs through a hole in the rear of the base and is joined up to the two leads provided from the transformer.

Danger High Voltage

The whole of this wiring is dangerous and needs careful attention. It is also desirable to make sure that a

ALL-WAVE OSCILLATOR

The attention of readers is drawn to an error in prices oppearing in Slade's Radio advertisement on page 4 of last month's issue. The prices of the Foundation Kit and Complete Kit for the "Radio World" All-Wave Oscillator, shawn as £7/17/6 and



£4/17/6, respectively, have been transposed. The Foundation Kit is of course £4/17/6, and the Complete Kit £7/17/6.

The Calstan Model 223 Multi-Tester illustrated on the same page sells at £16/2/6, plus sales tax (A.C. operotion only), Model 223A ot £17/17/-, plus sales tax (A.C. vibrator operation).

pull on the flex cannot affect the joint. The best way of achieving this is to tie a knot in the flex on the inside. This will take the strain. The actual joint should be soldered, each joint then covered with at least two thicknesses of insulation tape and a couple of thicknesses also wrapped around the outside of the whole.

Insulating Electrolytic

While on the question of insulation be very careful when insulating the 8 mfd. electrolytic as shown in the picture diagram on page 7.

Make sure the hole in the chassis is large enough to prevent the negative side of the condenser shorting to earth.



With the co-operation of the Editor of "Radio World," we are making available to readers a special kit of parts for the "Club Special" AT A SPECIAL PRICE.

Chassis, binet and all components are GU/ ANTEED IDENTICAL with those up in the original model, thus ensuring that builders will obtain the same prificent performance. Rush your pairy NOW for full details of our street all FOXRADIO kit . . .



SENT OST FREE BY RETURN MAIL

FLASH! FLASH! We wish to announce that we have been appointed distributors for BRITANNIC coils and coil kits, as used in the "Acoustic Compensated Superhet" described in this month's issue. Write now for free quote.

The LOCAL-TONE FOUR

Superb tone, over three watts of output, and crystal-clear, hiss-free reproduction are yours with the "Local-Tone Four,"



the high-quality low-cost fourvalver featured last month in "Radio World."

The unbeatable value represented by our FOXRADIO kit of ports will omaze you. Only first-grade components as specified by the designer are supplied.

WRITE NOW FOR OUR QUOTATION - FREE AND POST FREE

FOX & MacGILLYCUDDY LTD.

(In Liq.)

MERINO HOUSE, 57 YORK STREET, SYDNEY Telephone: B 2409-10 Telegrams: FOXRADIO



- Kappa core and Permaflex spider.
- High efficiency mognetic system with large field coil (max. weight, 2 lbs.).
- Large isocore transformer (specially supplied detached with De Luxe model for chassis mounting on your "Acoustic Compensated Superhet").
- Ability to handle large outputs without distortion and objectionable resonances.

RETAIL PRICES:

Standard model, suitable for standard circuits 52/6 De Luxe model 56/-

K12 DE LUXE MODEL: Especially produced for use with wide-range amplifiers and radio sets where due attention has been paid in their design to preserve - in its proper perspective - the upper register of the audio frequency

spectrum. This de luxe model provides for a smooth response and will reproduce an exceptionally high signal free from any spurious resonances.

Illustrated above

is the Rolo K12

De Luxe model

chosen for the

"Acoustic Com-

pensated Super-

het." The isocore

speaker transformer is supplied

separately for

under - chassis

mounting.

"THE VERY BEST RADIO RECEIVERS USE ROLA SOUND REPRODUCERS"

WRITE NOW FOR NEW PRICE LIST LIST AND ABRIDGED SPECIFICATIONS

ompany (Aust.)

The Boulevarde, RICHMOND, E1, Victoria JA 5351

116 Clarence Street, SYDNEY, N.S.W. B 5867

New Aspects of

COMPENSATED ACOUSTICS

A revolutionary circuit development of vital interest to all set designers,

By C. PARRY, A.M.I.R.E. **Developmental Engineer**

(Continued from February issue)

Now, let us sum up all that this control does:

1. When R_2 is 0 and $R_3 = 1000$ ohms, there is no feedback and the response is due to the normal circuit constants (considering measurements from the diode to voice coil for the moment, this means that, in our amplifier, the response is flat above 100 cycles and drops off slightly below this).

2. When R₂ is 300-500 ohms, fair percentage of feedback is applied, the low register is up, and the high frequencies somewhat lower than midfrequencies due to slightly more feed-

back.

3. As R2 is gradually increased, the low register rises very slowly, and as Ra becomes smaller, the high frequencies rise rapidly. Eventually, the low and high frequencies are about the same level above that at 400 cycles. Up to this, the low register is still about the same as it was in position

4. As R₃ rapidly approaches zero, the feedback factor increases slightly at the mid-frequencies, but remains about the same at each end. The result is that the low and high end are raised slightly together.

maximum the low frequency range is slightly extended. As mentioned before, the particular frequency at which electrical resonance occurs will depend on R₂ (Fig. 10). Thus, the dotted graph of Fig. 8 shows the effect of a lowered value of R2 from the optimum.

Thus, with R2 nearly zero, and good low frequency response in the amplifier, the speaker resonance will predominate. This is not serious, as the

FOR THE FIRST TIME IN ANY RADIO PUBLICATION

output level here is not yet greatly in excess of the rest of the spectrum. As R2 increases, the resonance point gradually shifts, so that the aural effect is even more pleasing, for as

In addition, as the control reaches the bass amplification increases so does the low frequency range widen (though only a few cycles, it is pleasantly perceptible), giving the impression of increasing depth to a recording. The speaker resonance is thus "withheld" before the level at this end of the register is raised to a point where such resonance would cause boom or cabinet noise.

Resonance Point

The resonance point is, due to design considerations, quite broad.

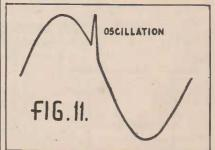
Now, it will be realised that we have a single control capable of varying the low or high register or both over a wide range of levels.

As may be expected, each end of the straight potentiometer varies the factors concerned too rapidly for normal operation, and much smoother action will be obtained if it is tapered at each end. This taper should use about half-inch of the strip for 300 ohms.

Also, as this control is carrying cathode current, it may contribute noise to the circuit. While in the triode stage this is quite in order, in higher gain or current circuits means must be taken to eliminate this. A simple method of doing this will be seen in the screen grid circuit drawn above.

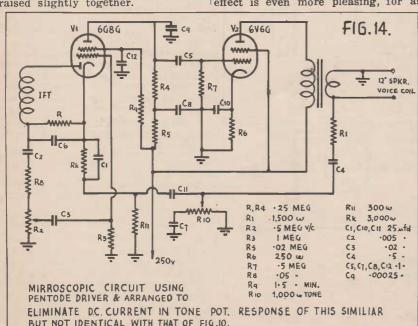
Oscillation

Now, as will be realised, spurious oscillations may set up, due to a number of causes. Oscillation which only



occurs at some definite point in the cycle of an actuating signal (Fig. 11) will cause a low pitched buzz, easily mistaken for hum. As like as not, the operator will seek to eliminate hum to overcome this.

(Continued on next page)



丽

ĪĪĪ

ACOUSTICS (continued)

This buzz is produced by the speaker trying to follow the rapid change in voltage due to this oscillation, and is actually the effect of the speaker due to a transient. Consequently, the sound bears no real relation to the oscillation, since it is really a "shocked" vibration.

High Frequency Oscillation

Constant supersonic high frequency oscillation will develop a bias across R7 (Fig. 5 — see last month's issue) and so may be readily observed. If trouble is experienced, it is advisable to observe the output on an oscillograph connected to the voice coil. If the values shown are not greatly departed from, no trouble will result. For straight gramophone operation, make up the same circuit but leave the diode disconnected, and connect the pick-up to the point so marked.

It must be understood that sound pressure measurements will not coincide with respective levels measured

determined as satisfactory by a ed here, too. R2 (Fig. 10) will have series of listening tests, made on a an A.C. voltage developed across it conventional receiver to-day, withou the use of extravagant baffling or the diode load. multiple speakers. Although no baffle is required, it is as well to have a sturdy cabinet.

While this latter may be of value, readers are warned that to use more than one speaker will introduce complications which may completely upset the whole operation. Nothing less than a 10-inch speaker should be used, however, for wide range results.

It will be noticed in this circuit that variation of the tone control will vary the cathode resistance of V1. It may be thought this would affect operation by changing bias or a.v.c. delay voltages. Actually, there is only about ¼-volt developed across it at its maximum position, so that this variation has no appreciable effect on the rest of the valve elements. The value of the tone control + RK should equal the normal value of bias resistance used for the operating conditions

as above; the figures above have been | An important point must be realisby virtue of the rectified signal across

Consequently, this will be expressed as a signal between control grid and cathode, even with the grid at earth potential, i.e., with the volume control at minimum. Thus a "minimum" signal will be heard depending on the value of R2 (Fig. 5). This will naturally be very distorted.

The solution is to keep R2 so small that what little voltage may appear is practically eliminated by its own feedback voltage. If R2 is kept below 1000 ohms in the valve concerned, these effects will be quite satisfactory and not deter the performance.

This helps to serve a limitation on the maximum size of R2, and must be kept in mind when the other factors

are being considered.

In valves or circuits of higher amplification, lower values will be possible for the same feedback factor, and consequently will not have greater "minimum volume" because of greater amplification.

Some Points of Interest

Some points will be of interest in connection with the components in Fig. 10 (see last month's issue).

The low frequency peak may be brought to about 40 cycles, with good response at 25 if C4 is raised to about 11/2 mfd. R1 does not play a great part in determining this peak provided it does not exceed a certain value at which it is comparable with the reactance of C4 at the particular frequency concerned. It should be kept in this circuit below 2000 ohms. Raising C₂ (Fig. 4) to about .1 mfd.

for pick-up work will lift the low frequency scale (below 100 cycles) from 4 to 6 d.b.

C5 will also naturally determine the low frequency peak to some extent, but has an optimum non-critical value of about .1 mfd. With the rest of the constants shown, this should not be exceeded for the results mentioned.

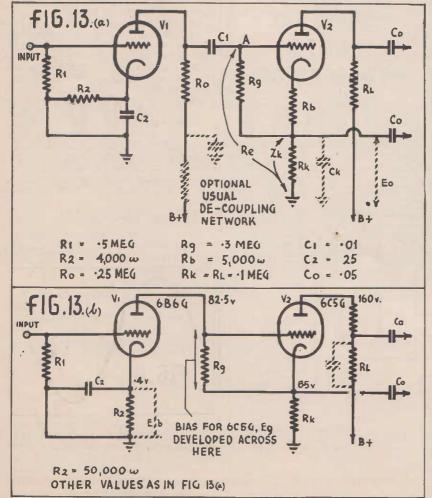
Note: In Fig. 13(b) the 85v. line does not join to B+.

The value of R2 may actually vary up to 3000 ohms without seriously affecting distortion factor in the triode, but should not exceed 1000 ohms for best "minimum" volume results on radio reception.

Raising High Frequency Level

The raising of the high frequency level will be impossible in this circuit if large bypasses, etc., are used in the high impedance circuits. Thus C9 and C6 should not be exceeded, and, where possible, C9 should be eliminated.

These general remarks may be applied to any similar mirroscopic system.



A "flat" amplifier characteristic results in this circuit when R₂ is about 250 ohms.

The graphs shown depict more clearly than words how the various

frequencies may be varied.

In Fig. 12 the graph shows the phase and amplitude of feedback with different settings of control at different frequencies.

One final word: As the voice coil has definite polarity, uncontrollable squealing will indicate that it has been wired up incorrectly. The remedy is obvious.

Having considered the simple circuit shown, we pass to a suitable version for push-pull operation.

Naturally, before we include any feedback at all we must finalise on our general circuit. In striving for better circuits and lower phase shifts the conventional triode—phase splitter—push-pull arrangement was used (Fig. 13A).

Now, a close study of the driver phase splitter circuit led us to some rather novel conclusions, so out came the slide rule and a lot of paper, and it seemed maybe it would work — and it did.

NOTE

For all Figs. 1 to 12 mentioned in this article, see February issue.

Let us use the circuit of 13A as a basis for our work. For numerical values of formula it will be quite satisfactory to use those values of components arrived at in practice. Actually to solve them firstly requires in the case of Fig. 13B a series of differential functions.

Also for ease we will consider a mid-frequency of operation at about 400 c.p.s. If Rp_2 is the plate resistance of the phase splitter V_2 , we may show the input impedance Re presented to V1 is given by:

 $Re = \left(1 + \frac{n Rk}{RL + Rk + Rp_2}\right) Rg ... 1$

let n = amplification factor V₂
The cathode resistance Rk serves to contribute a value of impedance:

m Ro

Ro + Rp1

Since the value of Re is very high, this voltage is wholly applied between point A and earth.

Now, the voltage Eo applied to the grid of the next stage is equal to that developed across Rk and RL, which are equal.

(Continued on next page)



insist on Australian-made

RADIOTRON

VALVES

The failure of one valve alone in your Radio can render it useless . . . but

A replacement is always available when an Australian-made type is used.

Safeguard your Radio entertainment by insisting that your Radio is fitted with AUSTRALIAN-MADE RADIOTRON VALVES.

Australian-made RADIOTRONS satisfy the vital needs of radio. Their efficiency is symbolised by their adoption as standard to the Navy, Army and Air Force Services.



AMALGAMATED WIRELESS (A/SIA) LTD.

SYDNEY and MELBOURNE

Australian General Electric Proprietary Ltd.

SYDNEY, MELBOURNE, BRISBANE, ADELAIDE and HOBART

Advertisement of Amalgamated Wireless Valve Ca. Pty. Ltd.

ACOUSTICS

(continued)

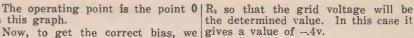
The voltage across Rk is not equal to that developed across Ro, but a fraction given by:

Rg Re Thus the overall amplification is: Ro + Rp1Now, substituting values in Fig. 13A, this gives us: Re = 3,150,000 ohms G = 70

on this graph.

Now, to get the correct bias, we must consider the grid current of the 6B6. It will be realised that we must get very close to actual required bias, as a small change here will result in a complete change of bias in V2.

In Fig. 19B, grid current grid voltage curves are depicted. Now, the bias developed across R1 (Fig. 13B) may be easily determined by drawing a load line at an angle to the X axis given by cot - R, and its point of intersection with the curve gives the bias developed. If we take the point representing 1.5v. bias and draw a line through here parallel to the first, Now, inspection of this circuit re- it will intersect the X axis at the veals that Rk produces a voltage about point seen. This point represents the 100v. above earth. The plate of V1 bias which must be developed across



Therefore, this must be developed across R2.

Since Ip = 8 mA.

$$R_z = \frac{Eg}{Ip} = 50,000 \text{ ohms}$$

The above point is fairly broad, as the two currents are somewhat compensatory and R2 may vary quite considerably without affecting operation

Now, in this case, the input impedance of V2 is presented to the plate of V1 without the limiting value of Ro, or V1 works into the load Re.

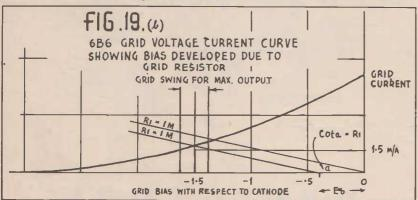
Thus the overall amplification is given by:

$$\left(\frac{\text{m Re}}{\text{Re} + \text{Rp1}}\right) \quad \left(1 - \frac{\text{Rg}}{\text{Re}}\right) = 92$$

The gain is therefore increased over 25 per cent.

Now, to determine plate swing, on Fig. 19A draw the dynamic load line as shown. In order to swing the 6V6's which we couple on to the phase splitter, a peak of about 11v. A.C. is required.

In understanding this graph we must realise that Ek is, in this case, the voltage developed across the cathode. We cannot use normal methods for dynamic determination because this cathode voltage varies with signal.



is operating at something like 160. Could we utilise the drop across Rk to provide plate voltage for V1 and so use direct coupling as in Fig. 13B? Let us continue our calculations and determine the requirements. The whole series of currents will interlock, since any change in one will affect all the rest. The whole operation becomes a function of the plate cathode voltage of the phase splitter. In our normal circuit, this is usually about 75 volts for a supply of 250 volts, so let us use this as a basis.

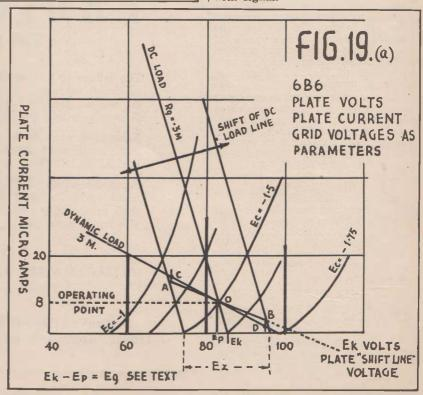
The requisite grid voltage given by:

Vg = F Ep $8 \times \frac{1}{3.3} = 2.4v.$ becomes:

This must be produced across Rg by virtue of the drop due to plate current of V1. Therefore, this current:

$$Ip = \frac{2.4}{Rg} = 8 mA$$

Now, we go to the characteristic curves of the 6B6 (Fig. 19A). Take Rk as about 85 volts above earth, which is about average. To obtain the D.C. conditions, draw the load line of .3 meg. (Rg) from 85v. Taking the plate current intersection of 8 mA., we get: Bias (Ec) voltage = -1.5 approx. plate volts 831/2



A TERRIBLE PREDICAMEN



Your nearest Brimar Distributor has ample stocks, and can assure you prompt delivery.

What's he to do? His reed pipe's blocked and that snake looks nasty. That's the way many set-builders feel after having bought "bargain" valves and found them to be faulty, with no replacement guarantee.

There is one sure way to avoid such a costly predicament, and that is to use only BRIMAR VALVES as recommended by the Editor of "Radio World" for all receivers described in its pages. You will avoid valve trouble, and gain prestige as a radio man who really knows his valves.

BRIMAR VALVES are available in every possible type, including a complete range of the new 1.4-volt series.

BRITISH MADE VALVES

BRIMAR DISTRIBUTORS

New South Wales: Standard Telephones & Cables Pty. Ltd., 252-274 Botany Road, Alexandria.

Standard Telephones & Cables Pty. Ltd., 71 Magellan Street, Lismore.

S.T.C. Radio Sales and Service, 389 Hunter Street, Newcastle.

Queensland: Trackson Bros. Pty. Ltd., 157-9 Elizabeth St., Brisbane.

Victoria: Noyes Bros. (Melbourne) Ltd., 597-603 Lonsdale St., Melbourne.

Standard Telephones & Cables Pty. Ltd., Bourke Street, Melbourne.

Western Australia: M. J. Batemen Ltd., Milligan Street, Parth.

Tasmania: W. & G. Genders Pty. Ltd., 69 Liverpool Street, Hobart, and 53 Cameron Street, Leunceston.

South Australia: Radio Wholesalers Ltd., 31 Rundle Street, Adelaide.

New Zealand: Standard Telephones & Cables Pty. Ltd., Trojan House, Manners Street, Wellington.

Thus we have the peculiar case of a valve producing a variation in its supply voltage - which is the actuating voltage for the next stage. Hence, a simple load line does not depict events correctly, because both the supply and the plate vary. What we must use, however, is that portion of the dynamic load that is used to produce the necessary change in cathode voltages. This is obtained by plotting the points of operation of the plate and its supply.

The slope of the line giving supply V1 plate voltages will always be the same because it is determined by the constant resistor Rg. Thus the supply voltage for any particular plate voltage is obtained by running a line parallel to the D.C. load line, through the plate voltage (on the "shift line") concerned and noting its point of intersection on the X axis.

The shift is plotted thus:

If Ep is plate volts of V1;

Eg is A.C. volts developed across Rg;

Eb is D.C. volts developed across

Rg = 2.4v.;Ek is initial D.C. across Rk =

Ez is A.C. volts across Rk;

Gm is mutual conductance V2.

Then, at any instant, remembering an increase in Eg will decrease Ek:

$$Ep = \frac{Ek - (Eb + Eg) - Ez}{Ek - (Eb - Eg) + Ez}$$

depending on the sign of Eg.

Now, Ez is given by:

$$\begin{bmatrix} \text{Eg RL RP}_2 & \text{Gm} \\ \text{Rk} + \text{RL} + \text{Rp}_2 \end{bmatrix} = \text{EgB} \\ \text{B} = 9.5$$

Thus,
$$Ep = \frac{Ek - Eb - Eg(1 + B)}{Ek - Eb + Eg(1 + B)}$$

By taking equal increments of Eg. we may plot a line from which, as above, we may determine our plate volts shift.

The plate current at any time will Eb + Eg

be given by:

Rg - Rg while the supply volts (having found Ep) will be equal to:

 $Ek = Ep + (Eb \pm Eg)$

Obviously, the points represented by Ek, Ep and plate current must lie on a line parallel to D.C. load Rg = .3.

This will be found to be so. If we take a number of grid increments of voltage we may thus draw a line representing these points of inter-section, or the path of plate opera-

(Continued on page 21)



Tests Electrolytic Condensers, and Paper and Mica Condensers. Measures A.C. volts up to 1,250, Output volts up to 1,250, D.C. volts up to 1,250 D.C. Milliamps up to 250 Ohms from 2 Ohm to 10 Megohms.

Set in good-quality leatherette Carrying Case. Unconditionally guaranteed for twelve months.



SLADES RADIO

OVER 1,000 SOLD!

LANG STREET, CROYDON, N.S.W.

PHONES ... UJ 5381 - 82.

Makers of Riobarode Radio & Electrical Testing Equipment_

Distributors: N.S.W.: Radio Equipment Pty. Ltd., Martin de Launay Pty. Ltd., Bloch and Gerber Ltd., United Radio Distributors, John Martin Ltd., Electric Service Co., Newcastle. QUEENSLAND: Chandlers Pty. Ltd.; A. E. Harrold, 123 Charlotte Street. SOUTH AUSTRALIA: Radio Wholesalers Ltd., Adelaide; A. G. Healing, 151 Pirie Sfreet, Adelaide. WEST AUSTRALIA: Norman J. Burnell and Co., 13 Queen Street, Perth. VICTORIA: Australian General Electric Ltd., Melbourne; Arthur J. Veall Pty. Ltd., Melbourne; Hartley's Ltd., Flinders Street, Melbourne. TASMANIA: Oatlands Garage, Oatlands. NEW ZEALAND: Turnbull and Jones, all branches.

ACOUSTICS

(continued)

tion. Now, all we do is shift the load line as seen in the graph, and it will intersect both the X axis and the line drawn from the above data—the "shift line." This will then given us (on the shift line) the plate volts, and (on the X axis) the cathode volts.

As we need \pm 11 volts swing, and the value of Ek is 85 volts, we have drawn the two lines parallel to D.C. load line, for 74 and 96 volts. These intersect the shift line at A and B. The dynamic line of 3.15 megs. is drawn through 0 as shown.

Although we might suspect that this should coincide with AB, it must be realised that the slope of AB depends on the D.C. value of Rg, and the slope of the dynamic line depends on the input impedance which is also determined by Rg. But altering one also alters the other.

Plate

The dynamic operation of the plate may therefore best be represented by the portion of the dynamic load cut off by the points CD.

Thus, examination shows that a total of about + 17 volts swing is available, though probably only about 14-15 would be available without distortion due to the low current cut off; and this would occupy the full available swing of the dynamic load.

The A.C. current variation due to the plate shift virtually moves the operational path along CD. But, as will be seen, the slope is such that very little distortion can be determined graphically, and this is borne out by experimental results.

Distortion

Distortion due to Ez on the cathode voltage variation will, of course, be found from the 6C5 plate current family in the normal manner. Over the range concerned this is very low.

Distortion might be possible in the V1 grid circuit owing to current, but we require only 11/92v. for complete output. This is only .12 volts peak, which extends on either side of normal grid voltage along an essentially straight part of the grid volts current characteristic, and therefore is not likely to contribute greatly. See Fig. 19B.

In the same way, the grid of V₂ does not contribute distortions.

In practice, the circuit bore out the figures very well.

Compared to the conventional circuit, it gave:

(a) more gain;(b) less distortion for the same output voltage;

same distortion.

In addition, it has several valuable features.

It uses less components; its plate supply is free of hum content; there is instantaneous transient response and marvellous frequency response.

It has the very advantageous feature that, since it is virtually a complete circuit, back-coupling does not exist in the usual manner and an extra high gain preamp stage may be added without the risk of motorboating.

It was found in practice that the most critical component was Rg. This was critical with respect to distortion rather than gain, and should not exceed + 8 per cent, variation from the stipulated value, or the performance at high levels will be impaired.

was not critical. This may, in fact, but the overall impedance still re-

(c) more output voltage for the capacity will produce a phase shift, since this is now part of the plate load.

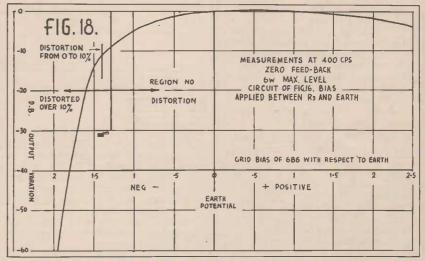
This will be roughly proportional to:

Ck (see Fig. 13A)

It must, therefore, be corrected if we are to use feedback, as it causes oscillations at high frequencies. The above disadvantage, of course, only occurs above about 8,000 cycles. It may be corrected by splitting RL (Fig. 13B) as shown, or, as in our final circuit (Fig. 16), by the inclusion of the small condenser C9. This serves only as a phase shifter, and

consequently does not affect response.

Also, the effect of the capacity Ck does not affect the response of the phase splitter as might be at first It was mentioned earlier that R2 thought, because it shifts the phase,



vary more than \pm 50 per cent. with mains high, because the shunting out much change. This we would ex-effect of Ck depends, itself, on the pect, for the valve settles down to a current and bias, giving itself the optimum conditions. A change at this point merely sets up a compensatory action and so tends to iron itself out. This state of affairs is typical of valves using both grid and plate current to determine operating conditions.

It might be thought that the addition of this valve (V1) current to that of V₂ would drop the plate voltage of V₂. However, the increased current is only a few microampsunder 20, in fact - and only produces a very slight voltage change to the plate of V2-actually less than 1 per cent. variation.

Consequently, this aspect is of no importance.

Now, there is one disadvantage. As in Egn 4, the effective impedance though its D.C. resistance is low.

across Rk is about 2,850,000 ohms, al-This means that the cathode heater absolute value of Zk.

It will be realised that this new circuit is a worthy contribution to amplifier design. However, it has one other very important possibility.

In Fig. 18 is shown the variation of amplification with variation of a D.C. potential to the grid of V1 (Fig. 13B), and the distortion points marked.

Volume Expansion

If volume expansion is required, there is available about 10 d.b. variation on level. There is no appreciable delay factor in this variation, by the

If, however, muting is desired, it will be seen that the tremendous drop of 60 d.b. in level is possible for only 2v. bias. Thus, even a weak signal could be made to discriminate.

The peculiar curve and intense cutoff is probably due to the control (Continued overleaf)

Philips Radioddity No. 3.



CAUGHT BETWEEN TWO FIRES . . .

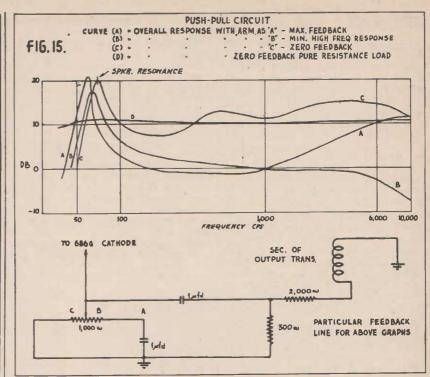
Although you con see only one of them (the other is lurking in the bockground somewhere), there are two powerful gas jets playing on this half-formed valve "foot" at Philips Australian Valve Works, Camperdown, where the fundamental step in interior valve assembly is carried out by complicated "footmaking" machines.

We feel that a little explanation is needed here — a valve "foot" is the glass structure on which the various electrodes, grids, etc., are mounted. The "footmaking" machines are rotary in principle - each valve "foot" is held in a hot embrace by steel jaws which travel a circular gasjet path, and when it has completed the circuit the support wires are securely sealed into the glass bose.

Although it is wonderful to watch these ingenious machines in operation, it is even more wonderful to hear the difference which brand-new Philips valves can make to a run-down receiver — restoring all the original sparkling clarity and lifelike tonal realism. They improve short-wave reception out of sight, too. Enjoy vastly better radio reception from to-day with Philips valves.

Always replace with

FOR BETTER RADIO



ACOUSTICS

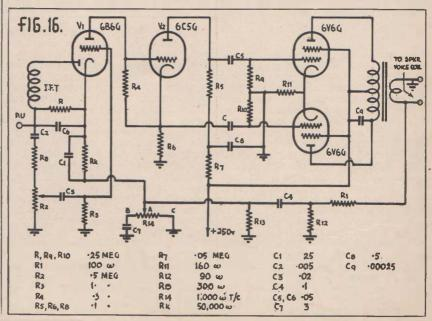
(continued)

exerted on V_3 by V1. The current of V1 cannot increase too greatly because it is dependent on V_2 , and increased current in V1 raises the drop across Rg, and so limits current in V2. This also helps to lower distortion from grid current effects.

current cut off, but also V2 runs to grid current and the dynamic load drops rapidly, consequently the gain drops rapidly also.

Important

It is important that as little capacity as possible exist across the plate of V1 to earth, for this is across the full impedance, and not across Ro When the current in V1 drops, however, not only is the bias approaching on high frequencies will be more



serious. It should be kept below .00005 for good results (a value of .00025 will drop the level at 10,000 c.p.s. by 20 d.b.).

The values shown were arrived at experimentally for best results and found to agree very closely with the calculated values above.

The above formulae serve to show the method by which these calculations were made, and their interpretation is made easy by substituting the values found in practice to give optimum results.

Anyway, so much for this.

Having developed our new circuit, let us now apply "mirroscopic" to it.

In this case, we are able to get much better inductance values in the speaker transformer as the plate currents cancel.

Thus our low frequency end is very easily raised. This enables us to use a lower time constant in the grids of the 6V6's, and a lower grid resistor results. This helps to protect the tube and still further lower distortion.

As the gain in this is higher, and the normal response much better than in our first simple circuit, we would expect some modifications in the feedback line. This is the case, although the same requirements as before were kept in mind. Feedback was quite readily applicable to the new circuit (Fig. 16), and the V1 bias variation due to the change in tone control cannot be detected. The current, too, is so low

PLEASE NOTE

I very much regret any inconvenience caused by the formula given for the dynamic diode impedance in last issue. This was apparently mistakenly included due to similar nomenclature with the actual approximation, which should read as follows:

$$\sqrt{\frac{\frac{1}{R^2} + \frac{1}{(R_1 WC_2)^2 + 1} + \frac{R_2^2(1 + \{R_3 WC_3\}^2)}{(WC_3)^2(R_3^2 + R_2^2) + 1}}}$$

while in cases where the reactance of C3 may be neglected, this may be simplified to —

$$\sqrt{\frac{1}{R^2} + \frac{1}{\left(\frac{R_2 R_3}{R_2 + R_3}\right) + R_1^2 + \left(\frac{1}{WC_2}\right)^2}}$$

C. PARRY.

Feedback was quite readily appliction that we have no fear of noise being ple to the new circuit (Fig. 16), and generated in this control.

The small amplifier phase shifts in this enable us to get an exceptionally large variation in high frequency response with this amplifier, as well as a low frequency variation. No difficulty was experienced in bringing aural response down to 20 cycles, but this is, of course, unnecessarily low.

The frequency curves of an experimental set-up and the feedback line employed is shown in Fig. 15.

The variation in frequency response can be clearly seen from this, and the way this is changed by the control. Thus, 15 d.b. at 10,000 cycles is possible, while the response at 60 cycles only changes 3 d.b.

The response at 50 c.p.s. may be varied with respect to 400 c.p.s. by about 13 d.b. without affecting the high frequency response.

The possibilities of this control are here again clearly demonstrated.

Although the low frequency variation in level is great, it is seen to be too peaky. This we deduce to be due to low damping and too high values of resistance in the feedback line.

Consequently, it is necessary to revise this, and the final result is seen in Fig. 16.

(Continued on page 46) .

Mantel Sales are Booming and


PARAMOUNT

again leads with a modern range of

TABLE AND MANTEL MODELS

Reports from all quarters indicate that sales of table and mantel models are reaching a new "high," and to cater for this demand Paramount offers the retailer a choice of two cabinet styles — compact moulded mantel or veneered table — and a wide range of chassis to fit them. All requirements can be met from this range of precision-built "Paramount" receivers, so that the wise retailer will lose no time in investigating Paramount's attractive dealer proposition NOW.


For details, write or 'phone -



Illustrated is the standard veneered table-type cabinet—a beautifully-finished job which measures 20" x 12" x 9," and is designed to carry a large $6\frac{1}{2}$ " x $3\frac{1}{2}$ " straight-line dial and a full-size 8" speaker. Typical of the receivers housed in this cabinet is Model "5MV"—a five-valve vibratar-pawered dual-wave receiver incorporating many up-to-the-minute design features.

PARAMOUNT RADIO MFG. CO. PTY. LTD.

299-301 CASTLEREAGH STREET, SYDNEY, N.S.W. - - 'Phone: MA 3875 (2 lines)



Re-designed and Just Released

Just released are the re-designed "M" series of multi-meters now available in a strong, attractive, full bake-like housing. The construction and finish of this working housing of instruments is something unique at manike range of measurements are provided in a community of the price. Designed for general utility and field service, a wide range of measurements are provided in a compared to the price. The housing is 9" x 6" x 3." The large pact form. The housing is 9" x 6" x 3." The pact form.

The ranges are - D.C. volts, 10-50-250-1,000; D.C. ECTRICAL

MA's, 1-10-50-250; Ohms, 0-500-50,000-1,500,000.
Four additional ranges of A.C. volts, viz., 10-50-250-1,000, are provided in Models MCA and MXA, making 15 ranges in all. £4 19 6 £7 3 6

11-range Model MCD (1,000 o/v)
15-range Model MCD (10,000 o/v)
11-range Model MXD (10,000 o/v)
11-range Model MXA (10,000 o/v)
15-range Model MXA (10,000 o/v)
All Prices plus Sales Tax

'PHONES: UA 1960, UA 1982

90 VICTORIA STREET, ASHFIELD, N.S.W.

The ACOUSTIC COMPENSATED SUPERHET


The amazing tone of this 4/5 dual-wave receiver is due to the application of Acoustic Compensation.


VER since radio broadcasting began there has been a constant pursuit of fidelity of reproduction. Step by step improvements were made, until by about 1930 it was possible to obtain excellent tonal quality from the more expensive receivers. The audio system used in such sets consisted of a pair of triode valves in

RIGHT: A front view of the Acoustic Compensated Superhet, built on the same chassis as was used for the Mystery Dual-waver.

push-pull with a couple of audio driving stages and an audio transformer. Such an audio system is still to be considered as good, but has the great drawbacks of expense and lack of sensitivity.

Pentode and Beam Power Valves





beam power valves allowed the use of simpler, cheaper and more sensitive audio systems, but really good quality reproduction has not been one of their strong points. The introduction of inverse feedback about two years ago did quite a bit to improve their quality but cut down the gain, and there was some doubt about the comparative merits of a triode as compared to a beam power valve with inverse feedback.

Constant research work, however, often reveals factors which are not at first appreciated. The latest example of just such a case is shown by a new development of inverse feedback which appears certain to have the most far-reaching effect upon fu-

LEFT: Layout shown here should be strictly adhered to, otherwise feedback difficulties may be encountered.

ture set design. The whole theory of this new circuit arrangement has been covered in a most comprehensive way in the feature article by Parry which started in last month's issue and is concluded in this one. Getting down to practical facts, we find that this scheme works out like a miracle in

(Continued on page 28)

PRITANNIC . . . specified

ACOUSTIC G

Britannic Radi receivers empl production spereceivers and conformity wit ponents are as manufacture of

BR

l st

455


Britannic Dual Wave Coil Assembly

Cat. no. BK1

£1/7/6

RETAIL

Get your copy of the new 1941 Britannic Catalogue from the authorised distributors:



Authorised Britannic I

New South Wales:

JOHN MARTIN PTY.
The Friendly Wholesale House, 116-118
Telegrams: Jonmar, Sydney

BLOCH & GERBER L

46 York Street, Sydney

FOX AND MacGILLYCUD

57 York Street, Sydney

MARTIN DE LAUNAY PI

287-9 Clarence Street, Sydney Pho

And at Newcastle and Woll

Victoria:

J. H. MAGRATH PTY

208 Little Lonsdale St., Melbourne. Phone: South Australia:

A. G. HEALING LT Pirie and Pulteney Streets, A

Queensland:

A. E. HARROLD

123-125 Charlotte Street, Brisbane

d EXCLUSIVELY

OR THE

COMPENSATED ERHET...

io Components have been specially developed for modern loying the latest type valves. They adhere to the strict ecifications imposed by the national manufacturer of radio are thus highly reliable, constant in "Q" and designed in the latest and most efficient practice. Britannic commempire product in the sense that they are of superior and dependable at all times.

FEATURED IN THIS ISSUE

ITANNIC INTERMEDIATE TRANSFORMERS

Permeability tuned; sensitivity — 15 microvolts per I.F. stage; especially sharp selectivity; triple trolitul impregnated and non-hydroscopic; "Q" meter tested and prealigned in laboratory.

Catalogue No. BT1 13/9 Each Retail

1

Distributors

I.F.

d 1.F.

5 k.c.

Clarence St., Sydney. Phone: BW 3109

LTD.

Phone: MA 6291 DDY LTD.

ione: B 2409, B 2410

TY. LTD. he: M 2691 (5 lines)

longong

LTD.

: Central 3688, 4414


TD.

delaide

Phone: B 2729

Britannic Components comprise a wide range of quality parts, such as: B/cast and Short-wave Coils, Resistors, Condensers, Dial Drums, Slider Bars, Knobs, Spindles, Terminal Strips, Valve Sockets, Adaptors, Switches, Impregnation Wax, Resin-cored Solder and a thousand and one other lines.

All Britannic Components are oscilloscope tested and checked and all materials given an accurate Boomton "Q" meter test. All coils are triple trolutol impregnated and baked in thermostatically controlled ovens.



Britannic I.F. Transformers are supplied in standard square type cans for two-hole mounting, with all leads colour coded.

"Better Buy Britannic"

ACOUSTIC SUPERHET

(continued)

practice, allowing an almost infinite control of the audio response and making it possible to compensate for the characteristics of the original transmission, the cutting of the response by the selectivity of the set, the response of the speaker and even the acoustic features of the room in which the set is operating. At the same time the harmonic distortion is practically eliminated. Truly the full answer to any technician's dream of perfection.

Attractive Proposition

To make the proposition even more

attractive, all this is obtained at a to give this feature article, which will cost of a shilling or two, only three or four extra components being required.

New Technical Ideas

Sometimes new technical ideas come along and appear to be fine and dandy, yet they fail to stand up to the acid test of mass production. Acoustic compensation by controlled feedback, however, has already been proved to be completely practical, a prominent factory having produced hundreds of sets using this idea. They have been given a couple of months' trial under all sorts of service conditions and have been entirely satisfactory in every

We are, therefore, proud to be able

guide even a novice to the construction of a most effective application of compensated acoustics to the most popular type of modern receiver, the four-five dual-waver.

Another interesting feature of this set is the use, for the first time in any Australian publication, of the new Britannic coils, which have just been released. Any type of dual-wave bracket can be used, but the actual

ACOUSTIC COMPENSATED SUPERHET

Parts List

1—Base 14" \times 8 $\frac{3}{4}$ " \times 3" (Arcadian). 1—Coil kit, with intermediates and padder (Britonnic).

-Gang candenser (Stromberg).

—Dial to suit (R.C.S., Radiokes, Crown).
—Power transformer, 80 m.a. (Radiokes).

CONDENSERS:

DNDENSERS:

__00005 mfd. mica (T.C.C.)

__00005 mfd. mica (T.C.C.)

__005 mfd. mica (T.C.C.)

__005 mfd. mica (T.C.C.)

__005 mfd. mica (T.C.C.)

__02 mfd. tubular (T.C.C.)

__5 mfd. tubular (T.C.C.)

__5 mfd. tubular (T.C.C.)

__5 mfd. electrolytic, 25v. (T.C.C.)

RESISTORS:

1-1,000 ohm potentiometer (I.R.C.)

-.5 meg. potentiometer (I.R.C.)
-250 ohm 1-watt (I.R.C.)
-2,000 ohm 1-watt (I.R.C.)
-3,000 ohm 1-watt (I.R.C.)

1-.02 meg. 1-watt (I.R.C.) 1-40,000 ohm 1-watt (I.R.C.)

2-.05 meg. 1-wott (I.R.C.) 2-.25 meg. 1-watt (I.R.C.)

-.5 meg. 1-watt (I.R.C.) -1 meg. 1-watt (I.R.C.)

VALVES:

1—6J8G, 1—6U7G, 1—6B6G, 1—6V6G, 1—80 (Mullard, Brimar, Philips, Radiotron).

1-12," 1,500 ohm with separate input trans-former to suit single 6V6G (Rola)

4—Octol sockets, 2—4-pin sockets, 3—volve cons, 4—knobs, hook-up wire, terminal strips, solder lugs, screws, nuts, etc.

coil kit used in the original receiver shown in our photographs was the first of the new Britannic coils to come out of that factory.

Construction

The actual construction of the set is no more difficult than any ordinary dual-waver, and with our complete diagrams and photographs it becomes almost impossible to go wrong anywhere. All the component parts used and specified are stock lines readily available from all radio dealers, with the possible exception of the 1,000 ohm potentiometer, which is used as the feedback control. This item has a specially-tapered resistance strip to give a more uniform control.

An ordinary potentiometer can be used, but we strongly advise the use of the special one. If not available

THEY'LL STAND THE OVERLOADS! No Breakdowns or "Opens"



IRC Power Wire-wound Resistors are built to give BALANCED performance in every characteristic. They dissipate heat ropidly; ore built to stand heavy overloods, moisture - even salt water immersion - ond hove the added advantage of extreme mechanical strength to guard against breakage. Throughout the world, you'll find them specified for the most exacting industrial, aircraft, broadcasting, noval and commercial communications applications. Made in a complete line of fixed and adjustable types for every need. Write for IRC Resistor Catalogue, Section 3.

SOLE ACENTS FOR AUSTRALIA Wm. J. McLELLAN & CO. from your local dealer, at least you should have no trouble in getting one from any of our advertisers. The special potentiometer is another new release by Britannic.


The chassis required does not need to be a special one, and almost any of the more or less standard four-five dual-wave bases will serve nicely. Our

RIGHT: Underneath the Acoustic Super. This photo shows how the input transformer is mounted beneath the chassis.

original was build up on a base which was used for the "Mystery Dual-Waver" some months ago.

A Point to Watch

The only point to watch is in regard to the depth of the base. If the base is fairly deep it becomes a simple matter to mount the speaker input transformer close to the output valve. With ordinary sets it is customary to have the input transformer mounted on the framework of the loudspeaker itself. When acoustic compensation is required, however, it becomes necessary to earth one side of the secondary of the input transformer and take a lead back from the other. It is, therefore, convenient and desirable to mount the input trans-



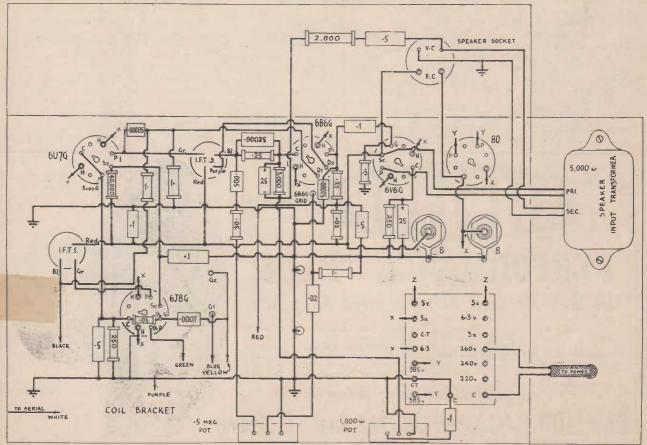
former on the chassis.

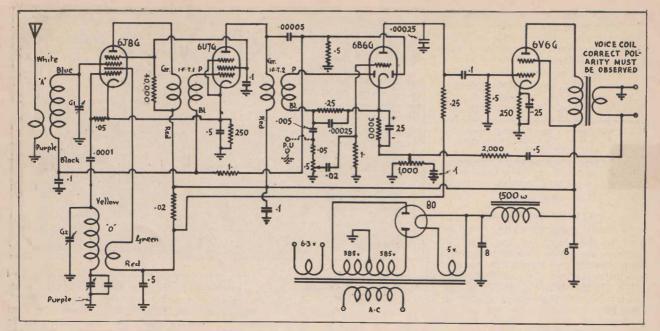
Whilst on the subject we must point out that the whole of the development work in connection with acoustic compensation was carried out with the new de-luxe model Rola K12 speaker and the special "Permacore"

BELOW. The picture diagram. This can be compared with the photo of the wiring (above). See circuit on page 30.

input transformer, which is supplied with it. Arrangements have been made to have this special Rola speaker available with a suitable four-cable cord to allow the input transformer to be mounted as shown in our photographs and diagrams.

Other Types of Speaker
Other types of speakers can be
(Continued overleaf)





ACOUSTIC SUPERHET

(continued)

used, but we have not yet had time to fully investigate the position. We hope, however, to have more data available by next month. In the meantime, those who want to try the circuit, but with any particular speaker they may have on hand, are advised to get in touch direct with the speaker people concerned and get their advice on the modifications which may be necessary.

With older type K12 speakers it is an easy job to take the input trans-

Electrodynamic. Price, 62/-. Electrodynamic. Price, 31/6.

The circuit of the Acoustic Superhet. The unusual inverse feedback arrangement which provides the acoustic compensation is clearly indicated.

on the receiver chassis and re-arrange the speaker cord accordingly.

Assembly

First step in the assembly is to mount the valve sockets with their can bases, then the power transformer, and the electrolytic condensers. It will then be possible to carry out all the filament wiring and start the rectifier and high tension circuit.

the transformer with half-inch screws, using a couple of quarter-inch thick washers or bushings to keep the exposed wires away from the metal of the base. A piece of cardboard, cut to a suitable shape, may be mounted as an additional safeguard against a short circuit at this point. Next step in the wiring is to take the coil bracket and solder lengths of hook-up wire to the terminal strip according to the colour code, cutting them off to roughly the correct length to allow them to run direct to the connections according to the picture diagram.

Mount Unit

When this job has been done, the

The input transformer is mounted on the inside of the end of the base former from the speaker, mount it by drilling two holes and mounting unit can be mounted in the base and



"IF IT'S NOT ELECTRICALLY WELDED, IT'S NOT AN AMPLION"

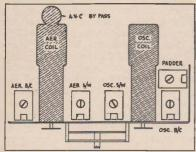
TYPE 12E22 PRICE 62/-AMPLION (A/sia) Pty. Ltd. 382 Kent St., Sydney

the wires hooked up. Then the intermediates can be fitted and wired up. This leaves only the smaller parts to be fitted according to taste, small insulated terminals or terminal strips being used to ensure rigidity.

Special Britannic Features

The Britannic coil unit shown in the photographs embodies one or two features which need special explanation. As is usual, the padder is built into the bracket, together with a shunt capacity in the shape of a small fixed condenser which ensures that the padder cannot be very far out of adjustment, and the adjustable condenser is therefore not at all critical. Good results should be obtained irrespective of the padder setting, and only a turn or two should be necessary as a final adjustment to ensure one hundred per cent. efficiency.

A minor point about the Britannic unit is in regard to the by-pass for the a.v.c. lead of the aerial coil. In order to ensure uniformity of align-



ment, irrespective of the way in which the unit is wired, this condenser is fitted to the coil unit and is covered with the sealing wax with which the coils are impregnated. This is a rather unusual arrangement, and we draw special attention to it, as otherwise there might be a little confusion, as the condenser is shown on the circuit and yet does not need to be fitted if a Britannic coil is used. If other types or brands of coil brackets are used, the condenser will need to be fitted as a separate unit, according to the circuit diagram.

The positions of the various trimmers on the Britannic unit are also a little different from those of other units and so we show a special diagram covering this point.

Operation

The operation of the receiver follows the usual style, except in regard to the special tone control which operates upon the inverse feedback. This control, a specially tapered 10,000 ohm potentiometer, does not respond in the usual way at all, but its movement produces a series of different tonal effects, affecting the frequency response of the receiver in an extraordinary manner.

MULLARD Valves...

are specified for these outstanding "Radio World" receivers . . . follow the designer's lead and ensure maximum results.

There never has been for any purpose a better Valve than MULLARD



6U7G — Secret of the "Club Special's" extreme sensitivity and freedom from double spotting is Mullard • 6U7G variable mur.f. pentode.

6J8G — Best all-round mixer oscillator for dual-wave use. Mullard 6J8G is specified for the mixer socket of the "Acoustic Superhet."

6J8G — Excellent conversion gain right down to 13 metres is the reason for the designer's choice of a Mullard 6J8G for the mixer stage.

6U7G — Next in the valve line-up is Mullard 6U7G variable mu r.f. pentode, used as high-gain i.f. amplifier.

6J8G — The pentode section of a Mullard 6J8G is used as i.f. amplifier and the triode section as audio driver in a special high-gain hook-up.

6B6G — Mullard 6B6G duo diode high mu triode performs the multiple functions of second detector, a.v.c. voltage generator, and triode high gain audia driver.

6B8G — The multiple functions of diode detector, a.v.c. valtage generator, and final audia stage are perfarmed by a Mullard 6B8G.

6V6G — Used in conjunction with a special feed-back arrangement, Muliard 6V6G beam output pentade ensures magnificent tone, coupled with high output.

5Y3G — Full wave vacuum rectifier for the "Club Special" is the standard Mullard 5Y3G.

5Y3G — Rectifier chosen for the "Acoustic Superhet" is the Mullard 5Y3G, actal equivalent af the well-known 80.

For the

The latest Muliard Valve Characteristics Chart contains full data on over 300 valve types, including thase shown above. Send 6d. in stamps NOW for your copy, to the address given.

Mullard

Mullard-Austrolia Pty. Ltd., 367-371 Kent St., Sydney, N.S.W.

Telephone - - - - - MJ 4688

Shortwave Review CONDUCTED BY L. J. KEAST

German Freedom Station Again ★ Japanese National Anthem News from France ★ WPIT Goes to Boston ★ Girth Control

NOTES FROM MY DIARY -

German Freedom Station Again

According to the B.B.C., the German Freedom station is on the air again. Remember, we used to hear them on 29.8 metres round about 6 a.m., and sometimes on 40.9, 40.8 and often on 40.6 metres. Just about this time last year the signal on 40.6 metres was equal to anything on the air at that time.

Now they have shown up on another wave-length; this time it is 30.6 metres and from 6 a.m. are coming through at fair strength. I am indebted for the advice to my old friend, Gus Muller, who by the way was, I think, the first man in this country to report the German Freedom Station way back in the early part of 1939. The station being heard now opens with the familiar "Actung! Actung!" and continuing in German, "Here is Germany on 30.6 metres. We are on the air at 8 p.m., 3.30 a.m. and 12, 19.30 and 22 o'clock Central European Summer time." (8 p.m., 3.30 a.m. and 6 a.m. Sydney time). Session generally lasts about forty-five minutes.

Japanese National Anthem

Mr. Schooth, of Brisbane, a good, reliable reporter to this magazine, considers JZK must use both sides of a 12-inch record for the Japanese National Anthem. Well, Kimigayo may take some time to play, but at commercial broadcasting rates, I guess "The Internationale" would cost "Moscow Calling" a pretty penny.

Dr. Gaden tells me a very fine series, "Cameos of New Orleans," is put over every Monday morning at 6.30 through WLWO, 19.67 metres.

Mr. Nelson, of Cairns, writes that he logged my stranger on 41 metres, but, like myself, was unable to catch the final announcement which would have given us the station's identity.

In last issue I erroneously stated that the verification from YV5RM was Mr. Cushen's first from South America. This should have read, of course, "on the 60 metre band."

News From France

The French delegates are asking that another powerful station, Radio Paris, be allowed to broadcast news. Before the armistice, various stations in North Africa were under different Ministries. Radio Tunis was controlled by the Metropolitan Radio Com-

mission, Radio Algiers by the Ministry of the Interior, and Radio Rabat by the Ministry of Foreign Affairs. They will now be all under the authority of the Vice-President of the Cabinet. So listen for Paris Mondial and Radio Paris.

Mr. Cushen says he has been hearing a station on 12,862kc—"Station—Press Wireless." This is W9XHD, Elmin, Illinois, U.S.A., 23.32m. They give Press wireless tests from 5 to 8 a.m.

WPIT Goes to Boston

According to the N.Y. "Times," to improve transmission to South America, short-wave station, WPIT, Pittsburg, will be moved to Boston to gain the advantages of the salt-water route to the Southern Hemisphere.

Using six channels, the station is expected to be on the air from the new location this Fall with its beam trained on Latin America during thirteen hours of its present sixteen-hour broadcasting day.

Engineering tests are said to have indicated that inland transmitters are not as effective in reaching down to Rio as are those which flash their waves over the ocean.

Had the above been printed in February issue as was intended, reporters would not have become confused with the Boston broadcasts.

Several have written in that WBOS is being heard on 25.27m, but actually this is WPIT. However, WBOS is on the air, but has been opening at 7 a.m. on 9570kc, 31.35m in Spanish.

Probably WPIT will later on use the WBOS call-sign, as it would certainly localise it, but at present they announce "WPIT ——, with studios in Boston."

I am concerned at not hearing Herbert Hodge, London motor-cab driver 3306, who used to be a regular broadcaster in the series, "London Log." When this was discontinued, he was often heard in various references to the bombing of London. In fact, he "appeared" at the mike so often that it makes his absence, without any explanation, conjure up unhappy thoughts. There must be many like myself who enjoyed his session on alternate weeks with Howard Marshall in "London Log." Therefore, if anyone can offer any explanation as to why he is missing, I would be crateful.

Favour Winter

While I love the summer and the surf and all that goes with this time of the year, I'm inclined to believe I favour the winter, for it brings us the daytime stations. One feels kind of lonely when turning on the set and finding silence, which is the case for a long period at the present time. But I have a faint suspicion that "just around the corner" our old pals or at least some of them are likely to show up pretty soon.

As I write these notes (it is just on 6 p.m. and a Sunday), KGEI are as loud and clear as a local. Thinking back, I remember this morning at 7.30 there were something like eight or nine stations on the 41-metre band at splendid strength. Later in the morning, after 10 to be exact, I listened to a church service from Bandoeng on YDC at very good stength and the same programme was coming through at fair strength on YDB, 15,315kc, 19.59m. These stations usually close at 10.30 to open again at 1.30 p.m., but on Sundays continue the first morning session till 12.30 p.m., I

Talking of good morning stations, one must include GRW, who at 6.45 give news intended for the home service. What a signal! Then you have Belgrade, Moscow, Berlin, Schwarzenburg and several others that all seem to make, for me at any rate, a pleasing diversion from our regular night stations; even if they are the same cities, the different country for which the transmission is intended makes them sound new.

Well, after all these months my 41-metre stranger has been run to earth. The South African suggestion (prompted by the hour mentioned) turned out a help. It is the Post Office Station, Salisbury. There are many towns of this name. One quickly thinks of Salisbury Cathedral; being South Australian-born, my thoughts run back to the beautiful Salisbury oranges, while some of our American readers will think of Maryland. But our concern at the moment is in the capital of Rhodesia, with a white population of 9,625. Down she goes in the Book of Records and like good DX-ers we're off on another hike.

Girth Control

ternate weeks with Howard Marshall one can offer any explanation as to why he is missing, I would be grateful.

Can't help but notice the number of S.W. stations putting over physical jerks, so if that bay window is assuming XOS proportions you can tune into: JVW-3, 25.60m, at 7.30 a.m.,

while at 9 a.m. VLW, 25.36m, will tell | European and Central transmitters | goes in the book of words as GRV, you the story in language you might understand. During the afternoon you can touch your toes the Russian way. (Explained explicitly through RNE, 25m.). If this isn't enough you will find YDC, 19.80m, at 8 p.m. will recommend ways of keeping that schoolboy figure. Quite likely the Cubans or Europeans include the same thing in their schedules, but already my new suit looks like a farmer's smock, so that is sufficient for me.

Radio Sales

Here are the figures regarding sales of radio sets in America, taken from "Radio To-day" (New York):— Sets in use -

1939	45,200,000
1940	50,000,000
Car Radios —	
1939	6,500,000
1940	7,500,000
Portables —	
1939	900,000
1940	1,800,000
Sold by Retailers —	
1939	9,000,000

1940 11,200,000 While war news has probably been credited with the reason for the great increase in sales, it is still quite likely your own "Australasian Radio World" has contributed also. The number of occasions on which, in America, it is referred to as the Australian authority on short-waves is very pleasing.

SVM, Athens

SVM; Athens (9935kc, 30.19m), just before closing the other morning announced that they had been informed by Cairo, Egypt, that news in Italian would be broadcast by Cairo at 7.50 p.m. Athens time (3.50 a.m. Sydney), on 10,055kc, 29.83m, and 7865kc, 38.15m. This is interesting, because advice from Egypt a little while ago said that only the 38.15m and 44.24m outlets were being used, and simultaneously. The transmitters referred to by Athens are of course, SUV and SUX.

London Changes

Listeners have doubtless been concerned with the suddenness in which London transmitters, particularly at night, would without a word of warning go Dutch, German or perhaps French. Evidently more venturesome souls than myself have put into words what has only been a bad thought with me, and London during the second week in February recommended that we listen over the week-end and hear how this state of affairs was to be overcome as and from Monday, February 17. I copied what I could, and under Great Britain in "Loggings" I have shown the changes in times and frequencies that particularly affect us. However, so many of the Home,

are heard here, I will as opportunity permits try and get these. Reporters will please me if when writing they give details of any schedules they hear between 1 and 4.30 a.m., a period in which my set seems to practice "black-outs."

New London Transmitters

Several, like myself, have been puzzled with a Daventry transmitter right off the beaten track, viz., 24.92m. Heard at various times, the signal was exceptionally good; in fact, I chose it one Saturday afternoon to get the B.B.C. news at 2.30. No callsign was heard and even in the mornings B.B.C. simply said, "---and on four transmitters in the 25-metre band." (These would, of course, be GSE, 25.29m, GSN, 25.38m, GSD, 25.58m and our little stranger.) However, the secret is out, and down he good; news at 7.55.

24.92m.

Mr. Muller's find on 42.06m is GRT, and the correct call-sign for 49.34m, so I am told, is GRR. Apparently GRW, 48.82m, has gone silent.

Good Morning Signals

Trying again the other morning to run to earth my 30.77m Frenchman, I ran over the bands and found some very good signals, amongst which I remember: SVM, Athens, 30.196m, at 5.45 (he actually opens at 5.40). GRR, London, 49.34m: Gives Home news at 6 - and what a signal! 2RO-11, Rome, 41.55m: News at 6.35; splendid (signal, I mean). GRY, London, 31.25m: News at 6.45. WCBX, New York, 31.09m: Very fair at 6.55 with news. WRUL, Boston, 25.45m: "Friendship Bridge," very good, concludes at 7.30. WGEO, New York, 31.48m: Very

STATION PARTICULARS

(Under this heading, as space permits, we will give brief details of stations.) (See October, December, January and February issues for previous notes.)

AMERICA (Central)

Costa Rica

Costa Rica is a republic of 23,000 sq. miles in Central America, with a popula-tion of 525,000. Agriculture, cofiee and banana culture. San Jose, capital, with a population of 52,000, is noted for its many fine buildings.

TI4NRH, Heredia (9690kc, 30.96m): This 500-watt station is owned by Amando Cespedes Marin, Apartado 40. Present schedule is: Wed., Fri. and Sun., noon to 1 p.m., and consequently logging may be difficult, but for a correct report, and it MUST be correct, a beautiful card is sent, providing the report was accompanied by an International Reply Coupon. "The Voice of Costa Rica" was founded on May 4, 1928, and in May, 1938, the writer of these notes reported the station and received a beautiful diploma from friend Marin. Situated in Heredia, the city of flowers and coffee trees, TIANRH is one of the original five short-wave stations of the world. Plenty of English is spoken, and the interval signal is often a train puffing or bells. N.R.H. means New Radio Home. Truly an interesting station.

TIPG, San Jose (9620kc, 31.19m): "La Voz de la Victor" is owned by Perry Girton, Apartado 225. Interval signal is chime, and signs off with march, "Mi Teniente." and signs off with march, "Mi Teniente."
Power is 1000 watts, and it is probably
the loudest of the Central Americans. Schedule: 10 a.m. to 2.30 p.m.; 10 p.m. to 12.30 a.m.; 3 to 5 a.m. Is generally excellent from 10 p.m.

TIEP, San Jose (6690kc, 44.82m): "La Voz del Tropica" is owned by Eduardo Pinto Hernandez, Apartado 257. Power is 500 watts, and station is on air from 10 a.m. to 3 p.m. Reception here is only fair, and best time is just before they close. Signs off with "Under Hawaiian Skies."

THS, San Jose (6165kc, 48.68m): "Radio-emisora Para Ti." Power unknown. Own-ed by Luis J. Saens, Apartado 3. Opens with "Washington and Lee Swing," and signs off with "Adios mi Chaparrite" ("Farewell My Friends"). Schedule: 3 to 5 a.m., 9 a.m. to 2 p.m. Has been re-ported heard at 10 p.m.

TIG-PH/TIX-GP3, San Jose (5824kc, 51.50 m): Both owned by Gonzalo Pinto Hernandez, Apartado 800. TIG-PH, "Alma Tica," has a power of 1500 watts, while TIX is only 1000 watts. The change-over TIX is only 1000 watts. The change-over may be noticed at 1 p.m. TIX-GP3, which actually relays the broadcast station, TIX, has for a slogan, "Estacion 'X' La Reina del Aire." Signs off with "Good Night Melody." Schedule: 10 p.m. to midnight; 3 a.m. to 5 a.m.; 7 a.m. to 3 p.m. Has been reported in N.S.W. from 10 p.m., but often spoilt by morse. Is heard in New Zealand in afternoons, but not here. On looking at above carefully, readers will note the call-sign after international will note the call-sign after international Prefix, TI, is built up around the owner. This list does not cover by any means the complete line-up of stations in Costa Rica, but refers to those more often heard.

El Salvador

A republic on the Pacific coast of Central America, adjoining Honduras and Guatemala. Area, 13,183 sq. miles. Agriculture and minerals. Population, 1,437,611. Capital, San Salvador, 90,000.

YSPA, San Salvador (10,400kc, 28.55m):
"La Voz de Cuscatian," owned and operated by Fernando Albayeros-Sosa. ated by Fernando Albayeros-Sosa. Schedule: 11.10 p.m. to midnight; 4 a.m. to 6 a.m.; 9.30 a.m. to 2.30 p.m. Opens with march and chimes. Interval signal is 10-note chime. Has been heard in N.S.W. from just after 11 p.m., but is reported heard in afternoon in N.Z.

YSPB, San Salvador (6575kc, 45.63m): This is shown in some magazines as YSP, and schedules vary. Have no particulars ex-cept that I understand it is conducted by owner of YSPA.

YSM, San Salvador (11,710kc, 25.62m): "Alma Cuscatleca," Radiodifusora Nacional, with transmitters at Cuscatlan. is a Government station. Address; Direc-tor-General de Telegrafos, Telefonos y Radio Nacionales. Opens with march, "Gerado Earrios." Interval is bird call. Schedule: 4 to 5 a.m.; 10 a.m. to 12.30

YSD, San Salvador (7894kc, 37.98m): Same remarks as YSM, exception schedule is: 10 a.m. to 1.30 p.m.



ALL TIMES ARE AUSTRALIAN EASTERN STANDARD

Several have written in appreciative terms regarding my attempt to give schedules, so more have been added. But, as I am continually reminded by the proprietor, space is limited. Therefore, reporters must not take umbrage if names do not appear after each station. Where unusual happenings are mentioned, the one responsible for the advice will be credited.

AUSTRALIA AND OCEANIA

Unchanged from last month.

Schedule: 7-8 p.m. except Sunday. ... 9535kc. 31.46m Most likely spoilt by JZI, who open at 6 also. Heard nicely on closing at 3.30 p.m. (Gaden).

New Caledonia:

AFRICA

to 6.15 p.m. Fairly good about 6 p.m. (Fitzgerald, Gaden).

TPZ-2, Aigiers 8960kc, 33.48m **PZ-2,** Aigiers 8960kc, 33.48m As **TPZ.** R5 at 5.20 a.m. (Byard). Now quite good (Fitzgerald). Better in afternoons (Schooth, Gaden).

Belgian Congo:

Opens about 4.55 a.m. Good till closing, which may be 5.45 or 6.15. Said operating simultaneously on 19.67, 25.58, 31.40 and OPM, Leopoldville 49.42m.

M., Cairo 7865kc, 38.15m Heard regularly when opening at 4.30 a.m. Still gaod signal 6.30 a.m. (Schooth, Byard).

French Equatorial Africa:

Yeak at 6.30 a.m. (Byard). Fair at 4 p.m., very weak at 11 p.m. (Muller). English session from 5.45 a.m. direct to U.S.A.

French Morocco: CNR, Rabat 12 Schedule: 4 a.m. to 7 a.m. 12,831kc, 23.38m Heard announcement on Saturday, February

French West Africa:

Senegal: A, Dakar 9405kc, 31.90m Very weak at 5.15 a.m. Suffers from morse interference.

Gold Coast:

British West Africa:
ZOY, Accra 4915kc, 61.0
See particulars under "New Stations" 4915kc, 61.04m February issue.

South Africa:

Kenya: **27LO**, Nairobi 6083kc, 49.31m Schedule: 2.15 a.m. to 5.15 a.m. News at VQ7LO, Nairobi 2.30 and 4.

Fair at 5 a.m. Not often heard (Gaden). ZRH, Pretoria 6007kc, 49.94m Very good at 3.30 a.m., but just heard at 6 a.m. (Gaden).

THE POST OFFICE STATION, Salisbury 7317kc, 41m

See under "New Stations."

Portuguese East Africa: Mozambique:

CR7BE, Lourenco Marques 9710kc, 30.9m Schedule: 5 to 7 a.m. except Mondays. News 5.55.

CR7AA, Lourenco Marques 6035kc, 49.75m Natal: ZRO, Durban

9750kc, 30.75m Closes at 1 a.m. after B.B.C. News. Spanish Morocco:

Radio Falange, Tangiers 7090kc, Schedule: 6 to 8 a.m. All Spanish. 7090kc, 42.31m Tunisia:

Redio Tunis, Tunis Adio Tunis, Tunis 15,650kc, 19.17m May be heard between 2.30 and 6 a.m. See "Station Particulars" in February issue.

AMERICA

Costa Rica: TIPG, PG, San Jose 9620kc, 31.19m Probably the loudest of the Central Ameri-

cans. Good at 2 p.m. and from 10 p.m. **EP,** San Jose 6695kc, 44.82m TIEP, San Jose IEP, San Jose ... 6695kc, Not so good at 10 p.m. (Gaden). Salvador:

YSPA, San Salvador 10,400kc, 28.55m Schedule: 11.10 p.m. to midnight; 4-6 a.m.; 9.30 a.m. to 2.30 p.m. R2 at 11.15 p.m. (Byard).

Note change in call-sign.—Ed.

YSPB, San Salvador 6575kc, 45.63m Guatemala: 15,170kc, 19,79m

TGWA, Guatemala City 15,170kc, 19.79m Monday mornings till about 8.15. TG5JG, Guatemala City 11,440kc, 26.22m Has been reported heard in late afternoon. TGWA, Guatemala City 9658kc, 30.98m

Heard at 3 p.m. TGQA, Quezaltenango 6400kc, 46.88m Excellent Sunday afternoons at 4.30 p.m.

NEW STATIONS

THE POST OFFICE STATION, Salisbury, Rhodesia (7317kc, 41m): No particulars except plays modern records and announces title and number of same. Speaks in perfect English and, when giving final announcement at 6 a.m., is more often than not overshadowed by morse (VJR, Rock-hampton, 1 think). American mail just to hand gives frequency as 7210kc (41.60m).

RADIO CANADA, Quebec (6160kc, 48.70m): Frequently says "Ici, Radio Canada." Only French spoken. Does not appear to be on every night and schedule varies. Generally heard from about 9.30.

CS2WD, Lisbon (6200kc, 48.38m): This is not actually a new station as it is shown in American files, and until this last month on 5.97m.c. But it has not been logged in Australia for ages as far as I know. Slogan is, "Emisora Catholica Portuguese." Schedule appears to be 6 to 9 a.m. However, while heard at good strength at 6, the signal is noisy by 7. Only Portuguese spoken.

appears to have replaced YNOP.

TG-2, Guatemálá Číty 6200kc, 48.39m R7 at 5 p.m. (Cushen).

Honduras: N, Tegucigalpa 5875kc, 51.11m 'La Voz de Honduras." R5 at 9 p.m. HRN, Tegucigalpa

(Taylor).

HRPI, San Pedro, Sula 6350kc, 47.26m

Schedule: 9 a.m. to 1.30 p.m. and 9 to Eco de Honduras." Identified by

marimba music. at terrific strength in Kansas, Received U.S.A. (Olthoff).

Nicaragua: YNOW, Managua 6850kc, 43.80m Schedule: 10 a.m. to 1 p.m. See "New Stations."

Panama:

Only heard weakly now after 10 p.m.

HP5J, Panama City 9607kc, 31.22m
Schedule: 10 p.m. till midnight.

Weak after 10 p.m. HP5K, Colon 6005kc, 49.97m

North: WCBX, New York 21,570kc, 13.91m Not audible at Randwick. WCBX, New York 17,830kc, 16.81m

Schedule: 1 i p.m. ta 4 a.m. News, midnight,

1.15 and 2.30 a.m.

WNB1, Boundbrook 17,780kc, 16.87m
Schedule: Midnight to 10.45 a.m. News 1 and 3 a.m. Fair to good at 7 a.m.

WRUW, Boston 15,350kc, 19.54m Schedule: 5 to 8.35 a.m. News at 6.30 and 7.30 a.m.

Heard from 1.30 p.m. with fair signals. KGEI, 'Frisco

WGEA, Schenectady 15,330kc, 19.56m Schedule: 2.15 a.m. to 9 a.m. News, 4.45 and 7.55 a.m. Good at 7 a.m.

Excellent in mornings.

WPIT, Boston 15,210kc, 19.72m Note new location.

Note new location.

Heard occasionally at 11 p.m.

13,690kc, 21.93m

Sundays at 2 p.m. (Taylor, Keats).

WPIT, Boston 11,870kc, 25.26m
Opens at 7 a.m.. News 9 a.m.

WCBX, New York 11,830kc, 25.36m
Schedule: 4.30 to 6.30 a.m.
Opens at 4.30 a.m. with News.

WRUL, Boston 11,790kc, 25.45m
Schedule: 1 a.m. to 3 a.m. (News 2.45 a.m.); 5 a.m. to 8.35 a.m. (News 6.30 and 7.30).

RUW, Boston 11,730kc, 25.58m Schedule: 9 a.m.-1.50 p.m. News 10 a.m. (Gaden).

11,710kc, 25.62m

Schedule: 8 d.m. to 10.75 d.m. (SEI, Frisco ... 9670kc, 31.02m Schedule: 4 to 6 p.m. (News 5.55 p.m.); 10 p.m. to 3.10 a.m. (News 10.30 p.m., 12.30 a.m., 1.30 a.m., 3 a.m.).

WRCA, Boundbrook ... 9670kc, 31.02m Very good from 3-4 p.m.

WCBX, New York ... 9650kc, 31.09m Schedule: 6.50 to 9 a.m. News at 6.55 and 8.45

and 8.45. 9590kc. 31.28m

WLWO, Cincinnati 9590kc, 31.

Heard closing at 4 p.m. Weak signal.—

WCBX, New York 6170kc Good some afternoons (Schooth). 6170kc, 48.62m

R5 at 4 p.m. (Cushen). In parallel with XYZ. 3490kc, 86.00m WCAB, Philadelphia . 2,500 watts. Apartado 99. This is a good | station and should be heard in Australia Mexico: (Shields, Boulder Creek, U.S.A.). HJBB, Cucuta, Santender del Norte Signs off at 2 p.m. with an R10, Q5A5 signal (Olthoff, Kansas, U.S.A.). 15,200kc, 19.74m 12,090kc, 24.83m XEXA, Mexico City 6180kc, 48.54m Peru: South: OAX4R. Brazil: 12,015kc, 24.97m and 12.15 a.m., good

30Y, Shangkai (These two reports are very interesting, as previously have only been noted in a.m.-Ed) PYA-2, Rio de Janiero 9205kc, 32,59m **XGOY**, Shanghai 11,900kc, 25.21m 7.30-8.30 a.m.; 8 p.m.-2.50 a.m. (News at Not heard for many months (Gaden) 8.15 p.m.); 3-4.35 a.m. MHA, Shanghai ... 11,885kc, 25.24m Schedule: 7 p.m. to 1 a.m. News, 10 p.m., 12.15 a.m. Children's session 7 to 7.15 PRA-8, Pernambuco 6010kc, 49.92m Not heard for a long time (Gaden). XMHA, 11 p.m. (Gaden). British Guiana: British Guiana: VP3BG, Georgetown 6130kc, 48.94m Uruguay: This country is in the news again. Ecuadar: XGOK, Canton 11,605kc, 25.75m GOK, Canton 11,605kc, 25 Strong each night. News at 10.30 p.m xozs, ported by Mr. Byard and Mr. Keats, of Ed.) aunceston. Chile:
CB-1180, Santiago 11,945kc, 25.12m
Bugle notes when closing at 3 p.m.
(Cushen). Good at 9.45 p.m. (Gaden).
CD-1190, Valdivia 11,910kc, 25.19m
American mail says "Now off the air," as Venezuela: XGOX/XGOY, Chungking ... 9720kc, 30.85m 10-10.20 p.m.; midnight to 12.10 a.m.; 1-2 a.m.; 5-7.20 a.m. GOY, Chungking 9635kc, 31.14m Schedule: Midnight to 12.55 a.m. News at XGOY, Chungking ... midnight.

XGOY, Chungking 9500k.
5 a.m. to 7.20 a.m. in Chinese. also CB-1185. 9500kc, 31.58m Burma: XYZ, Rangoon JFK, Pereira, Caldas 6095kc, 49.22m Note new frequency.—Ed. Heard signing off at 1.30 p.m. (Olthoff, Kansas, U.S.A.). "La Voz Amiga" ("The Friendly Voice"), HJFK, Pereira, Caldas (Keats) XGOY, Chungking 9,500kc, 31.30th.
Often heard at 6.30 a.m. (Gaden).
7970kc, 37.6m (Gaden, Bantow). Portuguese China: 6080kc, 49.34m CRY-9, Macao RY-9, Macao 6080kc, 49.34m Schedule: 10.30 p.m. to 1 a.m. Mondays ALL-WAVE ALL-WORLD DX CLUB Quality is invariably poor. Application for Membership The Secretary, DX CLUB All-Wave All-World DX Club, Dutch East Indies: 117 Reservair Street, PMA, Bandoeng 19,380kc, 15.48m Schedule: 10.15 to 11.15 p.m. News, 10.45. 19,380kc, 15.48m Sydney, N.S.W. I.WORL Dear Sir, Good from 10.15 p.m. I am very interested in dxing, and am keen to join your Club. The details you require are given below: Schooth). (This is reldom reported. Schedule is 1.30 to 5 p.m., and on Sundays from 10.30-Ed.) Name Address Opens at 8.30 a.m. Excellent in exercises at 8.45 a.m. Marvellous improvement (Fitzgerald), Good from 7.30 p.m. [Please print both plainly.] My set is a..... (Give make or type, 11.650kc. 25.75m PLS, Java ... number of valves, and state whether battery or mains operated). Mr. Perkins, of Malanda, Queensland, heard this one at good strength one night at 10.10. (I have no particulars; perhaps it

I enclose herewith the Life Membership fee of 3/6 [Postal Notes or Money Order], for which I will receive, post free, a Club badge and

(Note: Readers who do not want to mutilate their copies of the "Radio Warld" by cutting out this form can write out the details required).

a Membership Certificate showing my Official Club Number.

was on test the same as PLM, PLQ and

testing here, I heard the announcement at 10.50 p.m.: "Hullo, Manila. Hullo Hong Kong. This is Java. PLN, Bandoeng, Java." More music, and repeated once or twice till 11, when they appear to close without

any further announcement.

P, Bandoeng 11,000kc, 27.27m
Schedule: Same as YDC.

(Continued on page 36)

PLT.--Ed.)

PLN, Bandoeng

LOGGINGS (continued)

Now high-class till after 10 a.m. (Gaden). Only fair at night. Not up to standard of YDC (Fitzgerald).

PLQ, 10,680kc, 28.09m Same remarks as PLN.

PMN, Bandoeng 10,260kc, 29.24m Schedule: Same as YDC. Good every night.

YDB, Bondoeng 9550kc, 31.41m Schedule: 7.30 p.m. to 1.30 a.m. Fairly strong late evenings (Bantow).

7, —— 9419kc, 31.85m

Same remarks as PLN and PLQ. 7250kc, 41.38m PLT, YDA, Tandjongpriok Fair at night (Nelson).

YDX, Medan PMY, Bandoeng 5145kc, 58.3m

Good, but noisy (Hastings). 4960kc, 60.48m YDF, Soerabaya Loud but noisy (Hastings).

4810kc, 62.37m Good, when QRM not too bad (Taylor) 3320kc, 90.36m YDH-4. R5 at 12.30 a.m. (Taylor). (This is the 30watt station mentioned by Mr. Cushen in Xmas issue.—Ed.)

YDA, Tandjongpriok French Indo-China:

11,780kc, 25.47m Radia Saigon, Saigon 11,780kc, 25.47m Schedule: 8.40 p.m. to 2 a.m. News, 8.45

p.m., 1.45 p.m.
"The Voice of France in the Far East" is mentioned by all reporters as good. At 9 o'clock one night **Radio Saigon** were telling (in English) Radio Bangkok what they thought of them and suggesting that telegraphic services be restored without delay or else —. It took them seven minutes to warn Bangkok; and then, what I thought Good (Bantow, Cushen, Deppeler, Knewstubb).

Hong Kong: ZBW 9525kc, 31.49m Schedule: 8 p.m. to 1 a.m. Relays B.B.C. News at 11 p.m.

Mr. Beattle is finding it difficult to hear B.B.C. at 11 p.m., probably getting a side wave of JZ1 .-- Ed.

India: VUD-3, Delhi 15,290kc, 19.62m Fair signal in afternoon (Nelson, Schooth, Byard) News at 1.20 p.m. and 6 p.m. (Beattie)

VUD-4, Delhi 11,830kc, 25.36m Nightly from 9.30 p.m. Closes 3.20 a.m. News, 10.30 p.m., 1.50 a.m., 3.15 a.m. UD-2, Delhi 9590kc, 31.28m VUD-2, Delhi

OSL EXCHANGE

An enthusiastic dxer wha wishes ta exchange his card with ather club members is:

MAX STEVENS (AW648DX), 270 Bulwara Raad, Broadway, Sydney.

Schedule: 9.30 to 2 a.m. News, 10.30 p.m., 1.50 a.m. **VUC**, Calcutta 6110kc, 49.1m Heard between 2.15 and 2.45 a.m. (Hal-

lett) 6085kc, 49.30m VUE, Delhi

60.48m but Mr. Cushen advises they move to 87

metres at 11.45.

 VUB, Bombay
 4880kc, 61.48m

 Not as good as two months ago (Hastings)
 VUC-2, Calcutta
 4840kc, 61.98m

 Weakening (Hastings). 3450kc, 87.00m

SAVE MONEY SUBSCRIPTIO Order Yours To-Day

Make sure you get every issue as soan as it is published. Place on order with your newsogent or send direct to us for a subscription.

> IT SAVES YOU TIME! IT SAVES YOU MONEY!

We guarantee that every subscriber has his copy posted the same day it comes off the press. SPECIAL

5/3 6 issues 12 issues 10/6 20/-24 issues ... POST FREE

Enclosed please find remittance for 10/6 in payment for an annual subscription to the "Austrolosian Rodio World," commencing with the

NAME STREET and NUMBER

STATE

THE AUSTRALASIAN RADIO WORLD 117 RESERVOIR STREET, SYDNEY

Opens at 11.45 p.m.; good signals but noisy (Cushen).

Japan: (Tokyo considered source of supply unless otherwise mentioned)

15,160kc, 19.79m 11 a.m. (Schooth, Opens up fairly well at 11 a.m. Gaden). R4 at 4.20 p.m. (Byard).

JLG-4, -15,105kc, 19.86m Very good between 7 and 8 p.m. gerald). Fair from 11 a.m. (S (Fitz-(Schooth Byard, Gaden).

Heard calling at 8 p.m. on January 5 what sounded like HJAA. Very loud signal sounded like HJAA. Very loud signal (Schooth). Heard calling KHE (Gaden). Weak at 10 p.m. (Flegg). Weak midnight; better 1 a.m. (Flegg, Keats).

11,815kc, 25.39m JVZ-2 News at 11 a.m. (Gaden)

11,800kc, 25.42m JZJ Weak at 10 a.m., but powerful at night. News at 8.30 (all reporters).

11,720kc, 25.6m L-WVL Very loud from 7.30 p.m. (all reporters).
Heard at 10 a.m. (Schooth). Also heard from 7.15 a.m. Physical exercises to accompaniment of piano at 7.30 a.m.—Ed.

9920kc, 30.23m JDY Fair signal, poor quality.

9695kc, 30.96m JIE-2, Heard from 7 p.m. in parallel with JVW-3 (Schooth, Byard).

Good from 4.30 p.m. with News (Beattie). JZI Excellent 5 to 6 p.m. (Mitchelhill). Opens at 6 p.m. and puts VPD-2, Suva, out of -Ed. business.-

E, Tyureki 7290kc, 41.15m Good at 8.30 a.m., but weak by 10 a.m. JIE, Tyureki (Gaden).

JVW 7257kc, 41.34m Loud around 5.30 a.m.

6190kc, 48.47m JLT Fair around 5 a.m. (Hastings, Taylor). TCY, Hsinking 11,775kc, 25.48m

MTCY, Hsinking 9545kc, Good around 7.30 a.m. (Deppeler, 9545kc, 31.43m

Taylor, Schooth). Malaya:

ZHP-1, Singapore Good from 9 p.m. 9700kc, 30.92m .. 7250kc, 41.38m

ZHJ, Penang Philippines:

(Manila, unless otherwise stated) KZRH Apparently abandoned for time being. Mr. Hallett reports hearing announcement on January 6 that, unless listeners wished the continued, it would be dispensed session with. (Session referred to, 2 to 3 a.m.-Fd.

9640kc, 31.12m KZRH Acclaimed by all reporters as the strongest of the Manila stations. (6 p.m. to 2 a.m.; News at 11.45 p.m.-Ed.)

KZRM 9570kc, 31.35m Generally spoilt by Russian.

9500kc, 31.58m KZIB Not up to standard (Schooth). I concur. Ed.) KZRF

... 6140kc, 48.86m Classed as a champion. KZRC, Cebu 6100kc, 49.18m

Very strong at 11 p.m. KZIB 6055kc, 49.54m this otherwise loud signal. Noise spoils

GREAT BRITAIN E.T., Eastern Transmission; P.T., Pacific Transmission; A.T., American Transmission. "This is London calling. Here is the News."

21,550kc, 13.92m GST E.T., 8.55 p.m. to 2.30 a.m. 21,530kc, 13.93m **GSJ**

E.T., 11.45 p.m. to 2.30 a.m. 21,470kc, 13.97m **GSH**

No particulars. E.T., 8.55 p.m. to 2.30 a.m.; P.T., 5.30 to 8 p.m. GSV

GSG 17,790kc, 15.86m
E.T., 8.55 p.m. to 11.30 p.m.
GSP 15,310kc, 19.60m
P.T., 5.30 to 8 p.m.
GSI
P.T., 4.10 p.m. to 8 p.m.; 2.55 a.m. to
8 a.m.
GSO 15,180kc, 19.76m
GSF 15,140kc, 19.82m
ET 055 4- 11 30 D.T. 530
E.T., 8.55 p.m. to 11.30 p.m.; P.T., 5.30
to 8 p.m. 2.55 a.m. to 8 a.m.
GRV 12,039kc, 24.92m
GSE 11.860kc. 25.29m
8.55 p.m. to 2.30 a.m.
GSN 11,820kc, 25.38m
9.55 nm to 2.30 nm () 2.55
8.55 p.m. to 2.30 a.m.; 2.55 a.m. to 8 a.m.
GSD 11,750kc, 25.53m
E.T., 8.55 p.m. to 2.30 a.m.; P.T., 5.30 to
8 p.m.
A.T., 8.20 a.m. to 2.45 p.m.; 2.55 a.m
8 am

WITH THE REPORTERS

Twenty-eight gentlemen have helped me compile our loggings this month.

They are:

Wm. Bantow, Edithvale, Vic. A. Beattie, New Lambton, N.S.W. P. Byard, Launceston, Tas. H. A. Callender, Hobart, Tas. A. T. Cushen, Invercargill, N.Z. A. Deppeler, Edmonton, Q. J. J. Fitzgerald, Randwick, N.S.W. A. L. Flegg, Melbourne, Vic. Dr. K. B. Gaden, Wallumbilla, Q.

N. E. Gandy, Wellington, N.Z. R. Hallett, Enfield, Sydney.

D. J. Hastings, Ashgrove, Q. J. Horn, Hurlstone Park, Sydney. B. W. Keats, Launceston, Tas. E. Knewstubb, Lyttleton, N.Z.

K. B. Mitchelhill, Muswellbrook, N.S.W.

G. Muller, Newtown, Sydney.

S. I. Nelson, Cairns, Q.

Martin J. Olthoff, Independence, Kansas, U.S.A.

W. H. Pepin, Maylands, W.A. H. Perkins, Malanda, O.

M. Rogers, Hunter's Hill, Sydney.

C. Schodel, Brisbane, Q.

E. J. Shields, Boulder Creek, California, U.S.A.

R. C. Schooth, Deagon, Q. P. L. Smith, Dunsborough, W.A. E. J. Stanke, Mt. Gambier, S.A.

R. Taylor, Mosman, Sydney. Gentlemen, I thank you.

Send in reports as fast as you hear anything unusual; also items for "Help Wanted."

GKX 9690Kc, 30.96m
2.55 a.m. to 9 a.m., 3.30 p.m. to 8 p.m.
GRY 9600kc, 31.25m
A.T., 8.20 a.m. to 2.45 p.m.; P.T., 4.10
to 5 p.m.; E.T., 8.55 to 10 p.m.; 2.55 a.m.
to 8 a,m.
GSC 9580kc, 31.32m
P.T., 4.10 to 5.30 p.m.; A.T., 8.20 a.m. to
2.45 p.m., 5.30 a.m. to 8 a.m.
GSB 9510kc, 31.55m
E.T., 11.45 p.m. to 2.30 a.m.; P.T., 4.10 p.m.
to 8 p.m.
GRU 9450kc, 31.75m
E.T., 11.45 p.m. to 2.30 a.m.
GSW 7230kc 41.49m

"ULTIMATE"

7-Valve Portable Mantel World-Wave Vibrator Model

SPECIALLY SUITED FOR OUTBACK CONDITIONS

A unique Duol-purpose high-quality set exclusive to "ULTIMATE." Two sets in one - a superior mantel model and easily-carried multi-wave Vibrator Portable. Instantly detachable lid effects the transformation.

Specially suited to Island reception. Magnificent performance under oll circumstances. Thorough dependability guaranteed by "ULTIMATE." Will sotisfy the most fastidious expert.

Take it anywhere - picnics, meetings, dances, booting parties, car outings, etc., etc. - performance will always be superb! Exclusive Light Ray Tuning (obtainable only in "ULTIMATE"). Five controls: Tone, Volume, Dial Lamp (for conservation of Battery Power), Wave Bond and Tuning; Broadcast 1600-550 kilocycles; Short-wave 16-52 metres; special 8-inch Rolo Reproducer (sealed against humidity); High Fidelity Push-Pull Output (unusuol in Vibrator Models); A.V.C. Spin Tuning, etc., etc. INSECT-PROOF!

Also obtainable in 5-Valve World-Wave Bottery Vibrator, in 6-Valve World-Wove, and 8 and 10-Volve All-Wove Electric

Cut out this Coupon ond post to-day.

GEORGE BROWN & CO. PTY. LTD., 267 Clarence Street, Sydney. Please send me particulars of "ULTIMATE" Radio Receivers as advertised in "Australasian Radio World."

NAME

ADDRESS



GEORGE BROWN & CO. PTY. LTD., 267 Clarence St., Sydney

(Continued on next page)

LOGGINGS

(continued)

GSL

GRR

2.55 a.m. to 4.15 a.m.

Appears to be silent.

2.55 a.m. to 9 a.m.

noise on PCV.-Ed.)

ing noise.

Vatican City:

CTV-2. Monsanto

at 3 a.m.

·CSW-6, Lisbon

CSW-8, Lisbon

Radio Bucharest

RW-96

Holland:

LVH Portugal:

A.T., 8.20 a.m. to 2.45 p.m. 6080kc, 49.34m

i a.m. to 9 a.m. News, 3 a.m. and 6 a.m. Excellent signal, too.—Ed.

3.30 p.m. to 8 p.m.; 8.55 p.m. to 2.30 a.m.;

Morning session is generally spoilt by noise.

Flegg, Keats, Taylor, Gaden, Schooth, Dep-peler, Gandy, and nearly all refer to swirl-

STATION ANANIAS
Reported by Byard, Stanke, Nelson, Beattie,

Reported last month by Dr. Gaden as heard

Schedule: Wed., Fri. and Suns, 7.05 to 8

CS2WD, Portugal 6200kc, 48.38m See "New Stations."

Schedule: 3 a.m. to 6.45 a.m.

a.m. Reports, please.—Ed.

R5 at 5.45 a.m. (Byard).

... 7132kc, 42.06m

6140kc, 48.82m

6110kc, 49.10m

11,148kc, 26.91m

11,040kc, 27.17m

7260kc, 41.32m

9245kc, 32.45m

(Schooth).
, Moscow 6110kc, 49.10m
Heard late at night and early morning.
Physical jerks at 7 a.m.
RW-96 6061kc, 49.5m
Midnight to 8 am
RV-59 6030kc, 49.75m
Great signal in morning (Schooth, Muller).
(In this I most certainly agree.—Ed.).
RV-15, Khabarovsk 4250kc, 70.59m
R7 at 9.30 p.m. (Taylor, Fitzgerald),
Spain:
EAQ, Madrid 9860kc, 30.43m
Good in mornings. EAJ-9, Malaga 7170kc, 41.75m
EAJ-9, Malaga /1/UKC, 41./5m
Radio Espagna, San Sebastian, 7210kc. 41.6m
Fair at 6.30 a.m. Radio Malaga, Malaga 7120kc, 42.1m
Hoard at fair strength at 620 a.m.
Heard at fair strength at 6.30 a.m.
Switzerland:
HBH, Geneva
Schedule: 11.45 p.m. Fridays to 1.10
a.m. Saturdays. News at 12.5 a.m.
HBJ, Geneva 14,535kc, 20.65m
First Sunday in the month. 3.45 p.m. to
5.10 p.m.
Radio Suisse, Schwarzenburg, 11,870kc, 25.28m
Not heard lately. Spoilt by VLQ-2.
HBO, Genoa 11,402kc, 26.31m
Same remarks as HBJ. Fair signal.
Radio Suisse, Schwarzenburg, 6165kc, 48.56m

Schedule: 4.30 to 7.30 a.m.

YUF, Belgrade 15,240kc, 19.68m

HELP WANTED

Stations reported but not identified.

ported but not actually identified. Readers will show a fine co-operative spirit if, where they can, they help us to establish their identity.

On 48.4m (just below Jap): From 6 a.m. Sounds like a South American (Gaden). (This may be CS2WD — see New Stations."—Ed.)

On 50.2m: About 10 p.m. Sounds like South American (Gaden). This is most likely HC2RX, Quito, 5970kc, 50.2m.—Ed.

Call-signs for the following Russians: 18.38m, 18.61m, 19.23m, 30.97m. logging.

This column contains stations re-|Some of these we have mentioned several times, but Mr. Byard is hearing them again.

On 30.77m, closing at 6 a.m., is a station that uses all French and is Free French. No call-sign or destination has been heard, despite a constant vigil by Mr. Muller and myself since he first drew my attention to it. Signal strength is invariably good, but may be considered only fair compared with Radio Roma just nearby on 30.72m. Unfortunately, the station is irregular, but is certainly worth

YUB, Beigrade Schedule: 2	 6110kc,	49.18m

SCANDINAVIA

LKQ, Oslo No reports.		 	11,735kc,	25.57m
Sweden: SBT, Stockholm	1	 	15,150kc,	. 19.8m

Schedule: 6 p.m. Sundays to 3 a.m. Mondays. Same schedule as SBT. 11,710kc, 25.63m SBP, Stockholm

MISCELLANEOUS

	12,110kc, a.m. (Gaden).	24.76m
Canada		

CKFX, Vancouver . 6080kc, 49.34m

See "New Stations."

Greece: SVJ, Athens 9825kc, 30.54m SVM, Athens 9935kc, 30.196m Schedule: 5.40 to 6 a.m. News 5.45. Twenty minutes in English directed to United Kingdom. Splendid signal.

Iran (Persia): EPB, Teheran 15,100kc, 19.85m Schedule is supposed to be: 6 to 8.30 p.m.

EQB, Teheran 6155kc, 48.74m Schedule is: 11.45 p.m. to 6 a.m. News 4.30 a.m.

Fair in early mornings.

Turkey: **TAQ,** Ankara 15,190kc, 19.74m Schedule: 3 p.m. to 4 p.m., 7 p.m. to 9.30 p.m. News 9.15 p.m.

9465kc, 31.70m TAP, Ankara . Schedule is: Midnight to 6.30 a.m. News at 4.15, and on Sundays a talk in English at 5.50.

Location Unknown:
"Christian Peace Movement," 9440kc, 31.76m
or 9530kc, 31.46m or 9228kc, 32.51m
May be any of these, between 5.45 and 6 a.m. (Muller). German Freedom Station

9804kc, 30.6m Opens at 6 a.m. with familiar "Achtung! Achtung!" Irregular.

WEST INDIES

Havana unless otherwise mentioned

Schedule: 11 a.m.-2.55 p.m.; 9.45 p.m. to COHI, Santa Clara .

OHI, Santa Clara 11,500kc, 26.09m Schedule: 5.30 a.m. to 9.30 a.m., 3 to 4 p.m., 9.45 p.m. to midnight. Good at 9.45 p.m. (Fitzgerald). R4 at 7

a.m. (Byard).

COCM 9835kc, 30.51m Schedule: 11 p.m. to 3 p.m. Heard well in mornings. Strong at 7.30 a.m. (Fitzgerald). R6 at

ll p.m. (Byard). 9360kc, 32.04m "El Progresso Cubano." Fair at 11.10 p.m.

(Byard). COCH ..

Note change in frequency. This is from Radio-Guia, the Cuban magazine. Is anyone hearing this station? This is no longer shown on Cuban lists. COBY

Weak at 2 p.m. (Keats, Byard).

Gives religious service at 11 p.m., English and Spanish (Nelson, Gaden, Byard, Flegg, Schooth, Callender, Fitzgerald).

Schedule: 10.30 p.m. to 3 p.m. next day. COCO Good till 6 p.m. some days (Schooth, Cushen). Good 1.15 p.m. (Byard).

COHI, Santa Clara 6455kc, 46.48m 9.45 p.m. to midnight. Good programme (Fitzgerald, Schooth, Cushen).

... 6365kc, 47.14m COCQ I think this chap has moved to 6350kc, 47.26m. Would welcome reports.-Ed.

6324kc, 47.47m COCW Sometimes very good, but appears to be irregular in transmissions.—Ed.

Haiti:

... 9883kc, 30.35m HH3W, Port-au-Prince ... R7 ot 5.45 a.m. (Byard).

Dominican Republic: HIIN, Trujillo City 12,486kc, 24.03m R4 at 11.20 p.m. (Byard, Nelson). HI2G, Trujillo City 9295kc, 32.28m

Think this is only on from 2.30-3.30 p.m. (Gaden).

HIIJ, San Pedro de Macoris 5970kc, 50.25m Closes at 3 p.m. with march (Cushen). R3 at 9.15 p.m. (Taylor).

Guadeloupe: FG8AH, Point-a-Pitre ... 7440kc, 40.32m Voice of Colonial France" broadcast "The Voice of Colonial France pro-Vichy programmes from 9 to 10 a.m. Reports please!

Martinique:

Martinique:
RADIO MARTINIQUE, Forte-de-France
9705kc, 30.92m Can be heard weakly at 8.30 a.m. (Gaden)

Yugoslavia:

Bandspreading.. plus All-Wave ... has arrived!





WORLD RECEPTION MADE

A.W.A. announces a big advance in receiver design. For the first time, international shart-wave reception is on a basis comparable with that from lacal stations. Tuning difficulties have been swept away, while a continuous tuning range from 13.35 to 550 metres enables reception of stations not previously heard. The introduction of these magnificent 6-valve instruments represents a triumph for the A.W.A. radio research laboratories.

Special Features: Six A.W.A. Valves ★ Seven Wave Ranges covering ALL wavelengths from 13.35 to 550 metres * Bandspreading. Overseas stations may be tuned in as easily as local medium-wave stations * Micrometer right-hand tuning control * Magnificent table and console cabinets.

> PRICES: Model 276 Console £39 10 O including Sales Tax Model 701 Table £29 10 O including Sales Tax

> > THE FISK

MANUFACTURED & GUARANTEED BY

(AUSTRALASIA) AMALGAMATED WIRELESS

CODE PRACTICE OSCILLATOR

Build this code practice oscillator and practise the morse code in your spare time.

The code practice oscillator described here is ideal for anyone wishing to learn the morse code at home, or perhaps in the lunch hour.


Being very compact, measuring only 6" x 41/2" x 4," it can be carried to work with ease.

Getting Started

Having the audio oscillator equipment all ready for use, one should familiarise oneself with the action of the key and the sounds from the oscillator. If the tone doesn't suit the ear, then adjust the pitch until the note may be considered pleasant to listen to. That is a matter for individual liking.

Put in some time getting accustomed to the feel of the key, repeating each letter several times until satisfied that the spacing of "longs" and "shorts" is correct. Once the code is fairly well memorised, a good plan is to send to oneself for considerable periods whilst reading from a book. Don't worry about punctuation until thoroughly conversant with letters and figures.

There are some people to whom the mental acquisition of the morse code in perfect rhythmic sense appears to be a real obstacle, but the root of such failure invariably lies with the method of learning. It is not enough



The code practice oscillator fitted into a compact case.

to study the morse alphabet with the is gained, then is the time to enlist idea that the letter "A" is representdd by a dot and a dash, that "B" is a dash and three successive dots, and so on. The sense that must be acquired is the rhythmic sound of those symbols which go to make up letters, figures, etc. Once the learner has memorised the complete alphabetical and numerical symbols, he should cease to think of them as dots and

Once a fair amount of confidence

the help of a good operator to send copy to you. A good instructor will not try to hurry things along, but will send deliberately and slowly, gradually raising the speed as proficiency in reception improves. Above all, remember that the all-important thing is "correct spacing." A medium-speed operator with perfect spacing is a far better man than a speed merchant with a stumbling "fist."

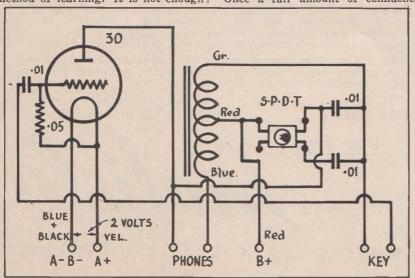
Once the code is fairly well established in the mind, get the habit of reading shop signs and the like to yourself in morse. Again, never think of dots and dashes, but always of the "dits" and "dahs" of the morse code as it appears to the ear.

It will be obvious to all that at the present time the demand for good morse operators is a large one, and the lot of the wireless operator in any of the fighting services is an interesting one. The operator on active ser-

Left: The circuit. Nate haw a S.P.D.T. switch is used to change the tane.

vice has a sense of knowing that he is a valuable item in the machinery of communication, and communications are the heart of the fighting services. An army cut off from all communication is an army lost.

(Continued on page 42)



Air Test of RADIOLA MULTI-BAND MANTEL MODEL

A review of the latest Radiola models 701 and 276, just released.

ESIGNED with a view to giving the most effective short-wave reception, the new Radiola models 701 and 276 are easily the most advanced receivers released in Australia, covering six short-wave bands, as well as broadcast.

With a true appreciation of the requirements of the keen listener, the designers of these sets have provided a complete coverage from 13 metres to the top of the broadcast band, yet, by a remarkably effective application of the band-spread principle, the main short-wave broadcasting wave-bands have been opened up to make half a megacycle cover about an inch on the dial scale.

Due to this feature the tuning of the short-wave stations is just as simple as tuning in the broadcast stations and not in the least critical.

It is a vast help in the way in which it allows the position of a station to be noted, so that when again heard it can be readily identified by its wave-length.

A Practical Advantage

Handling the new Radiola makes it immediately evident that this attention to the matter of band-spread is a truly practical advantage and makes the set infinitely more effective, no matter whether in the hands of a novice or a keen short-wave listener.

Brilliant Performance

Quite apart from this "electrical" improvement, the inherent performance of the set from a radio point of view is extremely high, with intense sensitivity, yet an extremely low level of hiss and receiver noise. This has been obtained by keen attention to the efficiency of even the smallest component, and an inspection of the underside of the chassis reveals a degree of finish which is of a high order. In some receivers, noticeably those produced in America, the parts which are not seen are not so well finished and their ability to do the job is their only qualification. With this Radiola we notice that the parts not only perform well, but also look well.



Right: This photo. shows the attractive cabinet of the latest Radiola multi - band mantel radio. Note the large easy - to - read dial.





It is a thoroughly well-finished feedback, in conjunction with an mechanical job from start to finish. effective tone control, the quality of

Tested on the Air

Putting one of the new Radiolas on the air for a test was a pleasure on a recent week-end, and it was with considerable regret that the receiver had to be returned on the Monday morning. Owing to an immediate demand for this new model, there was not a spare one available for an extended test. Even during the brief period the set was in our hands, however, we got to like it a lot. The large spin-control dial knob on the right-hand end of the cabinet proved to be particularly convenient. At a glance we thought it might be awkward to operate a knob without seeing it, but, after actually spinning the dial pointer along and picking up station after station, we found it suited us to perfection.

Handy Tone Control console (with mag Due to the application of inverse be most attractive.

feedback, in conjunction with an effective tone control, the quality of reproduction is excellent on the broadcast band, and yet the "highs" can be readily cut when tuning-in distant short-wave stations, so that the intensity of the static is eliminated, whilst the main body of the far-away signal is preserved to give good audibility, even under the most unfavourable reception conditions.

Easily the Best

Some months ago we wrote a favourable report about the first Radiola to be fitted with truly effective band-spread, but that model has been completely eclipsed by this latest six-band model with extended band-spread.

Splendid Value

Considering the performance and finish, the price of £29/10/- for the mantel model and £39/10/- for the console (with magic eye) appears to be most attractive.

...TRADE PARADE ...

LEVENSON'S NEW LINES

Something that is sure to create much interest at Levenson's radio is their large range of rough brass castings of scale model aeroplanes. When filed and generally cleaned up, with emery paper to your own discretion, the model may be sent to any chrome-plating works, and the finished product is something "out of the bag." Sleek in appearance, they are just the thing to show off that new radio receiver, bookstand and the like. When mounted on a smoker's stand assembly, available at Levenson's at a reasonable price, they make a handsome piece of furniture that would adorn any lounge room.

A large range of models is available and Levenson's staff will be only too pleased to let you inspect them. Chrome propellors suitable for attaching to the models are also available. Prices range from 2/6 to 5/- for the rough castings, an hour or so of home labour, plus the cost of chroming, still keeps the model at a very low minimum of price.

Morse Equipment

Still popular amongst the radiominded public public of Sydney is the Levenson's range of morse units. Complete sets, keys, buzzers, lights, etc., are available at Levenson's low prices.

Retailers! Call at, or write to, Levenson's Radio Store, 226 Pitt Street, Sydney, and secure a special quantity price for this equipment.

PARTS REQUIRED?

Intending "Radio World" kitset constructors can with confidence place their order in the hands of the Davis Radio Co., of 841 George Street, Sydney. Mr. Davis, manager of Davis Radio Co., personally attends to each and every kitset order received. The order is guaranteed to be 100 per cent. correct and, of course, the prices are at the lowest minimum. The firm's policy is that all goods to be despatched are sent with utmost haste. Mr. Davis says, "People who want parts generally don't want to wait a week before they get started with the construction."

This is a very good plan to follow, and we feel sure that many home constructors will appreciate it. Open on Friday nights till 8.30, the Davis Radio Co. carries a full stock of replacement parts for all radio receivers. Call in and see Mr. Davis personally. He will be only too pleased to attend to your requirements.

SOUND SYSTEMS BECOMING POPULAR

130 SPEAKERS IN DUNLOP FACTORY

One of the largest industrial plants in Australia has been equipped with Rola loud-speakers by Steane's Sound Systems of Melbourne. The huge works of Dunlop Perdriau Rubber Company Ltd., of Montague, cover very many acres of floor space and the equipment required is claimed by Steane's Sound Systems to be even more powerful than that recently supplied to Yarra Falls Ltd., which was then claimed as the most powerful sound installation of its kind in the world.

Although the sound system was installed essentially for paging, the management permits electrical gramophone records and radio programmes to be broadcast at certain times of the day. In this direction Dunlops are making use of the A.B.C. daily broadcast to factories.

This vast works employs 130 of the latest type of Rola permanent magnet loud-speakers, and the same speaker is used in all sections of the works, adjustment of power level being made by transformer ratio.

The speakers are mounted upon large baffle boards at strategic points throughout the plant and wired to the telephonist's switchboard, where they join the power amplifier.

Amplifying Unit

The amplifier utilises Australian-made transmitting valves, which develop an undistorted output of 1200 watts. From the transmitter, two channels are used in distribution to No. 1 and No. 2 works on either side of Normanby Road and there are two other rebate or relay units operating the engineering, stores, Latex and

raw material departments. Several miles of wire were used to connect up the Rola loud-speakers, each one being given a different voice and music power, correlated with the noise and area of the particular section. For instance, in the office area, the speakers are reduced in volume to that of an ordinary speaker voice, whereas in the masticating department each speaker dissipates several times the power of a good radio receiver.

Music While You Work

The providing of music for employees during fatigue periods has been given careful consideration, and both an automatic record-changer and radio-tuning devices are provided. A large record library has been installed in the telephonist's office, where hundreds of tabulated records are available for daily broadcasts. The automatic record-changer is arranged to play a selected programme for half an hour, after which it switches off.

Saving of Telephonist's Time

Although Dunlops have an extensive automatic house 'phone system with nearly a hundred lines, they find the microphone paging system an invaluable time saver. The needless waste of energy and time taken by a girl ringing various departments to locate executives or other wanted persons, has been eliminated, and contact can be made with any person in the works in a matter of seconds. In Dunlops' case, the telephonist makes upwards of a hundred calls daily. The saving in time in this direction alone runs into hours daily. In this way is internal efficiency increased and better service given to outside trade.

OSCILLATOR

(continued)

The British Empire is at war, and good telegraphists are needs. Better to present oneself for any signals unit with the knowledge that all you need to be coached in is service procedure, than to expect consideration for enlistment without any previous morse code knowledge.

Kit Available from Slade's Radio

ers. Call in and see Mr. Davis personally. He will be only too pleased to attend to your requirements.

A complete kit of parts for this tax. The special centre-tapp code practice oscillator, complete with lation choke is also available to attend to your requirements.

A NEW AMPLIFIER

Brilliant Performance
at Low Cost

ducoed steel base, but less 'phones and key, is available from Slade's Radio Pty. Ltd., Lang Street, Croydon, N.S.W., price £4/10/-, plus sales tax. The special centre-tapped modulation choke is also available separately at 7/6, plus sales tax.

CQ - CALLING ALL AMATEURS

Here is an excellent opportunity for amateur telegraphists to help in the National War Effort and get some good sending practice at the same time.

HE Voluntary Emergency Na-Training Schools tional V.E.N.T.S .- are in need of more morse code instructors at their school for R.A.A.F. reservists. This, of course, only applies to amateurs who are not liable for military training.

Strict R.A.A.F. Lines

V.E.N.T.S. instruction is carried out on strict R.A.A.F. lines, and booklets for the guidance of instructors are available. They have a fine set of equipment, including a number of oscillators and a Wheatstone Automatic Transmitter for the faster classes.

Distinguished Visitors

On Wednesday, February 12, the V.E.N.T.S. School was visited by Sir gratulate the reservists on the keen-

Right: V. E. N. T. S. morse instructor, A. S. Patterson, "Seniar Radio Officer on Qantas Flying Boats," coach-ing Reservist Brain, a former world cham-pion ice skater.



of physical fitness and how this should be maintained while waiting for their call-up.

Congratulations For V.E.N.T.S.

Sir Donald then went on to con-

means he will have had training in morse code, etc., and will be in a position to commence more advanced training upon being called up.

V.E.N.T.S. Progress

In the last few months the V.E.N.T.S. have turned out some hundreds of men and have been complimented by the R.A.A.F. officers on the high standard of their trainees. The V.E.N.T.S. effort is purely voluntary and the V.E.N.T.S. organisation has no connection with any particular firm.

To all interested parties, V.E.N.T.S. extends a cordial invitation to visit the school on the ground floor of Shell House, at the corner of Carrington and Margaret Streets, Sydney, any Monday, Wednesday or Friday evening between six and nine o'clock.

Where To Apply

Men willing to help in this good work are invited to write to the Chief Instructor, Box 1031 H, G.P.O., Sydney, or phone L 3688.

V.E.N.T.S. Personnel

Hon. secretary, G. E. C. Brown; Chief Theory Instructor, F. C. N. Smith; Theory Instructor, F. Dickson; Chief Morse Instructor, W. J. O'Brien.

Morse Instructors: Messrs. R. E. Haddock, G. M. Cutts, T. D. Brown-lee, A. S. Patterson, T. J. Phillips, J. Millar, H. S. Young, D. W. Wall, A. J. Barnes and W. G. Hesson.

Messrs. J. P. Moore, V. Tuxford, H. R. G. Smith, L. J. Webster, L. P. Byrnes, J. B. Stephenson, W. V. T. Sutton, J. F. Hickey, F. J. Karnaghan, E. J. Kerr and D. Thomas, all tele-graphists at the Chief Telegraph Office, G.P.O., Sydney, assist in morse It instruction.





Left : V. E. N. T. S. morse instructor Maxwell Cutts (in shirt sleeves, standing) initiating a class of beginners into morse code by singing the "Dit-dah" method.



Donald Cameron, Chairman of the ness displayed in their studies, and New South Wales R.A.A.F. Recruiting Drive Committee, Air Commodore Anderson, of R.A.A.F. Headquarters, Central Area, Point Piper, and a number of other Air Force officials. Sir Norman Nock, and representatives of the Shell Co., W. W. Campbell and Co. Ltd., Breville Radio Pty. Ltd. and other organisations which were responsible for the free supply of premises and materials used in the school, were also present.

After an inspection of the school with the classes in operation, Sir Norman Nock introduced Sir Donald Cameron, who addressed the reservists on the importance of the preliminary training they were undergoing. Sir

the instructors for the fine work they were doing.

Visit from Air Chief

On the Friday following, February 12, Air Chief Marshal Sir Charles Burnett, Chief of the Air Staff in Australia, visited the reservists in training at the school. He inspected the classes, showing great interest in what was being done. He congratulated both the recruits and the V.E.N.T.S. officials on the excellent work they were doing and the wonderful opportunity they had been given for pre-call-up training.

Provides Excellent Opportunities

This pre-call-up training is very Donald also stressed the importance important to every reservist.

DELTA D1506 COMPONENT TESTER

In addit D2000 can 250-1000-2 1,25-5-12.5

Counter type checker tests valves, electros, resistors . . .

appliance tester, Model D2000, as illustrated.

This unit was fully described in last month's "Radio World." However, we repeat brief details of Model D2000 below for those who may not have seen the review last month:— Model D2000 provides a quick and

Model D2000 provides a quick and accurate means of testing power consumption of radios, refrigerators, fractional horse-power motors and household appliances generally under actual running conditions.

Power factor adjustment can be made when testing fractional horse-power motors, fans, etc., or any inductive loads, while another selector switch adjusts the line voltage from 200/250 to correspond with the operating voltage.

on to the shows

In addition to the above applications, the Model D2000 can be used as a wattmeter (ranges, 0-25-100-250-1000-2500), as an ammeter (ranges 0-0.1-0.5-1.25-5-12.5), and as a voltmeter (ranges 0-125-250). the instrument also incorporates a neon earth leakage indicator and continuity tester.

SPECIALLY designed for servicemen, the Delta component tester, Model D1506 is indeed a sound investment these days, an investment that's sure to bring big returns in increased profits. This model has been designed to provide a quick and accurate means of testing radio components, including valves, in view of prospective purchasers in shops and warehouses.

Tests provided for include those for:-

Valve Merit (emission test).

Shorts and Leakages between valve elements.

Efficiency of electrolytic condensers. Condition of paper condensers. Resistance tests from 5 ohms to 5

megohms.
The condition of dry

batteries by voltage tests.

Pilot lamp tests.

Counter Checkers

A similar type of counter instrument of particular interest to dealers in electrical appliances such as — Irons, toasters, fans, grillers, vacuum cleaners, etc. — is the Delta

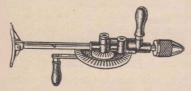


Further information on these models, D1506 and D2000 counter checkers, are available to "Radio World" readers from W. G. Watson and Co. Pty. Ltd., of 279 Clarence Street. Sydney.

TOOLS FOR RADIO WORK

HE almost incredible present and live in. There may be a spare room, over the edge of the bench; by so facturing industries is calling for more and still more technicians. Yes, the chap who can use hands as well as his brain - that fellow of nimble wit and finger has a future assured — he is the man of the hour.

What a fascinating business it is, this making and mending of things, as a hobby as well as a trade! The many different avenues we may follow - the pride of accomplishment we en-



joy when we see things that we make doing things that we planned!

Simple Tools

We need tools for making and mending, but even for the best of work our equipment need not by any means be expensive or elaborate.

I once watched a blacksmith fashion from a bar of iron the likeness of the most exquisitely detailed spray of fern. He used a hammer, a chisel and an anvil.

If you are a newcomer to the fine hobby of radio and electrical making




and mending, you will find it the best plan to start with a few simple tools and add to them as you find it necessary. In fact, the average fellow just HAS to do this, because pocket money usually doesn't go far! Perhaps it's a good thing, too, for it teaches us to use what we have to the best advantage and we learn to make much out of little.

Start a junk-box right now - save every single screw or fitting - every piece of wire, brass or copper, in fact anything that has even the remotest possible use. Meanwhile we can be putting our workshop in order.

The Bench

Of course, first of all we must find a place in which to work and this de-

planned expansion of our manu- a cellar, space under the house, a garage or we can even rig up our bench in the bedroom. Dad will be sympathetic, I know; Mother will be doubtful about the appearance of such an unusual addition to the furniture. If, however, you explain how neat a



cheap chintz cover will look and how necessary it is to have a place to keep the pliers with which you intend to fix the clothesline - then I'm sure it will be all right!

A heavy packing case, a table or the lower section of an old sideboard will make a fine bench, to the back of which we nail a board about two feet

The tools illustrated on this page ore available from Murdoch's Ltd., of Park Street, Sydney, who specialise in radio tools. Call or write for further details of their extensive range of wark-bench bargains. ********************************

high. On this board we hang our tools - a place for everything and everything in its place. For instance, two screws or nails about half an inch apart will form a holder for a screwdriver hanging blade downwards. Other tools may call for hooks and so

Paint the bench brown or grey and the handles of the tools a bright contrasting colour.

Remember a good hobbyist keeps his gear tidy.

Vyce Important

A vyce is a most necessary item. With it you not only hold things whilst you drill, file or cut them, but as well you can use it as a press or an anvil



or a bending machine. A good choice of vyce is the three-inch engineer's type. Mount it on the bench where it is properly accessible, yet least likely to get in the way, remembering that pends on just what kind of house we the rear jaw should project slightly dealt with.

doing we can hold long rods, etc., in the vertical position. The vyce is the most expensive tool; it will cost about fifteen shillings. This same amount will easily cover the cost of the remaining tools listed below.

Hacksaw

Set of drills up to 1/4-inch

Hand drill

Hammer

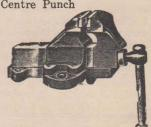
Pliers

Files - 10-inch, flat and round

Rule

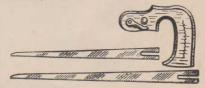
Screwdriver

Centre Punch



There are lots of useful tools that can be home-made in many cases, especially if we have the use of a grinding wheel. Centre punches, pin punches, chisels all can be fashioned from pieces of old round or square files. If you can possibly manage to get a small hand grinding wheel, by all means do so for it will keep drills, punches, screw-drivers, shears and so on in the best of trim.

By the way, our list didn't include a soldering kit. You simply must learn to solder.



Soon we find the need for at least three screwdrivers of different sizes - a small one with a blade 1/8" wide for manipulating the grubscrews in knobs and dials, etc. The next size may have a blade 18" or 14" wide to be used mostly for work with the common 1/8" metal thread screw in radio chassis construction. The third size of driver is advisedly a hefty one, with a man-sized blade and handle. Invaluable this fellow, when rusted woodscrews and the like are to be

ACOUSTICS

(continued)

Actual sound pressure tests were made of this in an ordinary cabinet (Fig. 17).

These graphs do not extend beyond 3,000 cycles, because reflection effects above this destroy comparative values. But it may be said in practice that the perceptible levels follow the extended lines of the graph—something similar to the electrical response of Fig. 15.

The effect of the control variation is clearly seen. The smoothness of the low note peak and the way speaker resonance is damped will also be noted.

Output at 400 Cycles

As the output at 400 cycles naturally varies in each setting of the control, the volume control in each case is set to give the approximate same level at this frequency. A distortionless 6 watts is easily obtainable from this amplifier, while the figures previously mentioned regarding overall receiver results also apply.

Close examination of the action of the control and the appropriate curves circuit of the 6V6's will extend the capacities here will completely pre-

shows that the low frequency response | low frequency, while a small capacity affecting the rest of the level; the high frequency may be varied 12 d.b. with respect to the response at 400 c.p.s. when the low frequency response is a maximum.

The exceptional flexibility of the control is at once apparent.

No doubt the novice will like to

Build the

ACOUSTIC COMPENSATED SUPERHET

described in this issue

See page 25

play around and vary a few things himself, so a word of warning.

Ears and emotions are very deceptive, and it is easy to fool yourself, especially where low notes are concerned. The amateur is well advised to use a good B.F.O. and oscillograph in extending his experiments, as a wide variety of frequency responses can result from a few simple changes. Raising the time constant of the grid

may be varied about 15 d.b. without from V1 to earth will limit the highs. (A .00025 mfd. will drop the output 20 d.b. at 10,000 c.p.s.)

> In Fig. 16, R1 and R12 serve primarily to determine the feedback voltage percentage, while the following filter C4 R13 determines phase compensation. If these first two resistors are raised, peaky bass and speaker resonance may result unless great care is taken. The low value of these make it necessary to use a very large value for C7 to obtain the requisite effect at high frequencies.

> L8 R7 serve as the normal hum decoupling network. Even with bass boosting, the hum voltage from plate to plate of the output valves will be under .1 volt. The hum is less with this new circuit than it would be conventionally expected.

> Automatic tone compensation is, similarly, a function of this circuit as it was with the others.

For Best Results

For best results in these circuits, the output condenser of the power supply filter system should not be less than 16 mfd. This ensures a good A.C. return path at low frequencies. Low



AND LASTING SERVICE

You can buy Radio Batteries at almost any price — but, remember, you usually get what you pay for.

If you want to avoid over-many service calls (they're often irritating to deoler and customer olike), recommend and install Clyde Batteries. They are the best investment you and your customers can make, and, because of their autstanding quality, efficiency and long life, they are the least expensive.

Manufactured in Australia by

THE CLYDE ENGINEERING Co. Ltd.

GRANVILLE, N.S.W. Moins Soles and Service Division, 61-65 Wentworth Avenue, Sydney BRANCHES AT BRISBANE, MELBOURNE AND ADELAIDE

Type 2V\$7 2v. Bottery

Type 6CR7 6v. Battery

Type 2VC11 2v. Bottery Type 4SR7 4v. Bottery

vent this whole system from working as described.

If C9 is too low, or eliminated, severe "motor-boating" will occur as a result of high-frequency oscillation. This builds up a bias across the resistors R9, R10 (Fig. 16) and blocks the 6V6's, so stopping oscillation. The cycle then repeats.

It will be noticed that R8 is greater in this circuit than in that of Fig. 10. This has been done because we actually have more gain available in this case with the same driver, and we can afford some little drop. The higher value helps to lower distortion in the diode circuit at high levels of modulation.

Note

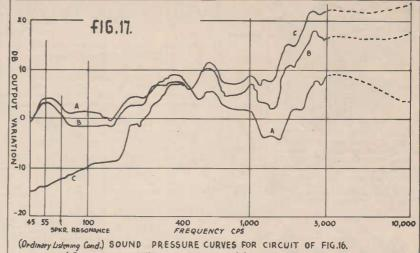
It might be mentioned here that preliminary experiments with a pentode in this special direct drive circuit showed it possible to get a gain of over 350 with the valve combination: pentode-phase-splitter.

However, special considerations are necessary, into which we will not

digress here.

The amateur is advised to adhere to the constants as shown, unless he has good equipment and the knowledge

to apply it to guide him.
It will be noticed that throughout this article we have referred to a speaker resonance about 75 cycles. This is normal for the majority of



GRAPH 'A" RESPONSE WITH CONTROL SET AT 'A" FIG.16. FOR MIN. HIGH FREQ. RESPONSE AT'B' TO PROVIDE LOW & HIGH FREQ. CORRECTION. CORRESPONDS TO GRAPH A OF FIG.15. "B" & SHOWING DROP OF LOW FREQ. UNDER UNDER THIS CONDITION

the effects of our feedback line, so the trol, the possibilities of which are amateur is advised not to use smaller speakers if he wishes to utilise the circuits shown.

In conclusion, we feel that Kriesler Mirroscopic reproduction has actually tive contributions to amplifier design

ent speaker characteristics will alter tirely new system of frequency coneven greater than the present application. In addition, it may well be said that the "direct-drive phase splitter" is one of the simplest and most effec-10-12 inch speakers. Obviously, differ- provided the radio field with an en- which has appeared for a long time.

Paramount Review


TTRACTIVE DUAL-WAVE PORTABLE

HE "Australasian Radio World" appears to be fairly recognised as a short-wave authority, from what we can gather from articles in overseas magazines and extracts from the many letters received by our good friend Keast, who conducts the shortwave pages. From the success of the All-wave All-world DX Club it is evident that we number among our readers a large percentage of keen short-wave listeners.

It is also apparent that many prominent people in the radio trade appreciate our position in the shortwave world, and hasten to take advantage of our opinions as soon as they find that they have a receiver on hand which seems to be a really good short-wave performer.

Short-waves Improved

Although not generally recognised, vast strides in the direction of im-(Continued on page 50)





HOME RECORDING MAKE YOUR OWN RECORD-INGS. Cutting head and overhead cutting unit complete, 98/6. Plain Records, 2/11, 3/11, 4/11, 5/11. Cutting Needles, 2/-. Aluminium discs, 1/-, 1/6.

LIKE-A-FLASH Overhead Cutting Head and Cutting Gear £6/6/-



Cone Speoker Units. Leading makes. Were up to 35/-. Now 7/6 and 10/6.

Five-cell Focussing Torches, 8/6.

LEVENSON'S WIRELESS

Wholesale, Retail.

Games, Hobbies, Novelties, and Slot Machine Specialists.

226c PITT STREET, SYDNEY

Everything from A to Z in Radio at Sane Profit Prices. 'Phones: M 2525 and M 2526-7. Goods forwarded C.O.D. Post or Rail.
(C.O.D. Mail within N.S.W. only. Not Interstate). We welcome
Prepaid Telegrams and Long-Distance 'Phone Calls.



B.G.E. Tab.
Type Microhighly recommended for amateur or professional use. Built-in Transformer and Battery, with volume control incorporated. Just plug into pickup terminals of any set or omplifier. 39/6.



THE MAGIC BOX The most Amazing Just out

"Presto"—the grandest, most alluring and outstanding little trick ever introduced. 2/9, post free. Money bock if it's not the best yet. Special quantity price.



COSMOCORD CRYSTAL TYPE BRITISH BUILT AND DESIGNED GRAMOPHONE PICK-UP DE LUXE, with volume control built in as illustrated, 59/6. AMPLION British built Gramo-Radio Pick-up with volume con-

trol. Moulded bakelite tone arm. List Price 37/6 Now 32/6. Dealers write for wholesale price.

Ormond Slow Motion Front Ponel 2-action Vernier Dial,

Three-inch Back Panel Illuminated Dial, 5/-.

VALVES - HALF AND LESS the ordinary price — for all purposes, each guaranteed. A valve for every radio purpose, electric or battery operation. Ask or write for quotes.

RADIO PUBLICATIONS

Learn Morse, 1/-. Radio Dictionary, 1/-. Beginners' Radio Book, 1/-. Everyman's Radio Book, 5/6. The Television and Short-wave Handbaok, 5/6; Sixty Tested Wireless Circuits, 6/6; The Book of Practical Television, 8/6; The Wireless Constructor's Envelopmental 7/6. Constructor's Encyclopaedia, 7/6.



Headphones—12/6, 15/-, 17/6, 21/-. Ericsson's Professional 4,000-ohm 'phones, 47/6.

> P.M.G. ers; heavy 35/-.

Pick-up Heads. Fit and suit all tone arms and gramophones. For operating gramophane th 15/-, 19/6 each.



radio. tnrough

type, sound



No. 1. — Adjustable Morse Code Key, with long Key, or short tapper arms, splendidly ed. Strong reliable

plated fittings mounted on heavy bakelite moulded base, 12/6. P.M.G. Type Sounders 35/-.

No. 2.-P.M.G. adjust-Type adjust-Code Key, strong and reliable; will last a lifetime. Heavy plated fittings on

thick salid wooden base. Perfect action.



No. 3.—Set comprising No. 2 Morse Cade Key P.M.G. Type, with light. Pro-fessional De Luxe Buzzer Battery. Throw-over Switch for buzzer or light. Use os required. Mounted on baseboard. Complete.



Listen in comfort. Rubber HEAD-PHONE PADS give a new thrill to listening. Priced 2/6 per pair.



1111

No. 5.—Outfit comprises the P.M.G. No. 2 Morse Code Key, with adjustable buzzer and battery all mounted on a stained base-board, ready for immediate aperation. Battery included.



No. 6.—A real goad little outfit which in-corporates the No. 1 adjustable Morse Code Key, in moulded bakelite base, with a smart little adjustable buzzer all complete to operate. Junior model, 12/6.

No. 1. - "Like-a-Flash" adjustable Buzzer. 4/6. Bakelite Case High Pitched.



At left: PYREX TYPE IN-SULATORS. 3-inch borrel type, 1/-. Pyrex 4-inch, 3/6; 5½-inch, 6/6; 7½-inch, 30/-.



cased adjust-able Highpitched BUZ-ZER. Price, 5/6.

Model Electric MOTORS. Work off small wet or dry batteries. 5/9, 10/6, 12/6.

Brass Airplane Castings, 2/6, 2/9, 3/-. Write for full lists.



Contains 2/- Rebate Caupens, Illus-trated from cover to cover. Full of Bargains and New Things galore. Radio, Games, Mobbies, Tricks, Jokes, Cutlery, Sports, etc.



lustrated. Hand-hold-ing type, 22/6; ar B.G.E. type, 39/6. Ready to plug into pick-up terminals of LEADS your radio or amplifier. Microphones Experimental Buttons, small, 3/9; large, 4/9; in housing, 7/6.

Breast drills, 4/11.

MICROPHONES, as il

High-grade HAMU-LAND ELECTRIC ALARM CLOCKS.

Brand new and in perfect order. Excellent for placing on radio cabinets. Usuradio cabinets. Usuradio cabinets. Usually £6/6-. Levenson's price, £1/19/6.





SPEEDY QUERY SERVICE coming through, and so it would appear that there is some solution to the problem if you know how to go about it. New Zealand posted

Conducted under the personal supervision of A. G. HULL

H.S. (Coogee) is having trouble with a hum, which occurs only on one station.

-This trouble appears to be in the transmission, rather than in the set. You can take the usual precautions against modulation hum trouble, such as earthing one side of the r.f. heater wiring, and fitting a .01 mfd. con-denser from one side of the 240 power to earth. If, however, these fail to effect a cure, we cannot suggest anything likely to help you. From what we hear it is fairly common to find this hum trouble on this station in your locality, but it is seldom so bad as to really interfere with the reception. Perhaps your set, or the speaker, has a particularly strong lownote response at the particular frequency of the hum.

F.M.W. (Mosman) says that he proposes to build the "Fidelity Six" from the June issue, but would like to have push-pull output valves, and asks for the necessary amendments to the circuit.

A.—Frankly, we think that you are going about things in the wrong way when you want to take a thoroughly engineered circuit and amend it to another. As designed, the 'Fidelity Six'' is o splendid joo, capable of excellent all-round performance within the limits of its power output. But if you want a push-pull job to give even greater power output, then we suggest that you work to the "De Luxe Fidelity 8" in the May issue. To attempt to amend either circuit in any direction is going to run into all sorts of difficulties. As a typical example, the power transformer needs to have correct secondary current rating, the field coil needs to be correctly energised and so on. Adding a valve will immediately upset all these design characteristics. Unless you are prepared to completely redesign the set we strongly advise you to follow out one of our recommended designs and stick to it to the finest detail. With regard to the query about the speaker, we don't think that there is any worthwhile advantage to get the PM model, and unless you particu-larly want to handle high power for long periods we doubt if you need to go beyond the lighter 12" models.

B.E. (Boggabri) wants to know if we will undertake to carry out a commission to buy him a kit of parts, testing the components thoroughly for him at the same time.

A.—No, we do not have any arganisation to carry out a job of this kind, and it is a little beyond the scope of our laboratory service. The thought has something to it, however, and if a number of readers were to intimate that they would avail themselves of such a service if it were made available, then we would go into it further. In the meantime, we suggest that you write to any of our advertisers asking them to quote for a kit, want every mentioning that item you separately double tested.

W.S.S. (Goulburn) wants a full list of the short-wave stations of the world.

A.—It is our practice to publish a full list at fairly regular intervals. The last list, giving all the stations in order of frequency, was in the November, 1940, issue. Copies of this issue are still available from this office of the special back-date price of 6d. post free.

W.R. (Bondi) enquires obout suitable oerials for short-wave reception.

A.—We agree that it is remarkable how results can be obtained with short indoor oerials, but we cannot agree that an outside aerial would not give even better results. Erected as high as possible and clear of the building, but not necessarily long as regards actual length, the outside aerial should help you to get a petter signal-to-noise ratio, which is an important factor when trying to weak station with a powerful set working "flat out."

G.A.F. (Camperdown) is interested in the car radio circuit in the March issue.

A.—This is one case where we cannot advise you to stick closely to the original circuit, which was designed in America. You might run into trouble trying to get exactly the same valve types and suitable coils for the untuned coupling between the r.f. stage and the converter valve. The general principles of the circuit, however, should be a helpful guide to you, and with a little individual thought you should be able to build up a suitable circuit from it. The 6U7G would be O.K. to replace the 65K7, and you could use a 6B6G as second detector.

N.H.K. (Newcastle) is thinking of fitting a new speaker to an old set.

A.—It seems quite a good scheme and we feel sure that you will find that you can get much better efficiency, in the shape of greater power output in actual noise (music) tor a given electrical power output from the set. As regards tone you may be disappointed, for a good speaker will show up distortion which may not be so noticeable with a speaker which does not have a strong high-note response. The newer speakers are capable of giving better quality when used with a distortion-free amplifier, but if any distortion is present it may be revealed only too well by this characteristic. Similarly, the better low-note response of the new speaker might reproduce hum to a distressing degree if the filtering on the set is not 100% efficient.

R.T. (Chatswood) wants full instructions for installing a noise-reducing aerial system.

A.—We do not have space in these columns to answer your query fully, but we suggest that you send for the back issue, dated August In this issue we had a full article on the subject, and it should contain all the instructions you require. Copies are available at 6d., post free, direct from this office.

G.G. (Auckland, N.Z.) is in trouble about remitting money for a subscription.

A.—Naturally, at this distance we are not fully acquainted with the latest New Zealand regulations dealing with the remittance of money. We do notice, however, that there are still plenty of New Zealand money arders know how to go about it. New Zealand postal notes are not negotiable in Australia, and so it is no use sending them to us. Hope you can fix it without difficulty.

G.M. (Moonee Ponds, Vic.) is building a simple two-valve set and is trying to use the lotest style coils.

A.—Unfortunately the coil you mention is just a straight aerial coil, designed for modern superhets, and does not have any reaction winding. Consequently, it is quite unsuitable for the type of set you are building. We can only suggest that you have it changed, as it would be a rather difficult job to add a suitable reaction winding, owing to the modern construction of the existing windings, which are honeycomb coils set in wax. There would also be a bit of trouble about arranging suitable terminal lugs.

S.R. (Adelaide) wants to know what is wrong with his set.

A.—Sorry, but we can't help you without some clues or information of some kind. It would only be guessing if we said that we suspect that one or more of the valves is likely to be inefficient after two years' service. Likewise, the electrolytic condensers might be dried up, the by-pass condensers open-circuited or short-circuited, the resistors abnormal or sub-normal and so on. We can only suggest that you enlist the aid of a reliable service-man.

JUST PUBLISHED FOR 1941

A.R.R.L. HANDBOOK

Published by Q.S.T. 10/6 plus 9d. postage "MORE INFORMATIVE THAN FVFR'

RADIO HANDBOOK

over 600 useful pages This year bound with a stiff cover 15/- plus 9d. postoge

We will send one or both books on appro. for seven days' inspection.

JUST WRITE -

McGill's Agency 183 ELIZABETH STREET MELBOURNE

OUERIES

(continued)

G.J. (Rockhampton) wants to know what service instruments are required for repairing, servicing and installing sets.

A .-- You will not need any further equipment beyond the two items you list, the valve and circuit tester and the modulated oscillator. Even the output meter is not essential, as good alignment can be obtained by ear as good dignment can be ordined by ear, and, if really wanted, the tester can be used as an output meter. As regards the valves, the 6L5G is equivalent to a 6J7G with plate and screen tied together. The 6S7G will be applicable in any circuit designed for the 6U7G. Dozens of circuits have been given for these valves and for the 42 and 80 types.

W.J. (Nowra) enquires about copies of the July number with details of the "Tip-Top" circuit.

A .- No, we are quite out of stock of the July issue with the details of this set, but the article was re-printed in the December issue, complete with all diagrams, and we still have a few of these available at the special back number price of 6d. each, post free. In reply to your query, we have no hesitation in saying that the "Tip-Top" should be easily the best performing four-valve a.c. set ever described. We cannot suggest anything likely to be better. There is only one difficulty and that is in regard to the use of the 6F7 valve, which is a type which is a little scarce at present, and not available from the average radio shop. We doubt if you would have any difficulty in getting one from any of our advertisers, however.

J.T.T. (Wahroonga) has a superhet which plays the local stations well, but has well, but has whistles on all interstate stations.

A.—We suspect that you have the aerial lead threading through the rest of the wiring in order to reach an aerial terminal mounted in the rear of the base. With such an arrangement it is easy to get a feed-back circuit to cause whistles of this kind. Best practice is to run the aerial lead straight out through the end of the base, and keep it well clear of all other wiring and components.

D.S.C. (Granville) enquires about earthing the r.f. filaments.

A .- Occasionally we may forget to indicate it, on the circuit, but it is always good practice to earth one side of the r.f. heater winding, for preference at the socket of the

RADIO PARTS AND KIT-SETS

We supply anything you require in radio. We have stacks of all radio ports— Kit-sets or assembled chassis. All makes of sets supplied.

Our prices are the lowest offering, and we supply only quolity goods.

Send your order to

WHOLESALE RADIO DISTRIBUTORS

FIRST FLOOR, WEMBLEY HOUSE 841 GEORGE STREET, SYDNEY

Phone: M 3917 (Open Friday nights till 8.30 p.m.) Radio Sets Repaired. All Work Guaranteed. r.f. valve. Even if the power transformer happens to have a centre-tapping, it is best to neglect the tapping and earth one side. If the heater wiring is not earthed in this way it is often found that there will be a tunable hum which comes in only when the set is tuned to stations. In some cases the trouble is more pronounced on one particular station, giving the impression that the hum is due to faulty transmission. In extremely obstinate cases it may be necessary to "earth" also the live side of the heater winding through a .1 mfd. condenser.

J.W.F. (Townsville) enquires for negative co-efficient condensers.

A .- From enquiries made it appears that these are quite unprocurable at present, but local factories have them in mind, and shoula be in production within three months.

L.S.R. (Kalgoorlie, W.A.) writes for a circuit for an A.C./D.C. receiver to use 6U7G, 25A6G, 6B8G and a 12Z3.

A .- We regret that we do not have a suitable circuit available. We would also point out that we are not in a position to design special circuits or supply same by mail, as this is quite beyond the scope of our query service. Such a job would entail hours of time. We can only afford to spend such an amount of time on the production of circuits suitable for publication, as they are then of interest to thousands of readers, and not just one individual.

CLASSIFIED

SALE -- Oscillograph, complete with vertical and horizontal amplifiers, etc. £6. H. Davies, Box 300, Newcastle.

WANTED - Copies of "Radio-craft" (U.S.A.) cantaining details of the 30-valve Super-de-luxe receiver, August, September, October and November, 1937. Write to T. L. Mountjoy, Town Hail, Clunes, Victoria.

G.T.L. (Rockhampton) wants to know why we are not now advertising the features of our issues in "Radio and Hobbies."

A.—Our advertising contract with that paper was for twelve insertions, and when this contract expired it was not renewed. Owing to the paper rationing regulations, we have no difficulty in placing as many copies as we can print, and under such circumstances it is not much use advertising. If the paper shortage becomes more acute, it may be found necessary to restrict our circulation to subscriptions and orders. At the present time, however, there are ample copies to go around, and we cannot understand why your newsagent should try to put you off. He has only to mention it to our distributors, Gordon and Gotch, and they will see that he receives a regular supply.

PARAMOUNT REVIEW (continued)

been made in most of the all-electric receivers produced during the past six months or so. Not so marked, however, has been the progress with battery-operated receivers. In fact, quite a few people have run into bother when attempting to get outstanding performance on short-waves that we have ever handled. from receivers using the 1.4-volt series of battery-operated valves.

A notable exception is the Paramount factory, one which has done an immense amount of work on portable receivers with dual-wave tuning. If we remember rightly, the first successful dual-wave portable we ever saw was a Paramount job.

Dual-wave Portable

It was not surprising to us, therefore, to get a ring from Managingdirector Maskall, of the Paramount Company, to let us know that he had a new dual-wave portable ready for release, and something quite out of the box as regards performance.

We took the opportunity of borrowing a sample of this new model for testing over the week-end, and it proved to give performance of a truly outstanding nature. On the broadcast band, with the in-built loop aerial, the 301 Castlereagh Street, Sydney.

proved short-wave performance have general performance was splendid, but it was when an aerial was attached and the tuning switched to the shortwaves, that the receiver really showed its superiority. We have not the slightest hesitation in saying that it proved to be the most effective battery-operated short-wave portable

Attention to detail

The improved performance has been obtained by close attention to minor details and to the overall efficiency of every individual component, for the circuit used is not freakish in any way, and the battery drain is no higher than normal; in fact, if anything, a little lower than usual. The new Paramount portable is a worthy addition to the many other popular models in their range of receivers, and should do much to assist in further strengthening the prestige and esteem which is appreciated by all who have handled them.

Further Details

Further details of this model and others in the Paramount range can be obtained direct from The Paramount Radio Manufacturing Company Ltd.,

What the well-equivelence Serviceman show



* Meet the Delta component tester - Model D1506 . . . The best investments for any serviceman these days - an investment that's certain to bring big returns in increased profits.

Glance to the panel above and see the tests the D1506 will do. With this versatile instrument the serviceman can make all the tests enumerated — and make them to a high degree of accuracy.

The D1506 is extremely simple to operate and will quickly pay for itself in new business.

The D1506 is equipped with three-core connecting cable and plug for connection to A.C. 200/260v. 50cycle mains. External power is required for all tests other than bottery volts, high and low ahms. PRICE, £14/10/-.

Why not call for a free demonstration of this versatile instrument to -



279 CLARENCE STREET, SYDNEY

Distributors of "Watric" Products

BRANCHES IN ALL STATES

Phone: M 4331



The DEMAND for TRAINED RADIO MEN exceeds the Supply Whilst many other trades and professions are WHAT DOES ALL

passing through difficult times owing to present conditions, Radio is booming. Unusual as this may seem, a little reflection will speedily enable you to see why this is so! People are news-hungry as never before—that means terrific activity on the part of the broadcasting organisations, with an inevitable sky-rocketing of radio receiver sales. Furthermore, many radio units and components previously imported must now, owing to dollar exchange and other restrictions, be made in Australia. Castly equipment for defence and other national needs is being produced in ever-increasing quantities.

THIS MEAN!

It means the Radio industry is crying out for trained men - the demand often exceeds the supply - day ofter day employers ring me up


and say, "We have a good job open. Have you a trained man available?" Let me show you how to get into Radia NOW. I con train you in your spare time at home and speedily fit you for a man-sized job. Get busy NOW!

MAIL THIS COUPON NOW

To Mr. L. B. GRAHAM, The Australian Radio College Pty. Ltd., Broadway (app. Grace Bros.), Sydney. Telephones: M 6391-M 6392.
Sir. Please send me your book, "Careers in Radio and Television." It is understood I am under no obligation in making this request.
NAME
ADDRESS ARW 12

SEND FOR FREE BOOK ---TELEVISION"

Every man should read this book — thickly illustrated with photos of Radio, Tele-vision Equipment and En-gineers at work; it shows you definite steps you can take for a better job— how YOU can succeed in Post coupon NOW!



Below: Outside Television



This Student says:

"There must be a shortage of trained men all right. I get offers every so often. . . . One was a promise of a branch managership."

G.C., of Ootley, N.S.W., says:—
"Before turning to Radio professionally, I had found it impossible to obtain employment in the line for which I was qualified. Thanks to your aid, I was placed in a position within two weeks of my exams."

Below: Car Radio Man at Work



You, too, can do whot these men have done. Write me personally. Address your letter to L. B. Graham, Principal, Aus-tralian Radio College, Sydney, and I will go out of my way to give you a helping hand.

Page 52

The Australasian Radio World, March, 1941