



An analysis of the merits of pentode and triode output valves.



Some suggestions for post-war re-organization of radio services.



Alternative high-tension supply systems for battery sets.



Guide to short-wave reception conditions & best listening times.

### "Keep 'em Listening" MAKE THAT YOUR MOTTO FOR THE DURATION

# Choose Crown Coil Kits!

We at Crown Radio would like to express our concern at being unable at times to fulfill all orders, but we feel sure that all our good friends realise that Defence and Essential Services must take precedence over everything. We know we can rely upon your co-operation and goodwill in this respect, and we assure you that we are doing our utmost in keeping our Distributors' shelves filled with essential parts.

There's one great consolation: Crown Replacement parts are still available, so you have no worry as to the efficiency of the components you use. Despite the difficult times Crown, "the reliable line," are still being manufactured with the same minute precision, skilled workmanship and high grade material.

> Crown are doing a good job. You can do the same by:-

Crown Dual Wave Unit, frequency range 1500-550 K.C. and 13-42 Metres. Price, 29/6

"KEEP 'EM LISTENING."



51-53 MURRAY STREET PURMONT - Sydney Telephone MW 2628 ( 2 Lines)


### CROWN RADIO COMPONENTS INCLUDE

B/C Coils, "Permatune" or Air Core. S/W Coils, "Permatune" or Air Core.

I.F. Transformers, "Permatune" or Air Core. Tuning units (with and without R.F. Stage).

Dials (edgelit and celluloid).

Trimmers, Padders. Voltage Dividers. W/W Resistors.



Crown Edglit Dial, friction driven. Price, 24/-

## RADIO WORLD

Devoted entirely to Technical Radio

and incorporating

### ALL-WAVE ALL-WORLD DX NEWS

Vol. 7

★ Proprietor —
★ Publisher —
★ Editor — A. G. HULL
* Technical Editor —
J. W. STRAEDE, B.Sc.
★ Editorial Offices —
117 Reservoir Street, Sydney
Phones: M 4078 - M 4079
and
187-193 Berkley St. Carlton
Victoria — Phone F 4136

*	Subscriptio	n Rate	s —		
	6	issues			5/3
	12	issues			10/6
	. 24	issues			£1
	Pos	t free	to	any	address

Week-days: 9 a.m. - 5 p.m.

Not open Saturday morning

\* Office Hours -

★ Service Departments —

Back Numbers, 1/- ea., post free
Reply-by-mail Queries, 1/- each
Laboratory Service, 2/6 per set

CONTENTS	
CONSTRUCTIONAL-	
High Tension for Battery Sets	13
TECHNICAL—	
Pentodes for Power But Triodes for Tone	6
Hints for Better Soldering	10
Evolution of the Loudspeaker	11
Radio Step by Step — Part 12	17
Ideas for Modern Circuits	19
SHORTWAVE SECTION—	
Shortwave Review	20
New Stations	22
Loggings of the Month	23
THE SERVICE PAGES—	
Answers	26
The state of the s	

MARCH, 1943

### EDITORIAL

Post-war plans are popular topics for discussions, so let us not

forget the place of radio.

Wair-time radio has been responsible for tremendous developments which are not yet fully appreciated by all of us. Every plane in the bomber squadron keeps in constant touch with every other plane, as well as with its base; even the fighter pilots take their instructions by radio. Practically every unit of a modern mechanised army has its own transmitter and receiver. Tanks keep in constant touch with each other by radio, even the infantry battalions carry radio.

All of which goes to indicate how radio can be applied to post-

war conditions.

Imagine the time which can be saved if all taxi-cabs carry radio and keep in touch with headquarters; if fleets of delivery trucks from the big stores are so equipped; as well as the fire brigades,

ambulances, and the road patrols.

Imagine the possibilities of radio transmitting as a hobby for the hundred thousand men who have been taught the theory and code in their army, navy or air force training. There is room an the air for at least fifty thousand radio "hams" and every prospect of them receiving official encouragement in recognition of the service they have given.

In broadcasting there is ample room for development too, especially in th direction of television, and super high-fidelity sound on

short-wave or with frequency modulation.


Encouraged under the control of a man of wide vision and progressive ideals there is no limit to the possibilities of post-war radio development. Our only fear is that radio may be left in the grip of the P.M.G's Department, at the mercy of some old-fashioned official who sees in radio only a competitor to the telegraph and the telephone.

No. 10



## and Set Components





Type DW35, as illustrated, consists of Aerial, R.F. and Oscillator Coils, Wave Change Switch, the necessary B.C. and S/W. Trimmers and Padder mounted on a rigid steel base, wired up ready to assemble in a set utilising 465 k.c. and R.F. stage. The bands are S/W. 16 to 50 metres, and B/C. 1600 to 550k.c. Code DW35. Price ......£3/7/6

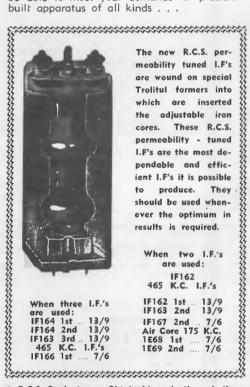


### Broadcast Coils

These coils are available in both Air Core and Permeability tuned types. The latter are adjusted to ensure maximum efficiency in our laboratories.

AIR CORE "H" GANG E342 Aerial E343 R.F. E344 Osc.	6/6 6/6 6/6
PERM. TUNED "H" GANG E345 erial	8/6 8/6 8/6
T.R.F. TYPE AIR CORE T88 Aerial T89 R.F. T87 R.F. with reaction T81 Reinartz	6/6 6/6 6/6

 R.C.S. Trolitul Coils and Radio Components are admittedly hard to get these days. That's because R.C.S. engineers and equipment are working full time on ulrgently needed defence equipment. However, we hope that the time is not too far distant when once again we will be able to meet your demands for precisionbuilt apparatus of all kinds . . .



Communication of the communica • R.C.S. Products are Obtainable only through these Distributors:

SYDNEY: Bloch & Gerber; Martin de Launay; Fox & McGillicuddy; Lawrence and Hanson Electrical; John Martin; Radio Equipment; Radio House; United Radio Distributors; Htmecrafts Ltd.
ADELAIDE: Gerard & Goodman A. G. Healing;

ADELAIDE: Gerard & Goodman A. G. Healing; Newton, McLaren Ltd. BRISBANE: Chandler's; Trackson's; Homecraft. TASMANIA: W. & G. Genders, Launceston; W. & G. Genders, Hobart; W. & G. Genders, Burnie. Hobart; W. & G. Genders, Burnie. MELBOURNE: A. J. Vealls; Homecrafts; Hartley's. WEST AUSTRALIA: Carlyle & Co., Perth.

DO NOT WRITE DIRECT TO R.C.S. RADIO PTY. LTD., SYDNEY, N.S.W.

## R. C. S.

Type DW36., consisting of Aerial and Oscillator Coils, Wave Change Switch, the necessary B.C. and S.W. Trimmers and Padder mounted together, wired up ready to assemble into a set utilising 465 k.c., the bands be-ing S.W. 16 to 50 metres, and B.C. 1600 to 550 k.c.

Code DW36. Price ...... £1/7/6 R.C.S. D.W. Unit, with R.F. Stage — DW35. for "H" gang, B.C and 13.7 to 40 metres. Price ................£3/7/6



### AUTO Transformers

Long experience in the production of highly efficient transformers, combined with extensive research into raw materials and design, has resulted in the production of an auto-transformer of excellent performance and complete

TP78 Auto Transformer 2.5 volt, 4 volt and 6 volt tappings. Suitable for valve replacements.

11/6

### PHILIPS FACTORY BOMBED BY ALLIES

N Anglo-Dutch company, Philips, with many factories distributed over England, is particularly keen to give of its best and to step up production. Although this company has thousands of British employees, many of the members of its executive and research staff are Dutch. Their technical skill, together with British workmanship, is helping to give the men who are fighting the equipment which will enable them to

Thousands Employed

started, which gradually grew until assembled at a given point by a prejust before the war it was the largest arranged signal. But when the drivers concern of its kind in the Netherlands. even in Europe, employing nearly 25,000 people, making valves, radios, lamps, X-ray tubes and equipment bonnets and connected them to the and many other modern lighting and electrical devices.

### Escape of Technicians

When war broke out there was no doubt for whom the workers had sympathy.

nical experts, and some highly im- nical work for the British services.

The name of Philips being so well known in radio circles, the recent news of the Allied bombing attacks on the Philips factory have held more than usual interest.

It seems strange that our forces should be dealing with Philips in this way, but such are the fortunes of war.

Lest it should be thought that Philips is an alien Company, this story of their efforts to assist us makes timely and interesting reading.

Needless to add, radio is a vital factor in modern warfare, every plane, ship and tank being radio-equipped. 

Bv J. O'CONNOR HOWE

Then when Germany invaded the ignition system. Many of the tech-Netherlands, these works put into op- nicians, however, managed to escape eration their emergency plans. Brit-ish authorities had already called in already working in the British fac-the assistance of many of their tech-tories of the company on highly tech-

Many years ago, at Eindhoven, a portant experimental work was going But in many small ways, the parent small country town in the south-east on. Delicate laboratory apparatus was factory in the Netherlands is still able of Holland a new enterprise was placed in cars which had been to send hints of its latest developments to its technical heads here in London. It cannot be revealed how this started them up, they exploded or is done, but there is a Dutch pro-refused to move, for fifth columnists verb which says: "A good listener had placed hand-grenades beneath the needs only half a word." And often if you give a technical man the germ of an idea, his specialised knowledge enables him to fill in the gaps and to see the possibilities.

Now Dutch scientists and British scientists work together at the laboratory bench. When an Air Ministry official walks in and coolly demands some fantastic number of valves of a very high specification, a valve which has perhaps not even left the experimental stages, the laboratories begin to hum.

### Production Problems Solved

The Dutchmen apply the knowledge they carried away from the occupied Netherlands, remembering how certain production features had been solved in Holland. The British scientists know what they can demand from British resources, and the factory and production managers know how to plan the flow of articles and assemblies through the factories to ensure the steady output the Air Ministry demands.

### Effects of Humidity

As an instance of how small factors may throw a thing out of gear, there is the case of a special type of condenser which used to be made ex-clusively in the Netherlands. Feature for feature, exactly the same assembly was made in England, but when the finished article was tested, it was found to be useless. Feverishly it was taken to pieces, and everything was found as it should be. Then one of the Dutch scientists had an inspiration. He measured the humidity of the atmosphere in the room, and it was found that this was of a degree which rendered the condensers useless before they were sealed and made vacuum tight. When air-conditioning plant

(Continued on page 8)



One of the newest buildings of the group which comprises the Philips' factory in Holland.

### PENTODES FOR POWER

WNERS and builders of amplifiers are very often loud in their praise, or condemnation. of beam tubes, stating that they are either very superior to, or very in-ferior to, the triode type. Triode users claim superior, whilst those who favour tetrodes and pentodes point out the higher power and improved efficiency obtainable from those types. Each type has its own advantages.

### Power Efficiency

It is an undeniable fact that the triode is a sad loser in the race for efficiency. Pentodes of the American type are somewhat better, whilst "beam" (tetrode) tubes and pentodes of the modern Continental type apput tube.

The tetrodes and pentodes also have 

J. W. STRAEDE, B.Sc., A.M.I.R.E. 7 ADELINE STREET, PRESTON, VIC.

greater sensitivity, but this is not so important nowadays, although it was a big factor in establishing them.

The accompanying table shows the power input and output for a typical example of each of the types. The theoretical maximum efficiency for a single class A tube (for sine wave) is 50 per cent. Triodes vary from 12 to 28 per cent., tetrodes from 35 to 48½ per cent, American type pentodes are about 40 per cent and hi-gain tubes such as the EL3 or 6AG6G approach the 50 per cent mark. The 1.4 volt battery tubes are surprisingly efficient, especially the output section of the 1D8GT.

Typical examples of tetrodes and triodes in push-pull operation are shown in the Radiotron circuits A504 volume, often called "harmonic" dis- a—b tones are not so bad; we are acand A503. These have approximately tortion, depends for its effect mainly customed to them. The a+2b, a—2b, triodes in push-pull operation are

A discussion of the merits of each type as an output tube

"smoother" tone, son. This, like the A504, has a shade with a single note input as from an more power on peaks than the A503. electric guitar, than from a scratchy

#### Distortion

There are two main types of distortion: frequency and amplitude (or harmonic). Let us consider frequency distortion first. This is due to the variation in speaker impedance and efficiency with frequency (we are considering the actual acoustic output, not the voltage across the voice coil). At high frequencies the impedance rises. With triodes valves, this results proach the theoretical maximum. in a loss of power, so that there is That, of course, is for a single out- a natural high-cut effect. (The voltage across the voice coil will rise-if it doesn't, then there is a greater highcut.) With tetrodes and pentodes, the result of increased speaker impedance is to increase the output, so that these tubes have a very pronounced high-frequency output — usually too high for those accustomed to triodes!

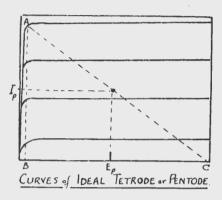
> At very low frequencies the speaker impedance falls away, resulting in diminished response from all types of output tubes. However, there is generally a rise of impedance around a certain bass frequency giving a bass I boost effect with tetrodes and pentodes. This is desirable for low volume work only. For high or medium power, the distortion from the increased imped-ance is undesirable. With triodes, the rise of impedance gives a bass-cut effect and a reduction in distortion.

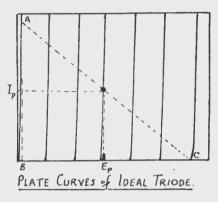
The response curves shown for the A503 and A504 circuits are for voltage across the voice coil. The actual acoustic output depends on the impedance and efficiency of the loud speaker at the various frequencies.

### Amplitude Distortion

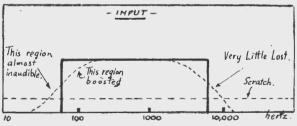
the same power output, but look at the on the combination tones due to the 2a+b, etc., however, are distasteful, power transformers. As a typical ex-non-linearity of the amplifier. This and it is these that help in producing

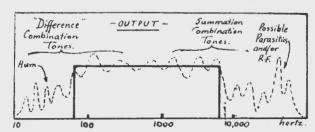
ample of pentodes in push-pull, the is shown by the fact that an amplifier Phillips circuit is added for compari- can be driven much nearer "flat out" record of a symphonic orchestra.





If two frequencies, a and b, are supplied to an amplifier that is nonlinear, there will be, in the output, additional frequencies a+b, a-b, a+2b (i.e., "a" with the second harmonic of "b"), a—2b, 2a+b, etc. The a+b and a—b tones are not so bad; we are ac-





Graphs of frequency response to indicate the advantages of restriction, instead of ottempting high-fidelity.

### ---BUT TRIODES FOR TONE

the so-called "pentode tone." Triodes all vertical, and the pentode all horiproduce the a+b and a-b tones quite zontal, lines. plentifully (as much as 20 per cent or more) but only three or four per cent of the others.

### Removal of Combination Tones

Many of the objectionable tones occur outside the normal frequency range and may be removed by sharp cut-off filters. This restriction of frequency response is not so bad as it sounds. After all, we are accustomed to a 14 db drop at 5,000 hertz from a selective radio, so why worry about a complete cut off at 6,000 hertz if the drops at 5,000 is only 1 or 2 db? Again, notes of frequencies below 60 hertz are barely audible and any bass loss due to their removal can be comaround the 100 hertz mark.

Any unnecessary parts of the frequency spectrum should be restricted before the amplifier as well as after, especially at the low-frequency end to avoid that "judder" that occurs at high volume levels. This applies to all types of amplifiers, voltage or power, triode or pentode.

In a "straight" amplifier, the amount and type of harmonic is a guide to the degree of linearity.

#### Ideal and Real Valve Curves

Four of the valve curves (plate current—plate voltage graphs by the way) show typical triodes, tetrodes and pentodes. The same graphs indicate the load line and give an idea of why the triode is least efficient. Two valve curves show what might be termed "ideal" curves - the triode

### Push-pull Operation

Class A push-pull is very good as regards tone for both tetrodes and triodes, as the removal of even harmonics means the removal of the a+b and a—b combination tones, and the reduction of some of the others. Pentodes, however, do not perform so well as much of their distortion is of the odd-harmonic type. (Possibly someone will invent a three-phase output system to eliminate third harmonic?)

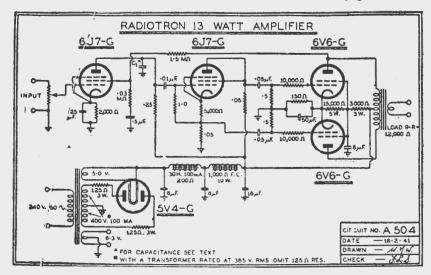
Class AB1 operation is an advantage to all types, as the increased power means that the A.F. amplifier can be operated well within its range pensated for a very slight boost and grid current distortion is thereby removed. The power-efficiency is increased at the same time, the theoretical-maximum (for a sine-wave), being approximately  $\sqrt{2+2}$  or 70 per cent. In practice, the efficiency may be around 30 to 40 per cent. for a triode, 45 per cent for a pentode, or 55 per cent for a beam tube. These are only approximate figures, the efficiencies varying widely with output load, bias voltage, etc.

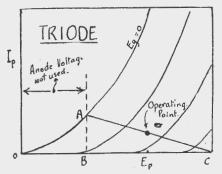
> Type EL3 pentodes, when used in push-pull, are remarkably efficient, 50 ma. at 250 volts giving an output of about 8 watts.

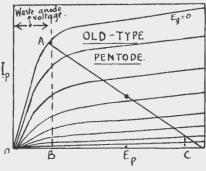
#### "Pentode Tone"

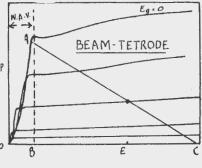
The different tone from pentode output valves is due partly to the different type of combination tones, and partly to the increased response to the "highs" and "lows".

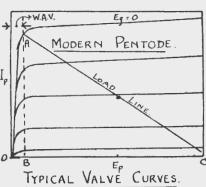
### (Continued on page 8)

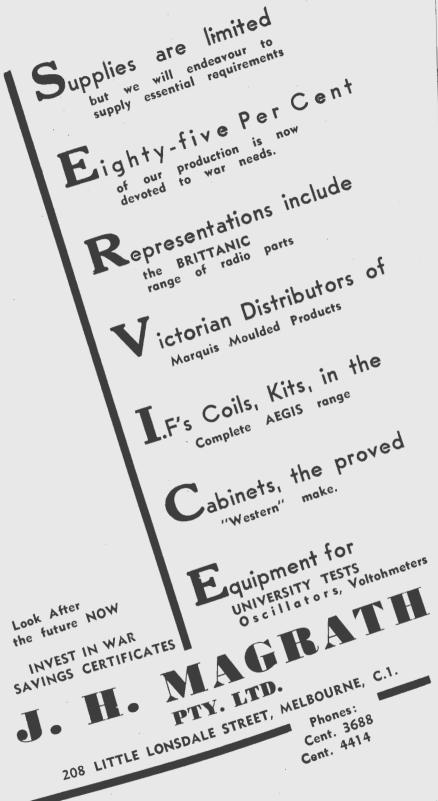








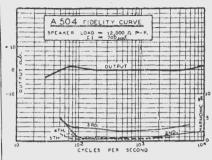


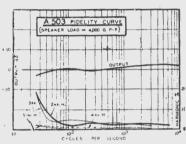


### TRIODE v. PENTÔDE

(Continued)

Objectionable combination tones can be reduced by the application of inverse feedback. This levels off the





voltage across the voice coil, so that the frequency response of the pentode becomes nearer to that of the triode. If a slight cut is made in the bass and in the highs, the illusion is almost complete. Triodes usually restrict the

### PHILIPS

(Continued from page 5)

was installed, the condensers were all right and another manufacturing dif-

ficulty had been overcome.

But what of the workers in the Dutch factories? Are they working for the Germans? It is known that the Germans have paid the Dutch workmen the highest compliment he could desire. He calls him lazy, unwilling and stupid. The German is unable to see that he refused to work for a regime which is alien and abhorrent.

Great as is the debt owed to the men who have made these things possible because of their ingenuity, as well as to the industrial research laboratories, the skilled workmen, the glass-blowers, and the tool-setters who are able to translate the drawings and experimental work of the inventor into actual equipment and to make the valves and equipment in the huge quantities needed, on the conveyerband principles.

Our debt to-day is even greater now that in the interests of the United Nations this vast and complete organisation has had to be bombed out of existence.

highs in an additional manner due to their higher inter-electrode capacities. After all, a triode is really a tetrode with 100 per cent feedback via the screen. Look at the connections for a "46" valve as class A triode.

#### Summing Up

Triodes are desirable for low power amplifiers and where simplicity of circuit is desired. Tetrodes are essential for high power work and provide a tone equal to that of triodes, but the circuit is complicated somewhat by inverse feedback and possibly by high-and-low-cut filters. Tetrodes and pentodes give more watts per £.

It is noteworthy that manufacturers of quality "high fidelity" receivers in America make use of four types

of output systems:-

Single beam tubes.

Beam tubes in push-pull.

3. Pentodes in push-pull. Triodes in push-pull.

Inverse feedback is used in each of the first three cases, usually from the voice coil to the driver.

The "Harries", or critical-distance tetrode, which has triode tone and tetrode efficiency, is not discussed in

VALVES	VOLTS ON PLATE	BIAS RESISTOR	LOAD PLATE TO	POWER	H.T. CURRENT TOTAL APPROX	
PVSH-PVLL	AND SCREEN	(OHMS)	PLRTE	(WATTS)	STATIC	DYNAMIC
EL3	250	14-0	10,000	9	54	68
676	300	250	8,000	14	75	85
6F6	300	225	10,000	12	92	95
685	400 Supply	140	10,000	20	100	120
6re	300	200	5,000	24	120	140

Chart for Push-pull Power Valves.

this article as no tubes of this type Intermodulation Distortion (by A. C. are available in Australia.

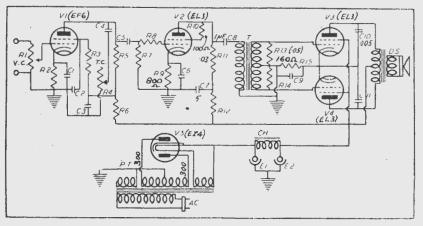
cricuit diagram of a push-pull amplifier featuring: Beam Output Tubes A.V.C. and A.V.E., Individual Tone Controls, and an output of over 20 watts.

#### References

The Reduction of Harmonic Distortion. Aus. Radio World, Feb., 1942.

Shaney) "Radiocraft." May, 1939. Next month we are publishing the Radiotron A503 Amplifier. Aus. Radio

World. Oct., 1939. Radiotron A504 Amplifier. Aus. Radio World. July, 1941.



Above: Circuit of push-pull amplifier for EL3 valves. Below: A chart to show power efficiency.

		OUT	PUT V				
VALVE TYPE	PLATE VOLTS	SCREEN VOLTS	BIRS R.	LOAD (OHMS)	PLATE CURRENT	OUTPUT WATTS	EFFICIENCY %
45	275	-	1550	4,600	36	2	20
6F6	250	250	410	7,000	35+9	3.1	28
676	250	250	232	5,000	47+7	4.5	33
EL3	250	250	150	7,000	36+4	4.5	45
IDSGT	90	90	-9v.	12.500	5+1	•2	37

### TASTE IN REPRODUCTION

Some years ago I made a set for high-quality reproduction programmes from the local station, some fifteen miles away as the wireless wave waggles. It was rather an elaborate affair, containing eight or ten valves, and one of its features was that it had separate AF and output circuits yoked to separate loudspeakers, for the low and high audio frequencies. Each of the two AF circuits had its own volume control. I got the idea from a big American set, and it worked very well indeed. You didn't get more bass by cutting the "top"; you turned up the VC responsible for the lower audio frequencies. The other VC made speech and music more or less brilliant at will. By working the two controls together you could produce what appealed to your ear as the ideal balance. Each VC was given a graduated dial, and I asked every musical friend who came to visit me to adjust the pair until he considered reproduction to be as nearly perfect as possible. I kept a record of the dial readings, and it is interesting to note that no two people agreed exactly in their settings. From this one deduces that it would be impossible to make a high-fidelity receiver that would satisfy the requirements of every musical ear; some kind of tone control, which is, I suppose, really a distortion-producing device, must be provided in order that each listener, or group of listeners, may be able to arrive at the most pleasing balance of upper and lower audio frequencies. It's queer business altogether, this matter of the individual human ear.

-By "Diallist," in the Wireless World (London).



### A name to in RADIO

 You may find it difficult to secure the Radiokes part you want for your work . . . but remember that the quality and high standard of manufacture that has made these components so well and favourably known, is all and favourably known, is all the more reason why the Army and Navy should have first call on all we can produce. Until supplies are more freely obtainable, therefore, don't forget that RADIOKES is "the name to know in Radio!"



RADIOKES BROADCAST

Radiokes Broadcast Coil, trolitul rigid construction available in air-cored and per-meability types. Types A.C.B., Aer., R.F. or Osc.

List Price .... 6/6

AVAILABLE FROM ALL LEADING STORES

RADIOKES Ptv. Ltd.

P.O. Box 90 SYDNEY BROADWAY - -

### HINTS FOR BETTER SOLDERING

the art of soldering has turned many people from the fascinating pastime of radio or model construction. It is impossible to wire a modern radio file the point until bright metal shows, chassis without at least a few sol- dip it in the tin of paste and then dered connections - the uses of soldering in addition to this particular work are legion.

Radio chassis soldering may be placed in a class of its own - the simplest class. No matter what the size or circuit may be, the soldered connections will always be made in the same way with the same materials. Boiled down, this means that the only type of soldered junction in a circuit consists of one tin lug and one or more wire ends. By the time we have completed a chassis we have had plenty of practice at this particular soldered joint! But how do we start?

### Radio Soldering

We must have a source of heat to melt the solder and also to bring the joint to the same temperature as the molten solder. The most convenient source of heat is a hot "iron," which, strange to say, is always made of copper! The soldering iron enables us to direct both heat and molten solder just where we want it and nowhere else.

An electric soldering iron is undoubtedly the best type, not only because of convenience and cleanliness in working, but because once it has reached the proper temperature it stays so until the current is switched

Chaps who have no power available can get along quite all right with the ordinary iron (a small one), which is heated over a spirit lamp or fire, etc. If a fire is used it is a good idea to poke in first a piece of water pipe and then slide the iron inside this pipe. By so doing we keep ashes away from the tinned surface.

The other two items of equal importance are the solder and the flux. For radio work these are best used combined in the form of "resin cored solder." A tin of paste flux will also be handy for "tinning" the iron and the occasional untinned lug of wire, etc.

### Tinning

The point of the iron must always be "tinned," which simply means that it is brightly coated with solder. If the iron was not tinned, the formation of copper oxide would not allow make sure that the joint is all that it the heat to properly reach the solder should be! and joint. Furthermore, the tinning

Lack of a working knowledge of allows us to melt a piece of solder and carry this "blob" to the joint.

> To tin the iron we heat it, quickly rub it over with solder. From now on we know that the iron has reached the proper heat when solder pressed on the point of the iron melts immed-

> Most wires and lugs will have already a bright coat of tin, but accasionally we come across a plain copper or brass lug or copper wire. These items must be given a coat of solder before the joint is made. As

### FLOATING GLASS

That common substance, glass, seems to be constantly increasing in usefulness. A new type of opaque glass, that floats like cork, is extremely light and rigid, and can be sawed or drilled with ordinary tools, has been developed. It is produced by firing pure carbon with ordinary glass. When the glass softens, the carbon produces gas which acts on the glass in a manner similar to baking powder or yeast in bread.

before, we scrape until bright metal shows, apply a little paste, and rub over with a hot tinned iron.

### Making a Joint

Say we are going to join a piece of push-back" hook-up wire to a lug on a power transformer or valve socket, etc. Here we go, step by step, assuming that the iron is already properly hot:—

- (1) Press the point of the iron and the end of the resin-core solder on to the lug until the solder runs and forms a "blob"—not pasty, but liquid in appearance.
- (2) Slide back the insulation of the wire for half an inch. Dip the projecting end of the wire in paste flux and then coat with solder.
- (3) With one hand hold the tinned end of the wire against the blob of solder on the lug. At the same time rest the wrist on the chassis.
- (4) Press the wire into the blob with the iron until the solder melts and the wire is covered. Hold steady until the solder sets.
- (5) Give the wire a good "yank" to

-N.Z. "Radiogram."

### EVOLUTION OF THE LOUDSPEAKER

\*The third of a series of articles showing how radio has grown up.

OUDSPEAKER design is divisbration from a fluctuating electric cur- tively free from the large even-harrent and the way in which the vibrations so formed are converted into air telephone type and reed units. vibration or sound. Of the latter, there are two main systems: either a large diaphragm is directly connected with the source of vibration and this diaphragm moves the air directly, or else there is a small diaphragm first set in vibration and this small diaphragm is coupled to the external air by a horn which acts as an acoustic transformer.

### From the Telephone

an ordinary iron-diaphragm telephone receiver with a cone attached to the ear-piece. Sometimes an inverted horn was made by placing a pair of phones in a glass or porcelain bowl. Quality didn't matter. Volume was so low that quite a lot of the distortion was inaudible. Another idea was to connect (acoustically) a telephone receiver loudspeaker unit. or loudspeaker unit to a gramophone horn in place of the sound box. Straight-sided horns had nasty resonant effects, one note being terrifically over-emphasised. To overcome this, one manufacturer used a sloping end to the horn (fig. A), whilst another drilled a series of holes in the horn to provide damping. Horns of wood, fibre, metal and paper-maché were used and all four of these materials have been used again within the last four years for speaker horns, showing that nothing is ever completely "dead" in radio.

#### Came the Cone

After the attainment of low volume (about 1/10-watt), cone speakers came to be used. Some of these were cry disappointing at first, on account their lesser efficiency, and compromises were made.

At this time there was a big inease in the efficiency of horn units and several long and reflex horns appeared. The Amplion "Radiolux" had trimmings. a reflex horn of metal and was enclosed in a neat wooden box.

One famous speaker, the Brown, driven by a soft-iron reed held close whilst resonance has been decreased to an electromagnet. The resonance and damping improved. Cone material points of horn and diaphragm-plushas gone through a number of marketed.

Cone speakers finally achieved sucible into two parts - the meth- cess when balanced armature units od of producing mechanical vi- were employed. These were comparamonic distortion produced in both the

Some of these balanced armature units were of two-pole type, others were four pole. The armature either twisted about a pivoted (fig. C) or else vibrated laterally against springs. Two very famous speakers, the Philips "PCJJ" and the "R.C.A. 100" were based on balanced armature units. The former had a "floating" armature held at each end by cross springs or blades of metal. The unit fitted almost in-The first loudspeaker was merely side the cone, which in turn fitted in a bakelite baffle. The latter had an armature which rotated and drove via a lever, a corrugated cone behind which was a layer of felt to give acoustic damping. The baffle for the latter was of the box type. The R.C.A. 100B speaker also featured a transformer to keep direct current out of the

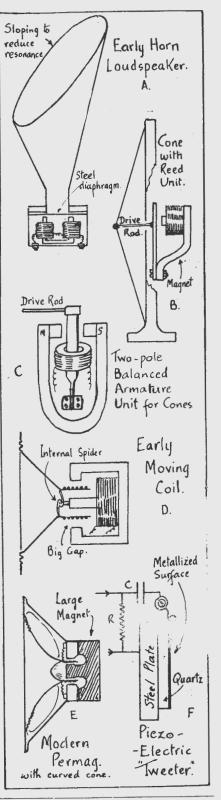
> Magnetic speakers are still in use and in demand in America to-day, especially in the 3½ and 5 inch sizes, which sell at a little over a dollar. They are used principally in intercommunication equipment, box" sets and as microphones.

#### Moving Coil Units

The moving coil speaker unit had a very slow entry into popular radio. Not only did it require field excitation, but it was expensive and needed quite a lot of power to make it worthwhile. Magnavox put out a unit with a small metal diaphragm and a curved speaker horn about 20 inches long. About 11/2 amperes from a 6-voit battery were required for the field.

Later, Philips came into the field with a permanent-magnet unit complete with a very artistic heptagonal baffle, whilst Magnavox produced a dynamic speaker of more or less modern appearance, without any baffle or

Since then the moving coil speaker in either electro-magnetic ("dynamic") or permanent-magnet form has employed a tiny cone unit together been supreme, only details of design with a horn. The unit had a dia- having changed. Sensitivity and phragm of aluminium alloy and was power handling ability have risen, driven by a soft-iron reed held close whilst resonance has been decreased reed were well separated, giving quite changes, paper and paper-like matera good tone for the time when it was ials, filled cloth, paper impregnated (Continued on next page)



### SPEAKERS (Continued)

with plastics and moulded materials being used.

Australia manufacturer still uses a cone made by bending up flat paper.

Cone suspension has changed from internal to external "spiders".

thing (but not much!) like a spider in that it had legs, but the external "spider" is merely a disc with a large number of concentric corrugations. To-day, most manufacturers make Dust-proofing has advanced, this beuse of a cone moulded from a mixture ing very necessary with permag. of fibrous materials, although one types to prevent particles of iron or steel from fouling the voice coil.

> Resonances have been reduced by having a number of resonant fre-

The internal spider did look some- quencies rather than one or two main ones. Cones are corrugated so that the

central part has a comparatively high resonant frequency, whilst the outer part has a very low characteristic rate of vibration.

Permanent-magnet speakers have improved tremendously since the in-troduction of Alni, Alnico, Hipermag and other alloys capable of being strongly magnetised. It is largely due

to the efficiency of these magnetic materials that the baby magnetic speaker can put up such a good per-

A modern speaker is not complete without its baffle, which may be a flat board (early type), open-backed box, completely-enclosed box of large volume (peri-dynamic system), box enclosed except for opening in front beside the speaker (bass reflex system) acoustic labyrinth, "infinite" baffle (usually less infinite than the labyrinth), exponential horn, modified exponential horn, etc., etc. Sometimes it's a freak baffle, in fact, the sound may be baffled as to how to get out.

### Tweeters for Highs

Various kinds of tweeters or speakers for the ultra-high frequencies have been introduced from time to time, but are not very popular because most radio's cannot reproduce the highest audible frequencies (limit of average radio: 5,000 hertz, limit of audibility, 15,000 to 30,000 hertz). Types of tweeters include small cone. with stiff suspension, iron-diaphragm telephone type unit with short horn and piezzo-electric or "crystal" reproduces. Possibly when radio design advances again after the war, other types of tweeter will be introduced using eddy-currents to heat a bi-metal diaphragm or making use of magnetostrictive oscillations in a nickel rod to drive a miniature duralumin cone.

### Revivals in Design

A few of the revivals in speaker design: horns for efficiency, iron diaphragms (now used in some types of tweeter), "magnetic" speakers, metallic diaphragms for moving coil speakers (now used in some public-address units), use of resonance to increase frequency response, reflex horns to save space.


\* Previous articles in this séries were about detection and the variable condenser.

### References

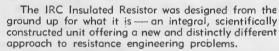
Radio World, Feb. 1942: Baffling the Loudspeaker.

Radio, Sir (Philips) 1930-31: Types of Speakers. Radio World, Feb. 1940: Long Horn

Speakers for P.A. Radiocraft, May, 1939: Baffle for Multiple Resonance.



### INSULATION (AS SUCH) is only Part of the Story



IRC resistor insulation did not come in the nature of an afterthought. It did not come as something added to an old and possibly outmoded type of resistor construction.

IRC insulation is far more than an insulator. It assures humidity characteristics hitherto unobtained. It facilitates rapid, low cost resistor manufacture. It anchors the leads. It seals the unit from end to end. Above all, it simplifies and modernises the use of an exclusive resistance principle that has proved its superiority since the early days of Radio — the famous filament type of resistance element.

Insulation is highly important in itself, to be sure. But it is only part of the story. Not this protection but what it protects is the final determining factor of quality - and here IRC Insulated Resistor construction reigns supreme.

RESISTORS

Wm. J.McLELLAN &CO. HOUSE, 55 YORK STREET, SYDNEY. BRADBURY

### HIGH TENSION FOR BATTERY SETS

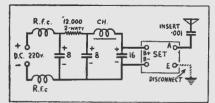
### Constructional details of three units to replace the H.T. Battery

ent, and at any time are rather an expensive way of providing high-tension current.

more volts.

To-day the requirements are less, but the problem still exists.

Let us consider the ways that experimenter and set-builders have



Battery sets can draw high tension from D.C. mains, but several safety precautions must be observed, as negative is not necessarily at earth potential.

united. First came the rechargable battery, or high-tension accumulator. By suitable switching, such a battery can be recharged from a 6-volt accumulator.

Early H.T. accumulators were usulong. The Faure, or past plate, was use. O.K. for large accumulators, but not for the small cells of an H.T. supply. Planté cells, although expensive to make, in that they require frequent ing an appreciable capacity, are quite glass jars, or test tubes. The lead

RY batteries are scarce at pres- as reliable as an ordinary car battery. A home constructor can make them!

Experimenters soon tired of the H.T. accumulator and decided to draw their Most radio experimenters remember H.T. supply from the main, using a the good old days when a set required transformer, rectifier and filter in the anything up to 25 milliamps at 135 or same way that is used in A.C. sets today.

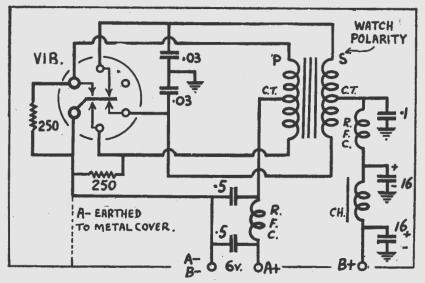
> "B" Eliminators, once costing around the £10 mark can to-day be abuilt for about the 40/- mark (as low as 25/- in peace time!), using modern components. Unfortunately, the "B" Eliminator is of use only where A.C. supplies are available.

> Similar eliminators can be made, without the transformer or rectifier. for D.C. mains, but care must be taken to insulate the chassis and controls of the receiver and an external "earth" must not be employed. All parts of the set, including the knob screws, must be insulated.

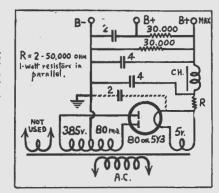
With the advent of car radio, vibrators were soon devised to convert D.C. to A.C. and then rectify it after it had been stepped up by a transormer. We described last month, a vibrator pack designed for use with a powerful battery amplifier. This month we give the details of a similar, but less powerful unit, which has R.F. flally far from rugged and didn't last tering making it suitable for radi.

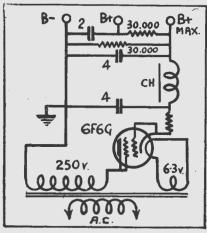
#### A Planté H.T. Accumulator

Quite a simple 'storage battery' can charging and discharging before hav- be made from strips of lead foil and



A vibrator unit with additional filtering.





Two types of power packs for A.C.

strips form the electrodes as well as the connectors between the cells. The electrolyte, or liquid between the electrodes, is diluted sulphuric acid, prepared by slowly pouring one part of "C.P." sulphuric acid into seven parts (by volume) of distilled water. The cells are all in series and at first there is no positive or negative.

After the first charge, which should be about 4-amp. for 6 hours, the battery is discharged by connecting a 230-volt lamp (any size) across it.

Then it is recharged and again discharged.

After the fourth or fifth charge, the battery is ready for use. The capacity of the battery increases with use. Each cell in the battery gives about 2 volts, so 40 to 50 cells are required for sets with 1.4 volt valves and 50 to 70 for sets with 2-volt tubes.

Between the electrodes in each cell a thin layer of glass (not steel!) wool can be placed, to prevent shorting.

Perforated waxed cardboard can be

By connecting the cells in groups of three, a switching device can be

(Continued on page 15)



### H.T. UNITS

(Continued)

used to connect the cells in series for use, but in series-parallel for charging from a 6-volt car battery.

The switch can be made from a length of cylindrical broom handle varnished with shellac) and strips of brass, and should be mounted about a foot away from the battery so as not to be affected by the acid fumes.

Wires from the battery to switch are coated by dipping them in molten paraffin wax. Contacts on the switch are smeared with car oil or grease to prevent corrosion.

### H.T. Eliminator for A.C. Mains

A H.T. supply for battery sets is similar to the power pack of a radio except that voltages are lower and less current is supplied. Battery receivers vary so much in their requirements that we cannot give details for all, but the pack, or "eliminator", described will suit most 1.4-volt portables and most of the 2 and 3 valve "Reinartz" sets.

Our job was built up from parts of the junk box and we estimated the total cost to be about 10/-.

For a valve we used a defective reason why a larger base should not 6F6G, which had been discarded be- be employed for convenience in wircause the grid and cathode touched occasionally.

then we suggest the use of an "80" or 5V3G.

Almost any kind of power transformer can be used so long as there is a winding for the filament of the rectifier and the H.T. voltage is not too high.

Either full wave rectification can be used with a "80", etc., or half-wave, using an output tube as the rectifier.

The output voltages from the eliminator can be raised if necessary by reducing the value of the filter resistor, or by using a larger bleed resis-

The values shown give rather a low voltage, as we'd hate to have you ruin a set of "1.4" valves with excessive

Although the photo shows the parts all packed up together, there is no

### SLIP RINGS ON SHAF DRIVEN BY MOTOR C= 1,000 mfd. 12 p.v. A Gvolts.

A rotating switch to charge condensers can operate as a high tension supply.

transformer can be used as in our

### Vibrator Pack for Battery Radio

set.

This unit was originally designed for a certain portable which was temporarily out of action due to lack of battery. We designed the unit to be as compact as possible and to provide only the bare minimum of current, as we proposed using 1.5 volt torch cells as our supply. As regards the last point, results were hardly up to expectations but the unit works well from four cells of the "buzzer" type (or from a car accumulator), the drain being less than a third of an ampere of an output of 9 ma. at 90

The drain depends largely on the buffer.

Quite a lot of substituting and improvising was necessary. For the buffer condensers, ordinary .03 mfd., 600 volt tubulars were used as the voltages are not so high as in the pack described last month. If you can't get two .03 condensers, use one .02 and one .05 mfd., or two .02 mfd.

A speaker transformer was used as the filter choke and the vibrator

Left: The high tension accumulator illustrated can be charged from a six volt supply by the switching circuit below.

transformer was built from another speaker transformer. For the choke, the primary winding of almost any speaker transformer over 5,000 ohms will do, the higher the better, but for the transformer the exact type must be used, otherwise different primary windings and buffers are required.

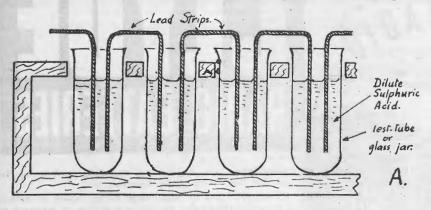
To make the vibrator transformer, a pre-isocore Rola transformer rated at 10,000 C.T. was used.

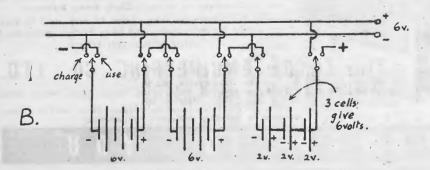
The thick secondary, or voice-coil (Continued on next page)

### THUNDERBOLT POWER

A thunderbolt, literally, as well as in name, is the new Thunderbolt fighter plane. When the full armament of this plane is functioning, it delivers kinetic energy to the bullets at the rate of 118,200,000 ft, lbs, per minute!

ing. Either paper-dielectric condensers As the grid and cathode were concar be used for the filtering. If no nected in the circuit, that did not power choke is obtainable, the primmatter. If you are using new parts, ary winding of a 7,000 ohm speaker





### H.T. UNITS (Continued)

winding was unwound from the out-

Then a strip of aluminium foil ("tin foil") was wrapped almost, but not completely around to form an electrostatic shield.

A piece of thin bare copper wire was placed under the foil. The other end of this wire was later earthed.
Over the tinfoil a layer of waxed paper was wrapped and then 140 turns of 28 gauge wire were wound on. This winding, which must be tapped at the centre, forms the new primary winding, whilst the old primary winding has now become the secondary, or H.T. winding.

R.F. chokes for the input side are made by winding about 80 turns of 24 gauge enamelled wire on a 1/2-inch dowel, or an old 100 turn "honeycomb"

coil can be used.

The R.F. choke in the H.T. circuit is an ordinary type. Correct polarity of the input must be observed or the electrolytics are wrongly connected.

Complete shielding is necessary to prevent the picking up of "hash" by

the receiver, and it is not a bad idea to use shielded wire for all the connections to the vibrator unit. It is a good idea to check the voltage on load. before using.

### A Fourth Method

Later on we hope to give details of an experimental unit based on a new method. A number of low-voltage, high-capacity condensers are charged in turn by a rotating switch. Each condenser is charged to 6 volts by the low-tension supply and as the condensers are in series, a high voltage is obtained.

The problem is not so simple as it sounds as the condensers are being continually discharged and the actual voltage is lower.

By a rapid motor-driven switch and the use of 1,000 mfd. condensers, a fair voltage can be obtained.

References in past issue of "Australasian Radio World."

Aug. '40: Rotary "Vibrator." Nov. '40: H. T. from Accumulator. May, '41: Vibrator Units, Feb. '42: Rebuilding Radio Bat-

teries. Aug. '42: Servicing Vibrator Sets.

### John W. Straede

B.Sc., A.M.I.R.E. (Aust.) RADIO ENGINEER

For advice on Electronics. Sound System Engineering, and Radio Receiver Design Available by appointment only.

7 Adeline Street, Preston, Vic.

Phone: JU1814

Problems will not be discussed over the 'phone.



### HEARING THE RADIO SIGNAL

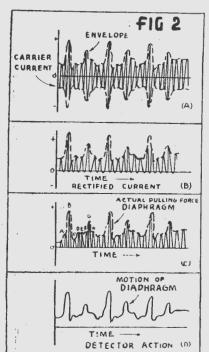
The principle of detection and how various types of detectors operate are explained in this article—the twelfth of a series for beginners.

a fine wire, known as the cats-whisker, held lightly in contact with depicted in fig. 2 (b), which shows a crystal of a particular mineral the rectified pulsating current.

current to flow readily in one direc- broadcasting on a wavelength of 500

connected in series across it. When to resonance by the variable condenser "C1."

The action of the crystal on the signal now becomes apparent. During one set of half cycles of the alternating current, the resistance of the crystal is very low, so that cur-



NE of the earliest forms of de- rent is able to flow through it easily tector, widely popular many but with the half cycles flowing in years ago, is the crystal detec- the opposite direction, the crystal retor. This consists of a device using sistance is high, and very little cur-

These crystals have the peculiar current are far too rapid to actuate by the valve detector.

These pulses or fluctuations of been supplemented almost entirely property that while they will allow a 'phone diaphragm. With a station The Dioda Detector. tion, in the other it scarcely flows metres, they are occurring at the rate of 600,000 times per second, and no diaphragm could be made that would respond to this speed.

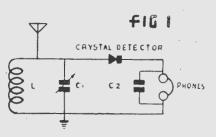
a crystal and a pair of headphones more or less faithfully the shape of pressed on the negative, as illustratthe envelope of the rectified carrier ed in fig. 2. a modulated radio frequency signal current, as illustrated by fig. 2 (c). as represented in Fig. 2 (a) is ap-Since this envelope is the same plied to the tuned circuit, it is tuned shape as the waveform of the sound impressed on the microphone at the broadcasting studio, it follows that the movement of the headphone diaphragm sets up similar sound waves that are heard by the person listening in.

#### Condenser Across 'Phones an Improvement

The volume and quality of the received -signal is often improved by connecting a fixed condenser "C2" across the headphones. When a signal impulse flows through the head-phones, "C2" becomes charged. During the next half cycle no current flows through the detector, but "C2" commences to discharge through the headphones, the discharge current flowing in the same direction as that of the impulse which charged the condenser. This action assists considerably in keeping the diaphragm in position until the next impulse comes along. There is, then, during each wave-train a more continuous attraction on the headphone diaphragm, with improved reproduction, since the diaphragm then follows more closely the envelope of the retified signal current.

However, often it will be found that there is sufficient capacity existing in the headphone windings and cord to provide this effect without the necessty for adding further capacity.

Once widely popular, crystal detectors are little used nowadays, having



### The Diode Detector

The closest valve equivalent to the crystal is the diode, consisting essentially of two elements, a filament (or heater) and plate. With a signal Fig. 1 shows the circuit of a The effect, however, is that each applied to the plate, the filament-to-simple crystal set. "L" and "C1" successive wave-train actuates the plate electron flow will be stimulated comprise a simple tuned circuit, with diaphragm, and its motion follows on the positive half-cycles and re-

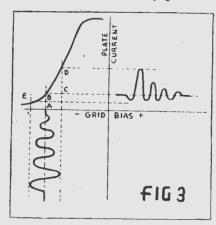
### Triode Power Detector

Another type of detector that found wide favour in the days of the early a.c. receivers is the power, or "C" bias, detector. More sensitive than the diode, it is appreciably less so that so the leaky grid detector though it has the important advan-tage over the latter of being able to handle a far more powerful signal.

The action of a triode power detector is similar to that of the triode when used as an audio amplifier (explained in a previous instalment), with the important exception that instead of working on the straight portion of the plate current grid volts characteristic curve, the valve is biased back so that the operating point falls on the bottom bend.

This is illustrated in fig. 3, the

(Continued on next page)



### DETECTION (Continued)

decreased, and hence the plate current increased by an amount represented by "CD."

time, takes the operating point to "E." The bias is increased, so the plate current decreases — by an by a The amount represented by "AB." The distance "CD" is appreciably greater than "AB", and so rectification is obtained (not complete, because the negative swing is not completely cut out). This rectification is due to the curvature of the characteristic.

The power detector has the disadvantage that it is not very efvalve being biased so that the operating point is set at "B." When input is small. Hence it is necessary a signal is applied as shown, the to have one or more stages of radio maximum swing to the right takes frequency amplification ahead of the the point to "D." The grid bias is detector to present as large a signal ficient, and also it distorts when the as possible to it.

Another widely popular method of The next swing, to the left this detection is the leaky grid detector. me, takes the operating point to Its main advantage is that it is E." The bias is increased, so the highly sensitive, though its power ate current decreases — by an handling capacity is limited. Power mount represented by "AB." The grid detection is a compromise because of the components of the compo between the power and leaky grid detector, in that it is an adaptation of leaky grid detection to allow of big-ger inputs without distortion. These two methods of detection will be outlined in detail next month.

### SERVICE

For Those Who

### SERVICE!

DENHAM'S have staff of practical servicemen who know your problems as well as you know them yourself-

LET DENHAM'S HELP!



The original Signal Tracer as designed and built by John Bristoe of Denham's.

### MAIL ORDERS

DENHAM'S Mail Order Department is under the personal supervision of Radio Manager John Bristoe, who designs the Signal Tracers for "Austral-asian Radio World." You can depend on Denham's to supply all your requirements BY RETURN MAIL.

Unobtainable in most places, but we can supply 25Z6G, 33, 1A4P, 1C4, 1C6, 15, 25L6G, 25B6G, 25Z5, 6K5G, 1K4, 1K6, valves, and dozens of other types. Also hard-to-obtain odd type Valves, Transformers, Condensers, Dial Glasses, etc., both new and used.

We trade in, buy, and repair all types of Test Equipment.

### DENHAM'S RADIO SERVICE

Box 145

MARYBOROUGH

Queensland

### 

### RADIO QUIZ

### QUESTIONS

- (1) What do Hecto and Centi mean?
- (2) What valves would do to replace types (1) LA; (2) PZ; (3) PZA?
- (3) A wire has a diameter of .018 inches. What would be the standard wire gauge of this wire?
- (4) Bronze is an alloy. What proportions of other metals do you require to make bronze?
- (5) A resistor which had to be replaced had an orange body, black and yellow dot. What was its value?
- (6) An Octode is a coil having 8 connections. True or false?
- (7) What is the colour code of a 4,000 ohm resistor?
- (8) Where is Station HBJ?
- (9) You have two condensers, a .001 and .002. What would be the resultant capacity if you joined them (A) Series, (B) Parallel.

(For Answers see page 26)

### ELECTRONIC MICROMETER

A micrometer accurate to .000002 inch is being used to measure the stretch of a bolt that holds together two sections of the crankshaft of an circraft engine. The bolt is tightened under 1,500 foot pounds pressure until it stretches exactly .008 inch.

### ANGEROUS PRICKLY PEAR

It seems that prickly pears the darger us in more than one way. It is reported that a new explosive called a bardita, on y 3 per cent. lets powerful than TNT is made from this pear.

### ELECTRIC ORE WASHER

A new process for separating valuable metals from low grade ores has recently been laboratory tested. In this process the ore is "sprayed" by an electrical charge. The separator then "washes" out the desired metal by a principle similar to the attraction of iron filings to a magnet. In tests 95 per cent. of the tin present was removed from a low-grade oil.

### IDEAS FOR MODERN CIRCUITS

### 6-Volt Filament Supply

HESE are days of economy and improvisation and occasionally we are faced with parts that

do not "match up."

In the "good old days" when 4volt A.C. tubes had a markedly superior performance when compared with A.F. amplifier with the diode as detectheir 2.5 volt brothers, there were plenty of power transformers made with 4-volt filaments. Others, again, were made with 1½, 2½ and 5 volt winding (the 11/2, of course, was back in the dark ages of the 226 tube!). The problem is to adapt these old transformers for use with modern 6.3 volt tubes. When there are two or more windings, the problem is not so bad, but if there is only one, then it must be stripped off and rewound.

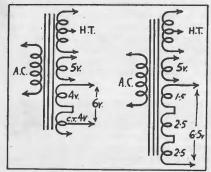
If there are two 4-volt windings, one of which is centre-tapped, then all of one winding and half of another gives 6 volts. This is a bit lower than the 6.3 required, but the reduced current drain means a slight rise in voltage, and, anyway, modern tubes are not very critical, most of them working on anything between 51/2 and 7 volts. If the transformer has 11/2 and 5 volt windings, then these in series give 61/2, which is near enough. (I have come across examples of "servicing" where two 2½ volt windings in series have been employed for a 6-volt output tube, but this is not recommended.)

One thing to look out for is the possibility that each of the filament windings may be earthed inside the transformer, or the C.T., of one may be connected to the C.T. of the hightension supply. In the latter case, the filaments should not be earthed at any place, or a back-bias resistor may be shorted, thus causing a strain on

the output valve.

### **Battery One-Tube Reflex**

Last month we published the circuit of a novelty A.C. one-tube re-



Two ways of getting a six-volt filament supply from obsolete transformers.

flex using a 2-in-one tube such as the 6AD7 or 6H7M. This month we give a reflex built around the 1D8GT, a three-in-one tube with a 1.4 volt filament. The pentode section functions as an aperiodic R.F. stage as well as an A.F. output stage, while the triode is also reflexed as R.F. and tor, thus giving the single tube five functions. Naturally, such high efficiency means that things are rather critical, careful shielding being necessary. The primary of the A.F. transformer may need reversing.

Coupling between the pentode (first R.F.) and triode (second R.F.) is by means of a conventional tuned R.F. transformers, while the R.F. coupling to the diode is by a small condenser.

Thus only one tuned circuit is em-

### This month's collection is:

- 6-volts from 4-volt P.T.
- 1D8GT as Reflex.
- Screen Voltage Source. ......

ployed, simplifying construction somewhat and reducing the chances of unwanted oscillation, always a possibility in a reflex.

The diode load consists of the primary of the A.F. transformer, the secondary of which feeds the detected signal back to the triode section. After amplification at audio-frequency by the triode, the pentode section comes into use again, receiving its A.F. signal from the triode in the normal resistance-capacity coupling

The speaker should be of the permag. type with an impedance of 12,000 ohms or over. (Anything up to 25,000 is O.K., the higher impedances being more suited to lower operating volt-

ages.)

Such a circuit as this has plenty of gain, but tone generally suffers in a reflex, the R.F. by-pass condensers

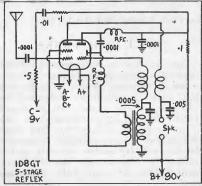
reducing the high-note response.

However, for those who like a sa cathode resistor.

"mellow" tone, this is quite in order and the high-cut is not much worse than in some "supers."

### Screen Voltage Supply

There are two methods, not often used, of supplying a small voltage to the screen grid of a detector or A.F. pentode.



The one-valve reflex circuit, which has amazing possibilities, unfortunately both in regard to performance and difficulties.

output stage if the latter employs self-bias. If the output stage is a single pentode, or beam tube, then the screen can be connected directly and the cathode by-pass condenser acts as the screen by-pass also. If the output tube is a 45, 2A3, or other triode, then the voltage may be too high and then the bias resistor must be tapped, or a pair of resistors can be connected across it, forming a simple voltage divider.

The resistors also act as decoupling. A separate condenser is required for the screen by-pass, a low-voltage type

being suitable.

Should the output stage contain a pair of tubes in class AB, or class AB2, then the voltage will not be quite constant, giving rise to either a drop or gain in the amplification of the pentode, and this may be accompanied by distortion.

Another source of voltage in the case of a battery-operated amplifier, is the low-tension battery. If a 12volt battery is used with the negative side earthed, the 12-volt potential from the positive side is enough for the screen of an A.F. amplifier.

In a battery amplifier built some time ago, the battery furnished SG voltage for two tubes, as well as bias

voltage for the outputs!

In a previous article of this series circuit for semi-fixed bias was shown. This used the battery as well

### **BUG VARNISH**

Do you know that shellac is produced not by a chemical or paint factory, but by a small insect called the lac bug? In parts of Burma, Siam and India this little bug, only one-fortieth of an inch long, feeds on the This voltage is only small and may sap of certain trees and exudes a be taken from the bias resistor of the substance which is used for shellac.

### Shortwave Review CONDUCTED BY

L. J. KEAST

NOTES FROM MY DIARY

### STILL MORE YANKS

This is not a reference to troop movements, but just another instance of the Americans' desire to make sure that their programmes intended for this part of the globe will be heard. Hardly had WJQ commenced to fade of an evening before we find them testing for a more suitable frequency. Result is WJQ makes an exit and in of water there, British and American

### BOSTON GIVES THEM BEANS FOR BREAKFAST

And while we can listen to America of an evening and right into the night if ones cares to stay up and tune to KGEI, we are certainly assured of a choice of transmitter from, say, 6.30 to about 9.30 or 10 a.m. Perhaps the daddy of the lot is our old friend WRUL, Boston, who, on 25.45 metres is a moral to have something of interest. News is given at 7 and 9.

cans can be heard, WGEO, New York, able quantities.

31.48 metres, and WLWO, Cincinnati,
25.62 metres, being reliable.

At 7.15, WBOS, Boston, 25.27 is the BBC microp
O.K., and at 7.30, KWU, 'Frisco, opens gur to command At 7 a.m. one or two other Ameri-

with news on 19.53 metres and a mighty fine signal. A little later WHL-5, New York, comes into the picture with news at 8, 9 and 10. WHL-6, on 30.77 metres, is audible.

Closing at 8.15, WLWO opens again at 8.30 on 19.67 metres and WNBI, New York, 31.02 metres is heard from 8.15. Thus two more opportunities are available to listen to "One of the

United Nations Stations."

Going back to Boston, on Sunday, February 28, at 9.15 I heard news read from The West Indies Radio Newspaper, evidently a new feature (and certainly the Caribbean page was worth hearing); it is to be put over every Sunday.

#### ICELAND

With justifiable pride Mr. Condon hastened to advise picking up this country and, in entering same in my "bible," I find two notes culled from "The Broadcaster" that are interesting: "Iceland's Althing, or Parliament, the oldest in the world, recently large would regard the words of the voted for complete independence and BBC in any different light from the severance of the union with Denmark. words of the Nazis. The microphone The Althing celebrated its 1,000th was an untried weapon of war and day; about America's part in the war birthday in 1930. It first met in the there were many ways in which it effort. open air, on a rocky plain carpeted could have been used or abused. But with moss and heather, beneath the the BBC was resolved upon the decis-

once in two years. Assessment of blood money due to a dead man's family from the murderer was often among the more urgent business. To-day the Parliament meets in a convenient building at Reykjavik."

"Iceland, with its forbidding name, has recently made a new appeal to popular imagination. Taking advantage of the innumerable hot springs comes "a station on the 38 metre military forces have been cultivating band." This is more fully described under "New Stations." military forces have been cultivating secluded valleys and parts of the coast under "New Stations." their success at a show where they exhibited grapes, melons and bananas -all grown in the open."

### BBC MICROPHONE "Synonym for Truth"

The microphone with the BBC label figures prominently nowadays in most photographs of British broadcasters in action. The device was introduced only a year or so ago when such photographs, or reproductions of them, began to be sent abroad in consider-

Its introduction represented the expression of a legitimate pride; for the BBC microphone had already begur to command not only the attention, but the respect of the world. Those three leters BBC have now come to be recognised in every part of the world as a symbol and a synonym for WHL-5 is on 30.31 metres, while truth as surely as the swastika has come to be recognised as the symbol of all that is crooked and cruel.

As Mr. Robert Foot, Joint Director-General of the BBC, said in opening the "BBC at War" Exhibition at

"Britain's radio voice has always set the seal of truth. Its news bulletins, read in 22 European languages and 46 altogether in the world service, proceed, all of them, from the same foundation—the foundation of truth. There may be 46 languages, but there is only one BBC; and its news bulletins are heard throughout the whole world, and wherever they are heard

they are trusted."

Here is an achievement of which all British people may be justly proud. For, remember, it was not a foregone conclusion in September 1939. There was no guarantee that the world at

glaciers at Thingvellir. The assembly ion that, come what might, its own presided over by a speaker, was called microphone would be preserved as a once in two years. Assessment of vehicle for telling the whole world, allied, neutral, and enemy, nothing but the truth.

Magna est veritas at prevalebit. There is a wisdom in the old tag that has stood the test of centuries. It has nothing in common with the cynical maxim of "Mein Kampf" to the effect that people will believe any lie if only it is made big enough and repeated often enough, a maxim that failed to foresee in the microphone the most sensitive and dispassionate detector of a lie ever known.

That the truth will always prevail is due to this peculiar quality in the microphone and to the inherent power of truth itself. Yet to the BBC must go the credit of ensuring that the truth is now being spread far and wide for all who have ears and the will to hear, not least in those countries ruled or occupied by an enemy so afraid of the truth that those who listen to it must do so in peril of their very lives-vet still do so.-"London Calling."

### THE BRONZE NETWORK

On November 1, with little publicity, the war-time union of U.S. international broadcasters with government agencies, the O.W.I. (Office of War Information) and COLAA (Co-ordinato of Latin American Affairs) was formally effected.

Under the new set-up all transmitting facilities of our short-wave stations have been leased by the government for the emergency period (not to exceed five years). Programming will be done entirely by OWI, NBC, and CBS, and programmes will originate from studios at NBC, CBS, KĞEI, KWID or OWI. The new network, known as the Bronze Network, is managed by F. P. Nelson, with John R. Sheehan, formerly of WGEA-WGEO, as assistant manager. Headquarters of the unified organisation is in the OWI building at 224 West 57th Street, New York City. The best programmes of NBC and CBS are being retained, and to them are being added many new programmes to fulfill the wartime need. Additional transmitting facilities will be added to the Bronze Network as fast as they can be built. The one object of the unified voice known as "The Voice of America," will be to tell the truth to the peoples of the world about what is happening from day to

—"The Globe Circler." And to the above we might add. passes without a change in wavelength, aiming for better and greater reception. That the programmes are followed and frequencies chased is proven by the number of letters received advising of the changes.

### THE BRAIN TRUST

No, I'm not going to tell you again how much I follow this excellent session of the BBC, but I'm going to tell you about another Brain Trust that recently met in Adelaide. There, in "The City of Culture," in the still of the night (anytime after 10 p.m. in that city) a bunch of Radio enthusiasts armed with shortwave lists, time charts and a volume of the Australasian Radio World, decided to explore the ether. With commendable de-cency they made their discoveries known and under "Loggings" we have been able to give you "the dinkum oil" as a result of their burning of "the midnight oil." Oh! before I forget, the Brain Trust consisted of Austin Condon, Rex Gillett, Dudley Spencer, Ern. Suffolk, M. Esterhuizen and Wally Young. They met at Wally Young's, which place, I am told, is always open for the DX-er and so successful was the session that another was arranged at Laura, where Austin Condon "combs the ether."
Well, that's the way to do it. At

no time has shortwave listening offered so much in return as at present. At any tick of the clock something of the great struggle can be heard and the studied opinions of the world's greatest thinkers are on the air if we care to tune them in. Compare this with shortwave listening of a

few years ago.

Yes, sir, I think with all due respects to our local Broadcast programmes, it behoves each of us to spend a goodly period on the higher frequencies.

### ON AND OFF

On April 4 clocks will be advanced in London one hour, making this 2 hours ahead of Greenwich Mean Time.

As advised elsewhere, in Australia where, since September 27, 1942, we have enjoyed Summer Time, we must remember at 2 a.m. on March 28, to put the clock back one hour.

#### WITH THE R.A.F.

Readers of these pages will remember the excellent reports sent along by Reg. Clack, and long after he joined the forces he still found time to tunein, and what was more rushed his finds down to me so that our members could reap the benefits of his discoveries. Where he is now, he says, only enables him to log the Yanks, an occasional Indian and Chinese or two. knows now why the N.I.R.O.M. trans-

Mr. Clack received a letter from Tablelands. XEWW, Mexico City, regretting they had run out of QSL cards, but promised to send one at a later date. They advised they were acquiring a new 25 KW shortwave plant, but did not know on what frequency it would operate, yet.

A bunch of ARW's have been sent to Sergeant Clack and I know the AWDXAW club go with them.

### ALGIERS

Latest copy of "The Globe Circler" states new call signs for the two Algerian stations are AFH, 12,120kc., 24.76m. (late TPZ), and AFH-2, 8960kc., 33.48m, (late TPZ-2).

### AND HOW!

Anxious to know how VLQ and VLQ-3 were being received in the districts for which they were intended, I wired Dr. Gaden and Hugh Perkins. Sure enough within an hour or two I was advised that reception throughout transmissions of both stations was perfect. Well, this is as was expected. alertness of these two listeners. Army.')

and what fine programmes they are Broadcast listening is impossible on Hardly is the station on the air, but sending over, and hardly a week account of static, and he suggests he they can furnish a reply regarding reception. Hugh Perkins could not have mitters all operated on frequencies been more enthusiastic regarding "our above 1550 kc. They would never have been heard through the interference. been heard through the interference.

> In the same enquiry I asked about WBG-4, (now WKRX) 38.4 metres. and they were very pleased with this new choice of frequency. As a matter of fact, that seems to be the general opinion. Reports from South Australia, Victoria, and my own observations in Sydney welcome this new outlet of "The Voice of America." It is good wishes of the members of the indeed fortunate we have this additional opportunity as WGEO (whose programme WKRX carries) is blotted out very early in the evening, particularly at my listening post.



#### RUSSIA'S SLOGAN

When I think back over the many armies that I have seen since war began, I have come to the conclusion that the Russian armies are the best equipped and best cared for. They are, as it were, number one priority in the Soviet Union. "Everything for the front," which is a slogan you see plastered on Russian walls, is more than a slogan: it is a living fact!

-(Phillip Jordan, speaking in a BBC but what intrigues me most is the Radio Newsreel on 'The Russian

### ALL-WAVE ALL-WORLD DX CLUB

### Application for Membership


The Secretary, All-Wave All-World DX Club. 117 Reservoir Street, Sydney, N.S.W. Dear Sir.



lame	 	 	 	
ddress	 	 	 	
Please print				
oth plainly)	 	 	 	
Ay set is a				

I enclose herewith the Life Membership fee of 2/— (Postal Notes or Money Order), for which I will receive, post free, a Membership Certificate showing my Official Club Number. NOTE—Club Badges are not available.

(Signed) (Readers who do not went to mutilate their copies oan write out the details required.)



features FULL BANDSPREAD

Short-wave stations spread up to sixteen times further apart on the Full Bandspread Dial! Each Short-wave Band located on a separate scale. Divisions marked in megacycles and fractions of a metre. Short-wave stations tuned in as easily as local stations! Placing and re-logging now simplicity itself! The "ULTIMATE" Full Bandspread Short-wave Tuning Dial revolutionises Overseas Tuning and Reception! Investigate the new "ULTIMATE" before you decide on a Radio Set.

Cut out this Coupon and post to-day.

GEORGE BROWN & CO. PTY. LTD., 267 Clarence Street, Sydney.

Please send me particulars of "ULTIMATE" Full Bandspread Receivers as advertised in "Australosian Radio World."

NAME .....

ADDRESS R.W

ampion

Sole Australian Concessionaires:

GEORGE BROWN & CO. PTY. LTD., 267 Clarence St., Sydney Victorian Distributors: J. H. MAGRATH PTY. LTD., 208 Little Lansdale St., Melbourne

### \* **NEW STATIONS**

WBG-4, New York, 7820kc. 38.4 metres: This station, as from February 3, replaced WJQ. Is heard from 8 p.m. till 11 p.m. Excellent Is heard from February 3, replaced WJQ. Is heard from 8 p.m. till 11 p.m. Excellent signal and carries same programme as WGEO, 31.08 metres. Just before 8 p.m. a short unexpected announcement tells you this you this WBG-4, Press Wireless, New York, transmitting on 7820kc. After a second or so on comes the familiar announcement, "This is Voice of America. The United States of America, one of the United Nations stations coming to you through WGEO on the 31 metre band and a station on the 38 metre band." At no time during the programme do they mention the name af the station, but after announcer has, at 11 p.m., mentioned programme was heard through WGEO in the 31 metre band, WRUL in the 19 metre band (which I do not think would be audible in Sydney), WCDA in the 25 metre band and a station in the 38 metre bond. Just after he leaves the air, in comes the Press Wireless announcement and station Press Wireless announcement and station leaves the air at 11.1 p.m.
By the way the first time I heard "One of the United Nations' Stations' was on Feb-

VLQ-3, Brisbane, 9660kc., 31.05 metres: Heard testing on Sunday, February 14, from 11.32 a.m. till 1.50 p.m. This transmitter intended to give better reception in Northern Queensland, commenced operation February

(Since writing the above, announcement is:

VLQ, Brisbane, 7240kc., 41.44 metres: Heard testing on Tuesday, February 16, at 8.40 p.m. Announced at 9 p.m.: "This is VLQ, Sydney, testing on a carrier frequency of 7240kc., or a wave-length of 41.44 metres, Station VLQ will now close down, opening again in approximately 15 minutes as VLQ-3 Sydney on 9.66 m.c., 31.05 metres."

This is also being used in Queensland service, see Loggings for schedules.

**TFJ**, Reykjavík, 12,235kc., 24.52 metres: I am including this under New Stations, as it will be new to most of our readers. When it first opened I am not sure, but a note in "My Diary", taken from "The Listener In", of December 27, 1937, says: "This station broadcasts an English session at 4.40 a.m. each Monday, Musical items, news and talks are featured in the programme. The Director of the Icelandic State Broad-casting Service welcomes reports from overseas listeners and is interested particularly

seas listeners and is interested particularly in suggestions for the improvements of programmes."
I understand, at the beginning of the present World War, this station closed down, but a few months ago, since the American occupation, has been calling the United States at 7.45 a.m. and at 10.15 a.m. for

15 minutes.

I have an idea Ray Simpson once logged these people, but the fact that Austin Condon has heard them on several occasions is areat news (See "Loggings" for particulars.)

Radio Tananarive, Tananarive, 8355kc., 35.90 metres: Another outlet for Madagascar, brought to pur notice by Messrs. Condon and Gillett of South Australia. See Loggings.

ZOY, Accra, 7284kc., 41.2 metres: We have for so long been trying to "tease" ZOY through the noise surrounding 49.98 metres, at 6 a.m., this find of Mr. Gillett will be welcome. This notice just missed February issue, when Mr. Gillett wrote to advise of his catch. Heard at surprisingly good strength this Gald Coast station signs with "God Save the King" at 6.15 a.m. As winter approaches, programmes should improve



### ALL TIMES ARE AUSTRALIAN DAYLIGHT SAVING TIME

But remember Daylight Saving Time ends at 2 a.m. on March 28.
Please have reports sent to L. J. Keast, 23
Honiton Avenue West, Carlingford, to arrive by 24th of month. Urgent reports 'Phone Epping 2511. Australia:

9.15 to 10.45 p.m. for Asia (in Mandarin, English, Malay and Dutch.) Excellent signal (Condon).

VLG-6, Melbourne ...

National programme from 11.45 a.m. to 1.30 p.m. Mondays to Saturdays.

6-7, Melbourne ... 15160ks.

National program VI.G.6. Melbourne.

to 11,45 p.m.

p.m. Relays W.A. National programme. Tune at 9.45 a.m. for BBC News. VLR-8, Melbourne ....... 11,760kc, 25.51m National programme from 6.30 a.m. to 10 National programme from 6.30 a.m. to 10 a.m. Monday to Saturdays From 6.45 a.m.

12.45 Sundays. 

North America, VLQ-3, Brisbane .... .... 9660kc, 31.05m 6.30 a.m. to 10 a.m.; 11.45 a.m. to 6.35 a.m. Mondays to Saturdays, 6.45 a.m. to 12.45 p.m. Sundays See "New Stations") 12.45 p.m. Sundays( See "New Stations") R5-6 signal (Perkins). Very good signal

programme. **VLI-6, S**ydney 9590kc,, 31.28m 4.10 to 4.40 p.m. for Western States of

2 a.m. to 2.45 a.m.

p.m. Good (Gaden). VLN-8, Sydney .... .... 10,525kc., 28.51m Again being heard with session to North America from 4.10 p.m. to 4.40 p.m. (Con-

Oceania: New Caledonia:

FK8AA, Noumea .... .... 6162kc., 48.68m From 6,15 p.m. to 8 p.m. with news at 7

Note slight change in frequency, (Closes at 7.15 on Sundays). Very good signal at present. New wave length seems to suit.

### AFRICA

Abyssinia: —, Addis Ababa ................ 9620kc, 31.19m From 2.40 a.m. to 3.15 a.m, News at 3

Kenya Colony: 

programme is given. R4 around 6.30 a.m. (Perkins).

French Equatorial Africa: programme.

Aadagascar: QA, Tananarive .... .... 9700kc, 30.93m 2 a.m. to 3 a.m. Signs off with "Marseil-FIQA, Tananariye .... laise.

Radio Tananarive, Tananarive, 6162kc, 48.68m Said to be heard at 1 a.m. with good signal.

Radio Tananarive, Tananarive, 8355kc, 35.90m
Mr. Condon says, "Definitely identified this time. Fair signal at 3.45 a.m. Mainly musical programme. Station's identification given at 4 a.m. closes at 4.45 a.m. All French session run by Free French authorities."

Arr. Gillett, also of South Australia, heard this one at 3.45 a.m. (This is certainly a fine catch.-Ed.)

Portuguese East Africa: CR7BE,Laurenco Marques .... 9845kc, 30. 5.25 a.m. to 7.40 a.m. News 6.52 o.m. ... 9845kc, 30.7m Gold Coast:

**ZOY,** Accra, .... .... 6002kc, 2 a.m. to 7 a.m. News 6.30 a.m. 6002kc, 49.98m **ZOY**, Accra .... .... 7284kc, 41.2m

Heard at surprisingly good volume, closes at 6.15 a.m. Closes with "God Save the King," (Gillett). See "New Stations",

South Africa: ZRK, Capetown ... 6097kc 49.20m a.m. and not audible here after 6.30.-Ed.)

This African is said to be in same relay as ZRK and ZRH, but my latest list shows ZRK and ZNB as on the air from 2.45 p.m. to 4.45 p.m. at which time I doubt if they would be heard.—Ed.

A late message from Hugh Perkins advises, R6 at 6.45 a.m. ZNB, Mafeking

R6 at 6.45 a.m.

Egypt: SUX, Cairo 7865kc. 38.15m Very good signal in Arabic around 6.30 a.m. R6-7 (Perkins). a.m. R6-7 SUP-2, Cairo ... 6320kc, 47.47m P-2, Cairo .... to 4 p.m.

Senegal: FGA, Dakar .... 9410kc, 31.88m 6.15 a.m. to 9.05 a.m. On favourable days can be heard around 6.30 to 7

#### AMERICA

Costa Rica: 

Central:

anama: HP5A, Panama City .... 11,700kc, 25.64m Midnight to 4 a.m. 12.10 p.m. to 4 p.m. Heard around midnight.

Guatemala:

TGWA, Guatemala City .. 15,170kc, 19.78m 7 a.m. to 9.15 a.m. on Mondays. TGWA, Guatemala City ... 9685kc, 30.98m 3 p.m. to 4 p.m. on Sundays.

CB, Hicksville .... .... 15,580kc, 19.28m Heard with fair signal from 8.15 a.m till WCB, Hicksville .... 9 a.m.

KWU, Dixon 15,355kc, 19.53m **WU**, Dixon .... 15,355kc, 19.53m 7.30 a.m. to 9.15 a.m. News 7.30, 8 and 9 a.m. Very good signal (Gillett)

BOS, Boston .... .... 15,210kc, 19.72m 12.01 a.m. to 3.45 a.m. News hourly on the

NBI, New York .... .... 15,150kc, 19.81m 12.01 a.m. to 7.30 a.m. News hourly on the hour,

WDO, Ocean Gate (N.J.) 14470kc, 20.73m

**WCDA,** New York .... 11,830kc, 25.36m 5 a.m. to 8.30 a.m.

KWV, Dixon

(Continued on page 24)

### LOGGINGS

#### (Continued)

a.m. Very good at 8 a.m. and 9.15 p.m.	
(Gillett).	
KEI, Bolinas 9490kc, 31.61m	1
3 p.m. to 4.05 a.m. News on the hour.	
WCL, New York 9390kc, 31.95m	1
R5 signal at 8 a.m. (Gillett).	
KES-2, 'Frisco 8930kc, 33.59m	

9.15 p.m. ta 12.30 a.m., 12.45 a.m. to 4.05 Poor signal (Ferguson).

tions) Now announces as WKRX (Gillett, Condon), (Ferguson, Gaden).

7565kc, 39.66m .... 7250kc, 41.38m KGEI, 'Frisco

p.m. to 3.05 a.m. News on the hour. 7230kc, 41.49m WBOS, Boston .. 6140kc, 48.86m Heard from about 5 p.m. to 8 p.m.

WLWO, Cincinnati .... .... 6090kc, 49.26m Heard from about 5 p.m. to 8 p.m. 

#### Mexico:

XEFT, Mexico City .... ... 9550kc, 31.40m Heard just before closing at 5 p.m. on some days.

#### South America: Chile

CE1170, Valparaiso .... 11,700kc, 25.64m Foir at 3 p.m.

CE970, Valparaiso 9735kc, 30.82m 

9600 kc 31.25m Best on Sundays around 4 p.m. Ecuador:

HCJB, Quito 12,460kc, 24.08m I thought this frequency had been dropped and American reports canfirmed this, but both Mr. Perkins and Mr. Condon advise hearing them in parallel with 9950kc, at 9

XGOX, Chungking .... 15,195kc, 19.7 Heard at 11.5 a.m. with fair signal Chinese programme (Condon). (Not audible

THE EAST

here.—Ed.)

XGOY, Chungking .... .... 11,900kc, 25.21m
5.30 a.m. to 7 a.m. 9 p.m. to 10.30 p.m. 5.30 a.m. to 7 a.m. 9 p.m. to 10.30 p.m. News 9 p.m. Good in news at 9 p.m. (Con-

signal.—Ed.

India: (Gillett. Perkins, Ferguson)

11,840kc, 25.34m news 11 p.m. 11,790kc, 25.45m VUD-3, Delhi 9.30 p.m. to midnight. News 11 p.m.

9.30 p.m. to midnight. News 11 p.m. 9670kc, 31.02m 9.30 p.m. to midnight; News 11.30 p.m. At 11.30 p.m. announces "This is the United Nations Calling".

VUD-2, Delhi .... .... 95 10 p.m. to 3.30 a.m., News 9590kc 31.28m 10 p.m. to 3.30 a.m., News 11 p.m. and 1.50 cm. R5 at 10 p.m. (Gillett)

VUD-4, Delhi 7260kc, 41.32m Midnight to 5 a.m. (Good, Gillett) VUM. Madras

9 p.m. to 2.30 a.m. News 11 p.m. Good at 6150kc, 48.78m in Hindustani (Condan, Gillett VUD-4, Delhi ... ... 6130kc, 48.94m Midnight to 5 a.m.

VUC, Calcutta 6010kc, 49,92m to 5 a.m. Good in Hindustani at 11.45 p.m. News in English at midnight. Leaves the air for a while at 12.18 a.m. (Condon). (Good at 4 a.m. in native programme.—Ed.)

#### GREAT BRITAIN "This is London Calling"

9.45 p.m. to 2.15 a.m. Fair at 10.10 p.m. (Gillett, Condon) (Not audible here now. 21,470kc,

GVO 9.45 p.m. to 2.15 a.m. Heard nightly, good (Ferguson). .... 17,890kc, 16.77m

ひょうさんしょうしょうしょうしょうしょうしょうしょうしょうしょうしょうしょう

Not reported.

### NOTICE TO DX CLUB MEMBERS

Members of the All-Wave All-World DX Club are advised that they should make a point of replenishing their stock of stationery immediately, as all paper prices have risen, and we expect that it will be necessary to increase prices by at least 25%.

Already it has been found necessary to abandon the log-sheets and club stickers. However, while stocks last, the following stationery is available at the prices shown:---

REPORT FORMS.-Save time and make sure of supplying all the infarmation required by using these official farms, which identify you with an established DX organisation.

NOTEPAPER.—Headed Club notepaper for members' correspondence is also available. 

ALL-WAVE ALL-WORLD DX CLUB, 119 Reservoir Street, Sydney

5.45 p.m. to 8.45 p.m.; 9. 45 p.m. to 12.15 a.m. 2.30 a.m. to 5.15 a.m. 17,810kc, 16.84m . .... 17,790kc, 16.86m

Not reported GRA .... GRD, 15,450kc, 19.42m 6 p.m. to 8.45 p.m.; 9.45 p.m. to 12:30

a.m. **15,390kc, 19.49m** 6 p.m. to 8.45 p.m.; 11.15 p.m. to 2 a.m. 2.30 a.m. to 6 a.m. Heard nightly, **Goo**d GRE, Ferguson). 19.6m

15,310kc 15,510kc, 19.6m 4.45 p.m. to 8.45 p.m.; 9 p.m. to 9.30 p.m. 15,260kc, 19.66m 9.45 p.m. to 12.15 a.m.; 2.30 a.m. to 7:45 a.m.

15,180kc, 19.76m 15,140kc, 19.82m GSO .... ... ... ... ... ... GSF 12,095kc, 24.80m

5.30 p.m. to 9.30 p.m. GRV. 12,040kc, 24.92m 4.45 p.m. to 7.45 p.m.; Mr. Condon reparts good signal at 3.10 a.m.

9.30 a.m. to 7 d.m., 7 d.m. to Gd.m. 11,820kc, 25.38m 9.30 p.m. to 2.30 a.m.; 6 a.m. to 7.45 o.m. Good at midnight (Goard). Good in Enalish in African service at 5 a.m. (Con-

don). GSD p.m.

9825kc, 30.53m p.m. to 7.45 p.m.; 8.15 a.m. to 3.45 p.m. fo 3.45 p.m. to 3.45 p.m. fo 1.45 p.m., then OK. Good in evenings (Ferguson).

GRX Condon).

GRY, ..... 9600kc, 31.25m 4.45 p.m. to 5.30 p.m.; 4.30 a.m. to 7:45 a.m.; 8 a.m. to 9.45 a.m. 9580kc, 31.32m

3 a.m. to 8 a.m.; 8.15 a.m. to 3.45 GSB a.m.; 8.15 a.m. to 9 a.m. GRU

9455kc, 31.75m 5.30 p.m. to 9.30 p.m. GRI 9415kc, 31.86m 7320kc, 40.98m GRJ,

GSU, .... GSW 3a.m. to 9 a.m. (foreign language).
GRK 7185kc, 41.75m
GRT 7150kc, 41.96m 5.30 p.m. to 9.30 p.m.

GRM 7125kc, 42.11m 1.45 p.m. to 3.45 p.m.; 4.45 p.m. to 7'.45 p.m.

6195kc, 48.43m 5.30 p.m. to 9.30 p.m.; 8.15 a.m. to 3.45 p.m. Good on opening in North American service at 8.15 a.m. (Condon).

4 a.m. to 8.45 a.m.

(Gillett). ..... 6080kc, 49.3**4m** 5.30 p.m. to 9 p.m. 6050kc, 49.59m 5.30 p.m. to 9.30 p.m. 3 a.m. to 9 a.m

(foreign languages). Heard around 8 p.m. (Condon). (Morning session generally spoilt by swirling noise.—Ed.). .... 6010kc, 49.92m GRE Not reported.

This one has not been reported. Understand is used for broadcasts to Canada and U.S.A. in both N.A. and African services (Clack). EUROPE

Portugal:

**csw-6,** .... ... .... 11,040kc, 27.17m 5 a.m. to 9 a.m. Audible till just before 8

a.m. R5 at 6.30 a.m. (Perkins) Russia:

15,745kc, 19.05m -,Moscow 

throughout.

News and talks again from 2.15 till 2.40 Spain:

Same schedule as 19:7 and signal in afternoon slightly better.

—, Moscow 12,190kc, 24.61m

Italy:
Vatican State:
HVJ, Vatican City ....... 15,120kc, 19.84m
2 a.m. to 2.20 a.m. on Wednesdays. 8.30

Mr. Condon says: "After a lot of trouble lightly depth of the page 3.05 in the page 3.0 I finally identified this one. Gives the news in German at midnight, Closes at 12.37 a.m.

ial news and talks to Great Britain and America. Also heard about 5 p.m. in Russian and foreign languages.

.... 9545kc, 31.43m

RW-15, Khabaroysk ...... 9566kc, 31.36m

p.m. to 1 a.m.

Switzerland:

**HER-6,** Berne .... 7.45 p.m. to 9.15 p.m. .... 15,305kc, 19.60m

Scandanavia:

**SBT,** Stockholm .... .... 15,155kc, 19.8m 2 a.m. to 3a.m. News 2 a.m.

SBP, Stockholm .... 11,705kc, 25.63m 4.56 a.m. to 5.15 a.m. 6.40 p.m. to 7.30 p.m. and on Sundays 7 p.m. till midnight. Good towards midnight (Condon).

#### MISCELLANEOUS

Arabia:

ZNR, Aden .... .... 12,115kc, 24.77m NR, Aden .... 12,115kc, 24.77m 3.15 a.m. to 4.30 a.m.; gives identification in English as ZED-N-R every 15 minutes.

### Mullard

### RESULTS BEST

SENSITIVITY

-SELECTIVITY---

RELIABILITY

### DAY BALL DAY

CHOICE OF BRITAIN'S BETTER RADIO MANUFACTURERS!

### AND AUSTRALIA'S TOO!

Mullard-Australia Pty. Ltd., 367-371 Kent Street, Sydney, N.S.W.

Telephone: MJ 4688

Mullard Mullard Mullard Mullard

### SPEEDY QUERY SERVICE

Canducted under the personal supervision of A. G. HULL

A.B.C. (Rackdale) asks for valve re- to borrow someone's car battery when placement types for his set and supplies you wanted to use the amplifier! Another

A.—Your best plan is to replace these with 2-volt valves using only one section of your 4-volt accumulator. If your sockets are of the UX or American type, then only one of them will require changing, the third one, which will need to be replaced by a 5-pin UY type. (UX sockets have two large and two small holes.) If the first two sockets are of the English type with four equally-sized holes then these must be replaced by UX types. The A415 and A409 are both replaced by type 30 valves, whilst the B405 is replaced by a 1D4, which is a pentode and will give more gain and volume. If the increased gain causes motor-boating, or low pitched hum, try reversed the G. and F leads to the second A.F. transformer. If, on the other hand, a harsh roar aradually builds up just as you tune in a station, connect a .1 meg resistor between the G. and F terminals of the first A.F. transformer and try reducing the plate voltage on the first valve. (Some type -30 valves are a bit microphonic and need a heavy cap or "hat" of lead foil.)

The output valve 1D4 has an extra connection which is taken to the positive side of the B battery. Any voltage between 90 and the 135 you have for your maximum will do. The grid bias voltage on the 1D4 is much less than for the B405, only  $4\frac{1}{2}$  to 6 valts being needed. The latter will give you a slight drop in things much easier. volume, but your batteries will last lonaer.

J.H. (Shoreton) osks for circuit diagram and wiring diagram for a battery amplifier to work from 2 volts.

A.—We are unable to give you a layout or wiring diagram as that would take too long to prepare. However, layout isn't very critical with battery amplifiers and any neat "breadboard" system is O.K. The circuit shown gives about 2 watts with 180 volts B supply and takes anly a few milliamps. when volume is low. With 135 volt supply, the output is about 3-watt and the drain is about the same, because the bias on the output tubes has ta be reduced to 6volts. Reliable vibrator units for 2-volt operation are impossible to abtain at present, and the chief research officer in a large factory tells us that 2-volt vibrators require reeds of specially thin steel input filter, the A.C. current is about and so you can't rewind a 6-volt vibro- .707 times the D.C. obtained, but we and so you can't rewind a 6-volt vibrotor. Another alternative is to build up the vibrator pack published last month, wiring a 10,000 ohm 3-watt resistor in the A.C. current wil be between .95 and series with the chake to reduce the voltage to 180 volts. You would then have gest 1.33 as a working figure.

present types (A415, A409, B405). possibility is to build up a power unit (Circuit is Reinortz.)

on the lines suggested in "Radio World" for August, 1940, using o small motor and a transformer.



D.S.S. (Rakameo) osks if there ore valves which will work from a high-tention supply of only 32 volts.

A.—Yes: but there is no converter which will operate from 32 volts so far as we know. The Philips valve chort shows tetrodes which work from voltages as low as 20, but these are probably of the space-charge type and are not available at present. Valves for deaf-aid apparatus usually work from voltages between 221/2 and 45. Again, the actual voltage on the plate of a resistancecoupled valve may be as low as 20-volts so if chake-coupling is used, then the 32 volts will be O.K. Output is a bit of a problem. A pair of 1S4 tubes in push-pull would give you about 1/10thwatt on 32 volts, about the same as the lowest-powered portables, but with an efficient speaker that would probably do. Alternatively, 1C5G valves could be used in push-pull. The remainder of the set would have to be on T.R.F. lines with probably a regenerative detector.

If you have only a 32-volt D.C. supply, your best plan is to use a vibrator type power pack, or again you could use c voltage-doubling vibrator to give you obout 55 to 60 valts, which would make



A.R.J. (Ringwood) asks, Whot is a perikon detector?

A .- Sorry, we left it out of our dictionary! The perikon detector, a form of crystal detector, used two crystals of different composition held together by a spring. Zincite and bornite were the two most popular crystals for the pair. The perikon was intermediate between the carborundum and catswhisker-galena os regards stability and sensitivity.



B.E. (Hillston) is trying to wind a power transformer and wants information as to the current in the H.T. secondary.

A.—The actual A.C. current in the H.T. secondary is more than half the D.C. taken from the rectifier. In fact, for a condenser-Input filter with large condensers, it may exceed it! For a choke suggest you consider it to be equal to it for safety's sake. For condenser input, 1.15 times the D.C. current and we sug-

### Note!

### BACK NUMBERS

On and after April 15 the special offer of back numbers at reduced price will be withdrawn, and all bock numbers available will be supplied only at 1/- each, post free.

H.T.E. (Silverton) asks about the additional licences required where more thon one set is in operation.

A.--We don't think there is any doubt that you would be legally liable if you failed to take out additional licences for all the extra sets which are capable of receiving broadcast pragrammes, yet in your particular case it would only be reasonable to expect that any Radio Inspector would use a certain amount of discretion, if the worst came to the worst, and you happened to be unlucky enough to be investigated.

We could not possibly take the responsibility of doing other than advising you

to odhere strictly to the law.



P.P. (South Melbourne) enquires about corrasian and the various potentials of metals.

A.—Sorry, but this subject is beyond our scope. It has been established that certain metals have potential values and to place two metals of different potential tagether is to run the risk of excessive corrosion. There is a lot more to the theory, however, and we can only suggest you get in touch with the Department of Aircraft Production for further information as to the solution of your problem.

### RADIO QUIZ — ANSWERS

- (1) Hecto means a hundred times, while Centi means a hundredth part of.
- (2) (1) 6A4, (2) 47, (3) 2A5.
- (3) 26 S.W.G.
- (4) 66 per cent copper, 34 per cent. tin.
- (5) 300,000 ohms.
- (6) False, an Octode is a valve having six grids in addition to the anode and cathode.
- (7) Yellow body, black end, red dot.

- (8) Berne, Switzerland.
- (9) A .00066 and .003.

## n the considered judgment of leading engineers...

When important decisions are made about radio valves it is not uncommon for an Eimac valve to win the honors. *Reason:* the designers of Eimac valves have consistently held as their objective the anticipation of the future requirements of the radio industry. Efforts have not been confined to the production of a valve for yesterday's requirements.

This policy has kept Eimac valves ahead of the industry...a factor that is logical because the efficiency and progress of radio depends almost entirely upon the development of new ideas...new improvements in radio valve performance. Take the Eimac 250T, for example, which now possesses the most recently developed refinements. Check these features illustrated below and then check the performance of Eimac valves in your transmitter. You'll see then why Eimac valves are to be found in most of the important new developments in radio.



Export Agent: FRAZAR & CO. LTD., 301 Clay Street, San Francisco, California, U.S.A.



IS NOW!



Send for our Free Book, "Careers in Radio and Television." Chock full of vital information. Get the facts about Radio and help your country during this vital period and, at the same time, build up your own security in the future.

### AUSTRALIAN RADIO COLLEGE PTY, LTD.

E. S. & A. Bank Buildings, BROADWAY, SYDNEY

'Phones: M 6391 and M 6392

### MAIL COUPON NOW!



To L. B. GRAHAM,

Principal of Australian Radio College,

Dear Sin

Please send me without obligation on my part,, the free book "Careers in Radio and Television."

2 7 CEP :

NAME ADDRESS