

### NUCLEAR FALLOUT-HOW DANGEROUS? LINEAR MOTORS





If you'd like to know more write to us for the TEAC Catalogue, price list and franchised dealer list. The sound of perfection Figure 131 Handhard Benerics and Handhard Benerics Sole Australian Distributors: Australian Distrib



Oceanic Distributors: New Zealand; Direct Imports (N.Z) Ltd., 590W Southampton St., Hastings. Phone: 89-184. Fiji: D. Jeevan & Sons, 87 Cumming St., (G.P.O. Box 148), Suva. Phone: 22710, New Guinea, Paul Mow & Co., Box 449, Lae. Phone: 2953.

### electronics INTERNATIONAL

Vol. 3, No. 6

### **SEPTEMBER 1973**

### main features

\$10,000 COMPUTER CONTEST
CREATIVE AUDIO – PART ONE
<b>BUILD-IT YOURSELF CALCULATOR</b>
<b>TOWARD A BETTER ENVIRONMENT</b>
<b>FIELD PLOTTER</b>
NUCLEAR FALLOUT – THE EFFECTS
<b>CONSTANT FREQUENCY ALTERNATOR</b>
LINEAR ELECTRIC MOTORS
LINEAR MOTORS
<b>METRIC UNITS</b>
<b>STATE OF THE ART</b>
SENSORS ON
FOUNTAIN PEN METER

### product tests

MARANTZ AMPLIFIER MODEL 1120		
This top-line amplifier from the USA has three-year guarantee.		

YAMAHA TB 700 CASSETTE DECK ......104 'A state-of-the-art product ... equal to the best we have heard'

### projects

(iii)

### reviews

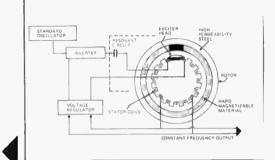
RECORDINGS, CLASSICAL, 159; POP TRENDS, 152.

### news & information

NEWS DIGEST 16, 17, 19, 20, 21, 22; EQUIPMENT NEWS, 136; COMPONENT NEWS, 140; INPUT GATE (READERS' LETTERS), 143.

COVER: Official French government picture shows atomic explosion at Mururoa atoll. Observers report that explosion was of a 'small' triggering device for larger hydrogen weapon. (Special report on dangers of nuclear fallout – page 60, this issue).












Published by MODERN MAGAZINES (HOLDINGS) LIMITED, 15 Boundary Street, Rushcutters Bay 2011. Phone: 33 4282. Cables: MODMAGS SYDNEY. Managing Director: Jules Feldman. Advertising Director: Max Press. (INTERSTATE advertising — Melbourne: Clarrie Levy, Suite 23, 553 St. Kilda Rd. (51-9836). Adelaide: Ad Media Group of South Australia, 12-20 O'Connell Street, North Adelaide S.A. 5006. (67-1129). Brisbane: David Wood, Anday Agency, 11-14 Buchanan St., West End (44-3485) OVERSEAS — United Kingdom: A.C.P., 107 Fleet St., London, EC4. U.S.A.: A.C.P., Room 401, 1501 Broadway, New York, Printed by Conpress Printing Ltd., O'Riordan St., Alexandria. Distributors: Australian Consolidated Press. ('Recommended and maximum price only.) COPYRIGHT.

### small speakers... GREAT SOUND





Here are the loudspeakers that make the Philips Quadreflect System the most exciting sound innovation of the seventies.

Illustrated are the tweeter (type AD0160/T8) and woofer (type AD7065/W8), just two examples of the imported Philips high-fidelity range. Full details of all loudspeakers and enclosure designs available on request.

Write without obligation to ELCOMA, P.O. Box 50, Lane Cove, N.S.W., 2066 for your free 12 page booklet on the range of Philips loudspeakers.



ELECTRONIC COMPONENTS AND MATERIALS DIVISION OF PHILIPS INDUSTRIES TIMITED Sydney Melbourne Brisbane Adelaide Perth Canberra Collyn Rivers Editorial Director

Brian Chapman Technical Editor

Michel Calluaud Consultant Editor

Barry Wilkinson Engineering Manager

Clive Davis Art Director

Bob Izzard Production Manager

Howard Jenkins Advertising Manager

Terry Marsden Advertising Manager (Sydney)

Clarrie Levy Advertising Manager (Melbourne)

Louis A. Challis and Associates (Acoustical Consultants)

Electronics Today International **Ryrie House** 15 Boundary Street, Rushcutters Bay 2011 Tel: 33-4282

### UK EDITION

Halvor Moorshead Editor

Alex Mellon Advertisement Manager

Electronics Today International Australian Consolidated Press. 107 Fleet St., London, E.C. 4. Telephone: 01-353-1040

FRENCH EDITION

Denis Jacob Editeur

Christian Dartevelle Directeur de la Redaction

**Edouard Pastor** Directeur de la Publicite

**Electronique Pour Vous** International 17, rue de Buci, Paris. Telephone: 633-65-43

# Have the tapes been altered?

TAPE recordings, made clandestinely by US President Nixon, may well contain absolute proof as to Nixon's prior knowledge of the Waterqate cover-up.

Hence the speculation currently rife in US electronics circles that these tapes may have been edited to remove incriminatory evidence.

Despite the present level of expertise in tape editing, expert opinion is that, whilst it would be simple to edit the tapes so that they sound unchanged, such editing would not stand up to expert scrutiny. In fact were Senator Ervin and Special Prosecutor Cox to obtain access to the tapes, it is almost certain that expert analysis would reveal signs of tampering – had that happened.

Spectral analysis of background noise would reveal periodic phenomena, especially low level 60 Hz and 120 Hz hum. Narrow bandpass filtering could isolate this phenomena and it would then be a simple matter to look for discrepancies in the normally exact intervals between peaks.

Other authorities stress that as the White House oval office - where the recordings were made - has a long reverberation time, any edit would have to be made at least half a second after the cessation of any sound. This would be very difficult to do.

Another method of detection is the checking of bias frequency against that of the machine on which the recordings were made. Any change here would be immediate proof of tampering.

All in all the concensus of opinion is that if Nixon suggests a compromise - perhaps that the investigating committee listen to - but do not have actual access to - the tapes, then there is every reason to suspect tampering, but if the tapes were to be released for expert scrutiny, and were then cleared by experts, it is most unlikely that any editing had taken place.

Colly Rue



For audiophiles who feel this is the 2-channel stereo receiver era—but want to be ready for 4-channel—we recommend our latest twofour receivers.

They are the KR-5340 and KR-6340. They offer the most superb 2-channel reproduc-


tion characteristics with no loss of rear speaker amplifier power. Each has a BTL system that is compatible for two-four channel use. To enjoy SQ or RM merely turn the appropriate switch, and for total CD-4 sound reproduction plug in our KCD-2 demodulator (except on the KR-5340). These are stereo receivers that are ideal for the present or the future. For 2-channel or 4-channel stereo remember Kenwood's "two-four" and you will be prepared for either.



Distributed by: Jacoby, Mitchell Ltd. • Sydney 630 7400 • Adelaide 93 6117 • Perth 81 4144 • Canberra 95 9138 • Melbourne 41 7551 • Brisbane 52 8266 • Hobart 34 2666 • Launceston 31 5688 • Fairymeadow 84 8022 • Newcastle 61 4991. Ring for location of your nearest Kenwood Sound Centre.



### AUTEL SYSTEMS PTY LTD NORTH SHORE SUPER SOUND CENTRE



AUSTRALIA'S LARGEST MAIL ORDER SECTION

639 Pacific Highway, Chatswood Phone 412 4377

Ask for our quotation to send equipment anywhere in Australia at our competitive prices. All new equipment with full manufacturers guarantees that we can back up ourselves.



Want a lead to suit your set to match that accessory? Want any type of plug? Also, complete stocks of spare parts for National, Nivico, Teac, Jorgen, ESS, Marantz, and many others. Largest range of equivalent parts to suit those hard-to-get spare parts for rare models.

Gordon Ave.

PACIFIC

HIGHWAY

# AUTEL SYSTEMS PTY LTD



No where in Australia have you the choice to buy everything you want without being forced to buy the particular brand the shop specializes in and at the best prices. Come and Compare all the brands to chose what really is the best.



### **REASONS FOR BUYING FROM AUTEL**

• top quality equipment at competitive prices o free delivery and connections in Sydney metropolitan area ● Full installation for complete systems — ask for our quotation ● under guarantee service and full workshop facilities ● credit sale and terms arranged ● We are audio experts, so trust us ● We have expanded to give better service, to give you a better purchase ●

-PARKING IN SIDE STREET & REAR

### LANGEDDE STERED ANPLIFIER KIT



ohms

POWER OUTPUT :	35 Wayts /R/M.S/	per channel	dt 8
//////	(both ghannels	/dviven/	

DISTORTION

>0.05% (Total/ Harmonic >0.05% 1/M

FREQUENCY RESPONSE: 20 Hz to 20 KHz ± 0.5dB Complete technical details can be obtained simply by writing to LANCODYE.



MAIL ORDER Send to-	Full range of LANCODIE products available at
	ELECTRONIC KITS & ACCESSORIES
P.O. Boy 91/.	24 Darcy St., Parramatia. N.S.W. 2150.
St. Legnards, N.S.W. 2065	Tel. 635 9415.
Price of \$150/includes package & post,	186 Queer St. St. Marys. N.S.W. 2760.
C.Ø.D. 70 <sup>¢</sup> extra	Tel. 623 0346.



Model ES26 \$990 per pair \*

As a serious audiophile, you no doubt recognize that the weakest link in the sound reproduction system has long been the speaker. You would not tolerate an amplifier with 4-5% distortion or with response as poor as ± 4db or with a bandwidth of only 100-10,000 Hz. And yet, only a very few loudspeakers on the market today are even that GOOD! So no matter how fine the rest of the system, the sound has always been limited by the speakers.

Sensing this weakness, many music lovers have been begging for a time of

Model 212 \$1670 per pair \* \* recommended retail prica

Amcron speakers that would live up to the Amcron reputation for innovative excellence, earned by its professional tape recorders, power amplifiers and preamplifier. Amcron engineers have been working for many years to develop such a speaker design. But they felt that they would rather design none at all, than to ruin their reputation with a mediocre product that was "JUST mediocre product that was ANOTHER SPEAKER".

At last, recent breakthroughs in electrostatic speaker design have made possible genuinely accurate sound

reproduction. Now Amcron can offer you a line of three "Auralinear" Speaker Systems, which unite wideband electrostatic radiators with special long-throw woofers, each model worthy of the Amcron name in every respect. They are the first and only speakers to radiate "ABSOLUTELY FLAT AND HONEST SOUND",

HONEST SOUND", Ameron is eager to make the "LIVE SOUND EXPERIENCE" yours. Who knows, you may already have live sound in your amplifier system just waiting to be expressed through Amcron Auralinear Speakers.

### Vhat makes Amcron speakers unique?

1. Radically new wideband electrostatic radiators have thinner membranes for greater efficiency and greater acoustic output. Special long-throw low distortion acoustic suspension woofers exhibit absolute flat response over the entire range. This means comfortable distortion-free listening at full realistic sound levels, even at low frequencies. Reliable electrostatic elements need no pampering.

2. Model ES212 has bi-directional radiators emanating

sound through front, back and sides of upper enclosure.

3. Multi-element arrays of electrostatic radiators are set at precise angles to form a powerful "ACOUSTIC LENS".

\$720 per pair \*

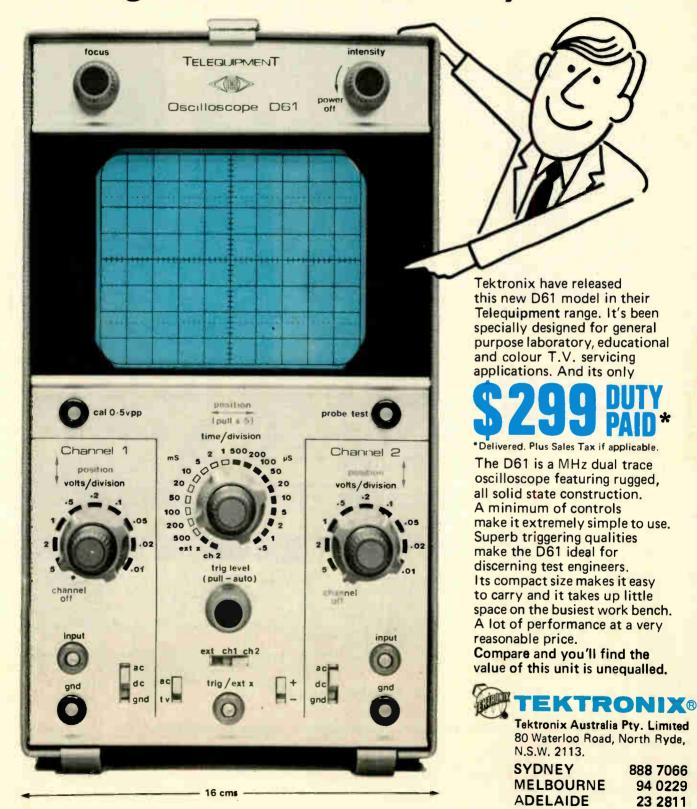
4. All speakers are two-way with SEAMLESS electrostatic response.

5. The Electrostatic and woofer sections of each model, are protected from overload by solid state circuit boards (separate circuits for each section), coupled with a resettable circuit breaker.

Write for full literature and description of the Auralinear Speakers.



### **TEKTRONIX ANNOUNCES A NEW, LOW PRICE 10 MHz OSCILLOSCOPE** "...it's sort of like Rolls Royce coming out with an economy model !"



12



SOLE AUSTRALIAN DISTRIBUTOR



INTERNATIONAL DYNAMICS (Agencies) Pty. Ltd. P.O. Box 205 Cheltenham, Vic. 3192

#### Hear Micro at:

Hear Micro at: • N.S.W. M & G HOSKINS PTY. LTD., 37 Castle St., Blakehurst 2221 – Telephone 54-1464. • Q'LD: STEREO SUPPLIES, 95 TurbotSt., Brisbane 4000 – Telephone 21-3623. • S.A. CHALLENGE HI-FI STEREO, 6 Gays Arcade, Adelaide 5000 – Telephone 23-2203. • TAS. AUDIO SERVICES, 44 Wilson St, Burnie 7320 – Telephone 31-2300. • VIC. ENCEL ELECTRONICS PTY. LTD., 431 Bridge Rd., Richmond 3121 – Telephone 43-3762. • W.A. ALBERT TV & HI-FI, 282 Hay St., Perth 6000 – Telephone 21-5004.

**ELECTRONICS TODAY INTERNATIONAL - SEPTEMBER 1973** 

The world of Micro is a talented team of engineers,

skilled sound technicians and expert designers, specialising

turntables that challenge the

reproduction of original

The Micro 611 turntable is a professional quality, belt-drive turntable with 8 pole hysteresis synchronous motor assuring smooth. constant and stable rotation, with minimised wow-flutter and high signal-to-noise ratio.

The 611 incorporates the MA 101 Mk II static balance type tonearm, with adjustable, perfect antiskating device, direct reading stylus pressure gauge and oil damped arm

The Micro Range includes: MR 611, MR 111, MR 211, MR 311 turntable/base/cover. MB 300, MB 600, MB 800S

Micro cartridges: M 2100/6, M 2100/E, VF 3100/7, VF

station-standard VF 3200/E and MC 4 100/E moving coil. Also MA 101 Mk II 4-channel arm, and Micro electrostatic

broadcast-

production of

in faithful

the

ultimate

sound.

lifter.

turntables only.

3100/E,

headphones.

in





### AKAI GXC 46-D HI-FI cassette stereo tape deck

Styled right, performs superbly. With the inclusion of the famous GX Head focused-field recording system and two other top systems, Dolby Noise Reduction and Akai Automatic Distortion Reduction systems, the sound of this brand new cassette machine belies the notion that natural clear sound reproduction can only be achieved with an open reel unit. Check the features and then listen. Amazing Hi-Fi response: 30-18,000Hz at 58dB S/N (with Dolby). You'll be glad you did.

New Tariff Reduction Brings New Lower Price



\*POST YOUR CHEQUE OR ORDER TODAY!

### **DOUGLAS TRADING FOR HI-FI SOUND**

185-191 BOURKE STREET, MELBOURNE – PHONE 63 9321 Complete range of fabulous Memorex tapes and Jensen Hi-Fi speakers

# Memorex makes tape that can shatter glass.

### So what?

Sure, that proves our tape records and plays back with the precision necessary to shatter a glass.

But, you buy tape to record and play back your favourite music.

So, it's also important you know that hiss is less noticeable with Memorex. That's because we've increased high frequency response so you can decrease treble on playback.

You'll also notice less distortion at high volumes with Memorex. That's because Memorex is more sensitive than the tape you're probably using now.

It's all because of the way we coat our tape.

First, we use smaller gamma ferric oxide particles. That means there are more of them on any given inch of tape. More places to pick up and play back sound.

Now anybody could come along and use smaller particles just like us; except for one thing. It's a tough job to coat small particles in a smooth, uniform manner. But Memorex does it. And, just how we do it is a little secret we can't even tell you.


There's one other thing we can't tell you: how Memorex Tape sounds when you use it. You'll just have to listen. Please do.



**MEMOREX** Recording Tape Reproduction so true it can shatter glass. Sole Australian distributors LEROYA INDUSTRIES PTY. LTD. 266 Hay St., Subiaco, Western Australia 6008

VIC.: BJD Electronics P/L. 191 Bourke St., Melbourne 3000. QLD.: Brisbane Agencies, 72 Wickham St., Fortitude Valley. N.S.W.: Linèar Sound P/L., 639 Pacific Hwy., Chatswood, 2067 S.A.: Sound Spectrum, 33 Regents Arcade, Adelaide, S.A. 5000. A.C.T.: Pacific Stereo P/L., 17 Style Arcade, Manuka, 2603.

LER 038



### AUTOBOX MAY POX VOX JOX



As radio broadcasters worldwide consider the possibility of automating studio operations, Britain's EMI group is launching a series of on-the-spot presentations both in Europe and Australasia of its EMI Schafer automated programming systems. These enable a high proportion of a radio station's daily broadcasts to be selected and presented fully automatically, utilising pre-recorded material. Designed to meet the full operational requirements of any radio station, these sophisticated systems can provide periods of non-stop broadcasting and pave the way for completely unattended station operation.

Following demonstrations to the New Zealand Broadcasting Corporation, and to the country's commercial station operators, Peter Granet, assistant manager, will switch to Australia to show another EMI Schafer system at several important trade exhibitions. Eventually, the radio automation equipment will be located at the Sydney offices of EMI (Australia) Ltd, for demonstrating to the country's radio networks.

EMI Schafer automation systems utilise pre-recorded material on both reel-to-reel tapes and tape cartridges stored in carousels. Any number of tape play-back decks and carousels can be used depending on the level of automated operation required by an individual radio station. The equipment can switch automatically between live broadcasts and recorded material providing station operators with full flexibility in programme format.

In Britain, the lead in studio automation has been taken by London's Capital Radio, the largest station in the country's commercial network, which was equipped with an EMI Schafer 903 system in August this year.

Incorporating a solid-state memory, this system selects on a time or

sequential basis both live and prerecorded 'events', including entertainment, commercials and station announcements, to provide long periods of broadcasting. Using a keyboard, an operator can insert a schedule of programmes in the memory, building up the programmes on a minute by minute basis if required.

### NIXON LINK WITH ORGANISED CRIME?

The June issue of the US journal 'Computers and Automation' carries a sensational article linking President Nixon with the Mafia.

In part, the article says "The Watergate people, and rich Republican donors supporting Nixon in 1972, are involved with people and organisations in organised crime and in the assasination of President Kennedy...

The connections involve people and groups in Miami, Key Biscane, and the Florida Keys who are imbedded in many nefarious and illegal activities with the Mafia, the Syndicate and organised crime in general...

An all pervading area involves rich anti-Castro Cubans and organised crime. Much research has been done into Richard M. Nixon's Florida real estate and other connections with the Mafia".

### CIRCUIT SELECTIVELY BOOSTS CAR RADIO SOUND

Music reproduced via a car radio tends to sound much louder than speech — for at any given volume setting, especially if the engine is noisy, or there is a lot of wind noise.

To compensate for this, STC (in the UK) have developed a circuit for automatically boosting speech and attenuating music.

The technique consists of connecting the variable resistance element of an indirectly heated thermistor in series with the volume control potentiometer.

The thermistor is a solid-state device that changes resistance as temperature varies – resistance falls as temperature rises. The thermistor chosen for this application has a cold resistance of approximately 20k falling to some 200 ohms when hot.

This thermistor has an inbuilt heater winding (hence its description as an indirectly heated device). Thus varying the current through the heater winding causes accompanying variation in the thermistor bead resistance.

Automatic volume control is effected by sensing the average power level of the programme content and using this to establish a charge on a capacitor. Thus, the higher the average programme level, the greater the charge.

This capacitor charge level is then used to **inversely** control a current flowing through the thermistor heater winding.

Speech, because it is broken up into individual words with gaps between them, has a lower average level than music – hence when speech is received, the capacitor charge is low, the current into the thermistor heater winding is high, causing the bead resistance to be low.

As stated before, the thermistor bead is in series with the volume control, but when heated, its resistance of 200 ohms or so is negligible compared to the volume control resistance.

During music, which has a higher average power level than speech, the capacitor charge is high, current flow through the thermistor heater is low, bead resistance is this high — increasing to 20 k or more and the music signal ` is thus attenuated.

Indirectly heated the mistors have fairly long time constants — of the order of one to 10 seconds, hence no appreciable compression of the audio signal occurs.

### CHANGES AT LOUIS A. CHALLIS & ASSOCIATES

A number of staff changes and changes in facilities have taken place at Louis A. Challis & Associates Pty. Ltd.

The most interesting of these is the addition of a new reverberation chamber with a volume of 340 cubic metres (12 600 cubic feet). This will allow Louis Challis & Associates, and thus Electronics Today International, to perform very advanced evaluations of loudspeakers and electro-acoustic systems. In addition, an anechoic termination has been constructed which will allow more accurate measurements of free field speaker responses on small loudspeakers as this facility has a cut off frequency of 50 Hz.

An addition to the staff is Mr. Cas Kondziolka. Mr. Kondziolka was previously with the Commonwealth Acoustics Laboratory and has extensive experience in electronics and electroacoustics.

Mr. M. G. Wood and Mr. D. W. Cale have left the company's employment.

### LARGE LIQUID CRYSTAL DISPLAYS



Japan's Sanyo Electrical Company has developed a large scale liquid crystal display.

It claimed that the display can be produced in very large sizes, suited for advertising, road signs, large clocks etc.

The technique involves transparent electrodes mounted on two glass base plates with liquid crystal sandwiched between layers. An additive is mixed into the liquid crystal to place the liquid crystal molecules in vertical orientation to the glass plates. As the crystal is sandwiched between plates which are polarized in opposition to each other at right angles, light passing through one polarized plate will be trapped by the second polarized plate if no voltage is applied. When voltage is applied, the arrangement of the liquid crystal molecules is disturbed and they are scattered. In this way light passing through the second plate to the front face of the panel becomes visible to the naked eye as a pattern. When the voltage is cut off, the liquid crystal molecules instantly return to their original arrangement and prevent light passing through. If a colour filter is placed behind the polarized plate, the light which penetrates under the influence of voltage assumes the colour of the filter.

### OMEGA A CIVIL NAVIGATIONAL AID?

Headed 'RACAL helps Brazilian Submarines pinpoint position', this press release from RACAL in the UK is reproduced here as received, (apart from the omission of a photograph which was not suitable for reproduction) The release is dated 18th June 1973, and has the serial number PR. 73/085.

"Racal Instruments is supplying three precision OMEGA navigation systems for use in Oberon-class diesel electric submarines now being built in this country for Brazil by Vickers Ltd., Shipbuilding Group. The first of three, the Humaita, commissioned for service at her builders' works at Barrow-in-Furness on 18th June.

(Continued on page 18)



### THE MODEL 5 QUARTET. TWO PURRS, A TWEETER AND ONE BIG WOOFER.

Two things make a great quartet. Voices And balance

When you have both, you get near perfect sound. And that's exactly what you hear from this Quartet of Jensen speakers

The Model 5 Speaker System A great balancing act, if there ever was one, thanks to Jensen's Total Energy Response design

You'll thrill to the lows from our big 12" woofer. Marvel at the highs from our Sonodome" ultratweeter. And be soothed by a duo of purring mid-range speakers, that thoroughly reproduce every sound in between, But it's the things that go on behind the scene that make this three-way System what it is today. Jensen's foam Flexair" suspension

system gives sound clarity and realism. The unique crossover networks provide smoothness and tonal blend. There's a four layer woofer coil. A Tuned Isolation Chamber on each midrange And two rear panel balance controls This Quartet has a brilliant technical record, too Power Bating. 60

too. Power Rating 60 watts Frequency Range 32-30,000 Hz. Crossover 500/4,000 Hz. Dispersion 170° It's all wrapped up in a luxurious, hand-rubbed walnut cabinet And carries a 5 year parts and

labor warranty Jensen's Model 5 Speaker System, you've never heard anything like it

> Model 5 Speaker System



### jensen

AUSTRALIAN DISTRIBUTORS:

B.J.D. Electronics Pty. Ltd., 190 Willoughby Road, Crows Nest, 2065 N.S.W. Ph. 439-4201 202 Pelham St., Carlton, 3053 Vic. Ph. 347-8255

32

#### **OANGER - ICEBERG ON TOW**

The recent suggestions that icebergs, towed from Antarctica, could solve water shortage problems in Australia and South America, is gaining scientific support.

It has in fact been done before back in the 1890's - when icebergs were towed from Laguna San Rafael in Chile, to Valparaiso and Callaco in Peru – some 3900 km away.

Now the US Army's Cold Regions Research and Engineering Laboratory (Hanover, N.H.) has issued a report, entitled "Icebergs As a Fresh Water Source: an Appraisal", in which the scheme is critically evaluated.

Their conclusion is that icebergs from the Ellesmere Ice Shelf, North Eastern Canada, are the only ones having a shape suitable for towing.

The authors of the paper, Drs Week and Campbell, say that the scheme is feasible although very large icebergs would have to be chosen. Any iceberg smaller than 3.5 million cubic metres would melt in transit. The power required to tow the icebergs would be roughly two/thirds of that of nuclear aircraft carriers such as the US Enterprise.

Estimated cost of the resultant fresh water is estimated to be US\$0.007 per thousand gallons - about one percent of the cost of desalinizing sea water.

The report does not however mention what effects a large moored - albeit melting - iceberg has on the local ecology, nor does it discuss the obvious navigational hazards!

MOTOROLA TO MAKE ICs IN JAPAN

Motorola Inc. has announced plans to manufacture integrated circuits in Japan

The company is establishing a joint venture with Alps Electronics who have their manufacturing plant in Yokohama.

President of the new joint company to be called Alps-Motorola Semi-conductors - is Katsuro Kataoka. Sales are projected at US\$9,74 million for 1973, US\$16.23 million for 1974 and US\$32.47 million for 1975.

Texas Instruments already have a wholly owned subsidiary in Japan, whilst Fairchild have joined forces with TDK.

### LIQUID CRYSTAL COURSE AT MACQUARIE UNIVERSITY



Electrically operated liquid crystal alpha-numeric displays are now being used in ever-increasing quantities in digital instruments, wrist watches and even in race-course and stock market displays.

Because of their intriguing physical properties and great industrial application potential, liquid crystal research is pursued today at many universities and industrial research laboratories overseas, but notably in USA, England, France, Japan and Germany.

In keeping with the growing interest in Australia, on November 12-16, a short introductory course on liquid crystals is being conducted for the first time at Macquarie University. The course is to be given by Professor Glenn H. Brown, Director of the Liquid Crystal Institute, and Professor of Physics, Alfred Saupe, both of Kent State University, on the occasion of their visit to Macquarie University.

The course is open to staff and students in universities and colleges. but most importantly to applicationoriented people in industrial research and non-destructive testing laboratories, and anyone wanting to update his or her knowledge on liquid crystals.

The course covers almost every aspect of the liquid crystal field by the following topics:-

- 1. Intermolecular Interactions and the Formation of Mesophases
- 2. Optical Properties and Textures of Liquid Crystals
- 3. Curvature Elasticity and Disinclination in Nematic and Cholesteric Liquid Crystals
- 4. Field Effects, Electrohydrodynamic Instabilities and Display Devices
- 5. Structure of Liquid Crystalline Systems by X-ray Techniques
- 6. Lyotropic Liquid Crystalline Systems
- Liquid Crystals in Living Systems 7
- 8. Molecular Geometry and Liquid Crystallinity (Continued on page 20)

### ESSENTIAL BOOKS

HANDBOOK OF TRANSISTOR EQUIVALENTS AND SUBSTITUTES. Includes many thousands of British, USA and Japanese transistors. 78 pages. A\$1 post free. HOW TO MAKE WALKIE-TALKIES FOR LICENSED OPERATION. A\$1 post free.

HI-FI, P.A.; GUITAR & DISCOTHEQUE AMPLIFIER DESIGN HANDBOOK. Includes circuits up to 1100 watts output, Tremolo, Vibrato, and Fuzz Box etc. A\$2 including postage.

PRINCIPLES OF ELECTRICITY & MAGNETISM. A complete course on electricity and Magnetism for the student, electronics engineer and technician who wishes to improve his knowledge of the subject. As recommended to colleges and universities, 532 pages, Hardback, Fully illustrated, 4 massive reprints. Price should be A\$10. Special offer to readers of A\$6, post free

THE GOVERNMENT SURPLUS WIRELESS EQUIPMENT HANDBOOK. Gives circuits, data and litustrations plus valuable information for British/USA receivers, transmitters, trans/receivers. With modifications to sets and test equipment. Latest impression A\$7 including postage. DIRECTORY OF GOVERNMENT SURPLUS WIRELESS EQUIPMENT DEALERS. Gives details of surplus wireless equipment stores and dealers including addresses, plus equipment and spares that they are likely to have available. A\$1 including postage. COSMIC RADIO WAVES. Start a new hobby — RADIO ASTRONOMY. This big book of 444 pages is an Ideal handbook for the beginner and established enthusiast. Numerous photographs and illustrations. Published by Oxford University Press. A\$6 including postage.

Including postage. HANDBOOK OF SATELLITES AND SPACE VEHICLES. A comprehensive working handbook giving important technical data enabling space scientists, technicians and telecommunication engineers to acquire a greater working knowledge of satellite and space vehicle design including launching and orbiting. With a detailed coverage of COMMUNICATIONS IN SPACE. 457 pages. Price should be A\$18. Special offer of A\$14 including postage.

NEW BOOKS. Publication date for these titles is Nov. 15th. Order now to avoid disappointment as the first impression of each is expected to be a sell out. NEW BOOKS.

MOBILE RADIOTELEPHONE EQUIPMENT HANDBOOK. Gives circuits, data and illustrations plus some valuable modifications for commericial radio telephone equipment including PYE and other popular equipments. A\$8 including postage.

HOW TO MAKE 2 & 4 METRE CONVERTORS FOR AMATEUR USE. A\$1 Including postage.

Send, cheque, International money order, registered cash to: GERALD MYERS. (Publisher & Bookseller) Dept. A.E.T., 18, Shaftesbury Street, Leeds LS12 3BT. YORKSHIRE. TRADE ENQUIRIES INVITED FROM RADIO STORES, 800KSELLERS AND IMPORTERS

### BRIGHT + STAR + CRYSTALS

ESTABLISHED FOR THE PAST 35 YEARS FOR ALL YOUR REQUIREMENTS

#### STILL ON TOP

Bright Star Crystals are preferred by leading Manufacturers throughout the country for

### ACCURACY – STABILITY ACTIVITY – OUTPUT

Consult us for Crystals for any Mobile Radio. All types available.


#### DISCOUNT FOR QUANTITY ORDERS

### AMATEUR AIRCRAFT and ULTRASONIC also available.

Our modern factory equipment allows us to offer you PROMPT DELIVERY for all CRYSTAL requirements.

#### DEVOTED EXCLUSIVELY TO THE MANUFACTURE OF PIEZO ELECTRIC CRYSTALS

Contractors to Federal & State Government Departments.



"All Types of Mountings"

### REPRESENTATIVES -

Australia and New Zealand Messrs. Carrel & Carrel, Box 2102, Auckland.

Rogers Electronics P.O. Box 3, Modbury North S.A. Phone: 64-3296

Paris Radio Electronics, 7A Burton Street, Darlinghurst, N.S.W. Phone: 31-3273

Fred Hoe & Sons Pty. Ltd., 246 Evans Road, Salisbury North, Brisbane. Phone: 47-4311.

W.J. Moncrieff Pty. Ltd., 176 Wittenoom Street, East Perth, 6000. Phone: 25-6722.

Write for a free comprehensive price list or quote for your requirements.

BRIGHT STAR CRYSTALS P/L. 35, EILEEN ROAD, CLAYTON, VICTORIA, 546-5076

### news digest

9. Liquid Crystals in Analytical Chemistry

The lectures on each topic will be followed by an open discussion session. On Friday, November 16, a half-day Liquid Crystal Conference will be held, with a series of short papers presented by Australian authors.

The course ends with a forum on liquid crystals which enables the participants to inquire about any aspect of the present state of art in liquid crystals.

À detailed lecture program, timetable registration forms and further information can be obtained from E. Laisk, School of Mathematics and Physics, Macquarie University, North Ryde, NSW 2113, or dialling 88-9227. Pre-registration at an early date is desirable.

### TEKTRONIX DEDICATED TO CALCULATORS

Will introduce in the near future one series of calculators for the science/ mathematics market and another for commercial/statistical applications. The units now being put together are said to be entirely new designs and not merely upgraded versions of the Cintra line of programmable calculators, which Tektronix acquired about 2 years ago.

### EARLY WARNING FOR EPILEPTICS

An electronic alert system to warn epileptics of impending seizures may soon be on the market. The device is small enough to fit into a pocket and contains telemetric equipment that distinguishes between normal and pre-seizure brain waves picked up by electrodes affixed to the side of the head. When pre-seizure waves occur. a buzzer goes off and lights flash in time to permit the patient to take medication or other protective action. At present, the device must be adjusted to each patient's brain waves; but with further refinements, its developers expect to be able to produce a standardized version. The University of California at Los Angeles, the Veterans Administration, and the McDonnell Douglas Astronautics Company are co-operating on the project.

### PHILIPS GO TO MOTIONAL FEEDBACK

One of our European correspondents tells us of a new motional feedback loudspeaker shortly to be released by Philips.

Object of the technique is to obtain good bass response from a small enclosure, and prelimary reports are that Philips have been successful in achieving these aims.

Motional feedback is achieved by generating an electrical signal from (and proportional to) speaker cone movement and comparing this with the original amplifier input signal. If any deviation occurs, immediate correction is applied.

Although this technique has been tried many times before with varying success, the Philips system breaks new ground by tailoring the feedback loop to match the characteristics of the bass driver employed. The correction is in fact flat to down to 80 Hz but is rolled off at 6 dB/octave at frequencies below that. All frequencies below 35 Hz are blocked by a filter network, Philips' engineers do not seem concerned about the low frequency phase distortion that must surely be caused by the 53 Hz cut-off.

### ANTI-SOUND

Messerschmidt, in Germany, have detailed – in Patent BP 1 304 329 – a noise reduction system that operates by generating an 'anti-sound' field in the area to be controlled.

The technique has been particularly developed for reducing the noise from aircraft propellers and hovercraft rotors. Noise sources of this type generate a noise field that can be represented by a spiral-shaped phase line. The noise has a period inversely proportional to the sources speed of rotation and number of blades.

Because of this characteristic, Messerschmidt say that the in-phase states of the noise fall as it were on a spherical Archimedian spiral. Noise reduction is effected by generating a sound next to the noise source but operating in reverse phase.

For optimum results a feedback control system is used to compensate the anti-phase noise generator for changes in speed or load of the rotors.

The mathematics accompanying the Patent are quite beyond the understanding of normal people, but subjectively at least the results are reported to be very impressive.

### ALLIED CAPACITORS REFORMED

Allied Capacitors Pty. Limited, a name very familiar in the electronic component industry, is now active after four years of trading as Hawker Siddeley Components Division.

Allied Capacitors, was purchased by Hawker Siddeley Electronics in 1969 and then traded as a components division of Hawker Siddeley Electronics until June 30, 1973.

A syndicate, formed by Mr. Alleyne Bowler and Mr. Karl Trankle has purchased the business, now an all Australian investment, and will continue to expand its activities particularly in the local manufacture of a broader range of component products.

Allied Capacitors is well-known in the component Industry as a supplier of high quality locally manufactured and imported electronic component products and represents many major overseas electronic component companies.

The business will continue to operate in the Brookvale industrial area with Mr. Gordon Smith as Marketing Manager, Mr. Bernard Heybroek as Technical Engineer, and Mr. Richard Giles as Company Accountant,


### FREQUENCY STANDARD 10<sup>13</sup> STABILITY

The fifth generation of atomic standards for frequency and timeinterval is nearing completion as NBS moves its new NBS-5 standard into testing at the bureau's Boulder, Colorado, laboratories.

The completely redesigned standard takes advantage of recent advances in cesium-beam technology and incorporates new features for better stability and accuracy. It shows promise, NBS says, of achieving an accuracy of at least one part in 10<sup>13</sup>.







Equally suited for home, studio, 'live-on-stage', or research use. Check these features:--

\* Fully voltage controlled

\* Digital keyboard instantaneously adjustable to any musical scale.

\* 400 point matrix patchboard

\* Digital (CMOS) circuitry

\* Four voltage controlled oscillators, each generating triangular, sawtcoth, reverse sawtooth, sine, or pulse waveforms.

\* All oscillators completely linear over upper ten octaves.

- \* All oscillators fed from same control voltage will 'track' over entire keyboard.
- Voltage controlled filters, lowpass, bandpass, highpass cut-off 40 dB/octave.
- Any filter and any oscillator will 'track' accurately totally automatically.
- \* Total control of attack and decay characteristics. ALL slopes variable from 10 milliseconds to five seconds.

\* Digital white noise generator – almost Gaussian noise.

\*Zero temperature drift!

Independent, auti oritative opinions agree that the ETI International Synthesizer is technically superior to practically all music synthesizers available today - yet it can be built for a fraction of their costs!

Full constructional details will be published during the next few months - starting in the October issue of Electronics Today International - on sale end of September.

ALL NEWSAGENTS 50c\* recommended retail price

ELECTRONICS TODAY INTERNATIONAL - SEPTEMBER 1973

21

### news digest

### **COMPUTER FILE SECURITY**

Assessing a remote computer over Post Office telephone lines can raise some difficult security problems. Anyone in possession of the computer's telephone number and user's code word (password) can obtain all the confident ial data in any files stored in that computer.

Personnel authorised to use a terminal may leave the company to work for a competitor. Even if they are above reproach, the vital information may be inadvertently disclosed if it is written down to aid the memory.

Now, a new unit, designed and manufactured in Britain by Trium Co. Ltd., Kent, 12 Mount Ephraim, Tunbridge Wells, reduces the security problem by allowing authorised people to gain access to their company's computer without knowing its telephone number or the file password.

The security unit is connected between the user's terminal and the Post Office modem and stores both the computer telephone number and the user's unique file access password. Once the correct key is turned in a lock on the security unit, dialling is performed automatically by pressing a button. When connection with the computer is established, the file password is transmitted automatically by pressing a further button on the unit.

Only one person need know the computer telephone number and the file access password, thereby greatly decreasing the chance of this vital information falling into the wrong hands. Each standard unit will store one telephone number of up to 13 digits, and four passwords, each of eight ASCII characters; each password has a separate high-security lock and each lock requires a different key. The locks are approved by the British Insurance Association and have no serial numbers, as is normal high-security practice. If desired, the Computer File Protector will store several telephone numbers and more than four passwords to special order.

Installation is simple. The multi-way connector, which normally plugs into the modem, is plugged into the security unit and a cable from the security unit is plugged into the modem. A mains 240 V, 50 Hz power supply is required.

There are three standard models. One version differs substantially from the others in that it outputs a digital code which is then converted to dialling pulses by a Post Office automatic dialler. This is model CFP-301.

The simplest model in the range, the CFP-101, stores the password but does not store any telephone numbers.

Type CFP-201 connects directly into the telephone line and can, if necessary, be programmed with intergroup dialling pauses which are needed for some trunk dialling systems.

For additional security, the passwords can consist of non-valid ASCII characters; that is, one of the many combinations of eight binary digits that are not used in the ASCII 64 character set. This means that additional security is assured because it is impossible for the teletype to print out the passwords as the character codes will not be recognised. Programming the units with

telephone numbers and passwords can

either be carried out by the manufacturers or by the user. The task involves soldering short wire links into a matrix of holes. The matrix is 'scrambled' in a haphazard way so that it is not possible to read the numbers by inspecting the links unless one is in possession of a list of detailed instructions,

### **NEW STANDARDS FOR CAPACITORS**

Two new Australian standards for capacitors for use by the telecommunications and electronics industries have been published by the Standards Association.

They are:

AS 1455 Fixed ceramic dielectric capacitors, type 2

AS 1456 Fixed capacitors for direct current, polyester film dielectric

Australian Standard 1455 relates to capacitors suitable for radio frequency currents up to 1 A or a reactive power of less than 10 var. This standard is technically compatible with Publication 187 of the International Electrotechnical Commission (IEC).

Australian Standard 1456 relates to capacitors for direct current with a rated voltage not exceeding 6300 V, using a polyethylene teraphthalate or similar material as a dielectric. It is compatible with Publication 202 of the International Electrotechnical Commission (IEC).

The purpose of the Standards is to establish uniform requirements for their electrical and mechanical properties and climatic resistance, to select test methods and to classify the capacitors into categories.

Copies of AS 1455 (\$1.60) and AS 1456 (\$2.40) may be obtained from the various offices of the Standards Association. (Postage extra).





Talk to Robert (Rob) Maker or Andrew (Andy) Brawley

PARRAMATTA HI-FI CENTRE 99 Philip Street, Parramatta, N.S.W. Telephone: 635-3838.

### When second best is not quite good enough....

### think of Sweden ... and Sonab

SONAB of Sweden Pty. Ltd., 114 Walker Street, North Sydney. N.S.W. 2060. Ph 929-4288/4554.

### \$10,000 COMPUTER CONTEST

If you were given a computer terminal, plus free tuition, plus generous free computer time - for three months - what would you do with it?

CONSIDER the way in which a human being solves a problem.

He uses three basic steps - firstly, he obtains facts about the problem and stores them in his memory, then he uses a procedure for solving the problem on the basis of the facts that he has acquired, thirdly - and hopefully - he arrives at an answer.

A computer operates in a basically similar way. It has some means of accepting data - from a teletype or other input device - it then operates on this data, under the control of a set of instructions that may be stored within the computer's memory, or fed into the computer at the same time as the data. Finally there is some way of presenting the final results - again this may be via a teletype machine.

The set of instructions, (known in computer language as an 'algorithm') is stored in the computer's memory as a sequence of operations which the computer executes step by step.

This sequence of instructions is known as a 'program' and will have been devised by a human programmer. It is important to appreciate that a computer cannot solve a problem for which the programmer is unable to specify a means of solution.

But despite the similarities, there are some dramatic differences between the ways in which a human being and a computer approach a problem.




Some of the equipment which makes up the Honeywell time-sharing service.

The human being has creativity and he will (hopefully) use this creativity to enable him to consider any unusual facets of the problem, and to consciously or subconsciously sidestep any ambiguities.

The computer, on the other hand, is a strictly logical animal: it will follow its instructions to the letter, and if the demands of the problem exceed the capabilities of the program supplied to it, the computer will be unable to solve it. So, in essence, computers are limited to applying predetermined solutions to set problems.

#### A MILLION SUMS A SECOND

A further major difference is that while the computer can only do some of what a human could do - given



4/ Private — this classification covers private individuals not included in classifications 1-3 above, e.g. people at school or university submitting entries independently of their school or uni-versity, private experimenters, house-wives, etc. etc. The judges reserve the right to re-classify entries and to withdraw awards from any category if no entry in that category is judged to be of a sufficiently high standard to merit an award — in such case, the award will be re-allocated to another entrant classification if the number and/or standard of entries warrants. warrants.

warrants. The entry must consist of a summary of the idea or project, its benefits in terms of its social or commercial value — this should be outlined in not more than 500 words. An outline of the in-tended approach and methods to be used must also be included — but not necessarily within the 500 word description. The entry must be accompanied by our official entry form — this will be published in our October and November issues. Do not send in entries until you have finished reading all three (Sept., Oct., Nov.) issues. Entrants may submit any number of entries — providing a separate entry form is included with each entry.

each entry. Final closing date for entries will be announced in our October and November


### \$10,000 COMPUTER CONTEST

### WHAT THE WINNERS WILL RECEIVE

- Each winner will receive the following:-\* One STC time-sharing computer terminal installed, in the place of his
- terminal installed, in the place of his choice, free of charge.
- \* Up to \$1500 of G265 Time-Sharing computer time.
- Free instruction in computer time-sharing.
- Free telephone service throughout Australia whilst the computer terminal is connected to the main computer.
- The following conditions are applicable to all winners.
- a) Only the Honeywell G265 systems may be used.
- b) There will normally be a time limit of three months duration commencing from the date of terminal installation.
- c) The organizers are prepared to extend the time limit and dollar value of any prize if, in their absolute discretion, they consider that further computer

- time would benefit the prize winning project, the project is of outstanding value, and that work so far completed on the project is sufficiently meritorious to warrant an extension.
- d) Instruction in the use of computer time-sharing will be carried out at Honeywell's educational centres in Sydney and Melbourne. In the event that a prizewinner is prevented from attending such training courses, Honeywell will allot him (or her) 12 hours of terminal time for use with its Computer Assisted Instruction course of programs — which may be undertaken from the prizewinner's terminal.

This multi-thousand dollar competition is sponsored by:- Electronics Today International • Honeywell Pty Ltd. Standard Telephones & Cables • Australian Post Office.



sufficient time and energy – it does it very much faster and with greater accuracy. This is one of the major strengths of a computer – it is very good at arithmetic – in fact some of the more powerful models can perform more than a million calculations a second.

A computer can also make logical decisions very rapidly, but naturally the relationships upon which such decisions are to be based must be specified by the programmer.

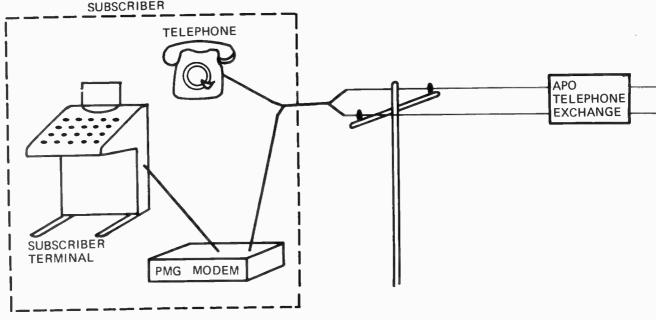
For instance, a computer used to work out a firm's payroll could be programmed to carry out a particular set of instructions — "if annual salary greater than \$10,000".

Simple conditions such as these are usually specified (by the programmer) in terms of relationships such as "greater than", "less than", "equal to". By compounding such instructions, operators can achieve a very powerful logic capability.

The computer has the ability to tackle problems such as that outlined above because it can search, read, manipulate and transcribe massive amounts of information very quickly. However, whilst the computer's main memory is very quick-acting, it is not very large; a typical main memory stores somewhat less than one million characters.

If such a computer were to be given the personnel selection task described above, the volume of information to be searched would be far in excess of a million characters. So to handle problems such as this, auxiliary storage is used.

This auxiliary storage requirement is usually filled by magnetic tape, disc or drum units. The computer utilises these by storing in its main memory only the program, and then calling for



the next piece of information it needs to work on, from the appropriate tape, disc, or drum device. Each piece of information is called a 'record', and such records are usually grouped into logically related sets called 'files'. Sometimes, with very long programs, the program is handled in the same way: it is divided into segments and stored on one of these devices. These segments are then brought into the main memory as required.

Tapes or discs can usually be detached from the devices that read or record onto them (called drives), and stored elsewhere when not in use. The auxiliary storage can be expanded to practically limitless proportions by having a large number of reels of tape and disc packs. The main computer cannot read or record onto the auxiliary storage as quickly as it can its own inbuilt memory - nevertheless it is far from slothful - speeds of 20 000 and 300 000 between characters a second are guite common.

A limitation with auxiliary tape storage is that the computer can only call for the records in the order in which they are physically recorded on the tape. With discs or drums on the other hand, the computer can call for data in any sequence, providing of course that the program provides some method of defining the actual location of the desired record on the drum or disc. (The two systems - tape or disc/drum - may be compared in this respect to audio tape recorders and gramophone records. In the former case it is necessary to run the tape through the machine in order to find

How the time-sharing system operates. Although only one subscriber is shown in this illustration, up to 40 subscribers may be connected to the main computer. any particular recording — in the case of the gramophone record all that is required is to lower the cartridge onto the required groove — providing of course that one knows which groove it is.

### PROBLEMS WITH EARLY COMPUTERS

The first generation of computers suffered from a number of basic disadvantages:

They were very costly for what they could do.

They were very difficult to use, principally because programs had to be written in a special 'language', or machine code. These machine codes differed from computer to computer, but were all complex — and totally alien to a human being's approach to the solution of a problem.

Computers tended to be used very inefficiently. Because they were operated by a human being, the computer was slowed to the speed of the operator while he decided what task should be done next. Another problem was that a given program would only utilise a small proportion of the computer's expensive facilities — for instance it might be driving the printer at top speed while doing hardly any computing. The printer is very slow relative to the other devices the computer has at its disposal, so this represented a gross inefficiency.

These operational problems aggravated the burden imposed by the high cost of the equipment to make the cost of doing a particular job very expensive by today's standards.

A computer could usually do only one job at a time. So an urgent task could not interrupt a less urgent task that was already running on the computer until it had finished.

### INSTALLING THE COMPUTER TERMINAL

First, decide where your time-sharing terminal should be located. They can be installed quickly and easily, connecting to the system through telephone lines already in place.

From your terminal, you dial the Computer Centre as if you were making a telephone call. The system responds by typing out a brief series of questions:

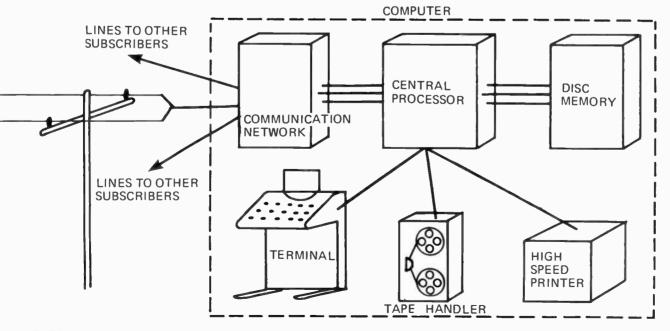
"What is your user number?" "Is your program new or old?" "What is the program's name?"

The system is now ready to go. You define the problem and, in seconds, back come your calculations.

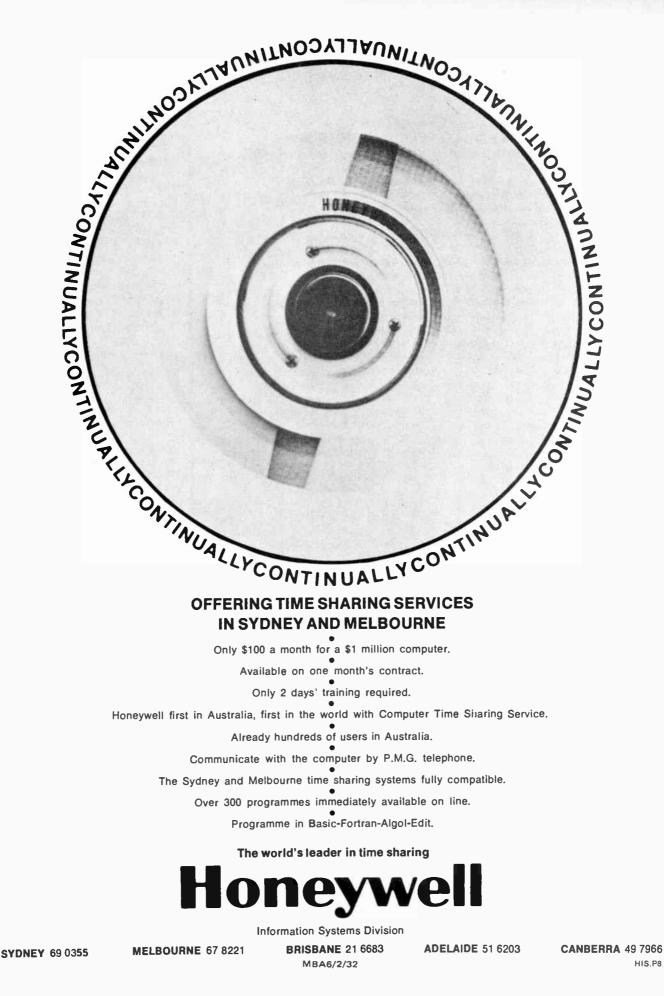
Step-by-step you work with the system, evaluating each new information output before you You provide qo on, the judgment and guidance. The system feeds back t he computations. You work at your own speed, making all necessary changes and corrections as you qo.

Easy? Even elementary school students can operate the system. (And many do). No programmers are needed. No special schedules must be followed. In short, time-sharing brings the power of a computer directly to you, when and where you want it.

The installation requirements are that the terminal and modem be located near a power point and the telephone line. Only about one square metre of floor space is required.



ELECTRONICS TODAY INTERNATIONAL - SEPTEMBER 1973



**ELECTRONICS TODAY INTERNATIONAL - SEPTEMBER 1973** 

HIS.P8

### \$10,000 COMPUTER CONTEST

The computer was usually centralised and all work had to be brought to it.

These disadvantages led to a situation where only large organisations could afford computers, and only technocrats could use them.

A number of approaches have been taken to overcome these problems. A large amount of money has been spent on research into the design and manufacture of the computer equipment itself, (known as This, with hard ware). together improvements in the electronic components used, such as microcircuitry, has led to a situation where the cost of computer power is actually declining, at the rate of about tenfold per decade. There has also been a dramatic increase in the power of the larger computers available commercially. with considerable economies of scale - the dollar buys much more power on a large computer than on a small scale model.

### TALKING TO THE COMPUTER

Another concept that has led to a very substantial improvement in useability are universal computer languages that bridge the gap between the computer's own language, which varies from model to model, and the way a businessman or scientist thinks about a problem.

The two most outstanding examples of these are COBOL, primarily used for business and accounting problems, and FORTRAN, a formula oriented language, initially used mainly in scientific and mathematical problems, but now gaining ground in the business sphere as well.

#### TIME SHARING

So far we have been talking about centralised computers to which work is submitted, and results, usually in the form of printed output, returned. Such work is queued upon arrival, and little or no intervention is possible while it is running on the computer. Turnaround time varies markedly from installation to installation, from minutes to days - being dependent upon load on the system, its speed, and the volume of work submitted. To this has to be added the time for the work to be taken to and from the centre. So the fact that large computers tend to be centralised often introduces inconveniences. Frequently, it is not possible to have many smaller computers in place of central system the large considerations of economics of scale, and power, often weigh against this.

These difficulties have been in part overcome by the use of remote terminals. A terminal, is connected to the central computer site by telephone line. It is used to input the batches of data, and to print out the results when the job has been run. To all intents and purposes, it 'looks' like the computer itself, the only difference being that it is usually much slower than the computer's own input and output equipment, because of restraints imposed by cost, and the bandwidth of the telephone line.

Both these forms of use are ideal for routine jobs involving large batches of input data. As mentioned above, no human interaction is usually possible while the job is running. Turnaround can be substantially improved by the

### DIAL-A-COMPUTER CONTEST WINNERS

Honeywell, in conjunction with the British Post Office and Grampiar, recently Morgan conducted a Dial-A-Computer competition in the U.K. Competitors put forward ideas for original applications of Honeywell's Time-Sharing Service. The prizes were similar to those offered in this competition and the list of winners illustrates the wide of range applicability of time-sharing.

Mr Reynolds of Kent will use his prize to develop programs for the preparation of inflation adjusted accounts – a practice which could become mandatory for U.K. companies in 1974.

Mr Goddard of Southampton will use his prize to tackle the pressing social problem of arranging visits to elderly people who do not have relatives living nearby.

Mr Lane of London will use his prize to develop a library of routes which indicate the comparative incidence of taxation on income and capital flowing through the major capitals of the world.

Mr Burnett of Bridgewater will develop methods to aid with identification of missing persons in conjunction with charities working in this area.

Mr Freedman of London will attempt to quantify characteristics of garments in the fashion industry and thereby develop a method for forecasting future fashion trends, and finally Mr Davies of Coventry will develop methods to improve the efficiency of air charter operations. use of remote terminals, but access to the computer is still far from instant. The terminals involved are fairly costly, and this means that the volume of work at a particular location must be high before the expenditure can be justified.

limitations are These largely overcome by a technique of computer use known as Time-Sharing, A large centralised computer is wired into the public telephone network. Users dial the computer when they desire access to it, and then communicate with its via low-cost electric typewriter-like terminals in their offices. The software and hardware is geared to handling many users simultaneously, so access is (almost) instant. The software is oriented towards conversational use: the user interacts with his job, (in a way which we will explain in more detail later) and if he does something which the computer cannot understand, or which is incorrect, the computer will tell him so. Turnaround is very rapid and results print back on the terminal itself.

The terminal gives the user access to the computer's file system, usually on magnetic disc storage, so that he can store and recall programs and files of data. The overall responsiveness is such that it is as though he had a computer in his own office-without, of course, the attendant capital outlays. To learn to use the system and to write programs in BASIC (a very easily learnt and powerful high level language) takes about three days, or about five for FORTRAN.

From the cost viewpoint, the new subscriber to the service is involved in no capital outlay. He rents the requisite telephone line and modem from the Australian Post Office, and the terminal device from a supplier of terminals such as Standard Telephones and Cables. The subscriber then pays for his computer time as he uses it.

It is in the applications area that the unique capabilities of time-sharing are pre-eminent. Firstly, the man with the problem is able to program the solution himself instead of utilising a specialist for this purpose. The communications problems that would otherwise occur are eliminated. Secondly, rapid access, (and almost instant response), combined with the conversational nature of the language. enable the power of the computer to be applied to a far wider range of problems, and it could well be that this competition will uncover many new applications.

As implied above, many time-sharing applications require very fast turnaround. For instance, a customer wanting an estimate likes to have it quickly. Other problems are not susceptible to a 'sausage machine' solution. Typical examples of this are the financial planner putting together

### \$10,000 COMPUTER CONTEST

a five-year plan for his company, or the engineer designing a structure. In neither case can you simply put data in, and get the final solution out. The financial planner will use the computer's ability rapidly to assess the impact of a number of alternative business stratagems on his company's profitability. The engineer will use the computer to conduct the tedious and complex quantitative analysis involved in a particular design, while he on the qualitative concentrates aspects. In both cases this process of 'what if' conversational interaction between the user and the computer proceeds until a satisfactory result is obtained.

Time-sharing, as with any other technique of computer useage, has limitations. Some jobs require a high volume of input and printed output. A time-sharing terminal is relatively slow at reading input and printing output compared with other devices available for remote & local batch use. Typical relative speeds are -

terminal 10 - 30Time-sharing characters per second

Remote batch terminals 120-480 characters per second

Local batch card reader (approx.)

1300 characters per second

Local batch printer (approx.) 2200 characters per second.

Some jobs too are so large that they require the entire resources of the computer. It is not feasible to process such a job in a time-sharing environment, since other users would be blocked out while it was being run.

Apart from the particular advantages and disadvantages of this technique of computer, time-sharing using a

applications draw on the same basic computer strengths of high calculation speed, in conjunction with formidable logical decision-making and information manipulating abilities, as do other computer applications. The major advantage of time sharing is that it allows many subscribers to have access to a very powerful computer from a simple terminal conveniently located - and this at relatively low cost.

This perspective drawing of contour arids was made by a computer using a special contouring program.



ELECTRONICS TODAY INTERNATIONAL - SEPTEMBER 1973

:

### You can be the one to earn the money when COLUR TELEVISION arrives

Colour television is just one example of the many things to come: there will be more. Prepare yourself to meet the demand for trained technicians to service coloured television, sound equipment, advanced computers and other electronic innovations with an ICS course in Electronics. The whole exciting world of tomorrow opens up to the man or woman trained in electronics. Think of tomorrow today.

### **Choice of Training**

The ICS TV Service Technician Career Program was specifically designed to help both the beginner and the experienced student. Let ICS show you how to make the most of your ability.



### 2 Instruction by Experts

ICS courses are prepared by experts. You study by mail at home at your own pace under the detailed personal attention of your qualified instructor more attention than you would get in a large class.

### **B** Recognised Qualifications

On completion of your diploma course, you can apply for membership of the Television & Electronic Technicians Institute of Australia which is recognised by the electronics industry.



The professional ICS training, proved by thousands of students, gives you the solid training to be the man in demand in this era of electronics. The



International Correspondence Schools, Dept. 556, 400 Pacific Highway, Crows Nest, N.S.W. 2065.

Please provide me with complete details on the Career Program indicated (Please tick box)

Mr/Mrs/Miss		Age	
Address			_
	Postcode		
Phone	Occupation_	_	_

ICS training program is based on a simple plan; first you learn the fundamentals then move on to your specialised elected subjects.

### **5** Keep your Present Job While You Learn

With ICS training you stay in your job while you learn but you can start earning money in your spare time or improve your present position as your knowledge increases.

### **6** Obligation Free Information

Just send the coupon below—we'll provide you, without cost or obligation, complete details on the career of your choice. Act now for a better, brighter future.

### What our students say...

Increase in Pay and Promotion Shortly after starting my Electronic Technology Diploma Course, my employers trained me on more advanced equipment through which I obtained pay increases and promotion. In the near future, after receiving my Diploma, I expect to obtain another promotion.

### R: H. Catt, Blacktown, N.S.W.

#### New Business

I gained enough knowledge from my TV Servicing Course to start working as a Contractor and subsequently to become Manager of my own TV business. *T. Finocchiaro, Croydon, N.S.W.* 

LB3.4510

#### ELECTRONICS TODAY INTERNATIONAL - SEPTEMBER 1973



Featuring the Broadway .201 SEAS speaker systems, the Rota amplifier for the SRMS per channel), the high quality Garrard Player with magnetic cartridge, base and cover, and you have unbeatable value at the list price of \$313.00; let alone at the special Instrol price of ....... \$229.00.

### Complete Hi-Fi Catalogue 50 cents

Please send me voie complete full-colour hi-fi catalogue and price for containing full details of hi-fi systems and separate hi-fi components. I enclose herewith postage stamps or money order to the value of 50 cents. I undetstand that the 50 cents will be refunded on my first purchase.

NAME	and the second	والمرتجعة والمعجم	
ADORESS .	männe		

91a YORK ST., SYDNEY (between Market & King Still) Phone 29 4258

INSTRO

375 LONSDALE ST. MELBOURNE (just up from El estern at.)

Featuring the Rotel 310 amplifier (15 watts RMS per channel), the now famous Magnavox 8-30 Speaker Systems, the Garrard SP-25 Player, base and cover, and the smooth response of the ADC magnetic cartridge. This is value plus at \$299.00.

000 ...

Postcode

Instrol System 229

VISIT

INST

MELB

HI-FI

NEW

375 Lonsdale Street

Instrol System 299 J.B.L. System 799

# 

### ROL'S LARGE OURNE SHOWROOM

DTa YORK ST., SYDNEY Intervent Market & King Sts.) Phone 29 4258

INSTROL

HI-FI

375 LONSDALE ST., MELBOURNE

**BONUS OFFER** These systems will be ent FREIGHT FREE t any city or tewn in N.S.W. or Victoria, as well an Br shone or Adult de



(near Elizabeth St. corner) Next: before have the orinidirectional Sonab V1 speakers been available in a quality system at such an attractive price. They are backed by a 5 year warranty and come in the largest range of colours of any speakers in the world. The Rotel I 0 amplifier, JH belt-drive turnable combination and ADC magnetic cartridge complete this system. All for only ... \$419.00.

0

0000

SONAB System 419

## lere's a sound

And it will still be up to date. Of course, you do need to be discriminating, and realise where long term value lies in terms of precision engineering and its relationship to performance. We suggest you invest wisely in:-



#### THE NEW SWISS MADE THORENS MODEL TD 160 TRANSCRIPTION TURNTABLE.

Incorporating the radical new Thorens TP 16 tone arm — the arm overseas reviewers have enthused over — the Thorens TD 160 offers unrivalled engineering at a most attractive price. A 16-pole two-phase synchronous motor and belt drive combined with a dual and beit drive combined with a dual chassis suspension system provide a wow and flutter figure of 0.06% according to DIN 45507, weighted. This is a remarkable figure in anybody's language

The platter of the TD 160 is of non-magnetic zinc alloy, 12" in diameter and weighing 7 lbs. Two speeds are standard — 33's and 45 rpm. Stray magnetic flux has been minimised so that even the most sensitive cartridges may be used with the TD 160 without incurring. with the TD 160 without incurring problems with hum induction

Bearing friction of the revolutionary Thorens TP 16 tone arm has been reduced to less than 20 milligrams in both planes measured at the stylus tip.

Your Bleakley Gray dealer will be pleased to demonstrate the all-new Thorens TD 160 transcription turntable. No doubt he'll also show you the superb Thorens TD 125 Mk. II electronic transcription turntable, a three-speed model which is undoubtedly the most sophisticated turntable, a tinee-speed is a sophisticated turntable manufactured in the world today. The TD 125 Mk, II has many superior features and naturally costs more than the TD 160. Both Swiss made Thorens turntables offer long term olicibility and an extraordinary standard reliability and an extraordinary standard of performance



#### SELECT AN ORTOFON STEREO CARTRIDGE.

From Denmark comes the new Ortofon M15 Super Stereo cartridge, recognised as the lowest distortion cartridge in the world. The magnet design of the M15 Super is quite unique. Signal currents are generated on the most linear portion of the magnetic transfer curve. There are no moving magnets, nor conventional magnetic gaps.

This Ortofon cartridge is available with an elliptical or conical diamond stylus. Both stylii are replaceable. Frequency response of the M15 E Super is 20 Hz to 20 kHz, this figure varying only 1 dB up to 10 kHz. The same figure applies to the M15 Super with the conical stylus. Channel separation is 25 dB and recommended tracking force is 1 gram

Ortofon's new extralinear magnetic circuit employed in the M15 Super Series reduces tracking and tracing distortion, frequency and phase distortion as well as harmonic and intermodulation distortion to the lowest level ever available in a magnetic stereo cartridge. The result is extraordinary fidelity and musical clarity.



#### USE WATTS EQUIPMENT TO KEEP YOUR RECORDS CLEAN.

Few music lovers realise the damage that airborne dust and dirt can do to a valuable record collection. Not only do these factors contribute greatly to reproduced noise and interference the actual wear on the record can be considerable. Watts record maintenance equipment solves most of the problems. We recommend:

#### THE WATTS "MANUAL PARASTAT" Mk. IIA.

This is a dual-purpose record cleaner designed to maintain new records in new condition and to restore fidelity to older discs. Use immediately prior to playing

#### THE WATTS "DISC PREENER".

Designed expressly for records which have not had previous anti-static treatment. The "Disc Preener" keeps new records like new

#### THE WATTS "DUST BUG". (Illustrated.)

This effective device cleans the record, removing dust and static charges as the record actually plays. Surface noise can be reduced considerably with the "Dust Bug". This item should be used every time you play a record, for the sake of both records and stylus.

\*See your nearest Bleakley Gray dealer. He'll help you create a stereo sound source

Australian National Distributors:



### Come to **KENT HI-FI** for the ultimate in high fidelity systems FVnx "At 7½ ips, the response was

within + 0.5 dB, -2.0 dB from 20 to 20,000Hz. This has never been equalled by any other recorder we have tested."

... Stereo Review

"So good is the servo control that it has proved extremely difficult in practice to measure any waver of wow or flutter; for quite long intervals the meter drops below the point at which reliable readings are possible . . . Studer and his team have truly produced a tape recorder landmark." ... Audio Record Review

"This recorder is a masterpiece of electronic and mechanical engineering."

... Hi-Fi Sound

"This is the flattest machine we have ever tested."

... Audio



Revox A 78

now at the new tariff reduced price


Revox A.77

### for more information on Revox equipment, write or call in to ...



### ELECTRONICS TODAY INTERNATIONAL - SEPTEMBER 1973

### **CREATIVE AUDIO**



The UltImate in Creative Capability? – the computerised Electronic Music Studio belonging to Peter Zinovieff (a director of E.M.S. (London) Ltd.) Note the recorders on the right of the picture – a 4-track Ampex, a stereo Revox (beneath the Ampex) and a stereo Philips Console Machine. In the background is a PDP8 computer which can interface directly with the music synthesiser to its right.

### PART ONE

A practical guide to creating and producing your own sound.

### by Terry Menzoza, BSc(Hons)

SOUND, is, potentially, one of the most creative of all media. It combines the plasticity of tape manipulation (i.e. management by editing or copying in different order from that in which the events actually occurred in time) with the immediacy afforded by :he 'aural' mode of perception. Indeed to many "creators", sound is superior to the visual arts, painting, television and cinema, because these, by providing their own pictorial imagery, act as boundaries for the audience imagination. On the other hand, audio on its own (tape, disc, radio and even to a large extent, events such as orchestral concerts where the visual impressions are subjugate to the audible ones) allows the mind a framework to build from, with minimal restriction. Consider the example of a radio announcer; unless previously encountered visually, one person's concept of the 'face behind the voice' will radically differ from another's mental picture.

### THE COMPOSITION -- PLANNING

There are two approaches to audio creativity, first there is the "inspired" artist who has his project completely mapped out on paper, or in his head, and he uses the tape merely as the most effective means of transposing his ideas.

The other common approach is that which we will call mutual feedback. The creator commences with a possibly diffuse idea. He collects varied material around this one theme. The collecting of the material helps him to crystallise the idea into a more tangible form. Removing all that he considers non-essential or unsuitable gives a more condensed, cohesive structure to the emerging composition. Now when the recordist listens to the recording he will sense a rather more definite theme that will bear a relationship of sorts to his original one. Searching criticism by the recordist of his piece under creation may suggest rearrangements, removals and additions which he will undertake to reinforce the now definite theme. It is by this 'feedback' the final piece emerges - but the recordist must know where to stop, for otherwise he will go for ever trying to reach perfection.

#### CHOOSING EQUIPMENT

The quality of equipment should be

the best that finances will allow. With the possible exception of the microphones, all units should be of roughly similar performance. It is better to have a basic set-up with reasonable and *consistent* fidelity, than a fully comprehensive set-up of widely varying performance, for the latter can at least give only a mediocre performance.

The only general exception is the microphone as it can be advantageous initially to purchase one of a higher standard than the rest of the equipment. By so doing, later improvements in the remaining equipment will not entail changing one's microphone technique.

#### THE ROLE OF TAPE

Tape provides a 'carrier" between the imagination of the creator and that of his audience. He has the opportunity, at his own particular whim, to introduce as many or as few mental clues as to the visual imagery that should accompany his creation i.e. he may leave his audience to fill in a mental picture from a few sparse sounds, say in a science fiction fantasy, or he may overlay the sounds with a narrative, leaving them there just to enhance the effect.

### CASSETTE VERSUS OPEN-REEL

Although equipment is available to enable the editing of tape cassettes principally for overcoming the bugbear of broken or tangled tape, reel-to-reel (open reel) machines are more suited to creative audio work. Even if cassette equipment is used 'on location' it is still preferable to copy the collected material onto an open reel machine and then to edit this copy rather than the original. The original cassette is then still available for re-use or 'archive' storage.

Another difficulty with cassette tape is that apart from the inherent fiddliness of trying to manipulate 1/8" tape, edit cueing is awkward.

The editing procedure entails locating,with a high degree of precision, the exact moment of the commencement of a sound (the 'attack'). A typical example of remedial editing would be the removal of a click with a duration of 1/30 second. This would be relatively straightforward with tape running at 7½ inches per second, for there the sound occupies ¼" of tape length. The same click would be virtually impossible to locate, let alone remove, with a cassette tape running at the

2 TRACK CONFIGURATION





Fig. 1. Comparison of track configurations showing larger signal area affected by narrower (4) track width – tracks 1 and 4 are more prone to 'drop-out' affect.



standard cassette speed of 1-7/8 inches per second.

One requirement for tape editing, is therefore a running speed of 7% or 15 inches per second. (Editing *is* possible, although not very easy at 3% ips.) This 7% ips speed requirement also goes part way to satisfying another recording characteristic necessary for creative work — a high grade of sound quality, very necessary for receptive audience response.

Sound quality may be fairly accurately equated with tape speed and track configuration on the basis of quality being proportional to the *area* of tape occupied by a standard length of sound (assuming the electronics of the recorder is not the limiting factor).

Thus a full-track 7½ ips recording will sound (slightly) better than a half-track 7½ ips version, which itself will be an improvement on the same recording made at half the speed, or on a quarter track configuration.

Relating versatility to price, the preference should be for a ½ track (three head) stereo recorder – the half track configuration giving enough width to avoid drop out. The edge tracks on a quarter-track recorder (usually tracks one and four) can be marred by oxide flake-off. This shows up as an annoying, momentary, loss of signal. (See Fig. 1).

Fig. 2. E: erase head; r: record head; R': replay head; H: head cover; t: tape and direction of travel; C: Capstan; Pw: pinch wheel (rubber or neoprene); S: Sound channel; G: main guide; A: auxiliary auide.

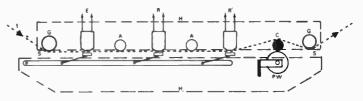


Fig. 3. Method of threading tape for "see-sawing" (by passing capstan traction).

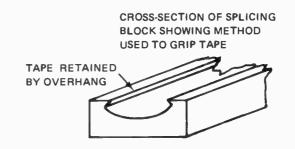


Fig. 4. Cross-section of splicing block showing method used to grip tape.

configuration, with the vast majority of machines, will allow the choice of stereo, ½ track mono and mono "pseudo full-track" operation.

The blank guard band will still be present between the tracks. If a genuine full track recording has been made and this is erased by replacing it with a "pseudo full-track" recording, the original recording will still be present on the guard band. Playback of this recording on a full-track recorder will reveal its presence. Similar effects can sometimes be encountered when playing back stereo tapes on different makes of machines due to different guard band widths. Half track stereo gives the added bonus of reverse play effects - having made the recording the feed and take-up spools are reversed so the from is played recording 'end-to-beginning'.

Possibly the next most important characteristic to take into account when choosing a machine is head accessibility. This contributes towards easy editing.

#### **REASONS FOR EDITING**

Editing is fundamental even to an elementary sound composition.

Initially it is a means of 'tidying up' recordings, removing unwanted passages, polishing speech by the removal of hesitations, fluffed lines coughs and stutters, and those most irritating of tape interruptions — the aperoidic transients due to electrical sources, the 'clicks and pops', can all be effectively eliminated. Once this process has been carried out, the results will sound acceptable, but the interest value may still be very low.

Editing as a creative process is the rearrangement of the material into a form and order pleasing to the aesthetic ideas of the editor.


A further possibility of the editing procedure may be the realization of effects which are not possible in actuality. The characteristic percepts of individual sounds can be completely altered by modifying, or removing their attack or decay (or both); This effect is well demonstrated by the difficulty encountered, even by musically-oriented individuals, when asked to identify recordings of various musical instruments from which the important first few milliseconds of attack have been removed.

#### THE EDITING SESSION

Standard or long-play tape is generally preferred as it is least affected by mechanical stress — It is important that the same brand and type of tape should be used throughout the compilation of the work to avoid any noticeable changes in background hiss levels.

This recommended track

#### **CREATIVE AUDIO**



The FERROGRAPH Series 7 stereo tape recorder – a sturdy semiprofessional machine giving dependable quality and much creative scope including sound reversal, multitrack and speed change.

The first stage in making an edit is to locate the edit-point. It is initially identified, roughly, by straightforward playback. The point where the cut should be made is directly adjacent to the replay head, i.e. the head nearest the take-up spool (see Fig. 2). To locate the edit-point with precision, the tape is carefully inched back and forth across the replay head with one hand on each spool. The tape replay drive has to be temporarily suspended prior to this operation.

Many recorders provide a pause control for retracting the rubber pinch wheel from its intimate contact with the capstan. The Revox is one particular example in which cut-out switches nullify the normal spooling tensions to facilitate normal tape movement. Even if neither mechanism is present, one can usually thread the tape on the 'wrong' side of the capstan to avoid the pinch-wheel traction. (See Fig. 3).

The Ferrograph, emulating its fully professional counterparts, incorporates variable speed spooling — a sort of gross "see-sawing" for cue location by monitoring the tape at different velocities. This type of monitoring is aptly termed "chatter monitoring".

The chosen point, adjacent to the replay head, is marked on the base (shiny) side of the tape with a Chinagraph (wax) pencil.

Should the construction of the sound channel be such that the tape cannot be marked 'in situ' a reference datum will have to be marked on the recorder deck. A distance, for example five centimetres, is accurately measured to




Fig. 5. Using the EMITAPE Splicing block - the two tape ends are just being abutted prior to applying the splicing tape (the tape is the black material).

the right of the replay head. Now a further mark is made the same distance to the right of the first mark as the first mark is from the head i.e. five centimetres. When the edit-point on the tape has been located, the tape is marked adjacent to the first deck mark. Spooling the tape on so that the tape mark is adjacent with the second deck mark brings the actual edit-point into coincidence with the first deck mark. The more useful alternative involves inscribing the 'head to first deck mark' distance on an editing block, to the right of the oblique-cut guide. Thus when the tape mark has been aligned with the mark on the block, the oblique-cut guide is in the correct position for cutting the tape.

At this point it is emphasized that *no metal objects* should be brought into

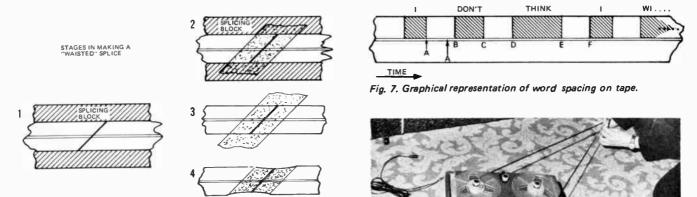


Fig. 6. Stagas in making a 'waisted' splice. 1. The two tape ends are abutted in the splicing block. 2. A length of '4'' wide tape is spread across the tapes and pressed into contact with them. 3. The partly-finished splice is removed from the block and the bubbles rubbed from beneath the tape. 4. Using a pair of demagnetised scissors or a razor blade the joint is now 'waisted' - here it has been exaggerated for clarity.




Fig. 8. Maintaining tension on a prepared tape loop, using a Chinagraph pencil.

contact with the heads, nor any item likely to damage their high finish.

The several semi-automatic splicers commercially available do not, in my opinion, match the reliability and performance of the humble slicing block. Consisting of an aluminium slab with a shaped channel to grip the tape (see Figs 4 and 5) the block has several deep cutting slots crossing the tape patch, one normally at  $45^{\circ}$  and the other at  $90^{\circ}$  angles.

Ideally a non-magnetic razor blade should be used for minimal edit noise - stainless steel blades are generally satisfactory.

The angle of the tape joint will also affect the level of edit noise, a  $90^{\circ}$  splice being the worst offender as the whole breadth of new tape edge passes the head at once. A  $45^{\circ}$  splice is preferable and gives the added advantage of greater physical strength. Actually the  $45^{\circ}$  splice may be considered as an ultra-rapid cross fade – one signal being rapidly curtailed as the other is brought up, as a respectively lesser and greater breadth of signal carrying tape traverses the vertical head gap.

Using a pair of scissors, elongated splices of up to around 6" may be carried out to give a more gradual cross-fade. Despite the above comments it is interesting to note that a number of professionals advocate the use of a  $90^{\circ}$  edit for stereo recordings to prevent apparent sound movement at the splice.

Ordinary adhesive tape should not be used for splicing or the heads and pressure pads will be fouled up – special pressure sensitive splicing tape has been formulated that will not stretch and avoids gum ooze.

One warning though, if it appears that the splicing tape has been in the shop for a long time, be careful, as it does tend very gradually to lose its adhesive properties.

Splicing tape is most commonly available in two widths, half inch and 7/32 inch.

Until fairly recently, magnetic tape stiffness decreed using the wider splicing tape, then 'waisting' the splice for easy passage through the sound channel. (See Fig. 6). Nowadays thinner splicing tape and improved magnetic tape pliability simplify the operation - once the two tape ends have been carefully abutted, a length of 7/32" splicing tape is laid across them, obviating the need for further trimming. For a secure, relatively permanent splice, between one and two inches of splicing tape should be used, taking care to rub the bubbles from under the join using a blunt non-magnetic instrument (the non-business end of the Chinagraph pencil is ideal).

Once a piece of tape has been removed it *must be kept* until the edited piece has been played back for once the 'sense' of a piece of speech or music has been upset, there is nothing more exasperating than searching through myriads of tape scrap on the floor trying to find the missing syllable or crotchet (the lost chord?!).

The 3" standard 8mm film spools are excellent for storing lengths of tape during the editing session – however don't be tempted to use them as feed spools when tape copying as some recorders do not have enough torque to cope with the small hub, and tape wow is the result.

It is always preferable to edit a tape *copy*, preserving the original intact. Then if any mishap should occur during the editing, it is an easy matter to re-copy the relevant passage again from the master.

We have so far covered the purely mechanical aspects of editing. Let us now consider editing in relation to basic material – speech and music.

#### **EDITING SPEECH**

Every speaker has his, or her, characteristic vocal inflection and rhythm of delivery, this is readily apparent when trying to edit interviews.

Let us carry out a simple exercise in editing speech using the sentence "I don't think I will go out tonight". We decide to reverse the meaning by removing the second word, 'don't. (See fig. 7). Figure 7 graphically illustrates the layout of the words on the tape. AB, CD and EF are the gaps between the words. The first stage will be to mark the beginning and end of the piece to be excised. The problem here is to decide which length (AB or CD) or what *modified* length should be interposed between A and D. In this particular example a suitable gap length would lay somewhere between that of AB and that of EF. 'See-sawing' the tape to the beginning of 'think', position D is marked. The tape is then manually rewound to B, the beginning of 'don't' and rocked back from this point to give an idea of the size of gap AB. With this knowledge a suitable gap length AA can be selected and edit points A' and D joined.

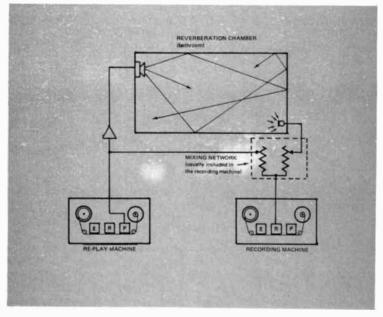
It may sound complicated but in practice this procedure takes a minute or less.

But no matter how carefully this cutting and splicing is done the results will sound neither natural nor convincing, for although the timing may be correct, the vocal emphasis will be wrong. A certain inflection is placed on 'don't' which is automatically followed by а complementary inflection on 'think'.

Although inflection and rhythm must always be considered in speech editing, in some ways our perception may be easily fooled. The remarkable conclusion from a research project utilising spliced speech is that inflection may carry as much, or more, meaning than the words themselves. As part of this project subjects listened to prepared sentences in which key words had been removed and replaced with neutral electronically-generated tones. It was found that the subject responded as if the key words had still been present!

The author has carried out a similar experiment, reversing syllables and even whole words, and has demonstrated a similar phenomenon.

Fig. 9. Diagrammatic representation of acoustic/electronic dubbing link (see text)



#### **CREATIVE AUDIO**

Whether or not to edit out, pauses, fluffs and hesitation, depends very much on the overall material. It could, if taken to extremes, convert what was an intimate interview into something very much resembling a commentary on the closing stages of a horse race.

Fluffed lines should in most instances be tidied, and the 'right' length for pauses will generally be determined by the type of production. Dramatic effect may be heightened by elongated pauses.

Probably the prime function of interview editing is to condense the material, to extract the very substance and character of what has been said. The character of a speech consists not only of rhythm and inflection but also of sniffs, coughs, stutters and 'verbal cabbage' like "you know" and "you see".

The padding that *should* be weeded out is that which impedes the clear flow of speech. However, to maintain consistent delivery it may be necessary to *add* breaths and pauses gleaned from the unused sections of the interview. A speaker's rhythm owes a great deal to short mid-sentence breaths and if parts of sentences are being removed it may be necessary to 'import' breaths to keep the flow.

If a length of silence is required during a speech tape use a piece of 'silence' taped at the occasion when the speech was recorded. Leader tape or virgin tape used as a spacer unfortunately draws attention to the presence of edits, audible as variations in the level of background noise.

The background itself can pose awkward problems unless a brash actuality, or documentary, style is being attempted. A common fault encountered when editina а commentary with a background of, say, passing cars, is the ultra-sudden arrival or departure of the vehicles on the edited version. It is possible to disguise the effect if the background is not too prominent - by taping twenty seconds, or more, of the relevant background at the time the tape was made. (It is assumed that a stereo 1/2 track recorder with track to track re-cording facility is being used in location with the conjunction recorder.)

The location commentary is copied onto the lower track of the stereo recorder and this copy is edited down to the condensed essentials. The short length of location effect is copied onto the upper track of a separate piece of tape. Points are marked near the extremities of the sound effect where the characteristics accurately match i.e. in the example given, one point could be located just prior to a car fading up and the other just after a car has faded out. The two points are then spliced together to form a continuous loop that repeats once per revolution. The larger the tape loop, the less obvious will be the cyclic nature of the loop. The tape loop is replayed on the location recorder keeping it gently tensioned with a weighted jam-jar, or by running it around the ubiquitous Chinagraph pencil (See Fig. 8). Now the loop is copied onto the upper track of the stereo recorder whilst simultaneously copying the condensed commentary from the lower track to the upper one. The two sources are balanced to keep the loop sounds well to the marginally background, although louder than the erroneous background accompanying the edited commentary.

When preparing loops as described, avoid the inclusion of any discrete obvious sound i.e. a car horn or a shout. The repetition of any such sound will immediately identify the source as a loop.

Points to watch when editing speech are changing acoustics, acoustic balance or sound level. A change in sound level occurs when the subject moves relative to the microphone or the microphone position is shifted (all too easy with a hand-held microphone).

Change in acoustic balance is the result of trying to keep the tape equally modulated following a change of microphone subject position — if the microphone has been moved closer a more 'dead' acoustic results and vice versa.

A 'blanket' type correction can be used to 'equalize' recordings made indoors and outdoors by copying using an 'electronically' whilst additional acoustic link (See Fig. 9). An interesting variation is obtained by doing the copying with both recorders operating at twice the true speed when the new copy is slowed down to the correct speed the reverberation time due to the acoustic link will have effectively been doubled. By siting the acoustic link in the bathroom, one can simulate a large hall or cavern.

A novel method of lending impact to a voice and/or sound effect is to find its counterpart (with a similar sound spectrum) and splice or cross-fade the two items together — several TV advertising agencies have linked the silibant name of the product with the sound effect of the product — in one instance the sizzling of bacon, and the hiss of gas escaping from a tonic-water bottle in the other.

#### MUSIC EDITING

A lot of the comments made in the last section apply equally to music editing, neverthless music editing also presents a further set of problems. For example, however strict the tempo supposedly is, it can never be an absolute quantity — splicing together different 'takes' of a piece of music may give rise to unfortunate and even comic changes of tempo. The best way to prevent this is to let the conductor hear the material already 'in the can' at frequent intervals as the session progresses,

The musician finds it naturally advantageous to work from the rests written in the score but herein lies a danger for the recordist — for the 'silence' of the rest will contain the decaying reverberation of the note played immediately prior to it. If one does split the score into short sections for the ease of the musicians, it is eminently preferable to commence each 'take' a bar, or more, *prior* to the edit point so that the correct spectrum of reverberation will be present at the edit point.

Much editing difficulty is found when trying to locate edit-points in music due to the complexity of the signal (music and reverberation). When combining 'takes' it helps to earmark a particular note. The initial tape is marked just at the attack of this note. The next piece of tape has the same note marked identically. The two are then mated together. This may seem obvious, but as any clear note can be chosen for the changeover it is far simpler accurately to maintain the beat.

When combining electronic music, or music concrete, greater latitude is present — note lengths may be altered at will using splicing techniques; additionally the attack and decay characteristics of the note may be modified by cutting the tape at different angles of obliquity.




Fig. 10 - Corner of the BBC Radiophonic Workshop. Note, beneath the bank of oscillators the professional Telefunken editing machines with editing blocks bolted on the decks at front right. To the right of each recorder is a splicing tape dispenser.




Toggle, rocker, pushbutton, paddle, lever lock . . . every practical alternative lever action combined with maximum performance, minimum weight and size and available in one, two, three and four pole models.

Subminiature switches manufactured by C & K Components Inc. U.S.A. are readily available in just about every shape, size and configuration imaginable and they are readily adaptable to a multitude of uses where space is at a premium. All switches feature rugged construction and simple mounting ... long-term, troublefree operation is ensured. **Toggle switch contacts** are rated 2 amps @ 240v. AC and 5 amps @ 28v. DC resistive load. The full C & K range is now available from the **Professional Components** Department, Villawood, **NSW or Plessey Ducon** Interstate agencies. Catalogue containing full specifications, options, information on hardware, panel layouts, mounting, etc. is available on request.



Plessey Ducon Pty, Limited Box 2, Villawood, N.S.W. 2163 Tel. 72 0133. Telex 20384 A<sup>IELB</sup>: Zephyr Products Pty. Ltd. 56 7231 ADEL: K. D. Fisher & Co. 42 0920 BRIS: Douglas Electronics Pty. Ltd. 62 189 PERTH: H. J. McQuillan Pty. Ltd. 68 7111 Everett Agency Pty. Ltd. 8 4137 N.Z.: Henderson (N.Z.) 6 4189



# The best value D.I.L. sockets in Australia

14 PIN AT

140 444

IIIA

#### **CHECK THESE FEATURES!**

I.C. Sockets in all pin configurations; 8, 10 & 12-Lead Round and 14, 16, 24, 28, 36, 40 & 50 Lead Dual In-Line are available. Also transistor sockets, mounting pads and ovens.

For further	information	send this	coupon	today.	
NAME		_		_	
COMPANY	_				
ADDRESS	_	_	_	_	
		POST	CODE		
				MCM16	

(IN CUANTITY)

CENTS

- \* Gold plated contacts
- Low contact resistance (Typically 10 milliohms)
- High insulation resistance (Typically 10 megohms)
- Reliable contacts after numerous insertions
- \* EX STOCK DELIVERY

For full details contact:

M'MURDO (AUSTRALIA) PTY. LTD.

Head Office and Factory: 17-21 Carinish Road, Clayton, Victoria, 3168, Tel. 544 3033 N.S.W. 242 Blaxland Road, Ryde, 2112, Tel. 807 1944 S.A. 346-348 Carrington Street, Adelaide, 5000, Tel. 23 1535

AGENTS OUEENSLAND: Douglas Electronics Pty. Ltd. Tel. 97 8222. 97 3655. Walton Electronics. Tel. 38 5275. WESTERN AUSTRALIA. W. J. Moncrieff Pty. Ltd. Tel. 23 1194, 25 6140. A.C.T.: Electronic Components Pty. Ltd. Tel. 95 6811. TASMANIA W. & G. Genders Pty. Ltd. Tel. 31 2511, 34 4311.

# **Build It Yourself** Calculator

This calculator kit by Heathkit uses rechargeable batteries and has perfect overflow characteristics.

EVER since Heath brought out its first electronic kit (a \$39.50 oscilloscope) in 1947 they have been leaders in the kitset field, so much so that their turnover has trebled in the last 10 years to an incredible US\$66 million and kits are available for everything from trash compactors to scientific instrumentation.

The reason for this phenomenal success is the meticulous care that Heath puts into every kitset and the after sales service provided.

Each kit comes complete with an assembly-instruction manual that allows even those who have never held a soldering iron in his or her hand, to build a complex piece of electronic equipment with little fear of failure.

The most recent addition to the Heathkit line-up is the IC2009 calculator. This 8-digit unit comes complete with nickle-cadium rechargeable batteries and a battery charger. At a price of around \$92 this is considerably cheaper than any calculator with comparable performance at present on the market.


The calculator uses a five-chip logic set (one MOS calculator chip and four TTL/MSI display drivers) from Texas Instruments, an 8-digit LED display from Bowmar and thirteen transistors. The keyboard is also manufactured by Texas Instruments and is pleasing to use as the keys are relatively large and have a decisive microswitch-type action. Both keyboard and LED display plug directly into the main logic board; there are in fact only four wire connections, two to the battery and two to the charger plug.

Operationally, the calculator features a perfect overflow system, that is, two numbers each of which overflows the input register may be multiplied to produce an answer of the eight most significant digits where the decimal point is displayed eight places to the left of its true position. Overflow in both entry and output is indicated by separate symbols.

Should the calculator be left on for more than 15 seconds without a new keyboard entry, the display blanks out to conserve battery power. The last number displayed remains in memory



The completed Heathkit IC2009 has a pleasing appearance and is easy to use.



however, and is restored to the display

when the D key is pressed. Constant

operation and separate 'clear all' and

'clear last entry' keys are also

The finished calculator has a pleasing

Construction of the calculator is


straightforward but unlike most other

Heathkits we felt that it would be

appearance, is easy to use and has a

bright easily read display.

provided.



The main logic board with the display plugged in. Note the connector beneath the two top IC's into which the keyboard plugs.

The completed calculator before final assembly into the case.

inadvisable for anyone without previous soldering experience to tackle this particular project as quite a few of the solder pads are very close together. The MOS calculator IC may also be damaged very easily by static electricity and must be handled with care. But for those with some experience this kit is excellent value, and may be constructed in a few hours with a minimum of tools.

# TOWARD A BETTER ENVIRONMENT

Proposed automatic pollution monitoring system may result in cleaner cities. This report by Peter Sydenham M.E., Ph. D., M. Inst. M.C.



1, Location of SO<sub>2</sub> monitors in the Rijnmond supervisory network.



2. Inside the Rijnmond central control room.

3. Monitoring cubicle for up to nine modular units.



#### AUTOMATIC POLLUTION MONITORING SYSTEMS FOR CITIES

ALTHOUGH pollution control of the air and water has been in vogue since mediaeval times it has long suffered from the want of a way to *measure* the excess and pinpoint the source of the trouble. It is one matter to legislate against it, another to enforce the law.

Protection really starts with measurement, for subjective opinion can be misleading in this emotional area of our existence. Nature has inbuilt purifying mechanisms but our excessive generation of poisonous gases and wastes emitted into the air and water have overloaded natural methods in many places. Few large cities in the world can claim to have





the situation in control, for adequate awareness of the problem is a recent realisation occurring too late in many cases.

Motor vehicles pour out carbon monoxide, carbon dioxide and solid hydrocarbons. Factories and power-house furnaces pour out tons of dust each day along with sulphur dioxide, nitrous oxide and hydrogen sulphide. Sulphuric acid may rain down near the smoke stacks of unprotected furnaces!


Already the pollution levels in many cities exceed considered safe levels. Existence of contamination may be evident – dead fish in rivers, discolouring paint and buildings, obnoxious smells, floating debris, sickness due to lack of enough oxygen to breathe – the picture has been portrayed so many times in the news media one cannot fail to know of it. In such cases obvious action is needed.

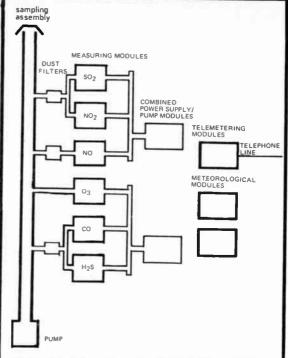
Where pollution is not so clearly evident, it is even *more* important to monitor it with instruments, for our natural senses are inadequate to judge the level of contamination building up to critical proportions. Pollution penalties are now large - \$10,000 a day for oil pollution at sea, \$10,000 for continuing to pollute water. But to *enforce* these penalties needs evidence that can be provided only by continuous monitoring with rapid response instruments.

Did you know that many factories flush their waste out at night so as to go undetected?

Not all recognised pollution is man-made. Even so, a warning of approaching unhealthy weather conditions given to the populace in time would enable people to reduce the severity by restricting the use of polluting sources normally operating at acceptable levels. 4a. Schematic of the multimeasurement station.

b. Views of the module (coulometric unit).







#### **MONITORING SYSTEMS**

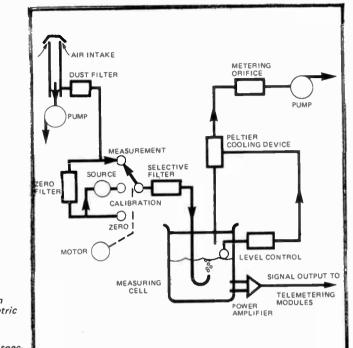
The measurement (and hence control) of air and water pollution over a large area is usually a complex problem. It involves many sources, each being a contributory factor in different ways. The problem of control is compounded by political difficulties. Cities and suburbs are invariably administered by a number of largely independent councils each of whom may decide on different levels of safety, and different financial emphasis on the problem. Pollution, however, has no boundaries, so regional differences must be overcome in setting up satisfactory control schemes. It is essential that many sensors at many sites be used - not just one placed where high levels are known to exist.

One company who can claim to have answers to pollution measurement of cities in Philips. In 1969 they installed the first completely automatic

pollution monitoring network in the world at Rinjmond, near Rotterdam in Holland. The air pollution product manager, Mr. Werhoef, recently visited Australia to study how, if given the chance, they would instrument places like Sydney and Melbourne, By 1974 Philips will have a national, computerized network operating all over Holland - 250 stations will be in use, in conjunction with 10 mini-computers. They have 1000 pollution monitoring units working across the globe.

In essence, the system at Rijnmond consists of monitoring stations, detecting SO2 placed at strategic locations over the city area (as shown in Fig. 1). Thirty-odd stations provide data on pollutant levels that are relayed back to a central control room (see Fig. 2). There, a small group of controllers visually watch the changing levels, accept public complaints by telephone. correlate the various information received and warn

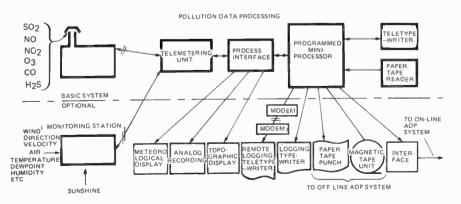
#### TOWARD A BETTER ENVIRONMENT



5. Flow diagram inside a coulometric unit.

6. Performance specifications for the various gas pollutant sensors.

		S02		NO2		NO		Оз		C0	1	H₂S
MODULES	ppm	mg/m³	ppm	mg/m³	ppm	mg/m³	ppm	mg/m³	ppmi	mg/m³	ррт	mg/m³
NOMINAL MEASURING RANGES	0,3 1 3	0,8 3 8	0,3 1 3	0,6 2 6	0,3 1 3	0,4 1,3 4	0,2 0,5	0,4 1	2 7,5 75 (200)	2,5 9 90 (250)	0,1 0,3 1	0,1 0,4 1
MINIMUM DETECTABLE CONCEN- TRATION	0,01	0,03	0,01	0,02	0,01	0,01	0,005	0,01	0,1	0,1	0,005	0,007
MAXIMUM ZERO DRIFT (24 H) NON CUMULATIVE	0,01	0,03	0,02	0,04	0,02	0,03	<0,005	<0,01	0,1	0,1	0,005	0,007
TIME CONSTANT		90		180		180		_		120		90



7. Monitoring network having stored programme data processing for use in many-sensor systems.

factories in areas where levels exceed safe limits.

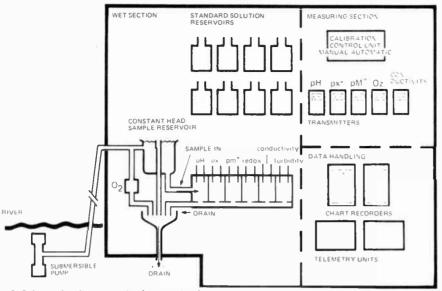
The network is represented by a mimic map in the central control room which has lamps placed at the corresponding locations of stations. Levels exceeding a preset value are indicated by the lamps, and the Many lamps warned. observers appearing as a group indicate that a relatively massive source has appeared. The preset levels can then be slowly increased to find the highest level, thus pinpointing the area. A quick phone call to an inspector - and remedial action is in progress within minutes. Already one Philips system has been instrumental in the closure of a refinery in Holland.

#### MONITORING THE AIR

Accurate measurements are the basis of successful air management, Because the major air polluting gases occur virtually independently of each other it is necessary to monitor them individually. (The level of SO2 is regarded as a useful general purpose indicator but not a totally reliable one). Speed in measurement is important. Most cities already have monitoring services using manual data collection, but this method can take up to 12 hours or more to provide concentrated information. This is just not fast enough in many instances. For example, high speed factors such as weather conditions can change in hours from a safe cleansing situation to an unsafe situation where levels rise due to stagnation. So study of the problem of monitoring in cities adds up to the need for automatic, continuously operating, monitors having response times of minutes, reliabilities measured in weeks and capable of being centrally controlled. Let us now see how the Philips system fulfils these needs.

At the selected monitoring point there would be an instrument cubicle similar to that shown in Fig. 3. Outwardly, all that is to be seen is an air intake through which air is drawn by a small pump. Inside are a number of modules around 0.5 by 0.3 by 0.2m in size. Each is similar in respect to size and mountings, but has a different function to perform. It might contain a system for measuring a pollutant concentration, or power supplies, telemetry circuits or meteorological instruments. The actual number and type of the modules used depends on the requirements. Figure 4b is a block diagram of one of the modular measuring stations incorporating many different units. The drawing also shows a typical module.

Five of the possible six gas-measuring modules use the same coulometric principle to determine concentration



8. Schematic of water pollution monitoring station,

levels of SO<sub>2</sub>, NO<sub>2</sub>, NO, CO and H<sub>2</sub>S. The sixth unit, for measuring O<sub>3</sub>, uses chemiluminessence. Coulometry was chosen in preference to alternative analytical techniques, for it can be used to monitor a wide range of different gases with the same basic setup. It is also claimed to be more reliable over a long term — an important factor of the Philips system that can operate unattended for up to three months.

In the coulometric technique the gas of interest is bubbled through an electrolyte. A pollutant in the gas changes one of the components of the electrolyte and this is compensated by an electro-chemical reaction with a current proportional to pollutant concentration. A block diagram of the coulometric modules is shown in Fig. 5. Each module needs different pretreatment of the incoming gas -NO, for instance, is measured as NO<sub>2</sub> after oxidation. Specially designed selective filters ensure that such unit is sensitive only to the chosen gas. The Peltier cooling device is included to condense water back into the cell to maintain the level.

A special, three-way, flow switch enables the module to be periodically set; firstly to establish the zero of the cell output amplifier as zero mA.

(This is done by drawing air through a filter that removes all pollutants thus providing pure air). Secondly, the tap is switched to draw this purified air through a standard source (a glass bulb containing pollutant gas of known concentration) where the 100% range of the cell output amplifier is set to be 20 mA. The output drifts less than 2% over a 24hr period following the calibration. Finally, the cell is piped to the incoming air and provides a signal proportional to pollutant concentration. This sequence, which is remotely initiated, ensures that the module is always calibrated, ensuring accuracy for legal validity.

The ozone module relies on the phenomenon in which light is emitted by Rhodamine B when it is exposed to 03. The luminous intensity is proportional to the 03 level but is, however, a low level effect requiring a photo-multiplier to sense it. This test is specific for ozone only. Research was needed in the development of this sensor to reduce the effects of the relative humidity of the incoming gas. Measuring modules can detect

Measuring modules can detect concentrations as low as 0.005 parts per million (0.01 mg/m<sup>3</sup>). Ranges have been designed in each case to cover expected levels of pollutants. They are summarized in the table of Fig. 6. The modules can be used independently, provided power and the intake pump are supplied. Staff of the University of Newcastle, New South Wales, for instance, operate a  $SO_2$  monitor in a van for mobile monitoring around the City of Newcastle.

#### HANOLING THE OATA OBTAINEO FROM MONITORS

If there are only a few monitors involved, the data rate can easily be handled on locally-placed chart recorders. As the numbers rise, however, decisions must be made regarding the use of data, for it is not practicable to use numerous recorders. A system as large as that at Rijnmond, or the one proposed for Sydney, is best operated by continuously sending the signals of all cell modules back to the central control room in an on-line mode of operation. Telephone lines or microwave links can be used to relay the information via the signal processing units provided in each station. Within the CCR there is obviously a need for extensive and versatile data processing power to handle the incoming information effectively: a mini-computer is the natural trends. It is also vital to eliminate the topographical, meteorological and time factors that might otherwise bias the results. Warnings must also be given of levels, excessive these showing. perhaps, on the mimic diagram.

PARAMETER	MEASURING	MEASURING RANGES	•(zero) drift per day less than	<ul> <li>(zero) drift per 10 C variation in sample temp less than</li> </ul>
DISSOLVED OXYGEN	Membrane amperometry	0-10; 30; 100% sat. O <sub>2</sub> 0-3; 10; 30 ppm	1% fsd.	1% f s.d.
CHEMICAL OXYGEN DEMAND	Coulometry with zirconium cell	0-100; 300, 1000; 3000; 10 000 mg Q <sub>2</sub> /l	automatically corrected	
рH	Glass electrode	2; 5 or 10 pH units span	0,1 pH	0.01 pH
CONDUCTIVITY	4 electrode cell	0-1; 0-3; 0-10 mg/l soluble salts 0.1, 0.3 mmho (and up)	_	0 5%
CHLORIDE	lon selective electrodes	10 <sup>-1</sup> - 5 - 10 <sup>-5</sup> , mol/l	2 mV	_
FLUORIDE		1 10 <sup>615</sup> . mol/l	2 mV	
AMMONIUM		10 1 - 10 5 mol/t	1,5 mV	_
HARDNESS (pCa)	1	1 - 10 5 mol/l	2 mV	
REDOX	Metal electrodes	- 500 to 500 mV - 100 to 100 mV etc.	1%	1%fs.d
TURBIDITY	Light dispersion	0-10 to 0-2000 ppm SiO2	1%	_
TEMPERATURE	Resistance thermometer	- 10 to 30 C	negligible	negligible

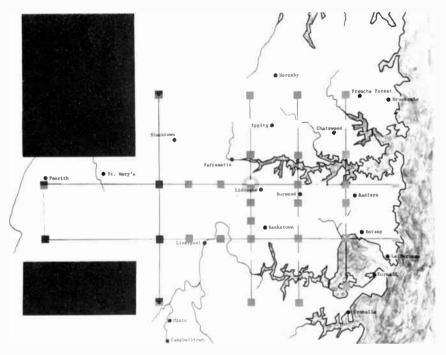
9. Performance specifications of the water monitoring sensors.

#### TOWARD A BETTER ENVIRONMENT

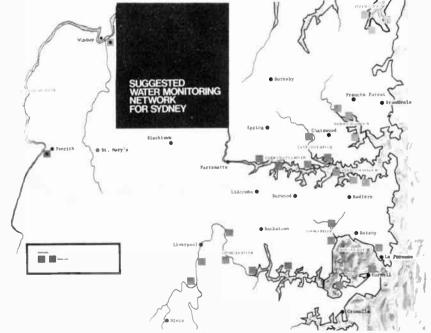
Considerable data storage is also needed to maintain runs of record for establishing long-term trends and for legal purposes. Options at the data-processing stage are many, ranging from simple direct recording, through fixed program arrangements to stored programs controlling large systems. Schemes available for a large network (with five to 250 monitors) are depicted in Fig. 7. The final choice has few restrictions: it depends upon the needs of the customer.

#### MONITORING WATER QUALITY

One estimate suggests that the demand for clean fresh water rises at about five percent per year. Discharge of used water is also rising and, as with air, water can become contaminated without obvious evidence. Again, the only satisfactory approach is to monitor various parameters. Philips 'have also developed water monitoring stations that can be linked to a central control room if need be. Parameters of interest might be the dissolved oxygen (DO) level, chemical oxygen demand (COD), pH, conductivity, level of concentration of the various specific ions, redox potentials, turbidity and temperature.



10. Map showing location of cubicles in proposed air quality control network for Sydney.



11. The suggested water quality network for Sydney.

A typical water pollution station is shown in Fig. 8. The pump continuously feeds sample water to the row of measurement cells and to the oxygen monitor (that uses a different principle). As with the air sensors the designers have incorporated remotely controllable switches that fill the sensors with standard solutions to define the 0 and 20 mA signal levels. A list of parameters monitored and the attainable precision and stability of measurement is given in Fig. 9. It is not practicable (as yet) to monitor all of the variables with a single principle to the same extent as the coulometric method. This increases the difficulty of obtaining long-term reliability: these monitors need fortnightly attendance

Telemetry uses the same techniques as found in the air monitors.

#### **A PLAN FOR SYDNEY**

Following their success at Riinmond. Philips, in conjunction with officers of the N.S.W. Department of the Environment, have drawn up proposals for a supervisory network to cover Sydney and its environs. Thirty-eight stations would be involved: their approximate position being as shown in Fig. 10. The central control unit would be situated at Lidcombe - from there the overall state of pollution would be monitored and controlled. Two mobile units would operate out of the Blacktown and Minto areas, the remainder being permanent installations. The choice of monitors installed in each cubicle is governed by local requirements and experience already gained. Some would measure hydrocarbons, ozone, nitrogen and aldehydes, others carbon monoxide and sulphur dioxide; hydrocarbons and sulphur dioxide. Several stations would also monitor the meteorological instruments sensing temperature, humidity, wind direction and speed.

The company is also interested in the possibility of supplying a water monitoring network for the area -- See Fig. 11. Two of the 27 stations thought necessary are mobile for use along the Hawkesbury River. Here also, a detailed knowledge was needed to propose the plan - not all situations are as obvious as the need for a monitor at, say, Kurnell where oil is refined.

The proposal has been put to those responsible for action in this matter. Naturally, the price will be high (running into several million dollars) for the scheme is widespread and advanced. If either of the two proposals are adopted it would help to make Sydney one of the cleanest cities in today's increasingly polluted world.



#### **BASF** have done it!

We've eliminated the biggest source of cassette customer complaints you have to unravel (sometimes literally). BASF made the world's very first recording tape. Now we've patented a brilliantly simple, foolproof improvement for the innards of cassettes. It's called Special Mechanics and it consists of two plastic "tusks" that guide the tape accurately on and off the hubs. So it *stays* neatly wound instead of looking like a ball of string, and jamming in the cassette. As well as the worst kind of jam ups, Special Mechanics virtually eliminates the wow and flutter that happens with anything less than perfectly smooth running.

Special Mechanics is *guaranteed* to give your customer smoother, trouble-free recording and playback. Or we'll give them a . . . FREE RE-PLACEMENT CASSETTE.

And once you've solved your customer's jamming problems, he'll be able to enjoy 2 other BASF firsts. LH tar e—Low noise and High output, both together in the one tape. Or Chromium Dioxide tape for dramatically improved dynamic range and frequency response at 1% i.p.s. BASF'S BIGGEST EVER NATIONAL ADVERTISING CAMPAIGN will be telling your customers all about SM, LH and CrO<sub>2</sub>. So they'll be looking for the BASF bullseye in your store. Make it easy to find, and make yourself some jam!

Special Mechanics

Spezial Mechanik



Distributors: Sydney (Head Office): Maurice Chapman & Co. Pty. Ltd., 276 Castlereagh St. 2000. Newcastle: W. L. Redman Agencies, 11 Hall St., N.S.W. 2300. Canberra: Sonny Cohen & Sons, 20 Isa St., A.C.T. 2600. Melbourne: Maurice Chapman & Co. Pty. Ltd., 146-150 Burwood Rd., Hawthorn, Vic. 3122. Brisbane: Chandlers Pty. Ltd., 399 Montague Rd., West End, Qld. 4101. Adelaide: Neil Muller Pty. Ltd., 399 Montague Rd., West End, Qld. 4101. Adelaide: Neil Muller Pty. Ltd., 8 Arthur St., Unley, S.A. 5061. Perth: Anderson-Tedco, 11-13B Belmont Ave., Belmont, W.A. 6104. Launceston: P. & M. Distributors, 87A Brisbane St., Tas. 7250. Darwin: Pfitzners Music House, Smith St., N.T. 5790.





# **HOW TO TEST-DRIVE THE NEW**

You will need your favourite stereo recordings and a chair you can easily move around the room.

Start playing your music through the Stage 7's, and take up a position normal for stereophonic listening, i.e. the same distance from both your speakers, the familiar 'triangle' urrangement.

Now move your chair back, and to the side. Sit for a moment, then move across to the other side. Work backwards to the corners of the room.

Notice how the stereophonic effect never varies. There are no

points where the high frequencies blur or fade.

Blurring and fading is something you may have noticed on your speaker system if you move too far from the triangle. But that's because your speaker system doesn't have wide-focus acoustic lenses. Coral does.


Snick the grille off the speaker enclosure. Those metal whirligigs are the acoustic lenses. They make a narrow cone of high frequency soundwaves, fan out, to reach all points in the room. Consequently, you can sit anywhere in the room and hear every detail of stereophony, and even quadrophony, as it was meant to sound.

To help you hear every detail, the Stage 7 has a range from 25-20,000 Hz.

The 12" woofer has a hollowformed cone made of specially sensitive chemical fibre pulp, mounted on a walnut baffle, flat on both sides, to give you clear, undistorted bass, free of acoustic bounce.

There's a 5" mid-range speaker, a  $3\frac{1}{2}$ " tweeter and a 2" supertweeter, each fitted with an acoustic lens.

You'll notice we've polished up



# **CORAL STAGE 7 SPEAKERS.**

the baffle and set the high frequency speakers in a toning fabric panel.

Ever wondered what was behind the grille of your present speaker system?

It could be unfinished wood, ugly screws and even bits of insulation sticking out round the speakers.

It doesn't show. And so it doesn't matter.


But it matters to Coral. It's a point of honour to finish the whole speaker system like a piece of fine furniture: not stop short.

And this applies to all the speaker

systems in the Coral range, right down to bookcase systems, whether you can physically remove the grille or not.

One word of warning, during your test drive. Please don't try to spin the acoustic lenses. They're fixed. It's just the music that goes round and around.

Sole Australian Distributors: General Accessories 153 Sturt St. South Melbourne, Vic. 443 Concord Rd. Rhodes, N.S.W. 81-97 Flinders St. Adelaide, S.A. 50-54 Lt Edward St. Brisbane, Q'ld. 46 Milligan St. Perth, W.A. Cnr Ingham Rd. & Echlin St. Townsville, Q'ld. & Homecrafts, 199 Collins St. Hobart, Tas.



CORAL 🕑

# Its every word is crystal clear.



You won't miss a word with this fully solid state Acitron SSB025 transceiver. The crystal stability combined with the special 'noise blanker' ensures maximum clarity at all times.

It operates in the frequency range of 2-12 MHz and is ideal for long range communications. Operation is simplicity itself.

The transceiver is particularly compact and light but it's tough too. Takes any amount of handling whether in mobile, portable or fixed station use.

The Acitron SSB025 is designed and made by ACI Electronics in Australia to RB209 and fully backed by service. Like to know more? Then mail this coupon for a technical brochure.

	Name:
(	Company position:
(	Company name:
	Address:

ACE2780FP/R

# **The Payneco Field Plotter**

The simple unit solves field problems that are difficult or even impossible by conventional mathematical methods.

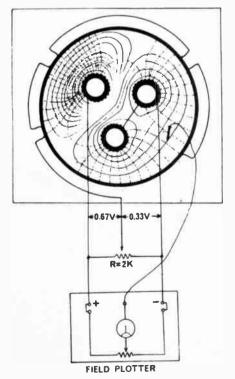
A SIMPLE, inexpensive instrument available from Ronald J. T. Payne Pty Ltd uses the resistance analog technique to solve field problems in electrostatics, magnetics, mechanics, thermodynamics, hydraulics and earth sciences.

The solutions for many important field problems in these disciplines are normally obtained by the application of equations due to Laplace and Poisson. However when boundary conditions become complex such mathematical solutions may well become impossible.


A well known alternative to mathematical methods is the use of an electrolytic tank as a three dimensional analog to plot the fields. Often, however, a three dimensional analog is not really necessary and a two dimensional analog will suffice. Such a two dimensional analog may be constructed using the Payenco field plotter.

The method is to paint conducting electrodes onto resistive Teledeltos paper with special silver paint to represent the boundaries of the real


Typical setup to plot the fields in a three core shielded cable.



system. These electrodes are then energized via leads from the instrument and the lines of equipotential plotted by means of a special probe. From this plot the required parameter may be calculated by means of a simple formula. The instrument is well made and offers an inexpensive means of solving field problems. It would be of especial value in schools and universities as well as design laboratories.



The Payneco field plotter in use.



The interior of the plotter, which is essentially a bridge and excitation power supply.

# MARANTZ AMPLIFIER MODEL 1120



Top line US amplifier has three year guarantee.

THE first Marantz amplifier was manufactured in the USA in 1953. Subsequently, the company has built-up an enviable reputation for top quality equipment with a special emphasis on finish and durability.

In mid-1971 the company entered a new market with a line of low to moderate priced amplifiers and tuners all of which were manufactured in Japan. Careful attention to quality and quality control ensured that Marantz image as manufacturers of the finest and costliest equipment did not suffer unduly — if at all.

Nowadays, Marantz manufacture only their top-line products in the USA. The model 1120 amplifier reviewed here is the smallest of this range so produced.

The unit arrived adequately packed in expanded polystyrene. Once unpacked the first unique feature to catch our eye was a rigid plastic overlay protecting the front panel. In fact, the overlay is so designed that it can be left permanently in place without affecting the operation of the amplifier controls.

The front panel is of anodized aluminium with a very pale gold colouring overprinted with black lettering. Layout of this panel is completely symmetrical arrangement about the vertical centre line. The front panel controls are arranged in two rows with an exception at each end. The left hand end of the panel has four sockets mounted vertically in line: the top two are tip and sleeve sockets for microphone inputs; the second two are tip and sleeve sockets for a tape recorder, (in and out respectively). A large selector knob adjacent to the microphone sockets has six positions for microphone, phono, tape 1, tape 2, tuner and 'auxiliary'. Directly below the selector knob are four push buttons for tape 1 monitor, tape 2 monitor, mono in left channel and mono in right channel.

The centre of the front panel has five slide controls, four mounted vertically side by side, and one horizontally under the four vertical ones. Each potentiometer has a small indexing notch at the centre. The two left hand vertical potentiometers are for left and right channel bass boost and cut. Similarly, the two right hand ones are for treble boost and cut. The horizontal slide at the bottom is the balance control.

Next in line to the slide controls is the volume control, with four push buttons below it; these are for low



filter, high filter, audio muting (-20dB) and loudness control. Down on the right hand side there are two push buttons for speaker system 1 and speaker system 2 select, a ring tip and sleeve socket for headphones, and a power on/off push button. A small blue recessed bezel lamp is centrally located above the slide potentiometers to indicate when the power is on.

All input and output sockets are closely grouped together on the back panel, so close in fact that a number of our patch cords would not fit above one another in adjacent sockets. The intending user would need to be careful that he selected small RCA plugs and not the moulded type generally seen on commercially available patch cords.

Inputs and outputs are phono, tape 1 in and out, tape 2 in and out, tuner, auxiliary, preamplifier out, main amplifier in and scope out. In addition, two combination record playback DIN plugs are provided for tape 1 and tape 2. Speaker outputs are via two sets of four spring loaded terminals mounted directly below the heatsink fins.

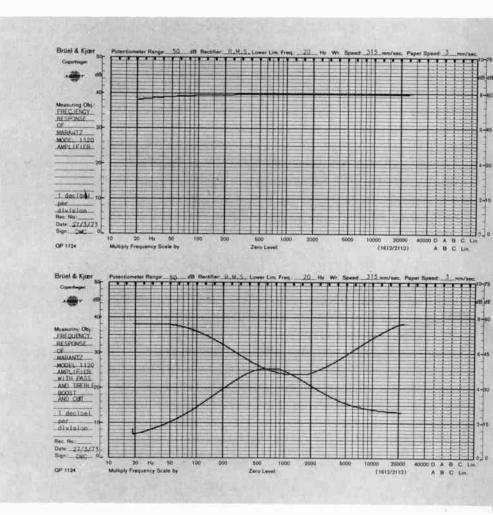
The left hand side of the back panel has three two-pin power outlets, one unswitched. A three amp power fuse is located directly below the outlets. The unit tested was designed for flush mounting in a panel, but the amplifier can be supplied with an oiled walnut veneered timber enclosure if required.


The internal layout is very interesting: firstly because the components only take up about 20 percent of the total volume of the enclosure, and secondly (the most interesting feature) because printed circuit boards are used virtually exclusively to replace wiring harnesses.

All sockets, switches and potentiometers are soldered directly on to the printed circuit boards. The main power amplifier board is awkwardly positioned behind two large capacitors. It was impossible to do tests on it with the board in-situ. However by undoing six screws, the heatsink complete with the power board may be easily lifted out and re-connected to the amplifier for testing. All other boards had adequate access for test probes. The power

#### MEASURED PERFORMANCE OF MARANTZ MODEL 1120 SERIAL NO. 1728

Power Output Frequency Response:	60watts			
(Tone controls flat position)	20Hz to 20kHz $^{+\frac{1}{2}}_{-2}$ dB			
Channel Separation	100Hz 60dB	1kHz 43dB	10kHz 26dB	
Hum and Noise				
(With respect to rated power):	dB Lin.	db 'A'		
Auxiliary Input:	77dB	90dB		
Phono Input:	64dB	74dB		
Total Harmonic Distortion	100Hz	1kHz	6.3kHz	
(At rated output:)	0.15%	0.15%	0.3%	
Tone Controls:				
Bass:	14dB boost at 50Hz			
	15dB cut at 50Hz			
Treble:	10dB boost at 10kHz			
	11dB cut a	at 10kHz		
Loudness Control:	7dB boost	at 50Hz		
	6dB boost at 10kHz			
Highpass Filter:	5dB cut at 50Hz			
Lowpass Filter:	4dB cut at 10kHz			
Dimensions:	39cm. wid	e by 14cm.	high by	
	33.6cm de	ep.		
Weight:	12.2 kg.			
Recommended selling price	\$569.00			






AR-7

#### a new standard of excellence in a speaker of small size

The AR-7 is the smallest speaker system Acoustic Research has ever designed. It is purposely small.


Recognizing the space demands imposed by four channel stereo music systems, AR decided to develop a small speaker to permit installation in areas where our larger speakers are not appropriate. At the same time, this speaker must offer the extended range usually associated with speakers of much larger dimensions.

That the AR-7 has achieved both design objectives is clearly evident.




The size  $(9\frac{3}{2} \times 15\frac{3}{2} \times 6\frac{1}{2})$  is such that 4 AR-7's occupy less cubic volume than a single AR-3a.

The accuracy of the sound is such that we show these power response curves and guarantee each AR-7 speaker to match the curves within  $\pm$  2dB. Such accurate, full frequency range performance from an enclosure of this size did not come easily. It required years of development and state-of-the-art technology.







The woofer of the AR-7 uses such advanced design and manufacturing techniques that its low frequency response extends substantially below that of competitive speakers of far greater size.

The tweeter cf the AR-7 is similar to the tweeter used in the highly acclaimed AR-6. It produces smooth, wide dispersion sound. Both the woofer and the tweeter use high temperature voice coils, permitting higher power handling capability.


Though the AR-7 was designed primarily with four channel stereo installations in mind, its accurate wide frequency response makes it a wise choice for high quality two channel stereo systems.

AR-7, priced at \$189 a pair\*. Compare the superb sound of the modestly priced AR-7, AR 4xa and the AR-6. Even to the most critical ear, the difference is subtle.

\*Recommended retail price

W1396

#### MARANTZ AMPLIFIER MODEL 1120

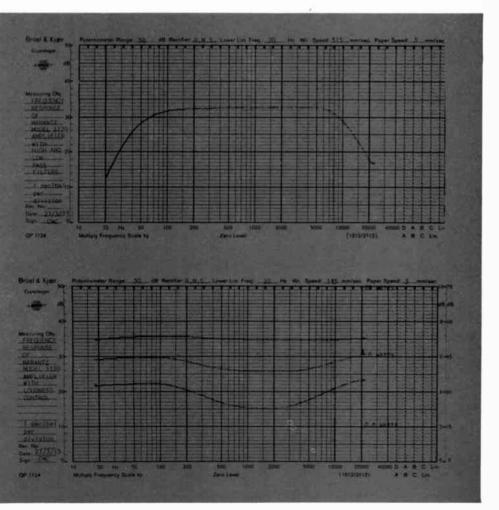


supply board was inadequately supported at the rear end and with pressure applied, could be shorted out against the casing of the mains transformer. The only protection was the wiring harness from the transformer to the board which was pushed down between the board and the transformer.

It was intriguing to note the numerous brands of components used

in this amplifier. Most of the capacitors were of European origin – the electrolytic capacitors, for instance, were mostly Austrian.

No doubt Marantz has selected the best, rather than the most economical components for each function. Such a policy would in any case be almost essential because of the three year warranty given on each Marantz amplifier.



#### ELECTRONICS TODAY INTERNATIONAL - SEPTEMBER 1973

#### LABORATORY TESTING

During the laboratory tests the amplifier protection circuits came into operation when the unit was driven continuously at 60 watts with a sine-wave input; demonstrating the unit's excellent protection against overheating.

Total harmonic distortion was quite good being 0.15% at 60 watts (at 1kHz), rising to 0.2% at 75 watts (at 1kHz). Harmonic distortion increased slightly with an increase in frequency, being 0.3% at 6.3kHz.

Frequency response, with the tone controls at the indexed flat position, showed a 2dB roll off at the bass end (see spectrogram). This could be corrected by moving the tone controls off the zero position — enabling a frequency response within  $\pm 1$ dB to be obtained.

The equivalent noise, claimed by Marantz to be 140dB, has us puzzled. The best we could obtain was a still adequate measurement of 90dB ('A' weighted). All other parameters were close on specification.

The instruction handbook included unpacking and wiring details, operation, technical specification. block wiring diagram with two pages of circuit description, response curves and warranty information. The warranty basically covers the amplifier against normal operating defects for a period of three years. A panel mounting template and a wiring diagram with all of the part numbers shown was also included. The wiring diagram showed the preamplifier circuitry on one side and the power amplifier and power supply circuitry on the other side.

The Marantz 1120 amplifier has the excellent performance and attention to detail typical of previous models made by this company.

It is this attention to detail and quality that enables Marantz to provide the all but unique three-year warranty.

# **KLIPSCHORNS**

#### From the review by ELECTRONICS TODAY Magazine.

Klipschorns are for serious audiophiles.

#### THE SOUND PRODUCED IS MOST CERTAINLY ONE OF THE CLEANEST WE HAVE HEARD TO DATE.

and there is a distinct advantage in the smaller cone excursions of the bass unit in reducing distortion.

#### From the review by 'HIGH FIDELITY' Magazine.

Our tests were run on the Klipschorn and Cornwall individually, and then on a pair of Klipschorns with a Cornwall serving as a "centre", or AB, channel. The big corner job, (Klipschorn), to begin with, is a most impressive-sounding speaker.

#### THE BASS EXTENDED SMOOTHLY TO WELL BELOW 30 CYCLES.

At lower amplifier power levels (perfectly feasible with this speaker because of its very high efficiency), the bass response actually went below 20 cps.

#### THE MIDRANGE AND HIGHS WERE EXCEPTIONALLY CLEAN AND SMOOTH, AND EXTENDED TO BEYOND AUDIBILITY.

Virtually no directive effects, even at frequencies as high as 10 kc, could be discerned, and the full output of the speaker could be heard anywhere in a very large room.

#### RESPONSE TO TRANSIENTS, SUCH AS BRIEF INTENSE SOUNDS, WAS EXCELLENT.

The sound of this system, reproducing music as well as voice, was natural, unstrained, and well balanced. They are, of course, robust enough to withstand high amplifier power as well, and show no signs of strain at output levels that rattle windows and shake doors.

INDEED ONE GETS THE FEELING THAT EITHER OF THESE SYSTEMS IS UTTERLY DEPENDABLE, AND WILL TAKE IN STRIDE WHATEVER SIGNAL IT RECEIVES FROM AN AMPLIFIER WHETHER THE AMPLIFIER IS SPOON-FEEDING IT WITH PIANISSIMOS OR HURLING THE SOUND OF THUNDERBOLTS.

You are invited to a Personal Demonstration in our new Listening Room. Phone 939 1833 for details. Brochure & Dealer List, write:

AURIEMA (AUSTRALASIA) PTY. LTD. P.O. Box 604, BROOKVALE, N.S.W. 2100

# SELSOUND HIFFI

The specialists in stereo and four-channel hi-fi systems. For discriminating and budget minded buyers, we offer four special hi-fi show specials.

OPENING SHORTLY IN PARRAMATTA, N.S.W.



Dual 1214 or belt drive turntable fitted with Shure M44Mb magnetic cartridge.

J.V.C. Nivico VN300 amplifier 15 watts R.M.S. per channel.

Sonics three-way four speaker system with  $12^{\prime\prime}$ ,  $6\frac{1}{2}^{\prime\prime}$ ,  $3\frac{1}{2}^{\prime\prime}$ .

Complete system: \$435



Four-channel belt drive turntable.

J.V.C. Nivico 100 watt four-channel amp.

Three-way four speaker system  $10^{\prime\prime}$ ,  $6\frac{1}{2}^{\prime\prime}$ ,  $2 \times 3\frac{1}{2}^{\prime\prime}$ .

Three-way three speaker system fitted with 8'', 5%'', 3%''.

Four channel complete system \$625.

Dual 1214 or belt drive turntable fitted with magnetic cartridge.

J.V.C. Nivico VN300 amplifier 15 watts R.M.S. per channel.

Sonics three-way speaker system - 8", 5½", 3¼".

Complete System: \$335



Dual 1216 or J.V.C. Nivico belt drive turntable fitted with Shure M91 ED magnetic cartridge. J.V.C. Nivico VN700 amplifier 35

watts R.M.S. per channel featuring built-in sea control system, dual facilities for tape monitoring and dubbing.

Sonics 70 watt three-way four speaker system featuring 10", 61/2", 3", dome tweeter with eight-way attenuator control. Complete system: \$695.



# Phone: 522-6747 anytime

# - The effects

This report was specially written for ETI by nuclear geochemist Dr. John Kleeman B.Sc., Ph.D.



FALLOUT is the air-borne debris produced by nuclear explosions. The amount depends on the type of bomb, the power or "yield" of the explosion and its distance from the ground. Explosions are caused by fission or fusion reactions.

Fission bombs (also called A-bombs) use the rapid chain reaction of fission of super critical masses uranium-235 or plutonium-239. Each fissioning atom splits into two parts of unequal mass (called fission products), and produces an average of two neutrons which in turn induce fission of two more atoms of uranium 235 or plutonium 239.

There is also an enormous amount of energy. About fifty percent of this energy yield is in blast effects, thirty five percent is heat and light, and fifteen percent as prompt radiation, including neutrons. These neutrons can activate ordinary material, dust, soil, air into radioactive nuclides. The amount of soil activated depends on the proximity of the explosion to the ground. After a few seconds, the explosion is a fireball of hot vapours containing fission products. If the prompt radiation has produced radionuclides these will also be included, and if the fireball touches the ground, vaporized soil will be caught up.

Fusion devices (also called H-bombs, or thermonuclear explosions) use the fusion of two small nucleii (tritium or deuterium) to produce a bigger nucleus plus one or two neutrons, prompt radiation, and extremely large amounts of energy. These are much more powerful bombs. The fusion reaction requires temperatures around several million degrees; this is supplied by a fission bomb triggering device. The yield of the bomb can be increased by surrounding it with uranium-238, as the neutrons produced by the fusion reaction are energetic enough to cause fission of

Explosion is that of a 'small' atomic device - similar to that used to devastate Hiroshima.

An explosion of this magnitude is required to detonate the large hydrogen weapons that France is attempting to develop. this uranium isotope. This is a "high vield device". The fireball of a fusion explosion will contain the fission products of the triggering bomb, and also any activated dust from the atmosphere. Since the triggering device is usually a small fission bomb, thermonuclear explosions can be relatively "clean", with quite small quantities of radioactive debris. However, if it is a high vield device, with uranium 238 casing, the fireball will contain a very large quantity of products, fission and contain vaporized soil and dust if it touches the ground. Part of this extra burden may be newly formed radionuclides if the explosion was low enough for the prompt neutrons to bombard soil. A large thermonuclear detonation can vaporize up to 20 000 tons of soil or sand

The radioactive debris in the fireball will eventually come back to the ground. This is fallout. The fireball may have a large, or relatively small burden of radioactive material, depending on the type and size of bomb, and how close the explosion is to the ground.

All of these factors, and the weather, will determine how the fallout is distributed.

#### **OISTRIBUTION OF FALLOUT**

Nuclear explosions, with yield less than 100 kilotons, form fireballs which reach altitudes of 11 kilometres or less, and thus do not leave the troposphere. The products of megaton and multimegaton detonations will reach 20 to 30 kilometres altitude, penetrating well into the stratosphere. Fallout will occur in three zones (i) local, (ii) intermediate, (iii) world wide.

Local fallout is fallout in the vicinity of the explosion, say a few hundred kilometres. The larger particles will be responsible for this type of fallout, and the amount will depend on how much soil is caught up in the fireball. Fission products and other radionuclides will condense on any larger particles present. For surface explosions, up to 80% of all radioactive debris will fall as local fallout. Depending on the size of the bomb, the remainder will go into the

Official French government photograph teken at Mururoa atoll.

troposphere or stratosphere.

Detonations made at an altitude such that the fireball does not touch the around will deposit 20% or less of their debris as local fallout. If this falls within a few days it will be extremely dangerous as a short term radiation hazard. It will include a large proportion of short ived isotopes. The gamma radiation dose can be high enough to induce radiation sicknesses or death. Beta emissions from dust particles on the skin will cause radiation burns, Food and water supplies will become unusable for a time. In a nuclear attack, fallout within 200 kilometres of the detonation, and falling within a day or so, will cause up to four times as many casualties as the blast.

Fine particles of radioactive debris remaining in the troposphere will be deposited within two months under average meteorological conditions. Within this time it will have travelled thousands of kilometres, and may have circled the earth. This fallout will usually be confined to a zone 40° latitude wide. Being fine material, this debris will take several days to commence falling out. By this time many of the short-lived isotopes will have decayed away, so that an immediate threat to life will be unlikely. Isotopes of importance will be strontium 89 and 90, cesium 137, iodine 131 from fission products, 239 from activated plutonium uranium 238, and carbon 14 from activated nitrogen. If prompt neutrons have bombarded soil, calcium 45 and iron 55 and 59 will also be present. Any effects from exposure to these isotopes will be in the long term.

Radioactive material stabilizing initially in the stratosphere will take six to twelve months to precipitate, by which time it will have been distributed world wide, though not evenly. Only plutonium 239, cesium 137, strontium 90 and carbon 14 will remain. The actual dose from these isotopes is small.

#### HOW FALLOUT IRRADIATES HUMANS

Radioactive debris will affect humans by internal and external exposure. External exposure comes from active particles in the air, on foliage and in soil. (That is external to the body). Gamma ray emissions are the most important here because beta- and alpha-particles are of very limited gramma radiation range. The background is measured using Geiger-Muller tubes, proportional counters, scintillometers or ionization chambers. As there is a natural radiation background, steps must be to distinguish normal taken background from additions by fallout. Outside local fallout zones, external radiation is not likely to be very significant; internal radiation is much more important.

Some fallout is taken up by the body, where it irradiates from within. This is potentially more important for long term effects. One route of entry is by breathing dust containing radioactive particles. This can be monitored by filtering large volumes of air and measuring its activity.

A more important route is via food and water. lodine 131 has an eight-dav half life. By the time most foods have been processed and marketed, there is not much left, but fresh milk is an effective agent. Cows eat grass over large areas and pick up surface precipitated contamination from concentrate debris. Thev also strontium 89 and 90 and cesium 137, so that monitoring fresh milk is one of the most effective ways of collecting data on the intake of these isotopes. Strontium 89 and 90 will also be present in many other foodstuffs. Much of the isotope 89 will decay before consumption, but awav strontium 90 has a very long half life, and persists. Once in the body, strontium is fixed in bones, and iodine in the thyroid, but cesium is not particularly specific and does not remain long in the body. Plutonium is guite insoluble and does not appear to be taken into humans in noticeable quantities. Carbon 14 will take its place with normal carbon in our bodies, but will also become part of actual genetic material, a reason for special concern.

#### FALLOUT AND THE NATURAL RADIATION ENVIRONMENT

Apart from accidents. ог miscalculations, massive local fallout is not a consideration in respect of bomb tests. Fallout from atmospheric testing from 1945 to 1962 has been recorded, with various degrees of accuracy. We know fairly well how much radiation populations have received, but very little is known about the effects of this exposure. One difficulty is that there is a natural radiation environment. World wide fallout adds to this background, and in some ways cannot be distinguished from it.

In one year the average person receives 125 units (millirems) of radiation. This is made up of 50 units the cosmic radiation, with of remainder from terrestrial sources. External radiation comes from naturally occurring uranium 238, thorium 232, radium 226, potassium 40, and some of their products including the gas radon 222. These isotopes occur in rocks, granites having more than double the amount found common sediments, such as in sandstone, and hence there are wide variations in natural radiation from place to place. Cosmic radiation intensity increases noticeably with altitude. A total contribution of 25 units of radiation is normally added by isotopes within the body. Potassium 40 is the major source, with minor contributions from radium 226 and 228, radon 222 and carbon 14. Medical X-rays may add up to 100 units.

Intermediate and world wide fallout will add to this background by enhancing external and internal radiation. Is the addition significant? In 1958, after a very extensive series of multi-megaton bombs by three nations, the external background from terrestrial sources was observed to rise by 20%. That is, by 10 units, much less than the difference in natural background between various population centres in Australia.

internal radiation Additions to background are almost entirely from strontium 89 and 90, iodine 131, cesium 137 and carbon 14. While other isotopes are included in fallout, they do not readily become part of our food chain, and hence do not enter the body. The doses of radiation these sources have been from calculated for 1955-1958, a period of very heavy bomb tests. Strontium 89 and 90 are fixed by the body in bones, as strontium can take the place of some calcium. Growing children are at a greater risk because they are forming new bone. A one year old child in 1955-1958 would have received 30 units (millirem) of radiation to his bones in the next year, reducing to eight units a year, and stabilizing to two to five units thereafter. lodine 131 concentrates in the thyroid. During periods of heavy atmospheric testing additional doses to the thyroid were calculated at 40 or more units per year. Iodine 131 decays relatively quickly, and this exposure will cease soon after testing stops. New carbon 14 has added about one unit per year to natural background. These are all maximum values, reflecting over a decade (1945-1962) of hundreds of atmospheric explosions, many of them multimegaton high yield devices. Ten years have passed since that time.

It is true to say that nuclear weapons testing has permanently added five to 10 percent to our natural radiation background. Every new test adds more, but more important, adds a burst of thyroid seeking iodine 131 and bone seeking strontium 89 and 90. Children are most vulnerable.

#### BIOLOGICAL EFFECTS OF FALLOUT

Is there a real danger to humans? Large doses of radiation can cause death within days or hours. In a large scale nuclear disaster, local fallout may kill three or four times more people than detonation effects. Fatal doses could be received in an hour or so of

# Now you can choose between STEREO and QUAD **AFTER** you buy instead of before.

#### The Harman/Kardon 75+ amplifier ... Great for STEREO now! Great for 4-Channel later!

The 75+ is a multichannel receiver. Which means that it plays stereo, "enhanced stereo" (stereo records through four channels), matrixed quad and discrete quad. (It plays discrete quad tapes and cartridges now, and will be easily adapted to play discrete records if and when they arrive later on.)

Of course, a lot of other quad receivers will play stereo too. But how well?

When you switch them to stereo, you literally disconnect the two back channels and the amplifiers that power them. So if a receiver was 60 watts in four-channel, it becomes a thread-bare 30 in two. Or something considerably less than full-powered stereo.

The 75+, on the other hand, has a unique bridging circuit that combines the power from four channels into two. From 18 watts RMS per channel in quad, it more than doubles to 45 watts RMS per channel in stereo. So it's not only full-powered, but sounds as good as the best stereo receiver available.


(In fact, it's practically indistinguishable from the stereo receiver many regard as the best available — the H/K 930. Circuitry is almost identical.

So if you are interested in the best, most technologically advanced quad receiver around, you can buy a Harman/Kardon 75+.

If you'd rather stick to stereo, you can buy the same thing.

In all, we have four new multichannel receivers. For complete details on them, write Jervis Australia Pty. Limited, P.O. Box 6, Brookvale, 2100.

#### harman/kardon the music company



## NUCLEAR FALLOUT

exposure to radioactive debris less than a day or so old.

Such exposures are most unlikely to result from bomb tests, as steps are taken to minimise local fallout, and populations are excluded from the danger zone. In general we need only consider the doses from intermediate and world-wide fallout. It has been shown above that the doses of radiation are relatively small, although during heavy testing children may receive almost as much again as the natural background for periods up to one year. In the long term everyone gets 5-10 percent more background radiation. It is a matter for debate whether such levels will cause harmful effects.

These levels of extra radiation are clearly insufficient to cause death in the short term.

Possible additional risks are mainly bone cancer, leukemia and other blood disorders from radioactive strontium in bones; cancer of the thyroid from iodine irradiation; general cancers from increased overall background; increased genetic defects from increased xposure to the reproductive system.

There are two schools of thought regarding the potential dangers: some believe that a distinct amount of threshold of radiation must be exceeded to produce these effects. Others maintain that there is *no* threshold, that any increased radiation exposure is potentially harmful.

The problem is a difficult one. Current evidence seems to suggest that there is no threshold. This then suggests that some proportion of cancers, leukemias, genetic defects are precipitated by the natural radiation environment, and the number of cases will be increased by any additional exposure to radiation. However, given the fallout doses mentioned above, this increase will be a small percentage, and it will be well nigh impossible to distinguish the cause in individual cases. Only careful statistical studies will be able to confirm that there has been an increase in the number of these disorders in whole population.

Society must decide whether weapons testing is worth the price of even a small number of premature deaths. I find the price too high.

SCOPE soldering irons

Buy a SCOPE and join the club of satisfied USERS-you need not keep it a secret, others don't. That's why SCOPE IS KNOWN AT ÁLL THE BEST PLACES - in the tool kit, on the bench, in the boot, on the kitchen table, in the garage, on the service truck, in the engine room, even on the roof ... Wherever SCOPE goes it gives you the best service - and a host of satisfied users will agree it is the QUICKEST, the EASIEST, the SAFEST THE BEST OF ALL SOLDERING IRONS.

#### ECONOMICAL

Consumes current only whilst in use. Scope performs all the functions of other irons from 40 to 150 Watts. (Miniscope--up to 75 Watts).

#### FAST

Fast heating due to the unique replaceable carbon element. Only 5 to 6 seconds' initial heating up time from cold, then practically instantaneous.

#### VERSATILE

Copes with all soldering jobs — from miniature components to large solder lugs. Temperature control at your finger tips. Heat only when, where and as much as needed.

#### SAFE

Low voltage operation. Scope irons operate from 2.5V to 6V.

For your complete protection and the satisfactory operation of your Scope iron, demand and use THE APPROVED SCOPE **natronic** 

TRANSFORMER which incorporates a specially designed ELECTRO-STATIC SHIELD.



\*Approved by electricity authorities APP. No. N/360/6894-5

#### CONVENIENT

Ideal for those almost inaccessible spots. No burning of adjacent insulation.

LIGHT WEIGHT Scope De Luxe weighs only 3½ ozs. Miniscope 1¾ ozs.

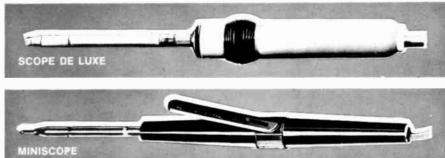


All irons are supplied complete with a spare tip and two elements and suitably packed for presentation as a gift.

#### SPARE PARTS No expensive resistance

wire heating elements to replace. Maintenance without special tools. Spare tips, carbon elements and other parts readily available from your Scope Distributor. Scope products are available from all major electrical wholesalers and Hardware Stores throughout Australia and from H. W. Clarke, Wellington and Auckland, New Zealand.

#### SCOPE MEANS A LIFETIME OF SATISFACTION



## **IRH Components Pty. Limited**

THE CRESCENT, KINGSGROVE, N.S.W. 2208. PHONE: 50-0111 74 RAGLAN ST., PRESTON, VIC. 3072. PHONE: 44-5021

Interstate Agents HOB. TAS. 342811 LAUN. TAS. 22844 PERTH W.A. 82271 ADEL. S.A. 231971 BRIS. QLD. 211933 New Zealand H. W. CLARKE (N.Z.) LTD.

Please Post free SCOPE literature	
NAME	• •••••• [
ADDRESS	
CITY POSTCODE	

# Select Sansui stereo amplifiers for... Superior design Superbengineering Sparkling performance



When you're considering the purchase of a complete new stereo system, the control amplifier is the key to the whole program. So it's worthy of detailed analysis.

There are six audibly superior control amplifiers in . from the Sansui range . 30 watts RMS to 100 watts RMS. All feature all-silicon transistor design - and distortion is considerably less with Sansui control amplifiers, as output stages are semi-complementary Darlington designs without input or output transformers. Transformers have always caused some distortion problems in amplifier design - but not with Sansui!

The startling difference you will notice with any Sansui stereo amplifier is the *tonal* 

MODEL	POWER RATING
	at 8 ohms.
AU-101	30 watts RMS
AU-505	50 watts RMS
AU-555A	50 watts RMS
AU-666	70 watts RMS
AU-888	90 watts RMS
AU-999	100 watts RMS

quality and the obvious dynamic range. In every price bracket your new Sansui amplifier sounds like a much more expensive unit. These are not idle words. In the review of the least expensive Sansui amplifier, the AU-101, a leading Australian journal said . . . ... few amplifiers, regardless of price, give an overall test result as good as this". Another review said . ... better than most other amplifiers at twice the price". With those comments made about the AU-101 (recommended price \$149) can you imagine how effective the other models in the Sansui range are? With more power and, let's face it, higher price tags?

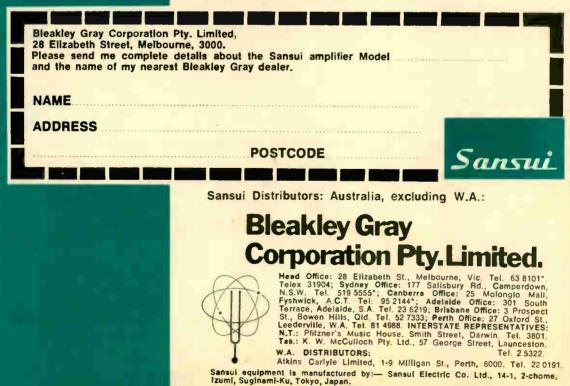
Let's look at the complete Sansui stereo amplifier range:



FREQUENCY RESPONSE REC. PRICE

20-60,000 Hz. ± 2 dB.	\$149
20-60,000 Hz. ± 2 dB.	\$199
20-40,000 Hz. $\pm$ 1 dB.	\$237
10-40,000 Hz. ± 1 dB.	\$325
10-70,000 Hz. ± 1 dB.	\$403
5-100,000 Hz. ± 1 dB.	\$460

IMPORTANT: All prices are recommended prices only. The actual cost can well be less — as trade-in valuations can make a world of difference. See your Bleakley Gray franchised dealer!



# INTERESTED INNUSICAND HI-FI? then buy yourself a copy of

EAR FOR MUSIC

## Australia's great new musical monthly.

48 BIG glossy pages of records and hi-fi stereo reviews PLUS exclusive interviews and stories on pop, classical, rock and jazz.

EAR FOR MUSIC IS ON YOUR NEWS STAND NOW! ONLY 60c.

# Convoy Technocente presents THE CHALLENGER The first cassette deck to

The first cassette deck to challenge Hi-Fi semi professional reel tape decks. With TDK-Ed (extra dynamic, magnetite), tape/ frequency response is below 30Hz and above 16,000 Hz. Signal to noise better than 58dB with dolby and negligible wow and flutter.

Now you can translate your library of records and reel tapes to handy cassettes, up to one hour continuous play.

The first with

less than 0.07% wow and flutter.

Convoy Technocentre has 6 TEAC decks

to choose including the famous A21 professional type

cassette deck enclusive to the Technocentre.

#### ONLY THE TECHNOCENTRE EXPERTS CAN ADJUST YOUR DECK TO THE TAPE YOU USE AND MATCH IT. THIS WORK IS A FREE SERVICE FOR TECHNOCENTRE CUSTOMERS.

In 1969 the Technocentre was the first to introduce the TEAC A20 Cassette deck — and say, "here is reel-to-reel sound from a cassette at \$200" — years ahead of all other Hi-Fi suppliers. We are saying it again now with the TEAC CHALLENGER using TDK-ED cassettes. Professional quality sound from Cassettes!

Hear an AB test at the Technocentre, you cannot tell which is source for sure.

You will find the greatest collection of quality sound equipment at the Technocentre, but at prices which are really remarkable for their value, starting from as low as \$300.00 for a complete system.

## THE TECHNOCENTRE IS OPEN THURSDAY NIGHT AND ALL DAY SATURDAY FREE PARKING TRADE-INS-TERMS

Corner Plunkett & Maclean Streets, Woolloomooloo, Sydney, Phone: 357 2444

We didn't name our company Hy-Q for nothing! Our name is self evident to electronic engineers ... of course it means high quality too, and that's what we at Hy-Q Electronics offer.

 $\bigcirc$ 

Backed by a continuous research and development program, we are now the largest manufacturers in the Southern Hemisphere of low and high frequency crystal units encapsulated in glass, solder seal and cold-weld holders. Our range of products includes both discrete component crystal filters and monolithic crystal filters for most communication applications.


Hv-C

Oscillators with output frequencies from 0.1 Hz through to 250 MHz are available from our standard range. We offer applications engineering advice on any of the above products. You name it... we've got it.

P.O. Box 256 Frankston Victoria, 3199 Australia. Phone: 783 9611 Telex: 31630 Cables:HYQUE Melbourne P.O. Box 29, Pasir Panjang Singapore, 5 Cables: HYQUESING Telex: RS21427

Electronics

67



#### **HOW IT WORKS**

The input signals are attenuated as required by RVI-RV4 before being summed by amplifier 1C1. The gain of ICI is determined by the value of the resistor in series with each input. The value of this resistor must be at least five times the value of the input potentiometer otherwise input impedance will change with variations in the potentiometer setting.

For dynamic or electret microphones (250 or 600 ohm) a 1 k potentiometer and a 22 k series resistor will provide full output with an input of 2 millivolts. For guitar inputs a 47 k potentiometer and a 220 k series resistor will provide full output with 20 millivolts input and an input impedance of 47 k.

Amplifier 1C1 is followed by conventional tone controls and a further amplifier 1C2 in which RV7 alters the gain and hence is used as the master volume control. This stage is configured as a positive, or in phase, amplifier in which a gain of less than one cannot be obtained. However the gain variation of 37 db will be found adequate for most purposes.

Two different power supplies are described. The first is a separate mains supply (where the unit is to be built into a separate box) which is simply a 12.6 volt CT transformer rectified to provide  $\pm 9$  volts for the ICs. The second is used where the unit is built into the 100 watt amplifier and derives its supply by resistively dividing down the power amplifier supplies.

PARTS LIST					
RRRRRRRRRRRRRRRRRRRRRRRRRRRRRRRRRRRRRR	resistor) '')See text '')and Table I ''470 k V2 Watt 5% ''2.7 k '' ''' ''1.2 k '' '''' ''3.3 k '' '''''' ''3.3 k ''''''''''''''''''''''''''''''''				
RV1 RV2 RV3 RV4 RV5	potentiometer) " ) See text ) and Table I " 250k log.				
* Tra	capacitor ) " See text " See text " See text 33 pF ceramic 0.022/UF polyester 0.022/UF " 0.22/UF " 33 pF ceramic 1/UF 25V tag tantalum 47/UF 16V electrolytic PC mount 47/UF 16V " " " integrated circuit LM301A mini- dip or T03 " LM301A mini- dip or T03 pard ETI 419 nsformer A & R 6474 or similar D4 diode EM401 or similar				
* 240 Plugs	) volt ac version only , sockets, knobs to suit individual rements.				

# MIXER PREAMPLIFIER

# Simple yet effective unit is specifically intended for use with our 100 W guitar amplifier.

OUR 100 watt guitar amplifier, ETI 413, has proven to be extraordinarily successful. A very large number have been built, and are in use in conjunction with the 8 channel master mixer for which it was specifically designed.

There has also proven to be a large demand, as evidenced by letters to kitset suppliers and to ourselves, for a simple pre-amplifier to be used with the guitar amplifier. This project describes such a preamplifier, which may be built as a separate unit, or within the 100 watt amplifier as desired. volume control, and the sensitivity and input impedance of each can be tailored to suit individual requirements. The inputs are mixed in a summing operational amplifier and the combined signal is then operated on by a common set of bass and treble controls.

to four inputs, each with separate

A master volume control is provided so that the level of the combined signal may be varied. Although specifically designed for the 100 watt amplifier, this unit is very flexible and may be used as a separate general purpose mixer/preamplifier.

The basic preamplifier may have up

C1\* EDD PROJECT 419 INPUT 1 0 R1\* Fig. 1. Circuit diagram of mixer/preamplifier. R5 470k C10 33pf 00 INPUT 2 0 łŀ C5 33pF R10 470Ω R2\* O OUTPUT IC2 IC1 R7 12k C6 0.0022µF C3 RV7 250k LOG CW INPUT 3 🗢 VOLUME C8 0.022µF H9 3.3k RV6 R3\* RV5 Ecv R6 100k LOG 100k LOG 2 7 C9 0.22µF BASS TREBLE C11 1μ**f** R8 1.8k 0.0224 INPUT 4 🗢 R4 RV4

#### CONSTRUCTION

We mounted our prototype unit within the existing 100 watt amplifier: This is a simple and neat method of housing the unit, but has a limitation in that there is only room for two sets of input channel controls — so if this arrangement is used, R3 and R4 should be omitted from the printed circuit board.

Apart from limitation of space, due to the proximity of the power transformer, mounting the unit within the main amplifier increases the possibility of hum pickup. This may be minimized by using twisted leads or shielded cables for wiring to the controls and using a single earth only for the preamplifier, namely the shield of the input cable to the main amplifier. In addition the input sockets should be of the insulated type to prevent earth loops. If the insulated types are unavailable, then standard types may be mounted on a piece of bakelite or fibreglass board. These precautions will enable a hum level of -65 dB to be obtained.

If the unit is constructed in a separate box with its own power supply a much lower hum level should be realised. In this case the resistors shown in Fig. 3 are omitted from the board and the power supply of Fig. 2 should be used. In the latter case diodes D1 - D4 are mounted on the board.

Mount the components to the PC board in accordance with the overlay applicable to the ac or dc version as required. Ensure that ICs and capacitors are correctly orientated.

Select values for the input components from Table I depending on your individual requirements. We used a 1 k microphone input and a 47 k guitar input on our prototype.

(Continued on page 70)

# $\frac{1}{1000} + \frac{1}{1000} + \frac{1$

" " 47 k	20 mV
Distortion	
at 80 watts	< 0.5%
Tone control range	
bass	± 10 dB at 100 Hz
treble	± 10 dB at 10 kHz
Master volume control range	37 dB
Hum level	of dp
referred to 100 watt output	t — 65 dB
Noise level (excluding hum)	
referred to 100 watt output	t - 75 dB

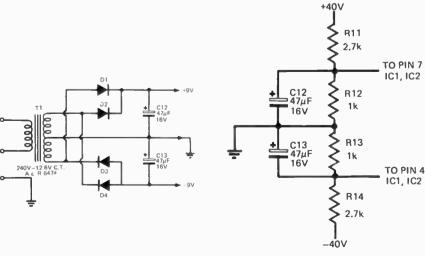


Fig. 2. Power supply for preamplifier as a separate unit.

Fig. 3. Divider network; resistors as shown are fitted to PC board if 100 watt amplifier power supply is used.



#### HEAVY DUTY HORN DRIVER UNIT

PLESSEY ROLA Pty. Ltd. has produced a high power, heavy duty speaker for incorporation into a number of sound systems, primarily public address where high acoustic output is required.

The driver unit was originally developed as part of a field public address system for the army and was designed to military specifications requiring great durability. Built with immense strength, the unit is also blast-proof.

Subsequent uses found for the system, as well as normal P.A. operations, are as a sound source and receiver in scientific investigations of the lower atmosphere and as a monitoring device for air pollution control. One, used by the University of Melbourne's Department of Physics for atmospheric investigation, was still fully operational after a free fall from 80 000 feet when a balloon burst!

Although the various components of the system can be altered, the basic speaker driver units are each able to handle up to 120 watts rms in their frequency range, with the army system being coupled to a sophisticated 200 watt amplifier.

The heart of the system is the Plessey H 120 M Driver Unit which has the following specifications: Power rating 120 watts rms

Frequency resp	oonse 250 Hz to 6000 Hz
Impedence	32 Ohms
Radiation angle	e 90° – Horn speakers
	may be combined to
	give 360° radiation
Horn Speaker	34.3 cm high
Dimensions	x 66.0 cm wide
	x 41 cm deep
Horn material	Polyester fibre
	glass reinforced
Acoustic Outp	ut 128 dB at 4ft. on
•	axis with 50 watts
	input at 1 kHz.


The H 120 M Horn Driver is a permanent magnet, twin driver, heavy duty, high power, compression unit.

The speaker driver units are adaptable to a very wide variety of amplifiers.

Enquiries should be directed to Plessey Rola Pty. Ltd., The Boulevard, Richmond, Vic.

#### **MIXER/PREAMPLIFIER**

	TABLE I			
APPLICATION	RV1	R1	C1	SENSITIVITY
Microphones (600 or 250 ohms)	1 k log	22 k	4.7µF	2 mV
Microphones or guitars (47 k)	47 k log	220 k	0.1µF	20 mV
Crystal microphones, line inputs, ceramic pickup etc	1 M log	2.2 M	0.1µF	200 mV



The preamplifier is mounted in the bottom of the existing power amplifier and the controls and input sockets on the right-hand side.

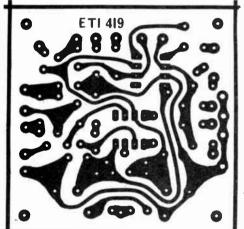
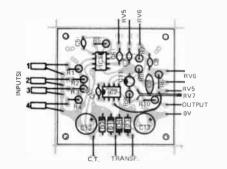
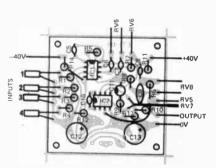


Fig. 4. PC board layout (both versions).

Fig. 5, Bottom left: Component overlay for ac powered preamplifier.

Fig. 6, Bottom right: Component overlay for preamplifier powered from 100 watt amplifier supply.





# **PRE-PAK** electronics and agencies

**HEAD OFFICE** and mail order dept 718 Parramatta Rd., Croydon, N.S.W. 2132. Ph: 797-6144

VOLLONGONG, NSW Agent. Hi-Tec Electronics 265 Princes H'way, Corimal, N.S.W. 2518. PH: 84-9034. NEWCASTLE, NSW AGENT Scientific Supply Co., 817 Hunter St., Newcastle West 2302

SOUTH AUSTRALIAN AGENT **Revolver** Electronics (mail order only) 20 Essex St., Goodwood S.A. 5034.

NTH QUEENSLAND AGENT Philtronics Cnr. Grendon and Palmer Sts., Nth Mackay, Qld. 4740. Ph: 78855 DUBBO, NSW AGENT A & R Olsen 34 Church St., Dubbo 2830. Ph: 82-2300. WEST AUSTRALIAN AGENT B.P. Electronics, 192-196

Stirling Terr., Albany, W.A. 6330. Ph: 41-3427 VICTORIAN AGENT Geo Hawthorn Electronics. 966-968 High St., Armidale, Vic. 3142. Ph: 509-0374. QUEENSLAND AGENT Proportional Systems Aust. 4 Gaythorne Rd., Gaythorne, Brisbane, Qld. 4053.

NEW TELE-FIX CALCULATOR Save dollars on T.V. repairs. This easy-to-use diagnostic calculator is a valuable aid in determining faulty valves in all makes of T.V. sets, and experts agree that 90% of T.V. problems are valve faults. Using the Tele-Fix Calculator you can now identify and replace these valves at an average cost of less than \$2 to \$3 each. Comes complete with operating instructions and reference chart. Price only \$2.00 including postage. postage.




#### NATIONAL SEMICONDUCTORS

#### New swell Designers Kit now out!

An excellent opportunity to evaluate the LM308 Operational Amplifier and LM321 precision Pre-Amplifier at 1/3 off normal price. The LM308: (A precision Op-Amp featuring input currents nearly a thousand times lower than industry standards like the LM709C. The LM321: a new product featuring low drift and designed specifically for use with Op-Amps for greatly Increased DC accuracy. The KIt SK1003N includes one of each plus data sheets and application notes, all for a mere **\$6.50** including post.

#### NATIONAL-SPERRY DIGITAL CLOCK KIT - Uses new MM5314 MOS I.C. CHIP.

Now available, the new NATIONAL-SPERRY SP-151 Digital Clock Kit (as reviewed in September Issue of Electronics Australia) is the cheapest and best yet. The readout has been specially designed by Sperry in the U.S.A. for digital clock use and it has many advantages over other types of readouts. It can be easily read from up to 40 ft away, it has a flat plane (may be read from any angle) and has a lifetime of at least 200,000 hours (about 23 years).



The National MM5314 i.C. Clock Chip contains all the requirements of a 4 or 6 digit clock IN ONE SINGLE 24 Pin package. It is so easy to build even a child could do it. Also in the Kit are 13 transistors, 2 P.C. Boards, connectors and full instructions. All external components (resistors, capacitors) are readily available or may be purchased in a complete PRE-PAK Kit. The addition of a seconds display (6 digit) is optional. optional.

Model SP-151 National-Sperry Kit .... \$28.75 Complete Digital Clock Kit (as in EA) incl. SP-151 Kit and all additional components required..... \$49.50.

#### SPECIAL PURCHASE **OF HIGH POWERED GUITAR SPEAKERS**



100 WATT, 15 INCH, BASS SPEAKER

We have made a fantastic purchase of these super-heavy duty 100W Speakers, intended primarily for use with guitar amplifiers, they are also suitable for organs and high-power audio applications. If you are interested, DONT MISS OUT. Order yours today.

Interested, DON'T MISS OUT, Order yours today. Australian made: available in 8 or 15 ohms. Weight of magnet: 13 lbs. Total weight: 19½ lbs. Flux density 11,500 gauss; 260,000 maxwells. Bass resonance: 25 Hz. Power rating - 100W r.m.s. continuous. Volce coll diameter 3" on aluminium former bonded with high temperature epoxy. Very heavy duty cast aluminium frame. Price:\$125, plus Freight. 50W, 15 inch bass speaker, Model 15BH. Similar in style and purpose to above. Specifications Australian made; available in 8 or 15 ohms. Weight: 10½ lbs. Flux density 15,000 gauss; 180,000 maxwells. Bass resonance: 50 Hz. Power rating - 50W r.m.s. continuous. Volce coll diameter 2" on aluminium former bonded with high temperature epoxy. Heavy duty steel frame. Price:\$55, plus freight.

#### NEW OMNI-DIRECTIONAL SPEAKER **ENCLOSURE KIT-SYSTEM 601.**

A true omni-directional speaker system ... at a price you CAN afford.

Unlike conventional speakers, the sound is radiated from the top of the enclosure and a well defined stereo image is created wherever you may be in the room.

This easy-to-build design was offered as a project n the June '73 issue of Electronics Australia, (Page 58) and has proved a popular choice of Hi-Fi enthusias's for its ease of construction and quality sound.

and quality sound. Available exclusively from PRE-PAK ELECTRONICS, the price of each Kit, together with Plessey C-80 Woofer, X-30 Dome Tweeter and professional 2-way Crossover, is just \$49.00 (Post \$3.00) Specifications: Size: 13" x 12" x 30" High. Finish: Teak or Wainut veneer, matt black metal grille top. Frequency Range: 30 Hz to 20 kHz. Power Rating: 20W. We will be pleased to forward further Information on request.



STEREO CASSETTE DECK



'VORTEX' Stereo Cassette Deck mechanism with tape eject facility and resetable counter. Easily operated by 5 push-button (plano key) controls and includes high quality heads. Price \$28.00. Post Free.

RECORDING AND PLAYBACK PRE-AMP KIT



This professional stereo pre-amp has been designed to operate with the VORTEX CASSETTE DECK Mechanism. The recording and playback pre-amps are independent so as to give the best performance from each and will provide equalization to standard NAB specifications. The recording/playback switch can be fitted to the VORTEX deck "record" button to take advantage of the fool-proof interlocking record mechanism. Two recording VU edgewise meters and a mains power supply are include — no extras required. Price \$28,50 .....\$28 .50 Post : 



#### N.S.W. AGENTS, SALES & SERVICE FOR JORGEN - ELECTRA - SINUS

# Now! Get more sound quality for less than you expected to pay!

Let Miranda Hi-Fi and Jorgen show you how to enjoy quality hi-fidelity and still afford to add to your record collection. A.M.I. Jorgen systems are without equal in their price areas. You can enjoy superb Jorgen sound quality for as little as \$199.



MIRANDA

HI-FI



Way ahead of any stereo system in the price range. Big, powerful amplifier delivers 20 watts to each speaker enclosure. Has tape monitoring facility and input for two changers when editing. Amplifier is equipped with low filter, high filter and mute switch.

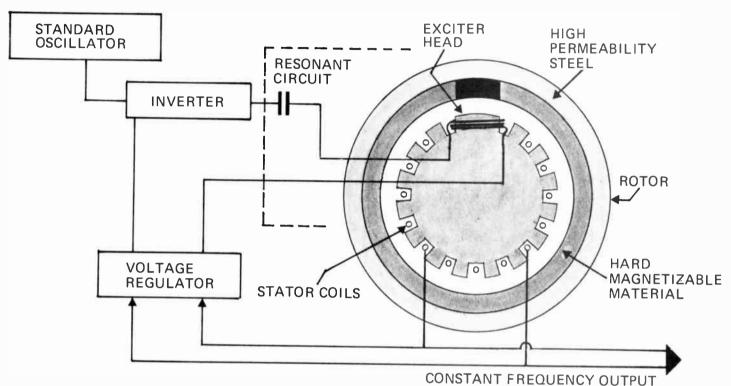
DON'T TRY TO COMPARE THE JORGEN 'CENTAURUS' WITH ANY OTHER \$399 HI-FI SYSTEM ... YOU CAN'T. CHECK THESE FEATURES

● Amplifier — .555 Jorgen 40 watts RMS ● Changer — Dual 1214 Manual/ Auto ● Cartridge — Magnetic Goldring ● Styli — Diamond ● Speakers — 10" 3 way, tuned vent encls.

The sound is best when there's no crowd around ... Thursday to Saturday is busy and noisy. so call Monday, Tuesday or Wednesday --- relax! listen! save!

# Constant frequency alternator

New alternator principle ensures frequency stability regardless of running speed.



ELECTRICITY authorities maintain the frequency of the power mains very accurately indeed, often to within fractions of a Hertz.

There may be very slow fluctuations, but over any reasonable period of time the number of cycles that has been generated will be very close indeed to the nominal frequency.

This is just as well, for many electronic devices depend upon the mains frequency to be accurate for their correct operation. Synchronous motors driving electric clocks, record players, tape decks and many digital instruments (they use the 50 Hz mains as a frequency reference), all rely absolutely upon closely controlled mains frequency.

### PORTABLE POWER

Just so long as a 50 Hz mains supply is available, the average user has few frequency control problems. But, for the person who must generate his own 50 Hz supply, frequency stability becomes a very big problem indeed.

One approach is to use some form of inverter, converting dc power derived from batteries – or a suitable electric

generator — to the required voltage and frequency. This works fairly well if low power output is required — or if the shape of the waveform is not important — but becomes extremely complex and expensive if a sinusoidial output has to be produced at high power levels (i.e. 100 watts upwards).

A second method is to use an alternator driven by a suitable source of motive power. This may be a petrol or diesel engine – or an electric motor energized by batteries. Alternators generate precisely the sinewave required and there is no real limitation on the amount of power that can be produced – in fact the larger the unit the cheaper the generating cost becomes.

But there is one very big drawback and that is that the frequency of a conventional alternator's output is directly related to rotational velocity:-


freq (Hz) = 
$$\frac{\text{number of poles}}{120}$$
 x rpm

hence the frequency stability of the alternator depends entirely upon how rigidly one can control the speed of the device that drives it — and this is extremely difficult to do accurately. This characteristic is true of every alternator that was ever built – except one.

The exception is a brilliantly conceived machine recently developed by the Precise Power Corporation of Bradenton, Florida, USA.

Unlike conventional alternators, which have a fixed number of poles, this new machine has an outer housing lined with a continuous layer of magnetizable material. The stator of the machine, apart from its normal function, carries an excitation head that continuously imprints the required pole disposition onto the magnetic material.

The signal for the 'magnetic pole imprinting' is derived from an external precision oscillator and power amplifier thus, as the stator speed varies, the imprinted pole spacing varies accordingly. In other words the stator coils see the same number of poles per second regardless of actual speed of rotation. As a result, the frequency stability of the alternator is governed by the stability of the precision oscillator, and can be



Coil imprints 'pole pattern' on magnetizable rotor.

tailored to suit the individual application.

One example, demonstrated by the designers, held frequency within 0.01 percent whilst being driven by a very old lawn mower engine!

Another, powered by a

straightforward induction motor energized from the mains, generated a 400 Hz sinewave with a frequency stability of better than 0.001%. Even a momentary break in mains supply voltage did not cause the output frequency to shift. The power required for the pole imprinting process is approximately five percent of the alternator's output. Overall efficiency of the system is claimed to be not less than 65 percent for small units — and somewhat better than that for larger ones.

Voltage regulation is achieved by sampling the output voltage and then using this signal via a feedback loop to control the output voltage of the oscillator used to imprint the pole signals. This technique enables the output voltage to be maintained within three percent.

Apart from its obvious advantages as a source of portable regulated ac power, the new alternator will find many applications in no-break power supplies. There are many electronic devices, such as medical instrumentation, digital computers, etc, that cannot tolerate even momentary breaks in supply, and for such applications the new alternator is ideal.

Other uses include power generation from variable speed sources such as windmills, water wheels, solar powered motors. Here, the alternator will enable constant voltage, constant frequency power to be generated despite variations in speed of as much as 75 percent.





/•

# CATALOGUE

# **ELECTRONIC COMPONENTS**

95-97 REGENT STREET, REDFERN, N.S.W. 2016. Telephone 69-5922. HEAD OFFICE and MAIL ORDER DEPT. P.O. BOX 156, REDFERN, N.S.W. 2016.

188-192 PACIFIC HIGHWAY, GORE HILL, N.S.W. 2065. Telephone: 43-5305.







REDFERN STORE

To all our Customers and Friends

PAST ... PRESENT ... & TO COME Greetings from M.S. Components, and our thanks for your tremendous support. It proves that our trading policies are correct . . . "THE BEST POSSIBLE VALUE" for

### "THE BEST POSSIBLE PRICE" with "THE BEST POSSIBLE SERVICE"

With two large stores now operating at high pressure . . . with loads of electronic gear, hi-fi components, and a myriad of other sophisticated componentry for you to browse over and discuss with our attentive staff, with our mail-order department running at full speed, we now take pleasure in presenting our catalogue. To cover every item in our vast range would be an impossible task, but the following pages will show you a good cross section of our stocks. As our buyers are at all times looking for the latest and the best in electronics we will publish additional information at regular intervals to update these pages.

Although comparatively a new company we have made our mark in the industry for our 'square-dealing', our low prices and our very rapid attention to mail order. It is our intention to maintain this high standard and to improve wherever possible.

See page 10 for Free Gift Offer

Very Sincerely Yours, o icelan

**MICHAEL SHERIDAN** Director.

### CONDITIONS OF SALE

CONDITIONS OF SALE QUOTATIONS: 1. Orders are accepted at the prices shown on current quotations and price lists but we reserve the right to amend these prices to those ruling at the date of desptach and to amend any accidental errors or omissions. Prices are net and no settlement discount will be allowed except where otherwise stated. PAYMENT: 2. Terms are cash with order, C.O.D. or approved industrial and Commercial accounts. New accounts may be opened against two satisfactory Trade and a Bank reference. Accounts are due 30 days following month of invoice. CARRAIGE: 3. Carriage will be charged extra, and if no specific instructions are included in customers order, consignments will be despatched by our normal route and mode of transport to destinations indicated in customers orders. All goods are packed carefully to ensure safe carriage, and M.S.C. cannot accept responsibility for loss or damage in transit. No goods should be signed for unless they have been examined. If it is impracticable to examine goods on receipt they should be signed for as "unexamined." DAMAGE OR LOSS IN TRANST: 4. Complaints of danger or shortage must be notified to the carriers and to us in writing within three days of the date of delivery; a claim must be similarly be made in writing within seven days of date of delivery. DELIVERY: 5. Every effort is made to mer quoted delivery dates, but it is impossible to guarantee them, as they are contingent on strikes, accidents and other causes beyond our control. We shall not be liable in any way for failure to deliver on time. Quotations ex-stock are subject to the goods being unsold at the ime of receipt of they sold at the agreed at these times, to render invoices for goods, payment to be affected at the end of the supplied by M.S.C. is guaranteed in Accordance with the conditions laid down by the individual manufacturers concerned. SPECIFICATION CHANGES: 9. We reserve the right to discontinue or modify instruments in our catalogue range without incurring any liability to

HOURS OF TRADING — Monday to Wednesday & Friday: 9 a.m. to 5.30 p.m. Thursday: Redfern Store — 9 a.m. to 7.30 p.m. Gore Hill Store: 9 a.m. to 6 p.m. Saturdays — Redfern & Gore Hill: 8.30 a.m. to 1 p.m. PRICE FLUCTUATIONS — We reserve the right to amend prices to those ruling at the time of despatch.

### M.S.C... The name with integrity

### "STAR-PACS"\*

The greatest component value ever offered. Astounding savings brought to you through our Bulk purchasing.



"TRIMPAC' Plessey miniature trimming potentiometers, Types V10K5 & PMD. 21 different values from 100 ohms to 2 megohms. All R.C. mounting. ONLY \$2.50 plus 15c post. "OHMPAC' 200 assorted 5% & 10% resistors in ¼-½-& 1 watt. All branded makes. Superb value at only \$2.50 plus 25c post.

25c post. 'POLYPAC'

resistors in  $4 - 4_2$  - & 1 watt. All branded makes. Superb value at only \$2.50 plus 25c post. "POLYPAC' 50 assorted High-grade polyester capacitors in 50, 100 & 400v rating. We guarantee at least 20 different values by some of the best known manufactures. ONLY \$475 plus 25c post. 'CAP-PAC' 50 assorted High-grade electrolytic capacitors. All useful values & voltages. Guranteed value. ONLY \$6.50 plus 30c post. "REEDPAC' 2 each of the following Dry Reed Inserts — Types XS2/4 — XS4/3 — XS4/2 — XS10 & R060991/3. Made by Plessey-Hivac, all rated between 150 & 250V from 100Ma to .2A. Normal value of these are around \$13,00 M.S.C. Price ONLY \$4.75 for 10 plus 20c post. "SWITCHPAC' 20 ARROW toggle switches S.P.D.T. Packed in their original cartons of 20. Beautifully made & sturdly constructed. ONLY \$3.00 plus 30C post. N.S.W. Other States 65c post. 'T RANSPAC' All the necessary components you require to construct a 9 transistor Radio. This PAC does not include circuit or Speaker, but has the data on all the components. Tremendous value at ONLY \$7.50 plus 25c post. 'BEYPAC' Consisting of 50 assorted BEYSCHLAG resistors. One of the best resistors in the world. A special offer of 1/8, 4 and 1/3 watt resistors in 1% and 2% tolerence. You cannot buy these under 15c each. ONLY \$2.50 post free N.S.W. Other states 12c. 'SEMI-PAC' 50 assorted NPN & PNP silicon & germanium transistors & diodes, Zener diodes & rectifiers, All sound, some unmarked but guaranteed. Only \$8.50 plus 30c post. 'VARIPAC' 7 High-grade Wire-wound potentiometers — specially made for Radio & Television. These are quality grade. In the following values:— 5, 10, 20, 50, 200, 250 & 500 ohms. ONLY \$3.00 plus 25c post. LiMITED GTY. 'KNOBPAC' 20 assorted GOLDI & SLLVER finished knobs, mainiy suitable for Radio & Television replacements. All new and unused. ONLY \$2.00 plus 20c post. 'ZENAPAC' 15 different values of Mullard 400Mw series zeners, in the following

Silver and unused. ONLY \$2.00 plus 20c post. 'ZENAPAC' 15 different values of Mullard 400 Mv series zeners, in the following voltage range - 3.6 - 3.9 - 4.3 - 4.7 -5.1 - 5.6 - 6.2 - 6.8 - 7.5 - 8.2 - 9.1 -10 - 12 - 20 & 30V. Complete Pac ONLY \$7.00 plus 12c post. 'JACPAC 1' 20 3.5mm Apound type Jack sockets, \$1.00 plus 12c post. 'JACPAC 2' 10 3.5mm Housed type Jack sockets. ONLY \$1.50 plus 12c post. 'JACPAC 2' 10 a.5mm Housed type Jack sockets. ONLY \$1.50 plus 12c post. 'JACPAC 2' 10 mixed BC107 & BC108 transistors. These are manufacturers unmarked ones but perfect & guaranteed. We have now sold 1000's of these without available. ONLY \$1.50 plus 12c post. 'BOO-PAC' 10 NPN transistors in T05 case. These are unmarked and slightly below spec. but useable. (Belleved to be TT800 series) Guaranteed quality. ONLY \$1.50 plus 12c post. 'FUANAPAC' 10 Fairchild PNP Planar Epitaxial transistors. In moulded T018 case. Guaranteed quality. ONLY \$1.50 plus 12c post. 'FUANAPAC' 4 Car standard nyion fuse-holders (in-line type) in White, Green, Red & Black mouldings, complete with springs & eyelet contacts. ONLY 75c plus 12c post. 'DIOPAC' 25 assorted Germanium & Cillicon dioder locuding a number of

Springs & eyelet contacts, one rate play 12c post. 'DIOPAC' 25 assorted Germanium & Silicon diodes including a number of Shockley diodes, General purpose and signal types. All new and guaranteed. ONLY \$2.00 plus 12c post.

All the above components are guaranteed new & unused ... money gladly refunded if not fully satisfied.

### TEST EQUIPMENT

### GRID DIP METER Model TE-15 (Fully transistorised)

(Fully transistorised) A most versatile instrument which operates as a grid dip oscillator, absorption wavemeter and an oscillating detector. 6 plug-in colls are supplied and is housed in a handsome robust case. Comes to you complete with earpiece, battery, meter and full operating instructions. A boon to all electronic enthuslasts. Price ONLY \$34.00 plus Post \$1.00.



### SPECIFICATION

SPECIFICATION Freq. Range: 440 kHz-280 MHz in 6 Coils A Coil 0.44 — 1.3 mHz B Coil 1.3 — 4.3 MHz C Coil 4-14 MHz D Coil 4-14 MHz E Coil 40-120 MHz F Coil 120-280 MHz F Coil 120-280 MHz Transistor: 3 TRS & 1 Diode Meter: 500uA Fs. Battery: 9V (BL-006P) Dimensions: 180x80x40mm Weight: 730g

### MINI-SWR METER Model SE-406

18	A very small and compact
	instrument that can be carried in
Same -	the pocket. Sturdily constructed
2.1	and very handsome in appearance.
100	this will match in performance
1.	similar instruments costing much
19	more. Another must for the
	connoisseur. Price ONLY \$9.00
	plus 50c post

SPECIFICATIONS: Type: CM detection Measuring ratio: 1 : ! to 1 : 3 ~∞ Measuring freq, range : 1.9Mc 1 Meter sensitivity : 100µA Impedance: 75Ω or 52Ω 180Mc Connector: M-type Dimensions: 80 x 30 x 30m/m Weight: Approx. 100g

#### UNIVERSALISIG NAL INJECTOR

Model SE-260 (New powerful type) Employs a blocking oscillation circuit. Its oscillation waves contain higher harmonics and its output voltage is as high as 50V (p-p-, so a signal is injectable into the circuit to be measured without prod circuit contact, ideal for trouble-shooting of Antenna and RF circuit of Radios, transceivers and car radios. Price ONLY \$7.50 plus 30c post.s,

SPECIFICATIONS Oscillator: Blocking oscillation Frequency range: Approx. 3kHz and its harmonics (continuous up to 30 KHz) Oscillating voltage: 50V (p-p) when non-

Oscillating voltage: Jo v (p.p., the poladed Output impedance: 20K (capacitive) Power source: Dry cells UM-5 x 2pcs. Dimensions: Approx. 12.7 mm dia. x 169mm long (0.5" dia. 6.65"0 Net weight: 40g including dry cells (2.1 oz) Specifications subject to change without potice

### SANSEI SIGNAL TRACER Model SE-500

Model SE-500 Pocket type and in the past has proved a most useful piece of equipment at its price. Complete with earpiece and leads. ONLY \$5.00 pius 30c post.

### AUDIO GENERATOR Model TE-22D

Model TE-22D A De-Luxe instrument of very high standard and accuracy with a performance that will amaze you at its price. M.S.C. Price ONLY \$40.00 plus \$2.00 post.



### SPECIFICATION

SPECIFICATION Freq. Range: Sin: 20 Hz-200 kHz Square: 20 Hz-25kHz Output Voltage: Sine: 7 volt. Square 7 volt Output Impedance: 10000hm Freq. Accuracy: ±3% + 2 Hz Distortion: Less than 2% Distortion: Less than 2% Tube Complement: 6BM8, 12AT7, 6X4 Power Source: 105-125, 220-240V AC, 50/60cps. 19W With Attenuation Range, 4 Ranges — 1/1, 1/10, 1/100, 1/1K Compact-Space Saving. Printed Circuit for a uniform Characteristics. Low Distortion. Dimensions: 140 X 215 X 170mm Weight: 2,8kg.

RF SIGNAL GENERATOR Model TE-20D This unit will match with the Model TE-22D Audio Generator, and is built with the same high standard in accuracy and stability A really support stability. A really super grade instrument at a very competitive price. M.S.C. Price ONLY \$48.00 plus \$2.00 post.



SPECIFICATIONS: Dial has 7 separate band TE-20D covers 120 kHz - 500 MHz (6 Fundamental Bands & 1 Harmonic Band) Freq. Accuracy: ±2% Audio Output: to 8 voit Internal Modulate: on 400 Hz approx. Tube: 12BH7A, 6AR5 Power Source: 105-125V, 220-240 V AC, 50/60 Hz. 12 watts TE-20D employs a Xtal socket and can be used as below.

TE-20D employs a Alar Societ and a second and used as below. a. — Self-Calibration b. — Marker Generator Small size-Space Saving. Printed Circuit for a uniform Characteristics. Dimenions: 140X215X170mm Weight+ 2 8Kg.



Now the lowest price in the Country. Outstanding features:— Single-ended push-pull circuit...Can withstand a 5 second short-circuit across the output terminals...No external components required, full protection & temperature compensation...Harmonic distortion less than 0.5% at full power...Frequency range 20 Hz to 100 KHz at 1 W output, 20 Hz to 20 KHz at full power output. TA20 422/550 cm 45.50 plus 25c post 

 H2 to 20 what at run power output.

 TA20 42v/55v
 \$6,50 plus 25c post

 TA25 48v/55v
 \$7,50 plus 25c post

 TA20 22v/29v
 \$12.00 plus 25c post

 TA25 24v/32v
 \$14.50 plus 25c post

 TA25 24v/32v
 \$14.50 plus 25c post

 Dats sheets supplied for each amplifier



**COMPONENTS IN AUSTRALIA** 

Type M5102AY complete with necessary diode. 10 pin I.C. in modified JEDEC T03 Case. Vcc + 13.8 volts Max 18 volts. Full Data sheet and layout wiring supplied. ONLY LIMITED QUANTITIES AVAILABLE...ONLY \$3.25 each Plus 12c post or 2 for \$6.00 plus 15c post.

THE GREAT NAME FOR ELECTRONIC

#### No idle boast ~ but we are the cheapest !! ELECTROLYTIC CAN TYPES Cap (Mfd) Price each vw 16 1 6+16 500 50c

60c

75c

60c

50c

500

3000

200

150

25+50

100

150

### ELECTROLYTIC CAPACITORS

		․․ Top Grade ․․․․ UNTRY ․․․․ You				150 200+60 2500	150 275 63	50c \$2.65 \$2.30
						1000	50	\$1.45
					00-		63	\$1.30
470	DATE 16 V		400	15	26c	1000		\$1.50
Enh	O JAPAN	and the second sec	400	16	28c		Post 12c	
	and the second division of the second se	PT (PIGTAIL)	470	10	27c	Computer C.	ada Electrolut	
		FI (FIGHAIL)	470	16	30c	•	rade Electrolyt	
Cap (Mfd)	VW	Price each				(Ex I.B.M.) (	Guaranteed All	
			470	50	62c	Canned Type	e	Sic
1	25	13c	500	6	30c			
1	50	15c	500	15	33c	Only limited	f quantities	
1	359	23x	500	25	38c	available of		
2.2	25	14c	500	70/80	75c	to obtain' E		
2.2	50	15c		25	45c		lectionytics	
2.2	315	22c	640		29c			
			1000	6		Cap (Mfd)	VW	Price each
2.2	350	30c	1000	25	58c			
3.3	25	13c	2200	16	68c	200	200	\$1.25
3.3	50	16c	2200	35	\$1.30	250	110	\$1.50
4	350	35c	2500	6	55c	2500	70	\$1.25
4.7	35	18c	2500	15	60c	3500	75	\$2.25
4.7	50	16c			60c	4000	50	\$2.25
4.7	500	42c	5000	6		4000	60	\$2.45
		34c	10000	6	75c	4000	75	\$2.75
8	350			Post 7c each	٦.			
8	500	40c				5500	45	\$1.25
10	25	17c				6600	45	\$2.25
10	50	20c			۲	7000	13	\$1.25
10	160	45c			ED CIRCUIT)	8000	13	\$1.50
10	350	55c	and the second division of the second divisio	PC (PRINT	ED CIRCOTI)	8000	75/80	\$3.00
16	300	30c				10000	25	\$3.00
			Cap (Mfd)	VW	Price each	10000	33	\$3.50
16	350	40c						
16	450	45c	1	50	15c	11000	10	\$2.75
16	500	50c	2.2	25	14c	14000	13	\$2.75
22	10	12c	2.2	50	15c	15000	10v & 55v	\$2.75
22	25	15c	3.3	50	16c	16000	12	\$3.00
22	50	20c	4.7	16	14c	25000	6	\$2.50
24	250	40c	4.7	25	15c	74000	10	\$4.00
						74000		.00 .04
24	350	50c	4.7	50	16c		Post 50c	
24	500	72c	10	16	15c			
25	150	30c	10	25	17c	CODACUE T	AG' TANTAL	LIBA
33	10	14c	10	50	20c			
33	25	19c	22	6.3	11c	Type 196D	Printed Circu	lit Type. Not
33	16	16c	22	25	15c	colour coded	- Identificati	ion By Marked
33	350	50c	22	50	20c	Capacitance &		
		75c	30	6	16c	oupuciturioc (	x vonuge.	
33	500					One of the be	st & re-	10 M
40	16	16c	30	6.3	17c	putable capac	itor	
40	150	35c	30	10	18c	manufacturer	s in the	
47	10	12c	33	6.3	12c	world.		<u>.</u>
47	16	16c	33	10	14c			
47	25	19c	33	16	16c			11
47	50	23c	47	10	12c			
50	6.4	15c	47	16	16c	Cap (Mfd)	VW	Drice each
50	25	19c	47	25	19c			Price each
80	16	13c				0.10	35	25c
100	6	12c	47	50	23c	0.22	35	25c
		120	100	10	12c	0.47	35	25c
100	10	12c	100	16	19c			
100	15	18c	100	25	23c	2.20	25	25c
100	16	19c	100	50	28c	1.00	50	32c
100	25	23c	200	6	20c	1.50	35	40c
100	35	24c	220	16	24c	3.30	15	40c
100	350	75c	220	25	27c			
200	6	20c	220			4.70	10	40c
	35	33c	220	50	37c	6.80	25	40c
200		550	330	25	27c	10.00	20	40c
220	16	24c	330	50	57c	15.00	15	40c
220	25	27c	470	10	27c			
220	35	35c	470	16	30c	22.00	10	40c
220	50	37c	470	25	38c	33.00	6	45c
250	6	25c				47.00	6	45c
250	25	30c	470	50	62c	68.00	6	
		35c	500	15	35c			45c
250	35	330	1000	25	58c	100	4v	45c
330	16	24c		Post 7c each	1	Pos	t 10 for 12c —	5c ea.

### THE GREAT NAME FOR ELECTRONIC **COMPONENTS IN AUSTRALIA**

M.S. COMPONENTS CATALOGUE - PRESENTED WITH E.T.I., SEPTEMBER 1973

### We hold the largest stocks of components in Australia

.015, .022, .02. All 12 c each.

.1, .15, .22. All 16c each.

"GREEN CAP" PLASTIC FILM

.003, .039, .047, .056, .068, .082. All 15c each.

### CAPACITORS

### STYRO-SEAL Capacitors ALL PREMIER MAKES ...

Cap: 39pf 68pf 100pf 150pf 220pf 330pf 680pf 680pf 680pf 680pf 680pf 680pf .0015 .0022 .0033 .0039 .0047 .01 .01 .01 .022 .033 .039 .339 .039 .339 .047 .01 .022 .033 .039 .039 .039 .039 .039 .039 .039 .039 .039 .039 .039 .039 .039 .039 .039 .047 .05 .003 .033 .033 .033 .033 .33	Volts 125 630 125 633 125 63 125 125 125 125 125 125 500 400 63 630 630 630 630 630 630 630 630 63	% 55 100 200 100 5 1 100 200 10 5 1 1 200 200 10 200 10 12 5 10	Price: 8c 8c 12c 7c 12c 12c 12c 15c 15c 15c 15c 15c 20c 22c 22c 22c 22c 22c 22c 22c 22c 22
1	400	10	40c

:		48. All 22c each , 2.00uf 54c, 3.3		ng.		
:		BULAR POL				
	Values .001,.0012,.00 .0022,.0227.0 .0047,.0056.0 .027,.033,.039 .047,.056,.068 .082,.11,.12,.15 .22 .33 .39 .47 .56 .68 .82 .1uf	068,.0082 .018,.022, 13c 15c	12c 15c 24c 27c 36c 43c 45c	630∨ 14c 17c 20c 33c 42c 50c 53c	n neg lan	c
25	INTEGRA	TED CIRCUI	TS			
				CASE ICI		
ce	CASE 'A'	CASE 'B'	Functio	_		Price
c	SN7400 SN7402 SN7403 SN7404 SN7406 SN7408 SN7410 SN7413 SN7420	000000000000000000000000000000000000000	Quad 2 Quad 2 Hex Inv Hex Inv Quad 2 Triple 3 Dual Sc		ate Gate open Collector e Nand Gate Gate r	0.85 0.85 0.85 1.85 0.85 0.85 0.85 0.85

100V rating single ended 10% tolerance. Values in Microfarads. .001.

.0015, .0022, .0033, .0039, .0047, .0056, .005, .0068, .0082, .01,

#### **DISC CERAMICS Capacitors** .....

- -

Cap: .0033pf 4.7pf 18pf .01µF	Volts 600 100 100		Price 8c 5c 5c 20c
T.C.S I	=oil-wrapp	ed capaci	tors
Cap: .00luf .39uf .luf	Volts 63 63 63	% 5 2.5 2	<b>Price:</b> 18c 18c 18c 18c
Poly-Carb	onate capa	citors	
<b>Cap:</b> 270uf .0047uf .0027uf .0027uf	Volts 125 125 125 125 125	% 10 10 5 1	Price: 25c 27 30c 35c
F&FPO	LYESTOR	t capacito	rs
Cap: luf luf .47uf	Volts 400 250 400	TYPE PT PT PT	Price: 40c 35c 30c
PLASTIC "RED CA			

Values in Microtarads. .0068, .0082, .018 ALL 8c each .047, .082, .22 ALL 12c each .47 20c each

### Hex Inverter Buffer Quad 2 input positive Nand Gate Dual 2 input positive Nand Gate Dual Schmidt Trigger Dual 4 input Nand Gate BCD to Decimal Decoder/Driver BCD to Decimal Decoder/Driver BCD to Decimal Decoder/Driver Dual JK Filp-Flop Dual D-Type Edged triggered Filp-Flop Quad Bi-stable Latch Dual JK Master-Slave Filp-Flop with Preset & Clear Decade Counter SN7430 SN7440 SN7441 SN7446 SN7473 SN7474 SN7475 SN7476 With Preset & Clear Decade Counter Divide — by 12 Counter 4 Bit Binary Counter Monostable Multi-vibrator Up-Down Decade Counter 00000 SN7490 SN7492 SN7493 SN7412 SN74192 M 5933 M 5935 M5945 Dual 4 Input Expander 00000 Hex-Inverter without input diode Single R-S/JK Clocked Filp-Fiop Quad 2 input Nand Gate Triple 3 Input Nand Gate M 5946 M 5962 LM301A High input Op. Amp General Purpose Op.Amp Low input current HI-Performance B A B LM307 LM308H Low input current HI-Performan Op.Amp. Voltage regulator — 5 V 1.5 Amp A.G.C. Squeich Amplifier Phase-Lock Loop General Purpose Op.Amp. Single Comparitor Dual Comparitor General Purpose Op.Amp. General Purpose Op.Amp. LM309K LM370 LM565 LM709 LM710 LM711 LM711 T03 CCCBBBBC LM7 LM741 TAA521 (LM709C) в General Purpose Amplifier MM5311 MOS DIGITAL CLOCK 2 Watt Audio Amplifier - 14V DTL quad 2 input Nand Gate LM380 CCC

8 Lead I.C. Socket for T05 Case 14 pln D.I.L. Socket 50 Lug. 1" I.C. Socket Strip 0.65 0.75 0.95

MDTL quad 2 input NOR gate

Please include 7c P & P for single items — pro-rataquantity orders

THE GREAT NAME FOR ELECTRONIC COMPONENTS IN AUSTRALIA

DM946

MC1810P

2150-01-01 041-001-111 H-1938

Connectors for I.C.'s.

0 %

0.85 0.85 2.50 2.35 4.10 1.40 1.75

1.35

1.65 2.25 1.65 1.30 9,25

0.85

0.85 0.85 0.85 0.85

1.45

10.50 4.25 4.35 7.55 0.95 1.95 1.95 1.45 1.45

1.20

2.85

1.50

1.50

28.00

### M.S.C. The 'Square Deal' firm ...

### CONNECTORS

P1.	2.5mm sub-miniature plug – white .15c	P
P2.	3.5mm miniature plug – white 18c	
	5.5mm miniature plug – white	
P3.	3.5mm plug, large bodied, blk, red	P3
	grey	·
P4.	6.5mm plug (PMG type) Mono, all	Carlos a
	metal	
PS4.	6.5mm plug, stereo 3 circuit (PMG type)	
	all metal	
PRA4.	6.5mm right angle plug, mono. All	
111 <del>44</del> .	metal	PSAA
	6,5mm plug (PMG type) mono. Bakelite	PS44
PR4.		+11
	handle - blk/grey	
PS44.	6.5mm plug, stereo 3 circuit (PMG type)	1.2
	bakelite handle, black or grey 56c	
P.1/A.	2.5mm sub-miniature plug, medium body	
	Red or black	
J.1.	2.5mm panel jack (for P.1 & P.1/A) .12c	- 2
J.2.	3.5mm panel jack (for P.2 & P.3/A) .15c	
	3.5mm panel jack, heavy duty	
J.3.		
	(for P.3)	J 4/A.
J.1/A.	2.5mm panel jack, plastic housed	
	(for P.1 & P.1/A)	Sinte:
J.2/A	3.5mm panel jack, plastic housed	-
	(for P.2 & P.3/A)	5
J.4/A.	6.5mm panel jack, plastic housed	-
	(for P.4 & P.44)	1
J.4.	6.5mm panel jack (for P.4 & P.44)	
J.4.	mono	JS.4
10.4	6.5mm panel jack (for PS.4 & PS.44)	_
JS.4.	b.5mm panel jack (for F5.4 & F5.44)	
_	stereo	
C3.	3.5mm in-line socket, all metal	100
	(for P3)	1
C4.	6.5mm in-line socket, all metal	
	(for P4)	-
CS4.	6.5mm in-line socket, all metal	C
	stereo 3 circuit \$1.00	
CS.44.	6.5mm in-line socket, bakelite,	
C3.44.	stereo 3 circuit, blk or grey54c	-
		LC
LC.1.	R.C.A. in-line socket, red or black	
	(for LC.2)	
L.C.2.	R.C.A. plug, bakelite handle, red	
	or black	LC
LC.3.	R.C.A. socket, panel mounting	L C.
	(for LC.2)	-
M423.	R.C.A. twin panel terminal mounted	
	with plugs	LC 3
M698.	R.C.A. single panel terminal	LC 3
10090.	mounted with plug	
	'DIN' plug, 2 pole	
DP.2.		
DP.3.	'D IN' plug, 3 pole	
DP.5.	'D IN' plug, 5 pole	
DL.2.	'DIN' in-line socket, 2 pole	1
DL.3.	'DIN' in-line socket, 3 pole	-
DL.5.	'DIN' in-line socket, 5 pole 45c	
D\$.2.	'DIN' 2 pin panel socket-plastic	1
	(for DP.2.)	DP 2
D\$.3.	'DIN' 3 pin panel socket-plastic	
09.5.	(for DP.3)	
D <b>S</b> .5.	'DIN' 5 pin panel socket-plastic	
D3.5.	V DD C	
	(for DP.5)	
DC.1.	D.C. inlet-plug – 2.1mm hole,	
	grey19c	
DC.2.	D.C. inlet plug – 2.5mm hole,	
	grey	
DJ.1.	D.C. panel jack – 2.1mm	1
	(for DC.1)40c	
DJ.2.	D.C. panel jack – 2.5mm	
	(for DC.2)	63
BP.1/A.	Panel socket for banana plug - red	
br.inA.	or black	
004	Basana alua rad ar black 10a	
BP.1.	Banana plug - red or black	
83-ISP.	U.H.F. straight plug – PL-25992c	-
83-IR.	U.H.F. panel receptacle - \$0239	2
	(clear plastic insulation)	
	As above but in TEFLON insulation\$1.10	'
31-202.	BNC straight plug - UG-88A/U · \$1.10	
31-202.	BNC panel receptacle – UG-209A/U\$1.50	
31-203.	Dird Manager Frank Constraint Constraint	

THE GREAT NAME FOR ELECTRONIC

Oc		sc
iOc	CANNON	x
5c <sup>35.4</sup>	CONNECT	0
loc	(Rating 230	)-
15c	XLR-LNE-32	
i5c	XLR-LNE-11C	
CS44		
	TUCHEL	
54c	8 pole polarised top entry cov	
20c		
20c o	McMURDO	
25c	"Q" range pola 4 pole chassis n	
30c LC 3	4 pole cable plu cover - comp	
20c	5 pole chassis n 5 pole cable plu	n
25c	moulded cove	
Юс мига	CONNECT	1
	PC.100 5 pir	n (
15c	72' PC.101 5	, . 5 i
20c DP 2	in-l	in
24c 👘 🔤	plu	gs
28c DP.5.	PC.103 4 RC plu	
19c	PC.104 5 pir plu	
		i p
40c	PC.105 6.5m	'n
OS.2.	soc PC.124 6.5m	nn
40c	wit PC.125 6.5n	
17c	in-l cat	
92c 083	PC.122 3 pin	) (
	72' PC.123 3 pin	
1.10 .10	soc PC.127 6.5m	
.50 0000	plug	ġ
	mh.	

	plug	1000
R\$8.5	McMurdo 'RED RANGE' 8 pole socket \$5.00 pr.	N
PP10.	socket \$5.00 pr. McMurdo 'STRIP CONNECTOR' – 10 pole plug	
PS10.	McMurdo 'STRIP CONNECTOR' – 10 pole socket	-0
'DIN'	switched	5P.1/A.
'D IN'	2 pole loudspeaker skt. switched only22c	7.
CANN	NON AUDIO CONNECTORS	P.1.
XLP-3-1	I1C Straight cord plug-socket	
	contacts-3 pole \$2.00	
XLP-3-1		31-2
XLP-3-1 XLP-3-1 XLP-3-1	<ul> <li>3 pole wall mounting receptacle- pin contacts</li></ul>	31-2

Miniature 'DEE' range connector.

Miniature 'DEE' range connector.

McMurdo 'RED RANGE' 8 pole

9 pin plug

plug

9 pin socket

### **LR-LNE MAINS** DRS -250V 5 amps)

DE-9P.)

DE-9S.

RP8.)

Toronto Base

-----

(macing 200	Ecot c ampor	. 4
XLR-LNE-32	3 pole wall mounting receptacle- 2 live & 1 earth1.85	=
XLR-LNE-11C	3 pole cord plug to suit above\$2.25	E
		-

plug & socket, complete with r & cable clamps ..... \$1.25

### ised miniature connectors ounting socket g complete push-on moulded

ete set ... pr. . . . . . ounting socket g complete with push-on 40c - complete set ..... pr.

### ING CABLES

PC.100	5 pin din plug to 5 pin din plug 72''\$2.20	11
PC.101	5 pin din plug to 5 pin din in-line socket 72"\$2.45	a a a a
PC.102	5 pin din plug to 4 moulded RCA plugs 72" \$3.95	-
PC.103	4 RCA plugs to 4 moulded RCA plugs 72'' \$3.00	
PC.104	5 pin din plug to 4 6.5mm mono mouldeo - plugs 72" \$3.50	- 0
PC.130	5 pin din plug to 4.35mm moulded plugs 72"\$2.75	
PC.105	6.5mm stereo plug to 6.5mm in-line socket with 15' curled cable \$3.00	
PC.124	6.5mm mono plug to 6.5mm mono plug with 15' curled cable \$2.85	
PC.125	6.5mm mono plug to 6.5mm mono in-line socket with 15' curled cable \$2.85	a l
PC.122	3 pin din plug to 3 pin din plug 72'' \$2.15	
PC.123	3 pin din plug to 3 pin din in-line	
PC.127	socket 72"	t.

**COMPONENTS IN AUSTRALIA** 















35c

ul⊫ (∰





PC 173

4111 'n

### 

PC 127

Th:

DC 2

012

OC.1


011

. \$4.85 pr.

M.S. COMPONENTS CATALOGUE - PRESENTED WITH E.T.I.. SEPTEMBER 1973

### M.S.C. for 'JET' Mail order Service

PC.128	6.5mm stereo plug to 6.5mm
	stereo in-line socket 72" \$1.65
PC.4	3.5mm plug to 2 alligator
	clips, vinyl covered 72" \$1.25
PC.107	RCA plug to 2 RCA in-line
	sockets-'Y' connector \$0.85
PC.108	3.5mm plug to 3.5mm plug
PC.109	72"\$0.95
PC.109	3.5mm plug to 3.5 mm in-line socket 72" \$1.10
PC.110	3.5mm in-line socket to 3.5mm
10.110	in-line socket 72" \$1.20
PC.111	6.5mm mono plug to 6.5mm
	mono plug 72" \$1.20
PC.112	6.5mm mono plug to 6.5mm
	mono in-line socket 72" \$1.50
PC.113	6.5mm in-line socket to 6.5mm
	in-line socket 72" \$1.50
PC.114	3.5mm plug to 6.5mm plug
00 115	72"\$1.10
PC.115	3.5mm in-line socket to 6.5mm
PC.116	mono plug 72" \$1.20 RCA plug to RCA plug 72" . \$0.95
PC.117	RCA plug to RCA in-line
	socket, red or black 72" \$0.95
PC.118	RCA plug to 3.5mm plug 72" \$0.95
PC.119	RCA plug to 6.5mm mono plug
	72" \$1.10
rC.120	RCA plug to 3.5mm in-line
	socket 72" \$1.10
PC.121	RCA plug to 6.5mm in-line
	socket 72" \$1.25
	PC.107
-	



### CONNECTING CABLES (Special Application)

Stereo to mono-record playback
PC.131 5 pin din plug to 2 x 3.5mm
plug 72" \$1.70
PC.132 5 pin din plug to 2 x RCA
plug 72" \$1.70
Stereo to mono record
PC.133 5 pin din plug to 1 x 3.5mm
plug 72" \$1.55
Stereo to mono playback
PC.134 5 pin din plug to 1 x 3.5mm
plug 72"\$1.55
.Special application – single circuit
moulded - colour coded
PC.135 3.5mm plug to 2 x 3.5mm plug
72"\$1.40
12

### TRIO OSCILLOSCOPE CO-1303A.

### DC – 1.5MHz, 75mm Solid State Oscilloscope

This is an all solid state 75mm scope, with outstanding performance features vertical sensitivity of 20mV/cm, frequency response from DC to 1.5MHz - despite its small size and ease of operation. Lightweight and portable, it will prove to be a very handy and reliable instrument in electronic equipment

assembly centres, school class-rooms and amateur radio stations for a wide range of scope applications. Sweep frequency 10Hz -100KHz in 4 range. 100v (or 117/230v) AC 50/60Hz 15 watts. Complete with operating instructions and Data. Price: \$155.00 Post \$1.50.



### TRIO SIGNAL GENERATOR Model SG-402.

Solid state, wideband RF signal generator, which produces low impedance, low-distortion RF signals. Special features include: generates wide range signals from 100kHz to 30MHz in six frequency ranges. All solid-state construction for instant waveforms, compact & lightweight portability. Includes 400Hz signal source for modulation of output signal, which can also be modulated by external sources. Specifications: vertical (-3dB) AC: 2Hz to 1MHz (-3dB). Max. input voltage: 300V (DC AC peak) or 600



Vpp. Horizontal sensitivity: 500 mV/cm. Input impedance: 1 megohm shunted by 30pF. Time base: sweep frequency 10Hz to 100kHz in 4 ranges. Power requirements: 100V (or 117/230V) AC 50/60Hz. Dimensions: (Approx) width 71/2", height 51/4", depth 14". Complete with instructions. \$98.00 plus \$2.00 post (registered).

### TRIO FET VOLT-OHM METER Model VT-108

This is a new FET-type, electronic Volt-Ohm meter equipped with a memory circuit. Special features include: high sensitivity for wide-range voltage measurements. All transistorised (FET) type circuitry for compact, lightweight utility. Neat and efficient panel layout. "Memory" circuit stores measured value for instant recall reference after completion of measurement. Specifications:



VOLTMETER: range 0.5 to 1,500V in 8 ranges. Input

impedance: 11 megohms on all ranges. Accuracy: Within + or -3% at full scale. Max. input voltage: 1,500V DC or 1,500 Vpp. (DC+AC) Polarity: plus or minus.

AC VOLTMETER: Range (AC sine wave voltage): 1.5 to 1,500V r.m.s full scale in 7 ranges. Input impedance: 1 megohm less than 80pF at 500 to 1,500V range. Less than 145 pF at 1.5 to 150V range using (PC-14) probe. Frequency response: 15Hz to 5MHz + or - 10%. 30Hz to 2MHz + or - 3%. (1kHz standard).

OHM METER: Range: 0.1 ohm to 1,000 megohms in 7 ranges. Dimensions: approx. width 7%", height 5%", depth 4 1/8". Complete with full instructions. \$76.00 plus \$2.00 (registered).

### NEL MEI

Square tace in clear plastic panel type.

TYPE	PART NO:
MB	45P
MR	45P
MR	45P
MR	65PA
MR	65PA
MR	85PA
MR	85PA

SCALE READING:	SIZE:
0-50 Microamp	2" sq.
0-1 Milliamp	2" sq.
VU Meter (1.22v=0V.U)	2" sq.
0-50 Microamp	3" sq.
0-1 Milliamp	3" sq.
0-50 Microamp	4" sq.
0-1 Milliamp	4" sq.

#### THE GREAT NAME FOR ELECTRONIC COMPONENTS IN AUSTRALIA

M.S. COMPONENTS CATALOGUE - PRESENTED WITH E.T.I., SEPTEMBER 1973

PRICE EA:

\$6.35 \$5.25

\$6.70

\$8.95

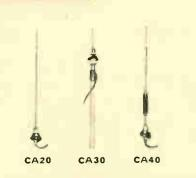
\$6.65

\$9.25

\$8.25

### "SERVICE with COURTESY ... & A SMILE ..."

### AERIALS



CA.20. Top Cowl Car antenna. 3 section type that can be easily fixed to any surface. One hole fixing. Individually cartoned. \$2.45 + 30c post. CA.30. Lock-down Car antenna. Completely vandal proof. 3<sup>1</sup> 4" extended. Nil feet when locked-down. 2 keys supplied, and included 4' lead and connector. \$3.40 + 30c post. CA.40. Top Cowl Car antenna, but with spring base. Heavily chromed. Complete with lead and connector. \$4.25 + 30c post.

VW402S.

post. VW4025. Top Cowl car antenna particularly suitable for Volkswagon cars, due to high slope fitting of the mounting. Also suitable for many other cars. Made of stainless steel. \$4.35 + 30c post.

HCA.300. Car power Antenna. 5 section extending to 1m. D.C. voltage 12v 5a. Extending & shortening time is 2<sup>1</sup>/<sub>2</sub> seconds. Cable length 1m. Supplied complete with high grade switch and fitting instructions. Sturdly packed in individual cartons. \$17.75 + \$1.00 post. \$1.00 post.



TA.10. Car Tape antenna. For installation around windscreen. Individually display around windscreen. Ind packed. \$2.65 + 25c post

#### MS100

EXTENDING AERIALS

Transistor or Television type. Sturdily made & finished in heavy chrome. Extends from due to the integral swivel base. Only from M.S.C. can these be bought at the fantastic price of \$1.25 each or 2 for \$2.25.

HCA 300

MS. 101. Miniature extending aerials, suitable for Transistor sets or Radio control. Pulls out to 12". Nickel plated. 35c each + 12c post.

RT.4000. Antenna extension leads for Cars. Extends from Front of Car to rear should you wish to erect antenna at rear position. Complete with the appropriate connectors. \$2.85 + 25c post.



FERRITE ROD AERIAL Dimensions 4½" x 3/8". Fully wound with Broadcast, Shortwave & Aerial coils. Complete with polythene end clamps. Only 95c each + 20c post.





M.S.C. DOES IT AGAIN

Exclusive purchase of High Quality REED RELAYS Tubular Type mftd. by OKI of Japan. Type MRD-112 250ohms 6v D.C. Type. MRD-113 800ohms 12v D.C. Type MRD-114 1500ohms 12v D.C. Type MRD-116 4800ohms 48v D.C. All the above are Single Make and Break Contact. All \$2.25 each. Rectangular Type mftd by ELFEIN of West Germany. Type 801-2R2 Normally Open 24v Single Contact \$1.50. Type 801-2H2. Normally Open 24v Two Contacts \$1.75. Type 802-1R10 Normally Open Single Contact 6v and 12v \$1.95 Type 802-2R10 Normally Open Two Contacts 6, 12 and 24v D.C. \$2.85. Type 802-1G6 Normally Open Single Contact 6v \$1.95. Type 802-1R17 Single Pole changeover 6v \$2.85 Elfein Miniature Tubular Reed Relay Type 830 Normally Open Single contact 6v \$1.50 Type 830 Normally Open Single contact 12v \$1.50 Data sheets available for MRD — 801 — 802 Reed relays when purchasing. Postage on the above 12c each. Quality REED RELAYS

each.

### L.E.D. LOGIC PROBE

**REED S** 

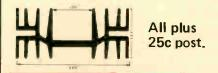
# The Model 300 'LOGIC PROBE' is a lite-emitting-dlode applied instrument capable of detecting logic levels and responding up to 12MHz. It operates from circuits under test and gives instantaneous logic level indication. Other features include compactness and high input impedence. Ideally suited for check-up of the logic state and the pulse circuit operations of Multi-vibrator, flip-flop, etc. in laboratory, production line and field service applications. Price \$11.50 plus 25c post. post.



### HEAT EXCHANGERS

Black anodized finished. Special feature of serrated fin sections that will accept fixing screws for easy fixing to chassis.

2"	•	•										\$2.40
3"												\$3.00
												\$3.60
6"		•										\$4.80







Finned type. Size 2" x 6". Ready drilled to accept either 1 Power Transistor in T03 Case (2N3055 or similar) or 2 Power Transistors in 5–66 Case (2N3054 or similar). Originally made for Car radio's 50c each or 2 for 90c. Post 25.

### LORIMIER BUZZER

LORIMIER BUZZERS 12 volt 70 ohm coll. Base mounting & adjustable armature. \$1.50 plus 20c post.



WITCHES			-		3
Function	Overall	Length	Volts	Current	Prices

Type	Function	length	of Tube	Volts	Current	Prices
XS2/4 XS4/3	n/o	23/4"	1-7/8"	250	.2A	60c
R060991/3	••	1 % "	1-1/16" **	250 150	.1A 100mA	55c 45c
XS4/2	n/c	1 3/4"	1"	250	.1A	550
XS10	••	3-1/8"	1-3/8"	250	.2A	60c

All the above plus 12c post, Mftd, by Plessey-Hivac

### REED SWITCHES Made by HAMLIN. Type MLC-DT. Miniature Single pole Double Throw. Low Cost-Economy Family. 28v. 110 amp. 3 watt. Form 'C'. Price \$1.25 or 10 for \$11.25. Type DRG-2. Standard general Duty application. Standard Form 'A'. 250v 1 amp. 15 watt. Single pole Single Throw. Price 80c or 10 for \$7.00.

REED SWITCH COILS Made by OSMOR.



Miniature Type MS. Part No: 95AT/12v. Coll res. 1040 ohms. 95 nominal Amp. turns 12 mA nominal current. For use with Reed switch MLC-DT. Price \$1.00 or 10 for \$8.50. Type SQ Quadriple. Will accept 4 DRG-2 Reed switches. Part No: 250AT/24v. Coll res. 516 ohms. 250 nominal Amp. turns. 47mA nominal current. Price \$1.75 or 10 for \$16.00.

for \$16.00. P & P Switches 12c Coils 20c Pairs

20c.



Electronic Audible signal. 'Sonalert' is a startling innovation in the audible signal warning field. It produces a penetrating sound by purely electronics means, Circuitry is all 'solid-state'' for maximum efficiency, lowest current requirements, and highest reliability. Operating voltage: 6-28 VDC, 6-28 VAC/VDC, 110 VAC. Operating current: 3 mA at 6v, 6mA at 12v, 12mA at 24v, 14mA at 28v. Sound output: 68-80 decibels depending on voltage. Sound frequency: 2800Hz – 300Hz – 4500Hz ± 500Hz. Model No: SC628. \$10.25 + 15c post.

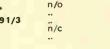


Mini version of the bove. 4 types available for either 1.5v - 6v - 12v - 18v - 24v. at 4, 12, 14 & 16mA respectively. Sound frequency of all types 3500Hz  $\pm 500$ Hz. \$7.35 + 15c post.

THE GREAT NAME FOR ELECTRONIC COMPONENTS IN AUSTRALIA

M.S. COMPONENTS CATALOGUE - PRESENTED WITH E.T.I., SEPTEMBER 1973

-



### You will always find it at M.S.C ...

### DISCATRON

GET ON THE BAND-WAGON WITH ANOTHER FANTASTIC PURCHASE FROM M.S.C.

Exclusive to us... cannot be purchar3d elsewhere, PORTABLE RECORD PLAY.NG DECK MECHANISM, Will take 7" Records at 45 rpm. Deck includes superior 12 V.D.C. Motor, High-grade sapphire Stylus delivering 180 millivolts. Complete with driving wheels, disc retainer, quick release Push-button mechanisms for take-up and Stop. All that is required to build this up to a high class player for the Home or Car is a simple amplifier and Speaker. Complete in handsome black and chrome metal case and carrying handle and fitth:3. COMPLETE as above and supplied with full building and Amplifier circuit data. ONLY \$6.50 plus \$1.00 post and packing. MUST BE SEEN TO BE BELIEVED \* \* \* \* \*

### **'RODAN' DIGITAL INDICATOR TUBE**

Type GR-112. Electronic Gas-filled Cold Cathode display device. In-line 9 - C Side viewing. Complete with 14 pin Tube Base.

### Specifications:

Anode Supply Voltage (Vdc) Mir	n. 200v
Ionization Voltage (Vdc) Max.	170v
Cathode Current (mA DC).	5 m/a
Power consumption per Electrode	e 1W
Diameter of Glass Tube	30 mm
Height of Tube (Excluding pins)	63 mm ± 3
Height of Digits	35 mm
Colour of Display digits	eon Red

MSC Price ONLY \$4.35 plus 20c post Under 1/2 of normal price. LIMITED QUANTITIES ONLY OR 5 FOR \$20,000 DATA SHEET SUPPLIED



### PLESSEY 3 + 3 AMPLIFIER.

Beautifully packed easy to build kit. Complete with volume, bass and treble controls, power supply and components (Transformer not included) and Plessey I.C.'s. Complete with comprehensive instructions. Price \$27.50 plus 50c post. (Transformer to suit \$4.75 plus 25c post).



### Apollo NUMERICAL INDICATOR TUBES

**INCANDESCENT 7 SEGMENT** 5V or 12V Types

### DESCRIPTION

\*DESCRIPTION Apolio readout tube consists of 7 special luminescent material segments in a single plane arrangement on a plack ceramic base sealed in glass. A direct ligh source for the display is provided by each of the segments. This single-plane indicating system provides an ultra wide viewing angle and superb readability. Extra long life is assured by rugged unit construction. Brightness is fully adjustable from zero output to a level easily viewed even in direct sunlight by simply varying the voltage. In addition to photography and copying being possible, any desired filter color may be selected. The utilization of Fresnel lens permits display magnification.

The Apollo incandescent readout tube is especially designed for employment in small indicating devices, i.e. measuring instruments, aircraft instruments, precision devices and electronic clocks, and operate on low voltage and current. The Apollo DA-1300 Series is therefore, ideally suited for IC decoder/driver employment.

DA1300 5∨ type without decimal point, \$4.10 each. DA1310 5∨ type with decimal point, \$4.35 each. DA1600 12∨ type without decimal point, \$4.10 each. DA1610 12∨ type with decimal point, \$4.35 each.

All 25c P & P including data sheet



### SCOOP PURCHASE!!



Full data and specifications supplied FREE with each purchase.

E!! 'VORTEX' Stereo Cassette Deck mechanism with Tape eject facility and resettable counter. Easily operated by 5 push-button (Piano key) controls, and includes High Quality 'ALPS'' recording or play-back head and erase head. Tape erase head, Tape speed 4.75cm (1-7/8") sec. Plus or minus 1.5% Wow and flutter less than 0.25%. Operates on 250VAC.

Fantastic value at only

<sup>now</sup> \$28.50 post free

### STEREO TAPE ADAPTOR (REPLAY) KIT

Kit consists of all necessary components and instructions to construct this Unit which is designed to operate with the 'VORTEX' Stereo Cassette Deck. Technical Data: 2 channel amplifier internally equalised to accept signals from tape heads and converts it to feed any amplifier system. Max. output 200m/V. Freq. response 25Hz. Power requirements are 18 volts at 6 m/a., which can be supplied by 2 x 9v batts. Complete kit of parts \$6.50 plus 25c post.



### SINCLAIR.

### SUPER IC1

SPECIFICATIONS Output power: 6 watts RMS continuous (12 watts peak). 6-80 Frequency Response: 5Hz to 100kH2 ± 1 dB. Total Harmonic Distortion: Less than 1%. (Typical 0.1% at all output powers and frequencies in the audio band (28V). Load Impedance: 3 to 15 ohms. Input Impedance: 250 K ohms nominal. Power Gain: 90dB (1,000,000,000 times) after feedback. Supply Voltage: 6 to 28V. Quiescent current: 8mA to 28V. Size: 22 x 45 x 28mm including pins and heat sink. SPECIFICATIONS



The World famous kits for the home

With FREE printed circuit board and 40 page manual. \$8.00. P & P

Constructor.



### Z.30 & Z.50 POWER AMPLIFIERS

Z.30 & Z.50 POWER AMPLIFIERSThe Z.30 and Z.50 are of advanced design using<br/>silicon epitaxial planar transistors to provide<br/>unsurpassed standards of performance. Total<br/>harmonic distortion is an incredibly low 0.02% at<br/>15w (8,2) and all lower outputs. Whether you use<br/>Z.30 or Z.50 amplifiers in your Project 60 system<br/>will depend on personal preference, but they are<br/>the same size and are intended for use principally<br/>-with other units in the Project 60 range. Their<br/>performance and design are such, however, thatZ.50s and Z.30 may be used in a far wider range of applications.

**SPECIFICATIONS (Z.50 units are interchangeable with Z.30s in all applications).** Power Inputs: Z.30 15 watts R.M.S. into 8 ohms using 35 volts: 20 watts R.M.S. into 3 ohms using 30 volts. Z.50 40 watts R.M.S. into 3 ohms using 40 volts: 30 watts R.M.S. into 8 ohms using 50 volts. Frequency response: 30 to 300,000 Hz  $\pm$  1dB. Distortion: 0.02% into 8 ohms. Signal-to-noise ratio: better than 70dB unweighted. Input sensitivity: 250mV into 100 K ohms (for 15w into 8 0). For speakers from 3 to 15 ohms impedance.'Size: 14 x 80 x 57 mm. Built, tested and guaranteed with circuits and instructions manual. Z.30 \$13.00. Z.50 \$16.00 P & P 50c.



### STEREO 60 PRE-AMP/CONTROL UNIT

STEREO 60 PRE-AMP/CONTROL UNIT Designed specifically for use on Project 60 systems, the Stereo 60 is equall suitable for use with any high quality power amplifier. Since silicon epitaxial planar translstors are used throughout a really high signal-to-noise ratio and excellent tracking between channels is achieved. The Stereo 60 is particularly easy to mount. Specifications — Input sensitivities: Radio — up to 3mV. Mag. p.u. 3mV: correct to R.I.A.A. curve  $\pm 1dB : 20$  to 25,000 Hz. Ceramic p.u. — up to 3mV : Aux — up to 3mV. Output: 250mV. Signal-to-noise ratio: better than 70dB. Channel matching: within 1dB. Tone controls: TREBLE + 12 to -12dB at 10 kHz: BASS + 12 to -12dB at 100Hz. Front panel: brushed aluminium with black knobs and controls. Size: 66 x 40 x 207 mm. Built, tested and guaranteed \$31.00. P& P \$1.00.

WE STOCK THE FULL RANGE OF SINCLAIR PRODUCTS. — Please send your enquiries.

### THE GREAT NAME FOR ELECTRONIC

COMPONENTS IN AUSTRALIA

### M.S.C prices are the LOWEST .....

CARGARD

### CARGARD

### CAR BURGLAR ALARM

CARGARD 100HR A fully automatic car burglar alarm which can be installed in minutes in any 12 volt vehicle. (It detects any disturbance in the electrical system of the car e.g. when a door courtesy light operates — so it eliminates all

operates — so it eliminates all special wiring, door switches and other installation problems). An electronic exit/entry delay is included in the module so the unit can be switched on from inside the car before the driver leaves. The output is a pulsating horn relay which automatically resets after three minutes. A full set of parts, assembled and tested with detailed instructions for the do-it-yourself man to install in any 12 volt car is available for \$29.50 including post and packaging. CARGARD is fully guaranteed by the manufacturers for 12 months from date of purchase. \$29.50 complete.



### FOR 1 MONTH ONLY

M.S.C. Trimming Tool kit in handy plastic wallet Given with every purchase of \$10 and over



### VERNIER DIALS

All the listed types are constructed with heavy black bakelite base and nickel-silver diai plates, with deeply etched clearly legible scales. Moulded knob with fluted grip, Internai parts of phosphor bronze and brass for long life dependability. No back lash, positive logging can be read to 1/10th of a degree. Planetary drives in either ratio in 180 degrees counter clockwise.

632		
	<b>(</b> )	h
200	-6	

		Size			Rotation	Price
Type No:	Scale:	A	B	MM	Ratio	each
BN-900	0—10	43	32.5	36	8:1	\$3.60
BN-910	Frequency	43	32.5	36	8:1	\$3.60
BN-920	0—100	57	42	50	10:1	\$4.20
BN-930	Frequency	57	42	50	10:1	\$4.20

I.C. TEST CLIP A most useful piece of equipment for the test bench. In Red or Black. 55c each plus 10c post & packing.

### **RECORDING TAPE & ACCESSORIES**

High quality Cassette Tapes by two famous manufacturers, TDK. Super Noise. Low Dynamic 30 Hz-20 kHz. C60 SD \$3.45. C90 SD \$4.15, C120SD \$6.85. All P & P 30c.



TDK Low Noise De-Luxe C30 \$0.95, C60 TP \$1.75, C90 TP \$2.25, C120 TP \$3.25. All P & P 30c.

HC-1 TDK Head Cleaner \$1.60, Compact Head Cleaner \$1.35. All P & P 30c.

SONY Low Noise Cassette Tapes. C60 \$1.65, C90 \$2.20. All P & P 30c.

### TRANSFORMERS



### VERSATILE RANGE OF LOW HEIGHT POWER TRANSFORMERS

These transformers comply with the requirements of Australian Standard C126, where applicable, with respect to insulation and winding construction. All the transformers in this range are suitable for connecting to 240 Volts 50 Hz, single phase supply and are nominally rated at 20VA. Dimensionality they are identical, with height limited to 1<sup>1</sup>/<sup>2</sup>" width 2-3/8", length 4-5/16" and mounting centres 23/32" by 3-27/32 inches. Each transformer is provided with two identical secondary windings which permit series or perallel operation, are fitted with round pin terminations and are supplied with a set of six leads with shrouded recepticals.

shrouded recepticals.



Approximate current in Amps shown in brackets. Price \$5.25 + 25c P & P.

"HUSKY' BATTERY CHARGER Type TSB143 Specifications: 240/250 volts 50 Hz. Input. — 12 V.D.C. 4amps Output Dimensions: 34" H, 34" W, 54" L. Wt: 3.8lbs. Case injection mouided in unbreakable polycarbonate plastic case. 5amp. glass cartridge "IN LINE" fuse, Guaranteed for 90 days. Price \$18.00 each plus 50c P & P.

### A & R MAINS TRANSFORMERS – 240 Volt Primary.

Туре: 2155	Current:	Secondary Volts:	Price:	P & P
2155	1 amp	6.3 -7.5 -8.5 -9.5 -12.6 & 15 volts	- 4.75	5 Oc
6672	1 amp	30-27.5-24-20- 17.5 & 15 volts	5.95	50c
5508	2 amp	6.3 volts X 2	6.50	75c
7243	2.4 amp	50-40-33-25-19 or 50V C.T.	9.75	\$1.00
6978	2 amp	6.3-7.5-9-10.5-12.6 & Minus 15 volts (or		
		15V C.T.	5.95	75c
5509	5 or 2.5 amp	12.6 or 25 volts	7.25	50c
5755	1.25 amps	40V C.T.	6.40	50c

- SOLDERING IRON TRANSFORMERS
   5577 Primary Volts 240 Sec. Volts 3.3 Sec. Watts Max. 100 Inst. For quick heating Irons. Outlet has screw type terminals. \$8.50 plus 50c P & P.
   SCOPE Primary Volts 250 Sec. Volts 3.3 Sec. Watts Max. 100 A superb transformer for all your soldering needs. \$8.75 plus 75c P & P.
   W3A JABEL type Approved Soldering Iron Transformer. Variable voltage 5, 6 & 7 volts. Iron retaining stirrup mounted on transformer. Has carrying handle and Indicator iight. 40 watts rating: \$10.95 plus 75c P & P.
   W3C Economy version of the above but only 6 & 7 volts. \$7.45 plus 75c P & P.

THE GREAT NAME FOR ELECTRONIC



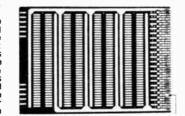
M.S.C. PAGE 10

M.S. COMPONENTS CATALOGUE - PRESENTED WITH E.T.I., SEPTEMBER 1973

### Full Warranty ... Buy More ... Save More at M.S.C.

### **D.I.P. PLUG BOARDS**

VERO D.I.P. Boards may be used for mounting and interconnecting dual-in-line



VERO D.I.P. Boards may be used for mounting and interconnecting dual-in-line packages for development applications, as well as production runs where variations of the basic design may be required. Power rails are positioned adjacent to all D.I.P. locations and are connected to the outer contact fingers. Duplicate power rails are reproduced on the reverse side and have been specially provided in order to reduce power rail impedance, the lay-out pattern permits the mounting of packages having any number of terminations provided they are on 0.1" centres. When fitted in horizontally mounted Card Frames the D.I.Ps are positioned in parallel vertical rows to permit maximum possible cooling by convection. D.I.P. Boards are punched overall with a matrix of holes on 0.1" centres ready to accept dual-in-line packages or I.C. sockets. Plain holes off the copper tracks can be used for terminal pin interconnection of circuit networks.

#### Types available:

	ector Price 0 \$5,35 Pol \$3,25
--	---------------------------------------

### EDGE CONNECTORS FOR O.I.P. PLUG BOAROS

For 11821 \$3.50 comolete with 2 mounting feet, For 12759 \$2.50 complete with 2 mounting feet, Eno Guides \$0.45.



AMPHENOL 143 Series Edge Connectors. Mates with .054"..071 PC Boards. Part No: 143-015-01. 15-way. Gold plated contacts and solder lug terminations. Our price only \$1.75 P & P 25c.

Dulos

#### FULLY PIERCED VERO BOARD



Pt. NO.	Lengin	TT I U UI	<u> </u>		FILGH	11100
122	17.9"	3.744"	34	179	0.1" × 0.1"	\$2.95
123	17.9"	4.7"	36	179	0.1" × 0.1"	\$3.90
2/7003	17.9"	3.394"	16	89	0.2" x 0.2"	\$2.45
6/7006	17.9"	4,994"	24	89	0.2" x 0.2"	\$3.25
41/1501	17.0"	2.544"	16	113	0.15" x 0.15"	\$1.85
44/1505	17.0"	3.744"	24	113	0.15" × 0.15"	\$2.60
Legend: '	C' No. of	pierced Co	pper	Strips, 1	F' Rows of Holes.	
		ove 25c po				

Enquiries for any other type of VERO board are welcome as we do carry the full range. The above are the most popular and consequently carry a larger stock.

VERO accessories are also a stock item - Please let us know your requirements.

### VERO MATRIX BOARD 0.1" Pitch

Туре	Length	Width	Rows of Holes Across	Rows of Holes Down	Price			
PB/522 PB/111800 PB/112002 PB/112003 PB/112006	17.9" 6.95" 6.95" 9.95" 15.00"	3.744" 2.6" 6.1" 7.9" 1.75"	179 61 61 91 149	34 22 57 57 16	\$1.65 1.00 1.85 2.65 1.25			
Post and Packing on above 25c each								

### **VERO ACCESSORIES**



#### PIN INSERTION TOOL

These tools with a new style handle are designed to aid the insertion of Terminal Pins. A Terminal Pin is pushed into and lightly held by the end of the tool, and when inserted into a hole in the Veroboard, the tool is removed leaving the pin correctly positioned. Aithough very simple in design and application it will be found that an insertion rate in excess of 1,000 per hour can be achieved.

THE GREAT NAME FOR ELECTRONIC

Pt. No: IT/2150 IT/2151 IT/11772/4 IT/11772/5 For Use with: .052" Pins .040" Pins Plus 15c P & P each





### SPOT FACE CUTTER

This cutter when used by hand or with the handle removed and fitted in a bench drill, will remove the copper strips locally to make a copper break. Best results are obtained when light pressure is used. The handle of this cutter is of the same design as the Pin Insertion Tool. Part No. 2002. Price \$1.25 P & P 15c.

#### CARD HANDLES



Attractively styled to sult per Ne. CH/10036 Per Ne. CH/10037 Per Ne. CH/10035 modern industrial applications, this unique range of P.C. Card Handles has been specially designed with user requirements in mind. Two of the Handles, Part Nos. 10035 and 10037 have a specially designed clip-on feature, which enables them to be assembled onto a PC Board which has been pre-drilled with one or two holes respectively. Handle Part No. 10036 is attached by means of two 6 BA nuts or Chorbet rivets. All three handles have provision for Card Identification Part Nos. 10036 and 10037 have three recesses to take self-adhesive identification labels, and Part No. 10035 has three small circular recesses for colour code identification. Part Nos, 10036 and 10037 are suitable for use with P.C. Boards mounted at a minimum of .04" pitch and when using Part No. 10035 boards can be to a minimum of 0.25" spacing. All Card Handles are designed for use on  $\frac{1}{16}$ " P.C. Board, although Part No. 10036 can accommodate other thicknesses. Noryl is

Part No. 10036 can accommodate other thicknesses. Noryl is adversely affected by some solvents. Handles moulded in alternative materials can be supplied.

### SOLDERING IRONS & EQUIPMENT

SCOPE... Known & respected throughout the World. The perfect soldering instrument for the Hobbyist-Technician & Laboratory use. Heating time only 5 to 6 seconds. All models has switching feature built into the handle for ease and safety of operation. Will perform all functions of conventional slow-heating irons rated from 40-150 watts. Operates from Scope or A & R iron Mains transformers (see Transformers on Page 10). All SCOPE irons are packed in a durable and re-usable plastic touch pack which will keep the iron free from dirt when not in use, but will also make a handsome gift.

Scope Standard Iron, \$6.45; Mini-scope Iron, \$5.95; Scope De-luxe, \$7.20; P & P 50c.

SPARES FOR SCOPE IRONS Copper Tips (Standard) \$0.15; Copper Tips (Instrument), \$0.15 Barrel (Standard), \$1.25; Barrel (Stainless Steel), \$2.20; Element (Carbon), \$0.15; Push Rod Assembly, \$1.35; Flex Lead, \$1.60; Handle complete, \$2.75; Switch ring, \$0.40.

### SPARES FOR MINI-SCOPE

Copper Tips, \$0.15; Barrel (Stainless Steel), \$1.60; Switch Lever, \$0.80; Flex Lead, \$1.10; Handle Brass sleeve, \$0.85; Handle, brass sleeve, \$0.80.

MICRO SOLDERING IRONS Miniature Type. The 'MICO' Soldering Iron is a lightweight, precision made tool developed by electronic engineers to fulfil the specialized needs in both the electronic and auotmotive industries. Very rugged design which will give it many years of good service. Fully guaranteed for 3 months, with a repair and spares service that is second to none.

Туре	Wattage	Voltage	Color of Handle	Price
4/10	10 watts	6v	RED	\$4.75
6/10	10 watts	6v	BLACK	\$4.75
12/10	10 watts	12v	GOLD	\$4.75
4/20	20 watts	4v	RED	\$5.65
6/20	20 watts	6v	BLACK	\$5.65
12/20	20 watts	12v	GOLD	\$5.65
12/70	70 watts	12v	BLACK	\$7.85
		• · · · · ·		

All Irons P & P 50c. All spares available for MICO Irons . . . enguiries welcomed.

ETCHING KITS Packed specially for us. Kit is packed in Plastic case (Suitable as a board dip) and contains 2 pieces of single-sided P.C. Board for Initial experimentation, Ferric Chloride, Resin, Etching Pen & Full instructions. Only obtainable from us. ONLY \$1.75 plus 25c P & P.

SOLOER 11b Cartons of 5 core solder \$2.50 P & P 50c.



### M.S.C., for the Best in component Value

### **SPEAKERS & HEADPHONES**

PHILIPS ... the great sound in Speakers. For the most exciting sound innovation of the Seventies ... with the PHILIPS QUADREFLECT SYSTEM.

 
 Model No:
 Size:
 Impedance

 AD5060/W8
 5"
 8 ohms

 AD7065/W8
 7"
 8 ohms

 AD8065/W8
 8"
 8 ohms
 Power Handling Res. Freq. Freq. Range. Price: 10W rms 50 Hz 50-4200 Hz \$11,50 20W rms 20W rms







50-2000Hz

35-1800Hz

\$12.50

\$14.50

AD----/W8 WOOFER

TWEETERS - High Fidelity Dome Type

Model

AD0160/T8 1" 8 ohms 20W rms 1kHz 1kHz-20kHz \$10,90 Stereo kit comprises 2 Tweeters as above plus Crossover Capacitors & full instructions. In presentation pack. Only \$20.50

A complete Cross-over Network for Stereo systems. Kit consists of 0.5 mH Air-cored Coil, 2.1 mH Choke, 8mfd. capacitors and P.C. Board with full instructions. \$5.50 plus 50c P & P.

KAD 3WX. As above but 3 way system (ready mounted & wired) \$11,50 + 50c P & P

STARVOX High Quality Woofers at Australia's Lowest prices.

Model \$\$2000B 8" 8 ohms 23W rms \$\$1600B 6½" 8 ohms 18W rms **M.S.P.** 5" x 3" 8 ohms 3W rms 40-60 Hz 60-80 Hz \$3.25 40-10kHz \$14.00 60-11kHz \$12.00 All 50c p. & p. MODEL SS2000B

WINSTAR Miniature Transistor Type Speakers, TYPE 'A' 3'' 8 ohms \$2.00 plus 20c post. TYPE 'B' 2'4'' 8 ohms \$1.85 plus 20c post. ALL NEW AND INDIVID-UALLY PACKED.

Model RE500. 4 Speaker, 3-way System Bass Reflex. 25W rms. 30-20kHz Frequency Response. Housed in Teak cabinet 25" High x 15" Wilde x 12" Depth. Has 2 3" Tweeters, 1 6½" Mid-range & 12" Woofer all of 8 ohms impedance. A really high class speaker system and very moderately priced. Wt: 46lbs. \$110 Plus \$3 P & P.

#### CAR SPEAKERS.

KG705 — 5¼" Speaker 8 ohms, complete with Circular Chrome Grille & Hook-up wire. Flush mounting. \$7.25 or \$13.95 pair. P & P 75c.

KG705∨ — Same as KG705 but with black Vinyl Grille & Frame, \$7.50 or \$14.00 pair P & P 75c.

CR-405 — 4½" Speaker 8 ohms, complete with Flush mounting rectangular speaker Grille in moulded bakelite, \$6,00 or \$11 pair. P & P 75c. KS709 — 5" 8 ohms speaker mounted in a handsome Plastic cabinet with sloping front, black with chrome embellishment. Complete with hook-up wire & fixing screws, \$7,50 or \$14 pair P & P 75c.



#### EXTENSION SPEAKERS

SP. 1 – 4" x 6" 8 ohm 4 watt Speaker in woodgrain cabinet complete with volume control. Size: 200x135x90mm. \$9.55 plus \$1.00 P & P.

SP.3 — 5" 8 ohm 5 watt Speaker in woodgrain cabinet complete with volume control. Size: 222x172x90mm. \$11.55 plus \$1.00 P & P.

SP.2 — 5" 5 watt 8 ohm speaker in woodgrain cabinet complete with volume control. Size: 240x165x95mm. \$10.55 plus 75c P & P.

REFLEX SPEAKER RUH-5 — 5" Horn Type, Finished in Grey hard baked enamel, making it suitable for outside use, \$8,50, plus 50c p & p.

SP.3

SP.2

S.P

**STEREO HEADPHONES** 

Below is a popular and moderately priced range of Stereo Headphones. Manufactured to stringent specifications by the makers of the 'ALPHA' brand electronics company of Japan, M.S.C. can fully recommend these for long and efficient service. Fully guaranteed and all handsomely gift packed.

Type HP.6 - Very popular and economical. Padded ear-muffs, complete with leads & Stereo plug. \$5.35 plus 50c P & P.

Type SDH.7D - De-luxe headphone. Fully padded Earphones and headband. ½ watt, 25-17kHz 4-16 ohms. Complete with 10 ft spiral cord and Stereo plug. \$9.25 plus 50c P & P.



Type SDH.7DV - Deluxe Headphone, with fully padded Earphones and Headband. ½ watt, with so Volume control for each channel and includes a Stereo/Mono switch. 25-17kHz - 4-6 ohms. Complete with 10 ft spiral cord and Stereo plug. \$11.00 plus 50c P & P.

HP.55 - Deluxe Headphone with fully padded earphones & headband. ½ watt with a slide volume control for each channel. 20-18kHz - 4-16 ohms. Complete with 10 ft of Spiral cord & stereo plug. \$12.25 plus 50c P & P.

SDH.205V – High quality Headphone. Fully padded earphones & headband. Chrome fittings. ¾ watt – 18-20kHz. Volume control for each channel \$16.00 plus 50c P & P.

HP501W - A Superb Headphone, with fully padded earphones & headband. Full Wide Range with 2 speakers in each earpiece. Magnetic circuit using Alnico 5-system magnet. ½ watt - 16-22kHz - 4-16 ohms. Separate volume control and Tone control for each channel. \$25.50 plus 50c P & P.

HP.504CH - Another superb Headphone. With fully padded earphones & headband. This is a 4 channel headphone and uses 2 stereo plugs with inbuilt Wide Range speakers. 0.2 watt - 16-22kHz 4-16 ohms. Another must for the connoisseur. \$23.75 plus 50c P & P.

CB.501 - Control Box Adaptor for 2 Stereo Headphones. Has 2 slide volume controls for Left & Right channels for both headphones. In handsome moulded case this is complete with cord and plug. \$8.75 plus 30c P & P.

**COMPONENTS IN AUSTRALIA** 





THE GREAT NAME FOR ELECTRONIC

M.S. COMPONENTS CATALOGUE - PRESENTED WITH E.T.I., SEPTEMBER 1973

KS.709



### We Buy in Bulk ... Means lower prices to you ...



# Legend: VCS - Std. DPST Switch. VCU = Std. Bush mounted Single. VGU = Std. Bush mounted 2-Gang. VCU Range: 1K, 2.5K, 5K, 10K, 25K, 50K, 100K, 250K, 500K, 1M, 2M, & 5M (Linear only). Available in Log. or Lin. 45c each. VCS Range: As above but no 5M. Log or Lin. 90c each. VGU Range: 10K, 25K, 50K, 100K, 250K, 500K, 1M & 2M. Log or Lin. \$1.40 each. SLIDE POTENTIOMETERS Standard single. For silky smooth action, precise control of variation with ultra modern appearance. Available. eltherin Log or Linear. VSU R..nge: Linear ('A' Curve) 1%, 5K, 10K, 25K, 50K, 100K, 250K, 500K, 1M & 2M, 90C each. As above but in Log ('C' Curve) 5K, 10K, 50K, 100K, 500K, 1M. 90C each. VSG Range: (Gang + or - 3dB). Linear ('A' Curve) 25K - 50K - 100K -250K - 500K - 1M & 2M. Log ('C' Curve) 10K - 25K - 50K - 100K -250K - 500K - 1M & 2M. \$1.85 each. Post & Pkg. on all sliders 12C. WIRE WOUND POTENTIOMETERS Manufactured by a very reputable Japanese electronic company. Made specifically for T.V. these are extremely well constructed and can be vertically mounted direct to P.C. board. The control knob of polythene is an integral part of the construction. Resistance: 5 - 10 - 20 & 250 Ohms 1 watt. 80c each. 20 - 500 - 500 ohms - 25Kohms 2 watt. 95c each. 12c P & P. Enclosed type Wire Wound potentiometers: 3/8" x ¼" Spindle. In the following values. 5 - 10 - 15 - 50 & 100 ohms. \$1.15 each. 12c P & P. each. UNCLASSIFIED POTENTIOMETERS

RESISTORS

BEYSCHLAG ... The finest resistor in the world. The resistor rods are of a high grade aluminium oxide ceramic produced by BEYSCHLAG. They meet the requirements for all types of resistive layers due to their excellent physical and chemical properties. We offer you the following range in either 1% or 2% tolerance.

To lowing range in either 1% or 2% to lerance. 2% 3 watt in the following values:--1100hms - 4.3K0hms - 6.2K - 13K -20K - 43K - 75K. All 3w 14c each 2% 2 watt: 12 - 27 - 33 - 39 - 82 - 130 - 160 - 200 - 240Ω - 360 - 7500hm. 1.6K -5.1K - 16K - 20K - 33K - 82K - 150K - 180K - 270K - 330K - 390K - 560K -820K - 1M - 1.2M - 1.5M - 1.8M - 2.7M - 3.3M - 3.9M - All 2w 13c each. 2% 1 watt: 8.2 - 68 - 82 - 100 - 110 - 120 - 160 - 220 - 240 - 430 - 750 ohms - 1.1K - 4.3K - 9.1K - 13K -166K - 160K - 300K - 360K - 620K -166 - 160K - 300K - 360K - 620K -1750K - 910K - 1.1M - 1.3M - 1.5M -2M. All 12c each. 1% 4 watt: - 8200hms - 330K - 390K - 470K - 620K. All 15c each. 2% 4 watt: -51 - 100 - 180 - 200 - 240 - 300 - 560 - 6000hms - 1.3K -31.6K - 56K - 64.9K - 215K. All 9c each 2% 1/3 watt: - 10 - 12 - 18 - 27 - 33 - 47 - 68 - 140 - 330 - 6800hms -1.2K - 1.5K - 1.8K + 1.96K - 3.9K -6.8K - 566K - 150K - 180K - 270K -330 - 430 - 560 - 610 ohms - 1.K -1.1K 1.2K - 1.6K - 1.8K - 3.6K - 3.9K - 4.7K - 6.1K. All 10c each. 2% 1/2 watt: - 12 - 15 - 91 - 130 - 300 + 400 - 910 ohms - 24K - 62K - 75K - 240K - 430K - 470K. All 8c each. PLEASE NOTE:- 0ur 'STARPAC' Offer of 50 assorted 1 & 2% BEYSCHLAG resistors at \$2.50 per Pac. PHILIPS 5% Resistors - 4 & 1/2 watt all values at 42 cent 1 of 50 assorted 1 & 2% BEYSCHLAG resistors at \$2,50 per Pac. PHILIPS 5% Resistors — ¼ & ½ watt all values at 4c each. 1 watt all values at 7c

### I.R.C. WIRE-WOUND RESISTORS

I.R.C. WIRE-WOUND RESISTORS 6.8Kohms 6 watt Vitreous Wire wound resistors 15c each — 3.9Kohms 3 watt Vitreous Wire wound resistors 10c each — 270ohms 3 watt Vitreous Wire wound resistors 10c each — 220hms 5 watt Vitreous Wire wound resistors 12c each — 30ohms 20 watt Tubular Power Wire wound adjustable resistor. 40c each — 400hms 20 watt Tubular Power Wire wound resistor 30c each — 900hm 20 watt Tubular Power Wire wound resistor 30c each — 2.2Kohm 5 watt Tubular Power Wire wound resistor 12c each — 750hms 10 watt Tubular Power Wire wound resistor 15c each — 3000hms 50 watt Tubular Power Wire wound resistor 45c each.

PLEASE REMIT WITH POSTAGE We hold many thousands of different grades and values in resistors. If you are in need of that 'odd bod' let us know and we'll try to assist.

	S.	2	5 A		1 Mail	9	))
ł	A	в	0		E	F	=
	Make Ducon I.R.C. Aerostat Aerostat Darston Darston Darston	Curve 'A' 'A' 'A' 'A' 'A' 'A' 'A'	Value 100Kohms 250Kohms 500Kohms 1Kohms 1Mohm 500ohm 1Kohm 25Kohm	Spindle 2 1/8" × ¼" 1 5/8" × 1/8" 1 5/8" × 1/8" 5/8" × ¼" 1" × 1/8" Trim Trim Trim Tabove Pots. 12c P	Type Push-on Switch Split shaft Standard Split shaft Miniature Miniature	Pix A B C D E F F	Price 65c 50c 35c 35c 75c 75c 75c

Thousands of other types in stock at the lowest prices in the Country. It will pay you to enquire first before purchasing elsewhere.



VC2



TRIMPOTS

TYPE VIOKS

TYPE PMD 100ohms -

Kohms 220Kohms types

500Kohms -1Mohms.

TYPE KOA VTU Resistance Range Standard stock values: -5000 hms -1 K -2K - 5K - 10K - 25K - 50K - 100K - 250K - 500K - 100K - 250K - 500K - 10M - 2M. 25c each plusno st

#### HORIZONTAL MOUNTING TRIMPOTS

2.2Mohms & 5Mohms only. 25c each.

#### MINIATURE POTENTIOMETERS

Plessey Preset Type MPWT/PC

(Dealer) This range of miniature preset potentiometers use the Plessey They are intended track construction. They are intended for mounting on insulated or printed circuit boards and connection to the wiper arm is made through the centre mounting stud or pin. The knobs are made with acetal resin enabling the maximum a m bie nt o per a ting temperature to be increased to 70 deg. C. A moulded in arrow on the knob enables you to Indicate the position of the wiper on the track.

In 1Kohms & 10Kohms 'A' Curve (Linear). Rating: ¼ watt. Effective rotation: 230deg. min. 90c each plus

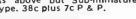
IRH. 'P' Type Presets. Linear Taper <sup>1</sup>/4watt. Voltage rating 500V. 150 ohms & 1500 ohms . 25c each plus 7c post.

MINIATURE VOLUME CONTROL WITH SWITCH Suitable as Transistor replacement, With 5/8" Knurled & Split Shaft, standard ¼ Dia spindle, Type VC4, Resistance 5Kohms. 55c each plus 7c post.

TYPE VC1. Standard replacement volume control and switch for most Transistor Radios. 5Kohms. 35c each plus 7c P & P.

TYPE VC.2 As above but 'National' type. 40c plus 7c P & P.

TYPE VC.3 As above but Sub-miniature type. 38c plus 7c P & P.



### We Avoid Price Uplifts .....

### **MICROPHONES**

DM, 402. Dynamic microphone supplied complete with handsome adjustable table stand, Impedance 50,000 ohms. \$5.50 + 50c post.

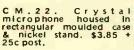


TW.210. Cassette type microphone with built in switch & plastic stand. Impedance 200 ohms — non directional. \$2.65 + 30c post.

UDM.105. Cardiold Dynamic microphone (Omni-directional Dual impedance, hand-held high-globe type). Die cast of semi-polished chrome. Built in wire mesh screen. on-off/high-low switches. Equipped with Mike-holder & shielded cable. Impedance: High 50,000 ohms, Low 600 ohms. Sensitivity: -57dB/1000cps. Freq. response: 100-10,000 Hz. \$20.00 + 65c post.



DM.17. Cassette type microphone. Omni-directionai, complete with Mike-holder & 3' shielded cable with remote control plug. Packed in individual plastic case. Impedence 200 ohms. \$3.75 + 25c post.



-

DM.230. Cassette type microphone, Dynamic, Omni-directional. Cable has 3 conductors, one shielded remote control switch or ON/OFF switch. Impedance 200 ohms. Frequency response 100 Hz - 8000Hz. Finished In Chrome & Black. \$3.55 + 25c post.



DM.109. Dynamic microphone (Omini-directional) Hand-held ball type microphone, Die-cast on beautiful satin chrome finish, With on/off switch, Mike-holder & shielded cable. \$15.50 + 65c post.

### INTERCOMS

KE.117. An ultra efficient 2 Station solid state intercom unit, sturdily constructed in handsome moulded cases. Will operate up to 500'. Suitable for mounting on wall or desk use. Master unit has volume control, and comes complete with battery and 50' cord. \$10.75 + 65c.



KE.630. As above but with 1 Master & 2 Slaves. \$18.50 + 75c post.

KE.720. As above but with 1 Master & 3 Slaves, \$23,50 + 75c post.

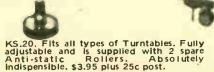
### **CARTRIDGES – MAGNETIC – CRYSTAL – CERAMIC**

### "JELCO" Magnetic-Styli - HEADSHELLS

Supreme quality at Low prices — Fully Guaranteed. — Individually packed in clear moulded case with full data. MC.12 MODEL MC1.5 MC.12D Frequency Response 15~20,000Hz 10~27,000Hz 10~27.000Hz 5mV at 1.000 Hz/50mm/sec 5mV at 1 000Hz/50mm/sec 5mV at 1.000Hz/50mm/sec Sensitivity Channel Balance ±0.1dB at 1,000Hz ±0.5dB at 1,000Hz ±0.5dB at 1,000Hz Channel Separation 25dB or over at 1,000Hz 27dB or over at 1,000Hz 27dB or over at 1.000Hz 4.5KΩ at 1,000Hz 2.2KΩ at 1,000Hz 4.5KΩ at 1 000Hz Impedance D.C. Resistance Ω006 Ω000 600Ω 50KΩ ~ 100KΩ Load Resistance 50KΩ ~ 100KΩ 50KΩ~100KΩ 8 x 10<sup>-6</sup> cm/dyne 13 x 10<sup>-6</sup> cm/dyne 13 x 10<sup>-6</sup> cm/dyne Compliance 0.3 x 0.8mil Elliptical Diamond Stylus 0.6mil Diamond 0.5mil Square Diamond Needle Pressure 1.2gr ~ 2.2gr 3gr ∼ 5gr 1.2ar ~ 2.2ar 6.5gr \$10,00 Empty Weight 5.6or 5.6ar \$12 00 \$17.00 Prices ALL PLUS 25c POST UNIVERSAL 1/2" MOUNTED HEADSHELLS M.100 Crystal Mono \$1.75 -20 M.241 — Crystal, Mono \$2.50. S.243 — Crystal, Stereo \$3.45 MC.241 — Ceramic, Mono \$2.60 SC.243 — Ceramic, Stereo \$3.50 JS.10 \$3.75 JS.20W \$4.00 + 15c post. + 15c post. BLACK COATED BRUSHED ALUMINIUM FINISH FINISH S., a 111 M.110 - Crystal, Mono \$1.75 \$.110 -\$3.10 MC.110 \$1.75 - Crystal, Stereo Crystal, Stereo SC.303 Ceramic, Stereo - Ceramic, Mono \$.144 \$4.00 SPECIFICATIONS FOR CARTRIDGES CARTRIDGES: Packing: Stylus: Sealed Plastic Bag Inside Printed Carton Sapphire - All Items

MODEL	MC - 110	MC - 241	M – 241	M - 100	M - 100
Ουτρυτ	0.6V at 1000 . 5 cm sec	0 55V at 1000°, 5 cm sec	2 2V at 1000 s 5 cm sec	2 2V at 1000°, 5 cm sc	3.0V at 1000% 5 cm/sec
COMPLIANCE	3 X 10 <sup>-6</sup> cm dyni	1.5 X 10 <sup>-6</sup> cm dyna	1.5 X 10 <sup>-4</sup> cm dyne	1 2 X 10 <sup>®</sup> cm ciyno	1.0 X 10 <sup>6</sup> cm /dyne
NEEDLE PRESSURE	4 - 6 grs	6 - 8 ms.	8 - 8 grs	6 - 8 grs	5 — 7 ars.
RESPONSE	0 - 15 000 1	30 - 15 001	30 - 15,000%	30 15,000°a	30 - 15,000%
WEIGHT	2 Sers	6grs	6ors	3grsi	3en.
	and the second				
MODEL	S - 243	5-144	S – 110	SC - 243	SC - 303
OUTPUT	1 2V st 1000** 5 cm mc	1 OV at 1008 5 cm/acc	1 2V at 1000% 5 cm sec	0.5V at 1000 a 5 cm uer	0.42V at 1000% 5 cm/sec
COMPLIANCE	1 0 X 10 <sup>6</sup> cm dyne	1 0 X 10 cm dym	1 2 X 10 m dyne	1 2 X 10 cm /dyne	2.7 X 10 <sup>-6</sup> cm /dyne
CHANNEL SEPARATION	15db	10db	15db	25db	18db
NEEDLE PRESSURE	((()))	6grs	6grs.	Agrs	Agrs.
RESPONSE	30 - 15.000%	30 ~ 15,000 %	10 - 15,000°,	30 - 15,000° <sub>A</sub>	30 - 15,000=4
WEIGHT	6.5grs	3 agrs	3grs	8 agrs.	6 20°s

### **DISC CLEANER**



LORIMIER 12volt DC Relay. 3-pole change-over 6 amp contacts. Complete with clear ORIMIER 12volt DC Relay. plastic cover. Only \$3.50 P&P 25c.

COMPONENTS IN AUSTRALIA



### THE GREAT NAME FOR ELECTRONIC

M.S.C. PAGE 34

M.S. COMPONENTS CATALOGUE - PRESENTED WITH E.T.I., SEPTEMBER 1973

### M.S.C. The money savers


### TURNTABLES AND BASES

### apan **MUSIC MAKER BELT DRIVE TURNTABLES** QUALITY PRODUCTS AT A MODEST PRICE\*\*\*

General specifications for all models: For operation on 24C volt/50 Hz; Stereo magnetic cartridge with diamond stylus — wired ready for Audio and A.C. input. Belts — Neoprene rubber. Speeds — 33-1/3 and 45 R.P.M. Turntables are all of 12" diecast aluminium. Shielding is incorporated in all models. Wow & Flutter — Less than 0.2% WRMS measured with RMS sealed meter through ear curve. Starting voltage — Less than 80% voltage without load. Speed variation (at nominal voltage) 45 RPM. — 45.11 to 46.15 RPM. 33-1/3 RPM — 33.33 to 34.09 RPM. BMU-121 Motor 4 pole Induction. BRU-121 & BFU-121 4 Pole Syncro.



BFU-121/Bc Base & Cover Teak or Walnut \$25.00 plus \$1.00 P & P.



### 12 months warranty on all APAN Models,

### CASSETTE RECORDERS



The Sound of Excitement

The choice of three portable EXPO Cassette Recorders for Go-anywhere enjoyment, Each unit is fully transistorised for absolute reliability and for AC/DC operation.

Model VC-100/AC. Recorder & Radio. In handsome 2 colour Case. Frequency response — 100-7500 Hz. Output — 500mW. - 100-7500 mz. Output - 500mW. Wow & Flutter -0.3%. Complete with Microphones, batteries, Cord & Blank cassette. \$68.50 plus \$2.50 P & P.





Model KC-500AC/Dc. In handsome 2 colour Case. Frequency response – 100-7500 H2. Output 500mW. Wow & Flutter. 0.35%. Complete with Microphone, batteries, Cord & Blank cassette. Cord & Blank cassette \$38.50 plus \$2.50 P & P & P.

Model KC-803S/AC. In handsome 2 colour Case. Frequency response — 100-8000 Hz. Output 600mW. Wow & Flutter 0.35%. Complete with Microphone, batterles, Cord & 2 Blank cassettes. \$48.50 plus \$2.50 P & P.



### AMPLIFIERS

... the Name of Quality coupled with Modest prices. Best standards with best performance ... GO NOW WITH EXPO\*\*\*\*\*\*



Model TA-3100The EXPO TA-3100 is a top grade stereoHi-fi Amplifier which incorporates thebest features of higher priced similarunits, and will give years of perfectunits, and will give years of perfectvour hi-fi equipment. Case in Teak orYournoi facility. Frequency response: 20-40000 Hz, Power output:24 Watts RMS (2 x 12) 50 Watts peak. Features include operationof magnetic, crystal or ceramic cartridges, scratch filter and stereoheadphone jack, and also includes provision to use with Radioturner and tape recorder.Price \$85.000 plus \$2.00 P & P.

Model KA-3300 Another EXPO winner. An Amplifier with all the best features for first-class sound performance. Has all the features of the TA-3100 plus many more. Case in Teak or Wainut and brushed Aluminium front panel with slide controls etc. Frequency response: 20-60 kHz. Power output: 40 Watts RMS (2 x 20) 113 Watts peak. Has full facility for operation of magnetic, crystal or ceramic cartridges, scratch filter and stereo headphone jack, and also includes Loudness & Sound effects controls. Can be used to include Radio tuner and tape recorder. Price \$149.00 plus \$3.00 P & P.





# Not satisfied? Then we refund your money in full!

NOW ... The cheapest of 'em ALL. Compare our prices and then decide\*

We only stock from the prime manufacturers, viz: MOTOROLA – N.S. ELECTRONICS – PHILIPS – R.C.A. – G.E. – FAIRCHILD – S.T.C./ITT-TEXAS INSTRUMENTS.

### TF

SEMICONDUCTORS

TRANSISTORS		MIE 2055	S3.00	1.7W Series: Coded by BZY95 series. As with	BZX70 type	e number which repl series, the BZX70 ty	aces the old pes are 5%
AC107	.80c .95c	MJE2955 MJE3055 MJ802	\$2.90 \$7.70 \$8.50	BZY95 series. As with tolerance and the last to a 9.1V type and C18 is	wo numerals	denote the voltage,	PRICE
AC125 AC126 AC127	.95c .95c	MJ4502 MPF102 MPF105 (2N5459)21	78c		\$1.20	D 7 V 70/C 27	\$1.20
AC127/128 AC128	\$1.85 .80c .95c	MPF102 MPF105 (2N5459) 2 MPF106 (2N5485) 2	- 1	BZX70/C8V2	\$1.20	BZX70/C27 BZX70/C30 BZX70/C33	\$1.20 \$1.20
AC132 AC172 AC187	.95c .95c	OC26 (AD149) OC28 (ASZ15) OC29 (ASZ16)	\$1.95 \$2.40 \$2.50	BZX70/C10 BZX70/C11 BZX70/C12	\$1.20 \$1.20	BZX70/C36 BZX70/C39 BZX70/C43 BZX70/C47 BZX70/C47	\$1.20 \$1.20 \$1.20
AC187/188 AC188	\$1.85 .92c \$1.95	OC35 (ASZ17) OC36 (ASZ18)	\$2.40 \$2.50	BZX70/C13 BZX70/C15	\$1.20 \$1.20 \$1.20	BZX70/C43 BZX70/C47 BZX70/C51	\$1.20 \$1.20
AD149 (OC26) AD161/162 AF115N	\$2.90 \$1.25	OC44N OC45N OC71	.45c .48c	BZX70/C16 BZX70/C18 BZX70/C20	\$1.20 \$1.20 \$1.20	BZX70/C51 BZX70/C56 BZX70/C62	\$1.20 \$1.20 \$1.20
AF116N	\$1.25 \$1.25	OC72 OC74N	.75c	BZX70/C22 BZX70/C24	\$1.20 \$1.20	BZX70/C68 BZX70/C75	\$1.20
ASZ15 (OC28) ASZ16 (OC29) ASZ17 (OC35)	\$2.40 \$2.50 \$2.40	0C75N 0C81	.75c .65c	SIGNAL DIODES			
ASZ18 (OC36)	\$2.50	TT797	\$1.10 \$1.10	AA119	.28c	0A90	.20c
BC107 35c or 6 for	r \$1.95	TT798 TT800 TT801	\$1.10 \$1.10	2-AA119 AAY21	.56c .50c .35c	0A91 0A95	.20c .25c .30c
BC108 35c or 6 fo BC109 35c or 6 fo BC109 35c or 6 fo BC147	r \$1.95	2N301	\$2.10	BA100 BA102 BA114	.92c .30c	0A200 0A202 IN914A (IN4148)	.35c .25c
(BC107) 35c or 6 fo BC148 35c or 6 fo	r \$1.95 r \$1.95	2N697 (BFY50) 2N706	\$1.10 .70c .75c	OA5 POWER DIODES	.50c	1113140 (11141-10)	
BC149 (BC109) 35c or 6 fo BC157 (BC177)	.500	2N706A 2N2102 (40408) 2N2646	\$2.50 \$1.20	POWER DIODES	Max. Current	P.I.V.	PRICE
BC158 (BC178) BC159 (BC179)	.50c .50c .50c	2N2647	\$1.20 .75c \$1.10	D59	<b>R.M.S.</b> 0.5A	75	950
BC177 BC178 BC179	.50c .50c	2N3053 (BFY50) 2N3054 (40250) 2N3055	\$1.55 \$1.50	A15A BY100 -	3A	100	.95c 5 for \$1.95
BC186 BC208A (BC108A)	.65c .55c .50c	2N3564 2N3565 (BC108)	.90c .35c .96c	replaced by EM408 BY126/100 (EM401)	1A	100	10 for \$1.95 8 for
BC208b (BC108b) BC208C (B108C) BC209 (BC109B) BC209 (BC109B)	.55c .55c	2N3566 2N3638 2N3638A	.50c .50c	BY126/400 (EM404)	1A	400	\$1.95 5 for
BD139	.55c \$2.30 \$4.80	2N3640 2N3641	.90c .57c .64c	BY127/800 (EM408) BYX21L/200_	1A 25A	800 200 200	\$1.95 \$5.00 \$5.00
BD139/140 BDY20 (2N3055) or 2 f	\$1.50 or \$2.75	2N 3642 2N 3643 2N 3644	.70c .77c	BYX21L/200R BYX39/600	25A 6A 1A	600 100	\$4.50 10 tor \$1.95
BF115 BF167	.66C .65C .70C	2N 3645 2N 3819 2N 3866	.95c \$1.40 \$2.50	EM401 EM404 EM408	1A 1A	400 800 1000	8 for \$1.95 5 for \$1.95 4 for \$1.95
BF173 BF180	\$1.10 .60c	2N4250 2N4360 \$1.20 or	.70c 2 for \$1.75 .95c	EM410 0A679	1A 1.5A	100	.45c
BF184 BF185 BF194	.60c .45c	2N5459 2N5485		A14A	2.5A 2.5A	100 200	.40 .45
BF195	.45c .65c	40250 (2N3054)		IN5059 IN5060	2.5A 2.5A 2.5A	400 600	.50 .60
BF197 BSX20	\$1.95	40408 (2N2102) 40409		IN5061 IN5062 A14P	2.5A 2.5A	800 1000 120	.70 .95 \$3.75
D13T1 (2N6027)	\$1.25 MAX CURR	40410 ENT P.1.V.	PRICE	R5812 R5801	80A 80A	100	\$2.75
S.C.Rs.	R.M.	.5.	\$1.80 \$2.10	TRIACS	Max		
BT100A/300R	2A 2A 6A	300 500 400	\$2.10 \$2.30 \$3.70		Current R.M.S. 10A	t <b>₽.!.∨.</b> 400	\$3.20
BT101/500R BTY79/500R	6A 2A	500 30 500	\$4.20 \$2.20 \$4.20	SC146D MAC77/6 TC1102	4A	400	\$2.50 \$2.75
C20D (BTY79/500R T51219	TUA	400	2.50 2.75	(with Diac)	6A	400	<i><b><i>u</i></b><sub>2</sub>,,</i>
TS1220	10A	•••		BRIDGE RECTIFIEI ASSEMBLIES	R		
PHOTO ELECTRIC		ORP12/B8/731/	0 .65c		Max Currer		
RPX25 Silicon NPN FPT100 Silicon NPN OCP71 Germanium	\$3.20 \$2.70 PNP \$2.70	ORP 60 CDS CE	LI \$1.50	SILICON MB1	<b>R.M.S</b> 2A 2A	100 200	\$1.40
				MB2 MB3 MB4	2A 2A	300	\$1.45 \$1.85 \$1.80
400mW Series: Cod old BZY94 series.	ed by BZY	788 type numbers whi		MB6 MB8 MB10	2A 2A 2A	600 800 1000	\$2.55 \$3.20 \$4.00
	PRICE	- BZY88/C10	PRICE .50c .50c	PB40 PA40	273	400 400	\$6.70 \$5.10
BZY88/C3V3 BZY88/C3V6 BZY88/C3V9 BZY88/C3V9	.500	BZY88/CII	.50c .65c			6.00	\$5.90
BZY88/C4V3	.50 .50		.65c .65c .65c	SELENIUM	Max Current	P.I.V.	
BZY88/C5V1 BZY88/C5V6 BZY88/C6V2 BZY88/C6V2	.50 .50	C BZY88/C18 C BZY88/C20 C BZY88/C22	.650 .650	25F	Ř. <b>M.S.</b> 1A 2A	25 25	.95c \$1.40
BZY88/C6V0	.50 .50 .50	C BZY88/C24 BZY88/C27	.650 .650 .650	1	<b>L</b> , <b>1</b>		
BZY88/C8V2 BZY88/C9V1	.50			~			

### THE GREAT NAME FOR ELECTRONIC

M.S. COMPONENTS CATALOGUE - PRESENTED WITH E.T.I., SEPTEMBER 1973

COMPONENTS IN AUSTRALIA

### Our name comes first. Profit second!

### SEMICONDUCTOR 'Bits & Pieces' ....

Below is a list of "Odd" or discontinuted semiconductors which the beginner or experimenter will find useful for his prototype or his experimental project. The devices are all new, unused and marked and are fully guaranteed by us.

Туре	Function	Description	Make
1594	Diode	P.I.V. 500 .36A	Toshiba
1533	Diode	P.I.V. 100 4.0 mA	Toshiba
1534	Diode	P.I.V. 60 4.0 mA	
GD12	Diode		Toshiba
TS3		P.I.V. 20 2.0 mA	S.T.C.
	Transistor	PNP Vce 20 Ic mA 25	S.T.C.
TS13	Transistor	PNP Vce 150 lc mA 20	S.T.C.
2SB54	Transistor	PNP Ge. Low power 20/30v	Toshiba
2SB56	Transistor	PNP Ge. Low power 25/30v	Toshiba
2SA49	Transistor	PNP Ge. Low power 6-18v	Toshiba
2SA53	Transistor	PNPGe. Low power 6-18v	Toshiba
2SA52	Transistor	PNP Ge. Low power 6-18v	Toshiba
2N218	Transistor	PNP RF Alloy IF Amp	Anodeon
2N526	Transistor	PNP V.e 30v 500 mA	Thompson
AN6101	Diode		Fairchild
AB2014	Diode		Fairchild
IN540	Rectifier	Silicon-400v .75A	S.G.S.
15539	Rectifier	Silicon-300v .75A	S.G.S.
SD54	Diode	Shockley-PIV 75 5 mA	S.T.C.
SJ203F	Rectifier	200V 2.5A	A.E.I.
BA123	Cap. Diode	200pf-Diffused Sil.	1.T.T.
FAX1355	Transistor	NPN Moulded T018	Fairchild
AX1320	Transistor	NPN Moulded T05	Fairchild
AX1356	Transistor	PNP Moulded T05	Fairchild
AX1318	Transistor	PNP Moulded T05	Fairchild
AX1319	Transistor	NPN Moulded T05	Fairchild
KM904B	Transistor	NPN Moulded T05 Output	Toshiba
KM953G	Transistor	PNP Moulded T018 Audio Driver	Toshiba
KM905P	Transistor	PNP Moulded T05 Output	Toshiba
KM902D	Transistor	NPN Moulded T018 RF & IF	Toshiba
AS306	Transistor	NPN	A.W.A.
AS302	Transistor	PNP	A.W.A.
KM905B	Transistor	PNP Moulded T05 Output	Toshiba
GET103	Transistor	PNP Vce 20 250 mA	G.E.C.
A X1242	Transistor	NPN (Sim to SE4001)	Fairchild
A Y1113	Transistor	NPN High gain	Fairchild
0.0			

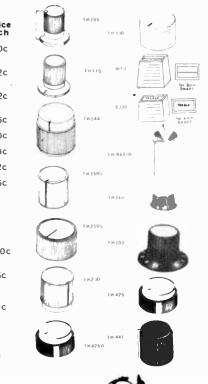
OR — One of each type as listed above (A total of 35) for 5.50 + 25c Post. Normal total value of this would be 8.11.

K	M	0	Ω	C
N	v	U	D	0

Extremely high-quality knobs...precision turned. All solid aluminium for 1/4" shaft, with grub screw.

Type No:	Description	Dia	Ht	Price each
TK105	Silver knurled and skirted with bar	18	19	.60c
тк115	Silver knurled and skirted with bar	18	16	.42c
TK144	Silver knurled with bar	24	20	.42c
TK150S	Silver knurled with bar	19	20	.45c
TK210S	Silver (2G) knurled	24	13	.60c
TK230	Silver knurled	20	17	.50c
TK425A	As above but knurled	24	12	.32c
TK330	Silver smooth	23	13	.45c
WT1	Slider Pot. Handle. For Sonar pot's	8mm		
E/30	Slider Pot. Handle. For 1RH Pot's.	4mm		
TK-962/A	A Silver knurled with Black pointer	Smal	l shaft	.500
TK161	Moulded black with white line.			.25c
TK102	Moulded black with gold top plate and numbered.			.50c
TK425	Push-on .1574 flat, Black with Silver Cap.	24	12	.32
TK 441	Anodised Black, Silver ring & Bar.	21	17	.60

(2G) denotes 2 grub screws. Diameter and height are indicated in millimetres. All have indicator marks.




### MULTIMETERS

### Superior Type made by SANWA

Type A-303TRD - \$28.35 plus 50c post and Packing.

The 20,000 ohm per volt instrument with just about every useful facility combined with a 44 micrampere meter movement. Compare the specifications and notice: L1 anv LV scales, dB range, 25KV probe available, add to that, protected movement, and AC voltage frequency up to 100kHz for lower ranges.

 $\begin{array}{c} \mbox{Measurement Ranges: } DCV \ 0.3 \ 1.2 \ 3 \ 12 \\ 30 \ 120 \ 300 \ 1.2 \ K \ 6K \ (20 \ K) \ / \ V). \ AC \ V6 \\ 30 \ 120 \ 300 \ 1.2 \ K \ 6K \ (20 \ K) \ / \ V). \ DCA \ 60 \ / \ A \\ 3mA \ 300 \ MA \ 300 \ MA \ 12 \ amp \ (300 \ mV). \\ OHMS \ R \ x \ 1R \ x \ 100 \ R \ x \ 1K \ R \ x \ 10K \\ (MAX \ 50 \ M \ ohm). \ L.1. \ 60 \ MA \ 600 \ / \ A \\ 60 \ / \ A \ LV \ 1.5 \ V \ DB \ -10^{\sim} + 17^{\sim} \\ + 63 \ dB. \end{array}$ 



2. 2 C

Price 20c

20c 20c 20c 20c 20c 20c 20c 25c 25c 25c 25c 25c 25c

48c 30c 18c

24c 24c 24c 30c 30c 25c 25c 12c

12c 30c 15c 25c 20c





### Type U50D X - \$20.55 plus 50c post and Packing.

High performance circuit tester of 35 microampere sensitivity. Protection circuit safeguards the movement. Mirrored scale. dB range, 5/25 amp shunt and 25KV probe available.

Measurement Ranges: DCV 0.10.5550 250 1000V (20K $\Omega$ /V). ACV 2.5 10 50 250 1000V (8K $\Omega$ /V). DCA 50/A 0.5mA 5mA 50mA 250mA. OHMS R × 1, R × 10, R × 100, R × 1K (MAX. 5M ohm dB -20~ + 62 dB. Capacity 0.0001  $^{\circ}0.2\mu$ F. MEGOHM 1 $^{\circ}500$  M ohm. USE EXTERNAL POWER.

### Type 460 ED - \$52.00 plus 50c post and Packing.

100,000 ohms per volt with  $\pm 2\%$  accuracy for DC ranges with only 10 microamperes loss at full scale. H.F. current blocking when making DC measurements Polarity switch 12 amps AC and 12 amps DC ranges.. Mirrored scale. 30KV probe available.





Type P-2B - \$12.50 plus 50c post and Packing.

Electricians and Handy-man's pocket sized instrument. Easy operation makes even the beginner master of this fine instrument. Internal resistance  $200\Omega/V$  for AC and DC.

Measurement Ranges: DCV 10 50 250 500 1000V ACV 10 50 250 500 1000V. DCA 0.5mA 10mA 250mA OHMS  $1m\sim$  500K ohm. dB -20  $\sim$  22 dB and + 20  $\sim$  36 dB

 $\begin{array}{l} \text{MEGOHMS 0.1} \sim 50 \text{ M}\Omega \\ \text{CAPACITY 0.0002 - 0.3} \mu\text{F} \\ 0.1 \sim 0.6 \mu\text{F} \end{array}$ 

COMPONENTS IN AUSTRALIA

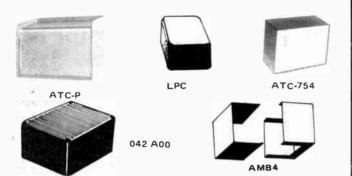
### THE GREAT NAME FOR ELECTRONIC

### M.S.C.... the Gem of the Electronic Industry

### MISCELL ANEOUS COMPONENT

### INSTRUMENT CASES

Moulded in either Grey or Natural Plastic the following selection of Instrument cases and boxes will find a ready place in the experimenters project planning. All are in top grade bakelite and will readily withstand a lot of hard work.



ATC-724 FEATURES — \* ALL-METAL CONSTRUCTION \* ATTRACTIVE BLACK VINYL COATED STEEL \* ANODISED LONG-LIFE ALUMINIUM FACE PANEL \* NEAT, RECESSED FRONT AND REAR SURFACES \* SCREWS SUPPLIED.

Type ATC-P SPC LPC	Length 7'' 4-5/8'' 6-1/8''	Width 5″ 2½″ 3-3/10	4	epth <sup>4/2</sup> " -3/8" -9/16"	Price \$3.95 \$1.10 \$1.35	Post 50c 30c 30c
	INSTRUM Alumini		5ES & B	OXES —	Types:- S	Steel D
Part No: ATC-754 042 A00 043 B00 064 A00 085 A00 AMB3 AMB4 AMB6 AMB7 AMB10 AMB12	Length 7'' 4\/2'' 4\/2'' 6\/2'' 8\/2'' 3\/4'' 3\/4'' 4'' 4'' 5'' 5 \/4''	Width 5" 244" 342" 342" 442" 244" 244" 2-1/8" 2-1/8" 244" 342"	Depth 4" 1 <sup>1</sup> / <sub>2</sub> " 1" 2" 2" 2" 2 <sup>1</sup> / <sub>4</sub> " 1-5/8" 2 <sup>1</sup> / <sub>4</sub> " 4 <sup>1</sup> / <sub>2</sub> "	Type S D D D D D A A A A A A A A A	Price \$5.15 \$2.75 \$2.80 \$3.55 \$545 0.95c 0.95c 1.35 1.40 1.45 1.95	Post 50c 50c 50c 50c 25c 25c 25c 25c 25c 25c 25c 25c 25c


CHASSIS & CASE Made of high-grade Steel, ready drilled & supplied with brackets -2 types available: MUSICOLOR 2 \$5.75, ET401 MIXER \$4.50 Plus 75c p & p.

facility fo zinc-steel cabinet h giving you lip-fastene	ared by CAP r small comp and coated as 4 clear pla a total of 1	JB4A AASTAN, These a ponents and hardwin in durable grey en astic drawers each 2 storing sections. secure. Supplied w shop or den.	re an all pu are. Finished amel for last supplied wi Additional c	in rust proof ting use. Each th 2 dividers, abinets can be
Type JB-4A JB-4C	Width 11½" 11½" Post	Dimensions 2" 3" & Packing 50c or 2	Depth 6'' 6'' for 65c.	Price \$1.60 \$2.40
G.E. Elec Transistor 500 pages pages \$7.0 Audio An Given fre	Manual Ove \$ \$4.30. G.E 00. Philips 19 nplifier System e with each	imenters Manual O er 600 pages \$3.45 . Semiconductor E 173 Pocketbook Ov	.G.E.S.C.R. Data Handbo Ner 500 pages Isistor & Cap	. Manual Over ok Over 1300 \$2.00. Philips
	P			
THE	GREAT	NAME FO	R ELEC	TRONIC

### TOOLS

BAHCO... Made by the world famous Swedish Company who specialise in tools for the Electronic Industry. Each pair of pilers has been developed and tested in collaboration with leading Swedish and International manufacturers of Electronic equipment. Cutting edges are precision machined and specially hardened, ground and honed to give a clean cut along the whole length of the blade. Side cutters and end cutters cut copper wire up to 17 gauge (1.5mm) and annealed steel wire up to 19 gauge (1mm). All fitted with jaw-opening springs.

<b>Type No:</b> 2111-4	Function & Design With outer edge bevel. Side cutters.	Price: \$5,30
2112-4	Cutting edges beveiled on inside only. Side cutters.	\$5,30
2118-6	Side cutters. Long configuration provides	\$7,00
2211-4	End cutters. Angled blades set at 70deg. Flush-cutting edges bevelled on inside only.	\$6.85
2212-4	End cutters. With sharply angled blades. Flush cutting edges bevelled on inside only.	\$6.45
2215-4	Long jaws with sharply angled cutting edges. Can cut extremely close to workpiece.	\$5.65
2411-4	Long-nose Pliers. With straight jaws. Slim narrow jaws of half round section.	
2412-4	Long-nose Pliers. With curved jaws. Jaw tip is curved at an angle of 30 deg.	\$5.25
2418-6	Long nose Pliers. Long configuration provides good accessibility in confined spaces. Smooth gripping surfaces with slightly rounded edges ensure a firm but gentle grip on workplece.	\$5.30
	l l	



Round-nose Pilers, Extremely thin and siender Round-nose Pilers, Tapered jaws are fully smooth-ground to ensure non-damaging to handling of materials, Mains Testers with Screw driver-Pocket type 2511-4 \$3.60 3020 \$1.00 + 20c \$1.20 + 20c 'VOLTART' Fountain pen type Mains Tester \*\*\*NEW

All 2 - Series tools plus 30c P & P



JABEL Aligning & Trimming tool kit. In handsome Plastic wallet with 4 Standard aligning tools manufactured in high-grade polythene. \$1.50 + 25c P & P.

#### WORKSHOP TIDIES



WORKSHOPTIDIES The workshop tidy is available in 6 different Models, offering you ive basic Drawer types, and in five different colours. The 'COMBI' combines all five Drawer types and is by far the most popular. The five remaining models (A, B, C, D & E) consist of one particular type of Drawer only. The versatility of the basic Drawer units bus the fact that each basic Drawer units is such the fact that each basic Drawer units is doverailed all round which enables you to put drawers of any type together in any order you may want — the precision doverailing coupled with the strong plastic material makes the assembled units absolutely rigid. \$6.75 plus \$1.00 P & P. \$6.75 plus \$1.00 P & P

### PERSPEX SHEET

New tinted sheets. Size  $10'' \times 11\frac{1}{2}''$ . Dozens of uses, Only 75c each plus 25c post or Packet of 10 for \$5.50 plus 50c post.



M.S. COMPONENTS CATALOGUE - PRESENTED WITH E.T.I., SEPTEMBER 1973

### M.S.C's SPE

### **DIGIVAC** TUNGSOL Readout Tube.

Type DT 1707. Displays + or - 1 with Decimal point. 9 pin miniature Socket. Only limited quanitities available. Data sheet supplied. Clearing price only \$1.00 each plus 25c nost post

> S.T.C. **COUNTING RELAY**

COUNTING RELAY Type ZM-53. The counting relay with 10 seperate armatures and their associated contacts, 1 seperate and 1 retease winding. It has been designed to suit a wide range of applications, such as:-- Counting operations in Industrial manufacture, releasing of signals when a predetermined number is reached, storing of Test data for subsequent evaluation, recording os specific operations, parcelling of exact quantities for backing and forwarding, replacement, adjusting or superises at regular or irregular intervals. Comparison of Input and output quantities in a manufacturing process. Normally worth \$32. To clear only \$5.00 each plus 30c p & p

### HONEYWELL COMPUTER BOAROS

Approximately 90-100 High grade components consisting of Diodes, Resistors, Transistors, Capacitors. All mounted on a moulded re-useable module. Last few to clear. Only \$1.25 plus 50c P & P.

FERRITE RING CORES

Assorted Torroidal Cores. These are of a high permeability. For use in pulse & Wideband transformers. Suitable for hand or machine winding. Cores.are in grade SA503 & SA601 materials which are high-stability Manganese-zinc ferrites with low losses. 6 assorted types for ONLY \$1.50 plus 25c p & p.



High speed type. As used on P.O. equipment. Has 4 digits from 0 – 9999. Non-resettable. SO0 ohm coil which will operate from 18v to 36v. Useful for batch counting, lap timing and dozens of other uses. ONLY 50c each to clear plus 12c p & p. Limited qty's only.

### HANO **GENERATORS**

Ex-P.O. Produces approximately 190V A.C. Mounted on wood base, complete with operating handle. ONLY 95c each plus 30c p & p.

### P.C. **BOARO**

Copper clad in Fibre-glass. Mainly 1/16'' thick. Approximately 2lb. of useful off-cuts. Single and double sided. None smaller than 3'' square. Only slightly discoloured but can easily be than 3" square. Only slightly discoloured but can easily be washed off. ONLY \$3.00 for 21b. Post & packing 40c every 21b. LAST AVAIL-ABLE QUANTITIES AT THIS PRICE.



Matched pairs of 600 ohm balanced Line 1 to 1 isolating transformers. Both mounted in sturdy metal case. ONLY 95c each to clear, plus 30c p &

> I.B.M. SILVER WIRE RELAYS

Precision type relays made for I.B.M. Computers. Can be used for Electronic organs etc. Nominal working voltage 24-48 volts. 4 change-overs. Complete with base. ONLY 40c each to clear plus 12c p & p.

### RELAYS

Post office type 3000 — from .25 ohms to 10,000 ohms, Many contact variations. ON LY 50c each plus 20c p

& p. I.C.L. High speed 4 pole I.C.L. High speed relays. 4 pole change-over 24 V.D.C. To clear 50c each plus 20c p & p. (ILLUST RATED) Siemans High-speeo relays. 2 pole change-over 1000 ohm coil 24 V.D.C. Last few to clear. 50c each plus 12c p & p. & p.

### BUZZERS

Ex-P.O. Equipment. In mouided bakelite case — for wall or bench mounting. Will operate on 20 V. With adjustable armature. TO CLEAR ONLY 50c plus 20c p & p.

### TURRET UNITS

Consists of 2 12AU7 or 2D21 Valves 2 18 pin Connectors, resistors, connectors etc. very useful for the, beginner 2 units ONLY FOR 75c plus 25c post and packing.

### CARBON MICROPHONES

Ex-Army type. Can be hand held. In original held. In packed single. 2 for 50c plus 20c post and packing.

### CAPACITORS

CAPACIIUMS Paper block type in rectangular Aluminium can. Capacity 2 mfd. 200v. Ideal for C r o 5 - o v er Networks and Time delays. New & Unused. ONLY 10 for \$1.50 plus 50c post or 20c each plus 12c post.



# Made to stringent P.O. for Digit counting and selections. Sultable selections. Numicator counting and controlling, and many and Phasing Level 25 wiper with Forward and Reverse but single collus 50c post. Type A (Illustrated), 4 volts. 44.00 pilos 50c post. Can operate on 18 both solic coll and only forward and Reverse but single collus 50c post. Type B. As Type A both Scilic coll and only forward B. As Type A post. Type C. 8 Level 25. Full Doublit wiper 55 ohms Coll. 48 volt operation. \$4.00 pilus TYPE 108 POWER TRANSISTOR Mounted

Mounted on large finned Heatsink, Removed from I.B.M. Power supplies this is equivalent to AD211 Germanium P.N.P. Nominal 10 amp. Vcco-37v 20KH2. Last few to clear ONLY packing.

Made to stringent P.O. pecifications. Suitable



I.B.M. COMPUTER BOARDS

I.B.M. LUMPUICK BUAKUS Definitely the last few available in the last few Size of boards are approx. 24, X 4". Packed with top Diodes, Transistors, Capacitors, Tol8 cases in PNS in TOS or silicon and germanium. 10 the diodes, resistors and capacitors, plus \$3.00 plus 25c post and packing.

UNISELECTORS

### SOLIO STATE RECTIFIER ASSEMBLY

RECTIFIER ASSEMBLY S.T.C. Solid State Rectifier Assemblies State Rectifier in corporating SiLiCON Provides an up-to-date replacement filed or High Voltage Vacuum very latest ITT avalanche silicon diodes which in Corporating the virtually self-protecting against aver-voltage transients. Technical spec wirtuality self-protecting against la ... 1.0A Base-American USA Pin Some 3069 - 3828 - 2H28 - 2H66 - 2X4 Pin. Some 3069 - 3828 - 866A - 2G and 2v/302A VT46A - DX2 - RA3/250 - TH5021B -Prote \$35.00. Our Price \$7.50 plus \$1.00

VALVES Z5055. Mullard Cold cathode Decade tube of the separately for use as a S0KHZ. Supply Sector. Max. Stepping Speed S0KHZ. Supply Solitage 4755 Stepping Speed action of the sector of the sector of the sector S0KHZ. Supply Solitage 4755. Stepping Speed S004A. Base B138B. \$2.50 Output current S004A. Base B138B. \$2.50 to the sector S004A. \$2

12 AT7 35c each plus 12c post. 6AK6 \$1.25 each plus 12c post. 6BY7 \$0.85 each plus 12c post. 0A46 50c each plus 12c post. 7058 50c each plus 12c post.

### Limited quantities only-buy now... prices slashed

THE GREAT NAME FOR ELECTRONIC COMPONENTS IN AUSTRALIA

### Only the BEGINNING ... not the END

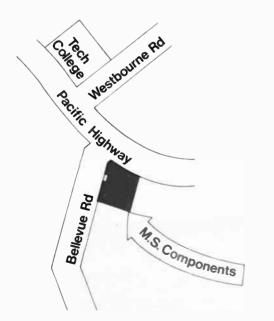
INDEX

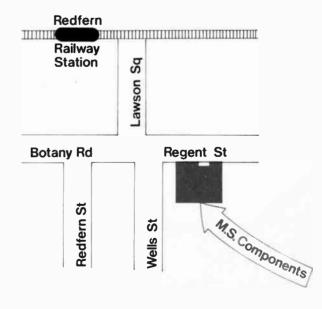
PAGE 1.	Cover (Designed by M. Sheridan)	PAGE 9.	'Discatron' portable record playing deck.	PAGE 34.	Intercoms.
PAGE 2.	Introductory Letter & Conditions of Sale.		Digital Readout Tubes. Cassette tapes. 'Vortex' cassette tape deck.		Cartridges.
PAGE 3.	'Starpacs' Test Equipment. Hybrid & I.C. amplifiers.		Stereo replay kit. Sinclair products.	PAGE 35.	Turntables. Cassette Recorders. Amplifiers.
PAGE 4.	Electrolytic capacitors. Tantalum capacitors.	PAGE 10.	'Cargard' burglar alarm. Transformers.	PAGE 36.	Semi-conductors.
PAGE 5.	Capacitors. Integrated circuits.		Vernier dials. Test clips.	PAGE 37.	Semi-conductors.
PAGE 6.	Connectors & connecting cables.		Plessey amplifier.		Multimeters. Knobs.
PAGE 7.	Connecting cables (cont). Trio Oscilloscope Trio signal generator. Trio volt-ohmeter. Panel Meters.	PAGE 31.	Vero Board. D.I.P. Boards. Vero tools & accessories. Soldering irons. Etching kits & accessories.	PAGE 38.	Instrument cases & chassis. Jiffy cabinets. Tools. Perspex. Trimming kits.
PAGE 8.	Aerials. Reed relays. Reed switches.	PAGE 32.	Soldering accessories. Speakers & headphones.		Manuals & handbooks. Kombi Spare Parts cabinets.
	Heat-sinks. Buzzer.	PAGE 33.	Trimpots. Potentiometers.	PAGE 39.	M.S.C. 'Hot' specials.
	Logic Probe. 'Sonalerts'.		Resistors.	PAGE 40.	Index & stores location maps.

### STORE LOCATION MAPS

GORE HILL

REDFERN





### THE GREAT NAME FOR ELECTRONIC COMPONENTS IN AUSTRALIA

M.S. COMPONENTS CATALOGUE - PRESENTED WITH E.T.I., SEPTEMBER 1973

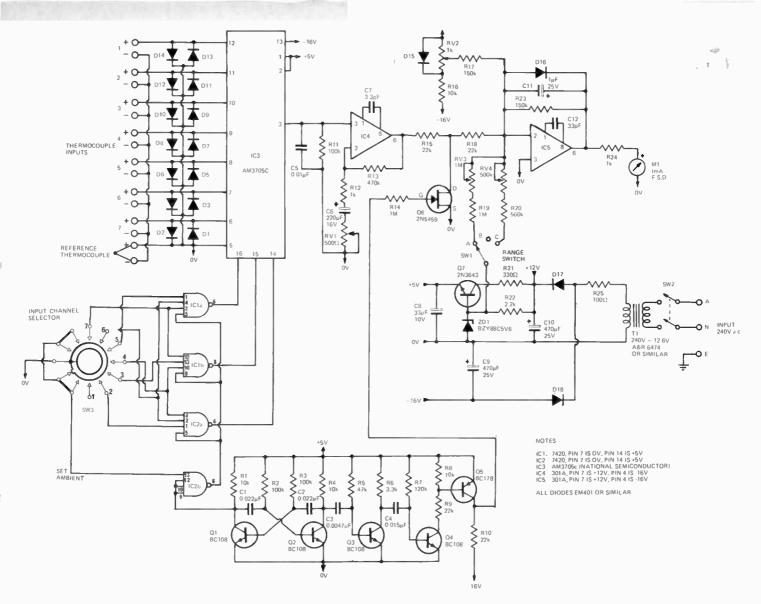


Fig. 1. Circuit diagram of the thermocouple meter.

# INTERNATIONAL THERMOCOUPLE METER

The International 113 thermocouple meter enables 0 to 200°C temperature measurements to be made from up to seven separate points.



THE need to make temperature measurements, often from a number of different points virtually simultaneously, is a common requirement of experimenters – both amateur and professional.

But measuring the temperature of small objects is much more difficult than it at first appears.

A temperature measurement determines the degree of heat possessed by a body at a particular instant — if that body is small it is essential that the transducer used to make the measurement does not remove a significant amount of heat energy in the process of taking the measurement. Whilst thermistors and diodes may be used as heat sensing transducers, thermocouples are generally more satisfactory where accurate repeatable measurements need to be made of small devices.

The ETI thermocouple meter has

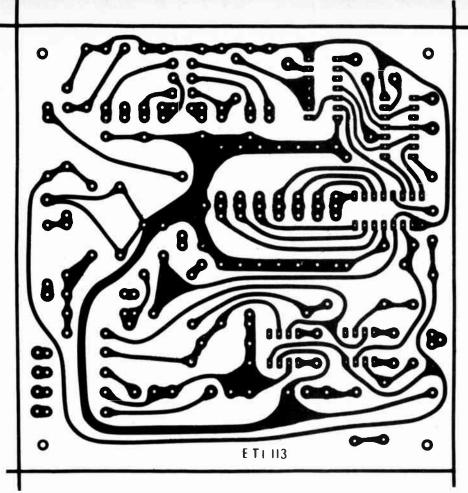



Fig. 2. Printed circuit board layout - full size.

### INTERNATIONAL THERMOCOUPLE METER



been designed to suit the requirements of the average experimenter, nevertheless its specification is sufficiently good to enable it to be used satisfactorily for the majority of industrial and scientific applications.

Facilities are included for seven thermocouple inputs, thus enabling temperatures to be monitored at up to seven different points without the need to reposition thermocouple sensors.

Three, overlapping, temperature ranges are provided, so that any varying temperature in the range of  $0^{\circ}$  to 200° Celsius may be monitored without end-of-scale problems. The 200 degree range of the meter is more than adequate for the range of temperatures normally encountered in most applications.

### CONSTRUCTION

Our unit was constructed using a 152 x 152 x 152 mm box with a sloping front panel. Any suitable box may be used as the layout is not critical.

Drawings of front panel and terminal strip art work are provided for those who wish to use the same box.

The meter is a standard 1 mA movement rescaled as shown in Fig. 5. Do bear in mind that meters are delicate instruments, and great care must be taken whilst dismantling and re-assembly. If you are doubtful of your ability to tackle this operation it is better, either to find someone who can, or to purchase a 0 to 100 scaled meter and to add, mentally, 50 or 100 to the reading, depending on the range in use. If this latter course is adopted the range switch should be marked accordingly.

### SPECIFICATION 7 Number of inputs Ranges 0-100°C 50-150°C 100-200°C Sensing element iron/constantan thermocouple wire Linearity (see Figure 7) Accuracy at full scale reading ±3°C ±linearity Calibration points ambient temperature 100°C Ambient compensation Manual

### **ELECTRONICS TODAY INTERNATIONAL - SEPTEMBER 1973**

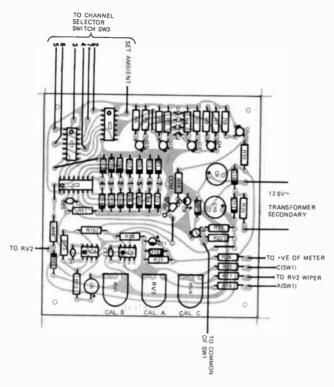




Figure 2 shows, full size, the foil pattern for a suitable printed circuit board. Whilst this unit can be built using veroboard or other forms of construction, we strongly advise that our printed circuit board be used.

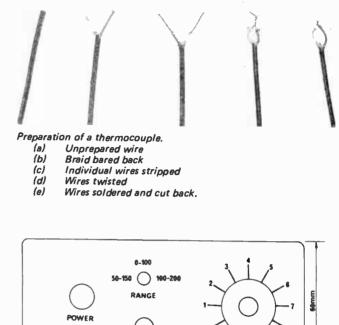
Assemble all components to the board except IC3 (AM3705C). Make sure that the components, particularly ICs, diodes and capacitors are correctly orientated *before* soldering.

The AM3705C is a MOS device and is easily damaged by static electricity discharges or leakage currents from certain types of soldering irons. Because of this, do not insert this IC until all other components have been soldered in place.

Then, before soldering it in, check that the soldering iron is correctly earthed. Check this with a meter if possible. Finally, once you pick up the IC, do not let go of it until it has been correctly inserted in place. Then solder it in quickly and cleanly.

Instal the assembled printed circuit board, meter, switches and connector block into the case and complete interconnections in accordance with the component overlay and circuit diagram.

Note that all the negative thermocouple terminals are linked together on the terminal block, and that the reference thermocouple is mounted external to the unit (interior of box may be  $5^{\circ}$  hotter than ambient). All unused thermocouple inputs should be shorted.



-SET AMBIENT

Fig. 4. Front panel artwork (half scale).

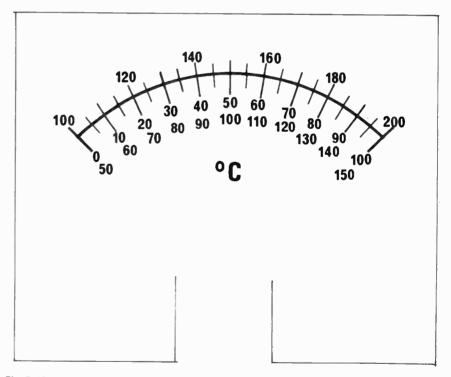


Fig. 5. Meter scale artwork.

### INITIAL CALIBRATION

Following assembly, the instrument must be calibrated.

Firstly it is necessary to establish a reference standard for ambient temperature correction. This is best done by mounting an accurate mercury-in-gLass thermometer, together with one thermocouple, in a small jar of oil. This jar should then be located somewhere where temperature is reasonably constant.

Leave the temperature of the reference standard to stabilize for a few hours and then connect the reference thermocouple to the


(Continued on page 100)

### **ELECTRONICS TODAY INTERNATIONAL - SEPTEMBER 1973**


# DANISH HI-FI by **scan-dyna**

### DURATONE IMPORTS


presents a whole new range – beautiful low-slung Scandinavian styling at realistic prices.



Scan-Dyna 1400 turntable with Ortofon arm and cartridge.



Scan-Dyna 2400 turner-amplifier 2 x 40 wts. rms. 4 ohms.




Scan-Dyna 2000 turner-amplifier 2 x 25 wts. rms. per channel 4 ohms.



Quad adaptor





A-25 x A-30 x Scan-Dyna loudspeakers. A25X aperiodic enclosure. A30X — a variation of the famous aperiodic principle for clean low-resonance bass.

### Trade enquiries and information: P.O. Box 125, CURTIN, A.C.T.



# You don't need another lecture on Dolby just facts

The freedom from noise gained with the 'Dolby' system has meaning only if each and every part of the machine is designed and built to the highest standards of mechanical and electronic excellence, as all four Technics 'Dolby' cassette decks are.

To complement the Dolby system, RS279US, RS276US, and RS271US incorporate the exclusive H.P.F. \*\* head, which ensures superb high frequency reproduction. (10 year guarantee) The RS279US boasts of being the world's first 3 head cassette deck.

Additionally RS279US and RS276US have two motors, one of them a Direct Drive brushless low speed motor.

No belts, dlars or clutches so the deck is free from unevenness and vibrations. Wow and flutter is a low 0.0% WRMS.

Naturally all four Technics 'Colby' cassette decks have CR02/Normal tape selector automatic stop, memory rewind, lockable pause control and all the other advanced features that contribute to outstanding sound reproductions.

The fact is at least one Technics 'Dolby' cassette ceck will fill your needs.



RS 263 US



Guaranteed and serviced across Australia by HACO

\* Under licence from Dolby Laboratories Inc. \*\*Trademark

DOLBY SYSTEM

### INTERNATIONAL THERMOCOUPLE METER

(Continued from Page 97) reference thermocouple input of the meter.

Now connect thermocouples to all inputs – or short out those inputs that are not used – switch the front panel selector switch to any of the four 'Set Ambient' positions and adjust the 'Set Ambient' control so that the meter reads the same temperature as that shown on the reference thermometer.

Next select a thermocouple by means of the selector switch. Place this thermocouple in boiling water. Adjust RV1 for  $100^{\circ}$ C indication on the 0-100 range, RV2 for  $100^{\circ}$ C on the 50-150 range, and RV4 for  $100^{\circ}$ C on the 100-200 range.

This completes the initial calibration procedure.

### **CALIBRATION BEFORE USE**

Before use, the reference thermocouple should be switched into circuit (any of the four 'Set Ambient' switch positions) and the meter adjusted to the temperature shown on the reference thermometer. This indication should be checked from time to time throughout the day if ambient temperature varies to any marked extent.

For some applications it is possible to set the 'Ambient Temperature' adjustment to read zero. If this is done, the instruments will indicate temperature rise above ambient. In other applications it is possible to use the reference thermocouple to establish a 'base' temperature, then the measuring thermocouples will register temperature rises above the reference level.

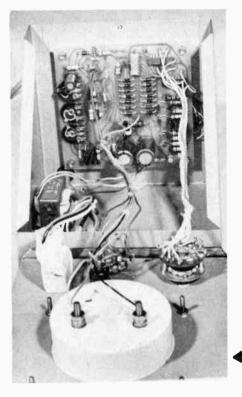
A thermocouple consists of two lengths of (dissimilar) metal wire. If these wires are joined together at one end, a voltage will be developed across them. This voltage will be proportional to the temperature at the point where the wires are joined.


The magnitude of this voltage depends on the types of wires used. It is not in any way related to their diameters.

Many types of thermocouple wire exist, but of these only four types are in common use. These, together with

### WARNING

The individual thermocouples are not isolated from each other. If two points, having different potentials are to be measured, the thermocouples MUST be insulated to avoid shorting the two points.





Rear of the meter - showing the thermocouple connector block.

Interior of the meter showing positioning of PC board and transformer.

their characteristics, are listed in Table 1.

The easiest to obtain are iron/constantan, and copper/constantan. Of these, we have chosen the former because of its superior linearity.

Because most thermocouples are non-linear (i.e. do not have a directly proportional relationship between voltage and temperature) they are usually compensated over the temperature range used. However with iron/constantan the non-linearity is less than 1  $^{\rm O}$ C from 0 to 140 $^{\rm O}$ C and less than 3 $^{\rm O}$ C up to 200 $^{\rm O}$ C. If greater accuracy than this is required, the correction graph (Fig. 7) should be used. It is possible to build correction circuitry into the instrument, but this is very complex and costly.

Thermocouple wire may be bought from sources such as Leeds and Northrup Pty. Ltd, or H. Rowe and Co. Ltd, or Pyro Sales (NSW).

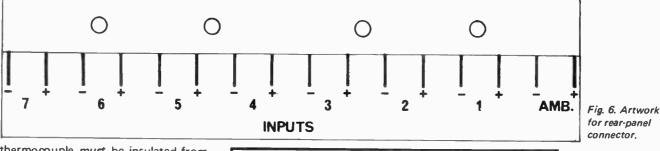
The junction should only be as long as is necessary to make a strong joint and the wires should not be allowed to touch before the actual junction.

The thermocouple should be taped or glued (using epoxy resin) onto the point where temperature is to be measured.

Temperature measurements of 'live' electrical devices requires especial care if the points at which temperature are to be measured are at different potentials. For such applications, the

	TABLE I CHARACTERISTICS OF BASE METAL THERMOCOUPLES						
TEMPERATURE RANGE (DEGREES CELSIUS)							
MINIMUM	MINIMUM MAXIMUM						
	20 gauge	24 gauge	30 gauge	per degree C	at 200 <sup>0</sup> C		
-18	480	370	370	53	+2.6 <sup>0</sup>		
-180	260	204	204	43	+14 <sup>0</sup>		
-180	538	427	427	63	+10 <sup>0</sup>		
-18	982	870	870	41	3 <sup>0</sup>		
	(E MINIMUM 18 180 180 18	(DEGREE MINIMUM 20 gauge 18 480 180 260 180 538 18 982	(DEGREES CELSIUS           MINIMUM         MAXIMUM           20 gauge         24 gauge           -18         480         370           -180         260         204           -180         538         427           -18         982         870	(DEGREES CELSIUS)           MINIMUM         MAXIMUM           20 gauge         24 gauge         30 gauge           -18         480         370         370           -180         260         204         204           -180         538         427         427	(DEGREES CELSIUS)           MINIMUM         MAXIMUM         Microvolts per degree C           20 gauge         24 gauge         30 gauge         degree C           -18         480         370         370         53           -180         260         204         204         43           -180         538         427         427         63           -18         982         870         870         41		

Note: Soldered thermocouples may not be used above 200°C.



thermocouple *must* be insulated from the device.

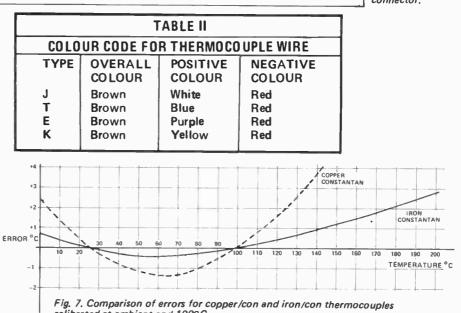
Thermocouple wire is available in various diameters, however for most purposes 30G is a good bet.

Ideally, the complete run from thermocouple junction right back to the meter input should be completed in thermocouple wire. In practice it is satisfactory to use copper wire between the thermocouple and the meter but it is absolutely essential that the two places where the copper wire is joined to the thermocouple wire be at the same temperature.

This is because each junction between the copper wire and the thermocouple wire forms in effect another thermocouple, however if the temperatures of these junctions are identical the voltages that they generate will be of equal magnitude but opposite polarity, and hence will cancel out.

### PARTS LIST

M1 meter 1mA FSD scaled 0-100 or scaled to Fig. 7 Printed circuit board ETI 113.



calibrated at ambient and 100°C.

**HOW IT WORKS** 

The output voltage from a thermocouple is of the order of millivolts. Typical sensitivities are around 40 to 60 microvolts per degree celsius.

This small dc signal must be increased in level, in order to drive a meter. This is done by chopping between the signal level and zero and amplifying the resultant square wave. The amplified ac signal is then rectified for the meter.

8-channel An MOS analog multiplexer (IC3) is used both to select the input and to provide the chopping action. Each input is protected by back-to-back diodes. and all the negative sides of thermocouples are joined to the negative side of the reference couple the positive side of which goes to zero volts. Thus the voltage generated is proportional to the difference in temperature between the selected and the reference couples (54µvolt/dc).

Transistors Q1 and Q2 form a 300 Hz multivibrator, the output of Q1 being fed via IC2 to an input on each of the IC2a, ICIa and ICIb. When a channel is selected by SW3, eg. channel 5, zero volt is applied to pin I of IC1. The gates of IC1 and IC2 are NAND gates and if any input to a NAND gate is zero its output will be high. Hence the output of IC1a will be high and the outputs of


IC1b and IC2a will be low. This code when applied to pins 14, 15 and 16 of IC3 will cause it to select the input on pin 8, that is thermocouple 5.

However as the output of Q1 goes high, the output of IC2b goes low and IC2a, IC1a and IC1b outputs will all go high regardless of other inputs. The all-high state causes IC3 to select pin 5 which is zero volts, thus the signal from the selected thermocouple is chopped between signal level and zero.

This signal is amplified by approximately 300 by IC4, the output voltage of which will be centred about zero due to ac coupling. For a  $75^{\circ}$ C rise (4 mV from thermocouple) this voltage will be typically ± 0.6 volts.

Transistor Q6 chops the output of IC4 so that slightly more than one half of the signal is eliminated. Thus the signal now effectively has a dc component. The first and last 150 microseconds of the half cycle are discarded to allow IC4 to settle and eliminates switching errors. The effective sampling time is therefore about 42%.

The amplified signal is then summed in IC5 with an 'ambient set' current from RV2 and an offset current from either RV3 or RV4 on the two higher ranges. The output from IC5 is then used to drive the meter



\$19.50 ea.+15% S.T. including application notes

# Liquid Crystal Displays

### MITS 7440 PROGRAMMABLE SCIENTIFIC CALCULATOR \$180.00 (Kit)

Fully algebraic mode of operation, simpler in operation than others, machine operates in either degrees or radians without conversion, open and close parentheses etc

### MITS PROGRAMMER from \$180.00 (Kit)

Up to 512 programming steps, up to 64 programs may be stored, some features: An "IF NEG" instruction which allows branching to the beginning of the next line in the program. A "GO TO" instruction which allows transfer of program control to another instruction anywhere in the program. A "RETURN" instruction which allows iterative looping or subroutines.

### **MITS 150-8 function POCKET CALCULATOR** \$99.50 (Kit)

8-digit display, full floating or fixed decimal out (0-7), memory register which can substitute as a constant, square root key, squaring key, % key, 1/x key, plus four standard functions, etc.

### MITS 1200 SERIES POCKET CALCULATORS from \$46.50 (Kit)

4-function calculator with 12 digit capacity, 6, 9, and 12 digit display. All these and other calculators are available as assembled units with one full year warranty, MITS calculators are manufactured in U.S.A. and we carry all spare parts (if ever needed).

#### MODULATED FUNCTION MITS GENERATOR with DIGITAL FREQUENCY METER

Under \$200 (Kit), 12 carrier frequency ranges, 6 modulator frequency ranges, 6 waveform ranges, 4 modulation waveform ranges, Frequency Range: 1.5MHz to 1.5KHz, some capabilities; tone burst generation, simultaneous AM/FM, phase-shift keyed signals (PSK), frequency sweep and FSK, internal amplitude modulation, suppressed carrier, etc. 5 page description with some circuits and 20 Scope traces \$1.00 (will be refunded if unit is purchased).

WHK is the Australian sole distributor for the largest manufacturer of LIQUID CRYSTAL PRODUCTS. More than 1000 different products are available, we have

MANUFACTURER, IMPORTER & WHOLESALE MERCHANT

POSTAL ADDRESS: P.O. BOX 147, ST. ALBANS, VICTORIA, AUSTRALIA 3021

NEMATIC LIQUID CRYSTALS for electrical Display Devices, Conductive Coated Glass, CHOLESTERIC LIQUID CRYSTALS for thermal testing and measurement, THERMAFILM etc. Anything to do with LIQUID CRYSTAL we have it, or get it manufactured to your specifications.

### MINERAL & METAL DETECTORS

WHK represents the largest US manufacturers of these fine products. More than 50 models are available, also super-senstive Electronic Magnetometer, Super-sensitive Radiation Detectors. Scintillation Detectors, Subterranean Anomaly Detectors, etc.

WHK also manufactures a very large range of fine products:


 Divide by 6 and divide by 10 counting modules MHz couting modules • 320 MHz Prescaler with Amplifier • 35W RMS per channel stereo power amplifier module, \$21.00 • 70W RMS per channel stereo power amplifier module, \$40.00 • Time and frequency standard with 28 different output frequencies • Power controller from 0.1 to 99.9%, 25A • Digital stopwatch timing to 100nS • Temperature controller, etc.

### We also distribute the following:

 MITS digital clocks, electronics only, complete kits and also assembled, • 4 and 6-digit display • Diffraction gratings • Ultraviolet products polarizing filters • Fibre Optic display kits • Electro-optic shutter (liquid crystal cell) liquid crystal displays • Hall Effect Devices Calculator chips with memory 
 Digital clock chips LED displays • 15 different LED's • 50MHz decade counter IC's • Function generator chips with sine, square and triangular output waveform, 0.001Hz to 1MHz, can be used as voltage controlled oscillator, think of the unlimited applications as music synthesizer, frequency can be digitally controlled, sweep frequency range 1000: (\$8.50 + Sales Tax). • 25A diodes up to 1000V 

 Precision resistors
 Light Activated SCR's up to 300V 1A, use only one device as trigger device for slave flash unit • Tunnel diodes • 555 Timers • TRIACS SCRS 
 INTEGRATED CIRCUITS 
 Voice controlled switches 

 Photocells
 Photo Darlington amplifiers • Lasers units (helium-neon) • We have hundreds more exciting products.





### **AT UNDER 150 DOLLARS**

Unquestionably, the SU3000 from Technics is one of the most eyebrow-raising amplifiers on the market today.

Elegant in design. Generous in rich sound. Virtually free of noise and distortion. And whats more you wont find better value anywhere.

The SU3000 houses all the latest advances in audio amplification and has a full 28 watt (R.M.S.) output. Advanced direct coupled OCL circuitry allows this unit to boast of a frequency response of 10 - 50,000 Hz - 3dB.

The front panel boasts a complete set of controls. Bass, treble, balance, and high/low filters controls are just some. A special feature is the level control that allows you to fade in or out the microphone with that professional touch. Also featured is a two tape monitor circuit that permits simultaneous recording on two tape decks or dubbing from one tape onto the other.

The rear panel has a complete range of inputs and outputs.

So if you're still unconvinced what value this amplifier really is then just try one at your nearest Technics dealer.

There, allow your ears and pocket to do the testing.





Guaranteed and serviced across Australia by MACO WTGD9N



Recommended retail price \$299.00.

# YAMAHA TB 700 CASSETTE DECK



'a state-of-the art product ... equal to the best we have heard.'

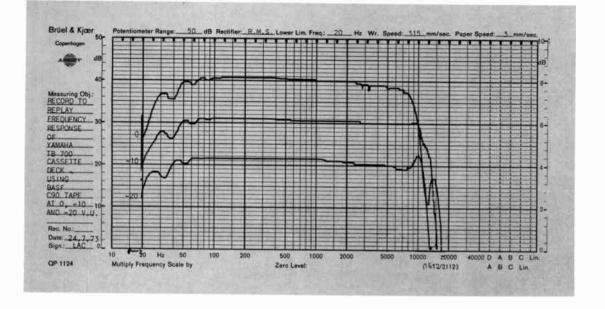
THE HISTORY of the Yamaha Company is a particularly long one, starting way back in 1887 when the Yamaha Company started producing reed organs and then pianos, thus setting them on the pathway to manufacturing a wide range of musical instruments.

Today, they produce such a wide range of musical instruments and other diverse electro-acoustic appliances that their products stretch from woodwind through to french horns, electric organs, Spanish and electrical guitars. Over the past three-quarters of a century, they have built up an enviable reputation, and have won many prizes and medals for quality. It is basically quality control, which they have utilised since the early days of the company, that has earned them this fine reputation.

The TB 700 cassette recorder is well packed in a strong carton. It is accompanied by a simple fourteen page instruction book in good English (but which does not contain a circuit diagram). The unit is also provided with a cleaning tape, a demonstration tape and a chromium dioxide tape.

The TB 700 is attractive in appearance, with brushed satin aluminium fascia, black plastic moulding on top and a veneered wooden enclosure.

The controls are set out in three



main groupings with the main operational controls, in the form of lever buttons, in front of the cassette holder. These controls are from left to right – Record – Fast rewind – Fast Forward – Play – Stop – Eject (this also opens the cassette holder cover) and a positive, and useful, pause button. The pause button is of the locking type and is a definite improvement over the non-locking

type generally used.

To the left of these controls is a series of slider controls which is a feature of this deck. The first slider control for pitch or motor speed control is probably the most contentious, for its provision and its use is problematical. This control varies the dc servo-motor feedback control to provide a nominal  $\pm$  5% variation in the speed of the recorder.

This feature is required by musicians to enable them to alter the pitch of recordings, but is rarely used otherwise. It could be argued that it has been provided to simplify the design of the regulator for the speed control circuit. We found that the speed stability of the motor was temperature-sensitive, and that by raising the ambient temperature, we could readily change the motor speed by + 1.5%.

The next pair of sliders are the playback volume controls. These also adjust the monitoring volume during the recording mode. Following these are two microphone input volume controls, and finally their are two line input volume controls.

In the centre of the deck, set in a line above the slider controls, is a three digit counter with integral reset button. Next along, is a button and lever switch which between them provide for three bias settings. These bias settings are firstly for standard tape, with the button depressed; secondly, for high energy tape, and thirdly for chromium dioxide tape.

After these there are three lever switches – a Dolby switch, a limiter switch to preclude overmodulation, and a mains power switch.

At the top right hand side of the deck, set into the black plastic moulding, are two accurate VU meters, calibrated from -20 to +3 VU. In between these meters are two rectangular indicator lights, the upper one being the record mode indicator light, and the lower one, the "Dolby-on" indicator light.

The front of the deck has a recessed black section in which are located a ring tip and sleeve phone-jack for 8 ohm stereo headphones and two

### YAMAHA TB 700 CASSETTE DECK SERIAL NUMBER 3503

Record to Replay Frequency Response (standard C90 tape) (Chromium dioxide tape)	0 VU – 45 Hz to 8 kHz ± 3dB -10 VU – 43 Hz to 11 kHz ± 3dB 0 VU – 50 Hz to 12 kHz ± 3dB -10 VU – 50 Hz to 16 kHz ± 3dB
Total Harmonic Distortion (at 1 kHz)	0 VU - 2% -10 VU - 0.6%
Intermodulation Distortion (1 kHz & 960 Hz) Signal to Noise Ratio	0 VU - 1.8% -10 VU - 0.6%
(at 0 VU, re 1 kHz) Erase Ratio (1 kHz recorded at 0 VU) Wow and Flutter (% RMS)	58dB 65 dB (standard tape) 55 dB (chromium tape) 0.15% weighted
Line Input Sensitivity (for 0 VU)	5 mV into 100 k
Microphone Input Sensitivity (for 0 VU)	0.4 mV
Line Output Sensitivity (for 0 VU signal level)	0.8 V
Dimensions	115 mm high 400 mm wide 250 mm deep
Weight	5.1 kilogrammes

ELECTRONICS TODAY INTERNATIONAL - SEPTEMBER 1973

# MORE POWER FOR YOUR DOLLAR DOMINION STEREO AMPLIFIERS



MODEL KTX-4000V Size: 13.8" x 7.9" x 4.3"

SPECIFICATIONS: Output Power: 25W x 25W RMS at 8 ohms 65W x 65W music power FREQUENCY RANGE: 25 - 40,000 Hz ± 2dB

OUTPUT IMPEDANCE 4 - 16 ohms

\* \$126.86 Tax Inc.

**DISTORTION (TOTAL HARMONIC)** At 1 watt RMS @ 1 kHz = 0.1% At 25 Watts RMS @ 1 kHz = 0.1% At 28 watts RMS @ 1 kHz = 0.5%

POWER SUPPLY 240 volts AC



MODEL KTX-2000V Size: 13.8" x 7.9" x 4.3"

SPECIFICATIONS: Output Power: 15W x 15W RMS 8 ohms 40W x 40W music power

FREQUENCY RANGE: 25 - 30,000 Hz ± 2dB

\* \$105.19 Tax Inc.

OUTPUT IMPEDANCE: 4 - 16 ohms

**DISTORTION** (TOTAL HARMONIC) 1 watt = 0.14% 14 watts = 0.16% 16 watts = 0.18%

POWER SUPPLY 240 volts AC.



562 Spencer St., West Melbourne, Vic 3003 Phone 329-7883. Orders 30-2224 OPEN SATURDAY MORNINGS



MODEL KTX-1200V Size: 13.8" x 7.9" x 4.3"

SPECIFICATIONS: Output Power: 6W x 6W RMS at 8 ohms 15W x 15W music power

FREQUENCY RANGE: 40 - 20,000 Hz ± 3dB

\* \$84.79 Tax Inc.

### GROUP Telex 32980

City Depot: 157 Elizabeth Street, Melbourne, Vic. 3000 Phone 67-3263 Southern Depot: 1103 Dandenong Road, East Malvern, Vic. 3145. Phone 211-8122

OUTPUT IMPEDANCE: 4 - 16 ohms

**DISTORTION** (TOTAL HARMONIC) 1 watt = 0.2% 5 watt = 0.31% 6 watt = 0.7%

POWER SUPPLY 240 volts AC

### YAMAHA TB 700 CASSETTE DECK

standard tip and sleeve microphone jacks, suitable for microphones from 200 ohm to 50 k impedances.

The rear panel contains a three metre cord, complete with standard earthed mains plug, and record playback DIN socket flanked by two pairs of RCA coaxial sockets for line-out on the left, and line-in on the right. To the right of the line-in sockets is a high level/low level switch for a 10 dB reduction of line level.

The internal construction of the TB 700 provides an indication of the quality and care with which the unit is constructed. On opening up the base, one is presented with a large main board from which a number of smaller boards are interconnected by neat wiring harnesses. These smaller boards are respectively, output circuit for line output and headphones, oscillator circuit board, power supply board, and the auto-stop and servo control circuit boards.

The quality of the printed circuits is to full professional standards, and they have been especially protected to resist corrosion and the effects of poor environment, which so often take their toll of less carefully produced boards.

The internal construction is equal to or better than any unit we have seen in this class, and the designers are to be commended for providing suitable test and monitoring points — which are all well labelled. In keeping with modern trends, the record-playback preamplifiers make use of four integrated circuit modules, produced by an associate company of the Yamaha Group. The preamplifiers in each stage use low noise silicon planar transistors, together with two integrated circuits, in each channel. The unit has a total of 28 transistors, 21 diodes and four integrated units.

One of the best features of the circuitry is the use of a regulated 27 volt supply for both the oscillator and preamplifier stages, and the provision of a very practical and virtually foolproof autostop circuit.

Whilst the handbook does not have a circuit diagram, the manufacturers do have available very excellent 36 page service manuals which, surprisingly, make reference to local requirements in terms of the circuitry, and carefully specify the difference between the power supply circuitry requirements for various countries.

In keeping with a large number of other reputable manufacturers, Yamaha thermally age the printed circuit boards prior to their inclusion in the final cassette deck. By so doing, intermittent problems and breakdown of components are reduced.

We took the deck home for a few weeks and used it as part of our system, to familiarise ourselves with its operation before returning it to the laboratory for exhaustive testing. This subject evaluation told us, even before we started testing, that here was a better deck than most other machines on the market. What our laboratory testing would tell us would be how much better.

### MEASURED PERFORMANCE

Our first objective measurements were of frequency response. The makers claimed 30 Hz to 16 kHz using chromium dioxide tape, and 30 Hz to 13 kHz with standard tape (level unspecified). The resultant performance was nearly as claimed, the deficiency not being at the top end as we had expected, but at the low frequency end where it is unlikely to be missed. Distortion was measured at 2% at 0 VU, and 0.6% at -10 VU with standard tape at 1 kHz. This is quite commendable, the manufacturers claim 2.5%, but do not specify level or frequency.

Wow and flutter can be a major weakness in cassette decks, as a result of the low speed tape speed used in these machines, the very thin capstan used to drive the idler wheel, and the very thin tape. Here Yamaha claim that their TB 700 is significantly better than other manufacturers'. Whilst we did not find any dramatic improvement, certainly their performance is slightly better than most (but not all) other decks we have tested. We measured 0.15% rms wow and flutter. This is significantly better than the manufacturers' claim of less than 0.5% weighted R.M.S.

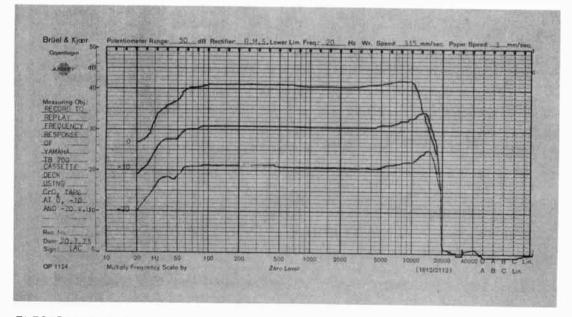
Yamaha do not quote a figure for intermodulation distortion, but this was typically 1.8% at 0 U with standard tape.

Signal to noise ratio, without Dolby, was exactly 58 dB, as stated in the handbook, whilst with Dolby it was better than 59 dB linear, and 68 dB weighted.

The measured erase ratio was 65 dB at 1 kHz on ordinary low noise tape, and 55 dB on chromium dioxide tape.

None of our measurements showed any significant variation from the manufacturers' stated performance. This is as welcome as it is unusual, for many manufacturers of cassette decks have tended to be optimistic with their claims – particularly those of frequency response.

The Yamaha TB 700 is an excellent cassette player, and in keeping with only a small number of (Per machines, can lay claim to that very much abused term "High Fidelity Cassette Player". It is a "state-of-the art" product providing a performance equal to the best we have heard.



### **ELECTRONICS TODAY INTERNATIONAL - SEPTEMBER 1973**

# DICK SMITH & STAFF - SUPER VALUES


### **Fantastic Fibre Optics**

- Bend light round corners
  Build decorative light sprays
  Experimenters dream

Dick's done it again. Fresh back from overseas with Fibre Optics kits. Enter the magical world where these fibres defy nature — amaze your friends with light that shines round corners, in and out of water etc! This space age development transmits light very efficiently cutting out heat transmission. You can bend the fibres, cut them, even tie them in knots ... there's no limit, so let your imagination run riot.

– a dawdle! Strange lamps — well we've seen similar things for over Elexible trouble light display s200! If these kits go anything like the solar-cell sell out, you'd better write now or

envy your friends forever



Experimenters kit. Contains two large bundles of 15" fibres preformed to a walking stick shape (there must be many hundreds of them) plus 18" length ot jacketed light guide. You also get the special eyelet terminations, conical wedges and some precision plastic tubes for building your own guides. Comes complete with a fascinating manual explaining how they work and various uses. Only needs a light source. \$8.50 (P&P 30c) Fan display. Simple, beautiful, this fan of hundreds of free-flowing 20 mil fibres only needs a lamp base to make it a real talking point (If you really want people to rave you'll also need a draught!) light source extra.\$9.50 (P&P 30c)

30c)

The Umbrella. A sparkler, this one consists of 11" fibres (too many to count) in a  $\vartheta_8''$  termination. Makes a fantastic display on Managing Director's polished rosewood desks. Creates a great impression for only \$8.75 (P&P 30c) C

Universal lamp base. You can make your own but this one is specially made for the job in beaut black. Suits any of the kits. Complete with low wattage lamp and base, ready to wire and take the fibre optic termination. \$9.75 (P&P 50c).

### SITUATIONS VACANT

### **Keen on Electronics?** Fancy a job with us?

We're looking for some really keen enthusiasts to come and help us maintain and improve the standard of our mail order business. You'd need to be at least 105% thorough because we can't afford mistakes. The business is growing very fast and we're finding it difficult to get the sort of dedicated enthusiast, like ourselves, to help keep people, like you happy.

So if you build the projects, read the magazines from cover to cover and know what it's all about, how about dropping us a line?

If you live out of town come in for a six month working holiday. We'll even find you somewhere to live! The advantages to you?

You could have the opportunity to build projects before anyone else ... a chance to try out new products ... we'll train you ... the pay is reasonable but not fantastic (after all it only adds to the price of things we sell) but there could be plenty of overtime keeping people happy.

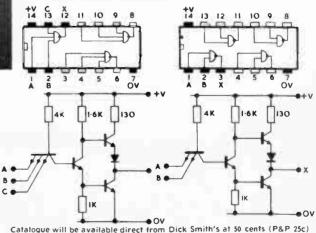
Write to Dick Smith now telling him your age, qualifications (eg amateur licence but really we're looking for thoroughness and enthusiasm) relevant experience etc and who knows?

### WATCH OUT FOR THE NEW DICK SMITH CATALOGUE

- Enormous 64 pages packed with illustrations.
   Greatly expanded Information section gives reference data, equivalents, circuits, charts etc etc. Worth getting just for the wealth of data.

- Special IC section gives inside circuits and parameters etc. Popular 50 cent discount vouchers. Newsletter offer to keep you bang up to date. New products, test gear, books, amateur section etc.

Typical IC data and circuits



Dick Smith Electronics Pty Ltd 160-162 Pacific Highway, Gore Hill NSW 2065. Phone 439 5311



### Perhaps anybody could do it. Yamaha have done it.

Recording system: 4-track, 2-channel

stereo.

Tape speed: Wow & flutter:

Total distortion: Frequency response:

> **Bias frequency:** Max, input sensitivity:

4.8 cm/sec (1% ips). Less than 0.20% weighted RMS.

S/N ratio: Without Dolby better than 48 dB With Dolby, better than 58 dB.

> 2.5% 30-13,000 Hz (standard tape). 30-16,000 Hz (chromium dioxide tape).

100 kHz. Mic (L.R.) 0.4 mV. (impedance 200-50 kohm) Line, 50 mV/100 kohm (high level). Line, 14 mV/100 kohm (low level).

Output level & Line, 1 V (PB Vol. impedance: max. position). centre). Pitch control:

Fast wind time: Head: ferrite. Motor: 4/1C, 28/Transistor, 2/FET, 21/diode. Semiconductors: Power consumption: 15 W. Power source:

> **Dimensions:** 115 mm (41/2 in) H; 250 mm (93/4 in) D. Weight: 5.0 kg (11.0 lb). Specifications subject

Line, 0.5 V (PB Vol. Headphone, 0.5 mV/

8 ohm at OVU. +5% Within 100 seconds with C-60. Rec/playback, Hot-pressed ferrite. Erase, double gap DC servo motor.

100 V, 117 V, 230 V, 50/60 Hz.

400 mm (153/4 in) W;

to change without notice.

#### Yamaha TB 700 Quite simply the most advanced stereo cassette deck you can buy Suggested Retail Price \$299.00.

Dolby B, and the tremendous improvement in cassette manufacture technology, made the production of hi-fi cassette decks worthwhile.

The Yamaha TB 700 is the latest hi-fi cassette deck. We're certain it's the best in Australia and probably in the world

Dolby B, of course.

Hot-pressed ferrite head, essential to handle chromium dioxide tape and get the improved frequency response.

A tape selector to match the deck's performance to the characteristics of standard, chromium dioxide, low-noise, high-output, or High Energy tapes.

Input selector to match output level of the source, and individual volume controls for separate line and microphone inputs.

A limiter to adapt to very loud input signals automatically.

An auto-stop mechanism to disengage all functions automatically when tape has run through.

And perhaps the most exciting feature of all: the world's first pitch control, changing tape speed by up to  $\pm 5\%$ . There's more. Much more. The Yamaha TB 700 is the

cassette deck with everything. At a price much the same as all the others! For full details, clip the Yamaba coupon on

(TICK APP Please se	a Turntables	QUARE) ails of: 🗆 s 🗆 Yamaha	Amplifier	S	
Vamaha	Speakers [	] Name of m	ny nearest	Yamaha O	ealer
ADORESS					





This amplifier gives you more control over Tchaikovsky's o 1812 Overture than Tchaikovsky had

### It's got SEA

That stands for Sound Er ect Amplifier. It breaks sound into five frequency ranges instead of just the usual bass and treble that means you can almost engineer your awn sound.

If you're crazy cboll a certain singer but ne so crazy abcut the bond that's playing with him, you can bring up the voice and push the music Inte the background. The same thing can be done to emphasise a politicular instrument.

And because there's not much point in having a great amplifier with not so great acoustics, SEA tets you compensate for the shape afyour room and the furniture in it,

mpeasare for the shape anyour noom and the furniture in other great thing about this power amplifier, the 4VN390, is that the poor the JVC 4-channel amplifier range. It gives you discrete 4-channel, matic 4-channel and converted four of the last two through the Simulated Four Channel System. You have total sound control in all four channels, and further precision is assured by four built-ir VU meters with in Dependent level controls. Improve on the maters in the privacy of the statemeters.

Improve on the masters in the privacy of your own home. See your good sound store, or write for more details to JVC Nivico CD-4, Aduisory Service, PO. Box 49, Kensington, N.S.W. 2033.



Guaranteed and Serviced throughout Australia and Pacific Islands by: Hagemeyer (Australasia) B.V., Sydney + Melbourne + Adelaide + Brisbane + Perth + Part Moresby + Lae + Rabaul -: Modang

5

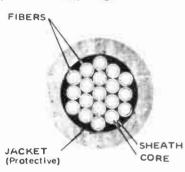
第一一一一

- Comminist Incorrected Arapiters

# **ILLUMINATED FIBRE PRODUCTS** You can now build your own changing color glass fibre lamp SAVE UP TO \$100

We can supply the hobbyist with the glass fibre prays, transformers, one RPM motors, blowers, colour wheels, plastic or glass fibre, quartz halogen lamps, lamp holders etc. All parts complete, ready to be mounted to your own design and wired. Only a screwdriver and soldering iron necessary.

Available in Victoria direct from KIMBERLEY PLASTICS PTY. LTD, or interstate distributors listed. ILLUMINATED FIBRE PRODUCTS is a division of Kimberley Plastics Pty. Ltd., Melbourne. Manufacturers of Fibre Optic products and offering a maintenance service for Fibre Optic medical, surgical and dental equipment.



LIGHT GUIDE MAGNIFIED 16 TIMES Fibre Optic Light Guides are available in all sizes from 0.020" diameter to bundles of 1,500" diameter in any length, and may be supplied with or without a protective outer sleeve.

Fibre Optic Light Guides may be used to transmit lights from one point to another, just as copper transmits electrical energy.

Some of its uses include – Basic illumination, Signalling, Electronic Equipment, Communication Equipment, Vending Machines, Surgical and Dental Equipment. Photoelectric systems, Aircraft and Automotive Tell-Tale systems, Home Appliances and Novelty effects.

Fibre Optic Light Guides is used to carry light from a single source to one or a number of outlets, and lends itself to bend around tight angles (without resorting to expensive Optical Lenses and prisms) to illuminate the most inaccessable areas.

The amazingly sensational fibre optical lights that are sweeping the world with beautiful soft lighting effects from hundreds of illuminated fibres.

#### DISTRIBUTORS:


VICTORIA RADIO PARTS GROUP 562 Spencer Street, WEST MELBOURNE, Victoria 3003, Telephone 30.1251, 239-7888.

DORWARD ENTERPRISES PTY. LTD. 56 Levanswell Road, MOORABBIN, Victoria 3189. Telephone: 95-4633.

NEW SOUTH WALES LEN REMFREY, 1/97 Cremorne Road, CREMORNE, N.S.W. 2090. Telephone 90-6716.

SOUTH AUSTRALIA T.H. & H.J. COS DISTRIBUTORS, Station Road, BALHANNAH, S.A. 5242. Telephone: 88-4214.

QUEENSLAND ACE PLASTICS (AUST) PTY. LTD., 29 Hayward Street, STAFFORD, Queensland, 4053. Telephone: 56-3041, 66-8044.

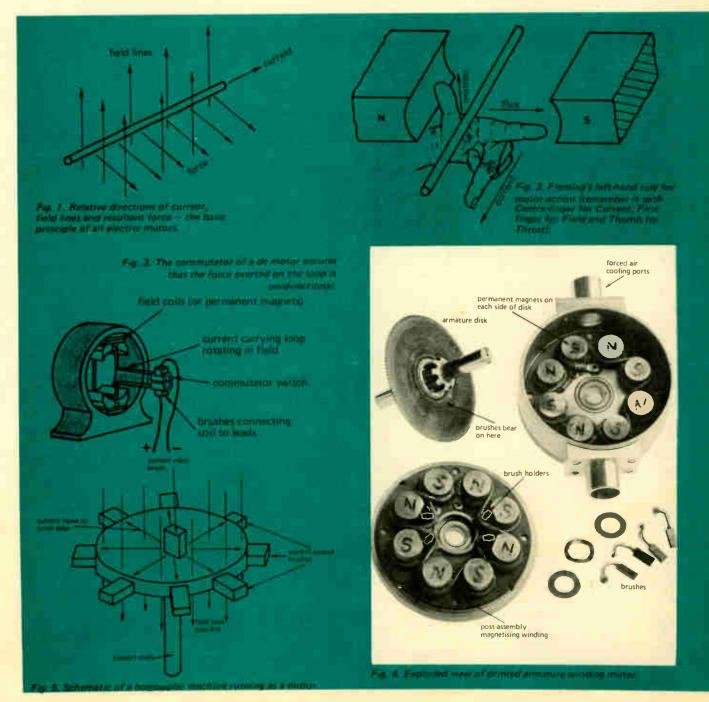


"SHOWER OF LIGHT" K1FP/1-ELECT WIRING APP.NO. V/C 5J KIFP

KINBERLEY PLASTICS PTY. LTC CNR. SOUTH ROAD & ALEX AVENUE, MOORABBIN, VICTORIA 3189 CABLES: KIMPLAS MELB.

# LINEAR ELECTRIC

From heavy transport systems to laboratory chart recorders, the linear motor is revolutionizing design. THROUGHOUT the history of technology many devices have been invented, publicised for a while and then forgotten, only to be reinvented or popularised many decades later. Looking back on their original lack of acceptance and eventual rise to dominance we can often remark (with hindsight, that is) that they were the obvious best choice in the first place and should have emerged then, not having been delayed until now. Many examples of this phenomenon exist. The electric car is one. In the late 1890s a number were built (Porsche designed one for the Prussian army that had hub motor drives and regenerative braking). But electrics were ousted by the internal combustion engine, an alternative that rapidly became so well developed from the manufacturing viewpoint that many other undesirable factors were soon outweighed in the economic



ELECTRONICS TODAY INTERNATIONAL - SEPTEMBER 1973

# MOTORS

decision to produce an alternative form of propelling transport vehicles.

Electric motors are another example of the absence of logical basic development — it has taken over a century for simple forms of motor to emerge like those originally proposed by the founders of electrical knowledge.

Such aberrations of logical technological progress are not always brought about by the lack of technology available to the designer. It is more a case of the designers being able to break loose from subconscious traditional design constraints, and not always assuming that a design built from sophisticated technique and deep understanding will be a winner. The seemingly impossible may, in fact, be possible even though experience suggests it is not. Thought processes and paper-studies are not enough they must be combined with practice. The development of electric motors is full of these lessons.

In normal useage the term electric motor implies, without further thought, that it is a machine that provides rotary torque from a shaft after all, electric motors providing linear force have never made the scene until recent years.

To provide a linear motion from these rotary machines it is necessary to add a mechanical, hydraulic or pneumatic converter to get from rotation to translation. Power hacksaws use a crank to reciprocate the blade; chart recorders often use a wire around a pulley, or a rotary pointer combined with a linearizing linkage; presses use a piston ram. Effort has seldom been expended on designing a linear electric motor to avoid the *need* for racks and pinions, cranks and tapes/wires around drums.

In this last decade we have become more aware of the promotion and application of various forms of linear electric motors, with the accent on their use in transportation. Principles used in linear motors are not more complex than those of rotary motors. In fact, they are the same. Furthermore, linear versions are able to realise the fundamental ideas more simply in practice. It is hard to understand why the 'obvious' remained untapped for so long.

#### FUNDAMENTALS OF ELECTRIC MOTORS

In order to comprehend the various styles of linear motor and their

(travelling field runs around stator iros)

Fig. 6. The travelling field of ac machines is harnessed in various ways.




Fig. 7. Unrolling the rotary polyphase motor to yield the one-sided linear form.

development we must get back to the basic principles invoked.

In 1812 Michael Faraday showed experimentally that an electric current flowing in a wire would cause it to react against a magnetic field producing rotary mechanical motion. By 1831 (about the time that Stephenson's "Rocket" raced along at the incredible speed of 70 km per hour to win a place for steam-powered trains, and at the time when convicts formed chain-gangs in Van Diemens Land) Faraday had developed the laws of electro-magnetic induction which form the basis of understanding electro-mechanical machines. Joseph Henry also discovered the laws in the same year and he went on to build the first practical electric motor. There was nothing in the law of electro-magnetic induction that restricted its use to rotary motion. The electric motor is in fact a linear force producing mechanism.

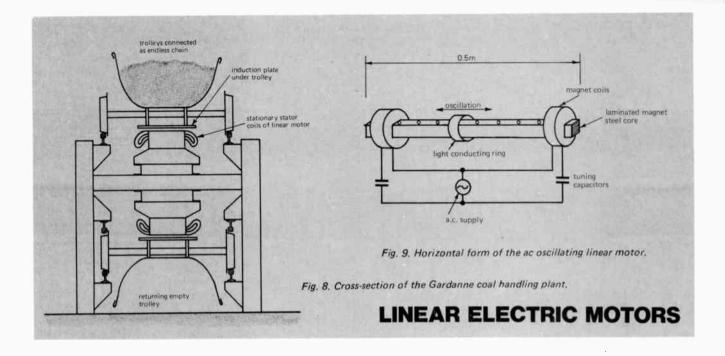
By 1837, Davenport was using an

electric motor to drive tools in a workshop. Two years later, Jacobi used one to propel a small boat along the Dnieper River in Russia – we still haven't taken up this idea except in submarines and scuba-divers' craft. There was no lacking of applications for electric power.

Early motors made use of direct current — the first use of a travelling field, made possible with polyphase ac currents, came in 1885. Regardless of whether dc or ac is used, the fundamental principle is the same — a combination of current and magnetic field produces a force, (as shown in Fig. 1). Electrical energy is converted to mechanical.

When a conductor is moved at right angles to the lines of a magnetic field (produced by permanent or electrical means) a current is induced in the conductor. Somewhere in history the Fleming right-hand rule was coined to express the relative directions of this generator effect. A left-hand version,

I



shown in Fig. 2 works for motors. This rule, combined with a simple mathematical expression relating force produced with current, field strength and length of conductor in the magnetic field, enables electric motors to be designed and built with reasonable ease and accuracy of prediction. Although the principle of motor action is the same in all cases the practice varies considerably when it comes to harnessing it to the real world.

Actually in a motor (or generator) both motor and generator effects occur together. In the motor, the generator effect produces what is known as a back-emf (electro-motive force). Back-emf must be allowed for in the design: it does not defeat or nullify the motor action but does curtail it. The net difference, however, produces enough current to provide useful linear force. The efficiency of the energy conversion is high; back-emf is not a particularly wasteful problem.

A current-carrying conductor in a magnetic field will keep moving across that field until it leaves the area of concentrated field lines. The easiest way to provide a continuous force action, wherein the conductor is always in the field, is to have a loop of wire rotating in a circular field space, using a switch to ensure that the current flows the right way in the loop at all times. In this way a unidirectional torque is produced. The switch is called the commutator in a dc motor. It is shown in a simplified manner in Fig. 3. The simplicity of a rotary motor - ease of switching, ease of air-gap control in the magnetic circuit and ease of flux concentration - probably accounts for rotary motors having been developed instead of the linear versions that are now coming into use.

The laws of magnetic circuits show that flux is best concentrated by containing it in a magnetic circuit, where possible keeping the airgaps as small as is feasible. For this reason early motors soon incorporated a rotating magnetic support for the rotating windings, and this has been carried down to us as the normal design procedure.

It was only in the 1960s that new motors appeared, in the form of printed-wiring armature motors (one is shown in Fig. 4) using no iron in the armature. These high performance motors can also be made using a potted free-standing winding that is connected to a commutator - a method that could have been used at any time in the past. Air-cored motors, such as these, are simpler to build and have far greater ability to accelerate a load than the cylindrical forms. They are a big step forward (or is it backward) towards realisation of the basic principle. One type of dc motor the homopolar motor (or generator) - is even more basic than these. It uses a conducting disk that has current passing from the outer edge to the centre - see Fig. 5. A field, applied through the disk, reacts with the current's field - thus providing motor action. Few motors have used this principle (that is, until recent times) for they have an extremely low resistance armature circuit resulting in a motor that is typified by very high currents and low voltages. This does not suit most sources of dc energy.

But they do exist - the biggest of all

is probably the generator version used by the School of Engineering Physics at the Australian National University. Their generator consists of 10 m diameter disks of steel, 250 mm thick, that have banks of brushes at the centre and periphery. These disks are spun up to speed to store energy in mechanical kinetic form. The generator is then virtually short circuited (a field is applied through the disks) into various experiments to study effects at extremes of power. (It stores around 500 MJ and can sustain mega-amperes for durations of a second).

In this decade we have seen the manufacture of the first superconducting homopolar motor. Superconducting windings are also high current, zero voltage devices so the homopolar motor is the logical choice if cryogenic technique is to be applied. Superconducting systems seem certain to become everyday reality in this decade - we have, therefore, gone around the loop arriving right back at the motors that the nineteenth century scientists probably envisaged a century ago.

In the rotary dc design of motor the commutator is a component worth eliminating on grounds of reliability and cost. A polyphase ac supply can be used to produce a travelling field without the need for a switching mechanism. The minimum number of phases needed is two, but the three-phase system is more commonly used. The stator of a three-phase ac motor has three sets of coils embedded in the iron circuit. These are placed at 120 electrical degrees to each other, and fed with sinusoidal currents from the three supply lines (that also are

ELECTRONICS TODAY INTERNATIONAL - SEPTEMBER 1973

out-of-phase with each other). Field strength at a point on the stator is the total instantaneous effect of the currents in the three coil sets and it is easy to show that the maximum field force actually travels around the stator with time, moving at the synchronous speed, (for a two-pole machine on a 50 Hz supply, this is 50 revolutions a second). It is as though magnet poles are rotating in the stator space. This effect is easily demonstrated -- a ball bearing placed on the inside surface of a three-phase stator (energised at a reduced safe voltage) will run around the stator following the moving poles.

It is also possible to obtain the travelling field in single-phase motors, but they need special starting arrangements to run the rotor up to speed.

There are a number of ways to harness the travelling field in order to produce torque. The most obvious, but not the cheapest, is to have an armature that consists of a magnetic pole-pair that can rotate, following the field as shown in Fig. 6(a). This is the synchronous motor - small units actually incorporate a permanent magnet, larger ones an electro-magnet fed via slip/rings. A synchronous motor, however, must be run up to speed to a point where the rotating magnet is synchronous with the travelling field 'magnets' so that it can lock in

There is another way to utilize the travelling field. In the induction motor, a very low resistance, high current capacity, electrical conducting cage, see Fig. 6(b), is made inside the slots of the iron rotor - it is usually of copper or cast aluminium. This squirrel-cage (the popular name for this) is a short-circuited winding and it, therefore, has currents induced in it by the stator field. The induction motor operates by virtue of these induced magnets in the armature reacting with the travelling field. A most valuable feature of this method is that it can produce torque from standstill to quite close to synchronous speed. (It does not quite approach synchronism, for a lag is required to induce sufficient current

to overcome the load torque).

It is polyphase motors of these types that have attracted the most attention of linear motor designers — for, to date — they seem to offer the cheapest way of obtaining linear propulsion where long fixed tracks are involved.

#### LINEAR MOTORS FOR TRANSPORTATION

We have spent some time describing the principles of rotating motors in order to develop a background, for this is the path through which motor designers have passed.

We will see that there are more types of linear motors than the many articles on transportation drives suggest. Firstly, then, motors for transport.

The squirrel-cage rotary induction motor normally has a distinct winding on the rotor (in the form of coils or bars) but it is also possible to use a continuous cylinder of conducting material as shown in Fig. 6(c). These are known as drag-cup rotors. Imagine a very large diameter cup type motor. This could be 'cut' and rolled-open producing a flat magnetic circuit which has imbedded stator coils and a conducting plate formed by the opened up 'cup'. Normally the latter moves relative to a fixed winding but in transport motors it is sometimes more convenient to build the conducting sheet on the track surface, and then move the coils.

Many alternatives exist – single sided (as would be produced by unrolling a rotary motor) double sided, conventional flux and, more recently, transverse flux motors. We need not dwell on these, for this issue also includes an article on transport motors by the leading British designer, Professor Eric Laithwaite of London's Imperial College.

It is interesting to watch the development of motors under the direction of Laithwaite. In recent years he has written a number of papers (see reading list) that illustrate how the inventive mind operates. He has traced his ideas from the reasonably obvious step of 'unrolling' the induction motor (his model for demonstrating this is pictured in Fig. 7) through to his current topological era in which he and his colleagues visualize motors as basic interacting shapes of magnetic and current loops. This approach has led to several new designs not made obvious by normal means,

Linear induction motors have many uses, At MIRA (Motor Industry Research Association) in Britain they use one to accelerate a mass of 3500 kg, (a car body, perhaps) to impact a 50 kmh<sup>-1</sup> as part of structural and impact studies. Chain-conveyors have already been made to replace the noisy mechanical units used in production lines. The French have a bulk, coal-handling, facility in the prototype stage; a coal mine in Gardanne uses it to shift several hundred tonnes of coal per hour over a distance of 500 m. A cross-sectional view of the continuous bulk-handling equipment is given in Fig. 8.

Yet another idea being worked on is to drive a flat conveyor belt via a conducting surface on the underside.

One very intriguing application summarized by Dr. Michel Poloujadoff (he is another world leader on the design and application of linear induction motors and works at the University of Grenoble) is a two-axis positioning system for automatic movement of pallets or cars in store. The proposed floor has square elemental cells in which motor windings are built to provide motive force in the two perpendicular horizontal directions. A suitably made pallet placed on the floor can be made to move over the surface to any square. It is envisaged that this could be used to store 99 cars in the space of 100 whilst retaining the same ease of access. (Have you ever tried to solve those little number puzzles where one space is left and the numbers have to be slid around to get a special order such a car park would need to be computerized if this claim is to be met). Poloujadoff has written two excellent review articles on linear induction motors - these are also listed.

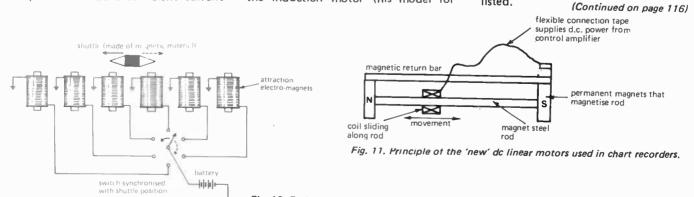



Fig. 10. Early dc form of linear motor controlled with commutating switch. (1895)

#### LINEAR ELECTRIC MOTORS

Fig. 12. Railgun for driving copper projectiles up to 2 Km,s<sup>1</sup>. The storage inductor is the round coil in the centre left. The rail switch runs across the rear with the railgun coming to the foreground.



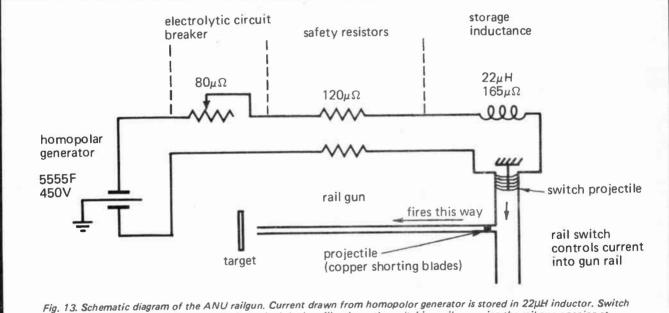


Fig. 13. Schematic diagram of the ANU railgun. Current drawn from homopolor generator is stored in 22µH inductor. Switch projectile is held back until peak current is reached. It then flies down the switching rails, crossing the rail gun opening at 300 ms. The main inductor current is thus transferred suddenly into the rail gun.

Field around rails at maximum 500 kA current is 600 k gauss. Acceleration of projectile is 50 million G!

#### OSCILLATING AC LINEAR MOTORS

The ac linear motors discussed so far are capable of providing infinite travel, running on until the stationary induction or plate windings end. If oscillatory motion is desired, switches are needed to reverse the thrust and this introduces more complications.

Another principle exists that provides rapid reciprocating action (for ranges to a metre or so) without the need for switching. So far, however, the method is unable to provide much power, but the principle is inherently fascinating and does find some use -- applications suggested mainly include weaving shuttle drives. The construction of the motor is incredibly simple.

A vertical action motor consists of a long slender stack of magnetic iron laminations with a coil wound around the bottom. An electrically conducting ring placed over the iron will float (when the coil is energised with ac) by virtue of the induced currents producing a second magnetic field that reacts with that of the main coil. This causes the ring to lift to a stable place. This motor will not oscillate continuously, but only in a damped mode, settling to rest after a few overshoots. If, however, the coil is tuned to resonance with a capacitor, there is no stable position — the ring moves towards the coil increasing the resonance current that repels it, as it moves away resonance also falls away, reducing the thrust and so on.

The same idea works for a horizontal motor (see Fig. 9) except that a second tuned coil is placed over the other end to provide the restoring force provided by gravity in the vertical motor.

The force exerted by these motors

has been limited to-date by the heating of the short circuited ring - a higher current ring weighs more and so there is little gain. A workable motor once built by the writer to a design by West and Jayawant - see reading list consisted of 2000 turns of 0.5 mm diam. wire tuned with  $19\mu F$  to resonate the 0.7 H coils on a 50 Hz supply. The 0.5 m long core was built of laminations to a section of 25 by 25 mm. Oscillation occurs at around 100 V (where the coils draw 1 A each) and a light aluminium or brass ring reciprocates from between 400-800 traverses per minute.

There has apparently been little further development of these motors since their fortuitous discovery in the 1960s. (History has it that magnetic levitation was being studied with an untuned coil. It was decided to tune the coil to increase the current. The resulting oscillation was quite unexpected).

#### DIRECT CURRENT LINEAR MOTORS

Much has been and will continue to be said about the ac linear motor: this might lead the designer to assume that linear dc motors are impracticable. But study of the basic motor law of current in a field shows that the dc motor is also a distinct possibility.

Suggestions for linear motors, as depicted in Fig. 10, were dc coils switched in turn with a linear commutator. The simple idea of an electromagnet sliding along magnetised bar escaped attention until this decade. Several chart recorder manufacturers are, right now, extolling the virtues of their new 'revolutionary' linear pen drive motors - in reality they consist basically of a coil of wire sliding on a round bar that is magnetised by permanent magnets at each end, as shown in Fig. 11. The iron circuit is closed with a flat bar. The coil is connected to the end with a printed wiring tape, through which a dc current is passed causing it to either attract or repel from the permanent field forcing it to move one way or the other. Traverse times for a 0.25 m stroke are around 200 ms. The sheer simplicity alone makes them superior to the earlier used, rotary drive systems and there is the further advantage that the drive element is directly connected to the pen, reducing backlash errors. Yet another instance where the obvious has been completely overlooked in motor development.

It might be thought that this is the simplest dc motor that can be devised. If, however, we return to basic operation we remember that a single current — carrying conductor moves perpendicular to field lines. A dc linear motor using just this has been built and it has some unusual performance figures.

It consists of two closely placed copper rails in which a sliding copper contact can run. This latter component acts as a shorting-bar. When high currents are fed to the rails a field is created around the rails and around the contact. The two react. pushing the contact along. This is the principle of the railgun, shown in Fig. 12. built at the Australian National University. The enormous energy of the homopolar generator (mentioned earlier) is stored in a  $22\mu$ H inductor that releases 2.5 MJ of energy for just 150 mS. The 0.1 gm copper projectile accelerates down the rails to impact onto a target at 100 000 ms. The force on the projectile is 50 000 N. A similar 'gun' principle is used to switch the current into the gun rails. A 50 x 106 G schematic circuit of the equipment is given in Fig. 13.

Obviously these engineeringphysicists are not studying new transportation motors! The experiment is to provide a test facility for creating pressures (at impact) akin to those found in the core of the earth.

The parallel of this linear version with the rotary homopolar motor is striking, for it too has basic simplicity and low-impedance characteristics that might be right for us with superconducting conductors. Perhaps this is really the form future linear transport motors will take — not the ac versions currently being popularized. Who knows, only time will tell!

#### THE LATEST DEVELOPMENTS

The most recent development to emerge from the Laithwaite and Eastham team is a simple method that

provides both linear motor drive with magnetic levitation - with the same common magnetic circuits and coils. They have coined the phrase 'magnetic river' for their idea. In its conceptual form it appears as in Fig. 14. The U-cross provide stable levitation of the upper aluminium plate with the transverse flux propulsion motor. The magnetic river is still to be improved. Development of this form, like the discovery of the linear oscillating motor, was also largely fortuitous, for a wrong connection led to the realisation of stable levitation - which was unpredicted. This dual concept could be a rival to superconducting levitating systems.

#### FURTHER READING

'Industrial Electricity' – J.M. Nadar and B.J. Gelmine. Van Nostrand, Toronto, 1951. (Basic of Rotating Motors).

'Linear Propulsion Hovertrain'' – E.T.I. September 1971, 16-19.

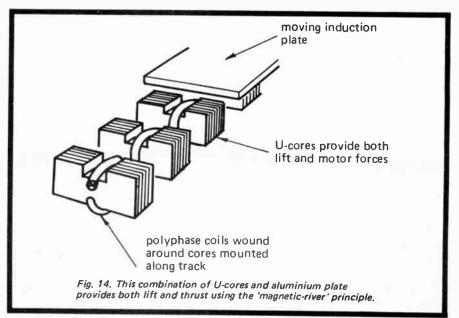
'Magnetic Suspension for High Speed Trains' – R.G. Rhodes and A.R. Eastham. Hovering Craft and Hydrofoil, 11, 3, Dec. 1971.

'Linear Induction Machines' – M. Poloujadoff, IEEE Spectrum, Pt. 1. in Feb. 1971, 72-80. Pt. 2. in March, 1971, 79-86.

'A New Linear Oscillating Motor' – J.C. West and B.V. Jayawant, IEE. August, 1962, Paper 3934U, 292-330. 'Engineering and Nature Study' (12th Thomson Lecture) E.R. Laithwaite, Measurement and Control, 5, Nov. 1972, 453-461.

'Linear Motor Topology'' – J.F. Eastham and E.R. Laithwaite, Proc. IEE-Power, 120, March, 1973, 337-343

'Linear Motors for High Speed Vehicles' – E.R.Laithwaite, New Scientist, 28 June, 1973, 802-804.



ELECTRONICS TODAY INTERNATIONAL - SEPTEMBER 1973

need we say more?

Proof indeed of the quality of the Luxman SQ 700X comes from F. C. Judd, writing in the authoritative British "Audio Magazine" March 1973:

The makers tend to under-rate the performance of this amplifier. Rated twenty watts (sine wave) power per channel, the tested amplifier yieded over 25 watts per channel BOTH DRIVEN. I estimate the SQ 700XG to be a top performance amplifier. (Complete review on request.)

Briefly: 27 transistors, 2 silicone varisters, 4 silicone diodes. Frequency response 10-50,000 Hz ± 1dB. Distortion less than 0.1%. Other "ultimate fidelity" amplifiers built by Lux, the world's most experienced amplifier manufacturers: SQ 505X, SQ 507X, SQ 202,

Available from: N.S.W. M & G Hoskins Pty. Ltd., 37 Castle St., Blakehurst 2221 Telephone: 54 1464 Q'LD Stereo Supplies, 95 Turbot St., Brisbane 4000 Telephone: 21 3623 Challenge Hi-Fi Stereo, 96 Pirie St., Adelaide 5000 S.A. Telephone: 23 3599
 TAS Audio Services, 44 Wilson St., Burnie 7320 Telephone: 31 2300
 VIC Encel Electronics Pty. Ltd., 431 Bridge Rd., Richmond 3121 Telephone: 42 3762 TAS Telephone: 42 3762 Albert TV & Hi-Fi, 282 Hay St., Perth 6000 Telephone: 21 5004 W.A.

Sole Australian distributors:




INTERNATIONAL DYNAMICS (AGENCIES) PTY. LTD., P.O. BOX 205, CHELTENHAM, VIC. 3192



# LINEAR MOTORS

#### by Professor E. R. Laithwaite, Imperial College of Science & Technology, London.



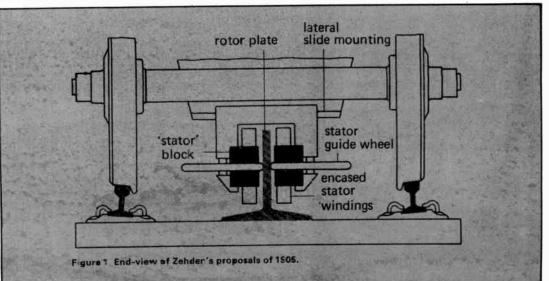
It is now certain that future highspeed ground transportation will be provided by magnetically levitated vehicles and as Dr Sydenham stated in his article on magnetic levitation (ETI, July 1973) the propulsive system will very likely be provided by some form of linear electric motor.

Here Professor Eric Laithwaite describes recent developments in the new and exciting technology involved in high-speed transportation research.

THE linear electric motor is believed to have been invented around the middle of last century, but it was little more than a scientific curiosity until comparatively recent times. Now many uses are being found for it, in step with marching technology. Conventional, cylindrical induction motors produce rotary motion and are easily the most popular forms of electric drive, owing to their contactless, brushless, intrinsically robust design. The linear type, which is basically a rotary motor unrolled into a flat form, has all the virtues of the cylindrical machine and functions in an equivalent way to produce a straight line drive.

The idea of effectively 'unrolling' a rotary electric motor so as to produce linear motion directly is quite an old one, in terms of the advances made in

The British experimental tracked hovercraft powered by a Laithwaite linear motor travelling at speed during trials. Early in 1973 the unmanned experimental vehicle achieved 107 mph on a one-mile stretch of track, subsequent development of magnetic levitation has subsequently caused the hovercraft principle to be abandoned (for this type of transport) but has not affected the principle of linear motor propulsion.



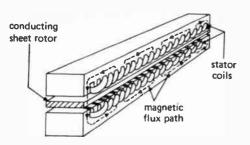


Figure 2 Double-sided sandwich motor with aluminium sheet rotor.

electrical technology in the last 25 years.

The first linear motor was probably built about 1845 and consisted of a row of coils switched on to a dc supply in sequence. The induction motor, even in rotary form, was not invented until 1888 and thereafter dominated the world of electric drives because of the intrinsic robustness of the rotor and the fact that the motion of the latter demanded no brushes or rubbing contacts and was therefore inherently reliable and required little maintenance.

The secondary member of an induction motor member ('rotor' in the case of a rotating machine) requires neither electrical nor mechanical contact with the driving member or stator. Seldom exploited in rotary machines - perhaps only in motors having gas bearings - this fact opens up exciting possibilities for driving very high speed vehicles where absence of contact with the ground is highly desirable, if not essential, It may be achieved by the use of the 'hovercraft' principle, by an amplifier-fed set of electro-magnets attracted to steel strips in the track or by currents induced in a conducting sheet on the track, either by superconducting dc magnets, or by ordinary ac electro-magnets in the vehicle itself.

Use of linear motors to propel railway vehicles was first proposed by Zehden in 1905 and it is interesting. that his proposed layout was almost identical to those being currently developed in the United States of America, Japan, France and Germany.

A cross-section of this layout is shown at Fig. 1, in which the following points should be noted particularly:

(i) The primary member, consisting of rows of coils set into laminated steel blocks, is carried on the vehicle, whereas in rotary motors the primary member is the stationary part or 'stator'. The reason for this is fairly obvious, for the costs of providing a precise coil system and of feeding it with power, possibly for hundreds of miles, is clearly prohibitive unless the traffic density is extremely high – for example a vehicle passing any one point every 15 seconds.

(ii) The secondary member, which is secured to the track, has been made as simple as possible, containing no ferro-magnetic material but consisting of a simple aluminium plate mounted on its edge. The magnetic circuit is closed by having two primary rows of coils (as opposed to one only in the conventional rotary induction motor) arranged as shown at Fig. 2 (a plan view of the system). At any instant in time, a N-pole on one side of the sheet is opposite a S-pole on the other and the two sets of coils assist each other in forcing the magnetic field pattern through the conducting aluminium. Such an arrangement is now known as a 'double-sided sandwich motor' or 'sheet rotor motor'.

#### A FIFTY YEAR GAP

Zehden's patent was not exploited, presumably because of the high capital cost even of conducting initial experiments, or because the engineers of the day did not believe it possible to design machines of high efficiency with a large gap in the magnetic circuit - or both (the magnetic gap includes the thickness of the secondary plate, which is non-ferrous).

Linear motors reappeared, this time successfully, as liquid-metal pumps designed to pump' sodium/potassium mixtures required in nuclear power stations, but so far as high speed transport systems were concerned there were but two landmarks between 1905 and 1957. In 1914 a Frenchman named Bachelet showed how to levitate and propel a conducting sheet by electro-magnetic induction and he formed a company of America developed a linear motor for launching aircraft. This machine ('Electropult') was built and accelerated aircraft to a take-off speed of 225 miles/hour (360 km/h). Up to the present it remains

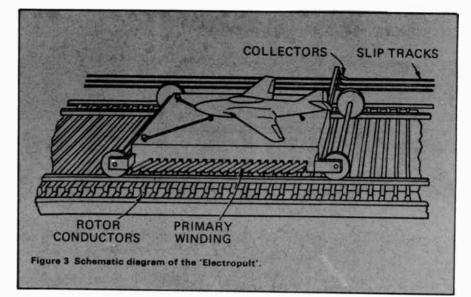
the fastest man-carrying linear motor built, though this record is likely to be smashed in 1974 if not in 1973.

The 'Electropult' is interesting from another viewpoint, however, in that it was not a sheet rotor motor but was single-sided and carried а ladder-network of copper bars in slots in a laminated steel slab in the track. The arrangement is shown at Fig. 3. The penalty for carrying the primary coils on the vehicle is that high power must be fed to the moving part via brushes and slip tracks, but the penalty for not doing so is many times greater.

The late 1950s and early 1960s saw a revival of interest in linear motors. especially for driving tracked vehicles such as railway coaches. The double-sided sandwich motor was developed to a state where its properties were comparable with those of a rotary motor of equal power, because theoretical studies culminating in the concept of a factor of 'goodness' had shown that a large airgap was not per se responsible for low efficiency but that 'goodness' increased with increase in speed. By 1966 engineers had accepted the idea that the sheet rotor motor was the only possible shape for vehicle traction, for only the simple aluminium sheet was possible. economically, for hundreds of miles of track.

#### INVESTIGATION


In 1967, a British company known as Tracked Hovercraft Limited (THL) was set up to investigate the possibilities of combining linear motor drive with air-cushion suspension and guidance. Following design studies by two large manufacturers, also in Britain, it was realised that a frequency higher than the industrial 50 Hz was needed for motors whose speeds were in excess of 150



ELECTRONICS TODAY INTERNATIONAL - SEPTEMBER 1973

# OKI make 24 million dry reed inserts and 1,200,000 dry reed relays,every year

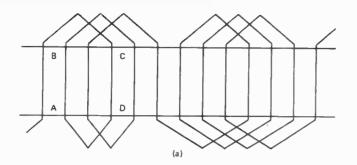
# ...and they're all perfect



A standardised range of inserts and relays are available ex stock. Comprehensive literature is available on application to the Professional Components Division.



Plessey Ducon Pty. Limited Box 2, P.O. Villawood, N.S.W. 2163 Telephone: 72 0133. Telex: 20384 Melb: Zephyr Products Pty. Ltd. 56 7231 Adel: K. D. Fisher & Co. 42 2920 Bris: Douglas Electronics Pty. Ltd. 62 1899 Perth: H. J. McQuillan Pty. Ltd. 68 7111 Everett Agency Pty. Ltd. 8 4137 N.Z.: Henderson (N.Z.): 64 189



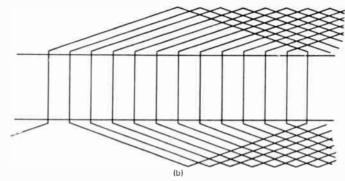


Fig. 4a & 4b, Difficulties resulting from the use of large pole pitches.

miles/hour (240 km/h), and this for the following reasons.

Reference to Fig. 2 shows that the whole of the flux emanating from one complete pole pitch of the motor surface must pass longitudinally (in the direction of motion) through the iron core of both sides of the primary. The depth of iron (d) behind the slots is therefore required to be of the order of half a pole pitch (assuming equal widths of slot and tooth). The speed of the travelling field, and therefore the terminal speed of the machine, is such that the magnetic field traverses two pole pitches in one cycle of the supply. Thus for supply-frequency  $f_{i}$ the speed v is given by 2pf where p is the pole pitch. For 250 miles/hour (400 km/h) the value of p for f = 50 is about four feet (1,2m).

Examination of the method of winding primary coils in slots shows at once one of the difficulties resulting from the use of large pole pitches (Fig. 4). In (a) the use of roughly square poles means that the useful portions of the electric circuits such as AB and CD are nearly as long as the useless end-portions BC and DA, and the latter are not so long as to produce a great deal of leakage field, which would otherwise manifest itself as a low power factor of the machine overall. Moreover the coils can be laid one over the other by a relatively easy shaping of the 'elbows' in a plane perpendicular to that of the pole face.

Contrast this with the corresponding geometry of Fig. 4(b) where the motor is one foot (30cm) wide and has a pole pitch of four feet (1.2m). The end winding power losses are some five times those of the useful conductor, and the leakage field dominates the performance in that the equivalent primary reactance rivals the main magnetic circuit reactance; but, worst of all, it is virtually impossible to find space to accommodate the enormous bunch of overlapping end-sections.

The second difficulty with regard to large pole pitches can be seen from Fig. 2 in that even if each primary slot is three times as wide as a tooth, the dimension (d) is more than one foot (30 cm), making the motor excessively heavy.

The penalty of using a higher frequency to reduce the value of p is

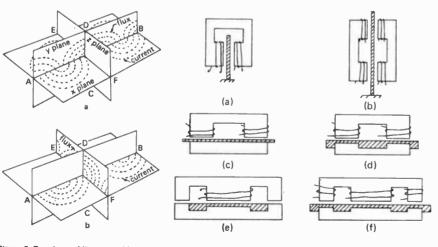
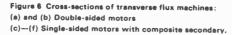


Figure 5 Topology of linear machines: (a) 'Conventional' linear motor. (b) Transverse flux machine.



that of carrying a frequency-changer onboard, whose weight may be 10 tons or more, or that of a transmission and pick-up system at high frequency with all its attendant cost and fundamental limitations.

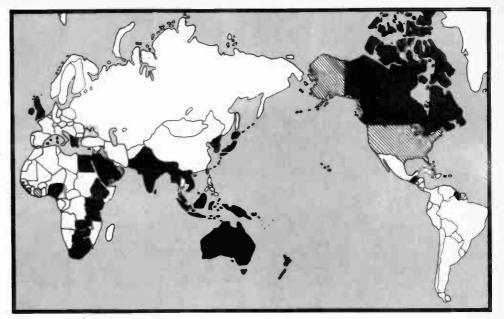
#### **PROBLEMS ENDED**

Until 1969 it appeared that there was a maximum speed for mains-fed linear motors which could have been as low as 100 miles/hour (160 km/h). The invention of the transverse flux motor, in February of that year, removed all the major problems of mains-fed linear motors up to 250 miles/hour (400 km/h) or more. Fig. 5 shows the almost philosophical arguments which led to the invention. In (a) the electric and magnetic circuits are seen to be in planes which intersect at right-angles, which is a necessary condition for the generation of force hv electro-magnetism. But considering the direction of this force - that is the direction of travel - both circuits are seen to be elongated unprofitably and if one of these be turned through a right-angle, as in (b), it is immediately shortened and improved. What is more, its length is now independent of pole pitch. The magnetic circuit of a machine is 'weaker' than the electric for there is no magnetic equivalent of an electric insulator and therefore the benefits of a shorter circuit are properly assigned to the magnetic.

What this means in practice is that cross-sections of transverse flux machines (TFM) are as shown at Figure 6, some of which are single and some double-sided. The improvement in magnetic circuit is twofold. First, the core depth d is now only half a tooth width so that single-sided motors become technically feasible, even for tracks hundreds of miles in length. Second, the lower reluctance means that liberties may be taken in design so as further to cheapen the track cost - that is the core iron can be run well into saturation until its effective value of  $\mu$  falls from 1000 to perhaps 50. It now becomes possible to run 250 miles/hour (400 km/h) motors from 50 Hz supply on a sheet of aluminium on the track backed by a solid sheet of boiler plate.



This world map shows in shaded tones the countries which have not yet made plans for conversion to the metric system of measurement. The white areas are those countries which have converted and the solid areas are those countries in the process of conversion.



# **METRIC UNITS** -revolution or evolution

15 McGregor St, Kippa-Ring, Q. 4020, 31.5.73.

Dear Sir, I notice that a number of times you make mention of SI units but why do you as a scientific journal not use them. Some articles have a I notice that a number of times you make mention of Si units but why do you as a scientific journal not use them. Some articles have a mixture of Si non-Si metric and even British units As a high school why do you as a scientific journal not use them. Some articles have a mixture of SI, non-SI metric and even British units. As a high school science teacher L insist on the evolution use of SI units in my classes. mixture of 51, non-51 metric and even britisn units. As a nign school science teacher 1 insist on the exclusive use of 51 units in my classes. I feel that manazines such as yours should be giving a lead in the use of science teacher I insist on the exclusive use of 51 units in my classes. I feel that magazines such as yours should be giving a lead in the use of such units. May I suggest that you present the magazine using nothing teel that magazines such as yours should be giving a lead in the use of such units. May I suggest that you present the magazine using nothing but the SI units and to facilitate this that you incorporate in the first Dear Sir, such units. May I suggest that you present the magazine using nothing but the SI units and to facilitate this that you incorporate in the first such journal an article explaining the units should any readers not be

but the SI units and to facilitate this that you incorporate in the first such journal an article explaining the units, should any readers not be conversant with them already conversant with them already. However it was not this when prompted my writing to you but rather the incorrect use of units. A common fault is the unit for force. The However II was not INIS when prompted my writing to you but rather the incorrect use of units. A common fault is the unit for force. The unit for forces of all types is the newton why is it then that you use the incorrect use of units. A common fault is the unit for force. The unit for forces of all types is the newton. Why is it then that you use the unit for mass (kilogram) for stylus force and for weight which is conversant with them already.

unit for forces of all types is the newton. Why is it then that you use the unit for mass (kilogram) for stylus force and for weight which is after all a force. Kilogram weight (not kilogram) is I realise a gravitational unit of force (but non-SI) but this is not what you use. I firmly believe that units in physics are very important and that the ravitational unit of force (but non-SI) but this is not what you use. I firmly believe that units in physics are very important and that the St is an extremely pood system of units. I can see absolutely nothing to I TIRMLY DELIEVE THAT UNITS IN PHYSICS ARE VERY IMPORTANT AND THAT THE SI is an extremely good system of units. I can see absolutely nothing to be named in a technical or scientific manazine in the incorrect use of SI is an extremely good system or units. I can see absolutely nothing to be gained in a technical or scientific magazine in the incorrect use of units or in any use on reference to British units whatsoever be gained in a rechnical or scientific magazine in rie incol units or in any use on reference to British units whatsoever.

E. G. archer

E.A. Archer

THIS letter received from Mr. Archer was most timely for it arrived just as we were planning an article on Australia's ever-increasing adoption of metric units.

There are however some points about which we must disagree.

The change to decimal currency for instance took less than the expected two years people just did not want two systems going together, but things are not so easy when changing to numerous other metric units.

Manufactured articles and practices conforming to the old units cannot be replaced or modified overnight - that is too costly. To ease financial and educational burdens the changeover is to take about ten hopefully being vears complete by 1980. We must, therefore, all do our bit to help by compromising, by educating, by learning and by being neither impatient nor resistant to change.

Not all circumstances can IN 1967 a committee was created in Australia to investigate the pros and cons of adopting the metric system. In 1970 the decision to go metric became law, and mechanisms to implement the change went into action with the intention of completing it over a ten year period — by 1980.

Why should Australia use metric units?

The reasons for adopting the metric system are manyfold. It is easier to use because of the uniform use of a base ten number system. It is easier to teach for the same reason. The major part of our export and import trade is with countries using or starting to use metric units. Less stock lines need to be carried due to the rationalisation of standard sizes adopted. Many migrants (who now constitute a large part of the population) are spared the need to learn an illogical system. It is the universal system used by science (scientists in the United States report their work in metric units even though their products are in Imperial sizes with those awkward fractions.) And, invaluably, it offers the chance to overhaul the units in use, using past experience to avoid the mistakes made before.

There are disadvantages, but they are all outnumbered. During the conversion period, and for some time

tolerate such rigidity as total insistence. Our correspondent had to write his letter on Imperial size foolscap paper because, no doubt, he was unable to obtain the metric A4 size that is now the recommended standard. Data sheets, repair manuals, text-books, measuring instruments, etc. cannot be discarded because of the lack of metric units. Conversion must be evolutionary, not revolutionary, if it is to be accepted easily.

As our correspondent notes, our articles do use mixtures of old and new units - this is deliberate. We use new units because this is our way to give a lead. But we cannot use such units throughout, because a popular magazine must satisfy a wide range of interests and educational levels. Another difficulty that often arises is adequate maintaining an description in lay terms. For example, to quote measurements of components made in Imperial sizes in their metric equivalents can often cause confusion. ETI

•

afterwards, the main disadvantage will be trying to learn and use two systems together. Spares must be made to replace components of machines etc made before the changeover. Extra cost is involved but, taken all round, by gradually phasing out the old and replacing with the new it should be an easy cost to bear. Programs for conversion take this obsolesence into account.

Australia is not the first country to change from Imperial and other non-metric systems. South Africa, Britain, Canada, New Zealand and Japan are all on the way. In fact, the last count showed 136 countries are on the way, or soon will be. Figure 1 shows the state of metrication across the globe. The Americans have not legislated for the change but the general informed opinion is that they soon will, for their export trade is feeling the pinch more and more due to the lack of ability to supply metric measurement goods.

#### THE ORIGIN OF METRIC MEASUREMENT

In 1875 Stevin proposed a decimal units system but it was not until just after the French Revolution that a country (France) adopted the idea in a serious way. By 1800, ten nations were using it.

policy is for a gradual change to metric.

But it is not true to say that ETI uses units incorrectly by common useage standard. Mass and force units have been so curly that even the Metric Conversion Board recognises that confusion has and will continue to exist for some time. We must not lose sight that units are for our convenience not our hindrance. There is little practical reason at this time for insisting on newtons when describing tracking and vertical stylus forces. The figures themselves relate to little else of the enthusiast's field of interest they are used only for comparison between cartridges.

ETI will not be changing over exclusively to metric units right now but will follow the recommendations of the MCB. Only they have the right to specify the correct units to use and to decide the time of their introduction. In time it will be seen that a changeover is possible by less painful methods than overnight revolution. In 1875 the BIPM (International Bureau for Weights and Measures) was formed to maintain and improve the units of the metric system. This body is still in existance, and directives and resolutions from their laboratory (situated in the suburbs of Paris) originate as the collective wishes of forty-odd member nations who form the committees concerned with each of the units used.

Originally, the metric system was based on the units metre (for length), the gram (for mass) and the second (for time). In 1873, the centimetre was adopted instead of the metre thus forming the CGS system. But units of the CGS system were often too small, resulting in large numerical values in many calculations. There was also little provision for electrical or thermal units.

In 1948 the member nations agreed upon an improved set of units that were more practical to use. This became known as the SI system (Systeme International).

The base units of the SI are the metre (for length), kilogram (for mass), second (for time), ampere (for current), kelvin (for temperature), candela (for luminous intensity) and mole (for amount of substance). These units can be combined to obtain other, so called, SI derived units. To obtain larger or smaller values of a given unit, prefixes are used...kilo, pico, nano etc — rather than another unit, as was common practice in earlier systems.

It is important to realise that metrication does not necessarily imply adoption of SI units solely.

For example, the Systeme International would require the hour to be defined in megaseconds — so far no country has done this — or is even planning so to do.

Nevertheless the SI is gaining popularity and a number of 'metric countries' are actively changing to SI units.

Australia has chosen to retain a few other non-SI units already in use. Angular degrees, minutes and seconds, the millibar for meteorological pressures, the nautical mile and the knot are all to be continued, as before. The adoption of kilometres per hour for speed in transportation is another example of the adoption of a non-SI unit.

#### ORGANISATION FOR METRICATION IN AUSTRALIA

Metrication involves far more than change of units in science teaching and technology. Its effects (for measurement is vital to virtually all pursuits of developed nations) range from primary production through to recreation and health. It is no easy matter to convert a country of 14

#### **METRIC UNITS**

million people to a new system involving many new units.

The conversion of Australia is handled by several committees, Each committee is reponsible for metrication of specific slices of our life.

In 1970 the Metric Conversion Board (MCB for short) was established, and it, in turn, appointed eleven advisory committee Chairmen. Each advisory committee controls a number of sector committees so it is apparent that many responsible people are involved in organising the change. In fact over 900 people assist this way, meeting at the rate of one committee meeting somewhere each working day.

The Board has been responsible for the many posters and booklets sent throughout the country in recent months. Most households have received one, entitled "To the householder – metric conversion and you". This booklet was written to satisfy the domestic need and is, perhaps, not entirely suited to the more technical person's requirements. Included, as Fig. 2 is a concise technical list that suffices for most circumstances. Perhaps you have seen this as a large, A2 size, green and white poster, (paper sizes also go metric replacing foolscap and quarto).

A booklet, "Metric Practice", was released this year (obtainable from the sources quoted at the end of this article). It is a useful technical work and includes a comprehensive list of the names and symbols of metric units to be used (arranged alphabetically). It lists prefixes and shows how the appropriate prefix should be selected, how to arrive at the derived units and how to write them in the recognised form. A list is also given of the now non-preferred (or deprecated) metric units ... that is, recognised form. A list is also given of the now non-preferred (or deprecated) metric units . . . that is, those that should not

#### SOME METRIC UNITS FOR EVERYDAY USE

			Conversion Factors (Approximate)		
Quantity	Imperial Unit	Metric Unit	Imperial to Metric Units	Metric to Imperial Units	
LENGTH	mile	centimetre (cm) centimetre or metre (m) metre (m)	$1 in = 25 \cdot 4 mm$ $1 ft = 30 \cdot 5 cm$ $1 yd = 0.91 \cdot 4 m$ $1 fur = 201 m$ $1 mile = 1 \cdot 61 km$ $1 n mile = 10$	1 cm = 0.394 in 1 m = 3.28 ft 1 m = 1.09 yd 1 km = 4.97 fur 1 km = 0.621 mile 352 m	
MASS	ounce (oz) pound (lb) stone ton	gram (g) gram (g) or kilogram (kg) kilogram (kg) tonne (t)	1  oz = 28.3  g 1  lb = 454  g 1  stone = 6.35  kg 1  ton = 1.02  t	$\begin{array}{l} 1 \ g = 0.0353 \ \text{oz} \\ 1 \ kg = 2.20 \ \text{lb} \\ 1 \ kg = 0.157 \ \text{stone} \\ 1 \ t = 0.984 \ \text{ton} \end{array}$	
AREA	square inch (in <sup>2</sup> ) square foot (tt <sup>2</sup> ) square yard (yd <sup>2</sup> ) perch (p) rood (rd) acre (ac) square mile	square centimetre (cm <sup>3</sup> ) square centimetre (cm <sup>3</sup> ) or square metre (m <sup>2</sup> ) square metre (m <sup>2</sup> ) hectare (ha) hectare (ha) square kinometre (km <sup>2</sup> )	$\begin{array}{l} 1 \mbox{ in }^2 = 6.45 \mbox{ cm}^2 \\ 1 \mbox{ ft}^2 = 929 \mbox{ cm}^2 \\ 1 \mbox{ yd}^2 = 0.836 \mbox{ m}^2 \\ 1 \mbox{ p} = 25.3 \mbox{ m}^2 \\ 1 \mbox{ rd} = 0.10 \mbox{ ha} \\ 1 \mbox{ ac} = 0.405 \mbox{ ha} \\ 1 \mbox{ square mile} = 2.59 \mbox{ km}^2 \end{array}$	$\label{eq:1} \begin{split} & 1\mathrm{cm}^2 = 0.155\mathrm{in}^2 \\ & 1\mathrm{m}^2 = 10.8\mathrm{ft}^2 \\ & 1\mathrm{m}^2 = 1.20\mathrm{yd}^2 \\ & 1\mathrm{m}^2 = 0.0395\mathrm{p} \\ & 1\mathrm{ha} = 9.48\mathrm{rd} \\ & 1\mathrm{ha} = 2.47\mathrm{ac} \\ & 1\mathrm{km}^2 = 0.386\mathrm{square} \ \mathrm{mile} \end{split}$	
VOLUME	cubic inch (in <sup>3</sup> ) cubic foot (ft <sup>3</sup> ) cubic yard (yd <sup>3</sup> ) bushel (bus)	cubic centimetre (cm <sup>3</sup> ) cubic metre (m <sup>3</sup> ) cubic metre (m <sup>3</sup> ) cubic metre (m <sup>3</sup> )	$1 in^{3} = 16.4 cm^{3}$ $1 ft^{3} = 0.0283 m^{3}$ $1 yd^{3} = 0.765 m^{3}$ $1 bus = 0.0364 m^{3}$	$\begin{array}{c} 1 \text{ cm}^3 = 0.0610 \text{ in}^3 \\ 1 \text{ m}^3 = 35.3 \text{ ft}^3 \\ 1 \text{ m}^3 = 1.31 \text{ yd}^3 \\ 1 \text{ m}^3 = 27.5 \text{ bus} \end{array}$	
VOLUME (flui	ds) fluid ounce (fl oz) pint (pt) gallon (gal) acre foot	millilitre (ml) millilitre (ml) or litre (l) litre (l) or cubic metre (m <sup>3</sup> ) cubic metre (m <sup>3</sup> ) or megalitre (Ml)	1 fl oz = 28·4 ml 1 pt = 568 ml 1 gal = 4·55 litre 1 acre foot = 1230 m <sup>3</sup> = 1·23 Ml	1 ml = 0.0352 fl oz  1 litre = 1.76 pt  1 m3 = 220 gal  1 Ml = 0.811 acre foot	
FORCE	pound-force (lbf) ton-force (tonf)	newton (N) kilonewton (kN)	1 lbf = 4.45 N 1 tonf = 9.96 kN	1 N = 0.225  lbf 1 kN = 0.100  tonf	
PRESSURE	pound per square inch (psi) atmosphere (atm) ton per square inch (ton/in <sup>2</sup> )	kilopascal (kPa) kilopascal (kPa) or megapascal (MPa) megapascal (MPa)	1 psi=6-89 kPa 1 atm=101 kPa 1 ton/in <sup>2</sup> =15-4 MPa	1 kPa = 0.145 psi 1 MPa = 9.87 atm 1 MPa = 0.0647 ton/in <sup>2</sup>	
	(for meteorology) inch of mercury (inHg)	millibar (mbar)	1 inHg = 33-9 mbar 1 mbar = 10	1 mbar = 0.0295 inHg 0 Pa	
VELOCITY	mile per hour (mph) (for navigation)	kilometre per hour (km/h) knot (kn)	1  mph = 1.61  km/h 1  kn = 1.85  km/h	1 km/h = 0.621 mph	
TEMPERATI	JRE temperature (°F)	temperature (°C)	$^{\circ}\text{C} = \frac{5}{9}(^{\circ}\text{F} - 32)$	$^{\circ}\mathbf{F} = \frac{9 \times ^{\circ}\mathbf{C}}{5} + 32$	
DENSITY	pound per cubic inch (lb/in <sup>3</sup> )	gram per cubic centimetre (g/cm <sup>3</sup> ) = tonne per cubic metre (t/m <sup>3</sup> )	1 lb/in <sup>3</sup> = 27-7 t/m <sup>3</sup>	1 t/m <sup>3</sup> = 0.0361 lb/in <sup>3</sup>	
	ton per cubic yard	tonne per cubic metre (t/m3)		1 t/m <sup>3</sup> = 0.752 ton/yd <sup>3</sup>	
ENERGY	Britiah thermal unit (Btu) therm (for electrical energy)	kilojoule (kJ) megajoule (MJ) kilowatt hour (kWh)	1 Btu = 1.06 kJ  1 therm = 106 MJ  1 kWh = 3.00 kJ = 3.00 kWh	1 kJ = 0.948 Btu 1 MJ = 9.48 × 10 <sup>3</sup> therm 50 MJ	
POWER	horsepower (hp)	kilowatt (kW)	1 hp = 0.746 kW	1 kW = 1·34 hp	
TIME		second (s) minute (min) hour (h)	1 min = 60 s 1 h = 3600 s	3	
FREQUENC	Y cycle per second (c/s)	hertz (Hz)	1  c/s = 1  Hz	1 Hz = 1 c/s	
ANGULAR VELOCITY	revolution per minute (rpm	) radian per second (rad/s) revolution per minute (rpm)	1 rpm == 0-105 rad/s	1 rad/s = 9.55 rpm	

be used in Australia.

Common units, such as the Angstrom, atmosphere, calorie, dyne, erg, gauss, kilogram force, Maxwell, micron, oersted, phot, stilb and torr should not be used in newly prepared literature, presentations or products. Also worth reading is a section on pronunciation and usage of the new units. We hear many arguments on how to pronounce the names or spell the words such as, the tonne, kilogram and metre – guidance comes from this section.

During the changeover period it will often be necessary to convert from the old to the new. In many instances an approximate conversion factor suffices, but for legal purposes, trade, and accurate design calculations the legally correct conversion factor must be used. These are listed in this booklet, several pages being devoted to getting from a unit to its equivalent. Have you heard of a tex, grade, fermi, bar or langley? The list is exhaustive.

Finally presented in the booklet are a number of nomograms enabling one unit to be graphically read-off from its replacement equivalent.

#### UNITS RELEVANT TO ELECTRONICS

To complete this brief survey of metrication we now take a look at those units relevant to electronics in particular. Fortunately, most electronic units are SI, or derived SI, so there are few changes to remember. The volt ampere, ohm, farad, henry, coulomb and watt are not changed.

The unit for conductance, "mho", is now out, being replaced identically by the "siemens" (symbol S and always spelt with the final s). The magnetic unit, "gauss", is also deprecated being non-SI one should now use the "tesla" a derived SI unit (104 gauss = 1 tesla or 1T).

Other changes include dropping "horse-power", using its equivalent 'watt" value instead and dropping "centigrade" in favour of Celsius (the former is the same name as an angular unit used extensively in European countries).

To resolve the force and mass confusion existing with the previous synomomous use of "pounds-mass" and "pounds-force", a new unit has been introduced into the metric system. This is the "newton" which is the unit of force. Kilogram is reserved for mass.

When expressing the value of the temperature of everyday objects such as the maximum temperature allowable for a transistor then the value should be quoted in degrees Celsius (e.g. 60°C). But if a temperature difference is being stated, such as the temperature differential between the junction and the case of a transistor, then the thermodynamic

#### SPELLING, PRONUNCIATION AND USAGE

#### KILO

Used as a prefix with any unit, the pronunciation should be 'kill-o' with the accent on the first syllable and 'o' pronounced as 'oh'. The term 'kilogram' is often abbreviated (unofficially) as 'kilo' pronounced 'kee-low' with the 'ee' as in heel' and the accent on the first syllable. It has no legal standing and its use other than in casuai speech should be avoided.

#### GRAM

The spellings 'gram' and 'gramme' are both allowed under Commonwealth weights and measures legislation, but the Metric Conversion Board prefers the shorter spelling for all units which embody the term.

#### KILOGRAM

Although a base unit, the name of this unit contains the prefix 'kilo'. Names of decimal multiples and sub-multiples of the unit are formed by attaching prefixes to the word 'gram'.

#### METRE

The spelling 'meter' is not acceptable, for the name of the base unit of measurement of length.

#### KILOMETRE

The correct pronunciation is 'kill-o-metre' not 'k'lom-etre'.

#### LITRE

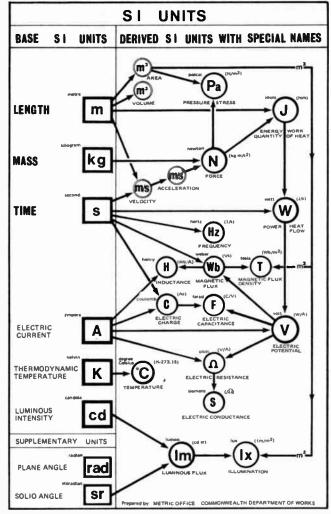
This unit is used mainly for volumes of liquids and gases. The spelling 'liter' is not legally acceptable. The symbol for litre is lower case I (ell) and if properly separated from the numbers by a full space is unlikely to be confused with the number one (1). If not correctly spaced the number may appear to have no unit of measurement. Where there is any risk of confusion with the number one (1) the word 'litre' should be spelled out in full or a script  $\ell$  used.

temperature scale (kelvin) should be used. In the written form the unit is expressed just as "kelvin" – degrees are not mentioned. In abbreviated form it is written just as K.

Another change that we have more or less already adopted is the use of "hertz" instead of "cycles per second". Kilowatt-hour and watt-hour are retained but should now be used only for expressing electrical forms of energy. Pressure and stress units have been given a specific name - the pascal (1 Pascal =  $1 \text{ N/M}^2$  or  $\text{NM}^{-2}$ ).

Another former practice that should not be adhered to is the use of multiple prefixes. For example micro microfarad, or uuF, is not correct, it should be expressed as picofarad (pF). The MCB publish a monthly document called the "MCB

document called the "MCB Newsletter". In this the Board keeps us informed of progress of conversion, peoples' reactions to it, how to go




about metrication, and committee reports. It also useful gives information on who is producing metric products in Australia, what is to be the adopted unit in cases not defined by the rules etc. For example, the unit of fuel consumption in car testing is to be litres per hundred kilometres, (1/100km), the Joe Bloggs company is making metric tape measures, road signs to be metric by 1976.

		PREF	IXES		
	<u>mil</u> kile	a unit to indicate a multiple or <u>Ili</u> metre is one thousandth of a <u>o</u> metre is one thousand metres ws the factor by which the pre	a metre s		
PREFIX	SYMBOL	MEANING		R BY WHICH UNIT MULTIPLIED	
+tera	Т	one million million	$10^{12} =$	1 000 000 000 000	
+giga	G	one thousand million	109 =	1 000 000 000	
mega	M	one million	10 <sup>6</sup> =	1 000 000	
kilo	k	one thousand	10 <sup>3</sup> =	1 000	
+hecto	h	one hundred	10 <sup>2</sup> =	100	
+deca	da	ten	10 =	10	
+deci	d	one tenth	10-1 =	0.1	
centi	С	one hundred th	10 <sup>-2</sup> =	0.01	
milli	m	one thousandth	10- <b>3</b> =	0.001	
micro	ىر	one millionth	10 <sup>-6</sup> =	0.000 001	
+nano	n	one thousand millionth	10 <sup>.9</sup> =	0.000 000 001	
+pico	р	one million millionth	10 <sup>-12</sup> =	0.000 000 000 001	

+ not generally encountered



MONARCH SA 800 (80 watts RMS) Recommended retail price \$240




MONARCH SA 5001 (60 watts RMS) Recommended retail price \$189

Three amplifiers that stand head and shoulders above the rest. Because in the ratio of Power-to-Performance-to-Cash each Monarch amplifier gives more power, more performance for less money than any other amp in its class. No wonder Monarch is king as Australia's largest selling amplifier.

And now Monarch offers a choice of sound and power to suit *every* need with

the introduction of the biggest, most advanced Monarch or all. **The SA 800.** 150 watts of total music power



MONARCH SA 600 (34 watts RMS) Recommended retail price \$139

(80 watts RMS at 8 ohms). Im distortion of less than 0.4% at full output. Three stage direct coupled circuitry using the latest monolithic IC's for wide dynamic range, low noise and highly stabilised performance. And every other facility you could possibly need: Low and high filters; tape monitor; microphone input, and a unique microphone mixing circuit.

Try out Monarch for yourself at your near-

est dealer. You'll agree, Monarch does more things better than other amplifiers costing \$100 more!



W C WEDDERSPOON PTY LTD 193 Clarence Street Sydney 29 6681

#### AVAILABLE FROM REPUTABLE HI FI DEALERS EVERYWHERE

WM 1121



### AUSTRALIA'S LEADING ELECTRONICS SPECIALISTS

DEE WHY 11 Claim Aus les Why Ph 9402 FS00 SYDNEY 400 Kent St., Phi 29-1005

BRIERANE 293 St. Paul's Ter Fortitude Velley. Phr 52 8 391

MELBOURNE 271 Bridge Rid. Gullery Level. Rinhmond Church St entranca Ph: 42.4651

ADELAIDE 50 Grenfeit fit Adelaida Phi ST 6505

#### VISIT OUT CENTRES AT



#### DIGITIME

The latest design from E.T.I. of a digital solid state clock which includes L.E.D. decimal point, and accuracy of 4 seconds a year, 12 or 24 hour operation. We have modified the P.C. Board to accommodate a different nixle as stated. Complete kit including cabinet and label.

Only \$66.50, \$2.00 pack/post.





in a diecast box. Transformer has secondary Pre-wound. \$20.50 Post \$1.00.

#### UPGRADE YOUR MAGNETIC CARTRIDGE TODAY!

	A
	- 01
1.00	~
1.2	and a set of the set o
-	
-	

.....

	\$49.50
Grace F8-C	\$49.50
Grace F8-F	
(4 Channel)	\$59.50
Micro	
VF3100/E	\$26.50
AT66	\$10.50
AT21X (Elliptical)	\$28,25
Shure M44E	\$17.00
Shure M75-CS-EP	\$16.00
Shure M91ED	\$38.00
Pack/Reg. Post for ear	ch
of the above \$1.00	CI1
01 the above \$1.00	

#### COMPONENT SPECIALS

BC107 BC108 BC109 2N3055		10 for 10 for 10 for 2 for	\$3.20
EM401		10 for	
PESISTOP	PACKS	Pack	56

RESISTOR PACKS: Pack 56 contains 3 resistors of the 57 standard values between 10 ohms and meg. Totalling 171 in all. Untertable value – ¼ watt \$4.75 ½ watt \$4.84.

CAPACITOR PACKS: Pack 93 contains 3 top grade "Greencaps" of the 45 values between 2 pf and 0.47 uf, a total of 135. Terrific value at \$8.30 P/Post on all the above 25c. We carry a wide range of new and guaranteed components at guaranteed lowest prices.

IF YOU CAN'T VISIT YOUR NEAREST CENTRE



Undoubtedly the most sophisticated stereo amplifier so far offered in kit form in Australia

FEATURES: • A genuine 25 watts R.M.S. per channel performance. • Less than 0.5% Distortion. • Plano key push button selectors for high and low filters, A-B speaker switching and selector switches. • Slider volume and tonal controls. • Up to the minute styling. • Simple construction. This project is a must for the home constructor looking for a powerful amplifler for use with high quality equipment. \$140.00 plus \$2.00 pack/post. FEATURES:

pack/post.



3 T speaker system provio remarkably smooth, wi response and 30 watts Ri power handling. Availal complete or in stages follows: Cabinet Kit \$22.5 P/Post \$3.00 per un Cabinet Built \$32.50, P/Po \$3.00 per unit. Complet Saloo per unit \$32.50, p/Post system including speakers — built \$58.00, P/Post \$3.00 per unit 830 speaker \$16.50, P/Post \$2.00. 3TC Tweeter \$3.75, P/Post \$0.75c.

#### LATEST PROJECTS FROM "ELECTRONICS TODAY" BATTERY CHARGER

- the Ultimate - the Ultimate This very sophisticated battery charger from "Electronics Today" will do everything but stand on its head. It is short circuit proof, reverse polarity proof, and features automatic charge reduction as the battery becomes charged. Kit includes metal box, and all other parts required to build this essential piece of workshop equipment. Refer "Electronics Today" August 1973. Price \$34.50 Pack/Post \$1.50. 1973. \$1.50.

/stem	POPULAR KITS
the	FROM "E.T.I."
0 X	AND SAVE!
igĥ	AND SAVE:
nce	Audio Signal Generator
fer	— a must for the home
wo	
0 X	constructor \$30.50 Car Varl Wiper \$8.00
ĉ	Car vari wiper \$8.00
ous	Car Theft Alarm security
des	system \$21.00
ide	One Transistor Radio
MS	for beginners \$7.50
ble	Decade Resistance Box
as	for use when particular
50.	resistances are
nit.	required \$19.00
ost	Digital Frequency
ete	Meter \$74.50
5 -	ET1. 518 Door monitor
.00	house alarm
50.	_system \$18.55
50, I	ETI 414 Master Miver

BUILD THESE

18.55 Status ETI, 414 Master Mixer Semi-professional Audio Controller \$205.00 ETI, 413 100 Watt Guitar amp \$64.00 Add \$1.00 to the above for Postane Postage



# SPECIALS FROM OUR LARGE HI-FI RANGE



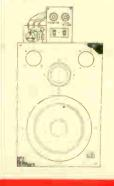
CONNOISSEUR TURNTABLE Top quality, hum free belt driven T/T featuring balanced lustre arm with hydraulic lift, for use with the most sensitive magnetic cartridge. Complete with base and cover to b cartridge. Complete with base and cover \$96.00 P/Post \$3.00. Connoisseur BDI T/T. In Kit form only \$36.50. P/Post \$2.00.



#### SPECIAL SANSUI AU-101

Few Amps regardless of price give O/A test results as good as the AU 101. Superbly engineered with sparkling performance. 30 watts RMS. 20-60,000 Hz + 2dB. Special Price \$129.00 Pack/Post \$3.00.

#### 3-WAY 4 SPEAKER SYSTEM



Incorporating 2 outstanding 3" cone tweeters, 1 x 5" midrange and a specially designed 12" high compliance roll surround bass driver this system complete with 3-way L.C. crossover and features individual gain controls on midrange and tweeters. Will handle a genuine 20 watts R.M.S. and its performance will satisfy the most discerning listener. Available mounted on Baffle complete with grille cloth for only \$69.00 or in handsome 2.1 cu ft. enclosure for \$90.00 Pack/Post \$3.00. Call in at any branch and listen to the difference!!!!!!!

For dimale convertent, sens day mail order service - Send y NUSERS (Avail) Fry. Limited, P.O. Box 176, Dee Why 2009 Million any Markens day PMG/CSID Service, Area Court 02 ut order and chaque th-

the second OVERLOAD INDICATOR This useful piece of equipment indicates by means of an LED whether the amplifier to which it is fitted is overloading or clipping. The kit comes complete with a P.C. Board and it is small enough to be fitted inside any amplifier. Refer "Electronics Today" August 1973. Price \$6.50 Pack/Post 0.75c.

superwide electrostatic frequency response and outstanding b a s e

# August 1973. Pack/Post 0.75c.

OUTSTANDING MARUNI

**ELECTROSTATIC HEADPHONES** for the Perfectionist

outstanding b a s e distortion free performance of these beautiful headphones must be heard to be believed. Comes complete with energizer. No special amplifier required. Derives its outstanding performance from your speaker leads. The best and the most economically priced Electrostatic headphones available. Price \$54.50 Pack/Reg. Post. \$2.00.

NEW CATALOGUE

NEW CATALOGUE KIT-SETS 1973-'74 Catalgoue containing over 100 pages of the very latest in electronic components, projects, kits, test equipment, tools, servicing aids, accessories, diagrams, definitions, hints, etc. Also features a new HI-FI section containing our selection of the best available. A MUST FOR ALL ENTHUSIASTS, HOBBYISTS AND SERVICEMEN AND SERVICEMEN AND SERVICEMEN AND SERVICEMEN AND SERVICEMEN AND SERVICEMEN AND SELECTRONICS OR HI-FI. No other publication in Australia offers so much. Only 65c Plus Post. 25c. Write for your copy todayl.

todayl

STEREO

# When absolute reliability is vital

# Plessey professional components are ecified.



Reliability is an important feature of all component parts - but, when lives and extremely valuable equipment are involved, "absolute reliability" becomes a vital necessity. Plessey professional

components meet this standard. Components from Plessey are tested to the point of destruction and the conditions under which destruction is

achieved are carefully tabulated and then checked and re-checked. Research into the means of improvement is undertaken constantly to ensure greater integrity in the component.

Plessey reputation in this field has led to their involvement in most of the major scientific, military and commercial achievements of mankind. New techniques, devices and deterrent weapons are constantly reliant on component parts which demand the ultimate in reliability.

A defective subminiature switch or capacitor can cost a jet pilot his life or a

manufacturer millions of dollars in lost production and defective goods.

Plessey face a heavy demand from, and a corresponding responsibility to, all fields of industry and endeavour from the aeronautics industries, military and commercial, to medical and electronics concerns. Plessey Ducon is part of the Plessey Pacific-group of companies in Australia. The Plessey Pacific group employs some 5,000 people and, with the backing of Plessey's international experience and facilities, the Conterna pool, Jula and M.S.W. 2183. Jun Min and an armine cont Australian group is contributing to research development and manufacturing capability in a wide

range of industries that are vital

to Australia's progress.



Contact us now!

PLESSEY


Telephone humber.

Name of Executiv

Criteine Road, Wiewood.

### "...(The Dynaco A-25) has established a new standard of performance in uncolored, natural sound."

THE HI-FI NEWSLETTER (P.O. Box 539, Hialeah, Fla. 33011)



### "...you'll have a hard time buying more musical naturalness at any price."

THE STEREOPHILE (Box 49, Elwyn, Pa. 19063)

The critiques from these hobbyist magazines have unusual merit as these publications accept no advertising. Their comparative evaluations are funded solely by the subscriptions of ardent audiophiles.

The A-25's sound quality is a direct consequence of its smooth frequency response, outstanding transient characteristics, and very low distortion. Its aperiodic design (virtually constant impedance over its range) provides an ideal load so any amplifier can deliver more undistorted power (and thus higher sound levels) for a given speaker efficiency. Uniformity of impedance also makes the A-25 the best choice for adding two new speakers to an existing stereo setup using the Dynaco system\* for four-dimensional reproduction. In this way, true "concert hall sound" can be enjoyed with a standard stereo amplifier.

See and hear two additional Dynaco models, the AIO and A35 with markedly similar sonics and closely matched characteristics at your Dynaco dealer now. Together with the A25, these models represent the finest value available today.

FOR YOUR NEAREST DYNACO DEALER. WRITE OR PHONE



JERVIS AUSTRALIA PTY. LTD. P.O. Box 6, Brookvale. N.S.W. 2100 Phone: 939 2922



CONTINUING in the same vein as last month, but on a different topic, this month I am going to discuss propagation.

There are some modes of HF radio propagation that remain little used or indeed, entirely unexploited. One in particular, chordal hop propagation, could be used to great advantage by many HF stations. VHF stations mode to work this exploit Transequatorial Propagation (or TEP) (see ETI June 1973, p.88) on the 52 MHz band. Chordal Hop propagation occurs when a radio wave is reflected from two or more places in the without intermediate ionosphere ground reflection. This is illustrated in Fig. 1.

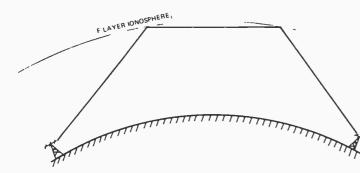
ionosphere is not always The concentric with the earth, 'Tilts' occur at various times and places and it is these tilts that can assist chordal hop propagation. The tilts that regularly symmetrically about the form magnetic equator are well known and account for class 1 TEP. Tilts also occur in the F-layer along the sunrise/sunset line. Chordal hop propagation can be launched into the night-time F-layer using the sunrise/sunset tilt with remarkably low attenuation and consequent increase in signal strength at the receiving end. The reduced attenuation is a result of two factors; the signal spends less time in the absorbing D or E layers and is reflected from the F-layer at a low angle which is a very efficient reflection as the number of electrons that can be involved in power wasting collisions is less than for a wave reflected at a higher angle of incidence. This mode of propagation across the sunrise/sunset tilt is illustrated in Fig. 2.

This mode of propagation has a number of advantages. Provided the signal is launched at a low angle (generally 5° or less) the signal strength at the receiving end is what could considerably above normally be expected. Amazingly, the signal improvement over conventional propagation may be as much as 30 dB! Secondly, frequencies much higher than the predicted MUF can be used. In any event, classical theory suggests that low radiation angles are an advantage in ionospheric propagation. Elevated sites are favourable for low radiation angle working, as are sites on flood plains or near the sea. Details of low radiation angle antennas are included in most of the standard texts. However, some amateur different, and more efficient designs have appeared from time to time in

such journals as IEEE Transactions on Propagation; Antennas and Proceedings of the IREE (both Australian and American editions); Nature, Physical Sciences as well as QST and Ham Radio. The RSGB journal 'Radio Communications' has reported from time to time the activities of a number of British and Australian amateurs who appear to be exploiting the sunrise/sunset tilts in establishing contact at unexpected times. Several British stations run very low powers (several watts or less)' and are heard consistently to outperform stations running high power and good beam antennas. Located at seaside sites and using low radiation angle antennas these stations show what can be done when traditional HF station setups and operating is ignored and other methods investigated.

#### SURFACE WAVE ANTENNAS

The reliability of relatively short paths that presently rely on high angle ionospheric reflection can be substantially improved with the use of surface wave antennas. These antennas launch radio waves such that they are 'guided' by the surface of the earth. A 1971 paper by A. F. Wickersham in Nature, Physical Sciences (reported in



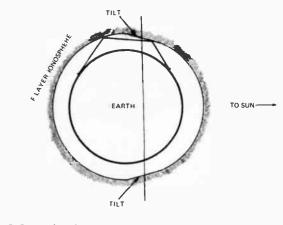


Fig. 2. Sunset/sunrise tilts in the F-layer, and chordal-hop propogation using the tilt.

Fig. 1. Chordal hop propogation.

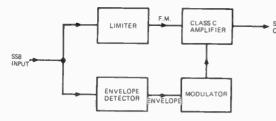


Fig. 3. Separation of SSB signal into FM and envelope components enabling the signal

to be treated as if it were FM, SSB is restored by remodulation with the

envelope.

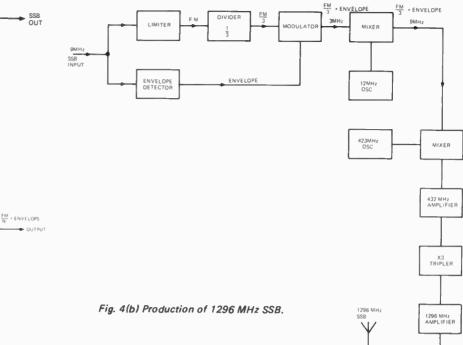


Fig. 4 (a). Processing of an SSB signal in preparation for multiplication by a factor N.

ETI October 1971, p.77) details experiments carried out in California on both HF and VHF surface wave antennas. Wickersham predicted that using a power of 100 watts and a surface wave launcher, received power over a distance of 3700 miles over seawater would be at a level of 105 dBm. This is readily detected, as most modern communications receivers can detect a signal at 140 dBm. No fading is experienced on circuits employing surface wave antennas at each end. Using surface wave antennas allows prediction of the received signal strength at a given range with a given transmitter output power.

Obviously, many locations are unfavourable for launching surface waves but surface wave antennas can still be employed to advantage as low radiation angle antennas with the advantages discussed above. It's worth looking at...especially if you're confined or addicted to low power operation.

#### SSB SIGNAL PROCESSING

.

Further to last month's material on the subject of SSB signal processing I think that it's about time an idea that has been discussed in various journals recently gets a wider airing. An article UKW-Berichte (the German in of VHF language edition by DKIPN. Communications) December 1969 proposed a method of processing an SSB signal such that it could be multiplied in frequency, without attendant distortion problems, by class C multipliers or varactors. A subsequent article by Carl Meinzer DJ4ZC in QST, October 1970, P.32 further discussed this

technique giving a circuit and discussing the results.

The technique involved was prompted by a technique that was investigated in the 1950's this being generation SSB by envelopeelimination-and-restoration. (see Proc. IRE (America) December 1956, Kahn, 'Comparison of Linear Single Sideband Transmitters with Envelope-Elimination-and-Restoration Single-Sideband Transmitters").

As SSB signal can be separated into FM and envelope components. The envelope of an SSB signal does not resemble the original audio, but is a complex result of the sideband-generating process. The two components can be separated as shown in the block diagram Fig. 3. The SSB signal is passed simultaneously to a limiter and envelope detector. The limiter removes all amplitude components leaving the frequency components which actually resemble an ordinary FM signal. The FM components can be amplified in a conventional class C amplifier. A modulator is then used to add the envelope component and the original SSB is restored. Strangely enough the envelope component contains frequencies from 0-20 kHz which is rather more than the voice bandwidth set by the generating method of the SSB.

We know that a frequency multiplier also multiplies the deviation of an FM signal; hence the bandwidth is also multiplied. Multiplication destroys the original signal when any form of amplitude modulation is used. Thus an SSB signal cannot ordinarily be multiplied without destroying it. But, if we treat the SSB signal as a combination of amplitude and frequency components, separating the two modes, we can utilise the process shown in Fig. 4.

If the FM component is passed through a divider, and the resultant then modulated with the envelope component of the original signal, the end product can be passed through a multiplier and the original SSB restored.

If the processed SSB is heterodyned to one of the VHF or UHF bands and then multiplied by the required amount, SSB can be obtained somewhat more easily than by the conventional heterodyning technique. For example, if a 9 MHz SSB signal is separated as shown in Fig. 4, the FM component divided by three; the resultant, heterodyned back to 9 MHz, can then be heterodyned up to 432 MHz in a conventional fashion. The 432 MHz can then be tripled to 1296 MHz, restoring the SSB and producing an SSB signal on UHF without the attendant problems associated with the heterodyne method - as well as being considerably simpler.

Carl, DJ4ZC, has used such a method to produce 1296 MHz SSB which exhibits a measured overall system distortion (third order) of 25 dB. Stations worked have reported that the resulting signal sounds completely normal, and in no way shows effects of the processing it underwent.

The method shown is not the only way of obtaining SSB with divided FM components. Phase Locked Loops in the divide mode or regenerative dividers could be used, without the necessity of using limiters to remove the envelope.

# Maxell cassette tapes The answer for the sound you're after

Everything about Maxell cassette tapes is designed to make your recording simpler and the sound truer. Maxell low noise or Ultra Dynamic Tapes are in a class of their own. From the unique new tape leader that cleans the heads on your sound equipment to the quality of the sound itself you'll find that Maxell is the answer.



## **Maxellup** The answer for the sound you're after

N1651/1



A new, regular monthly feature by 'Talus'

#### MEASURING THE RATE OF RETURN

IN SCIENTIFIC research it is amazing how far a little idea can go when it comes to suggesting theories at the frontier of knowledge. If only we could evaluate the worth of scientific ideas and theories at the time of conception!

Reports that are of doubtful use or validity are forever being published in learned journals. For example, recent papers to appear in print in highly recognized periodicals include, a study of the apparent rotation of the great Pyramids that has been attributed to an effect of continental drift - they point just a few minutes of arc away from true north so it is thought they were originally set to the true north and have moved relative to the stars. Another report, a Russian one, claims that tests indicate that biological cells transmit information to each other by ultraviolet radiation. A third report was that a specific type of molecule decides the specific behaviour patterns in animals - another paper soon appeared pointing out that the experiment was highly suspect and that the wrong conclusion had been drawn from the test performed with a rat.

Each example could be a reality: we cannot tell without resorting to the application of more funds and expert time. So the literature grows and grows with new ideas all waiting to be shot down or proven correct and useful.

What would happen if we confined our financial support of research to more obviously measureable programmes? Industry is far more cautious than governments in this respect. For example, we need a crash programme to produce the electronic components right now.

Perhaps you don't realise it, but we do not always get complete facts about the larger research programmes. They often start with a fan-fare of trumpets and any amount of publicity in the mass media. What we don't hear very often is that many fail to realise anything obviously worthwhile. One that comes to mind is the rain-making experiments. A "little birdy" tells me that decades of CSIRO research on this had led to a situation where one statistician says his analysis shows slight gain, another says his method can't detect a change. (No doubt other programmes report the same way.) Another "birdy" recently related to me that the location cone system designed to re-enter a deep sea drill rig bit (by ultrasonic guidance) is a flop.

Some progress is always gained even the apparently unsuccessful projects contribute something — but as the gains are highly subjective perhaps many are not worth the cost in most people's estimation.

Pure research programmes are needed, there is no denying that. So to be on the safe side, we pour resources into them in the hope of a breakthrough. The control of this spending varies from country to country. Here in Australia, public criticism is scant. People just don't seem to care how much is spent this way, on what, and for what return. In my view, a lot more should be spent on technological research so that we get more out of our scientific expertise. They call it Engineering Science overseas; but such multi-disciplinary approaches are hard to organise in the Australian way of pigeon-holed subjects.

A final point to ponder on! What would happen if we withheld the publication of new theories and ideas for a decade or so and only published material anonymously (no glory, no publish or perish attitude – only genuine willingness to contribute to the other person and not one's career)? The outcome could be quite surprising!

In Britain, technological centres have just been created to inform industrial management of what is already known in fields of relevance to their operations. It has been estimated that nearly \$3000 10<sup>6</sup> p.a. could be saved by U.K. industry if they applied the already known knowledge in fields of corrosion, lubrication and tero-technology (the effective use of manufacturing plant). That's hardly peanuts — what pure research programme can boast such large and immediately seen gains?


One big question we should all ask ourselves is, are we really much better off than our forebears who lived before the information explosion. I'm not entirely convinced we are — we have lost the ability to appreciate the finer, inexpensive, things of life; much of our personal freedom is gone; there are too many decisions to make; urban life is hardly utopia in the bigger cities. If only we could hang up a transducer that would measure the rate of a return for daily progress.



**ELECTRONICS TODAY INTERNATIONAL - SEPTEMBER 1973** 

# 

#### SPECIFIC ION PLUS PH METER USES LINEAR MOTOR INDICATION



A new specific ion expanded-scale laboratory pH instrument has been introduced by Electronic Instruments Limited, the George Kent Group Company specializing in analytical instrumentation.

The new instrument, known as the E.I.L. Model 7050, can be used to measure pH, Redox (O.R.P.) and millivolts, and is also capable of direct activity or concentration measurements with every ion-selective electrode available today. A scaling feature claimed to be unique removes the need for calibration curves, even in complex analyses where standard addition methods are used.

The Model 7050 incorporates a new form of indicator - a servo controlled linear motor - which ensures parallax-free readings on a clear flat 200 mm long scale. The Model 7050 has the usual zero to 14 scale for pH and Redox (O.R.P.) measurements in the zero to 14 pH and zero to 1400 mV ranges. In addition, the scale can be expanded to cover any 2 pH or 200 mV section of the range, selectable in seven steps from zero to 2 up to zero to 14. For more precise pH measurements, the sensitivity of the instrument can be doubled - giving a 1 pH span for full scale - by using the mode selector switch provided for divalent ions. Accurate backed-off steps ensure that calibration remains valid whichever switch position is selected.


The isopotential control is fully adjustable over the range 0 to 20 pH so that the instrument can be matched to any glass/reference electrode pair.

In addition to the pH scale the Model 7050 also has a parallel logarithmic scale which gives direct indication of ion concentration and thereby eliminates the need for calibration curves, even in d et erminations where standard addition/substraction methods are used.

Another feature of the Model 7050 is the fully adjustable isopotential – and slope – controls, which allow the calibration settings to be selected to suit the available standard solutions. Any two standards may be used provided that they define the range of concentration in which the unknown sample is expected to lie.

Further details: Kent Instruments (Australia) Pty Ltd, 70-78 Box Rd, Caringbah, NSW 2229.

#### **TV SWEEP GENERATOR**



A new TV sweep generator, the PM 5334, has been added to Philips range of TV and radio-service instruments.

Mr. Bill Robbie, Philips Test & Measuring Instrument manager, claims a high-frequency-setting accuracy of better than 1.0% over a broad frequency range extending from 3-860 MHz.

The PM 5334 can also be employed in TV-set and FM radio-receiver production and laboratory work as well as in the educational field.

Featuring eight front-panel selected sweep ranges that employ individual oscillators, the PM 5334 covers all the frequencies needed for TV-set IF, chroma and sound alignment work, those for similar FM-receiver IF work, and TV bands I, III, IV and V, and FM band II. Fixed frequency markers are also employed at important frequencies (5.5, 10.7 and 38.9 MHz) and a

variable one is available for use on any of the ranges.

The instrument provides a continuously-adjustable sweep width on each range with an additional control permitting the selected frequency width to be centred on the range scale. Use of this facility is, for example, very useful when checking wide band amplifiers employed in cable-TV systems. A further facility permits the sweep frequency to be adjusted in the range 8-50 Hz.

The output on the PM 5334 is electronically stabilized and can be adjusted 80 dB down from a maximum of 200 mV, with the additional possibility of modulating this output with a 1 kHz signal. It is also possible for signals to be provided at this output which represent any of the fixed marker frequencies  $\pm$  the variable-marker frequency (modulated or unmodulated). A further output provides just the fixed marker frequencies as carrier signals. A further feature of this instrument is its built-in bias-voltage source (0-30 V floating) which eliminates the need for a separate supply for this purpose in radio or television (both monochrome and colour) alignment work. It basically means that only the PM 5334 and a dual-trace oscilloscope, are needed for complete alignment of, for example, CTV-set IF and sub-carrier stages.

#### WHO HANOLES WHAT?

Tecnico Electronics have produced a handy six-inch two-colour pocket rule. The rule lists 34 of the agencies currently handled by Tecnico Electronics in the component and instrument fields. The item is primarily designed to help Purchasing Officers who frequently have difficulty keeping up with the latest changes in agency arrangements. The rule also gives Fahrenheit and Centigrade conversions.

The rule is available free of charge by applying on business letterheading to Tecnico Electronics, P.O. Box 12, Marrickville NSW 2204.

#### NON-CONTACTING COMPONENTS GAUGE FLOATS ON AIR

A linear transducer for gauging components with highly polished surfaces features a measuring anvil which 'floats on air' at a controlled distance above the component being checked.

The sensor is claimed to be particularly suitable for gauging thin and delicate materials with surface finishes that must not be marred by touch - for example, silica slices and coated or plated products.

Basically, the 'Hoverprobe' comprises a conventional spring-loaded electronic transducer with its measuring anvil modified to permit a flow of compressed air to pass through a central orifice, normally of about 0.5 mm diameter, and out across the anvil face. The latter features a recess to ensure that sufficient reaction is obtained from the pressurised air to cause the transducer to hover just above a component's surface.

Anvils are offered in three sizes with diameter of 2 to 4 mm, 6.5 mm and 25 mm respectively. Depending on anvil size and airline pressure, which normally varies between about 69 N/m<sup>2</sup> and 140 N/m<sup>2</sup>, air gaps between component surface and sensor of from 0.02 mm to 0.12 mm can be obtained.

The unit is for use with the manufacturer's meter gauge and is supplied complete with integrally mounted pressure regulator and a mounting bracket with levelling facilities. For installation, a customer has to fit only a high-quality airfilter and connect the unit to electrical and air supply lines.

Standard transducers are supplied with body diameter of 8 mm and 9.5 mm, and both normal and extended ranges are offered.

Although standard units are designed for gauging flat surfaces, the manufacturer will, on request, provide transducers with specially formed anvils as well as modified units to fit into custom-made inspection machines or fixtures.

Further details: Brenco Sales Pty. Ltd., 434 Clarendon Street, Melbourne, Vic. 3000.

#### LOW PRICE CALCULATOR



The Rang Mini 80 electronic calculator is manufactured in Singapore.

The calculator features an eight-digit LED display, four function operation, floating point or 2, 4, 6 fixed point decimal operation together with a constant facility.

Ten hours operation with conventional dry cells is possible, a low battery condition being indicated by all decimal points coming on. The calculator is based on the latest Texas Instruments four-function chip which features full sixteen digit calculation for an eight digit display. Thus perfect overflow characteristics are provided, that is, overflow in both registers for the multiplication of two numbers will provide an eight digit answer with the decimal point positioned eight places to the left of its true position. All three overflow conditions are indicated by means of a symbol on the left of the display

The horizontal format of the calculator is very convenient, it being very easy to use whilst held in the hand. It is supplied complete with leather case, batteries and a 12 months guarantee. Service facilities are provided for the calculators by the distributors. Recommended retail price is \$89 which makes it excellent value for money.

Sole Australian stockist is MS Components, 182-192 Pacific Highway, Gore Hill, NSW, 2065.

#### LINEAR MOTOR DEMONSTRATOR

A linear motor apparatus has been designed to demonstrate the electro-magnetic characteristics of linear induction motors. It is equally suitable for teaching engineering students and for practising engineers to use in certain industrial applications.

The apparatus, developed by Tecquipment Ltd (Nottingham, England) also permits the effects of varying certain parameters to be studied, and can be employed in conjunction with either an experimentation kit or a test rig.

A supporting textbook by Professor E.R. Laithwaite is supplied with the apparatus or may be purchased separately. Entitled 'Experiments with a Linear Induction Motor', the book outlines experiments to be performed with permanent magnets in the moving three-dimensional electro-magnetic field generated by an energised linear motor.

The basic unit comprises a standard three-phase linear induction motor thrust unit coupled to a control unit. All connections for the motor, variable transformer and protection circuits are made to insulated terminals on the front panel of the apparatus. Additional measuring instruments can easily be connected and circuit changes be made.

Among other features are a range of reaction plates of different metals and dimensions; an adjustable air gap between the thrust unit and reaction plate; and simple means of measuring the forces of thrust and attraction.

The control unit requires an electrical supply from a three-phase variable transformer normally capable of providing 0 to 415 V to 15 A. If required, the manufacturer will supply a suitable transformer or equipment for operation off other voltages.

A trolley mounted on three low-friction rollers to which the linear motor is fastened comprises the basic test rig. The rollers can easily be adjusted for height. The rig assembly is mounted on a steel baseplate, to which any one of the various reaction plates can be attached.

At one end of the baseplate is a column carrying a spring balance attached through a wire and pulley system to the linear motor's trolley. This arrangement permits measurement of the linear thrust and attraction forces for various power inputs to the motor. The effects of different reaction plates and air-gap widths or motor performance can also be studied.

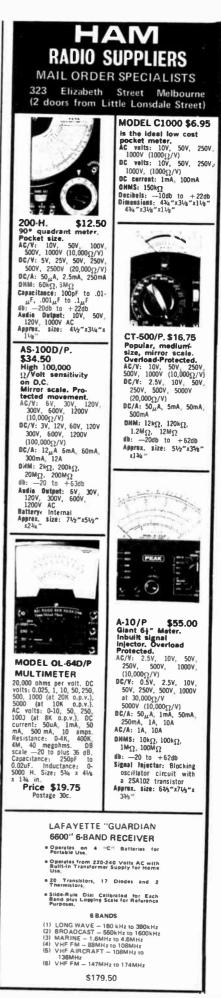
Further details from: H.B. Selby & Co. Pty. Ltd., 352-368 Ferntree Gully Road, Notting Hill, Vic. 3168.

#### **HIGH PRECISION DVM**

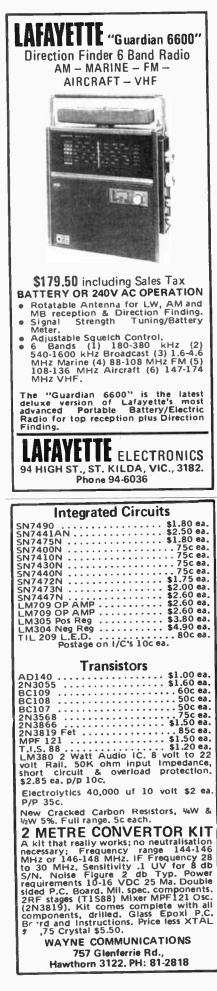
A new digital multimeter, model 8350A, designed specifically for high precision bench and lab use, has been announced by John Fluke Mfg. Co., Inc. Seattle, Washington manufacturer of precision electronic measurement instruments and systems.

The new multimeter offers 5-1/2 digits with autoranging, autopolarity and a measurement accuracy up to 0.005%. Dc volt range is from 1 microvolt to 1100 volts

(Turn to next page)



ELECTRONICS TODAY INTERNATIONAL - SEPTEMBER 1973



in five ranges, ac volts from 10 microvolts to 1100 volts rms in five ranges and resistance from 10 milliohms to 12 megohms in five ranges.

The new Fluke 8350A uses the company's patented recirculating remainder A-to-D conversion design lowering the parts count, decreasing power consumption, increasing reliability and simplifying service. Demonstrated MTBF is over 10,000 hours. Further details: Elmeasco Instruments Pty. Ltd. P.O. Box 334, Brookvale, NSW 2100.

#### COMPACT COUNTER TIMER IMPROVES LF RESOLUTION BY 103

A compact, lightweight, digital counter timer developed by Racal Instruments employs a reciprocal computing technique at low frequencies to improve frequency measurement resolution up to 1000 times in four ranges covering 0.1 Hz to 1 kHz.

Its makers say that, for example, a 50-Hz signal would be displayed to two decimal places in little more than a second, or to three decimal places in about ten seconds.

The VLF Countertimer measures frequency, frequency ratio, time interval and totalised counts in the 0.1-Hz to 10-MHz range. Its fully variable digital timebase renders it suitable for a wide variety of industrial applications where presentation of measurements in engineering units is often vital. Direct readings in terms of rpm, litres per minute, mph and so forth can be obtained by selecting the correct gate time.

Three input channels are provided, two for direct frequency and frequency ratio readings and the third for vlf measurement and as a gating channel for time interval measurements. In timer applications, the start/stop signals may be electrical impulses or contact closures with incorporated circuitry to avoid false operation due to contact bounce.

The instrument, of half-rack dimensions, is only 100 mm high and weighs 2.7 kg.

Optional extras include BCD data outputs and rear-mounting input sockets.

Further details: Racal Electronics Pty. Ltd., 47 Talavera Road, North Ryde, NSW 2113.

#### NEW KEPCO POWER SUPPLY CATALOGUE

Kepco, Inc. has published, and offers to all engineers interested in stabilized Power Supplies, a new 52 page "short form" catalogue.

This new catalogue no. 146-1277 devotes eight sections to the diverse Kepco line of voltage and current stabilized power supplies. Included are 10 pages devoted to OEM modular packages including ferroresonant types, programmable units, slot supplies and automatic crossover power modules. Eight pages describe the company's operational power units including bipolar models, fast programming high voltage power supplies, precision lab and systems units (from 50 watts to 3600 watts), logic power supplies, digital programmers and a variety of hardware systems.

To obtain your copy of the new Kepco catalogue write to: Elmeasco Instruments Pty. Ltd., P.O. Box 334, Brookvale. N.S.W. 2100.

### PORTABLE TWO CHANNEL RECOROER

A new Gulton Techni-Rite TR-222 portable two channel recorder accepts interchangeable plug-in preamplifiers, weighs less than 30 lbs. and has eight electrically selectable chart speeds of 0.5, 1, 2.5, 5, 10, 20, 50 and 100 mm/sec. Frequency response is dc to 30 Hz at 50 chart divisions and dc to 100 Hz (-3 dB) at eight divisions. Each channel is 50 mm wide.

A number of preamplifiers are available to adapt the TR-222 to a wide variety of applications. For instance, preamplifiers with gains of 10 mv/div. are offered as well as preamplifiers that convert signals from strain gauges, thermocouples, and other types of transducers. Time required to change any preamplifier is approximately 10 seconds.

Integrated circuit pen motor/amplifiers provide exceptional reliability. Stylus limiters are included to limit the excursions of the styli, and to protect them from signal overload.

The TR-222 utilizes heated styli to provide inkless writing. Additionally, it will write in any orientation (i.e., horizontal, vertical, upside down).

Further details: D.C. Electronics Pty. Ltd., 32 Smith Street, Collingwood. VIC. 3066.

### PRECISION SINE WAVE OSCILLATOR



B.W.D. Electronics Pty. Ltd. have added a new precision sine wave oscillator to their extensive range of signal and function generators. The model BWD 131-02 provides a very constant output level over the range 5 Hz to 600 kHz. Two attenuators and a vernier monitored by a meter enable the output to be accurately set from 2.5 V to 1  $\mu$ V rms into 600 ohms.

The output level is claimed to be unaffected by temperatures from 0 to  $50^{\circ}$ C or line voltage from 195 to 265 V, enabling it to be used as an unattended signal source. In the event of power failure, internal rechargeable batteries provide 20 hours operation. This also permists use where ac power is unavailable, or provides for isolated ground operation. An external centre-tapped 600 ohm resistor will convert the single ended output to a balanced output.

The sine wave output is claimed to have less than 0, 1% distortion over the range 200 Hz to 50 kHz, rising to 1% at the limits of the range. Capacitor tuning provides virtually infinite resolution, and frequency stability is less than  $0.01\%/10^{\circ}$ C.

Further details: BWD Electronics Pty Ltd., 331-333 Burke Rd., Gardiner Viç 3146

#### UNIVERSAL DIGITAL METER FROM YEW



Recently released and now available in Australia is the YEW Model 2502 digital measuring instrument.

High accuracy (0.02%) with high sensitivity  $(10\mu V \text{ digit})$  (10 Mohm / digit)are claimed features. Dc voltage range is 100 mV to 1000 V and the resistance measurement range extends from 100 Ohmto 100 Mohm.

Three optional easily inserted plug-in cards extend the capability of the instrument to measure ac voltage – mean value calibrated to rms value, true rms voltage measurement and high frequency ac voltage to 300 MHz. BCD output and remote control are provided as standard items.

The instrument is claimed to have outstanding noise immunity and stability and employs the "feedback pulse width modulation counting system" as do other YEW digital meters

Further details: Parameters Pty Ltd, P.O. Box 480, Crows Nest, NSW 2065.



CALCULATOR Here at last! the "MINI 80" — a midget electronic calculator that performs like a giant. Now complicated computations are reduced to press-button simplicity anywhere you need it ... in the office, in the plane or at a luncheon meeting. Incredibly accurate answers in a flash, silently, easily. To achieve this marvellous miniaturisation in size and weight we put in an ingenious electronic brain measuring no larger than one-eighth inch square! Yet this tiny chip of metal oxide silicon (MOS) performs the functions of thousands of complex transistors. Known as the 'Large Scale integration' (LSI) and similar to one that helped land man on the moon, this minute brain puts the 'WiNI 80" way ahead in electronic technology.

ONLY

\$89.95

P & P 50c.

SPECIFICATIONS Capability: Addition, subtraction, multiplication, division, mixed calculation, constant calculation and subtraction, chain multiplication and division. Operation diglts: Entry: 8 digits Addition/subtraction  $8 \pm 8$  digits. Division:  $8 \pm 8$  digits. Decimal Point System: Manual preset and floating (Selector: Floating, 2, 4 & 6). Logic Element: MOS/LSI Operating Temperature: 0°C -40°C. Power Source: 5 penlight super or akaline manaanese batteries. Battery Life: Approximately 10 hours of normal use — with alkaline manganese or heavy duty batteries. Dimensions: 140 x 75 x 23 mm (5<sup>1</sup>/<sub>2</sub> x 3 x 7/8 in.) Weight: Without battery 160 grams (6 ozs).

From the sole Australian distributors and stockists

M.S. COMPONENTS 95-97, Regent Street, Redfern, N.S.W. 2016 188-192, Pacific H'way, Gore Hill, N.S.W. 2065.



EVERYONE

Can have the BEST

in STEREO Listening Equipment SENNHEISER HD414

#### **Stereo Headphones**

- LIGHTWEIGHT, very easy on the ears.
- REMOVABLE sponge EAR PADS fit gently against the ears — not round them no "boxed-in" feeling.
- Can be used with any Tape Recorder or Amplifier.
- OUTSTANDING frequency response, 20-20,000 Hz.

Available ex-stock from Wholesalers or Australian Agents



 VIC.: 439-499 Victoria St., West Melbourne. Phone: 329-9633.
 N.S.W.: Sydney. Phone: 929-8066.
 W.A.: Perth. Phone: 49-4919.
 QLD.: L. E. BOUGHEN & CO., Auchenflower. Phone: 70-8097.

TELEX: Melb. 31447, Sydney 21707


	-
SENNHEISER HD 414 E.T. 9/73	
I Name	
Address	
1	۱
MAIL THIS COUPON TODAY	

# 

#### MS COMPONENT CATALOGUE

Our lynx-eyed readers will have noticed that the 20-page MS Components catalogue, inserted in the centre of this issue, is numbered in an apparently strange fashion. This has been done because MS Components will be taking a further 20-page insert in the near future and this latter section is designed to fit into the centre of the first section.

#### MINIATURE BCD SWITCH



British Merchandising Pty Limited announce that a tiny binary-coded decimal switch, scarcely larger than standard Dual Inline Packaged discrete components, can now be plugged directly into a circuit board to set up codes behind a panel.

The new 'DIGIDIP' shaft-driven switch is designated the Series 26000, and measures less than a half-inch square by under one inch in length. The tiny DIP switch is designed for infrequent code setting or programming, and will be available in either BCD or single-pole 10-position styles. Unit weight is less than 1/4 ounce per switch.

While designed for direct mounting on a circuit board, the new Series 26000 DIGIDIP can be PC mounted for front-panel application where only minimal space is available. It is currently available with a flatted shaft for a setting knob, though screwdriver-setting will be available for special requirements.

Rated at 200 000 detent operations at -40°C to +71°C, the tiny DIGIDIP has rated loads of 28 Vac or 28 Vdc at 126 mA resistive. Contact resistance is less than 500 milliohms original value between common terminal and output terminal.

Further details: British Merchandising Pty Limited, 49-51 York Street, Sydney, NSW, 2000.

#### PRECISION RESISTORS

Vishay Resistor Products announces the release of an 8-page brochure (R-200) describing their line of Bulk Metal R film precision resistors. The brochure describes new designs and techniques used to produce resistors with a combination of standard features that include: temperature coefficient of  $0 \pm ppm/^{\circ}C$ , tolerance to 0.005%, stability to 25ppm/year, and non-measurable noise and inductance. Thus, the user is not forced to compromise performance as is necessary when using other precision resistors, claims the manufacturer.

An informative chart compares the performance of Vishay resistors to wirewound and metal film units when tested against MIL-R-10509E and MIL-R-93C. Another chart outlines various styles available, their dimensions in both decimal and metric units, value ranges, wattage ratings, and working voltagcs.

The brochure discusses the excellent shelf and load life stability; and high frequency, non-measurable noise characteristics of the resistors.

A final section describes resistance temperature characteristics and how and why Vishay resistors are able to track to extreme accuracies, even if they differ in size and range. This designed in uniformity is made possible because all are made of the same alloy and are of identical thickness. Many useful and informative diagrams are used to illustrate salient points.

Further details: Total Electronics, P.O. Box 103, North Brighton, Victoria, 3186.

#### DICK SMITH INTRODUCES NEWSLETTER FOR CUSTOMERS

Catalogue holders on the mailing list of Dick Smith Wholesale will now be kept in touch with all the latest developments in the component business by a regular Newsletter.

The newsletter will give information on new products, kits, books etc including all the circuits described in Electronics Australia and Electronics Today International. There will also be a 'Special' section covering bargain items.


The first Newsletter has already been mailed. Catalogue holders who are not already on the mailing list should send two catalogue vouchers (or 50c) with their name and address clearly printed to Catalogue Section, Dick Smith Wholesale Pty. Ltd, 162 Pacific Highway, Gore Hill, NSW 2065.

#### TTL-COMPATIBLE OP AMP

Ability to operate with any supply voltage from 2 V to 20 V, and to deliver output voltages within 0.1 V of the supply voltage, are salient features of Philips TCA520B operational amplifier. Typical slewing rate is 50 V/ $\mu$ s. A principal application foreseen for the new op amp is as a TTL-compatible comparator. Encapsulation of the TCA520B is 8-pin D1L.

Further details: Elcoma Pty Ltd., Mars Rd., Lane Cove, NSW.

#### PUSH-BUTTON PROTOTYPE KIT



A comprehensive kit containing all the hardware required by designers to develop prototype push-button switch banks is now available in Australia.

The ISOSTAT kits are now available from McMurdo (Australia) Pty. Limited, electronic component manufacturers.

Contents of each kit includes: 2, 4, 6 and 8 change-over modules, together with ac modules, springs, circlips, brackets and a range of illuminated and plain buttons in a variety of styles.

#### LOW-NOISE DUAL OP AMP

Output noise voltage amounting to only a fraction of a millivolt makes Philips TCA 390 suitable for applications ranging from industrial control systems to low-distortion stereo preamplifiers.

Available with specified output noise voltage limits of  $125\mu$ V,  $250\mu$ V, or  $400\mu$ V rms, the dual op amp has a typical voltage gain of 15000 and a typical common mode rejection ratio of 100 dB. Distortion at 1 kHz and 60 dB gain is less than 1.5%.

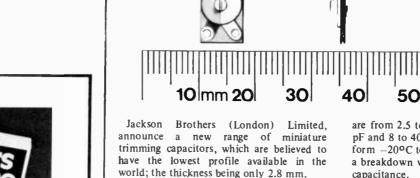
Other features of the TCA 490 include integral short-circuit protection and freedom from latch-up; the envelope is 14-lead dual in-line.

Further details: Elcoma Pty Ltd., Mars Road, Lane Cove, NSW.

#### PLESSEY DUCON APPOINTS K.D. FISHER FOR SA

K.D. Fisher & Company, of Kent Town, South Australia, have been appointed sole distributors for South Australia for the Plessey Ducon Pty. Ltd. professional

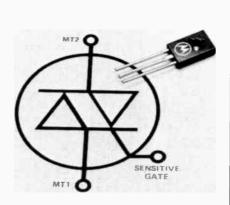
#### NEW JACKSON TRIMMING CAPACITORS



The base of the trimmer is a glass fibre board 10.5 mm x 8 mm. Terminations can be direct to the board, alternatively pins are supplied so that the user may mount the device onto printed circuit boards, the mounting centres are  $5.1 \text{ mm}(.2^{"})$ .

The nominal capacitance ranges offered

#### SENSITIVE GATE TRIAC



Motorola Semiconductor Products Inc. has just introduced a sensitive-gate triac in plastic packaging. The 2N6068 series will operate directly from most logic types and op amps.

Further details: Motorola Semiconductor Products, Suite 204, Regent House, 37–43 Alexander St., Crows Nest 2065.

# are from 2.5 to 10 pF, 3.5 to 14 pF, 6 to 25 pF and 8 to 40 pF. Operating temperature is form $-20^{\circ}$ C to + 70°C and the devices have a breakdown voltage of 1.5 kV at maximum capacitance.

60

Essentially a low cost device, the new trimmer will appeal to manufacturers of low cost high volume equipment where size and cost are of paramount importance.

Further details: British Merchandising Pty Limited, Shaw House, 49-51 York Street, Sydney 2000.

#### **RATED TEMPERATURE WINDOWS**

Model 110 temperature recorder contains six sealed, silver-coloured windows which turn irreversibly black when exposed to a precalibrated value. The 19 mm x 44.5 mm strip with self-stick backing withstands thermal cycling, solvent, water, oil, and steam, and can be stored indefinitely. Six-increment temperature ranges are offered from 100-1506F to 300-350°F and equivalent centigrade readings. Each window has an accuracy within 1% and response time of 1 sec.

Further details NS Electronics Pty. Ltd., Cnr. Stud Road & Mountain Highway, Bayswater, Vic 3153.

#### **64-BIT MEMORIES**

Joining other memories in the MECL 10,000 high speed logic family are two 64-bit random access memories. Both are specified for operation over the broad industrial temperature range (-30°C to +85°C), but differ in load driving capability. One, the MC10140, is specified for driving 90  $\Omega$  loads, while the other (MC10148) is for 50  $\Omega$  loads.

Further details: Motorola Semiconductor Products, Suite 204, Regent House, 37-43 Alexander St., Crows Nest, NSW 2065.

HITEC	Electronics	/ISION, P.O. Box 105 CORRIMAL NSW TRE, 265 Princes Highway, CORRIMAL. DNG 84-9034
<ul> <li>PAK 1 - 100 Assorted Resistors, V<sub>2</sub> &amp; V<sub>4</sub> watt. \$1.50 30c P&amp;P.</li> <li>PAK 3 - 100 Assorted Capacitors, mica &amp; Ceramic. \$2.00 30c P&amp;P.</li> <li>PAK 4 - 25 Electrolytic Capacitors, 1 to 100 mfd, 6 to 25 volt. \$2.00 30c P&amp;P.</li> <li>PAK 5 - 13 Mixed Transistors &amp; Diodes including 2. 15 amp power Transistors. \$2.50 30c P&amp;P.</li> </ul>	<ul> <li>3 WATT AUDIO AMP I.C. KIT \$5.50 30c P&amp;P.</li> <li>VARI-WIPER KIT. (E.T.) \$7.90 30c P&amp;P.</li> <li>BATTERY SAVER KIT. 12v DC to 6v or 7.5v or 9v DC. State voltage required. Suit radio or Cassette from car cigarette lighter. \$5.25. 30c P&amp;P.</li> <li>MICO SOLDERING IRONS. 4 or 6v, 10 w. \$4.90. 40c P&amp;P.</li> </ul>	<ul> <li>UNISELECTOR SWITCHES 10 Poss, 3 Bank, 25 ohm coil 24/48v. \$3.00 50c P&amp;P.</li> <li>12 Pos, 6 Bank 125 ohm coil, 24/48v. 3" x 2¼" x 1 5/8". \$5.50 50c P&amp;P.</li> <li>DECIBEL METERS. (used), Portable. Range +1 to -12 dB, switched, +10 +20 +600 ohm line. \$5.50. \$1.50. P&amp;P.</li> <li>We carry a full range of MAGNAVOX Speakers. Prices on Request.</li> </ul>

demonstration switch bank and

complete instructions for assembly are also

included. Approximately 450 parts are

The prototype kit is intended as an aid to design engineers involved in the radio.

television, electronic test equipment and

Further details: McMurdo (Australia) Pty.

components division. The appointment is

The company carries adequate stocks of

the more popular components in order to

ensure prompt service in South Australia.

Limited, P.O. Box 321, Clayton, Vic. 3168.

effective on and from July 1, 1973.

manufacturing

appliance

included in the kit.

electrical

industries.



Manufacturers of: Electrical/electronic equipment, components and lighting control wound equipment.

#### VERSATILE RANGE OF **POWER TRANSFORMERS**

These transformers comply with requirements of Australian Standard C126, where applicable with respect to insulation and winding construction.

If forming part of a prescribed item, to be submitted to an Electricity Authority, it is essential to ensure proper earthing facilities, adequate ventilation and segregation of primary and secondary leads.

The type numbers are designed to indicate the rating data eg Type TS12/30VA is a 12 Volt transformer rated 30VA.

All the transformers in this range are suitable for connecting to a 240 Volts 50Hz single phase supply and are provided with a terminal block for a simple 'Screw Driver'' method of connecting.



TYPE NO	SECONDARY VOLTS	VA	AMPS
TS12/30VA	12	30	2.5
TS12/60VA	12	60	5.0
TS24/30VA	24	30	1.25
TS24/60VA	24	60	2.5
TS24/125VA	24	125	5.2
TS24/200VA	24	200	8.33
TS32/30VA	32	30	.94
TS32/60VA	32	60	1.88
TS32/125VA	32	125	3.9
TS32/200VA	32	200	6.25
TS115/30VA	115	30	.26
TS115/60VA	115	60	.52
TS115/125VA	115	125	1.09
TS115/200VA	115	200	1.74
TS115/300VA	115	300	2.61

FERGUSON TRANSFORMERS PTY. LTD. HEAD OFFICE: 331 High St., Chatswood. 2067 Telephone: 407-0261

#### AGENTS

W.A. H. J. McQuilian Pty Ltd 57 Division St., Welshpool, W.A., 6106 Phone: 68-711

K. Farmer Sales Pty Ltd 141 Gillies St. Adelaide, S.A., 5000 Phone: 23-4702

VIC Ferguson Transformers Pty Ltd 181-183 Hawke St., West Melbourne, Vic., 3003 Phone: 329-7437

VIC


TAS. Associated Agencies Pty Ltd 25 Barrack St., Hobart Tas, 7000 Phone: 2-1843

A.C.T.I.E.C. Pty Ltd 21 Patterson Pde., Queanbeyan, N.S.W. 2620 Phone: 97-3579

QLD. Keith Percy & Co Pty Ltd Waterloo St., Newstead, Qid, 4006 Phone: 51-5461

**EXTRA-DYNAMIC** 

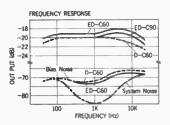
THE AUDIOPHILE TAPE





#### • THE CASSETTE DESIGNED EXPRESSLY FOR PURE SOUND

Performance data show ED superiority, but Your Ears also tell the difference of ED Cassettes. There is linearity of frequency

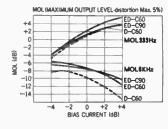


response from low to high frequency range. No need for Cro selector to correct for excessive high response and low frequency drop off. Any good recorder can now give balanced high fidelity recordinas.

#### THE IDEAL CASSETTE FOR NORMAL BIAS

The bias required is normal, that is the target for any magnetic tape. ED is the dynamic tape which suits almost every cassette recorder. No necessity

for special bias settings. The superior performance of ED is achieved by the highest and even the priced lowest recorders.



#### THE MATERIAL MAGNETITE

**PURE-BLACK** 

TDK research has brought magnetite to cassettes for the first time. TDK Electronics Co, Ltd is a pioneer in the field of electromagnetics, and has now achieved the stabilisation of Magnetite material for recording tapes for the first time.

IS



Corner Plunkett & Maclean Sts, Woolloomooloo 2011. SYDNEY. Telephone (02) 357-2444

FROM OUR READERS

LETTERS

### CONGRATULATIONS TO AN ADVERTISER

May I congratulate Bang & Olufsen for the striking yet restrained advertisement that graced your centre pages last month, in particular the most effective use of the second colour.

- K. S. Perth, W.A.

#### WHICH IS THE BEST?

I enjoy reading your audio equipment reviews, and in fact found them to be an accurate guide when I recently purchased some hi-fi gear.

But there is one thing about them that bothers me. That is that on several occasions you have stated that such and such an item is the best that you have heard. They can't all be the best surely!

Our correspondent has a very valid point; unfortunately it is also one that will inevitably re-occur.

Equipment development is an ongoing process. An item of equipment that was excellent by the standards of say, 1971, may be somewhat less than excellent by the standards of today. This is particularly true of medium priced speakers where there have been some quite dramatic developments in recent years.

INPUT GATE

Apart from that, neither we, nor any other magazine or testing body, has tested every item of audio equipment on the market. Hence we can only establish some order of excellence progressively – and this order will inevitably need to be revised from time to time.

Because of this do bear in mind that we do not state that such and such a device is the best there is – merely that it is the best of which we have experience.

#### **DN-SALE DATE**

I would appreciate knowing at what stage of each month I can expect your magazine to be available in this area. Initially "E.T.I." was available early in the last week of the previous month but the situation has deteriorated to the extent that in recent months "E.T.I." has not been available until the 14th of the month of issue.

I have only today received the August issue.

Our normal publication time is the third Thursday in each month – unfortunately the recent electricity restrictions have upset our printing schedule and the next few issues will be later than normal.

#### ERRATA

There is a printing error in our review of the Shure V15 MkIII Cartridge (page 33, ETI, August 1973);

The figure quoted for sensitivity i.e.  $1.75 \vee at 5 \text{ cm/sec}$  is incorrect. This should read 3.7 mV at 5 cm/sec.

#### **READERS' LETTERS**

It is our policy to reply to all readers' letters – but not necessarily via these columns. Please ensure that you write your full name and address on your letter. We have a number of letters – mostly from our younger readers in which not even the writer's initials are included.

We try to reply to letters as quickly as possible – however on occasions there may be some delay. But please don't think that your letter has been ignored.

ELAC PUZZLE COMPETITION

Prize – An Elac STS. 244.17 Cartridge

Awarded to the first correct entry opened on

Publishing date of Next Issue of Electronics Today International.

#### SOLUTION TO COMPETITION NO. 4

January 1, will fall more times on a Tuesday: The structure of the Gregorian calendar is such that in every 400 year period, January 1, will fall 56 times on Monday, 58 times on Tuesday, 57 on Wednesday (and 57 on Thursday, 58 on Friday, 56 on Saturday, 58 on Sunday).

This puzzle obviously stumped most readers as we received only a small number of entries. The first correct one opened proved to be a beautiful piece of calculation which was equally well presented by:

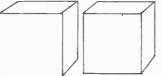
Mr. J.C. Thayer 48 Alawa Street Waramanga, A.C.T. Our congratulations and prize of an Elac cartridge go to Mr. Thayer.

P

The last few puzzles were rather stiff, so here is one a little easier.

#### ELAC PUZZLE NO. 6

I had two solid cubes of lead, one very slightly larger than the other, just as shown in the illustration.



Through one of these cubes, I cut a hole without destroying the continuity of its four sides, so that the other cube could be passed right through it.

On weighing them afterwards, it was found that the larger cube was still the heavier of the two. How was this possible?

Post entries to: ELAC PUZZLE COMPETITION No. 6, P.O. Box 150, Crows Nest, N.S.W. 2065 Permit No. T/C4108

# Better system protection against transient voltages Better than selenium

GE-MOVTM metal oxide variators make use of a new technology. They provide tight voltage clamping and high energy absorption . . better than selenium. Present models offer AC voltage ratings from 100 to 000V. Energy absorption ratings range from 10 to 160 watt-seconds (joules).

#### **GE-MOV SUPERIOR FEATURES:**

- Clamping Ratio
- Size
- Peak Current
- Energy Density

#### **COMPETING SELENIUM SUPPRESSORS**

		Device Nomenclature			
	Commercial	Selenium Suppressors			
Mfrs.	or Trade Names	1 inch Square	2 inches Square	4 inches Square	5″ x 6″
IR (W)		KSA SO1, 2AA	141717	КSP SO6A A	KSF ···· SO9AA ····
Syntron Sarkes Tarzian	transfer to the last	SD1544 2KV26			SD2452 10KV26

### AUSTRALIAN GENERAL ELECTRIC LIMITED

86-90 BAY STREET, ULTIMO, N.S.W. PHONE 212-3711

DISTRIBUTORS:

Fairchild Australia Pty. Ltd., Sydney 439-4355, Melbourne 723-4131. PB Components, Melbourne 53-2766. GEC-Elliott Automation Pty. Ltd., Adelaide 71-7971, Melbourne 387-2811, Sydney 439-1922, Brisbane 32-0441. Watkin Wynne Pty. Ltd., 32 Falcon St., Crows Nest. 43-2107. H. Rowe & Co. Pty. Ltd., Perth 28-5444. The National Electrical & Engineering Co. Ltd., Wellington 553-709, Auckland 599-089.

TM

ASSURE YOUR EQUIPMENT WILL ENDURE





### MODEL GST1 TURNTABLE

### "ENTFERNEN SIE DEN DONNER VON DER MUSIK!!"

That's German, and translated it means:- "Remove the Thunder from your music" and that's exactly what you get with the GST-1 Turntable:- No RUMBLE!!

Never have your records sounded so quiet between tracks.

What DO you get? Well, some nice things like:

- 1. A high torque synchronous motor
- 2. A neoprene belt drive system
- 3. A finely balanced 4lb. platter
- A unique floating suspension to reduce acoustic feedback.
   A superb transcription tone-arm (see
- specifications)
- 6. A Shure M55/E cartridge

DISTRIBUTORS:

- 7. Magnetic anti-skate adjustment
- 8. A smooth hydraulic lifting device
- 9. A handcrafted walnut plinth and lid
- 10. A two year guarantee.
- All this for \$139.00. Can it be any good? You bet yall.

See the Linear Design Turntable at your nearest



### R.P. \$139.00 COMPLETE

### **SPECIFICATIONS**

Turntable: Aluminium alloy cast 4lb platter. Drive: Hysteresis synchronous motor via neoprene belt

Wow & Flutter: ±0.05%. Rumble: Better than 56db. Speed Deviation: Less than 0.9% Tone Arm: Static-balance type with lateral balancer, overhang and height adjustment levers. Heavy elements are close to the fulcrum and provides low inertia. Tracking error: Less than 1 degree.

Stylus Pressure: 1¼ grams (with Shure M55/E).

Arm Lifter: Smooth hydraulic type lift. Antiskate: Magnetic replusion of direct reading type.

Weight range: Any cartridge 5-30 grams. Plinth finish: Oiled walnut only.

Electronics Pty. Ltd.

202 Pelham St., Carlton, 3053 Vic. Ph. 347-8255. 190 Willoughby Road, Crows Nest, 2065 N.S.W. Ph. 439-4201

# It's all yours. From \$1,375 for 52 unbelievable days.

Now for \$25 less than it used to cost you to fly to London and back, Pan Am can take you to 12 cities in eight countries, give you accommodation, all meals on the continent and bring you back for just \$1,375.

And that's just one of six world holidays in the Pan Am New Horizons World Holidays series.

Here's a summary of the six holidays. For more complete information, see Pan Am or your Pan Am travel agent, or send in the coupon.

### The Adventurer.

New Zealand visiting Los Angeles, London, Koblenz, Nuremburg, Salzburg, Vienna, Klagenfurt, Venice, Rome, Switzerland and Paris.

### The Connoisseur.

45 Days from \$1,967 visiting San Francisco, New York, Paris, Lendon, Copenhagen, Lisbon, Rome, Istanbul, Hong Kong.

### The Executive.

39 Days from \$1,588 visiting Honolulu, San Francisco, New Orleans, New York, London, Frankfurt, Zurich, Rome, Hong Kong.

The European Special. 38 Days from \$1,469 visiting Hong Kong, Tel Aviv, Rome, Paris, London, Frankfurt, Milan, Athens.

The European U-Drive Holiday. 53 Days from \$1,396 flying to and driving thru so many places in France, Italy, and Great Britain we haven't the space to list them all.

### Round The World Free Wheeler.

60 Days from \$2,085. Another Drive Yourself holiday. Sixty days travelling leisurely thru Europe, Great Britain, and the Californian seaboard of the United States.

The Pan Am Do It Yourself Club. Or you can plan your own holiday. Visiting as many or as few places as you want. And use Pan Am's World-Rent-A-Car Plan whenever you want. Please send me the World. I'm interested in the:

🗋 Adventurer 🔲 Connoisseur

- Executive European Special
- European U-Drive

Round World

Free Wheeler (tick the ones you want brochures for)

□ I want to travel with a group □ I don't want to travel with a group (tick applicable)

Name

Address

### Postcode

My Travel Agent is

Sydney: Pan Am Cnr., Elizabeth St., at Martin Place, 25-7111. Melbourne: 233 Collins St., and Southern Cross Hotel, Exhibition St., 654-4788. 065.P.461B

# Pan Am New Horizons World Holidays.

Sydney: Pan Am Corner, Elizabeth St., at Martin Place, 25-7111. Melbourne: 233 Collins St., and Southern Cross Hotel, Exhibition St., 654-4788. Brisbane: 191 Elizabeth St., 21-7477. Canberra: 28-36 Ainslie Avenue, 48-9184. Adelalde: Aston House, 13 Leigh St., 51-2821. Perth: Terrace Arcade, 104 St. Georges Terrace, 21-2719.


# **HI-FI ENTHUSIASTS!** IS YOUR **ALUABLE** EQUIPMENT PROTECTED AGAINST THEFT?

We are having a stock clearance sale of Burglary Protection Equipment on Saturday morning September 15th. Come and speak to our experts who can advise you on your requirements.

### SECURITY ENGINEERING PTY LTD

11 Cowper Street, Granville, NSW 2142 Telephone 637-7700 637-7600 637-7944

+ A member of the MATHER+PLATT GROUP



### MAG PRE-AMP

MAG PRE-AMP A complete magnetic pre-amp on a 13/16" x 2 1/2" printed circuit board, packaged in a transparent plastic bag with instruction sheet. The circuit contains 2 high gain transistors per channel to provide the excellent performance that potential users will want. Brief specifications: Frequency response within 1dB of RIAA curve from 30 Hz to 20 KHZ. Sensitivity is 2mV for 150mV output at 1 KHz. Input impedance is a nominal 50 K. Nolse is typically -68dB. Distortion figure; less than 04% THD at 250mV and 1KHz output. Available

.04% THD at 1KHz output.



aerial, the aerial also available from T.V.T. if needed.

Brief specifications:

Available from most Wholesalers T.V. TUNER SERVICE P/L. 469 St. Georges Road, Thornbury, Victoria. 3071 Telephone 44-6179





unit (less than \$285 per chan.) offers will be considered.

Built for N.A.S.A. **GEMINI** tracking by Sanborn Co. (USA).

5 timing & event marker channels in addition to 8 oscillographic channels per unit.

Full range of calibrating & adjustment controls for each channel.

Buyer of both units gets FREE steel shipping & shock mounting frame. Complete NASA illustrated technical manual available with Installation, operating, main Instructions, wiring diags, etc.

For inspection arrangements, deposit cheques (10%) or technical enquiries, write:

S. Feirson Box 2325, GPO Sydney, 2001 or ring 39-1124 8-9.30a.m.



104 Highett Street, Richmond, Vic. 3121. PHONE: 42-8136.

UNITED TRADE SALES 280 LONSDALE ST. MELBOURNE, 3000 PHONE 663-3815 (Opposite Myers)

PHUNE 003-3815 (Upposite ivigers) COSSER 89D Double Beam CRO Tubes Brand New. \$12.00 ea. P/P \$2.00. CASSETTE TAPE HEADS. Mono Transistor Track. \$1.50 ea. P/P 15 cents. SILICON DIODES 100 P.I.V. 145 amp. \$3.00 ea. P/P 30 cents TERMINAL ASSEMBLIES FOR ABOVE 50 cents ea P/P 15 cents. CRYSTAL FILTER 10.7 MHz. 10 kHz. Bandwidth, \$5.00 ea. P/P 30 cents. TELESCOPIC ANTENNAS. Closed 7", Extended 69". Base Diam. 4/2". \$2.50 ea. P/P 20 cents.

Extended 69". Base Diam. 1/2". \$2:50 ea. P/P 20 cents. COMPUTER BOARDS approx 10 transistors plus 30 diodes, resistors and capacitors. All components have long leads. \$1.25 ea. P/P 40 cents. SPECIAL OFFER. Six boards for \$6.00. P/P \$1.20. RESISTORS-CARBON. Poly pack of 100 mixed values 1/2 watt. \$2.00 per pack, P/P 30 cents. COMPUTER RELAYS 20v coils, 4 sets changeover contacts. Size - 21/2" x 1" x 2". Complete with socket 75 cents ea. P/P 20 cents.

Will Complete with socket /D cents ea.
 P/P 20 cents.
 As above but with latching coil and mechanism \$1.00 ea. P/P 20 cents.
 WID MAIER PUSH BUTTON SWITCHES 2 sets changeover contacts.
 \$1.50 ea. P/P 20 cents.
 PIANO KEY SWITCHES. Six keys, 5 sections with changeovers \$1.00 ea. P/P 30 cents.

30 cents. STEREO JACKS — Chassis mount fit P.M.G. type plug 35 cents. P/P 15 cents. TRIM POTS preset 220 ohm 4.6K and 1 meg. Ten for \$1.00 P/P 20 cents. CANNON 15 PIN chassis mount sockets with lock on plug. \$3.00 pair, P/P 15 cents.

cents. MECHANICAL TIMERS 250V AC. 3 amp switching 0-16 mins. \$2.00 each, P/P

25 cents. TELEPHONE CURLY CORDS 25 cents

VALVES — 6J7, 6AC7, 6J6, 6F5 and 1R5, 50 cents ea. P/P 15 cents.

LARGE STOCKS OF SURPLUS

HAM RADIO PARTS AVAILABLE Wanted to buy -

Test Equipment, Transmitters 

Receivers

# AND CONSTANT OF CONSTANT.

heat soldering, you don't have the worries of heat control. Overheated soldered joins can crystallise, under-heated give a dry joint. MICO stays at around 500°F – the ideal temperature.

outstanding advantage of constant

gives you

MICO

Yes

#ON

õ

20

the

### **GREATEST RANGE**

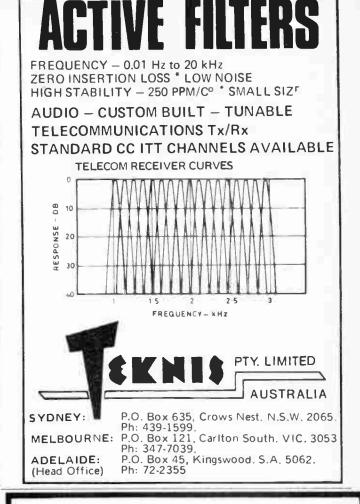
Illustrated (left to right) 10 watt, 10 watt mini, 20 watt, Only MICO gives you a complete range of 12 models from the extra lightweight mino to the 70 watt heavy duty model. Voltage range includes 4, 6, 12, 24, 32 & 50 V.

**OTHER FEATURES INCLUDE** • Light weight • longer bit life • repairable • precision made • guaranteed • Australian made • exclusive variable voltage transformers available.

Manufactured, sold & serviced by WATKIN WYNNE PTY. LTD 32 Falcon Street, Crows Nest 2065, NSW Australia

Detailed literature available

OBTAINABLE THROUGH TRADE HOUSES EVERYWHERE




# DIGITAL VOLT/OHMETER



- \* 0.1% DC ACCURACY
- \* AUTO-POLARITY
- \* 3½ DIGITS WITH 100% OVER-RANGE
- \* 10 MEG INPUT RESISTANCE
- \* DUAL SLOPE INTEGRATION
- LOW COST

SCIENTIFIC ELECTRONICS PTY. LIMITED 42 Barry Street, Bayswater, Vic. 3153, Telephone – Melbourne 729-3170 Sydney 25-3955 Brisbane 47-4311





Hewlett Packard's new digital multimeter is the size of a fountain pen.

# PROBE DIGITAL MULTIMETER

by Paul Febvre, Hewlett Packard, Grenoble, France.

ALL else being equal, interconnection of components is one of the most expensive costs in assembling electronic instruments. The concept of large scale integration has the advantage of minimizing the cost of interconnection. It is, therefore, no surprise that Hewlett Packard's 970A is a custom LSI-MOS chip. Design features of the MOS Chip include the logic circuit of the dual slope A/D converter, auto-zero, auto-polarity, auto-ranging and display decoding.

All the analog switches necessary for auto-ranging, auto-zeroing, and converting, etc. are MOS switches on the chip itself. MOS switches allow many circuit innovations in the 970A analog circuitry. They allow for a considerable saving in component count and wiring, and an improvement in performance because all the switches were made to track as a function of temperature and battery voltage.


After combining the circuits and switches into the LSI-Mos Chip, what was left of the voltmeter was so small that it became possible to put it all on one hybrid package: three operational amplifiers, one voltage regulator and a custom design, display-driven chip. The whole calibration process is automated from beginning to end, with an HP 2100 computer.

Rather than package the MOS Chip separately, HP engineers put it directly on the hybrid substrate. The savings in interconnections were considerable, a complete digital multimeter on a 28 x 38 mm hybrid substrate thus became a reality. Certain components such as display, power function and display switches, high voltage input resistors, integrating capacitor and reference zener, are mounted on a printed circuit board.

### THE PROBE MULTIMETER

Industrial design is the key. Initially, designers had a number of reservations. The first item to be considered was the basic shape of the probe. Would a pen-shaped device with a probe tip at one end and a readout at the other be the ideal approach?

In order to determine the optimum shape, several full-scale adequately weighted mock-ups were built and tested by a large number of potential users. In the course of the study, thefull complexity of the problem became obvious. Not only was the number of probing situations very large (P.C. boards, breadboards, computer bays, machines of all kinds.



appliances, chassis of all shapes, etc.) But it was found that for a given shape, people would adopt very different hand positions. For example, in the case of a flat P.C. board resting on a bench, some people would point the probe in front of them, others would approach the work from behind, and yet others would probe from one side or the other. The conclusion was that the model 970A, should ideally give the user maximum amount of freedom. Thus, final design included a foldable, telescopic tip, a 'push-to-read' bar that can be triggered along its length, and a display that can be electronically inverted at the touch of a switch.

Every detail had to be considered, analysed in depth, and often designed

from scratch. A good example of the kind of in-depth design that went into the probe is the function switch. The need was for a knob that performs well mechanically. That would not break if the probe accidentally fell on a hard surface, that could be operated by a right or left-handed person and blended with the overall style of the instrument while taking a minimum amount of internal space. The 'watchband' knob, selected for the proble, passed all the tests.

task of implementing The mechanically the shapes that had been defined for humans turned out to be very challenging for the engineer, for example, no metallic parts could be exposed on the case since they could cause a short circuit if the probe were dropped into a live circuit: all the external dimensions had to be such that the product met or exceeded rigid safety requirements. The assembly had to be simple enough so as to not create excessive manufacturing time.

A striking feature of HP's 970A is its simplicity; just a few plastic parts snap together without a single screw or metallic fastener. Probes can be assembled or dismantled in a very short time. All the necessary functions satisfy most esthetic requirements.

HP's 970A is not only an attractive looking, inexpensive, high versatile hand multimeter, it also has very respectable performance: 100 microvolt resolution, five fully automatic ranges of ac volts, dc volts and ohms, auto-zeroing and full ac and dc input protection to 1 kV (250v rms on ohms).

The 970X sets new standards in electronic measuring convenience. This product is representative of a new breed of electronic test instruments which use the most advanced technology to respond to the user's needs.

# VICTOR CO. OF JAPAN QUALITY FROM THE EXPERTS Image: State of the state

# Hear. Here.



# The incomparable BSR TD8S 8-track stereo tape cartridge player.

This superb machine literally speaks for itself. This cunningly designed and engineered unit produces an extremely high quality stereo sound reproduction from an eight track cartridge. One cartridge will provide four separate stereo programmes of up to one hour and twenty minutes in length. The machine will then repeat the programme indefinitely. Track switching is completely automatic or can be selected by a simple push button selector. Each track is indicated as it is being played.

An integral solid state pre-amplifier gives a fully corrected frequency response ideal for feeding into the auxiliary input on a suitable power amplifier. Motor temperature is controlled by an integral force-ventilation system. The heart of the machine is a four pole dynamically balanced synchronous motor which delivers an unwavering constancy of speed independent of normal voltage fluctuations.

The TD8S is undoubtedly the highest

quality 8 track cartridge player available. But why not hear the superior sound of this brilliant machine for yourself at your nearest retailer of sound equipment. because as we said before, the TD8S literally speaks for itself.

### **Technical Data**

Number of tracks: 8 (4 stereo channels); Tape Speed: 31 in. per sec. (9.6 cm/sec); Programme Selector: Automatic and manual; Tape Head: Nortronics 4 track with hyperbolic face; Pre-amp Output: 750 mv (nominal) I Kc Standard Reference Level Tape; Track Playback Sequence: 1 and 5, 2 and 6, 3 and 7, 4 and 8 and infinite repeat; Wow/Flutter: Less than 0.3% total; Frequency Response: Better than 50-10,000 Hz; Power Supply: 210–250 volts, 50 Cycle AC; Dimensions: Cabinet: 261 mm x 206 mm x 99 mm; Net Weight: 53 lbs.; Cartridge Dimensions: This unit will accept standard 8 track cartridges measuring 139 mm x 101 mm x 22.5 mm.


BSR (A'asia) Pty. Ltd. Southern Section Industrial Estate St. Marys New South Wales Telephone 623.0375 and 623.0376

Goldring (N.S.W.) Pty. Ltd., 26-28 Ricketty St., Mascot. 2020 Phone- 669 6088 Goldring (Vic.) Pty. Ltd., 162 Pelham St., Carlton. 3053 Phone-347 5177 Goldring (Qld.) Pty. Ltd., 35 Balaclava St., Woolloongabba. 4102 Phone-91 4972

Goldring (S.A.) Pty. Ltd., 76-78 McLaren St., Adelaide, 5000 Phone-233 488 Goldring Sales and Service (Canberra) Unit 5, 83-85 Wollongong St., Fyshwick, 2069 Phone-95 8248 Goldring (W.A.) Pty. Ltd., 32 Northwood St., Leederville. 6007 Phone-84988



**BSR 118 R**<sub>2</sub>





IN THE MATERIAL "LIVING WORLD" - George Harrison, E.M.I. Stereo. PAS.10006. "Love. Devotion. Surrender." - Carlos Santana & John McLaughlin. C.B.S. Stereo. SBP. "Devotion" John 234340. C.B.S. Stereo. McLaughlin. SBP.234231. "My Goal's Beyond" -John McLaughlin. C.B.S. Stereo. "Cosmic Wheels" -SBP.234282. Epic/C.B.S. Stereo. Donovan. ELPS.3662.

"So where do you turn when you've had your fill of ambi-sexual pop tart rock, when the moaning L.A. pseudo-bumpkins get on your nerves, the soul sisters and brothers start to sound re-packaged and your brain is beaten by the latest attempt to set the pre-pubes on the rock 'n' roll warpath? What's left that has any 'quality' and still has the guts to rock on?" Stephen Davis ('Rolling Stone') on John McLaughlin's Mahavishnu Orchestra.

So where do you turn when you've been told that the dream is over, that Miss American Pie has spent the last two decades deluding herself, that the rock 'n' roll revolution was (a) still born, (b) died from infantile paralysis, (c) is in danger of extinction at the hands of its own renaissance.

The question is simple: where do you go from up?

Stylistically, albeit musically, rock 'n' roll started out with neither direction nor purpose. It was a function of itself – a long, ecstatic blow job with no tomorrow. It was loud and vulgar and aggressive and dirty. No class. No sophistication. Just lots of noise, sweat and action. It *did* have personality, though not of its own accord.

Nik Cohn summed it up admirably: 'A-Wop-Bop-A-Loo-Bop-A-Lop-Bam-Boom' – the one and only definitive rock 'n' roll statement. It's just there – THERE!

Basically, that's all rock 'n' roll ever was – all of a sudden . . . THERE!

Two decades on and the thing looks like blowing it clean away, the thing that could very well nail down the lid, is rock's own negativity – lack of constructiveness.

As a style, rock 'n' roll promised revolution followed by its own brave new world – a kind of sensual nirvana. But the thing is, it simply didn't follow through. Rock became the greatest money making proposition in 20th century art/entertainment. And the whole crux of the matter, the one thing that nobody ever really accounted for, was its business affairs. The rock 'n' roll machine. Not art or music – rock 'n'

It is invidious to single out individuals at this inevitably involves Rock 'n' roll show business versus consumer demand versus media representation versus marketing psychology versus rock 'n' roll music.

Place your bets!

These days, to be a successful rock 'n' roller, you've got to be a shrewdie - a real sharp businessman. It's a question of strategy - tactics. And to be able to afford all this, to guarantee that you've got everybody along the line pulling for you ... MONEY. And then, to be able to cope with it all, you've got to have absolute confidence



### John McLaughlin devotion



in your own capabilities.

It's tough, but that IS the way. Rock 'n' roll, just like all the other parts of our 20th Century dream machine, is now a process. It requires packaging, presentation, marketing,

publicity/promotion, product and product deadlines. to be runners-up in the Australian Premiership. Great credit is due also to our juniors

Yes, It is my biggest wish that we can recruit lots more like them in the next few months, ego versus huge ego, depending on how much you sell yourself and/or want yourself to be sold. The unspoken requisite should be quite clear: you do not rule the rock roost by being humble - the Stones, Rex, Paul Bowie, T. David MacCartney, Roxy Music, Alice Cooper and even Bob Dylan: they'll tell you he same thing. It's always been the same, though nowhere near as obvious (crass) as it is now.

And it's all necessary – everybody's got to earn a quid; everybody's got to earn more than the quid they're getting. All the bizazz and brouhaha is as much a part of the score as the music. Simply, it's back to the survival of the fittest – mass media consciousness is the way to your first slew of gold discs. Make out for the largest audience response/attachment – NOW. Ship that product – NOW. Bring in all that media psychology and GO!

That's the way it's done.

Tactics!

Strategy is the thing that makes management agencies and record companies into BIG management agencies and BIG record companies. The same goes for their talent roster.

And the rock 'n' roll mentality?

NEGATIVE.

Either it's more aggressive or more decadent or more egotistical or more sexual or more nostalgic or more emotional.

But then, in the midst of all this, comes George Harrison, John McLaughlin and Donovan. Carlos Santana too.

(Continued on page 154)

ELECTRONICS TODAY INTERNATIONAL - SEPTEMBER 1973



# NEW FROM FLUKE

### THE 8000A DIGITAL MULTIMETER

- 0.1% D.C. ACCURACY
  - AUTO-POLARITY
    - 3½ DIGITS WITH 100% OVER-RANGE
      - FULLY OVERLOAD PROTECTED
        - LOW COST \$265.00

### D.C. VOLTAGE

Ranges: ±199.9mV, ±1.999V, ±199.9V, ±1199V Accuracy: 1 year, 15°C to 36°C ± (0.1% of reading + 1 digit) Input Impedance: 10 Megohms, all ranges.

### D.C. CURRENT

Ranges: ±199.9uA, ±1.999mA, ±19.99mA, ±1999mA Accurancy: 1 year, 15°C to 35°C ± (0.3% of reading + 1 digit)

### RESISTANCE

Ranges: 199.9Ω, 1.999KΩ, 19.99KΩ 199.9KΩ, 1999KΩ; 19.99MΩ Accuracy: 1 year, 15°C to 35°C 200Ω, 2KΩ, 200KΩ, 2000KΩ ranges ± (0.2% of reading + 1 digit) 20MΩ range ± (0.5% of reading + 1 digit)



### A.C. VOLTAGE

Ranges: 199,9mV, 1.999V, 19.99V, 199.9V, 1199V Accuracy: 1 year, 15°C to 35°C. 45Hz to 10kHz ± (0.5% + 2 digits) 10kHz to 20kHz ± (0.7% + 2 digits) Imput Impedance: 10 Megohms in parallel with 100 pf.

### A.C. CURRENT

Ranges: 199.9uA, 1.999mA, 19.99mA, 199.9mA, 1999mA Accuracy: 1 year, 15°C to 35°C. 45Hz to 10kHz ± (1.0% of reading + 2 digits)

### OPTIONS AVAILABLE

Rechargeable Battery Pack, BCD Data Output, High voltage Probe, RF Probe, Clamp-on A.C. Current Probe, Carrying case.

### ELMEASCO INSTRUMENTS PTY. LTD.,

P.O. Box 334, Brookvale, N.S.W. 2100 - 939-7944; Melbourne: 26-6658; Adelaide: 64-3296; Brisbane: 71-3366; Perth: 25-3130



FOR MIXERS, PUBLIC HI-FI, GUITARS, BACKGROUND MUSIC. ADDRESS

### Professional quality finish. Professional performance.

001 – POWER AMPLIFIER 32 watts R.M.S. © 0.1% T.H.D. Response 10 Hz-100 kHz, \$19.95 with power supply diodes (+271/2% Sales Tax). \$19.15 without power supply diodes (+271/2% Sales Tax).

### 002 - COMPREHENSIVE PREAMP.

Drives all Auditec power modules. Inputs magnetic, ceramic, tuner, aux. 0.1% T.H.D., response 10 Hz-100 kHz. \$15.25 (+ 27½% Sales Tax).

1005 - A.M. TUNER MODULE.

High sensitivity, wide audio response. Complete on sub-chassis. **\$29.50** (+271/2% Sales Tax). **\$22.50** on printed board only. (+271/2% Sales Tax).

poard only. (+2.142% Sales Tax). 009 & 018 - 100 and 50 watt POWER AMPLIFIERS. Suitable for Hi-Fi, P.A. and all guitars and organs. Less than 0.2% T.H.O. Max. 0/p 009 125 watts R.M.S., 018 60 watts R.M.S. Short circuit proof. 009 \$52.50 018 \$31.95 (+15% Sales Tax). 015 - MIC /0 UC UT B PREAMO

### 015 - MIC./P.U./GUITAR PREAMP. Takes low, med. or high impedance mic. balanced or unbalanced. Has integral

bass, treble and volume controls. Drive all Auditec power modules and 016 1-015 \$12.90, 2-015 \$22.75 (+15% Sale 016 Tax).

016 - MIXER MODULE

Mixes up to 6 015's or 020's, and drives all Auditec power modules. \$7.95 (+15%

all Auditec power modules. Jr.35 (125 a) Sales Tax). 013 & 014 — SIREN MODULES. Normal type, continuously undulating or manual operation. Supply 12-90 volts. \$9.55 (+15% Sales Tax). 49.55 (+15% Sales Tax).

**33.33** (11.37) Sales (42). **20.** (11.37) Sales (42). **20.** (11.37) Sales (42). **20.** (11.37) Sales (12.37) Sales (12.37) **21.** (12.37) Sales (12.37) Sales (12.37) **21.** (12.37) Sales (12.37) Sales (12.37) **21.** (12.37) Sales (12.37) **21.** (12.37) Sales (12.37) **21.** (12.37) Sales (12.37) **31.** (12.37) Sales (12.37) Sales (12.37) **31.** (12.37) Sales (12.37) Sales (12.37) **31.** (12.37) Sales (12.37) S

023 - REGULATED POWER SUPPLY

240 volt input. 18 volt (or 9-27 volts) output d.c. regulated (~ 100 mA max. \$12.95 (+15% Sales Tax).

\$12.95 (+15% Sales Tax). 024 - REGULATED VARIABLE POWER SUPPLY. Output 5-25V @ 2A. max. Highly stable, short-circuit proof. Needs only a meter, pot, and switch to make a complete precision power supply. \$22.00 (+15% Sales Tax). Sales Tax)

Sales Tax). **NEW SALES TAX RULING:** The rates of tax on all modules except the 001, 002 and 005 have been reduced to 15% by the taxation department.

by the taxation department. All modules are complete and tested, and are ready to wire into your system. Chassis and auxiliary components are available at trade prices. All inodules are guaranteed for 12 months. Order by cash, cheque or C.O.D. for immediate delivery of all modules and components.

AUDITEC AUSTRALIA P.O. Box 258, Spit Junction, NSW. PH: 47-4166; 938-1405

Please send full details (without obligation) of:

001,2 0 1005 009,018 015,016 01340020,1,200230024 NAME ...... ADDRESS ..... ET9/73

### (Continued from page 152)

Musically, they're all quite masterful - this we know. But lyrically, as far as motivation goes, they're all offering something quite different: Each is documenting his Spiritual Philosophy using the album concept.

No, it's not new - just timely!

The theme behind all their music is fulfillment/ simple: Spiritual realization.

Harrison approached it generally with his "Living In The Material World" - 'All Glories To Sri Krishna'; Carlos Santana and Mahavishnu John McLaughlin titled their set in a more thematically defined way: "Love. Devotion. Surrender".

And what they're saying: I am here but "I" am not here; ego destroys so destroy ego; Consciousness equals Energy equals Love equals Awareness equals Light equals Wisdom equals Beauty equals Truth equals Purity. It's all the SAME.

The message: Remember Be Here Now.

It's interesting - Harrison, Santana, McLaughlin and Donovan - four separate entities, each with the same motivation. Each with the same basic belief - the same. Then there's Roger McGuinn and Seals & Crofts. Many more. But it's all the same: I am here but "I" am not here.

Jesus Christ said: "Let Thy will, not mine, be done" - all four of the above are simply into that - nothing more. Simple?

"Love is sweet, devotion is sweeter, surrender is sweetest. St. Augustine has blessed us all with a profound message: 'Love and then do what you like.' Love, devotion and surrender. These are the three rungs on the Spiritual ladder, or should we say, the ladder of our evolving consciousness. A tiny drop enters into the ocean and the mighty, boundless becomes ocean.'

Simple.

The potter becomes his pot.

West "Unfortunately, in the surrender is misunderstood. We feel that if we surrender to someone, he



will then lord it over us. We will have no individuality or personality. From the ordinary point of view, the human point of view, this is true. But from the Spiritual point of view, it is absolutely wrong. When the finite enters the Infinite, it becomes the Infinite all at once.

"Each moment we are given ample opportunity to love mankind. And if we really love mankind then we have the feeling of wanting to offer devoted service to mankind. And when we really want to enlarge our existence, expand our consciousness and be one, inseparably one with the Vast, then surrender is the only answer.

Chinmoy wrote this Sri McLaughlin and Santana have it as liners for their album "Love. Devotion, Surrender".

"To serve and never be tired is love. To learn and never be filled is devotion.

To offer and never to end is surrender."

All four are saying the same thing: yourself past throw see 'YOURSELF' away; Surrender - by giving it all away, you can have it all; you are all the Energy and You are He. Eastern in origin, Universal in its profundity – "I am here but 'I' am not here". Everybody's a Guru; everybody's living in the material world.

Harrison offers The matically, definitive attachment. Titles from his "Living In The Material World" speak largely for themselves: "Give Me Love (Give Me Peace On Earth)", "The Light That Has Lighted The World" "The Lord Loves The One (That Loves The Lord)", "Be Here Now"

Santana & McLaughlin do like-wise within an instrumental frame: "A Love Supreme", "The Life Devine", "Let Us Go Into The House Of The Lord". McLaughlin's solo work in conjunction with his two Mahavishnu Orchestra recordings is truly music to be inspired by - "The Inner Mounting Flame", "Birds Of Fire" and the less complex "Devotion" are the picks.

And Donovan - wonderful, gentle, utterly natural Donovan; all the way through his career he's been the same - so much at peace, so much calm within the chaos. These days, much more worldly wise: "God is playing marbles with His planets and His stars/Creating havoc through my life with His influence on Mars/That's why I'm stumbling down the highway on my boots of steel/I should be rolling down the sky-way on my cosmic wheels."

The message is clear: get back out of the material world.

Fast!

It's already half-stonkered rock 'n' roll - don't let it do the same to you! SUPER-TRACK "PLUS" CARTRIDGES

For % to 1% Grams Tracking

# V-15 TYPE III SUPER-TRACK "PLUS" PHONO CARTRIDGES


SPER-IRACK PUU

SHURE

### THE SOUND OF THE V-15 TYPE III

THE SOUND OF THE V-15 TYPE III The sound of the V-15 Type III, paradoxically, is due in no small part to an absence of a sound of its own, in no way does it interpose itself upon the music. Thus, the resultant sound of the Type III is not "sweet," "mellow," or "brilliant"... is the sound of the recording itself! It's truly flat, unaccented frequency response and extended dynamic range mean a hearable difference in all your recordings, old and new. In extended listening, the uncolored neutral timbre and tonality of the Type III results in a remarkable listening experience in which complex melodic lines from every conceivable kind of recording techniques and playback equipment, are delineated with startling and hitherto unheard clarity.

ABSOLUTE UNIFORMITY OF PERFORMANCE



Shown above is a graphic representation of the audible spectrum, which illustrates the uniformly flat response you will achieve with your V-15 Type III cartridge. Under the Shure Quality Control Program, every Type III cartridge, whethor it is purchased now or next year, in Chicago, London, Hong Kong, or Sydney, must produce a flat response curve that fits within the extraordinarily narrow limits of the Type III response "output envelope" (the unshaded area above) before shipment! The Curve shown was made by a typical Type III, mounted in a SME tone arm, and tracking the STR100 test record, response corrected for 6 dB/octave below 500 Hz.

### V-15 TYPE III and V-15 III-G SPECIFICATIONS

### Typical Trackability (at 1 gram in Shure-SME Tone Arm). Reference: Shure TTR103 Laboratory Test Record. 5000 Hz 35 CM/SEC 10,000 HZ 26 CM/SEC 400 Hz - 26 CM/SEC 1000 Hz - 38 CM/SEC

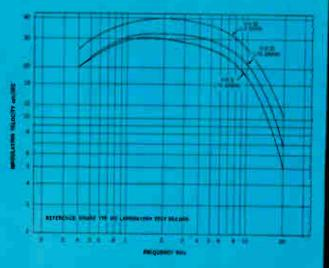
Frequency Response (using Optimum Load): 10 to 25,000 Hz Output Voltage: 3.5 m v per channel at 1000 Hz, 5 CM/SEC peak recorded velocity. Output from each channel within 2dB.

- recorded velocity. Output from each channel within 2dB. Channel separation: Nominally 28 dB at 1000 Hz Nominally 20 dB at 10,000 Hz Tricking Force Range: to 1% grams. Optimum Load: 47,000 ohms resistance in parallel with 400 to 500 picofarads total capacitance per channel. Load resistance can be up to 70,000 ohms with almost no audible chance in frequency response. Total capacitance includes both the tone arm wringand amplifier input circuit. (Most amplifiers and tone arms meet this requirement). Inductance: 500 millihenries nominal Output Terminals: 4 terminals V+15 Type III Styli A valiable: VN35E Biradial Elliptical Stylus (as supplied in V+15 Type III cartridge) Diamond Tip 18 microns (.0007 inch) frontal radius 5 microns (.0007 inch) side contact radii 25 microns (.001 inch) between record contact points VN3-G Spherical Stylus, (as supplied in V+15 III-G Cartridge) Diamond Tip [15 microns (.0006 inch) radiut].

### **EXTRAORDINARY TRACKABILITY**

Its exceptional trackability enables you to use ultra-light tracking forces that will significantly increase the life of recordings and stylus tip. Further, it enables you to use the most advanced light-tracking tom irms id precision turntables available, and to use the newer, ever more sophisticated turntables and arms now under development.

SHURE



The trackability chart above shows the uninistakable superiority of the V-15 Type III in the single most important measure of overall cartridge performance: trackability. These curves were produced by Shure V-15 cartridges tracking in a Shure SME tone arm. The Type III iforthisity trick the highest modulated levels of modern recordings.

VN78E Biradial Elliptical Stylus, Di monii Tip for monaural 78 rpm records Tracking Force Range: 1 to 3 grams 63 microns (.0025 inch) frontal radiu 13 microns (.0005 inch) side contact radii 89 microns (.0035 inch) between record contact points

89 microns (10035 inch) between record contact points NOTE: A smill 8 gram weight on the moulded grip of the VN78E Stylus Assembly allows it to bo substituted for a VN35E or VN3-G. This 8 gram weight achieves the proper tracking force for 78 rpm records automatically and normally requires no manual adjustment of the tone arm's tracking force setting. Mounting: Standard 4 inch (12.7 mm) mounting center. Weight: Net Weight 6 grams. MODEL V15 Type III Super Track cartridge. MODEL V15 III-C Super Track cartridge with .0005" phenual typus.

Tylus, MODEL VN35E Biradial Elliptical stylus fits V-15 Type III and V-15 III G cartrieges, MODEL VN3 G 0006" Spherical stylus fits V-15 Type III and V-15 III G cartridge, MODEL VN78E Biradial Elliptical stylus designer for monaural 78 rpm recordings, Fits V-15 Type III and V-15 III-G cartridges.

### DELUXE HIGH TRACKABILITY CARTRIDGE

TONE ARMS



Optimized design parameters in the stylus assembly give this new Deluxe cartridge superb high frequency trackability, and overall performance second only to the incomparable V-15 Type



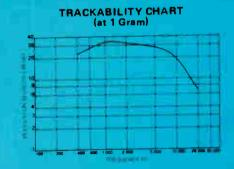


**M91ED Elliptical Stylus** Deluxe high trackability cartridge

Optimized design parameters in the stylus assembly give this new Deluxe Series cartridge superb high frequency trackability, and overall performance second only to the incomparable V-15 Type III. By mounting an ultra-lightweight diamond tip directly on the stylus bar and eliminating the small metal bushing. Shure engineers have materially reduced stylus tip mass. The result is a smooth, peak-free frequency response and a level of overall performance not previously available in this price class. The excellent performance cnaracteristics of this cartridge make it a suitable choice for use in four-channel encoded (matrix) playback systems. playback systems.

### M191ED SPECIFICATIONS

Trackability at 1 gram tracking force using a Shure/SME Arm: 22 CM/SEC at 400 Hz 33 CM/SEC at 1,000 Hz 28 CM/SEC at 5,000 Hz 19 CM/SEC at 10,000 Hz Tracking Force: ¼ to 1½ grams Frequency Response: From 20 to 20,000 Hz



Optimum Load: 47,000 ohms resistance in parallel with 400 to 500 picofarads total capacitance per channel. Load resistance can be up to 70,000 ohms with almost no audible change in frequency response. Total capacitance includes both the tone arm wiring and amplifier input circuit. (Most amplifiers and tone arms meet this requirement).

Output Voltage: 5.0 mv per channel at 1,000 Hz at 5 CM/SEC

Output Voltage: 5.0 mv per channel at 1,000 Hz at 5 CM/SEC peak velocity Channel Separation: Nominally 25 db at 1,000 Hz Channel Bafance: Output from each channel within 2db Stylus: N91ED Biradial Elliptical with nude diamond tip .0007 inch (17.8 microns) frontal radius .0002 inch (5 microns) side contact radii .0010 inch (25 microns) wide between record contact points inductance: 720 millihenries D.C. Resistance: 630 ohms Weight: 5.5 grams Mounting: Standard ½ inch (12.7 mm) mounting centers Model M91ED Deluxe Hi-Track Cartridge with Biradial Elliptical stylus

stylus Model N91ED Biradial Elliptical replacement stylus

NOTE: Owners of M91E or M92E cartridges may upgrade their present systems by using an ND1ED stylus.

NOTE: To play 78 rpm records with the M91ED cartridge, use a Model N91-3 .0025 linch spherical stylus.



### SME SERIES II IMPROVED 'the best pickup arm in the world"

The ultimate in independent tone arms - now redesigned for significantly superior performance. The Shure-SME Series II improved combines the flawless craftsmanship and unmatched precision of its predecessor (the SME Series II) with design improvements that reduce tone arm/cartridge system mass and friction to significantly lower levels. Ultra-low friction pivot points, with high-precision, protected ball and knite-edge bearings; arm deflects either vertically or norizontally with less than .020 cram force applied at stylus tip. Very low overall mass, with heavier elements positioned near the arm fulcrum. Low distortion geometry.

Precisely accurate adjustments for every factor related to perfect tracking, including height, overhang, length, tracking force and bias (anti-skating). Accepts cartridges weighing four to nine grams, and allows positive tracking force adjustment in Magram increments from 0 to 1½ grams. Deluxe hydraulic cuing control.

Recommended for use with all Shure high trackability cartridges, and when teamed with the super-trackability Shure V-15 Type, III, the result is a tone arm/cartridge system that is, quite simply, unsurpassed for precision record playback. Highly recommended for connoisseurs' component systems in which quality requirements are uncompromisingly high. MODEL 3009 Series II improved (ncn-removable shell) MODEL 3009/S2 (removable shell

### WEIGHT WATCHER - PAR EXCELLENCE



Stylus Gauge

Low-cost, precision stylus force gauge is a must for the serious audiophile. Detects excessive or insufficient tracking force; allows precise resetting of stylus force to maintain optimum trackability and sharply reduce wear on records and stylus tip. Especially valuable when cartridges are switched. Accuracy to within 1/10th of a gram in ½ to 1½ gram primary operating range; extended range to 3 grams. The SFG-2 uses friction-free, stainless steel pivot points and easy-to-read reference bars in a permanently accurate "balance" system — no springs to weaken or wear out. Special tilted mirror reflects reference bar positions for effortiless, accurate reading. Greater accuracy in measurement is obtained because the SFG-2 is used with the tone arm in actual playing position.

MODEL SFG-2 Stylus Force Gauge.

### EXTRA DURABILITY HIGH TRACKABILITY CARTRIDGES

For 1½ to 5 Grams Tracking

Economy priced, but fine performance when used in moderately priced record changers. Extra durable stylus assemblies for heavy use by the whole family. These cartridges are well suited for institutional (school) and broadcast applications where durability is a performance consideration.

### East-Mount Design

Clip-on easy-mount design cuts cartridge mounting time in half. First mount the specially designed retaining clip in the tone arm head - there's plenty of room for your fingers and a screwdriver. Then connect the leads and simply snap the cartridge into the retaining clip. Alignment is precise and positive. Stylus replacement is greatly simplified, too.

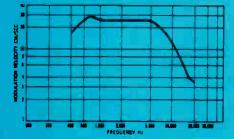


M93E Elliptical Stylus **Hi-Track Cartridge** 

This high performance series of cartridges was designed to give heavy duty performance at moderate prices in all modern turntables and tone arms. Three High Trackability Cartridges in a choice of tracking force ranges from 1½ to 5 grams — and all feature "snap-in" design for fast, effortless installation. Int

CARTRIDGE MODEL	STYLUS CONFIGURATION	FORCE	Replacemo Stylus
M93E	.0004" x .0007" Biradial Elliptical	1 42-3	N93E
M75-6S	.0006" Spherical	142-3	N75-6
M75CS	.0006" Spherical	3-5	N75C

### TRACKABILITY CHART for M93E and M75-6S (at 2 Grams)



M93E, M75-6S, M75CS SPECIFICATIONS Trackability using a Shure/SME Arms


- M93 and M75-6S at 2 grams tracking force:

   18 CM/SEC at 400 Hz
   24 CM/SEC at 5,000 Hz

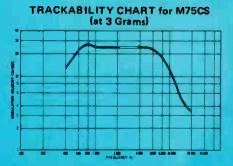
   25 CM/SEC at 1,000 Hz
   13CM/SEC at 10,000 Hz
- M75CS at 3 grams tracking force: 14.3 CM/SEC at 400 Hz 24 CM/SEC at 5,000 Hz 24 CM/SEC at 1,000 Hz 13 CM/SEC at 10,000 Hz

Frequency Response: From 20 to 20,000 Hz Output Voltage: M93E and M75-65, 6.2 mV per channel at 1,000 Hz at 5 CM/SEC; M75CS, 9.0 mV per channel at 1,000 Hz at 5 CM/SEC. Channel Separation: More than 25 dB at 1,000 Hz.





M75-6S M75CS Spherical Stylus Hi-Track Cartridges



Channel Balance: Output from both channels within 2 dB. Stylus: N93E Biradlal Elliptical with diamond tip, 1½ to 3 grams tracking force .0007 inch (17.8 microns) frontal radius .0004 inch (10 microns) side contact radii .010 inch (25 microns) wide between record contact points N75-6 Spherical .0006 inch (15 microns) radius with diamond tip, 1½ to 3 grams tracking force N75C Spherical .0006 inch (15 microns) radius with diamond tip, 3 to 5 grams tracking force

Optimum Load: 47,000 ohms resistance in parallel with 400 to 500 picofarads total capacitance per channel. Load resistance can be up to 70,000 ohms with almost no audible change in frequency response. Total capacitance includes both the tone arm wiring and amplifier input circuit. (Most amplifiers and tone arms meet this requirement). Inductance: 720 millihenries D.C. Resistance: 630 ohms Weight: 6 grams Mounting: Snap-In type; standard 42" (12.7 mm) mounting centers on retaining clip

MODEL M93E HI-Track Cartridge with Biradial Elliptical stylus MODEL N93E Biradial Elliptical replacement stylus MODEL M75-6S Hi-Track Cartridge with Spherical stylus MODEL N75-6 Spherical replacement stylus MODEL M75CS HI-Track Cartridge with Spherical stylus MODEL M75CS Spherical replacement stylus

NOTE: To play 78 rpm records with the M93E, use an N91-3 .0025 inch spherical stylus. Use an N75-3 .0025 inch spherical stylus to play 78 rpm records with the M75-65, or M75C5.

### STANDARD SERIES OF **STEREO** DYNETIC CARTRIDGES



### SHURE

M55E

### For ¾ to 2 Grams Tracking

A popular cartridge that gives professional performance within a moderate budget. Incorporates BI Radial elliptical stylus. Note the wide variety of features and impressive specifications:

### SPECIFICATIONS

 SPECIFICATIONS

 Tracking Force: ½ to 2 grams

 Frequency Response: From 20 to 20,000 Hz

 Output Voltage: 6.6 millivolts per channel at 1,000 Hz

 at 5 CM/SEC

 Channel Separation: Nominally over 25 db at 1,000 Hz.

 Channel Balance: Output from each channel with 2 db

 Compliance:

 Horizontal

 15.0 x 10<sup>-6</sup> CM/dyne

 Vertical

 Effective Stylus Tip Mass: 1.2 milligrams

 Stylus N55E: Elliptical shaped diamond tip

 .0007 Inch (17.8 microns) frontal radius

 .0010 inch (25 microns) wide between record contact points

 Optimum Load: 47,000 ohms resistance in parallel with 400 to

 500 picofarads total capacitance per channel. Load resistance

 can be up to 70,000 ohms with almost no audble change in

 frequency response. Total capacitance includes both the tone

 arm wiring and amplifier input circuit.

 Inductance: 720 millihenries

 D.C. Resistance: 630 ohms

 Weight: 7 grams

 MootEL NS5E Cartridge

 MODEL NS5E Cartridge

 MODEL NS5E Stylus.

NOTE: To play 78 RPM records with any of the M44 Series or M55E cartridges, use Model N44-3 .0025 raduis, spherical or M55⊨ ( tip stylus.





M44E For Heavier Tracking Forces 1% to 4 Grams

All the advantages of a BI Radial elliptical stylus for older turntables that track at heavier forces: Good performance at a moderate cost.

### SPECIFICATIONS

Tracking Force: 1¼ to 4 grams. Frequency Response: From 20 to 20,000 Hz Output Voltage: 9.3 millivolts per channel at 1,000 Hz at 5 CM/SEC

Channel Separation: More than 25 db at 1,000 Hz Compliance:

Horizontal ] 15.0 x 10<sup>-6</sup> CM/dyne

- Horizontai 1 15.0 x 10% CM/dyne Verticai 1 Stylus N4E: Elliptical shaped diamond tip .0007 inch (17.8 microns) frontal radius .0004 inch (10 microns) side contact radii .0010 inch (25 microns) wide between record contact points Optimum Loads: 47,000 ohms resistance in parallel with 400 to 500 picofarads total capacitance per channel. Load resistance can be up to 70,000 ohms with almost no audble change in frequency response. Total capacitance includes both the tone arm wiring amd amplifier input circuit. (Most amplifiers and fone arms meet this regulrement.) D.C. Resistance: 630 ohms Weight: 7 grams Mounting: Standard ½" (12.7mm) mounting centres MODEL N44E Stylus

### SPHERICAL STYLUS CARTRIDGES



M44 Series Combines Quality and Economy

Three budget-priced cartridges to fill the needs of the hi-fi hobbyist who wants the most for his money in this price range. All have received ample critical acclaim as the best in their price class. Note: All M44 series styll are interchangeable.

SPECIFICATIONS

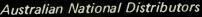
Frequency Response: From 20 to 20,000 Hz. Output Voltage: At 1,000 Hz at 5 CM/SEC

Model M44G, 7 millivoits per channel Model M44C, 9.3 millivoits per channel Model M44C, 9.3 millivoits per channel Channel Separation: More than 25 db at 1,000 Hz. Optimum Load: 47,000 ohms resistance in parallel with 400 to 500 picofarads total capacitance per channel. Load resistance can be up to 70,000 ohms with almost no audible change in frequency response. Total capacitance includes both the tone arm wiring and amplifier input circuit. (Most amplifiers and tone arms meet this requirement). D.C. Resistance: 630 ohms. Weight: 7 grams Mounting: Standard ½" (12.7mm) mounting centres.

For Light Tracking ¼ to 1½ Grams MODEL M44G Cartridge, With .0006-inch radius spherical diamond stylus. MODEL N44G Stylus .0006-inch radius spherical diamond.

For Heavier Tracking 1½ to 3 Grams. MODEL M44-7 Cartridge, With .0007-inch radius spherical diamond stylus. MODEL N44-7 Stylus. .0007 inch radius spherical diamond.

For Heaviest Tracking 3 to 5 Grams. MODEL M44C Cartridge, With .0007-inch radius spherical diamond stylus, MODEL N44C Stylus, .0007-inch radius spherical diamond stylus,





342 KENT STREET, **SYDNEY 2000.** 

Queensland: RON JONES PTY. LTD. 57 Castelmaine St, Milton 4064.

Victoria: AUDIO ENGINEERS (VIC) 2A Hill St., Thornbury 3071

Western Australia: ATHOL M. HILL P/L., 1000 Hay St., Perth 6000



VERDI – Requiem. Mirella Freni, Christa Ludwig, Carlo Cossutta, Nicolai Ghiaurov, Wiener Singverein, Berlin Philharmonic, H. von Karajan (cond.) 2 DGG 2707 065

Not a single recorded version of Verdi's Requiem is uninteresting. Standards of performance and recording vary but always at the very least the Requiem seems to draw forth the deepest sense of commitment from each one concerned. My own particular favourite recordings of this work are: Solti with its tremendous energy and excellent recording (DECCA), the Reiner which despite some slowish tempos from Reiner and rather low-level recording preserves to my mind the finest quartet singing on records from Price, Elias, Bjorling and Tozzi (Ace of Diamonds), and the now ancient Toscanini (RCA) with its Studio 8H sonics and second rate quartet but still perhaps the most remarkable recording I know. More conductors seem to adopt an understandably dramatic approach to this work (Bernstein, Leinsdorf, Ormandy, Markevitch, Solti); others are surprisingly devotional (Barbirolli, Giulini); only the Toscanini and (so it seems to me) the Reiner manage to present both aspects of this work uniquely. The present Karajan recording is quite unusually, for this conductor, more devotional than dramatic. This impression is not only gained from the very smooth and well-blended sound Karajan elicits from his forces: until the Offertorium and in the final Libera Me, the phrasing does not seem to be forward-moving enough. There is in fact the same curious reticence about this performance as a whole which characterized the Barbirolli (HMV) recording. Only in the Tuba Mirum did I feel the more violent quality of the music coming across. Predictably then, the more successful moments in this recordi are from the Offertorium onwards. The more technical aspects of this recording seem to emphasize Karajan's intentions. There is often a muffled sound here: note the highly uncoloured reproduction of the tympani, the trumpets do not seem to emerge freely and at louder moments the singing is often obscured, there seems in short very little effective resonance here (see especially the opening Dies Irae). No mistake about it, though, if this is the way you want the Requiem this

.

.

1

performance is certainly not negligible: the Offertory and Communion sections are certainly even beautiful renditions. My personal feeling, however, is that a little more fire would not go amiss. Karajan's quartet is quite definitely on par with Giulini's as to quality and the singing is always refined and intelligent but I do feel there should be a greater sense of the operatic, a more distinguished use of portamento. Compare what this quartet does in the more reflective sections after the Dies Irae with Reiner's and the difference will immediately become obvious: the one certainly commands respect but Reiner's quartet is not only more idomatic, it moves. - J.A.A.

GUILLAUME DE MACHAUT – Notre Dame Mass. Perotin – Graduale "Sederunt Principles". Anonymous – Conductus "Pater Noster commisserans" – Conductus "Dic Christie veritas" – Deller Consort & Members of the Collegium Aureum. BASF 25 29 377–7

The Notre Dame Mass of Guillaume de Machaut (c.1300-1377) is the first known instance of a complete setting of the Mass Ordinary by one composer. As such it is prophetic of the vogue the Mass had as the musical high art form of the fifteenth and sixteenth centuries. It also includes certain features which were to become conventions of future settings of the Ordinary, such as the use of a unifying device or motif and the dramatic slowing of tempo at the words "Jesu Christie" in the Gloria and "Ex Maria vergine" in the Creed. But it is not just musicological interest which makes this setting of the Mass (surprisingly enough) the most recorded Mass before Mozart. Machaut's work reveals at once a most refined taste and an almost flamboyant majesty seldom surpassed by later settings. This music can also seem disturbing or startling not simply because of the strong presence of the secular spirit but also for the daring, rather modern textures and sounds. No wonder twentieth century composers like Stravinsky have found this Mass fascinating.

The present recording of the Notre Dame Mass by the Deller Consort and members of the Collegium Aureum has been available for some time now on the Harmonia Mundi label, and one hopes that in its BASF format it will be more readily available than it has been previously. This is a tremendously exciting and extrovert performance, by far the best version of the work I have come across. The more recent Telefunken recording is by comparison curiously bland and the different taleae (rhythmic schemes) are often smoothed over in a way inconsistent with the nature of this music. The driving force behind this performance is undoubtedly Alfred Deller, whose virtuoso singing here is nothing less than remarkable. I am in fact almost tempted to say that his performance here surpasses any of his efforts in the more Elizabethan and familiar Jacobean literature. His sense of melodic line and rhythm makes one notice things not usually encountered in live or recorded instances of this music. I need only cite his rendering of "Propter magnam" from the Gloria and "Ante omnia saecula" in the Creed. It is also

undoubtedly his drive which propels everyone into an ecstatic delivery of that evocation of the dance at the end of the Gloria. The "Ex Maria vergine" is very movingly done. In the face of such general excellence it seems a pity to object to certain features of the performance. Microphone placement may very well be responsible for the prominent highlighting of Deller's voice. Or it may also well be that the rest of the quartet is not just up to the calibre of Deller's delivery. The motetus should have perhaps been strengthened instrumentally. The plainsong portions are admirably included in this performance but they are not as well sung as the rest of the Mass. The somewhat nasal delivery here may well reflect the idea that the vocal quality of the plainsong must be similar to the dissonant character of the polyphonic portions. In fact the rendering of the polyphony is seldom harsh despite the always extrovert nature of its delivery, and in any case a more refined singing of the plainsong would make a finer contrast between monophonic and polyphonic sections. On the whole, however, and despite the shortcomings, this performance remains as I said perhaps the finest version of the Mass available. The instrumental playing of the Collegium Aurem is also no less responsible for the success of this recording.

This disc includes a performance of the organum quadruplum "Sederunt Principes" by the 13th century composer Perotin and two examples of anonymous conductus: "Pater noster commisserans" and "Dic Christi veritas". The performances here may well strike some as being rather fanciful and somewhat barbaric. Once again and especially in Sederunt Principes, I feel the plainsong should not be delivered in so nasal a manner. The secular rhythms in these pieces are strongly emphasised and there is nothing intrinsically wrong in this. There is little hiding of the dissonances in the Perotin though I dare say some of these are the result of lapses in the performance. I do especially like the exciting rendition of the "dancelike" end in the Perotin. But whatever reservations one may have about these realisations, these performances make an exciting accompaniment to the Machaut. Very highly recommended. - J.A.A.

DANCE MUSIC OF THE RENAISSANCE. Ulsamer-Collegium, Konrad Ragossnig (lute). DGG Archiv 2533 111.

Record collectors who are already familiar with Archiv's previous recording of Preatorius and Schein dances on DGG ARC 198166 will understandably take to this record with interest. That recording not only presented intelligent arrangements but performances of infectious verve as well. This record presents dances from an earlier period, the fifteenth and early sixteenth centuries, though the first five dances, including the ubiquitous Lamento di Tristano and Rotta, actually date from at least the fourteenth century.

While in the case of the Praetorius and Schein Dances there are numerous indications and directions, notably from

(Continued on page 161)



# CLASSICAL

Praetorius himself, as to how those dances should be performed, in the case of dances from earlier periods, there are fewer and less precise directions available and these must be gleaned from the available materials in true scholarly fashion if the realisations are to be highly successful. It must be borne in mind after all that many of these dances need to be invested with rhythm, combination, decoration, and then the question of proper instrumentation arises. As in the case with many other recordings of ancient dances, one always has the feeling there is little more than a superficial knowledge of the performance practices relevant to the material at hand. In the case of most recordings of medieval dances, for instance, it usually is obvious that an only superficial knowledge of Arabic music is used for realisation. The first five dances on this record, which are in fact medieval dances certainly are less than highly satisfying for this reason. The practice of adding organal passages is necessary but again one feels that only a superficial grasp of the problems involved are in operation here. The later dances fare much better precisely because the knowledge relevant to the material is that more readily available or obvious.

Be that as it may, it is none the less a very enjoyable record and the examples are chosen so as to demonstrate the more common dances in these periods, as well as the unusual uses possible like musical caricature in Neusiedler's "Judenstanz". The recording is excellent but I have been noticing for some time now a rather disconcerting number of DGG and Archiv records with less than immaculate pressings. Let us hope this is not a sign of things to come. – J.A.A.

MOZART - Violin Concerto in G (no. 3) K.216 Concertone in C for 2 violins & orch. K. 190. A c a d e m y of S t. Martin-in-the-Fields, Neville Marriner (cond.) ARGO ZRG-729.

There are already a number of recordings of K.216 and K.190, and most of these recordings feature several of the finest violinists of our time, what then is the reason for yet another recording of both these works? But to tell the truth, however, I, for one, have been capable of listening to only the NONESUCH recordings of these works and precisely because they feature lesser known violinists such as Makanowitzky and Hendel and the idiomatic conducting of the late Ristenpart. These works require not only the right performance practice (preferably with original instruments) but restraint as well. Performed by most virtuosi conductors, orchestras and violinists, these works only too often sound over-inflated and too saccharine as a result. These pieces are not violin concerti in the style of Brahms, or Tchaikovsky let alone a Viotti.

The preference for hearing early baroque violin concerti, including those of Bach in

more suitable performances has greatly increased in the last five years or so, and it surely is about time those of Mozart were treated in a similar way. More to the point, these concerti are not important statements in the sense that most other violin concerti of the 19th century are. Nor are they even among Mozart's important achievements and in any case they are stylistically more divertimenti than virtuoso works. A smallish group using original instruments would be ideal for these works but barring this a performance such as we get on this record is more than welcome.

In the concerto, violinist Alan Loveday avoids the self-conscious stance of better known virtuosi in this music and makes no attempt to enhance the music with any more feeling than is already in the piece. Marriner (and the engineers) have also seen to it that a more democratic balance between soloist and members of the orchestra is always maintained. For once, cadenza sections are presented as lyrical extensions of the concerted sections and this all to the good of the music. The Academy performs with fine galant spirit, with attention to accents and fine phrasing from everyone, not just the soloist. If you think all this means unfeeling Mozart, the second movement will certainly dissuade you from any such idea. I have not heard a more moving yet integrated performance than here. The advantages of performing in true chamber style can be better appreciated in the Concertone K.190. There can be no question about the calibre of violinists lona Brown and Carmel Kaine but they share equal placement with Kenneth Heath's cello and Tess Miller's oboe. The Concertone is really a concerto grosso and Marriner and his forces approach it as such. Once again feeling for the music is hardly neglected but it is the right kind.


A very fine record, beautifully recorded. – J.A.A.

### DULCE MEMOIRE – Soloists, Purcell Consort (Grayston Burgess, cond.). Elizabethan Consort of viols, Andrew Davis (harpsichord). David Munrow & Richard Lee (flutes & recorders). James Tyler (lute). ARGO ZRG-667.

There are a number of recordings of Renaissance French chansons available but none as finely executed as this. The examples are well chosen to provide a very wide variety of styles. In addition, examples of transcriptions of some of the chansons are included as well. It is rather a pity that in the case where transcription and original chanson have been presented (ie. Doulce Memoire by Sandrin, and arr. Cabezon and Manchicourt) these have not been grouped together. No doubt, the need felt for variety was instrumental for this but no matter, the performances here and the realisations are consistently a joy to hear.

A very useful record for the educator and the listener who no doubt should find this refined and pleasing music to his taste. - J.A.A.

# New music New speakers



The CS-R series from Pioneer. Speakers that capture the exhilarating passages of contemporary music through all their highs and lows, taking your listening pleasure beyond all the normal bounds. CS-R 700. CS-R 500. CS-R 300. If you hear them be prepared. Your whole set of listening values are just about to change. Recommended retail from \$112.00.

### CS-R 700

12" cone woofer. Mid/high range horn. Super tweeter, multi-cellular horn. Frequency range: 35-20,000 Hz.

CS-R 500 10" cone woofer. 5" mid range cone. Horn tweeter. Frequency range: 35-20,000 Hz.

**CS-R 300** 10" cone woofer. Horn tweeter. Frequency range: 45-20,000 Hz.

W PIONEER' High fidelity stereo. That's how perfection sounds.

A5-210-V



# either way!

"RINGMASTER" Office Intercommunications Equipment is the finest of its kind on offer in the world today.

Backed up by an Australia-wide network of distributors and electronic engineers, "RINGMASTER" is gaining new and satisfied users every day.

A telephone call will bring a demonstration within hours – and you can see for yourself just what a "RINGMASTER" can do for your organisation.

N.S.W.: Comtel (N.S.W.) Pty. Ltd., Sydney S&M Communications Ltd., Sydney VIC: Comtel Pty. Ltd., Melbourne

51-5477 29-3067 42-4738

W.A.: Comtel (W.A.) Pty. Ltd., Perth 21-4621 S.A.: Comtel (S.A.) Pty. Ltd., Adelaide 23-4099 QLD.: Custom Scientific Electronics Pty. Ltd., Brisbane 91-6433

# forget our rave reviews and our research and sit in judgement on two fascinating experiments....

Take your most exacting records to your nearest Bose dealer and . . .


 Place the BOSE 901's directly on top of any other speakers, regardless of their size or price, and make an A-B listening test with your records.

Place the BOSE 501's beside (with at least 2 feet clearance) any other speaker using woofers, tweeters and crossovers and perform the A-B listening test. (Don't ask the price of the 501 before the test).

Then just enjoy your records. When you finish you will know why we get much more satisfaction from our work than could ever be derived from profits alone.

We enjoy telling you about our continuing research in sound reproduction and the rave reviews of our products, but the research and the reviews are of only academic interest unless the speakers really are audibly superior. YOU are the ultimate judge, for you are the one who lives with the sound you choose.

# ....unless they're audibly superior to you, it's all academic



ELECTRONICS TODAY INTERNATIONAL - SEPTEMBER 1973





### PEOPLE FINDER

Personal paging service shortly to be introduced throughout Sydney and Melbourne area.

THE Australian Post Office is soon to provide city wide personal paging services.

The first two systems, covering Sydney and Melbourne, are scheduled to commence operation simultaneously on September 17th.

The paging unit supplied to subscribers is a small compact unit that fits snugly into a shirt or jacket pocket.

When the subscriber has to be paged, his secretary or receptionist simply dials a discrete seven digit code on the normal telephone.

The subscriber, carrying the receiver in his pocket will be alerted by his pager emitting a high pitched "beepbeep" tone which he can conveniently cancel. He then phones his office or base to receive the message.

The receiver makes allowance for the man who may be in a situation where he does not want to receive a "page", by providing a third position on an "ON-OFF" switch which allows a "page" to be stored until he wishes to check the receivers' memory.

The PMG has installed four powerful transmitters in and around the Melbourne metropolitan area and a further five in the Sydney area.

When a subscriber is "paged", the terminal equipment will simultaneously activate all transmitters in that city to provide near saturation of an area approximately 25-30 miles radius from the G.P.O.

Metropolitan radio paging is not new to Sydney or Melbourne. For about eight years, a company known as Telmar Pty. Ltd. operated a limited paging facility in both cities.

In the latter half of 1972, the Australian Post Office acquired the telephone network — connected Telmar radio paging system operated by Telmar Pty. Ltd. and its associated company, Farrell Medical Alarm Radio Service Pty. Ltd.

The Telmar system will continue to operate as an independent and parallel system to the new system, gradually phasing out as receivers become obsolete or leases expire.

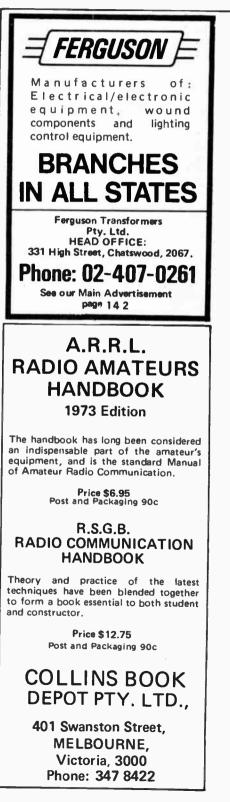
The APO has code named the new system "Telefinder". A contract for \$253,000 was placed with Motorola Communications Australasia last year for the supply of terminal equipment,



encoders and base transmitters for the system.

Reception is claimed to be excellent throughout the service area; the unit, say Motorola, will even work inside motor vehicles and steel framed buildings.

Full details of the service may be obtained from Motorola Communications (cnr. Grant and Clarke Sts., Sth. Melbourne, Vic., or 21 Cosgrove Rd., Enfield, NSW) or from the Australian Post Office Telecommunications Advisory Centres in each State.



# READER INFORMATION SERVICE AND ADVERTISERS' INDEX

For further information on Advertisers listed below complete the coupon/s stating information required including company and position held (if relevant). Cut out the coupon and post to:—

ELECTRONICS TODAY INTERNATIONAL, RYRIE HOUSE, 15 BOUNDARY STREET, RUSHCUTTERS BAY, SYONEY, 2011.

### ADVERTISERS' INDEX

Audio Engineers       155-         Auditec       58,7         Australian General Electric       58,7         Australian General Electric       11,18         Australian Musical Industries       2,7         Australian General Electric       11,18         B.S.R.       11,18         Bright Star Crystals       11,18         B.J.D. Electronics       11,18         Bleakley Gray       34         Collins Book Depot       34         Convoy TDK       34         Convoy TCK       34         Douglas Trading       12         Duratone HI-Fi       14         Edge Electric       142         Fierguon Transformers       142         Fierson Electronics       50         General Accessories       50         Gerald Myers       99	154 1602 1
Hagemeyer	
WilTer Electronics	141
	.28
Hy Q Electronics	168
IRH Components	.63
IRH Components	119
Jacoby Mitchell	121
John Carr	.17
Jervis 62, John Carr Kent Hi-Fi Kimberley Plastics 65, Lafayette Electronics 138, Leroya Industries McMurdo 75-94,139, Magna Tektronics 75-94,139, Magna Tektronics	111
Kitsets	129
Larayette Electronics	.15
McMurdo	.42
Magna Tektronics	143
Maurice Chapman	.49 160
Milversons HI-FI	7
Magna Tektronics Maurice Chapman Mike Electric Milversons Hi-Fi Par Am Parameters Philips Industries Piessey Ducon Protector Alarms Radio Parts Rose Music Scientific Electronics	146
Parameters	164
Philips Industries	130
Pre Pak	.71 135
Radio Parts	106 109
Rose Music	148
Radio Parts Rose Music Scientific Electronics Security Engineering Setrourd HI-Fi	147
Selsound HI-FI	.59 153
Seven Seas Electronics	144
Tecrico Electronics	.74
Teknis	.12
Timbre	.10
Security Engineering Selsound HI-FI Silvertone Electronics Seven Seas Electronics Sonab of Sweden Tecrico Electronics Tekthonic Australia Timbre TV Tuner United Trade Sales Victor and Manning	147 147
	163
W.C. Wedderspoon	148
Watkin Wynne Wayne Communications WHK Electronics	102
Zephyr Products	104
Four reply coupons are provided here for yo	
Four reply coupons are provided here for yo convenience. Please list only ONE advertiser a convenience.	1
ONE product on each coupon. If you required information on more than four individual product	,
convenience. Please list only ONE advertiser a ONE product on each coupon. If you requinformation on more than four individual product make as many copies of the coupons as you li (preferably typed)again using one coupon fo for each product	1
(preferably typed)-again using one coupon to for each product.	

	Send to:	ELECTRONICS TODAY INTERNATIONAL, Ryrie House, 15 Boundary Street, Rushcutters Bay, Sydney, 2011.	
	ADVERTISE	R	
	PRODUCT		
	NAME		
	ADDRESS		
		POSTCODE	
	COMPANY.		
	POSITION		9:73
	Send to:	ELECTRONICS TODAY INTERNATIONAL, Ryrie House, 15 Boundary Street, Rushcutters Bay, Sydney, 2011.	
		R	
	PRODUCT.		
	ADDRESS		
	AUURESS		
		POSTCODE	
	COMPANY.		
	POSITION		
			9:73
_	Sand to:	ELECTRONICS TODAY INTERNATIONAL	
	Send to:	ELECTRONICS TODAY INTERNATIONAL, Ryrie House, 15 Boundary Street, Rushcutters Bay, Sydney, 2011.	
	Send to:	Ryrie House, 15 Boundary Street, Rushcutters Bay, Sydney, 2011.	
		Ryrie House, 15 Boundary Street, Rushcutters Bay, Sydney, 2011. ER	
	ADVERTIS	Ryrie House, 15 Boundary Street, Rushcutters Bay, Sydney, 2011. ER	
	ADVERTISI PRODUCT	Ryrie House, 15 Boundary Street, Rushcutters Bay, Sydney, 2011. ER	
	ADVERTISE PRODUCT NAME	Ryrie House, 15 Boundary Street, Rushcutters Bay, Sydney, 2011. ER	
	ADVERTISE PRODUCT NAME ADDRESS	Ryrie House, 15 Boundary Street, Rushcutters Bay, Sydney, 2011. ER POSTCODE	
	ADVERTISE PRODUCT NAME ADDRESS COMPANY	Ryrie House, 15 Boundary Street, Rushcutters Bay, Sydney, 2011. ER POSTCODE	
	ADVERTISE PRODUCT NAME ADDRESS COMPANY	Ryrie House, 15 Boundary Street, Rushcutters Bay, Sydney, 2011. ER POSTCODE	
	ADVERTISE PRODUCT NAME ADDRESS COMPANY POSITION Send to:	Ryrie House, 15 Boundary Street, Rushcutters Bay, Sydney, 2011. ER POSTCODE ELECTRONICS TODAY INTERNATIONAL, Ryrie House, 15 Boundary Street, Rushcutters	
	ADVERTISE PRODUCT NAME ADDRESS COMPANY POSITION Send to:	Ryrie House, 15 Boundary Street, Rushcutters Bay, Sydney, 2011. ER POSTCODE ELECTRONICS TODAY INTERNATIONAL, Ryrie House, 15 Boundary Street, Rushcutters Bay, Sydney, 2011.	9:73
	ADVERTISE PRODUCT NAME ADDRESS COMPANY POSITION Send to:	Ryrie House, 15 Boundary Street, Rushcutters Bay, Sydney, 2011. ER POSTCODE ELECTRONICS TODAY INTERNATIONAL, Ryrie House, 15 Boundary Street, Rushcutters Bay, Sydney, 2011. ER	9:73
	ADVERTISE PRODUCT NAME ADDRESS COMPANY POSITION Send to: ADVERTISE PRODUCT NAME	Ryrie House, 15 Boundary Street, Rushcutters Bay, Sydney, 2011. ER POSTCODE ELECTRONICS TODAY INTERNATIONAL, Ryrie House, 15 Boundary Street, Rushcutters Bay, Sydney, 2011. ER	9:73
	ADVERTISE PRODUCT NAME ADDRESS COMPANY POSITION Send to: ADVERTISE PRODUCT NAME	Ryrie House, 15 Boundary Street, Rushcutters Bay, Sydney, 2011. ER POSTCODE ELECTRONICS TODAY INTERNATIONAL, Ryrie House, 15 Boundary Street, Rushcutters Bay, Sydney, 2011. ER	9:73
	ADVERTISE PRODUCT NAME ADDRESS COMPANY POSITION Send to: ADVERTISE PRODUCT NAME ADDRESS	Ryrie House, 15 Boundary Street, Rushcutters Bay, Sydney, 2011. ER POSTCODE ELECTRONICS TODAY INTERNATIONAL, Ryrie House, 15 Boundary Street, Rushcutters Bay, Sydney, 2011. ER	9:73
	ADVERTISE PRODUCT NAME ADDRESS COMPANY POSITION Send to: ADVERTISE PRODUCT NAME ADDRESS	Ryrie House, 15 Boundary Street, Rushcutters Bay, Sydney, 2011. ER POSTCODE ELECTRONICS TODAY INTERNATIONAL, Ryrie House, 15 Boundary Street, Rushcutters Bay, Sydney, 2011. ER POSTCODE	9:73
	ADVERTISE PRODUCT NAME ADDRESS COMPANY POSITION Send to: ADVERTISE PRODUCT NAME ADDRESS	Ryrie House, 15 Boundary Street, Rushcutters Bay, Sydney, 2011. ER POSTCODE ELECTRONICS TODAY INTERNATIONAL, Ryrie House, 15 Boundary Street, Rushcutters Bay, Sydney, 2011. ER	9:73



Make musicnot noise

> You may not realise it, but until now, even the best tape decks allowed a degree of noise during recording and playback. This may have been all right for conventional tapes, since they were far from perfect But with the recent introduction of the low noise/high output tapes it's no longer permissible.

Which brings us to a new generation of decks by TEAC. And TEAC calls them Superior Sound/Low Nois∋ decks: decks designed to get the most put of the low noise tapes as well as the conventional types.

Five of these new generation decks are described here. If you'd like to know more, write to us and  $w \ni$ 'll send you further information (catalogue, dealer list and price list) on the unit(s) that interests you.





Sterec Tape Deck Model A-3300 • Reel size 7" • Tape speed 3¼ ips and 7½ ips • Triple motor mechanism • Wow and flutter .06% at 7½ ips • F/R 25 to 24,000 Hz • S/N Ratio 55dB



Automatic Reverse Stereo Tape Deck Model A-1250 3 heads-4-head function  $\bullet$  Reel size 7"  $\bullet$  Tape speed 3<sup>3</sup>/<sub>4</sub> ips and 7<sup>1</sup>/<sub>2</sub> ips  $\bullet$  Triple motor mechanism  $\bullet$  Wow and flutter .08% at 7<sup>1</sup>/<sub>2</sub> ips  $\bullet$  F/R 30 to 22,000 Hz at 7<sup>1</sup>/<sub>2</sub> ips  $\bullet$  S/N Ratio 55dB Bi-directional record and playback tape deck Model A-4070 ● 4 Ferrite heads (6 head function) ● Reel size 7" ● Tape speed 3¾ ips and 7½ ips ● Triple motor mechanism ● Wow and flutter .06% at 7½ ips ● F/R 25 to 24,000 Hz at 7½ ips ● S/N ratio 58dB



### Stereo Tape Deck Model A-1230

Model A-1230 ● 3 heads-4-head function ● Reel size 7" ● Tape speed 3¾ ips and 7½ ips ● Triple motor mechanism ● Wow and flutter .08% at 7½ ips ● F/R 30 to 22,000 Hz at 7½ ips ● S/N Ratio 55dB



Combination Head Stereo Tape Deck Model A-1030 ● Reel size 7″ ● Tape speed 3¾ ips and 7½ ips ● One motor mechanism ● Wow and flutter .08% at 7½ ips ● F/R 30 to 22,000 Hz at 7½ ips ● S/N Ratio 55dB ● Auto. Shut-off

Australian Distributors: Australian Musical Irdustries P/L; 155 Gladstone St., Sth Melbourne Vic; 3205. Ph 69-5888 — 619 Pacific H'way, St. Leonards, NSW 2065. PH 439-6966; Oceanic Distributors: New Zealand: Direct Imports (NZ) Ltd., 590W Southampton St., Hastings. Ph 89-184. Fiji: D. Jeevan & Sons, 87 Cumming St., (G.P.O. Box 148), Suva. Ph 22710. New Guinea: Paul Mow & Co., Box 449, Lae. Ph 2553.

# INSTROL HI-FI now also in MELBOURNE

Now the widest range of Hi-Fi from two superb Instrol showrooms, one in Sydney, and now in Melbourne Each Instrol Centre has over 2,500 sq.ft. of ground floor hi-fi display.

# CHECK THESE FEATURES



Only Instrol has the JBL Paragon. Now you can hear the Paragon in Melbourne. Also a complete range of professional reel-to-reel tape decks at low, low prices.



Instrol is famous for its audio furniture. Over 20 designs to choose from. Also available in ready-to-assemble kits. See the furniture display in both Instrol stores.



Amplifiers, turntables, cassette decks. Instrol have over 50 different models on demonstration at any one time. Call at either Sydney or Melbourne for a true choice.



The widest range of speakers, not an idle boast but a fact in both Sydney and Melbourne. Instrol have over 30 pairs of speakers on their main comparitor.



PLUS a second section of each showroom, where another large range of speakers can be heard. And prices ... Instrol's bulk buying means the lowest prices.



Only Instrol have a special headphone comparison bar where you can compare all the leading brands of headphones. Available at both Melbourne and Sydney.

# **INSTROL HI-FI CENTRE**

91a YORK ST., SYDNEY (between Market and King Sts) (opposite Rank Xerox) Phone: 29.4258 375 LONSDALE ST., MELBOURNE (near Elizabeth St) (opposite Cobb & Co. Car Park) Phone: 67.5831