

Registered for posting as a publication - Category C

-10+50%)

\$**1-25**\* NZ \$1.50

### **• ADD-ON FM TUNER**

PHASING SSB
 LIQUID CRYSTALS
 ULTRASONIC SWITCH

# Turning the tables on turntables.

Spend some time inspecting the JVC turntable range. We doubt that anyone else has taken the amount of trouble to give you the faultless reproduction and durability that's built into every one of our models. The JVC automatic direct-drive turntable featured (JL-F45S) has a repeat knob for continuous or

selected replays of discs (up to 6 times), and our DC direct-drive motor is far superior to AC servo-motors, and gives faultless high fidelity results every time. Wow and flutter is reduced even further to less than 0.03% WRMS. The concentricity and other critical factors of the 12'' die-cast platter have been carefully determined for best results. On all JVC turntables, the unique Tracing Hold tonearm system is another feature which means less record wear and less tracing error for you; it does this by lowering the centre of gravity of the tonearm counterweight assembly to a point below its pivot, providing ideal balance.

> The introduction of a new gimbal support has been added to provide more precision, stability, sensitivity and durability. Whereas other gimbal systems may look like ours, most cannot supply the perfect JVC balance in horizontal and vertical planes. Belt-driven turntables also available: JL-F35 (fully automatic) JL-A15 (semi-automatic).

JL-F455

the right choice

#### AUSTRALIAN OWNED AND PRODUCED

SEPTEMBER 1977 Vol.7 No.9

CECTONICS LOCAL

Editorial: Publisher:

Les Bell

Collyn Rivers



Cover: Our new computer power supply design is ideal for powering the Morrow front panel discussed last month. Cover photograph by George Hofsteters.



A Modern Magazines Publication \* Recommended retail price only.

### PROJECTS

ADD-ON FM TUNER	
ACCENTUATED-BEAT METRONOME	
COMPUTER POWER SUPPLY	
ULTRASONIC SWITCH	

FEATURES

LIQUID CRYSTAL DISPLAYS	15
CONSUMER ELECTRONICS SHOW REPORT	21
What was what at the Hilton, Sydney. MET. RESEARCH BUOYS Just driftin' along	46
USING SCOTCHCAL.	52
SSB PHASING RIGS	59
VARICAPS FOR AM They're not just for VHF FM, you know!	88
PRINTOUT LOOKS AT S100	95
THE HEATHKIT COMPUTERS	00
HOW CB SYNTHESIZERS WORK	05

# NEWS & INFORMATION

News Digest	CB News
Sound News	Please Explain 115
Kits for ETI Projects	MiniMart 119
Data Sheet	Ideas for Experimenters 121
Program Coding Form82	Reader Services
Printout News	

# WHY TAKE RISKS ? **Buy from DICK SM**

S UNITS

POWER T



Who is Dick Smith? He's Australia's CB expert! He's been selling CB longe than most of the 'backvarders' put together. He started a highly successful car radio business 8 years ago, which was the foundation of the famous electronics business which bears his name. He's sold more CB than anyone else and really is a name you can trust when you buy your CB radio!!!

Dick backs all his sets with service & spare parts.

> We also stock a full range of MIDLAND CB rigs.

This set is fully licensable- you can obtain your license **RIGHT NOW from** the P&T Dept.

SOUFICH

RF GAIN - VOLUME

FINE TUNE

#### Of the 10 SSB CB

156 cm

**SUPER** POWER PUSHER .

transceivers reviewed in "CB Australia" magazine, June '77, only two stood out. Here's what the reviewer, Roger Harrison, said about the Hy-Gain V ... "..... outstanding in functional design & operation ..... the controls had the best feel of all the units..... good, clear sound.... handbook is very criticism on this unit! Cat. D-1704..... .....\$279.50

SECOND GENERATION HELICALS: Everyone knows the original isn't always the best ... The right time to buy is when the second version is out - time for all the bugs to have been ironed out! Our D-4076 helical has all the bugs ironed out. You'll go a long way to get a better one. Super power pusher! Cat D-4076 ..... \$29.00 TOP LOADED – they work as effectively as they look: FANTASTIC! Ask an expert - he'll tell you how efficient top loading is. And they look good, too white f'glass with stainless steel matching stub. The ideal antenna for all mobiles.

Cat. D-4452 . \$29.50 .. .. .. .. .. .. ALSO AVAILABLE IN TWIN TRUCKERS VERSION - complete with mirror mount & co-phase harness. Cat D-4454 only \$49.50

### **DICK SMITH ELECTRONICS** GROUP

**VISIT YOUR NEAREST STORE:** SYDNEY - 125 York St, Ph. 29 1126  $\begin{array}{l} {\sf BANKSTOWN-361\ Hume\ Hwy.\ Ph.\ 709\ 6600}\\ {\sf GORE\ HILL-162\ Pacific\ Hwy.\ Ph.\ 439\ 5311} \end{array}$ MELBOURNE - 656 Bridge Rd, Richmond. Ph. 42 1614 BRISBANE - 166 Logan Rd, Buranda. Ph. 391 6233 MAIL ORDERS: P.O. Box 747. Crows Nest, N.S.W. 2065.



This unit was

DICK'S PRICE ONL

selling for

WE HAVE DEALÈRS ACROSS AUSTRALIA. PHONE YOUR NEAREST STORE FOR THE DEALER CLOSEST TO YOU. POS ES

STAGE/PACKING	CHARG
ORDER VALUE	CHARG
\$5 - \$9.99	\$1.00
\$10 - \$24.99	\$2.00
\$25 - \$49.99	\$3.00
\$50 - \$99.99	\$4.00
100 or more	\$5.50

AND NOW OUR NEW STORE AT PARRAMATTA: 30 GROSE ST - Ph. 683-1133



#### **Dashboard Technology**

As microprocessors find their way under the bonnets of cars, research is progressing on other mobile applications for the beasties. General Motors are working on an LCD instrument panel which they have installed in a test car, and are hoping to take advantage of two features of LCD and CMOS technology: low power consumption and the small amount of space occupied by these displays.

Meanwhile, back at the Federal Screw Works, their Vocal Interface Division are working on a talking dashboard. This gizmo is designed to provide up to 27 different warnings to the driver, such as 'Low petrol', or 'Low oil pressure'.

This sounds great in principle, but we're inclined to view it as the thin end of a horrible wedge. I mean, before long these things will be smart enough to drive the car, and if they're not given the opportunity, it's almost certain they'll start to *nag*.

#### **18-channel Progress**

Dick Smith has released details of what is claimed to be the first CB radio designed to meet the Post and Telegraph Specification. The Midland 77A-857 is an AM, 18 channel rig with delta tune, noise limiter and PA facilities as standard. It will sell for \$139.50, subject to changes in Duty and Sales Tax rates.

But Dicky's pride and joy is obviously the new range of CB's which bear his own brand name. These are specifically designed to meet Australian Specification RB249, and their names have been chosen to represent rigs with 'real sting'.

The 'Bumble Bee' is an economy 18 channel AM set, with the minimum of necessary controls and facilities. It also features a PA facility, and will sell for \$119.

The 'Wasp' is also an 18 channel AM rig, but has better facilities and, presumably, performance. The channel

#### **Bipolar 8080A**

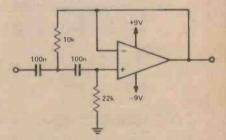
Signetics (of 2650 fame) are cutting themselves in for a slice of the 8080 action by marketing an Emulator kit which uses Schottky bipolar bit-slice MPU's to produce an 8080A that runs an average of five times faster than the readout is an LED digital type, and the set has a separate RF gain control, plus delta tune and a noise blanker/limiter. The Wasp will sell for \$169.

For SSB users, the 'Hornet' is claimed to be the first Australian AM/SSB set. This rig has a lot of advanced features, including LED channel indication, noise blanker, noise limiter, and a DX/local switch. Of course, it is an 18 channel set, and will sell for \$299.50. This rig looks like being a winner for Dick. Finally, the 'Scorpion' AM/SSB

Finally, the 'Scorpion' AM/SSB base station completes the line-up. This has a full complement of features including all the usual things plus built-in SWR meter and jack for off-air recording as well as digital readout. The rig will also operate from 12 V for mobile use and will sell for \$349.50. Further details from your nearest Dick Smith store or dealer.

MOS part. The US\$299 kit provides a PCB and all components necessary to run 8080 software and a manual which explains how you can use spare microinstruction locations to expand the instruction set. electronics today

Are you between 18 - 22?Can you interpret this circuit – and tell us how you think it relates to this advertisement?



We're seeking a young electronics enthusiast to take an active part in producing Electronics Today International. The main (and essential) qualifications are high intelligence plus a deep interest and knowledge of electronics, both practical and technical. You must also be able to write clear concise English.

Prospects for the right person are tremendous – our current editors in Britain, Canada and Australia are all under 25 – one is only just 22! Of course they're good.

Applications please to

The Publisher, Electronics Today International, 15 Boundary Street, Rushcutters Bay, NSW, 2011.

of aerial equipment in Sydney.	I.Q, Lab Gear, Kingray, Matchmaster. Largest Television range Phone 411-2989
TELEVISION AERIALS, DISTRIBUTION WHOLESALE, TRADE AND RETAIL SUP	AMPLIFIERS, EQUIPMENT AND ACCESSORIES
WHOLESALE, TRADE AND RETAIL SUP         NEW FROM ECRAFT A range of Medium & High gain R.F. DIS- TRIBUTION Amplifiers, suitable for all TV & FM radio transmissions within the VHF & UHF Bands 1 to V.         APPLICATION Suitable for small home unit, showroom or house- hold type installations. D16 & D25 amplifiers have good signal to noise ratio. As such this makes them suitable as a booster in semi- tringe or fringe areas.         175 D16 16 dB 545.90 1.75 D25 25 dB gain 553.55         All type coaxial cables in stock from 30c per yd. 50 ohm75 ohm. HILLS         AMTENNAS         CH's         CH's         Auitype coaxial cables in stock from 30c per yd. 50 ohm75 ohm. HILLS         AMTENNAS         CH's         Auitype coaxial cables in stock from 30c per yd. 50 ohm75 ohm. HILLS         Auitype coaxial cables in stock from 30c per yd. 50 ohm75 ohm. HILLS         Auitype coaxial cables in stock from 30c per yd. 50 ohm75 ohm. HILLS         Auitype coaxial cables in stock from 30c per yd. 50 ohm75 ohm. HILLS         Auitype coaxial cables in stock from 30c per yd. 50 ohm75 ohm. HILLS         Auiti 44.36         Auiti 44.36         Auiti 44.36         Auiti 44.36          Multi 41.70	<text></text>
TOO FM 8 EL         300 ohm         19.68200         FM2EL           300 ohm         8.31           MATCHMASTER FM ANTENNAS           FMG         300 ohm         11.95FMG/2         300           ohm         .11.95FMG/2         300         300           ohm         .11.95FMG/2         300         300           ohm         .11.95FMG/2         300         300           ohm         .11.95FMG/2         300         300	o Dimensions: 11/2" H x 51/8" W x 8" D. o Power Output: Factory adjusted to 4 watts legal maximum. o Modulation: 100 percent, o Sensitivity: Less than 1.0u/ for 10 dB (S1/eN)/N o Selectivity dB:6 dB at 4 kHz, 40 dB at 20 kHz o Image Rejection: 30 dB o If Rejection: 80 dB o Audio Output: 2.5 watts into 8 ohms.
ALL TYPES OF HARDWARE IN STOCK Wall Brackets, Chimney Mounts, J. Brackets, Guy Rings & Guy Wire. Masts from 8ft to 50ft ETC.	ASIC. 5ft Fibreglass vertical helical whip aerial with base (Guard Mount) complete with 12ft cable & plug \$26.73. .5ft Helical home base aerial for mast mounting \$33.00. CB2600 Gutter Clamp aerial complete with lead & plug \$20.70.

### **CASHMORE'S FABULOUS "SOUNDOUT" DISCOTHEQUE** PACKAGE DEAL OFFER UNTIL DECEMBER 1977

#### Soundout equipment used by

- Donnie Sutherland Stagalee (Lidcombe Dancers)
- Bardwell Park RSL
- Penrith Leagues Club
- Castle Hill RSL
- Bombaderry RSL Nowra
- 2ST Radio (Nowra)
- Mariners Lodge
- Jolly Frog Windsor
- Monterey Hotel Mosman
- D.B. Disco
- Wauchope Country Club
- Pennant Hills Bowling Club
  Eltoro's (Orange)
- Liverpool Hotel
- Cronulla Hotel
- Launceston
- Townsville (ABC)

and so many more all over Australia



6 Channel MXR with or without 200 watt power amp.

#### NORMALLY \$1960 **SPECIAL COST \$1790**

 Package includes Series III mono (170 watt) inbuilt Amp. 2 DL6 cabinets, vinyl covered with 2 x 12" full range speakers, ported cabinet

- Special Boom arm clips onto back of disco
- Microphone
- Headsets



**NEW FROM SOUNDOUT. 200** watts per channel stereo switchable to 400 watts mono

CASHMORE SOUND SYSTEMS PTY LTD — SUPPLIERS — RETAILERS — IMPORTERS — INSTALLERS — HIRERS OF QUALITY SOUND — DISCOTHEQUE LIGHTING — EFFECTS LIGHTING — TO CLUBS — HOTELS — SCHOOLS — DISCOTHEQUES — FOR BROCHURES OF OUR CONCERT SOUND — LIGHTING RIGS PLEASE CONTACT OUR OFFICE — FOR DEMONSTRATIONS VISIT OUR SHOWROOM AT 149-151 GEORGES RIVER ROAD, CROYDON PARK, SYDNEY. WE HAVE A FEW OF OUR DISCOTHEQUE PACKAGE DEALS USED FOR HIRING. FULLY GUARANTEED — FOR SALE AT \$1400 798-6782— 798-5647

TRANSISTORS           BC547         .25           BC548         .25           BC549         .27	TGS 202 gas sensor \$7.50Data SheetsTGS 308 gas sensor \$7.50available	TOKUMI HEADPHONES TE 1025 Volume control stereo mono selector
BC557         .33           BC558         .33           BC559         .30           BD137         .95           BD138         .95	AUDIO LEADS HD19P 5 pin din plug 5 pin din plug 3,15 HD20P 5 pin din plug 5 pin din jack 3,35 HD22P 5 pin din plug 4 RCA plug 3,85	switch. Frequency response 20-16000Hz. Matching impedance 4-16 ohms Price \$17.85
BD140         .95           MPF102         .60           2N5457         .60           2N5458         .60           2N5459         .60           2N5458         .65	HD29P 5 pin din plug2 mini plug2.30HD28P 5 pin din plug2 RCA plug2.30HD47M 5 pin din plug1 mini plug1.80HD47 5 pin din plug1 RCA plug1.80HK6 2 RCA plugs2 RCA plugs2.03HS30001 shielded mini plug each end1.28	TE2025 Volume control only. Frequency response 20-2000Hz. Matching impedance 4-16 ohms. Price \$30.90
RESISTORS <sup>1</sup> / <sub>4</sub> watt 1 ohm to 10 megohm 5c each <sup>1</sup> / <sub>4</sub> watt	HS41061 shielded mini plug std. phone Jack HS40081 shielded mini plug RCA plug HS 30031 shielded mini plug 2 alligator clips HS40001 shielded RCA plug each end HH102 6 metre coiled stereo phone plug stereo	Price \$30.90 TE8750 Volume control stereo mono selection switch. Frequency response
1 ohm to 10 megohm 5c each 1 watt	HC41021 6 metre coiled phone plug phone jack 3.58	20-20000Hz. Matching impedence 4-16 ohms Price \$25.15.
8c each 1 watt	60 LN cassettes Hitachi2.2590 LN cassettes Hitachi2.7590 UD cassettes Hitachi3.5090 UDR cassettes Hitachi4.25	POSTAGE AND PACKING           ORDER VALUE         CHARGE           \$5-\$9.99         \$1.00           \$10-\$24.99         \$2.00           \$25-\$49.99         \$3.00
	BC547 .25 BC548 .25 BC549 .27 BC557 .33 BC558 .33 BC559 .30 BD137 .95 BD138 .95 BD139 .95 BD140 .95 MPF102 .60 2N5457 .60 2N5457 .60 2N5458 .60 2N5458 .60 2N5458 .65 <b>RESISTORS</b> ¼ watt 1 ohm to 10 megohm 5c each 1 watt 1 ohm to 10 megohm 8c each	BC547.25IGS 202 gas sensor \$7.50Data SheetsBC548.25TGS 308 gas sensor \$7.50availableBC557.33AUDIO LEADSBC559.30HD19P 5 pin din plug5 pin dinplug3.15BD137.95HD20P 5 pin din plug4 RCA plug3.85BD138.96HD22P 5 pin din plug4 RCA plug3.85BD139.95HD22P 5 pin din plug4 RCA plug3.85BD140.95HD22P 5 pin din plug2 mini plug2.30MPF102.60HD28P 5 pin din plug1 mini plug1 mini plug2N5457.60HD47M 5 pin din plug1 mini plug1.802N5459.60HD47M 5 pin din plug2 RCA plug2.032N5485.65HS30001 shielded mini plug sech end1.28Ns vatt1 ohm to 10 megohmHS40081 shielded mini plug ach end1.281 watt1 ohm to 10 megohmSc each60 LN cassettes Hitachi2.251 watt90 LN cassettes Hitachi2.751.2 ohm to 10'megohm60 LN cassettes Hitachi2.7590 UD cassettes Hitachi3.50



**MODE ELECTRONICS CO** 

MAIL ORDERS P.O. BOX 365, MASCOT 2020

44 TREVELYAN ST. BOTANY 2019 666 6324

# **MULTIDIGIT DISPLAYS/COUNTERS**

#### **COUNTER KITS**

USING NATIONAL CMOS 4 DIGIT/DECADE COUNTER-DRIVER, Multiplexed output. End stackable to infinity in 4 digit groups, with carry out, reset zero, latch. All on single modular board interfacing directly at right angles to bottom of display, giving single unit 4 digit counter for + 5 Volt supply with choice of .3" or .5" displays. Max input frequency 2MHZ and TTL compatable.—Would need another page to explain so if in doubt send SAE for Data/description.

#### CK10;

74C926-Straight 4 decade with carry out.

#### CK20;

74C927—Second most significant digit + 6, i.e. 10HZ in gives count to 9 minutes 59.9 seconds. Team with CK10 for 99,999 minutes 59.9 seconds or 9 minutes 59.99999 seconds.

Techniparts 10HZ Crystal time base to suit \$8.00.

#### PRICES;

CK10 and CK20 counter module kits complete; with NSB 3881 Display \$22.00; with NSB 5881 Display \$23.00.



LED DISPLAYS All displays end stackable.

	1		
4 DIGIT MULTIPLEXED COMMON CATHODE	NSB3881 NSB5881 NSB7881	.3" .5" .7"	\$8.00 \$9.00 \$10.50
2 DIGIT MULTIPLEXED COMMON CATHODE	NSB381 NSB581 NSB781	.3" .5" .7"	\$4.00 \$4.50 \$5.25
2 DIGIT COMMON CATHODE DIRECT DRIVE	NSB583 NSB783	.5" .7"	\$4.50 \$5.25

Data supplied with each purchase.

ALL PRICES INCLUDE POSTAGE

> ARTS Woolworths Arcade, 95 Latrobe Terrace, PADDINGTON. 4064 P.O. Box 118, PADDINGTON. 4064 Ph: Brisbane (07) 36 1474 Trading Hours (8.30am – 5.00pm Mon. - Fri., 8.00am – 11.15am Sat.)

ECHNI

#### **ELECTRONICS TODAY INTERNATIONAL – SEPTEMBER 1977**

DELSOUND BRISBANE 1 Wickham Terrace, Brisbane. 229-6155 Also 35 Logan Road, Woollongabba Queensland Distributors for Swann Electronics (ex Murdo)						
SPECIALS	SOUTH WEST TECHNICAL	AUDITEC Pre-assembled and Guaranteed Mod- ules Using Only High Quality Comp.				
ELECTRONIC CLOCK KIT 4 x 28 cm. L.E.D. DISPLAY. Hrs. Mins. Secs. Date Month a.m./p.m. Indication 240 V.A.C. Free Stand- ing or Flush Mount \$55.00 (case and instructions inc.)	KEYBOARD and ENCODER KIT Full 56 Key Compliment Full ASC 11 and Auto Re- peat \$88.00 inc. Instructions	POWER AMPLIFIER BOARDS 001 55 Watts RMS 4/ohms \$23.00.018 60 Watts RMS 4/ohms \$23.00. 35 Watts RMS 4/ohms .1 percent T.H.D. \$38.00.009 120 Watts RMS 4/ohms.70 Watts RMS 8/ohms .1 percent T.H.D. \$61.00.027 250 Watts RMS 8/ohms .2 percent T.H.D. \$114.00.033 VERY HIGH OUALITY 100 Watts RMS 4/ohms.70 Watts RMS 8/ohms. Intermodulation Distortion .01 per- cent \$75.50. Total Harmonic Distortion .005 percent. \$75.50.				
ATTRACTIVE 240V NEON INDICATORS Green and Amber Assorted Pack 10 for \$3,00 or 0,36c ea.	ALSO AVAILABLE 4 K Mem MP — 68 Cassette INterface C.T. 1029 Terminal Memory Boards Connectors 8 K Mem Boards Only Complete 4 K Boards Complete 8 K Boards	All Auditec power amps require 1 voit RMS input for full rated output and are short and open circuit protected. <b>PREAMPS</b> 1-015 Hi Z or Lo Z Mic., Guitar, Music or Programme Inputs. 25 m V or IV RMS Output Volume, Bass and Treble ± 15 dB. Controls on Board. S16.00.				
16 WAY MCMURDO MULTIPOL Plug and Socket \$1.39 pair ILLUMINATED 12 V TOGGLE 10 AMP SWITCH S.P.S.T. Red, Green, Blue or Amber \$1.40 ea.	MICROPHONE Incredible Shotgun Microphone, Excellent Specifi- cations and Sound. EMU 4545 Electret Cardiod Mic- rophone with Tone Switch and 3 m Lead with EM 70 Shotgun Head and Windshield \$113.00 inclusive Also AKG and UNISOUND Microphones in Stock	2-015 2 x 1-015 On One Board Side By Side \$31.50 029 015 With No Tone Controls \$11.00 025 Magnetic Cart Preamp (Stereo) High Overload 2 mV Input 25 m V or IV RMS Output RIAA ±1 dB \$20.50 1-036 Stereo Preampiliter. Performance Matches That of 033 Complete Assembly with Controls and Switches Wired with Mag., Tape In/out, Volume, Bass, Trable, Balance, Selector, Mode and Loud- ness. \$89.00 016 12 Channel Mixer Module 12 x 25 mV Input 1 x IV RMS Output \$11.00				
ISOSTAT SWITCH BANK Push On Push Off Inc. 2 x 6 c/o and 1 x A.C. Mains Switch \$3.20 ea.	MAIL ORDERS AND ENQUIRIES WELCOME All Prices plus P/P 15 percent to \$25 10 per- cent over. Prices and Stocks as at 1/8/77	1022 Bass and Treble ± 15 dB Control for Mixer Module \$11,50 ALL PREAMPS CAN BE POWERED DIRECT FROM SUPPLIES TO AUDITEC POWER AMPS. (035 Regu- lated Supply Recommended for 1-036).				
S19.50 ea.	WIDE RANGE OF RIGS AND ACCESSORIES	027				

### THE K-07 IS DESIGNED FOR LISTENING TO ....NOT FOR MEASURING

### And if that sounds a little odd, then ask yourself how many amplifier tests you have seen where a really exhaustive listening test has been carried out.

When the K-07 is connected to top quality pickup cartridges and loudspeakers, it stands on its own for its ability to reproduce faithfully difficult items, especially organs, choirs and complex orchestral passages — in fact, any material which contains a mixture of transients with fine details superimposed.

We have achieved this result by substantially eliminating transient intermodulation distortion, a brief explanation of which is as follows:

This type of distortion occurs when an amplifier is called on to reproduce wave forms that exceed the internal response time of the amplifier. In most designs, the response of the input stage is faster than that of the final stage. The input stage may then respond to the transient and, in the interval, before the output stage catches up, feedback is effectively removed and full open loop gain applies to the input signal. The input stage then overloads fully to the supply voltage or saturation current, and when the output stage caught up, which may be only a few microseconds, the amplifier recovers in a time which is dependent on all of the internal time-constants. This may take as long as

or contact us direct for your nearest stockist.

COMPLETE MODULAR AMPLIFIER KIT

several milliseconds in a very bad case. During this settling time, all the information contained in the transient wave form which lasted for that length of time has been irrevocably lost. Thus, an amplifier which appears to give quite good performance in most respects may, in fact, be robbing the listener of much of the fine detail which was in the original recording, the lack of which may be biamed on the recording itself quite unjustifiably. Transient Intermodulation distortion can also cause a splitting or harsh sound from an amplifier as well as fatiguing effect, all of which are commonly blamed on "hard to listen tor" loudspeakers which may, in fact, be biameless. Unfortunately, the trend in amplifier disjn. In recent years has been towards the

Unfortunately, the trend in amplifier design in recent years has been towards the achivement of very good stallc measurement flgures, often at the expense of the dynamic performance of the amplifier. To design an amplifier in this way is not an engineering decision, but an economic one because people compare the published figures when deciding which amplifier they will buy.

We are confident that the more thorough the listening test applied, the more noticeable will be the difference between the K-07 and its competition amplifiers.

#### Now available fully assembled, wired & tested

Available from SYDNEY: Auditec Australia Pty Ltd. 48-4116. Bendaro Pty. Ltd. 85-2126. MELBOURNE: Zephyr Products 568-2922. ADELAIDE: Neil Muller Pty Ltd. 74-1162. BRISBANE: Delsound Pty Ltd. 229-6155. CANBERRA: Musique Boutique 82-2552. SURFERS PARADISE: Beno's Musical Supplies 38-1568. BUNDABERA: Bundaberg HI-FI 71-3176. PERTM: Willis Trading Co. Pty Ltd. 21-7609.

#### News Digest

#### **Those TI Calcs**

We've gleaned a little more information on those Texas Instruments Programmable 58 and 59 calculators. They appear to have identical features, except that the 58 provides only 480 steps of RAM program memory compared to the 59's 960; and the 59 has a card reader which the 58 does not.

The key feature of the new machines is a 5,000-step plug-in ROM, called by TI 'Solid-State Software' and the machines are supplied with a 'Master Library Module'. The ROM and RAM are evidently addressed similarly, as programs in ROM can call the user's RAM programs as subroutines, or vice versa; and programs can be loaded into RAM from ROM for modification. In the case of the 59, programs and data can also be loaded into RAM from a magnetic card.

When switched on, the 59 has 480 program steps and 60 memories; however program steps can be swapped for memories at the rate of 80 steps for 10 memories, or memories can be swapped for program steps. So one can have 800 steps and 20 memories, or 240 steps and 60 memories, or other combinations. The 58 has 240 steps and 30 memories on switch-on.

Both have 10 index registers, and can use all memories for indirect addressing. Six levels of subroutines are possible, and TI's Algebraic Operating System allows 8 pending operations with 9 sets of parentheses. There are 10 flags, 10 user-definable keys and 72 possible labels.

When combined with the PC100A printer, both calculators can list programs, print results, print headings for programs and prompt the user. You can even plot graphs or curves automatically.

Needless to say, the keyboards on both these little beauties is pretty crowded (45 keys, all but 3 with multiple shifts). Plug-in 'Solid State Software Modules' are available for various fields, though electrical engineering doesn't seem to be one of them. We don't have Australian prices yet, but in the US the 58 sells for \$124.95 (\$99.95 discount) and the 59 sells for \$299.95 (\$249.95 discount).

FCC in US Looks at Other Bands

The US Federal Communications Commission's Office of Plans and Policy some months ago released a report on 'Spectrum Alternatives of Personal Radio Service' prepared by the Personal Radio Planning Group (i.e. CB). The Four for a \$1!!

DickSmith has arranged for ETI readers to purchase 741s at the truly bargain price of four for \$1. Dick has reserved 10,000 ICs for this offer—they're obtainable at the special low price until the end of October — unless he sells out first.

The price is way below what most dealers buy them for! So there's a limit of four 741s per person. There's just one condition — you must show this page to Dick Smith's staff when you claim your ICs. Your nearest Dick Smith company store:

Sydney - 125 York St, Ph 29 1126 Bankstown - 361 Hume Highway, Ph 709 6600 Gore Hill - 162 Pacific Highway, Ph 439 5311 Melbourne - 656 Bridge Rd, Richmond. Ph 421 614 Brisbane - 166 Logan Rd, Buranda. Ph 391 6233

report altogether considers seventeen (17!) alternative bands between 25 MHz and 1000 MHz for expansion of the CB service in the United States.

The Group selected seven possible segments on the basis of relocation cost, user loading and TVI potential:

26.95 MHz -	- 26.96 MHz
27.54 MHz -	- 28.00 MHz
29.80 MHz -	- 29.89 MHz
29.91 MHz -	- 30.00 MHz

222	MHz	-	224	MHz
894	MHz		902	MHz
928	MHz		947	MHz.
0			1.1	

Current problems with their Class D allocation seems to rule out expansion in the HF region to 39 MHz. Some commercial interests strongly favour 22 MHz, along with sections of the CB camp, but it is also strongly opposed by the powerful National Association of Broadcasters (NAB) and the ARRL of course. Other commercial interests favour 900 MHz, as do the amateurs it seems.

It is going to be interesting to see just where, if at all, the American CB service obtains further spectrum for expansion.

For Things That Go Thump in the Night The Security Systems Group of GTE Sylvania has developed a way of turning an ordinary chain-link fence into a microphone sensitive enough to 'listen' for intruders, so that operators can tell what is happening. The Fence Protection System is based on a patented transducer cable that is clipped to the fence, and can locate the disturbance and indicate this on a display. It can also discriminate and ignore 'interference' from rain, wind, or tree branches.

# Sansui Stereo Integrated Amplifier: The Super Power Package.

From Sansui, the Stereo Integrated Amplifier AU20000, a super power package that pushes out 170 watts per channel. We call it integrated because it is a combination of the Definition BA-3000 power and CA-3000 preamplifier within the one unit.

That means the AU20000 is more compact to handle and is available at a price to please every true audiophile.

#### Specifications

Power Output: Min. RMS, both channels driven, from 20 to 20,000Hz, with no more than 0.05% total harmonic distortion 170 watts per channel into 4 and 8 ohms Power Bandwidth: 20 to 20,000Hz at or below rated min. RMS power output and total harmonic distortion. Total Harmonic Distortion: Overall (from AUX) less than 0.05% at or below rated min. RMS power output Intermodulation Distortion. (70Hz:7,000Hz = 4:1 SMPTE method). Overall (from AUX) less than 0.05%. Frequency Response (at 1 watt): Overall (AUX to power output) 10 to 50,000Hz + 0dB, -1.0dB Power Amplifier Only 10 to 70,000Hz + 0dB, -1.0dB Damping Factor: approximately 80 to 8 ohm load Channel Separation at rated output 1,000Hz: Phono 1-better than 55dB (at 3mV sensitivity) Phono 2-better than 55dB (at 3mV sensitivity) Tuner-better than 60dB Aux-better than 60dB Tape Monitor-1,2,3 better than 60dB Power Amplifier-better than 65dB

22

P

#### Available from all leading Hi-Fi specialists

 $\bigcirc$ 



Sold and serviced nationally by Rank Australia. Sydney (02) 4065666 Melbourne (03) 620031 Brisbane (07) 442851 Adelaide (08) 2122555 Perth (092) 28**393**3

We Keep Performing P 19 P

# News Digest

#### **Unitrex Calculator Contest**

The winner of the July Contest is Douglas Ray, of Thornbury, Victoria. The correct answer for the length of the feeder is 17.15 m, and this follows from the general principle that the sum of the squares of opposite diagonals from a point equals the sum of the squares of the other two diagonals. So, adding 15 squared plus 13 squared minus 10 squared gives 294, and the square root of this is the answer.

We were amazed at the number of proofs we received, some of which we are still grappling with! And now, on to this month's problem, which is a variation on a well-known operations research boggler:

In the year 1991 galactic bases are a common sight. An astronaut is to make an exploratory trip round Ganymede (a moon of Jupiter). This type of operation is new to the astronaut as surface travel is normally restricted by the limited fuel capacity of the lunar buggies.

Galactic bases are normally equipped with specially adapted earth type 'dune buggies' with pressurised cabins, heat shields and two fuel tanks, one fixed and one detachable. The astronaut will utilise one of these buggies to circumnavigate the moon.


His problem is that the lunar bug will only travel one fifth of the circumference of Ganymede on its fixed fuel tank, though with the extra detachable tank he can cover another one-fifth.

The astronaut can refuel as many times as he needs; he can also deposit a full detachable fuel tank on the surface and then return to base, refuel and pick up another spare tank.

Preliminary trips in any direction to deposit tanks on the lunar surface as fuel depots will be necessary to complete the final assault in one direction, but the astronaut must minimise the amount of fuel used on both preparatory trips and the actual journey.

What is the minimum number of fuel tanks the astronaut will need (in both preparatory and final trips) to circumnavigate Ganymede in one direction?

Send your answer on the back of an empty envelope (don't forget to add your name and address) to: Unitrex Calculator Contest (Sept.), ETI Magazine, 15 Boundary Street, Rushcutter's Bay, NSW 2011. Closing date is October 21st.



#### **Calculator / Clock**

This really neat calculator follows the latest trend and is ultra-thin, ultralightweight, as well as having an extremely long battery life. But the thing that makes it really worth having as a backup to your present scientific calculator is the fact that it also features a digital clock, with a 24-hour alarm feature! The Panasonic JE-8323U will be available in the shops soon at a price around \$70.

#### **Program Form Freebie**

If you turn to page 82 of this issue you will find a blank Programming Form which ETI readers are free to copy and use. We've cleverly constructed this so that you can write assembly language programs first and then go back to hand assemble, using the columns on the right. This also makes the object code easier to follow when keying it into your computer. Every eighth line is underscored, which makes it easy to check addresses in hex or octal (provided you write object addresses and data in columns, not across the sheet, your choice!). So, if you want to make a neat copy of your programs for future reference, just photocopy this one and away you go.

#### MELBOURNE SCENE

Electronics Today International is seeking a free-lance contributor to cover the Melbourne electronics and hi-fi scene. The work entails occasional visits to companies and distributors in Melbourne and coverage of Melbourne exhibitions. If you are interested, write to the Publisher, Electronics Today International, 15 Boundary Street, Rushcutters Bay, NSW 2011.

#### 64 kbit Memory

Nippon Telephone and Telegraph claim to have developed the first 64 kbit memory, in conjunction with Nippon Electric, Hitachi and Fujitsu. The new memory is equivalent to 160,000 transistors, 1000 IC's or 50 LSI packages. It looks as though the Japanese VLSI programme is a serious attempt and is well on the road to success.

#### **Slim Slimline TV**

Hitachi are reportedly about to market a mini TV which utilises an LCD display in place of a tube. The display is 245 x 195 x 40 mm. How long before the LCD TV appears on your wrist?

#### AM Stereo Chip

With all the interest in the FCC's trials of AM stereo, it is significant that Sprague Electric's Semiconductor division has announced plans to develop an AM stereo decoder for Delco and other car radio manufacturers. Although the FCC hasn't yet decided on which system to use (see ETI July), Sprague are ready to build chips for any of the four, at a price of under \$1.





# 10 good reasons to sound out Luxor.

Luxor's advanced design incorporates the latest in Swedish electronics technology.

**2** 12 months guarantee on parts. 10 years guaranteed parts availability.

**3** 20 watts per channel (sine wave) amplifier.

**4** Sensitive AM/FM radio, 5 preset FM stations, accepts stereo FM.

5 Semi automatic belt driven turntable with excellent cartridge.

6 A pair of highly responsive bass reflex speakers.

7 Three in one also incorporates easily operated top class cassette recorder.

8 Luxor music centres – convenient operation without sacrificing quality in sound.

9 Luxor have been manufacturing electronic goods for over 50 years and are Sweden's leading manufacturers in this field.

Luxor have a comprehensive range of sound equipment as well as colour TV's.



Luxor 2064 Two in one Music Centre

Luxor 2065 Three in one Music Centre



Swedish quality at its best. Ring or write for our free colour brochure. A Division of O.B.C. (Imports) Pty. Ltd. 29-31 Winterton Road, Clayton, Vic. 3168 Ph: 543 3300

# This is the safest place in the world to play your records.

We believe you should have as little as possible to do with the ADC Accutrac 4000.

So once you've placed your record on the turntable, and pressed a few buttons, you can leave the rest to the world's first computerised turntable.

The human errors that do a lot of damage to records are a thing of the past.

You get more out of it, because we put less into it.

It's a fact that when you compare the ADC Accutrac to other expensive turntables, the rest are made to look clumsy, complex and old-fashioned.

Truly superb sound reproduction can now be achieved in a much simpler way.

The turntable with a memory. We started by replacing a lot of noisy mechanics with a neat little computer.



Out came standard components. In went the latest breakthrough in MOS computer circuitry.

So all Accutrac's operations are controlled and programmed far more quickly and efficiently than any other automatic turntable. The control panel is designed for you to select up to 13 tracks in any order you want to hear them, and a 24 selection memory bank allows for programmed repeats.

The motor that keeps an eye on itself. We replaced the conventional belts, wheels and pulleys with an electronically controlled direct drive system that keeps wow and flutter to a completely inaudible .03% and rumble at -70dB

The motor contains electronic speed-sensing circuits, which keep a constant eye on the accuracy of the massive 12 inch diecast turntable's speed, and instantly corrects any error.

There's also a speed tuning circuit that lets you vary the speed over 5%

A glance through the stroboscope provides a reliable speed check.

The tonearm you never touch. We did some more eliminating. Out went the noisy linkages that power

automatic arms from the main turntable drive

#### motor

A CONTRACTOR OF STATE Out went velocitysensing mechanical arm-trip mechanisms. Out went all the clumsy cams and gears.

Instead, Accutrac's tonearm is moved by its own electro-optically controlled servo-motor It responds instantly and silently to your programme in the turntable's memory bank. Tracking error is minimised by the arm's 91/3 inch (237mm) effective length, and horizontal and vertical bearing friction has been reduced to the negligible level of 5-7mg, due to Accutrac's new ball race and pivot system. From the instant the stylus touches the record. the arm is totally decoupled from the servomotor and controls, so it always tracks the groove with perfect freedom.

The cartridge that knows where it's going. Accutrac has the most advanced cartridge in the world

#### The ADC LMA-1

It scans the surface of the record with a tiny beam of light from a solid-state infra-red generator.

When the beam is focused on the record. closely spaced grooves scatter the light, while the smooth surface between the tracks reflects the light back to a detector which triggers the arm mechanism.

This system ensures that the tonearm selects the right track quickly and smoothly, while accurately guaging where it begins and ends. The low mass cartridge with its elliptical stylus, features the Induced Magnet system on which ADC built its enviable reputation. It combines a strong, accurate, signal output

with a 3/4 to 1 1/2 gram tracking ability.



The integrated design of the tonearm and cartridge results in minimal arm mass and an ideal tonearm resonance between 8-10Hz.

It's all at your command. As you see, Accutrac has some very intriguing features, quite apart from the turntable.

What

looks like a pocket calculator is actually a cordless command module. So you have remote control The sculptured space-age object is the receiver for the turntable's memory bank. It's winking eye' tells you that your commands have been received.

Then you just sit back and enjoy what we hope you'll agree is the main attraction: the sheer excellence of the sound reproduction.



Many watches, calculators, and electronic measuring instruments now use liquid crystal displays – this article by Robin Moorshead B.Sc. explains how they work.

AS DAY follows night, there are certain patterns of change in the physical world which we hold to be always true. Perhaps one of the earliest that we learn is that matter exists in three states, solid (crystalline), liquid or gas. The particular state in which a substance exists depends on temperature. At low temperatures substances tend to be solid, at higher temperatures liquid, and yet higher, gaseous. Furthermore, the transition between the states is clear and precise, for example, ice changes to water at 0° C, there is no gradual transition.

Simple materials which fit into this description have another property; their physical characteristics are the same from whichever direction they are approached. This is termed "Isotropic". Examples of isotropic materials are glass, steel or water. Their electrical refractive index and strength are the same from whichever direction we measure them.

#### Against the grain

However, by no means all materials are isotropic, wood for example is much stronger across the grain than with the grain, graphite has a higher electrical resistance when measured through it's "plate" structure then when it is measured along the plates. Such materials as these are termed "anisotropic".

It would be surprising if wood and graphite were isotropic, since they are constructed of rods (cellulose fibres) and plates (the graphite). In the same way we would not expect roof slates to fall into a box in a random arrangement, they will have a strong tendency to fall flat and so order themselves into an anisotropic arrangement.

#### **Rods and plates**

In exactly the same way many of the large molecules found in organic chemistry have rod- or plate-like shapes and have anisotropic crystal structures. The tendency towards ordered arrangements in these substances is so great, that when they melt they retain a degree of order until the temperature is considerably increased. As a result the



PARUND CRISENAL DISPLANS

A typical LCD (Liquid Crystal Display) used in watches because of its low power consumption and ability to be seen in all light conditions.

liquid has anisotropic properties, some flowing in a gliding stepwise fashion, or interfering with the passage of light. When this happens the substance is said to possess a liquid crystalline phase (sometimes termed a mesomorphic or paracrystalline state). So we have:

	Increasing temperature
For an	
Isotropic	
material:	solid+liquid+gas
Foran	
anisotropic	liquid isotropic
material:	solid+ crystal* liquid +gas

It is of interest to note that this property has been well known since 1890, and some 0.6% (15,000-20,000) of organic chemicals show this behaviour.

#### Nematic and smectic

Liquid crystals fall into two main categories: Nematic (from the Greek thread) and Smectic (from the Greek for soap).

Smectic liquid crystals have many interesting properties but have found little practical application, so they will not enter into the article any further.

Nematic liquid crystals have many applications and form the substance of this article. There are several types of nematic materials.

Some nematic liquid crystals possess properties which cause them to interfere with the passage of light in an applied electric field, or with changing temperature. They are of great interest in modern electronic displays for several reasons:

(1) The power consumption of such displays is extremely small, between 2  $\mu$ A and 0.2  $\mu$ A per segment of a 7-segment display, about 10  $\mu$ W per cm<sup>2</sup> of display, whereas a similar LED display consumes 500 mW.

(2) They are made of the commonest elements, carbon, hydrogen, oxygen, nitrogen, rather than the more expensive elements such as gallium, germanium, etc.

(3) Since they do not emit light themselves, but interfere with the passage of incident light, they cannot be "washed out" by strong incident light.

(4) They are compatible with PMOS circuits.

There are, needless to say, disadvantages as well:

(1) Since they are passive, i.e., they do not emit light, they cannot be read in the dark, however, this can be overcome by providing background illumination. This increases power consumption; the power consumed however does not have to pass through the addressing circuit, as it does in LED displays.

(2) Since they are operating in a phase between solid and liquid their temperature range is limited, at a maximum between -20° C and 100° C, but more typically 0° C to 60° C.

Below this temperature the display freezes, above the maximum the liquid is isotropic and no display is visible. Furthermore the response time near the freezing point is rather slow, in the



order 0.2-second rise time and 0.6-second fall time. Freezing or liquifying the display does no permanent damage, but temperatures in excess of 150°C may cause irreversible damage. There is no doubt that future developments will broaden this temperature range considerably.

(3) The lifetime is still limited, but provided conditions are ideal it is now well in excess of 10000 hours. Future development of materials with higher purity, and chemical stability will improve this a great deal.

Stability may be affected by several factors. Firstly, certain liquid crystalline materials undergo irreversible chemical changes under dc conditions, it is critical that such display have no dc components whatsoever in the addressing circuit, secondly chemical changes are caused by impurities. Thirdly, certain liquid crystalline materials are affected by ultra-violet light.

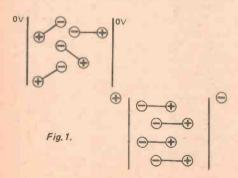
The actual material used in a display is not usually pure, it is more frequently a mixture of two or more nematics. This has the advantage of increasing the liquid range by the creation of a "eutectic" mixture.

Materials suitable for display purposes must include the following anisotropic properties:

(1) The refractive index must be different when the material is viewed from different aspects, i.e., the light is bent more as it passes through the material in one direction than another.

(2) The molecule must possess a dipole. This is an uneven distribution of charge on the molecule, which causes it to align in an electric field - Fig. 1.

Many organic molecules possess such dipoles. The dipole on the materials used in liquid crystalline displays has two components, one along the long axis and one perpendicular to it.



If the dipole along the long axis is greater than the dipole perpendicular to it, it is said to possess *positive* dielectric anisotropy. If the dipole is greater on the perpendicular axis it is said to possess *negative* dielectric anisotropy.

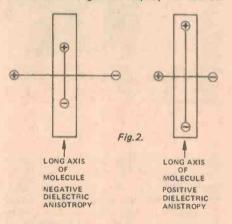
(3) The material also must possess anisotropic conductivity (as graphite does). The conductivity in nematic liquid crystals is greater along the long axis than perpendicular to it.

(4) The material should have a resistivity of the order of 10°  $\Omega$ /cm.

#### **Display construction**

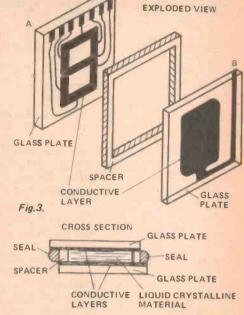
Liquid crystal displays work in two different ways, but the construction of the cells are similar. The differences are mainly in the filters on the back and faces of the display and in the type of background.

The cell consists of a very thin layer (about 12  $\mu$ m) of the liquid crystalline material between two sheets of glass which have a conductive coating on their inside. One glass plate (a) has the actual seven-segment display etched on



it. The other plate (b) has a common electrode etched on it. This conductive coating is either tin oxide or a mixture of tin and indium oxides. This provides an electrode with about 90% transmission of light.

This conductive coat is further treated so that the molecules align themselves with the surface while an electric field is not applied, resulting in a more or less translucent display. When an electric field is applied, the molecules move so as to align their dipoles with the electric field. This causes changes in the optical properties of the liquid crystal material which appears as the display.



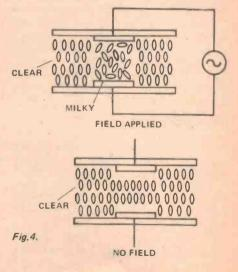
Two principle techniques are used, dynamic scattering and polarization.

#### Dynamic scattering

In this mode, the liquid crystalline material has negative dielectric anisotropy, with the greater electrical conductivity along its long axis. The molecules are normally perpendicular to the surface. When an ac field is applied, the molecules (in clusters) move to realign their dipoles with the field. The realignment of the dipole is in opposition to the conductivity and the liquid becomes turbulent. This turbulence is seen as milkiness in the display.

Since no light is emitted the display must be used to modify the passage of incident light. This may be done by passing light through the display, or, more usually, by reflecting light from a mirror behind the display.

The transmissive cell (Fig. 5) will appear to glow where the segments are



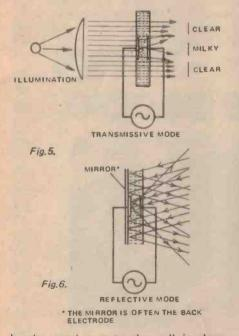
switched on. The reflective cell (Fig. 6) will appear misty where the segments are switched on. These displays have the shortcoming of a rather low "contrast ratio". That is, the apparent difference between the switched on and switched off display is not very great.

#### **Polarization modes**

This type of display is constructed in basically the same way as the dynamic scattering cell described above. The difference lies in the type of liquid crystalline material. The material used is one which has a twisted nematic structure (twisting light that passes through it), and has positive dielectric anisotropy (the major component of its dipole along its long axis).

The inside faces of the cell are coated so that the molecules are parallel to them and aligned in a particular direction when no electric field is applied.

The cell thickness is designed so that there is a complete 90° turn of molecules between the top and bottom. The twisted nematic has the property that it twists light that passes through it. Polaroid filters are fitted above and below the cell so that light is polarized as it enters, and is twisted through 90° exiting through a filter opposed at 90° to the first. The light is then reflected off a mirror and returns via the same pathway.

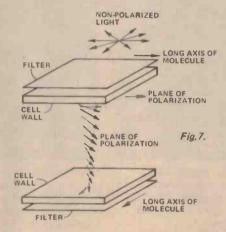


In the passive state the cell is clear. When an electric field is applied the molecules re-orientate to lie perpendicular to the faces of the cell and no longer twist the light. The light is now polarized as it enters the cell, and without being twisted, meets the second filter which is at right angles to the first and so does not pass the light. Hence that portion of the display with the field applied appears black (since no light is reflected).

If you have not seen this effect before take two pairs of Polaroid sun glasses, look at a source of light with one in front of the other.

Held in this way, light, although polarized, is free to pass through the second filter since the plane of polarization is the same for both lenses. If one lens is now rotated through 90°, no light passes since the light polarized by the first lens will not pass through the second.

The effect of having the "crossed polaroids" in the cell causes almost total extinction of reflected light and consequently a high contrast ratio an almost completely black and white display.



#### Addressing technique

The cells are normally driven by ac (although some cholesteric cells may use dc).

The technique commonly used is to have dc pulses of identical amplitude, one applied to the back, the other to the display segment via an exclusive or gate. In the off state the two signals are in phase. In the on state they are out of phase.

This technique has limitations due to the large number of circuits and connections, however, this has been overcome by putting the circuit on the glass of the display using thick film techniques!

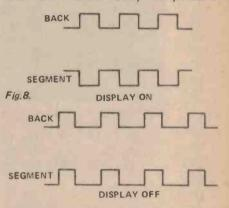
Alternatives to this form of drive are multiplexed addressing, or MOS shift register memory.

#### Other uses

Certain nematic liquid crystals change colour over the whole range of the spectrum (red to violet) as their temperature changes. Furthermore, the colour change is over a very narrow temperature range, usually 2° or 3° C. The temperature at which this happens, and the range over which the change takes place can be adjusted by use of mixtures of different cholesterics.

A set of 10 or 12 of such cells in a row, the following one starting to show colour at 2° C higher temperature than the previous one, forms a useful thermometer working over a fairly restricted range. They have found application as living room and refrigerator thermometers.

Other liquid crystals have a very narrow range over which they change colour (0.5° C). They have found application in medicine since they can resolve differences of 0.05°C. Assuming the liquid crystal is set to show colour at normal skin temperature any local deviation from the correct temperature will show as a different colour. This has applications in detecting cancers, since they tend to be hotter than normal body heat. They can also be used to show areas of poor blood flow, or where allergic reactions are taking place, since these areas are slightly hotter or colder than the normal body temperature.



Cells with extremely low temperature resolution can even detect field intensity patterns of microwaves and ultrasonic sound fields due to local heating effects.

As might be expected there are also cells which change colour with applied electric field. This would appear to have interesting prospects for the future.

Other interesting possibilities which occur include the "memory effect". Certain cholesterics take hours, or some cases weeks, to return to their clear liquid crystalline state after they have been scattered by an applied electric field. The clear state can be restored by applying a different electric field.


Clearly liquid crystal technology has an enormous amount to offer a wide variety of fields – electronics, medicine and others. We are likely to see further interesting developments in the next few years as this technology takes over, and improves on, existing display techniques. How about an alpha numeric display with independently variable colour segments?

# Thorens Transcription turntables: the professionals choice.

These are the turntables which other manufacturers use to evaluate the standard of their own product. Sold and serviced nationally by Rank Australia. Here are 2 top selling models from our wide range.



TD126 MKII. Electronically controlled top-of-range model for sophisticated home music systems or semi-professional use. Drive motor supplied by electronic two-phase generator for even high speed consistency and better rumble figures.



TD145 MKII. 1 step belt drive with 16 pole two phase synchronous motor. Special Isotrack tone arm is dynamically balanced to prevent external shocks and acoustic feedback. Auto-stop feature. Excellent performance for a modest price.

## **THOREN** Watts: The record care people.

Watts Dust Bug. Automatically removes static charges and dust as record plays. Fits all turntables Easy to connect.


Watts Disc Preener, Keeps new records like new. Ideal for recordings which have had no previous static treatment. Essential where playing weights are less than 3 grams.

Watts 'Manual Parastat'. Dual purpose record cleaner.

Treat older records with the manual Parastat when using a new lighter weight pick-up. You'll notice the difference where playing weights are less than 11/2 grams. Also keeps new records like new.



Watts Disc Preener.



Watts Dust Bug.



**Distributed Nationally** By Rank Australia



CU150/77

P R R RS

202

222

228

222

666666666666666

222

P R R

R

R

B

R

R

R

R

R

B

R

R

R

P

M

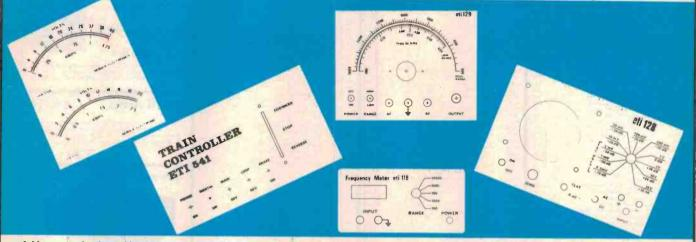
P

R

R

Г	TT	L-standard	CM05-4000		TTL-lo	w schottk	y	Postal address BKX Electronics Supply Service, PO Box 787, Potts Point,
		Grand Jastrand amed 32c	4000 buil 3-trout per plue invertor	32¢	74LS00 Guad 2-1 mpvt 0 74LS01 Quad 2-1 mpvt 0	and Mad (Open tollocent)	45c	Sydney, 2010.
	7401	Qued 2-tapet and (Open caliprov) 32c Gued 2-tapet and (Open caliprov) 32c	4001 Qued 3-Supert and 4002 Duel 6-Supert eur	32c 1 32c	74LSO2 med 2-Input 6		45¢	MAIL ORDERminimum\$8.00.
	7403	Quad 1-(apex mar (open reliener) 320 May investor 320	4006 10 stage shift register 4007 Dust pair plus investor	\$1.92 32c \$1.96	741.504 Bes Lovertor	(Open callerter)	45¢	Pack and postfree in Australia.
- 8-	7405	The investor (open collector) 32C . New Investor detres 309 36C	4006 4 bit fult adder 4009 Non invertor Defter	92¢	74LS08 quet 2-1-14		45c	Catalogue90c40c with order. Telephone enquiries(02) 358 2420.
н	7407	Hos 4:1mpt 101 / 48c Quad 2-taput and 32c	4010 Non buffer 4011 Qued 2-inputtmend	32c 32c	74LS10 Triple 3-Japan 74LS11 Triple 3-Japan	t nand *	45c	
	7409 7410	Quad 2-topot and (Open collector) 320 Tripto 9-focut name 320	4012 Deal 4-lapert mand 4013 Deal D Hilp Hop	72e 51.96		and (Open cullerter)	45¢	guitar 🔰 🖬
	7411 7412	Triple 3-torus and 48c Triple 3-torus and (Open collector) 32c	4016 E stage shift register 4015 Bool & misse shift tegister	\$1.64	741514 Res Avertor		2.35	Guitai
	7413	Pumil 4-input named scholil \$6c New inversey scholit \$1.44	4016 Qued Sileteral witch 4017 Durode counter	72c \$1.64 \$1.84	741520 Buel 4-input 741521 Dual 4-input	n.orud	45c 45c	amp
	7416	Next Severation 159 640 Severatives 159 640 Severatives 159 540	4018 Divide by 'B' counter 4019 Dund and or ealoct 4020 Is store binary rownter	60¢ \$2,56	741.522 Durst &- taput	nand lopen collectors nand (tiver 150	64¢ 96¢	
1	7420	Duel 6-taput and 56c	4020 25 stare bimory rounter 4021 8 stage ohlft teglelar 4022 Dávide by 8 counter	\$2.24	741527 1+101+ 1-1004 761528 Quad 2-Labor	4 901	52c 52c	ETI 413
	7422 7423	Dual 4-input nor expand and strate 640	4023 Triple Indext mond 4024 7 stage bindery restar	32¢ \$1.12	761530 Sincle 0-1mp- 761532 Outd 2-100ut		45¢ 52¢	40.50
1	7425 7426 7427	Qued 2-tepvt used draver 157 44c	4025 Triple 5-Leput nor 4025 Decede counter	32c \$3.64	741533 Quad 2-19941 761537 Quad 2-19941	ner (Open reliecter) nend buffer	96c 52c	69.50
1	7428	Triple 1-input nor 44c Quad 2-input nor builds 72c Binglo 0-input nond 32c	4027 Duel JL Rector clave filip flop 4028 BCD be decidal deceder	92c \$1.48	741.538 Quad 2-100-4 741.560 Duel 4-107-1	navd buffar	52¢	Complete hit including metalwork. Rugged quality amplifier for public address and guiter use. We
1	7432	Quad 2-input and Generalizators 80c	4029 the drawn counter 4030 Qued and the of	\$1.84	741.542 800 to decime 741.547 800 to J err	ment detives 199	\$1.85 \$2.75	can supply this kit with preamplifier\$12.00
1	7433 7437 7438	Quad 2-toput our (Open collector) 000 Quad 2-toput nand buffer 48¢ Quad 2-isput namd buffer (Open) 48¢	4033 Decade counter 4035 & stage parallel shift regipter	\$3.76 \$2.48	74LS48 000 10 1 mpt	unt driver unt (Open collector)	\$2.75 \$2.75	guad amp 99.50
1	7439	Dund 2-super need buffer (Open) 48c Dung 6-super need buffer 32c	4040 12 atogs binory counter 4041 Qued true c-spinnent buffer	\$2.48 \$1.76	741554 8+1+3+1	r I und,ge invertij 1 ged ar texest	640 640	quad amp 99.50
	7441	nch to Berinel state dilver \$1.10 BCD to Decimal decoder 88c	4042 Good D lotab 4043 Qued three state per BS Loteb	\$1.4B \$1.24		trigger fliggliop	64c	Complete kit including metalwork and front panel Cover is not included. Amplifier modules allow a
1	7443	Recently III Decimal deceder \$1.56 Recently gray to Decimal deceder \$1.56	4044 Qued three arets need 83 latch 4046 Phase locked loop	\$1.24 \$2.76	741.575 + bit loteh	trigger flip flor	64¢ \$1.00	simple construction with high performance. Uses 1C designed for SQ decoder. Nooden sleeve \$12.50
1	7445	BCD to Deptend driver 104 \$1.32 BCD to 2 segment driver 104 \$1.24	4069 New Investor buffer 4050 New buffer	84¢ 84¢	741578 Duel JE ++8*	trigger fits thep	\$1.24 65¢	ETI 420
1	7447	BCD to 7 segment driver 199 \$1.24 BCD to 3 segment driver \$1.24	4051 0 channel weltipleven 4052 Differencial 6 channel multipleve			ule emperator	\$3.72	
4	7450 7451	that 2n3 and or Invertightspend 320 that 2n2 and or Invert 320	4053 Triple 2 choosel multiplesee 4055 SCB to P segment delver	\$2.24 \$3.36	741.886 Qued. 8-Imput 741.890 Decade count 741.891 0 bit chift	r 4	72c \$1.64	stereo amp 99.50
1	7453 7454	Single Julula and an invest capand 32¢ Single Julula and or invest 32¢	4056 BCD in 7 cogness delver 4058 Il alear binary counter plus coch		741592 Divis by 13	restar	\$2.84	
1	7460 7464	Dual 4-topot apponder 320 Single behalat end av teverf 320	4060 4066 Quee bilnteral evirte	\$2.24	141000	left shift realisted	\$1.64 \$3.96 \$1.24	
1	7465 7470	Single substand on lovers (Open) 760 Reprint of file flop 480	4068 Stagle 8-lapit mand 4069 New inverter	44c	7415109 Duel 18 edge	trigger file flop trigger file flop trigger file flop	76c	
	7472 7473	JR Master slave flip diep 480 Duel JR Master slave flip flep 680	4070 Qued exclusive or 4071 Qued 7-imput or	44¢ 32¢	74LS113 Duel M elter	tripger 2110 flop	\$1.24 72c 72c	
	7474	Qued Lateb 88c	4072 Post S-Samuer or 4073 Triple S-Samuer and	440 440	74LS122 Noncesselle a	uttfulbrater ALs quitjutkrater	\$2.24	
	7476 7478	Deal II Restor clays flip flop 600 Deal II Restor clays flip flop \$1.48 Deal 9 flip flop 96.6	4075 Trioto 5-Incus or 4076 Theor state good Builts flop	44c \$1.72 48c	74LS124 Deal weltage	control modifictors a buffer invert control	\$1.88	ETI 422
1	7479 7480	Duel @ flip flip 96c Gotud fml2 adder 88c 16 bit memory \$1.00	4077 Dund and Lusivo nor 4078 tingin 6-tepul our 4081 Quad 3-teput and	400 440 320	7415132 Quad 1-1mpvs	ment ortaits re ar (Open relinstor)	\$2.24	Complete kit including metalwork and front panel
	7481 7482	2 b12 fot3 cteet \$1.48	4081 Gund 2-Septer and 4082 Real 4-Septer and 4085 2 * 3 * 3 * 2 and of Severs	44¢ \$1.88	7415138 1 1100 to B	line domultiployer to 6 time domultiploner	52.16	A high power, versatile HIWI amplifier. Reliable low distortion high power. Limited quantity only
1	7483	16 bit notory \$3.96	4085 2 · J · J · J · J and of invert 4086 4 2 4 and of invert append 4093 Qued 2-input need ophiliti	\$1.88	7415145 BCD to deris	mi dutver 197 gataj požitpiceor	\$3.16	svailable at this price. Cover is not included. Wooden sleeve
	7485 7486 7489	6 bit magnitude comparator \$1.64 Qual anclustre or 6000 64 bit nomery \$3.64	4416 UPDT evices	\$1.32	74LS153 Dueb 4 \$100 74LS155 Dueb 2 \$100	to § lind-dmillipioner to § Eine-densitipiener	\$3.16	
	7490	Bucada rounter 68c B bit chift repleter 51.12	4426 Decade counter 7 augment driver 6469 Ecomony her Loverter	\$3.76 &4c	74LS156 Dual 1 line 74LS157 Qued 2 line	to & line demultiplerer te 1 line multiplerer	\$3.64	reverberation 29.50
	7492	Dawlde by 15 counter 60c Binney counter 60c	4502 Stobed her inverter buller	\$1.96	74LS158 Quel 2 line 74LS162 Decede count	te i ling multiplever er epynchronoug gleer	\$2.96 \$3.48	
	7494	4 bit shift register \$1.48 4 bit left right shift register \$1.04	4507 Dead employing or 4510 We down decade counter	\$1.20	74LS163 B bit seral	pr anynchromovo slosr ml out ohift rogintat flop with alerr	\$2.72 52.32	
1	7496 74100	5 bis parallel abits regirier \$1.32 Duel 6 bis laseb \$1.84	4511 BCD co 7 segment letth dräver 4512 B chempt date colortor	\$2.32 \$1.48	74LS174 Qued B file	flap with close	\$2.32	a a a a a a a a a a a a a a a a a a a
	74104 74105	-tated JR Master slove flip five \$1.08 Gated JR TR master slove flip flap 96c	4516 Up down blasty counter 4518 Duci decade counter	\$2.00	74LS192 Bp Journ dor.	da countar	\$2.32	Entra And
1	74106 74107	Bunl 2K whywe trigger flip flips 51.24 Duel 2K Master slave flip flips 56c	6520 Dual Staary counter	\$2.29	76LS194 6 HIG LEFT	ary counter Hafet ablife roziator Loi 10 ablife roziator	\$2.96 \$2.40 \$2.40	E11 424
	74109 74110	Duel IR edge trigger flip flop 840 Geted JE Maeter eleve flip flop 51.36	4528 Dast materieble multivibrator	\$3.20 \$1.52	74LS196 some dorad	counter!	\$2.40	Complete kit including metalwork and front panel Cover is not included. Origone) spring supplied. Easy to construct. Wooden mleeve
	74111 74112	Bank Hi Hester alove flip flop \$1.84 Bank H edge trigger flip flop \$1.24	4539 Busi 6 chousel dets selector	\$3.12 \$3.00	741.5221 Past mittert	able schmitt input gesent driver 199	\$2.20 \$3.24	Pasy to construct. Hooden Riesve
	74113 74114	Deal JR edge trigger Elis flep 51.24 Bunl JR edge trigger Elis flep 551.24	4556 Dual binesy to 1 01 6 deceder	\$2.20	741.5248 BCD to T .	anens drämpe plant drämpe	\$3.24	equaliser 99.50
	74120 74121	budi pulan apachavalaora \$3.50 Numertable multivitrator 560 Xettlaperable multivitrator 680		\$7.75	741.5251 Printate 6	the to 1 him coldiploser	\$3.88	equatiser 99.50
	74122 74123 74125	Intrigerable militvibrator 68c Dual retriggerable militvibrator 76c Qued tristate beffer invest centrel \$1,26	CMOS-74C		74LS257 Printate en	od 2 line to 1 time	\$3.96	A REAL PROPERTY AND INCOME.
	74126	Quad tristato buffer ditors control \$1.20 50 ema line driver \$1.64	Contract States	440		two ot (Upon colloctor)	\$1.40 \$1.48	
	74132 74136	Qued 2-imput need ectantii \$1.76 Qued excusive or (Dpen collector) \$1.64	74CO2 Quad 3-Imput par	440	741.5283 6 Mi Manor	full adder	\$1.88	
	74141	NCD to Decided atlant \$1.64 BCD to Decided 4river 157 \$1.32	74C08 Dund 3-Lapet and 74C10 Triple 3-lapet ment	440	741.5293 4 HI Dinar	y couples	\$3.40	
	74147 74148	10 line to 6 line effectily emerder \$3.96 B line to 3 line priority emerder \$2.48	74C20 Desl 8-Lapet mand	S2.16 720	741.5366 Tristets he	a defever a tavatt defage H & defever	\$1.88 \$1.88 \$1.76	Complete hit including metalwork and front panel
	74150 74151	16 imm to i line unläplaner \$1.84 B channel digital multiplemer \$1.36	74C48 ben to 7 seinent decedes	720	2 74LS368 Tristers 1	e & touert detour	\$1.76	All coils prevound. Cover not included. Save on this kit. Fibregiass boards supplied. Dont delay
	74153	baal 6 line to 1 line multiplemer \$1.24 6 line to 16 time demultiplemer \$1.56	5 74C74 Buil & file Fire	\$1.12				and miss this bargian. Wooden sleeve
	74155 74156	Duel 2 line to 6 line demultiples \$1.36 Duel 1 line to 6 line demultiples \$2.72	74C76 Danit JE #140 11-0	\$1.12 \$2.30	$\mathbf{I} \mathbf{OPTO} -$	electronic	S	ETI 427
	74157 74158 74160	Quad 2 1880 to 1 line multiplerer         \$1.36           Quad 1 1880 to 1 line multiplerer         \$1.60           Decade counter with elear         \$1.64	74C90 Bacado counter	\$2.96 \$2.36 \$2.30	6 LED200 Large	red led	17¢	
	74160 74161 74162	tinger counter with eleme \$1.64 becade counter with eleme \$2.20	74C107 Dust JK Flag flop 74C160 Decade constant superbrokens cla-	\$2.84 # \$3.12	TIL209 Small TIL211 Small	red led with mount green led with mount	20c 48c	EA CDI
	74163	himmy counter with elver \$2.20 8 bie whift register patellal out \$1,48	0 74C161 Binary counter saynehronous cle-	er \$3.12	2 TIL220 Large	red lad with mount green led with mount	24c 48c	18.50
	74165	8 bis shift explored parallel tood \$1.84 8 bis shift register \$2.64	5 74C163 Staary counter synchronous etro	* \$3.12 \$3.12	2 7 TIL312 .3" cc	umon snode readout	\$1.64	
	74170 74173	10 bis money \$3.96 Tristate qued B fijs flep \$2.64		\$2.60	2 FND507 .5" cc	mmon cathods readout	\$1.95	quality components and undrilled metalwork. Buy
	74174	Ters D flip flop with closer \$1.84 Quad B flip flop with closer \$1.68	8 74C194 6 bis rieff tofe shift segtetes		2 TIL68 NPN of	licon photo transistor	51.48	
	74176	Presetable decade countar \$1.52 Presetable binary counter \$1.52	2 74C221 mul museosable multivibresor	\$3.11 \$2.3		rupler - 1.5kW isolation resistor	\$1.64 \$1.20	EA SQ 29.00
	74178 74179 74181	4 bit shift register \$3.12 4 bit shift register \$3.96 Arithmetic leafs anti \$3.84	5 IC COUNTER PACKS With board		IES With boards.	DIFCCI		and the second
	74182	Arithmatic logic unit \$3.84 Samb shoul corry prostorm \$1.68 BCD to Binory convertor \$3.24	Low power 1 FND500, 7490, 7448		ers, and electros. apsble of 16 volt at	PLESSI	ΞL	This is the three I.C. SQ decoder kit as feetured in EA February 1977. Complete with board, retary
	74185 74190	binary to BCD research Op Bunn decide country \$2.16	6 High Brightness 1 FND507, 7446	volt at 100mA	ual plus and minus 8 mA unregulated, or a	CONDUCTIVE PLASTIC POTS		pots and IC's. No case or power supply. This is a very popular kit. See below for conversion kit.
	74191 74192	The Down binery rounted \$2.16 The Down decade counter \$1.52	6 7490. HB Counter \$5.50	zoner reguli	nd minus 12volt 40mA ated supply. \$6.50.	All eingle gang log and		
	74193 74194	Hp Down Sinary counter \$1.52 a bit right left shift register \$2.20	7490, 9368. CL Counter\$6.50	1 Amp unter	apable of 16 volt at substeed, or dual plus	potentiometers from 1K0 supplied by us will be low noise high quality	the new	I EA SUS 44.00
	74195	4 bit parallel in shift register \$1.40 somme decade counter \$1.64	4 7805, 12, 15 regulators \$1.9.	5. and minum is supply toget	2volt 40mA regulated ther with 5 volt, 1A	pleasey type. Available and linear taper in the	in log	
	74197 74198 74199	stitte steary example     bit dicft readates     bit chift readates     bit chift readates     bit chift readates	0	0. regulated by	y an IC. \$9.95. A Transformer \$3.25.	1k0, 2k2, 4k7, 10k, 22k		Convert your existing simple SQ system to full S
	74199 74221 74248	8 bit chift regioner \$2.80 Dunt memoriable schmist input \$3.12 BCD to 7 segment extent \$3.96	2 22,24,277 18		Transformer \$6.00.	100k, 220k, 470k, 1M0. 50 cents each or \$5.00	for 10.	with wave matching logic. Outstanding performance
	74249	BCD to 7 segment attent \$3.90 BCD to 7 segment driver \$3.90 frintete 0 kine to 1 fine multiplay \$2.12	6					
	74251 74257 74265	Trister of game to 1 game unstation \$2.12 Tristers quel 2 line to 6 time \$3.12 Quel complementary wetput gates \$2.10	2					
	74279	Good 15 Internet 6 646 Full access then from corres \$2.64		TROM				HONF
	74298	Qued 2-temut multiples with store \$3.99 Mos cristons detwor \$1.6	4			pply Sarvisa		PHONE 358 2420
	74366 74367	Bays selddata invoctor detwyr         \$1.6           3 + 6 grigtato driver         \$1.6           2 + 6 grigtato invoctor driver         \$1.6	179 VICTORIAS	ST., KINGS CROS	SS N.S.W. 2011			-420
	74368 74390 74393	2 + 4 tristata investore driver 51.0 Duol decade rounter 53.1 Dual bingrp counter 53.1	2					

# YOUR OWN LABELS — IN HOUSE — IN MINUTES with <u>3M SCOTCHCAL</u> Photo Label System



Ultra-violet light-sensitive materials for easy, fast, inexpensive preparation of professional quality, self adhesive labels. A system that fills the gap between high cost custom labels and high volume label production. Makes metal or plastic nameplates, dial faces, meter scales, switch panels, warning signs, special markings with a quality look.

- Makes perfect labels in minutes
- Works with a variety of ultra violet light sources
- No expensive equipment needed
- Reproduces lettering or artwork with excellent definition
- Metal labels in bendable, workable aluminium and red, black or blue
- Plastic label, flexible, in red, black, blue or green
- Strong pressure sensitive adhesive from long-term mounting
- Glossy or matte finish available in aerosol spray packs
- Make only what you need without waste and added expense


#### NOW AVAILABLE IN SMALLER QUANTITIES TO SUIT THE HOBBYIST OR LOW VOLUME USER

Prices, instructions and materials available from:

#### CIRCUIT COMPONENTS (A/ASIA) PTY LTD 383 FOREST ROAD, P.O. BOX 70, BEXLEY, N.S.W. 2207 AUSTRALIA

Telephones: 59-3720 59-6550

Telegrams: Cables: Circom Sydney



# **CONSUMER ELECTRONICS SHOW SUCCESS**

THE FIRST CES (Consumer Electronics Show) held last year in Sydney had originally been intended as a trade show, but later it was decided to open to the public for certain periods. The second CES, held in August at the Sydney Hilton, was more than twice as large as the 1976 show, and apart from a lift failure during one of the busy weekend period (meaning a climb by stairway of 20 floors between the lower and upper exhibition areas) the record number of visitors was able to see and, (by some definitions!) hear a wide range of new and established products from the world's audio manufacturers.

Entry to the show was free. An added bonus was a competition for three prizes, donated by Pioneer, entered simply by filling in a form at the exhibition entrance.

The lower exhibition area, on floors 8 and 9, was extremely busy at all times. Floor 9 was predominantly a static' display with an open format, mainly for the browsers who might perhaps have too much of an earful upstairs and downstairs! The eighth floor function area, consisting of several large rooms including the ballrooms, was the focus of the show, with exhibits by Australian Musical Industries, Convoy, Haco, Hagemeyer, Harman, Philips, Pioneer, Rampec, Rank and Sonab.

A major attraction on the Philips stand was a new range of cartridges based on the company's earlier 400 'Super M' series. The original 412 cartridge is one of our long-term favourites, and any improvement on this (as promised by the 412-11 and new 422 with SST (Super-Sonic Tracing) stylus is good news indeed. Philips' new Motional Feedback Speakers were reproducing remarkably deep sounds and we're making arrangements to have a closer look at these in the near future.

Sonab was showing for the first time a range of amplifiers by Dynavector, complementing the already highly-regarded high-output MC cartridges. Dynavector's fascinating highmass/low mass aim was exhibited together with a custombuilt turntable carrying no less than three arms making cartridge comparison a breeze! The amplifiers are all-valve designs and though extremely expensive (how about \$4,000-odd for 50 watts per channel) seem to have a very fine performance indeed. An interesting feature of the valve power amplifier is toroidal output transformers, which are more efficient and smaller than conventional types. Nevertheless, the power amplifier is extremely heavy — too heavy to be carried comfortably by one person!

The Haco display included a dazzling range of Technics equipment, with that company's version of the Elcaset format being shown for the first time. Technics should be congrulated for putting on one of the most dramatic demonstrations of hi-fi sound ever heard at an audio show.

The demonstration was introduced by a taped speech and then attention was switched to a live drummer using hands



Haco's dramatic 'live/recording' demonstration featured Techics audio equipment.

and brushes. After a few moments the drummer changed over to sticks and then fairly went at it! Then, just as the audience wondered how on earth he could keep up the pressure he stood up and walked away — but the (now taped) sound continued — with little apparent difference in level or quality. A most convincing demonstration of the ability of the new Technics RS-1500US open reel tape deck and the company's top range amplifiers and speakers.

TEAC's new Elcaset recorder was on demonstration at the Show, and another machine of note was the DBX-

# TECHNICS PRESENTS ITS CREDENTIALS.

Technics Model SL-2000

Technics invented the world's first direct-drive turntable. The concept was elegantly simple, because the platter was an extension of the DC servo motor which revolved at precisely record-playing speed. This eliminated the need for belts, gears and idlers – the sources of vibrations, wow and flutter. Our first sensational direct-drive turntable has since been succeeded by a whole family of them, including a thoroughly professional model with quartz-crystal speed control, so accurate that 'drift' over a 30-minute LP side is less than 0.036 of a second. Its great speed accuracy, plus enormous torque and super fast



For a National Technics catalogue please write to: National Technics Advisory Service, P.O. Box 49, Kensington, N.S.W. 2033 start/stop action makes it the choice of top broadcasting stations and discos both in Australia and throughout the world. Naturally we are proud of this, but the real sense of 'mission accomplished' comes from the fact that creative use of automation has brought direct-drive turntables within the reach of millions of discerning music-lovers.

The Technics range includes more models than anyone else – in manual, semi-automatic or fully automatic. But there's a lot more to Technics direct-drive than just more models of turntables. There's more precision, better performance and greater reliability.






equipped A860 cassette unit. Tascam, Silver and Blaupunkt products were also on display.


All the exciting new Nakamichi products, including improved versions of the TT1000 and TT700 cassette recorders and a new model, the N500 (based on the designed previously made for Thorn and Sonab) were seen in the Convoy room together with the latest TDK tapes, B & W loudspeakers and very elegant Bang & Olufsen products.

JBL's three-piece L212 speaker system and Harman Kardon's new Citation 17 preamp and revised Citation 16 power amp were featured impressively in Harman's exhibit together with the excellent ST-7 Rabco turntable and more conventional turntables from CEC, these, incidentally, offering very good performance at reasonable prices.

Rank displayed a number of products including new speakers from Altec, amplifiers and speakers from Leak and Wharfedale, turntables by Thorens including the fine new 126ABC, a wide range from Sansui and Ortofon cartridges. Rampec showed speakers by Avid and Ultralinear, amplifiers and tuner-amps from NAD, turntables from Dual and Perpetuum-Ebner, tapes from Capitol and cartridges from Pickering.

Pioneer's huge range was also impressively displayed with a new rack-mounting system, and new tape, amplifier and speaker components. Particularly interesting were the new high-polymer tweeters which showed enormous potential.





National Semiconductor showed this remarkable calculator/watch which apart from impressive time-keeping functions incorporates a full scientific calculator!

As if all this were not enough, the upper exhibition floors of the Sydney Hilton were crammed to overflowing with exciting new products. Tremendous interest was aroused with Phase-Linear's new Phase III speaker system, using a pair of upper-frequency panel radiators and a common, separate bass-bin — similar in concept to the JBL L121. Excellent sounds were delivered in the Megasound room via the Win Labs. SDT-10611 cartridge. Phase Linear amplification and the Phase III and ESS Heil loudspeakers. Surprisingly, the Heil bass unit, first seen in public at last year's CES, was not in evidence this year.

AMW Acoustic Labs, whose fine range of speakers has been highly acclaimed in the past couple of years, sprung an interesting surprise. Most visitors to the AMW exhibit had expected to find a new speaker system, but the sound of a new hybrid valve/transistor power amplifier more than made up for the disappointment. Designed and made in Australia, the new amplifier will be available at around the \$1900 mark later this year. A most interesting feature is a bias voltage adjustment system using LED indicators, which enables the output valves to be optimally biased giving a far longer service life.

- Sony's big G7 speaker attracted a great deal of attention—especially from representatives of competing brands.
- Beautifully made one-off turntable is used by Sonab to demonstrate differences between tone arms.



# Blow the lid off your super-highs.

HPM=150



Pioneer's new HPM-150 is guaranteed to take your music listening enjoyment higher than any other maker. Up to 40,000Hz to be exact

enjoyment higher than any other maker. Up to 40,000Hz to be exact. Four speakers laid out four ways, the HPM-150 features Pioneer's exclusive HPM (High Polymer Membrane) super-tweeter in its own glass-topped enclosure. The cylindrical diaphragm covers a wider 270° range, thereby putting an end to narrow beam tweeter directionality. Arranged on a system of five vertical horns, the ultra-thin high polymer membrane responds in a more natural "breathing motion" over its entire surface. And efficiency is increased by as much as 6dB in the horizontal plane. But, forget the numbers, you can hear a difference like that. At the low end, the HPM-150 offers a fantastic 40cm (15%-inch) woofer with a carbon fiber blended cone. Possessing a high modulus of elasticity, yet having high mechanical strength, this cone material reduces internal loss of power and eliminates audible distortion. Again, Pioneer continues to give you more bass for your bucks

**HPM-150** 

lins cone material reduces internal loss of power and eliminates audible distortion. Again, Pioneer continues to give you more bass for your bucks. In between, a 10cm (4-inch) cone midrange and lightweight cone tweeter round out the all-important middle of the sound spectrum with excellent transient characteristics plus wide dynamic margin.

And Pioneer's HPM-150 is built tough to handle every percussive note without missing a beat. Nominal input power is 125 watts. But, this system is so versatile, it can be driven successfully with amps ranging from 50 to 300 watts per channel (RMS). Pioneer's new HPM-150 speaker system. New meaning to the word super-high. Both in quality of reproduction and listening satisfaction.

Ploneer Electronics Australia Pty, Ltd. 178-184 Boundary Road, Braeside, Victoria 3195-Phone: 90-9011, Sydney 93-0246, Brisbane 59-7457, Adelaide 433379. Perth 24-9899.






AWA was attracting large crowds with such established brands as Denon, Revox and AKG. The company also presented a fine new range by Mitsubishi, including a superpower amplifier and matching preamp. Leroya demonstrated the SAE impulse noise reduction system and a turntable from Stanton employing a novel magnetic centre-bearing/ suspension system.

Two Australian manufacturing enterprises were Phase Sound, with an interesting and soon-to-be-investigated range of loudspeakers, and Audiosphere, whose ball-shaped speakers were emitting expectedly uncoloured sounds.

Sony, with two suites on the 29th floor, displayed the most comprehensive array of tape recording equipment at the show, representing open reel, cassette and Elcaset. Videotape equipment was also featured on a number of exhibits, and it seems likely that high quality video equipment will soon be a financially feasible proposition for those wanting such facilities as TV projectors and colour recording hardware for use, perhaps, as an adjunct to the hi-fi audio system.

A highlight of the show was Arena Distributor's room, with a selection of top British, American and Japanese equipment. The oriental contribution was Accuphase and Fidelity Research; the USA's was Audio Research and Mark Levinson - all regarded as products within the 'state-of-theart' bracket. From England were Gale speakers, claimed to have been much improved since a not totally favourable report, appeared in our companion magazine Hi-Fi Review. Also from the United Kingdom, this time from Scotland, was the Linn-Sondek LP12 turntable, informing everybody in absolute silence that all turntables are not equal, and last but not least from the wilds of Wiltshire, some twenty minutes' drive from Stonehenge, was the superb series of Naim amplifiers. We've already lent ears to the Naim 250 and have placed it well within our short list of top amplifiers; it happens to be very close to the top of that list

> Concrete sphere speakers (from Audiosphere) are based on work originally published by Harry F. Olsen in 1950. Response is remarkably clean.



Dynavector arm—displayed by Sonab, is articulated at the point arrowed.

EDS displayed and demonstrated a sophisticated range of speakers by Electro-Voice, models in the Interface series showing great audible promise, particularly for their prodigious bass performance.

The Accutrac turntable was also on display and gave many of us our first opportunity to see this computerised device. Made by Audio Dynamics Corporation – the manufacturers of the ADC pickup cartridges – this turntable employs a complete logic system which allows the user to programme the tracks on a record in an order which omits any tracks not wanted, but which will also repeat any favourite tracks.

The unit has a built-in infra red beam generator which is directed onto the record. The normal grooves on the record scatter the beam, but the unmodulated space between grooves reflects the beam back to a detector on the tone arm, so that the turntable can, in fact, sense the tracks.

To do complete justice to this year's CES, we would need the entire magazine. The audio gluttons amongst us had a feast, although as usual serious listening was well-nigh impossible, at least during the crowded periods when the show was open to the public. Despite this, the show makes a very valuable contribution by enabling listeners to see the extent of the range available at all price levels, to evaluate the potential of the hi-fi medium, and to discover where and when products on display are available.

We understand the Sydney CES will be held again next year and that accommodation is already being booked for the event. Those who missed this year's show can look forward to next year; it will be a show worth visiting if it's only half as good as this year's!

#### Valve Sound

A substantial number of ETI readers have asked us if we could run something on valve amplifiers - or 'valve sound' generally.

So far we have a couple of quite fascinating articles which purport to explain why valve amps sound different from transistor amps (although we're not convinced yet that the best of both do!) — and we've made some subjective comparisons between a couple of top quality valve amps and their transistor equivalents.

At this stage we would very much appreciate hearing from readers with special knowledge of valve amplifiers – and also from manufacturers (or their representatives) of valve amplifiers.

# OUR SECOND BEST IS BETTER THAN MOST OTHERS' FIRST BEST.

TDK's AD (Acoustic Dynamic) is one of the world's finest cassette tapes but not the best cassette tape made by TDK.

Our SA (Super Avilyn) has the edge but that's only if you're using the special bias/equalisation setting on your tapedeck.

However, if you're using the normal or standard setting, you'll have to settle for AD – second best.

Chances are you won't find anything better or with more consistent sound quality for decks with normal tape selector settings (or no selector switch at all). In other words, even if you don't own extravagant equipment, with AD you can still hear extravagant sound reproduction.

You see, because of AD's superior dynamic range at the critical high end, you'll hear any music that features exciting "highs", with amazing brilliance and clarity you won't get from any other tape.

But there is something else you should hear before you try TDK's AD. The price.

Unlike other so-called "super premium" cassettes, AD's price is down-toearth (that should make AD sound even better).

> There's just no comparison between ours and what others consider to be their best. So try the



second best cassette we've ever made – AD. Available in: C45 C60 C90 C120



SOLE AUSTRALIAN AGENTS: CONVOY INTERNATIONAL PTY LTD 4 DOWLING ST WOOLLOOMOOLOO 2011 TEL 357 2444 TELEX AA23111

### SOUND BRIEFS

MORE AND LESS WEIGHT FROM SME

AGS CASSETTE UNIT

AMW VALVE AMP

DUAL DIVERSION

FOR TURNTABLE

CONNOISSEURS

NEW NAIM

Having recently announced a new viscous damping attachment for 3009/11 Improved series pickup arms, SME now offers three new counterweights, extending the already available cartridge weight range of 4-9 gm to  $1\frac{1}{4} - 22\frac{1}{4}$  gm.

AGS (who made one of the first-ever Dolby-B equipped cassette units, best remembered in its Wharfedale DC-9 guise) has now introduced a superb low-price front loader. This is model DC-22, Dolby-B equipped, of course, and with a ±3 dB response of 28 Hz - 16 kHz at -20 dB level (our measurement, not their claim). Looks like bargain cassette units are definitely on the way.

Seen at the Sydney CES, and described in our special report, the prototype power amplifier from AMW Acoustic Labs uses a valve output stage and transistor drivers. Power output of this interesting hybrid design is claimed to be 100 watts RMS per channel.

For those wishing to play records upside down, Dual can supply the answer. One of the new 1249 belt-drive turntables was seen at London's recent Heathrow audio show playing a record while dangling from a chain attached to its front left corner. Wonder how they stopped the record from falling off?

NAP 250 is Naim's new power amplifier, soon to be available in Australia together with a new preamp and revisions to the existing preamp - these to meet the complaint from certain quarters that no tape monitoring facility four source/recording comparison was available on the early versions of the NAC-22 preamp.

A new turntable from Connoisseur has recently made its debut in Australia. This is the BD3, a three-speed belt-drive design. Expected retail price is around the \$200 mark, arm extra, but if the new model reflects the excellent price/performance ratio of earlier Connoisseur designs, it should be a winner.

# the right loudspeaker for most applications

#### HIGH POWER

High power loudspeakers are available as woofer, mid-range and tweeter units for high-fidelity applications. They have power capacities from 10 to 60 W, and are designed to be used in special combinations with appropriate cross-over filters and enclosures, and conform to the European high-fidelity standard DIN 45 500. Additionally, high power loudspeakers are available in full-range versions, specially

sultable for musical instruments, monitoring and public address systems.

#### MEDIUM POWER

Medium power loudspeakers, covering the full frequency range. They have power capacities from 2 to 10 W, and are mainly used in radios, televisions and audio products.

#### LOW POWER

With power capacities of up to 2 W, the low power types are mainly used in products like portable televisions and intercoms.

Our experts are always available to give you the benefit of their know-how and experience in all types of loudspeaker applications.

For further details contact: ELECTRONIC COMPONENTS AND MATERIALS, 67 Mars Road, LANE COVE. N.S.W. 2066. Tel: 427 0888 Melbourne: 699 0300 o Brisbane: 277 3332 o Adelaide: 223 4022 o Perth: 65 4199

PHILIPS

PHILIPS

**Electronic Components** and Materials

# PHILIPS

You like music loud, right? But you don't like distortion. Right. That's why there's JBL.


Most loudspeakers aren't nearly as efficient as JBL. Most loudspeakers require up to 4 times the amplifier power to play as loud as JBL. Four times!

With JBL you don't have to turn the volume up as much. You don't strain your receiver. There isn't as big a risk of distortion and clipping. If you've only got a small receiver, fine. That's all you need.

Then there's power handling capability. (That's a speaker's ability to handle power without breaking up.) If you have a really powerful amp or receiver, it won't do you much good unless you also have a loudspeaker that can handle it. JBL's are famous for their ability to handle power. That's one of the reasons the pros use them.

The real pros. Record companies like Capitol, Elektra, Warner Brothers, and just about every big rock group around. They need loud. And it can't be just any kind of loud. It has to be clean and pure and undistorted.

You can get that kind of sound. It's easy. All you need is a terrific loudspeaker. Like JBL.



L65—the smallest floor system JBL makes. Oiled wahut finish with smoked glass top. Cloth grilles in Midnight Blue, Rust Red or Earth Brown. L100-The three-way twin of a JBL professional studio monitor. Oiled walnut finish with blue, orange or brown air foam grille.



# We can handle it.

# The ultimate experience.



Model 1 Speaker Components: 8" bass driver low frequency 4" cone driver high frequency **Operational power:** 12 watts to 75 watts Cabinet finish: Hand rubbed oiled oak





P

P R

P

#### Model 5

Speaker Components: 2 each 4" frame cone drives high frequency 12" bass driver low frequency Operational power: 12 watts to 150 watts Cabinet finish: Hand-rubbed oiled walnut

Altec speakers provide a quality and clarity of sound by which other speakers are judged. Sound us out. Hear the difference at your nearest Hi-Fi Specialist. Models range from \$450 to \$3000 a pair. Sold and serviced nationally by Rank Australia.





19 

BBBBBBB

P P



V-15 Type III ..., critics called the Type III the finest cartridge ever when it was introduced. The ultimate test, however, has been time. The V-15's engineering innovations, the uniform quality, and superb performance remain unsurpassed by any other cartridge on the market today. 3/4 to 1-1/4 gram tracking force.



M24H the cartridge that does not compromise stereo reproduction to add four-channel capability. Superb stereo trackability and quadriphonic carrier signal retrieval. New hyperbolic stylus tip, high energy magnet, and low-loss laminated electromagnetic structure. 1 to 1-1/2 gram tracking force.



M95ED ... second only to the V-15 Type III in stereo reproduction. A thinner, uninterrupted pole piece minimizes magnetic losses. Its 20 to 20,000 Hz response remains essentially flat across the entire frequency range for excellent sound quality. 3/4 to 1-1/2 gram tracking force.



M91ED... excellent trackability at a lesser price. Shure Hi-Track has a smooth 20-20,000 Hz frequency response, ¾ to 1½ grams tracking force and an output voltage of 5.0mv per channel. Nude mounted diamond stylus tip.



M70EJ... the easlest way to upgrade your hi-fi stereo system without straining your budget. Baskally flat response is comparable to other brand cartridges costing twice as much. 1-1/2 to 3 gram tracking force.



SC35C... Shure professional studio phono cartridge actually improves on-the-air playback quality of all recorded material. Cutaway stylus grip design and 'band alignment point'. Frequency response 20 to 20,000 Hz.

# The People's Choice-World-wide.

From Singapore to London to New York, Shure hi-fi pickup cartridges outsell every other brand — according to independent surveys. And for good reason: Shure cartridges, no matter where they're purchased, are guaranteed to meet the exacting published specifications that have made them the Critics' Choice in every price category.

Distributed in Australia by Audio Engineers Pty Ltd, 342 Kent St., Sydney. Write for catalogue.



AUDIO ENGINEERS PTY LTD 342 Kent Street SYDNEY 2000 NSW

AUDIO ENGINEERS (VIC) 2A Hill Street THORNBURY 3071 VIC AUDIO ENGINEERS (QLD) PTY LTD 51A Castlemaine Street MILTON 4064 QLD

ATHOL M. HILL PTY LTD 33-35 Wittenoom Street EAST PERTH 6000 WA

AE124/FP

# **ADD-ON FM TUNER**

This 'add-on' FM tuner may be incorporated into an existing AM radio or hi-fi system. It may be assembled in many different forms. Design by Dr. B. R. Lewis of the University of Adelaide's Department of Physics.

THIS TUNER has a minimum of initial adjustments and few operating controls, it can draw its power from any widely varying available dc voltage source (for example, a power amplifier supply rail). Thus it is not intended primarily to compete with the 'free standing' designs published by ourselves and others. ref1.2 Although it has somewhat similar IC complements, it is nevertheless capable of equally excellent performance. Distortion of 0.1% and signal to noise of 70dB (unweighted mono) was exhibited by the prototype using an HP spectrum analyzer.

Many options are available, - in one extreme case the tuning could be preset by a trimpot, with no meters or switches at all: the board being built into an existing amplifier as an extra programme source using no additional panel space. In another extreme case a line operated power supply could be provided, a 10 turn helipot used as a tuning control, tuning, carrier strength and frequency meters provided, AFC, mute defeat and mono/stereo switches provided, with the whole unit built into a wooden box whose front panel could be graced by the above controls plus a stereo indicator LED. The cost in the above two cases is estimated to be about \$40 and about \$80 respectively.

#### **Practical Considerations**

The tuner is constructed on a small, single sided printed circuit board, the pattern for which is shown in Fig. 4. The components layout is shown in Fig. 2. The in/out connections have a 0.2" spacing and are designed to be compatible with the McMurdo do-ityourself plugs/sockets.

Piher trimpots are used throughout, all resistors are 0.5 W except R42, bypass capacitors are disc ceramic or TAG tantalum, and filter frequency determining capacitors should be mica, styroseal, or polyester for the larger values surrounding IC3. The external components shown in Fig. 2 are all optional except the tuning potentiometer RV6. No special constructional difficulties should be encountered.

#### Adjustments

Connect an antenna as shown in Fig. 2. Tune into the local stereo station by monitoring the stereo outputs with headphones or amplifier, ensuring that the mute defeat switch is on (closed) and that the AFC switch is off (connected to R36). Adjust RV4 until the oscillator signal at the test point (TP) reads 19.00 kHz or set RV4 halfway between the points at which the stereo LED comes on (anticlockwise and clockwise). Adjust RV5 until pins 6 of IC4,5 read about 6 V as read by a multimeter.

Observe pin 1 of IC2 with a high frequency oscilloscope and tune across the station, observing the rise and fall of the 10.7 MHz IF signal. Set the tuning so that this signal is maximized, thus ensuring that we are sitting centrally in the ceramic filter bandpass range. (If an oscilloscope is not available M2 may be used as an indicator of IF signal strength). Leave the tuning set and remove the secondary slug from L1. Adjust the primary slug so that the tuning meter is centred. Insert the secondary slug and adjust until maximum swing away from centre is observed on M3. Readjust the primary slug so that M3 is centred again. L1 is now adjusted.

Now detune the station slightly and turn the AFC on via SW3. Note that M3 swings towards centre from either side, confirming that tuning errors and thus distortion are decreased due to the action of the AFC.

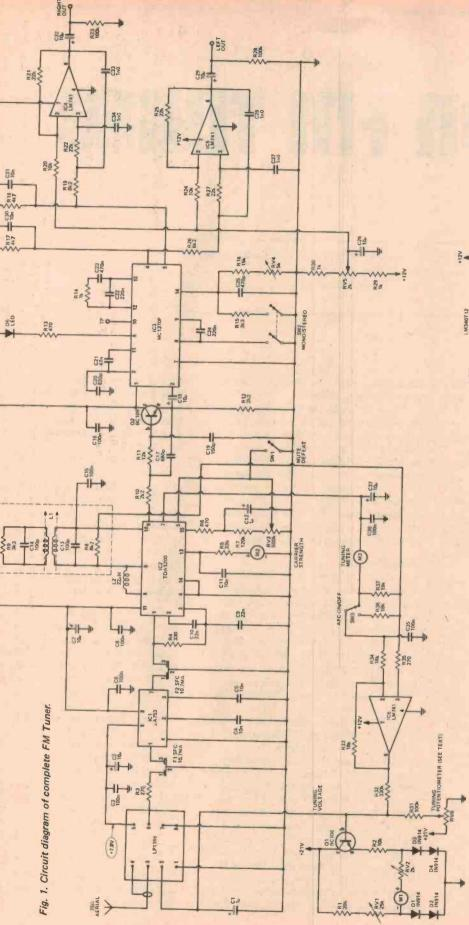
Tune off the station, open SW1, and adjust the mute level control RV3, for reasonably quiet interstation noise. Verify that the station output is not muted on this setting.

The following section applies only if the frequency readout capability is required. Connect the output of a VHF signal generator into the aerial terminals and set to 98 MHz (assumed accurate). Adjust RV1 until M1 is centred. Set the generator to 88 MHz and adjust RV2 to give maximum negative deflection on M1. Set the generator to 108 MHz and verify maximum positive deflection on M1. (Some interaction occurs here and successive adjustments are necessary). The exact frequency scale can now be calibrated on to the meter. If no instruments are available the following may be used as a rough guide: Frequency (MHz) Tuning Voltage

queriey	1	. arring	· oreage
88		2	
98		6	
108		18	

The tuner is now fully adjusted and operation of all the controls may be rechecked.



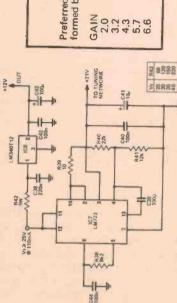


# **Circuit Description**

The full circuit for the tuner is shown in Fig. 1. The front end consists of the well known Mullard LP 1186 varicap tuned FM tuner module. At the time of writing this is still readily available. This module requires an 8V, 6 mA power supply (pin 5) and covers the frequency range 87.4 - 108 MHz with a diode tuning voltage range of 2-17V. Aerial (pins 3,4) and output (pin 6) impedances are  $75\Omega$  unbalanced and

n of course.

The IF signal from the LP1186 passes through the Murata ceramic resonator F1 to the IF amplifier IC1, R3 providing the correct input impedance match to F1. The output impedance of F1 and the input impedance of F2 are correctly matched by IC1 which has two separate outputs providing two choices of gain. In this circuit the lower gain is used (output



	filters	R22,27 12k 22k 22k 33k 33k 39k
TABLE 1 Preferred design values for VCVS filters formed by IC4, IC5.	for VCVS	R19,26 R 12k 8k2 6k8 5k6 4k7
	R21,25 R 10k 22k 33k 47k 56k	
	Preferred design val formed by IC4, IC5	GAIN R. 2.0 3.2 4.3 5.7 6.6
-	-	

ELECTRONICS TODAY INTERNATIONAL - SEPTEMBER 1977

ELECTRONICS TODAY INTERNATIONAL - SEPTEMBER 1977

the IF output centre frequency is 10.70±.05 MHz. Provision is made for an AFC input voltage, but in this circuit it was found more convenient to supply AFC as an additive correction on the tuning voltage (pin 2). The module has three stages, a tuned aerial and RF stage, giving good image and IF rejection, a separate oscillator stage for good signal handling, and a mixer stage with a double-tuned IF output circuit. Note that none of the adjustments on the LP 1186 should be tampered with. The tuning voltage is derived from

example, a push-button tuning control whose wiper provides the tuning voltage inclusion of AFC is a strong recommennarrow range trimpots is quite feasible. connected to provide an output voltage R39. This voltage is filtered and applied since extremely fine control is needed across the tuning potentiometer (RV6) distortion of the received programme ment on the varicap voltage is satisfied by the choice of a precision regulator systems could of course be used. For for the LP 1186 via R31. For general over the tuning voltage for minimum purpose use it is recommended that facility, the extreme stability requiredation. Other tuning potentiometer of 20-21V at pin 3, current limited by If it is not desired to have the AFC and a high quality helipot, but the IC7, an LM 723 precision regulator RV6 be a 10-100 k, 10 turn helipot the rough supply voltage (Vs) via using a set of voltage dividers and

Since the dependence of tuned frequency on the varicap supply voltage follows a pseudo-logarithmic law, some form of compensation is required to produce a linearly scaled frequency readout. Q1 and associated components form a crude logarithmic converter, and it happens that the out of balance current passing through the centre zero meter M1 is nearly linearly related to the tuned frequency.<sup>3</sup> If a frequency readout is not required Q1 and associated components may be omitted

pin 7), sufficient for city use, but if a higher sensitivity is desired it is quite easy to take the higher gain output (pin 5) instead. IC1 also includes a regulated power supply of 7.8V (pin 6) which is very convenient for powering the LP1186 module.

The amplified output from IC1 passes through the passband matched (same colour code as F1) filter F2, correctly loaded by R4, to the detector chip IC2, an SGS TDA1200 which performs the functions of FM amplification and detection, interchannel controlled muting, AFC output and carrier strength output. The TDA1200 is functionally identical to the TCA CA3089, but in the author's experience is better performed and much cheaper to obtain.

The carrier strength output (pin 13) may be used, if desired, to drive meter M2 via R5. The mute input (pin 5) takes the form of a dc volume control, and in this circuit, rather than the normal mute output (pin 12), the AGC output (pin 15) was used to control muting as a more sensible characteristic was observed. The mute level control RV3 can easily be set to receive a desired station strongly while largely eliminating interstation noise. The mute defeat switch SW1 is self explanatory. The external components involved

The external components involved with the quadrature detection of the FM signal are the RFC L2 and the double tuned 10.7 MHz tank L1. Constructional details for L1 are given in Fig. 3 and adjustment procedures follow later. Note that the can of L1 forms an integral part of the circuit board layout is adopted, and that the circuit will not work without it.

The AFC output (pin 7) of IC2, relative to the reference bias (pin 10) is inverted by IC6 and added via R32 to the voltage provided by the tuning octentiometer is such a proportion and phase as to hold the captured station over a reasonable range of tuning

voltage. In the future, when closely adjacent stations may exist in this country, less holding power will be desirable and R32 should be increased, or indeed the holding range limited to a maximum of less than the interstation spacing by back to back diodes across R33 or some such technique. At present the holding range is largely a matter of personal taste and it is fascinating to lower the value of R32 and watch the tuning control have virtually no effect as it is rotated through one turn or so. The AFC output current is measured

by the centre-zero meter M3 which acts as a tuning meter. The AFC may be switched out by SW3 without affecting the basic tuning voltage or the tuning meter action. Note that R35 is not strictly necessary but is used instead of a jumper for aesthetic reasons.

The detected output appears at pin 6 of IC2 and passes through the two pole VCVS active filter <sup>4</sup> formed by the network around Q2. This network has a response which is optimally flat to about 100 kHz and then rolls off sharply at 12 dB/octave above this, eliminating the undesirable effects of wideband noise<sup>3</sup>. Since the wanted components of the stereo signal extend only up to 53 kHz, these are unaffected by the filter.

The multiplex signal now passes to the input of IC3, an MC1310P FM stereo demodulator connected in a standard circuit as recommended by the manufacturers.<sup>5</sup> No inductors are required for this phase locked loop chip which provides an output (pin 6) to directly drive the stereo indicator LED (D5) when a 19 kHz pilot tone of greater than 20 mV RMS is received at pin 2. Full details of the operation of IC3 may be obtained from the manufacturer.<sup>5</sup> The 19 kHz output of the internal

The 19 kHz output of the internal divided down oscillator is brought out from pin 10 to a test point to allow ready frequency adjustment. The frequency is determined by the external

5 W wire wound resistor chosen accord-

12 V, is largely dissipated in R42, a

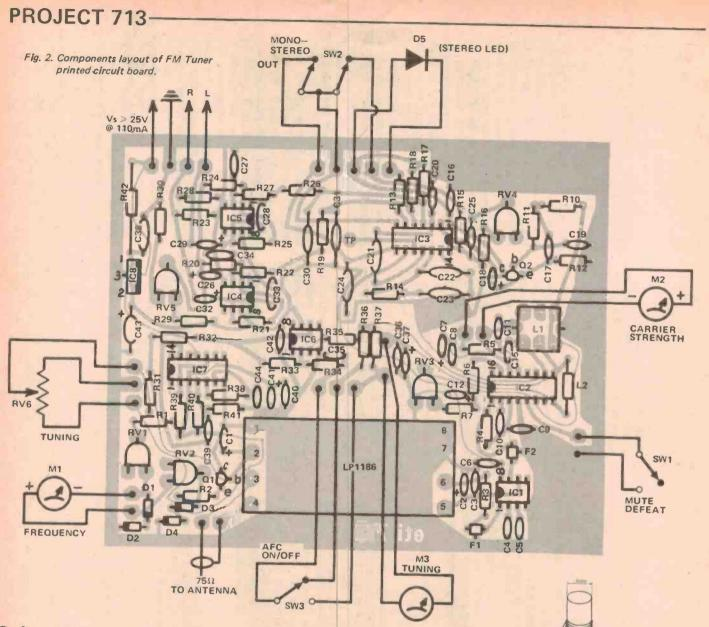
ing to the table on Fig. 1. IC8 does not

require a heatsink.

input voltage substantially greater than

network C25, R16, RV4, and these components should be selected high stability, tight tolerance types. (C25 mica or styroseal, R16 metal film). Mono operation of the circuit is accomplised by closing SW2 which disables the oscillator to prevent interference, and disables the stereo switch to prevent false lamp triggering.

the gain of these output filter/amplifiers individual purposes by changing R21,25 given in Table 1. With the circuit values via a standard three terminal regulator IC8. The circuit draws about 110 mA respectively, and pass to identical VCVS frequencies. All frequency determining increasing R21, 25 will produce a large changed as well according to the values excursions of typical programme mat-Most of the tuner runs from a 12 V rail obtained from the raw supply (Vs) C4,5. These provide a basic gain of 3.2 components surrounding IC4,5 should high stability. It should be noted that shown outputs of about 3 V peak to erial. RV5 sets the dc operating conditions of IC4, 5 to ensure that their outputs (pins 6) sit at half rail voltage. peak are obtained on the maximum channel outputs appear at pins 4 and 5 two pole active filters<sup>4</sup> centred around peak at the cut-off frequency). Thus if it is desired to change R21,25, then R19, 22 and R26,27 will have to be and excess power due to having an and have a response which is optimally internal rejection of the MC1310P of flat to 12 kHz and rolls off at 12dB/ once again be of accurate values and but this changes the shape of the frequency response (for example can of course be changed to suit octave thereafter. This adds to the The demodulated left and right 19 kHz and 38 kHz switching



#### Performance

The aerial sensitivity of the tuner has not been extensively studied, but is quite adequate for the normal metropolitan situation. IC1 has a choice of two gain options and wideband preamplification could be provided before the front end if fringe area reception were desired.

An HP spectrum analyzer was used to measure noise and distortion. Ultimate unweighted mono signal to noise ratio was found to be 70 dB while a distortion figure of 0.1% at 3V peak to peak output (mainly second harmonic) was obtainable if L1 was finely adjusted while observing the spectrum analyzer. For adjustment of L1 using the technique described earlier distortions of 0.2-0.3% (second and third harmonic) were obtained. These figures of course assume accurate tuning. Typical maximum output voltage was about 3 V peak to peak as stated earlier.

Specifications relating to RF performance are obtainable from the LP1186 data sheet.

#### References


- 1. "ETI 740 FM Tuner" ETI, P. 27, March 1976.
- 2. "Playmaster 146 AM-FM Tuner" EA, p. 48, September 1975.
- 3. "Novel Stereo F.M. Tuner" (part 2) J.A. Skingley and N.C. Thompson, Wireless World, p. 124, May 1974.
- "Operational Amplifiers Design and Applications" J. Graeme, G. Tobey, L. Huelsman McGraw-Hill p. 297, 1971. (The well known Burr-Brown handbook)
- Motorola Semiconductor Data Library. Vol 6, Series A "Linear Integrated Circuits" p. 8-19, 1975.

Fig. 3. Constructional details for quadrature coil L1.


#### PRIMARY AND SECONDARY

22 turns 34 B & S close wound on Neosid long 5 mm former and separated by 4 mm. 2 Neosid F16 slugs. R8,R9; C13,C14 are all connected to pins as shown and contained inside can.

Fig. 4. Printed circuit pattern for FM Tuner. Full size 142 x 118 mm.



PARTS LIST – ETI 713							
Resis <b>tors</b> R1 R2 R3 R4	all ½W 5% 39k 10k 270 330	R40 R41 R42 Potentiometers R∨1	22k 12k see text 25k trim	C32 C33,34 C35,36 C37 C38	10μ 16V tantalum 1n0 * 100n disc ceramic 10μ 16V tantalum 220n polyester		
R5 R6 R7 R8 R9 R10	33k 470 120k 8k2 3k3 2k2	RV2 RV3 RV4 RV5 RV5	2k " 500k" 5k " 2k " 10k-100k 10 turn rotary	C39 C40 C41 C42 C43 C44	100p ceramic 100n disc ceramic 10μ 16V tantalum 100n disc ceramic 100μ 16V electro 100n disc ceramic		
R11 R12 R13 R14 R15	12k 2k2 470 1k 3k3	Capacitors C1 C2 C3 C4,5 C6	$1\mu0 25V$ tantalum $10\mu 16V$ " 100n disc ceramic 10n polyester 100n disc ceramic	*low tolerance Inductors L1 L2 Semiconductors	mica or stroseal see text 22µ H RFC		
R16 R17,18 R19 R20 R21,22	15k 4k7 8k2 10k 22k	C7 C8 C9,10 C11 C12	10μ 16V tantalum 100n disc ceramic 22n polyester 10n '' 1μ0 25V tantalum	IC1 IC2 IC3 IC4–IC6 IC7	μΑ 753 TDA 1200 MC 1310P LM741 LM723		
R23 R24 R25 R26 R27	100k 10k 22k 8k2 22k	C13,14 C15,16 C17 C18 C19	100p ceramic 100n disc ceramic 680p * 10µ 16V tantalum 150p *	IC8 Q1 Q2 D1-D4 D5	LM340T12 BC108 BC109 1N914 LED		
R28 R29,30 R31 R32 R33 R34 R35 R36,37 R38 R39	100k 1k 100k 330k 18k 18k 270 18k 8k2 10	C20 C21 C22 C23 C24 C25 C26 C27,28 C29 C30,31	820p ceramic 47n polyester 220n " 470n " 220n " 470p ceramic 10μ 16V tantalum 10μ 16V tantalum 10μ 16V tantalum	Miscellaneous PC board ET SW1 SW2 SW3 M1 M2 M3 F1,2 Tuner modu	SPDT toggle DPDT toggle SPDT toggle ±100μ A centre zero 200μ A ±100μ A centre zero 10.7 MHz filter SFC10.7MA		



### Bang & Olufsen's Beosystem 901.

### Here's a music system worth listening toespecially after you've heard the price.

The Beosystem 901 is a complete music centre especially designed for people who want sound excellence without spending a fortune — an alternative that meets their expectations for sound-reproduction quality — and then some!

With the Beosystem 901 Bang & Olufsen design and technology concentrates on the most essential qualities while dispensing with those adjustments and selections that aren't really necessary.

The individual components are perfectly matched both technically and aesthetically. This way you get the most out of the quality you pay for. The Beomaster 901 The

heart of the system: a stereo amplifier of 2 x 20 watts RMS power output and less than 0.5% distortion. AM/FM radio tuning. Inputs for turntable and tape recorder, and outputs for 2 sets of speakers and headphones.

The Beogram 1100 The fully automatic record player with all its technological supremacy concealed beneath the surface. All operations are concentrated in the one control, making Beogram 1100 so simple to use — even your guests won't have any problems.

Beovox Uni-Phase S30 Speakers A matched pair of Bang & Olufsen S30 Uni-Phase loudspeakers provide clearer more natural sound reproduction, without phase distortion, completing the Beosystem 901.

Now at the new price of \$955.00 Beosystem 901 represents better value than ever! What you get is sound-quality and technical specifications surpassing those normally found in this price area. See and hear Beosystem 901 at the Bang & Olufsen stockists mentioned below.


#### Bang & Olufsen even our smallest systems are simply the best.

Victoria Danish Hi Fi, Shop, 9, Southern Cross Hotel, Melbourne. Telephone 63 8930. Danish Hi Fi, 698 Burke Road, Camberwell. Telephone 82 4839. Turner Audio, 35 Peel Street, Ballarat. Telephone 32 2042. New South Wales Convoy Sound, 4 Dowling Street, Woolloomooloo. Telephone 357 2444. Convoy Sound, 387 George Street, Sydney. Telephone 29 4466. Queensland Brisbane Agencies, 72 Wickham Street, Fortitude Valley. Telephone 221 9944. Western Australia Danish Hi Fi, 308 Walcott Street, Mt. Lawley. Telephone 71 0100. South Australia Ernsmiths, 50 King William Street, Adelaide. Telephone 51 6351.

# DENON The Professional Audio Brand

providing a direct drive system with the following features:---

HIGH ROTATIONAL ACCURACY LARGE DIAMETER TURNTABLE EQUIPPED WITH STROBOSCOPE • RUBBER & FELT INSULATORS INDEPENDENT CUEING LEVER HIGH SENSITIVITY TONE ARM • WOW AND FLUTTER OF LESS THAN 0.04 PER CENT (WRMS) at 33-1/3 rpm



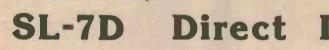
Cueing lever Speed control knob

Main weight

Speed selector knoh

Power on-off knob

In other words, the



MOVING MAGNET CARTRIDGE

**DL-107** 

Output voltage: 2.0 mV (1 kHz 50 mm/sec) Frequency response: 20~30,000 Hz

Tracking force: 2.0 ± 0.3 gr Compliance: 8 x 10-6 cm/dyne Weight: 8 gr

## MOVING MAGNET CARTRIDGE

## **DL-109D**

Output voltage: 3 mV (1 kHz 50 mm/sec) Frequency response: 20 ~ 50,000

Hz Tracking force: 1.8 ± 0.3 gr

Compliance: 9 x 10<sup>-6</sup> cm/dyne Weight: 7.5 gr

For further information please contact



Hi-Fi Equipment Audio 554 Parramatta Rd., Ashfield. NSW. 2131 Telephone: 797-5757 AMALGAMATED WIRELESS (AUSTRALASIA) LIMITED LAUNCESTON 44 5155

CANBERRA NEWCASTLE MELBOURNE BRISBANE TOWNSVILLE 953431 25166 5604533 441631 796155 ADELAIDE 2722366 PERTH 710888 HOBART 34,5266

AD A4

## **SL-7D Direct Drive Turntable**

INTEGRATED STEREO AMPLIFIER

DENON

## SA-3300

- Wide power band (5Hz-55kHz/-3 dB at rated output).
- Audio muting switch.

30W Rated output 30W Dimensions 390 (W) x 145 (H) x 258 (D) mm.

AM/FM STERED TUNER

......... DENON

High performance MPX circuit uses phase lock loop circuit.

ST-3300

Automatic muting circuit and high blend switch.

## Get into hi-fi photography. Get onto Minolta.

There are times in the life of every man when he wants to keep a record of what's happening, but doesn't want to lug a lot of gear around.

**IT'S FROM PHOTIMPORT** 

Enter the new world of pocket photography. Cameras so small they will actually fit into your pocket; so easy to use you hardly need read the instruction book (though we recommend that you do).

Get down to your photo store and have a look at the Minolta pocket cameras with built-in flashguns and easy cartridge loading. Ask them to show you the unique Minolta 110 zoom camera, a breakthrough in design that weds pocket size to through-thelens viewing characteristics.

And speaking of lenses, every Minolta is fitted with a genuine Rokkor lens. Get onto one.

Minolto DEPEND ON IT

For free colour brochures, write enclosing two 18 cent stamps to: Photimport (Australia) Pty Ltd, 69 Nicholson St, East Brunswick, Vic 3057.

minoll.

PM19947J

polta

AUNSALA SOE

minolte

ABOEN SAR

## Project 604-

# ACCENTUATED BEAT METRONOME

This metronome design accentuates one beat out of every bar to help with complex rythms.

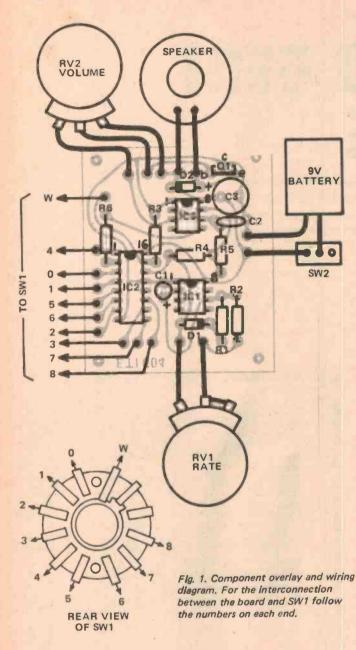
IT SEEMS THAT a sense of rhythm is acquired by aspiring musicians as they practise, rather than being an inborn ability. Many people don't have an 'easy' sense of rhythm, and the majority of people, if left to themselves in keeping a rhythm, will speed up or slow down slightly without realising it.

This project is an electronic version of the familiar mechanical metronome. However, we have used the potential of electronics to improve on the old design and have come up with one which will always accentuate a particular beat in the bar, e.g. 3/4 for waltzes. This can be a great benefit to those starting out in music, and can also help the more advanced musician with those awkward rhythms!

SPECIFICATION - ETI 604					
Rate	1 / sec. to 15 / sec.				
Beat	Off, 1-1 to 1-9				
Output power 9 volt supply	8 watts peak				
Output frequency	800 Hz, 2500 Hz				
Power supply	6 – 15 volts dc				



## Project 604



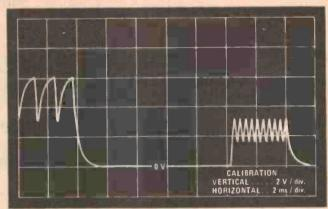


Fig. 2a. Waveform on pins 2 and 6 of IC3.

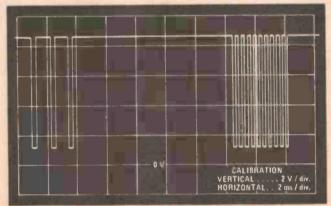


Fig. 2b. Waveform on pin 3 of IC3.

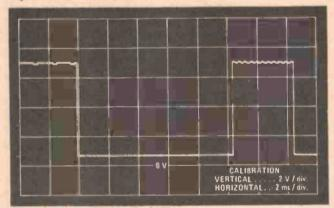


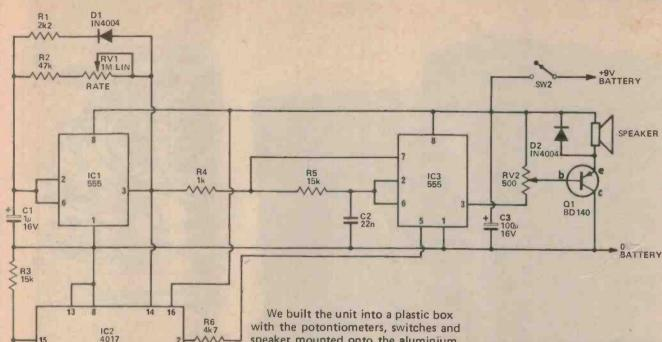
Fig. 2c. Waveform on pin 3 of IC1. On these waveform diagrams the beat rate has been increased to show the two different outputs available.

#### **Design Features**

The metronome designs published so far simply use a dc pulse to drive the loudspeaker. The only way to change the sound of this type of output to give the accentuation required and to maintain an even beat is to change the amplitude. As this is not very satisfactory we decided to use a tone burst method instead.

Initially we tried a pulsed LC network which produced a very good sound but was a little complex and expensive so we finally decided on a pair of 555 timers. With this system we alter the tone frequency simply by

PARTS LIST – ETI 604						
Resistor R1 R2 R3 R4 R5 R5 R6	all ½ W, 5 % 2k2 47k 15k 1k 15k 4k7	Semiconductors IC1 IC2 IC3 Q1 D1, 2	NE555 timer 4017 decade counter NE555 timer BD140 transistor 1N4004 diode			
Potentiometers RV1 RV2 Capacitors C1 C2 C3	1M lin rotary 500 ohm lin rotary 1µ0 16V 22n polyester 100µ electro	6 AA size ba 3 knobs SW1 single p	e battery holder			



#### Fig. 3. Circuit diagram of the metronome.

40

11

varing the control voltage on the 555 driving the speaker. The other 555 timer is used to give the time between beats and the duration of the burst. A 4017 is used to count the beats and at the required time changes the control voltage of IC3.

When designing the PC board we considered mounting it on the rear of the wafer switch. However due to the number of different switches available we used wires to interconnect the switch to the PC board. The switch we used in the prototype was the OAK type as it was more readily available and also Australian made.

#### Construction

15

The unit is simple to build if the PC board is used. Assemble the board with the aid of the overlay diagram taking care to insert the transistor, ICs, diodes and the capacitors the correct way round. Some care should be taken in handling the 4017 IC; the pins should not be touched more than necessary and as well as it being the last component installed, pins 8 and 16 should be soldered first.

speaker mounted onto the aluminium front panel. The front panel was first drilled including a large hole for the loudspeaker then after spraying it white a Scotchal panel (plastic type) was fitted. This panel is flexible enough to allow the sound to pass through it without needing a special grill cloth. The speaker itself was glued to the panel with quick dry epoxy.

The PC board was mounted using double sided tape onto the rear of the speaker although it can be mounted in the rear of the box. The potentiometers, switches and speaker can be connected with hookup wire as shown in the overlay-wiring diagram. When connecting the battery ensure the polarity is correct as the unit will be damaged if it is reversed.

#### Late News

In our prototype we used nicad batteries which have a low internal resistance. Later we discovered when using standard dry cells that a slight irregularity occurred on the accentuated beat due to battery voltage fluctuations. If this is a problem with your unit it can be cured as follows:

. Cut the PC board track between pin 8 of IC 1 and the point where the wire from SW 2 is joined and fit a diode (1N914 etc.), cathode to IC8, across the break.

2. Add a 100 µF 16 V capacitor across pins 1 and 8 of IC 1 (+ve to pin 8).

3. Add a 10 µF 16 V capacitor across pins 1 and 5 of IC 1 (+ve to pin 5). Alternatively, buy some nicads!

## HOW IT WORKS - ETI 604

The operation of the unit is relatively simple. IC3 acts as an oscillator which operates if the output of IC1 (pin 3) is high; i.e. about 8 volts. The frequency is determined by R5 and C2 and the voltage set on pin 5 of that IC. With the values used the two frequencies produced are about 800 Hz and 2500 Hz. The output of IC3 is shown in Fig. 2b and after being attenuated ( if required ) by RV2, is buffered by Q1 which drives the speaker. The diode D2 is used to prevent reverse voltage from the speaker damaging QI.

The first IC is used to generate the tone duration (about 4 ms.) and the time interval between beats. The interval is adjustable by RV1 while the tone duration is set by R1. Diode D1 isolates R1 in the interval period. The output of ICI is shown in Fig. 2c.

The output of IC1 also clocks IC2 which is a decade counter with ten decoded outputs. Each of these outputs go high in sequence on each clock pulse. The second output of IC2 is connected to the control input of IC3 and is used to change the frequency. Therefore the first tone will be high frequency, the second low and the third to tenth will be high again. This gives the 9-1 beat. If the reset input is taken high the counter reverts back to the first state. We use this to limit the sequence length to less than ten by taking the appropriate output back to the reset input. If for example the 5th output is connected to the reset, the first tone will be high, the second low, the third and fourth high, then when the 5th output goes to a 'l' it resets it back to the first which is a high tone. We then have 3 high and one low tone or a 3-1 beat. Actually the 5th output goes high only for about 100 ns. while the counter resets.







Fig. 5. Artwork for the front panel shown full size.





Flg. 4. Printed circuit layout. Full size 60 x 50 mm.

#### SCOTCHCAL OFFER

Scotchcal panels ready to stick on are available from Electronics Today at \$3.00 each. Send order together with a stamped addressed envelope-size at least 160 x 100 mm.

Address to Scotchcal Offer 604, Electronics Today, 15 Boundary Street, Rushcutters Bay. 2011





## **Pierre De Taille** 3 Howard St, Perth 6000 Phone 216187

- Computer boards, 15c per transistor, resistors and caps free min. \$5 P&P \$1
- D.C. Generator 30V 134/200A S/Hand very compact, ideal for welder \$50 P&P \$10
- Rotary switches ex telephone exch. 50 pos. 8 lines/100 pos. 3 lines 2 digits \$6 each P&P \$3.
- Saw blades, jewellers', for metals \$1/doz \$5/6 doz P&P incl.
- Aircraft panel switches, heavy duty SPST \$1/3 DPST \$2/3 P&P \$1
- Mikes carbon 50c P&P 60c Antique telephone handpieces \$10 P&P \$2.25
- Gyro compass ex aircraft, with spec's \$20 P&P \$3.60
- Telephone dials, use as pulsers \$1 P&P 60c.
- Relays ex telephone ass. Impedances some with holding coil, specify your needs 50c plus 10c per contact P&P 60c.
- Brackets and spacers (mixed) from dismantled equipment kept paired and with own screws, a time saver for any project, under 6" \$1.50/lb over 6" up to 12" \$1/lb, min 4lb P&P \$2.70.
- Screws, salvage, assorted, many with nuts on and lots matching, a time saver for 1 off projects \$3/Ib P&P 60fl
- Watch modules, LED New, install a clock in your equipment, \$10 no batts, P&P incl
- Solar powered watches LCD 8 functions stop watch \$99.50 P&P included
- Tripoli polishing compound for high gloss on metals \$1/stick P&P 60c
- Enamelled wire, odd reels, state your needs in mm.
- Transformers, state your needs, also salvaged armatures.
- Materials, aluminium sheet & shapes, stainless steel, etc., chemicals, etc., if you have given up looking for it, send stamped SAE and ask.
- Gifts for your Girl, XYL, etc., solid sterling Silver & 9K gold jewellery, modern deslgns, order from your bench and save time at Xmas, send stamped SAE for details.
- On the fringe books, ESP, Occult, yoga, etc., stamped SAE for list.


Send stamped SAE for current stock list, or \$2 subscription to monthly update list. Unusual 1 or 2 off will not be advertised outside the stock lists.

P&P has been calculated on the farthest destination within Australia, excess postage, credited, extra goods added, or refunded, state which.



## For transistors you can depend on

General purpose Switching RF FET's Power Photo Transmitting



Electronic Components PHILIPS

and Materials

\*

**ELECTRONICS TODAY INTERNATIONAL – SEPTEMBER 1977** 

153 0191

## SIEMENS COMPONENT CATALOGUE

## 615 PAGES OF PROFESSIONAL COMPONENTS THAT HAVE EARNED FOR SIEMENS AN INTERNATIONAL REPUTATION FOR QUALITY AND RELIABILITY.

THE RANGE OF COMPONENTS COVERS:- MICROPROCESSOR'S, PROM'S, RAM'S, EDGE CONNECTORS, MAGNETO-RESISTORS, HALL EFFECT DEVICES, MAGNETICALLY CONTROLLED SWITCHES, TOUCH CONTROL IC'S, OPTO-ANALOGUE LED DRIVERS, SPEED CONTROLLER IC, 4-DECADE COUNTER IC with programmable pre-scaler input, PHOTOVOLTAIC CELLS, PHOTODIODES, PHOTOTRANSISTORS, red,green, yellow and infra-red LED's, LED ARRAYS, OPTO-COUPLERS, DISPLAYS, ANALOGUE & DIGITAL IC's, TRANSISTORS, DIODES, SCR's, TRIAC's, MICROWAVE COMPONENTS, PTC & NTC THERMISTORS, POT CORES, POWER SEMICONDUCTORS, TRANSFORMERS, CHOKES, RELAYS, HEAT SINKS, PRINTED CIRCUIT BOARD EDGE CONNECTORS, RFI SUPPRESSION DEVICES, CAPACITORS, only 500 SIEMENS CATALOGUES available ex stock, Price \$5.00 including post & pack. **RESISTORS**, etc.

The following devices are available ex stock at low introductory prices: Application notes (up to 23 pages) supplied free with devices.

UAA 170 analogue LED driver \$3.20 UAA 180 analogue LED driver \$3.20 SAJ205 staircase voltage generator\$8.90 SAJ410 7-stage frequency divider \$1.70 SAJ341 programmable 4-decade coun-ter/clock IC with reset \$14.50 SAS 201, 211, & 221 magnetically controlled switch (4-pin IC) \$3.50 INFRA-RED KIT consisting of 6 infra-red LED's and infra-red receiver plus 23 pages of transm. & receiver circ. \$9.50

## PHOTOSENSITIVE PC BOARDS & LABELS

Without the need for a darkroom or expensive exposure equipment you can, in a few minutes, produce PCB's name-plates and frontpanels of a fully pro-fessional standard.

PCB's or self-adhesive plastic & metal labels may be produced from artwork taking the form of opaque areas on a transparent or translucent sheet, either drawn, printed, typed, or laid out with PC board drafting aids.

The PCB's or labels are exposed for a few minutes to UV light (eg. UV flourescent tubes or sun tan lamp) through the artwork, and developed by swabbing with one chemical in each case. A negative reproduction results, and is ready for etching (PCB), or for use after drying (label).

If a positive reproduction is required, only one intermediate step is added; the exposure and development of an Image Reversal Film, to take the place of the artwork in exposing the final product. The film is safe in ordinary room lighting, as are the other pro-ducts.

After drying, (no washing required) the labels may be sprayed with a protective laquer.

#### PHOTOSENSITISED PC BOARDS

Fiberglass	phenolic
single s. double s.	single s.

3"x 6" \$1.40 \$2.10	\$1,20
6"x 6" \$ 2.40 \$ 3,30	\$1.85
6"x12" \$ 4.20 \$ 5.60	\$3.30
12"x12" \$ 7.85 \$10.50	\$6.00
12"x18" \$11.50 \$13.30	\$8.60
DEVELOPER 4500 (bottle)	\$2.80
ETCHANT (bag)	\$2.00
RESIST STRIPPER(jar)	\$2.00
RESIST STRIFFER(Jal)	\$2.00

Electroless plating solutions:-
TIN PLATING SOLUTION (jar) \$3,50
GOLD PLATING SOLUTION (íar)\$4.50
GOLD PLATING SOLUTION (ar)\$4.50 REVERSING FILM 8007 (used to ex-
pose PC boards & labels). Size 25x30cm
pkt of 2 sheets \$4.50
pkt of 10 sheets \$18.50
DEVELOPER 8500 to suit above film
and labels 11 itre bottle \$4 20

METAL LABEL MATERIAL (25x30cm)

TCA955 Motor speed controller<br/>SBV566 Hall Effect Device\$2.80FP30L 100E Magneto Resistor<br/>LD41 red LED\$0.32LD55 yellow LED\$0.32LD55 yellow LED\$0.32LED Holder to suit above LED's<br/>LD460 red LED array (10 LED's)<br/>LD460 yellow (as above)\$2.80LD260 Infra-red (as above)\$2.80LD260 Infra-red (as above)\$10.60BPY11/III Silic, photovoltaic cell<br/>AA521 Op Amplifier\$0.40SAJ141 1000:1, 100:1, 10:11C\$3.45

ea. \$3.60 ea. \$3.60 ea. \$3.60 \$32.00 8001 RED on aluminium 8005 BLACK on aluminium 8009 BLUE on aluminium per 10 (mixed if desired)

## PLASTIC LABEL MATERIAL (25x30cm)

8011 RED on white ea. \$3.60 8012 BLACK on transparent ea. \$3.60 8013 YELLOW on black ea. \$3.60 8015 BLACK on white ea. \$3.60 8016 BLUE on white ea. \$3.60 8018 GREEN on white ea. \$3.60 9018 GREEN on white ea. \$3.60 9018 GREEN on white ea. \$3.200 GREY SCALE for determining correct exposure time \$4.00 Gloss clear coating 3900 for metal & plastic labels per spray can \$5.80 Matte clear coating 3930 for metal labels only per spray can \$5.80 PLASTIC & METAL LABEL SAMPLE KIT with REVERSING FILM, DEVE-LOPER & GREY SCALE \$14.50

ULTRA-VIOLET LIGHT KIT (tube, ballast, starter & sockets) \$13.50 per kit

SOLID STATE TIMER KIT with 3 timing ranges 0-10sec. 0-100 sec. & 0-1000 sec. with solid state relay, com-plete with case assembled \$55.00

with any order we will supply full technical instructions free of charge.

300 MHz FREQUENCY METER KIT Five types of module plug into a back plane to provide a customized system to measure frequency (with variable gating period, display rate, leading zero suppression, and non-blinking latched display) and period (to a reso-lution of 100n5, separate TTL compa-tiable START, STOP, RESET, SPLIT, DISPLAY UNLATCH inputs). Modularity enables optimal choice of sophistication or economy. BCD data is available for interfacing to a micro-processor or data logger. The modules may be purchased sepa-rately assembled or in kit form. 1) Counting & display decade with latch BCD outputs & leading zero blanking. 2) 0.002% or better crystal time base **300 MHz FREQUENCY METER KIT** 

SASS80 4-channel TOUCH CONTROL
IC \$4.85
FYH104 ECL 8-input NOR/OR \$0.70
FYH124 ECL dual 4-inp.NOR/OR\$0.70
TCA345A Threshold value switch.
(schmitt trigger) 2-7 V operation input
imp. over 10MOhm, up to 40mA out-
put current \$1.60
Precision Capacitors, sealed in metal can
with solder lugs, 3 types available:- 3uF, 1% tolerance, 250V DC \$2.50
3uF, 1% tolerance, 250V DC \$2.50
5uF, 1% tolerance, 250V DC \$2.70
8uF, 1% tolerance, 250V DC \$2.95
Polor, precision relay, 6-12V DC \$1.00
Note:- Prices apply to existing stock
only

- I TOUGH CONTRO

CACCOO A .h.

with decade outputs from 0.1Hz to 10MHz. 3) Control module. 4) 40 MHz preamplifler module. 5) 300 MHz preamplifler/prescaler mo-dule.

For descriptive literature and price list sen S.A.E. marked 300 MHz DFM.

#### UNDER DEVELOPMENT

large size (up to 4.6" high 7-segm. LED Displays single digit and multiplexed up to 8 digits, very high brightness, with brightness control, CMOS input's plus large size alpha-numeric displays. plus large size alpha-numeric displays. display colours, red, green or yellow.

#### COMMODORE

SR-4148 R Scientific Calculator with Ni Cad Batteries & Charger Sales tax exempt Sales Tax paid to clear \$32.50 \$35.38

SR-4190R 108 function calculator has trig. & hyperbolic trig. functions, rect-angular to polar & deg.- rad. single key complex number operations, all statistical funct.,metric conversions, deg. to deg.- min.- sec., addition & sub-traction of hours-minutes-seconds and conversion to decimal hours.

### send S.A.E. for all Calculators

#### coming soon:


COMMODORE COMPUTER SYSTEM Called PET 2001, the system compri-ses:- Microcomputer with 4K bytes of RAM, 12K bytes of ROM containing BASIC and operating Sytem, Video display (25 lines of 40 characters), 73 key, keyboard, cassette memory. Input/output via Hewlett-Packard Inter-face bus, so plotters, printers and Floppy Disc may be added to the sys-tem. Projected US Price \$495.00. Australian Price not determined. Please send S.A.E. marked PET 2001for further details.

Post, pack & insurance \$3.50 per order

- W.H.K. ELECTRONIC & SCIENTIFIC INSTRUMENTATION 2 Gum Road, St. Albans 3021 Vic. Tel. (03) 396 3742 Telex AA33321

# Introducing Stanton's <u>new</u> 8815 Cartridge

the Professional calibration standard



Stanton's 881S Professional Calibration Standard represents the first in a development of a whole <u>new</u> generation of cartridges.

Its whole design concept is based on producing a cartridge which would have the highest possible ability to protect records.

This requires a brand new tip shape ... the 881 has it ... It is the Stereohedron<sup>®</sup>.

This demands a brand new magnet...the 881 has it...a magnet of an exotic rare earth compound, which, because of its enormous power, is far smaller than ordinary magnets. It also is positioned closer to the center of rotation for low Inertia.

This requires a brand new construction principle ... the 881 has it ... in this Instance, it's an Improved patented suspension. This new construction principle plus all the features mentioned earlier produce a cartridge whose performance is beyond compare. The Calibration Concept was an outgrowth of the needs of the recording industry ... for a cartridge of sufficient sophistication to be used as a primary calibration standard in system checkouts for linearity and equalization.


Stanton succeeded in producing such a cartridge as is evidenced by the almost universal acceptance of calibration standard cartridges by engineers, music critics and musicians. Today, Stanton has developed the <u>Professional</u> Calibration Standard, which supersedes all previous calibration cartridge products in terms of overall excellence.



Sole Australian Distributors

Head Office, WA : 156 Bailway Pde., Leederville 6007, Phone 381 2930.

Head Office, W.A.: 156 Railway Pde., Leederville 6007. Phone 381 2930. N.S.W. Office: 100 Walker St., North Sydney. 2060. Phone 922 4037. VICTORIA Office: 103 Pelham St., Carlton. 3053. Phone 347 7620.



# Met. Research

The Australian Bureau of Meterology and CSIRO have collaborated in the design of a buoy which will tell us of the meterology of the Indian Ocean.



Fig. 1. Met Officers launch a buoy for testing.

THE AUSTRALIAN bureau of Meteorology, which is part of the Federal Government Department of Science, is spending \$350,000 on a drifting buoy programme as part of Australia's contribution to a world wide meteorological experiment aimed at improving the quality of weather forecasting. Australian industry is already involved in this programme following the letting of a contract for the manufacture of 50 buoy hulls. It is expected that tenders will be called soon for the fabrication and calibration of the electronic instrumentation system and the subsequent assembly of the complete buoys. The Bureau is already procuring the necessary electronic parts for supply to the successful contractor.

The buoys, which are to report sea surface temperature and atmospheric data, are to be produced by September 1978 to enable ocean deployment by December of the same year. They are based on the already proven Bureau/ CSIRO design, which, in a pilot drifting buoy programme still in progress, has demonstrated ocean performance in excess of 450 days of reliable service which is a world record. The other countries producing buoys are at an earlier stage of buoy development.

The spar shaped buoys (see Fig. 1), are 5.3m long and weight 105kg. They employ a polyvinyl chloride and fibreglass hull developed by CSIRO Division of Fisheries and Oceanography. The instrumentation electronics is of Bureau of Meteorology design except for several specialised sub units of US manufacture. The energy source is a 70 ampere hour alkaline manganese battery pack.

#### **Drifting Network**

These buoys, together with other types now being developed by France, Canada, Norway and the United States, will bring the total number of buoys in the experiment to 300. These are to be deployed to constitute a drifting network, (see Fig. 2), in the southern hemisphere oceans in the band between 20° and 65° south latitude. It is expected that most of the Australian buoys will be deployed in this band

**ELECTRONICS TODAY INTERNATIONAL - SEPTEMBER 1977** 

# Buoys

between about 70<sup>o</sup> and 180<sup>o</sup> east longitude (i.e. mid Indian Ocean through to New Zealand) by Antarctic relief ships and commercial shipping during their regular schedules.

Data from the buoys will be collected by orbiting satellite and used in the First GARP Global Experiment (FGGE) which involves a combined observing system including drifting buoys and balloons, satellites, aircraft, specially deployed ships and ground stations. FGGE will involve national meteorological services and many other scientific organisations around the world in a coordinated effort to obtain meteorological data for the entire globe for a period of one year from December 1978. GARP (Global Atmospheric Research Program) is a joint undertaking by the World Meteorological Organisation (WMO) and the International Council of Scientific Unions (ICSU).

FGGE will mark the culmination of more than 10 years of international planning and will provide the comprehensive data base for subsequent research and development. Australia is a member of the 12 nation intergovernmental panel charged with the coordination, planning and execution of the experiment.

#### **Tropical Effort**

Much of the data will flow from the existing global meteorological observing network and from geostationary meteorological satellites provided by the US., USSR, Japan and the European Space Agency. Special efforts are however being planned for the tropics and data sparse southern hemisphere. The planned drifting buoy network, including the 50 Australian buoys, will play a critical part in the southern hemisphere.

Buoy data, collected by the orbiting satellites, will be received by a satellite ground receiving station when over North America, from where they will be relayed to a buoy data processing and control centre at Toulouse in France which is being established by France as part of its contribution to FGGE. This processing will include the determination of buoy location to within 5km using the satellite observed doppler shift in buoy radio transmissions.

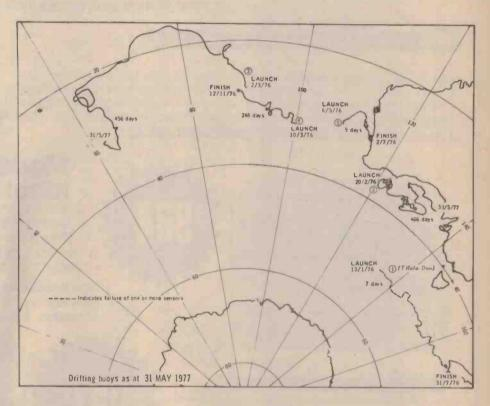


Fig. 2. The paths of previous tests.

#### **Better Forecasting**

The data output of the Toulouse centre will be recorded on tape for transfer to the FGGE World Data Centres.

There will also be an output linked into the meteorological global telecommunications network, which it is expected will provide valuable buoy observation data in Melbourne in sufficient time for real time forecasting operations.

The satellite based telemetry system used to collect and process data received from the buoys during FGGE is expected to be available for use with drifting buoys through to at least 1985.

#### **Electronics** Calibration

The Bureau's contract requirements will include the need to calibrate the temperature measuring electronics over the range  $-5^{\circ}$ C to  $+35^{\circ}$ C, with an accuracy of  $0.3^{\circ}$ C traceable to the National Association of Testing Authorities (NATA) and barometric pressure measuring electronics is to be calibrated over the range 920 mb to 1048 mb, with an accuracy of 0.3 mb also traceable to NATA standards.

Due to the nature and importance of the application of the completed buoys it will be necessary for all sub-assemblies to be subjected to a "burn-in" phase. This is to include vibration testing in addition to temperature cycling of all circuit assemblies including the transmitter which will be a commercial unit. The Bureau's prototype instrumentation comprises a power regulator, a timing controller, temperature electronics and pressure electronics. Approximately 200 individual components are used in the assembly of these four units.

Tender documentation will be available in August from the Purchasing Office, Department of Administrative Services. Queries of a technical nature should be directed to the Bureau of Meteorology on (03) 6694167.

# TRIO Test Instruments from DICK SMITH \*ALL PRICES INCLUDE SALES TAX

## Oscilloscopes

TRIO Oscilloscopes are backed by a full 12 month parts and labour guarantee. The three top-of-the-line units use an advanced DC to DC converter in the EHT section — they are computer designed to minimise internal wiring, and incorporate state of the art technology in the trigger and sweep circuits. All this adds up to reliable, trouble-free operation at a price that embarrases the oposition! Trio — from Dick Smith. \* Sales tax free prices are available on request — about 10% off!



## Model CS 1570 Ideal for CB service

\* FANTASTIC BANDWIDTH: 30MHz!!!!!!! INCREDIBLE SENSITIVITY: 5mV/DIV SPEEDY RISE TIME: 11.7nS AUTO LEVEL TRIGGER

160nS DELAY

This is the ideal CRO for all general laboratory use. Bandwidth of 30MHz means it's ideal for servicing CB radios, also invaluable for logic circuits, etc.

## Model CS 1560A TV Service Special

- \* 15MHz Bandwidth
- \* 10mV/div
- \* XY operation
- \* TV,Vert. + or triggering
- x5 Magnifier

This is the CRO chosen by the NSW Dept of Technical Education against all comers. Ideal for general TV service & quality control.



# \$**458**85

Cat Q-1242

Cat Q-1241



Probes to suit - type PC-27 Cat Q-1241 .. .. .. \$39.10

## Model CS 1562 Economy Scope

A real professional CRO without the professional price tags! Check the specs – ideal for the home workshop as well as the service bench.

- 10MHz bandwidth
- 10mV/div
- \* XY operation
- \* Auto sweep

Probes to suit - type PC21 Cat Q-1243 ..... \$34.50







DICK SMITH WHOLESALE PARRAMATTA

30 Grose Street - 1st Floor. Telephone No. 683-1133 Come and meet our manager -BILL EDGE

**DICK SMITH ELECTRONICS** GROUP

VISIT YOUR NEAREST BRANCH: SYDNEY - 125 York St. Ph 29-1126 BANKSTOWN – 361 Hume Hwy. Ph 709 6600 GORE HILL – 162 Pacific Hwy. Ph 439 5311 MELBOURNE – 656 Bridge Rd, Richmond. Ph 42 1614 BRISBANE - 166 Logan Rd, Buranda. Ph 391 6233 AND NOW OUR NEW STORE AT PARRAMATTA 30 GROSE ST - Ph. 683-1133

MAIL ORDERS: Box 747, Crows Nest. NSW. 2065, Ph 439-5311 SHOP HOURS: Mon - Fri 9AM to 5.30PM Saturday 9AM to 12 noon (Brisbane Sat 8 30 to 11,30)

POSTAGE/PACKING	CHARGES.
ORDER VALUE	CHARGE
\$5 - \$9.99	\$1.00
S10 - S24.99	\$2.00
S25 - \$49,99	\$3.00
\$50 - \$99.99	\$4,00
S100 or more	\$5.50

12

p.o.

park

VICTORIA RD

Coaxial Cable P/N RG 58 C/U

ETI 131 POWER SUPPLY (See April '76 ETI) Superb general purpose regulated power supply. 0-20V at 2.5 amps or 0-40V at 1.25 amps. See ETI April '76 for details. FULL KIT: \$70.00 plus \$5 p&p. Includes rescaled meter, silk



screened front panel, all metalwork and heatsinks. Specify which version is required when ordering.

> BUILT AND TESTED UNITS \$90.00 tax free + \$5 P&P \$103.50 tax paid + \$5 P&P

#### **ETI 132 POWER SUPPLY**

An economical general purpose power supply 0-15V output at up to 1A. Regulated and short circuit protected. Kit includes rescaled meter, free scotchcal front panel, fibreglass PCB and plastic case.



Available with meter for \$40.50 + \$2 p&p or without meter for \$30.00 + \$2 p&p.



**ELECTRONICS PTY LTD** 

4th Floor, Ryrie House, 15 Boundary St., Rushcutters Bay. 2011. Phone 33-5850.



#### WE STOCK:

Alarm Modules, Electronic Eyes, Photo Sensitive Cells, Microwaves, Ultra Sonics, Gas/Heat/Smoke Sensors, Sirens, Bells, Pressure Mats, Door Monitors, Car/Caravan/Home/Office Hold Up Factory Alarms, Key Switches, Reed Switches, Relays, Shock Recorders, Aluminium Tape. You Name It. We Have It.


DO IT YOURSELF PRE-WIRED SYSTEMS EASY INSTALLATION

#### PORTABLE ALARMS

Microwave Systems concealed in Hi-Fi Speaker Enclosures or Desk Units, Mains Operated, Fully Automatic, Self-Resetting with battery standby.

Send 80c in Stamps for Illustrated Catalogue.

N.S.W. AGENT FOR NIDAC SOLID STATE SECURITY SYSTEMS





119-121 Pittwater Rd, MANLY N.S.W. 2095 PH: 977-6433


# Acme looking for a copy on Coaxial Cables and Connectors.

If you're into CB you should be into ACME! Maybe you didn't know it before, but ACME are the only company manufacturing UHF connectors in Australia. (They're the same connectors used for CBs.)

And Coaxial Cable! Who else but ACME have all the coaxial cable for CB? Miles of it! If you want a QSO on cable or connectors, arrange an eyeball with your nearest supplier.

Or, if you're a supplier suffering headaches buying overseas, arrange an eyeball with any of our State offices or agents listed below.

73's cheers and all that from ACME!



ACME 1294

**ELECTRONICS TODAY INTERNATIONAL - SEPTEMBER 1977** 

104

## DAVRED PRE- NEW CATALOGUE PROMOTIONS

## **Fathers Day SUPER OFFER**

THE ULTIMATE IN AN ORIGINAL GIFT TO AN ELECTRONIC FRIEND

NEVER BEFORE SEEN OR OFFERED IN AUSTRALIA \$4.99

**'ELECTRONIC' ASHTRAY** (NOTE: Limited stocks available of this Special and unusual item)

## SEPTEMBER SPECIAL PROMOTION PRICES Davred Speakers Magnetic Pre-Amplifier

	Type	Size Watts	Ohms Price	(E	lectro	kit 15)				
	PF5 Ceramic EPF35 Ceramic	5" 5 5" x 3" 5	3.5 or 8 \$4.20		his El	ectroni	c Kitse	t is des	aned 1	o con-
			3.5.8 or 15 \$4,15	Ve	ert the	IOW SI	ignal o	of a ste	reo ma	anetic
	EPF46 Ceramic PF565 Ceramic	6" x 4" 5 6" 6	3.5 or 8 \$4.15 3.5 or 8 \$6.10	Ci	annog	ge to or	perate	into a c	cerami	XTAI
	EPF575 Ceramic	7"× " 6	3 or 8 \$5.99		mpin	er inpi	it. Sup	oplied	with d	screte
	EPH69HE Ceramic	39" x 6" 18	3.5 or 8 \$7.99	ci	rcuit	nducto board a	nd all	compoi	ened p nents fo	printed pritotal
	Туре	Sáze Oh	ms Price	as	semt	oly.				
	TW92 Speaker TWF2600A	315" 8	\$7.80	in	put se	ensitivit	y 3-5 r	nillivolt		
	Ceramic	3" 8	\$4,99	Dr	ox 1	adjusta 10 milli	volte -	- 300 m	IC OF AI	al. Ap-
	MSD80 Ceramic	3" 8	\$10.80	St	andin	g curre	ent 1.5	millian	In S	5.
	MM23 Ceramic MF80 Ceramic	611 8 8" 8		O	perati	ng volt:	age 15	volts C	C	
	MF80T Ceramic MF100 Ceramic	8" 3 o 10" 8	6 \$9.85	Co	ompre	hensiv	e assei	mbly in:	structio	ns are
	MF100T Ceramic	10" 8	\$11.50	SU	ppile	α.				
		Sold	ering 🖌	n 50	mble	mate s	ono 3	C DO	and wh	en as-
	EL1. Solder Extractor	, Iron	200	h			ong, o	316/6 6	0110 72	\$5,90
		5.99	ST	19						
	Spare Nozzles		161/	J SL	IDER	POTENT	IOMET	EA		
	above	99c \\	1	Str		og 10K,	25K, 50	K, 100K		
	Spare Washers		11-	`	1.9 85c	10 0				
	above	16c'	D.T.	14.00					1.4	
		/ clim				n 10K, 2	2K, 501	K, 100K,		
	Disc Cerar			Diten 250	1-9					
	Disc Ociai	- 50 ·	VUIL		85c	10 L 45				
				Ga	noed	lor Stere		BOOM A	100M	
and the second second					1.9	10 10 10		TOOK +	100 %.	
	and the set of	Accessive Section of Contract,	1.9 10 40		90c	75				
	2.2, 3.3, 4.7, 6.8	3, 8,2 10 15			naed f	or Stere	o Lin So	K + 50 K		
	33, 47, 68, 82,	100, 150, 220,		100	DK + 10	DOK,		N . 500		• 8
	330, 470, 1K, 2	K2, 3K3, 4K7.			1-9	10 1	q			
	10K, 22K, 47K	pfd	110 90		89c	790				
	Light	Emitting I	Diodes							
		Colour	VI	Max. Cont. Fwd. Cur.	Vr.	Size	1.9	10-49		
	T1L209	Red	1.6 at 20mA	40mA					50 up	
	TIL211 TIL220	Green	2 3 at 25mA	50mA	3	12" D 12" D 2" D	20c 50c	180 480	15c 46c	
	T1L222	Red Green	1.6 st 20mA 2.5 at 25mA	SomA SomA	3	3. D	28c 39c	20c 30c	19c 28c	
	TIL312P	Red	-	7 800 -	-	3" L	\$1.50	\$1.30	\$1.27	
				1.00		-		-		
	instr	uctions	s for th	ob ac	it -	VOU	rea	If by	11100	
- 1	. Print your nan	and some in		ie de	-14 -	you				
2	Give the part	number and de	te address.	all apode a			P	OSTAL	CHARC	ES
3	Add up amour	its and total.	f applicable a	an goous n add extra n	nstal	chercon	0	der vah	ue	Charge
	(Calculate pos	tal charges on	scale opposit	te.)			30	5 - \$9		NH
4	Total all the a	bove items an	nd forward c	heque or p	ostal	order to		- \$24		\$0.50
	address below							5 - \$49 - \$99		\$1,50
D	ATT									\$2.50 \$4.00
	AVF	2 H I	Pleas	se Not	te:	Minh	mun	n Pe	P¢	1.00
									4	
	HA	TD/	INT			DT	27	T	T	TD
		TR	UN.		)					
4-106 King	Street Nev	vtown S	dnev A	stralia	P	OR	- 21	7 No	u da	NIC I
									wide	vn, IV.S.
FNEW	DDLLD		CTD	ALL CO	0 0	TTD .	110	-	TT 1	

THE NEW BREED IN ELECTRONICS SERVICE Telephone 516-3544

**OCTOBER** 0 ROXI CS CATALOGUE

W. 2042

# Scotchcal

\* What it is
\* Where to use it
\* How to use it

FOR THOSE UNFAMILIAR with Scotchcal, it is a photosensitve material, (like photographic film), which has a base material of either thin plastic or aluminium (0.13 mm thick). The photosensitive material on the surface comes in green, blue, red or black and the plastic base material can be clear, yellow or white ( see table ). Exposing the material to ultraviolet light through a negative hardens the material, and by developing it the area which is not exposed comes off leaving the base material visible.

Scotchcal has a self-adhesive backing and by peeling off the protective backing paper, it can be fitted to any surface. The plastic label can be fitted around curved surfaces or corners such as cylinders and pyramids but it will not stretch and so double curves such as spheres are out. While the aluminium can be bent around large curves, its springiness may cause problems of adhesion on small radius corners.

While Scotchcal has been around for some time, its cost, due to the box size, made it uneconomical for the hobbyist. It is now avaolable in single sheets at a little over \$4 per square foot. It is very useful for making nameplates, meter scales, instrument panels, amplifier panels, logos and similar applications.


#### Sensitivity to Light

Scotchcal material is sensitive to ultraviolet light and can be safely handled under normal room lighting. When using sunlight as a UV source, it should not be handled in the sun for longer than necessary.

It should, however, always be stored in the lightproof wrapping supplied.

#### WARNING

The developer and aerosol sprays used have a strong vapour and should be used in a well ventilated area. Hands should be washed after using the developer and if either developer or protective spray gets into the eyes they should be



washed out with water and medical attention sought. If the vapour affects the breathing get plenty of fresh air.

#### The Master

Before making a label a 'master' of the desired pattern is is needed. Unless photographic equipment is available, this master must be full size and on a transparent or translucent material. The easiest material to obtain is simply tracing paper. Lines can be drawn in black ink using a drawing pen while for lettering 'Letraset', 'Rapidtype' or a similar dry transfer is recommended. Large areas can be filled in with ink or some of the red tape used for PCB masters.

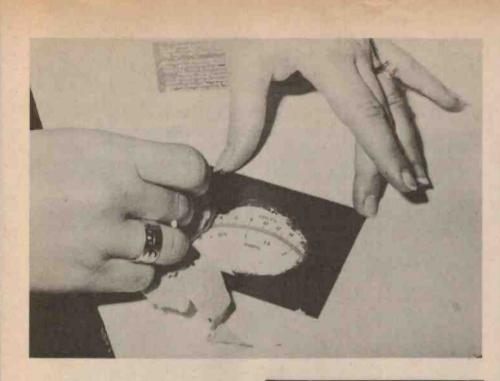
If photographic equipment is available the master can be made any size which is convenient and can be on an opaque (preferably white) backing. It can then be photographed and enlarged to give a *film* negative of what is required.

#### Making the Label

#### Exposure

The Scotchcal material is negative acting, i.e. what is clear on the master will be black (or the appropriate colour) on the label. If it is required that the clear areas on the master be the base colour on the panel then a negative is needed first.

Depending on the physical arrangement of your exposure equipment, a negative of the required panel should be held in contact with the active side of the Scotchcal (so that the writing can be read) and then exposed to a source of UV light. The exposure time depends on the light source, distance and the colour of the Scotchcal. Experiment with some small pieces first to get the right time. If the negative is good, over-exposing will not normally do any harm.



#### The Negative

If it is necessary to make a negative from the original master it is recommended that Scotchcal 8007 be used. This is a clear plastic (no adhesive) with an orange-yellow coating on the surface. This coating while apparently transparent is opaque to UV light.

This film is exposed similarly to the label material with one exception. This is that it is exposed on the non-emulsion surface unlike normal photographic films. The emulsion surface can be detected by its lack of gloss or by the fact that, if it is picked up by one corner, it will curl towards the emulsion surface. Exposure to the emulsion side will not result in a bad image — it will result in no image at all!

#### Developing

Place the label face up on a table and pour some developer on the surface, spreading it to give a liberal coating over the entire surface using a piece of cotton wool, tissue or soft paper. Allow it to settle for 5–10 seconds then, with a light rubbing action, remove the exposed material to leave the desired image. Wipe off the excess developer and allow to dry. It is not recommended that developer be skimped on as it is cheap compared to the labels (we find that 1 litre is enough for about 3 boxes or 15 large sheets of Scotchcal.

If excessive rubbing is necessary to remove the unwanted material the exposure was too long or the negative not opaque enough to UV light. If the image is not fast then try again with increased exposure time.

#### PHOTOSENSITIVE LABEL

Type No.	Colour	Backing
8001	Red	Aluminium
8005	Black	Aluminium
8009	Blue	Aluminium
8011	Red	White plastic
8012	Black	Clear plastic
8013	Black	Yellow plastic
8015	Black	White plastic
8016	Blue	White plastic
8018	Green	White plastic
8007	Exposu	re film

#### **Protective Coating**

While the Scotchcal image won't change once developed, it consists of a coating on the surface and can be scratched or rubbed off if subjected to physical abuse. Two aerosol sprays, one matt, one gloss, have been specially developed for Scotchcal to extend the life of the label. The matt coating can only be used on metal labels.

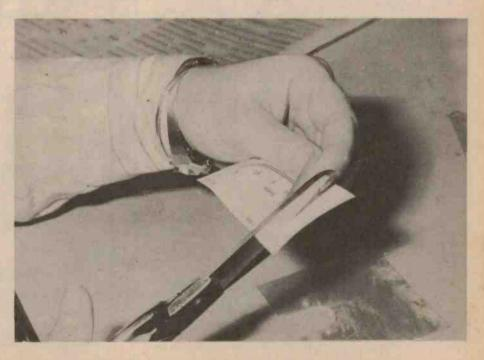
The label should be placed in a dustfree area and wiped with a lint-free cloth. The surface should be sprayed to give a uniform coating and left to dry on a flat surface (it may run otherwise).

#### **Exposure Equipment and Timing**

These can be as elaborate or as simple as you like (or can afford) as long as the negative is held in contact with the Scotchcal while a source of UV is shone at it. For many years we simply used a sun lamp (for suntanning) hung over the edge of a table with the Scotchcal and negative sitting on a piece of foam plastic with a sheet of glass holding them down. With this method an exposure of about 15 minutes was needed.

We now use three Philips Actinic Blue (TLA20W/05) 20 W fluorescent lamps (standard 20 W fittings) at about 100 mm apart and 75 mm away from the Scotchcal and negative. With this setup the time required is about six minutes.

Machines used for making 'dyelines' normally use a UV source and will work by adjusting the speed. Whatever source of UV you use (remember as a last resort the sun can be used) experiment with small pieces first to get the best results.



## Scotchcal

The times quoted are for all colours except blue which needs only about half the time and the exposure film which needs about a quarter of the time specified. Remember if the negative is good, over-exposure will do no harm.

#### Application

As we said earlier. Scotchcal has a selfadhesive surface protected by a paper backing. With the aluminium panel, remove this backing, carefully line the label up and then bring the surfaces into contact. Smooth it down with a soft cloth. If the panel has to be drilled it is preferable to do this before the protective spray is used.

With the plastic label the surface to which it is to be applied must be smooth as any imperfection will show up through the thin material. Also, due to the thinness it is slightly translucent and it is preferable to spray the surface the same colour as the base colour of the Scotchcal before fixing the label. Also with the plastic label if a small section of the backing paper is cut off on one edge it can be lined up easily, this edge pressed down to locate the panel and then the backing peeled off while pressing down the label (see photo).



MJ2955 2N2905 2N2906 2N2222

IN914 0A91

1N4002


1N4004 1N4007

## **DIGGERMAN ELECTRONICS** P.O. Box 33, Coramba, N.S.W. 2466

Keep electronics a hobby and not a luxury, compare our prices and buy from us. Same day turnaround service. Quality assured.


All goods top quality & new - satisfaction guaranteed or money back against goods. No minimum order. One P&P charge of 40c regardless of quantity. Advert current for 3 months for benefit of late readers

#### ECTROMA P.O. BOX 36, HIGHBURY S.A. 5089 RESISTORS TRIMPOTS 100 up 1 00 140 100,220,470 ohm, 1 k 2k2, 10k, 22k, 47k 100k 220k,470k, 1M Carbon .1w Hor or Vert Cermet hor only 10 mms - 10M 12W 2.2 ohms 4M7 5w .33 ohms 4K7 4c 4c 3c 3.5cfl 37c .25 TRANSISTORS 10up .23 POTENTIOMETER 1up .26 BC 107, 108, 109 BC 177, 178, 179 BD 139, 140 2N3055 VCU (single) 70 VGU (ganged) .29 1.50 .95 .90 CAPACITORS poly. 100 V 1.50 2.40 1.00 .60 .75 1.65 1.20 2.10 .90 .55 .70 (includes mounting kit) 1000 pF - .033 .039 - 056 .068 - .1 15 .18 12 ---2N2222 (switching trans) C106DI (400v 4A S.C.R.) 22 33 - .56 - 1.0 - 1.8 - 3.3 48 DIODES 68 .90 10 up 1up 1.2 12 24 15 **CERAMIC PHILIPS 100V** 19 12 15 25 1.8 — 47pF NPO 56 — 120pF NPO 150 — 330pF N750 390 — 1800pF H1 K 2200 — 4700pF H1 K 1000 — 10000pF 40v H1 K 10 13 20 14 **INTEGRATED CIRCUITS** 09 1up .85 .60 10up .09 LM555CN LM741CN LM301 AN 80 55 NICADS PROFESSIONAL GRADE M 3909 1.50 2.25 1 40 AA 450m AH C 1.5 AH D 3.5 AH 2.99 6.50 8.50 2.21 LM 340-T(state voltage) 2.00 BRIDGES Button 225 m AH Button 500 m AH 100 200 V 1.5A W02 400 V 1.5A W04 100V 10A 100V 30A 2.88 1.01 1.07 4.54 6.65 CASSETTES PROFESSIONAL GRADE C90 Low noise only 2.60 LIGHT EMITTING DIODES GREEN 30MCD High Intensity 2.15 RED 6 MDC YELLOW 7 MCD 75 POST & PACKING - 60c SEND S.A.E FOR QUALITY PRICES OR COMPLETE CATALOGUE



## **ANNOUNCES:-**

NEW DISTRIBUTOR FOR SOUTH AUSTRALIA



FOR OFF THE SHELF DELIVERY, FAST EFFICIENT SERVICE ON FAIRCHILD SEMICONDUCTORS

CALL THEM:-(08) 51-4713 TWX 88261 174 - 180 WRIGHT ST, ADELAIDE ST AUST. 5001.

## ELEKTROMART FOR HOBBYIST COMPONENTS

<b>TTL</b> 7400 7402 7404 7408 7410 7420 7430	45c 40c 40c 40c 40c 40c 40c	7447 7451 7454 7474 7490 7492 74107	1.50 40c 40c 90c 80c 80c 1.00
LINEAR LM301 LM304 LM305 LM307 LM308 LM309K LM319 LM324 LM339 LM377	70c 1.30 1.20 70c 2.30 2.80 2.80 3.20 3.20 3.20 2.80	LM380 LM382 LM3900 LM555 LM566 LM709 LM723 LM741 8038 LM1458	1.50 2.45 1.50 85c 4.50 45c 1.00 *45c 6.95 1.50
CMOS 4000 4001	40c	4014	2.25

4001	40c	4016	85c
4002	40c	4017	2.25
4006	2,50	4018	2.50
4007	40c	4022A	1.90
4008	2.75	4023A	45c
4009	80c	4024	1.35
4011	45c	4027A	1.00
4012	40c	4028A	1.90
4013	1.00	4030A	80c

## ELECTROLYTICS

	0	Voltage	Туре	Price
1.	MFD	6.3	Axial	10c
2.2	22	25	P.C.B.	8c
3.3	12	25		80
4.7		10		8c
4.7	13	25	89	8c
22		10	12	8c
22	11	50	12	150
25	10	25	12	8c
33	22	6.3		90
33	12	16		10c
47		10		12c
47	17	25	11	14c
47	27	50		15c
100		10		13c
100	87	25		15c
220		6.3		17c
220	13	16	99	17c
220		35		22c
470		25		22¢
1000		10		35c
1000	**	16		36c
1000	10	25		47c
1000		50		BOC

## CERAMICS

All preferred values from 1pF to 0.033MFD 8c ea. (25 up:-6c ea.) 0.047MF to 0.1MFD 15c ea. (25 up 10c ea.) 0.47MF 29c. RESISTORS

#### All values to 1/2W 3c ea

POTENTIOMETERS — 47c each <sup>1</sup>4W, rotary, carbon, sing, gong, log or lin 1K, 5K, 10K, 25K, 50K, 100K, 250K, 500K, 1M, 1.5M, 2M, 3M TRIMPOTS

15c ea. 1cm, 1.w. 100Ω 250Ω, 50Ω, 1K, 2K, 5K, 10K, 25K, 50K, 100K, 250K, 500K, 1M, 2M. SELECTION OF PLUGS AND SOCKETS - PREFERRED TYPES.

Mail Orders to: ELEKTROMART P.O. BOX 30 MELTON SOUTH, VIC. 3338.



## Now with auto - stop! Performance beyond broadcast requirements!

The whole principle behind the design of Connoisseur BD1 and BD2 turntables was to give enthusiasts on limited hi-fi budgets the opportunity to buy an excellent but inexpensive transcription unit.

In other words, we're committed to avoiding unnecessary frills and to including only those features which are of practical importance.

And we don't often make changes. (When a turntable which costs less than nearly all others exceeds Broadcast Standards — it's better to avoid making too many changes.)

The new BD2A turntable is now fitted with a device to avoid that annoying end-of-record thump. As the arm reaches the end of the record, a magnet proximity switch releases the cucing lift. Ingeniously simple but effective. So that if you're out of the room temporarily, you won't have to worry about the stylus continuing to thump away at the end of the record.

See the new Connoisseur BD2A autolift model at selected audio dealers throughout Australia.

Write for details to:



## ECONOMIC ELECTRONICS

Box 158, Mt. Lawley W.A. 6050

## LINEAR DIL. IC

LM304H — (TO5)	1.50
LM309K — (T03)	1.80
LM339	1.90
LM376	1.65
LM556	1.45
LM566	2.25
LM567	2.50
LM747H	1.20

## DIGITAL DIL. IC

the second se	
7414	.1.64
74154	.1.50
74160	.1.71
75492	.1.39
SOLAR CELLS 0.2A	.5.00
TGS105 — GAS SENSOR	.7.00
OPTICAL COUPLERS	.1.30
0.2" RED LED	.0.18
FND70 - 0.25" C.C	.1.00
FND503 — 0.5" C.C	.2.00
FND510 - 0.5" C A	.2.00
8 PIN DIL SOCKETS	.0.28
14 PIN DIL SOCKETS	.0.34
SUBMIN. POTS 400K	.0.20
3.579 MHz CRYSTALS	.3.50
SOUND SWITCHES	.2.00
B.A. PRESSURE MATS	.8.00

## TRANSFORMERS - 250V PRI.

16V	C.T./200 mA	.2.00
34V	C.T./66 mA	.2.00

SEND 20c STAMP FOR CATALOGUE

# Electronics is where it's all happening

## ... if you're into it you've got it made!

It's the world's fastest growing industry... with new discoveries...new products every day. And, every day, there are more jobs...bigger salaries...better opportunities...for people who are trained.

You can be part of this boom now by training with International Correspondence Schools. Learn to design, build, install, test, control and maintain modern electronic equipment...from your own colour TV or hi-fi set to a digital computer.

Your career opportunities are limitless...in broadcasting, industry, the military, aerospace programs, medical science and communications. With your enthusiasm and ICS tuition, a well paid job and a secure future in electronics is well within your grasp.

How do I get into it? ICS have put together a FREE Electronics Career Folder. It tells you all about the many courses open to you including Communications and Broadcasting, Industrial Electronics, Computer Servicing and Audio/Radio Servicing...courses endorsed by the Television and Electronics Technicians Institute of Australia. Post the coupon and the career folder will be on its way to you without obligation. Don't wait another minute...progress won't. The big developments in electronics are happening now and the demand for skilled people is growing all the time.

**Special Colour TV repair course.** Colour TV is booming all over Australia, beyond the expectations of all the manufacturers, resulting in a shortage of qualified people to fill the service gap.

You could make a successful career in this growing field with the help of the ICS School of TV Servicing. You can benefit by this course – all you need is the enthusiasm to learn and enjoy rewarding work.

Your ICS course could be a start of an exciting new career or you can use your new-found knowledge to earn extra money in your spare time.

This special course is endorsed by the Television and Electronics Technicians Institute of Australia.

Send the coupon today. It could be the first step in an exciting new future for you.



Find out how you can be where it's all happening – in Electronics. Fill in the coupon and post today!

## ICS Home Study ...your passport to success in life!

Your invitation to join the thousands of successful ICS graduates.

To: International Correspondence Schools 400 Pacific Highway, Crows Nest. NSW. 2065 18-20 Collins Street, Melbourne VIC. 3000 182 Wakefield Street, Wellington. N.Z.

## YES!

Please send me, entirely without obligation, a copy of the: ICS Electronics Career Guidance Kit ICS Colour TV Servicing Career Guidance Kit.

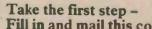
MR/MRS/MISS.

ADDRESS\_

POST CODE

PRESENT OCCUPATION

AGE



Fill in and mail this coupon today!



# **SSB** phasing rigs

Most people view phasing SSB as a technique belonging to the past. However, in this article Roger Harrison hopes to phase reverse your thinking by presenting some circuit ideas that are rare or non-existent in the amateur literature.

THE CLASSIC PHASING METHOD of SSB generation is shown in Fig. 1. Traditionally, the audio phase-shift network used passive techniques usually employing R-C components (see references 3 and 4), although active 900 audio phase difference circuits were sometimes used (references 5 and 6). Audio PSN's using L-C or R-L-C components are rare in literature, but a good circuit is described in reference 7. A modern active quadrature phase difference network was recently described by Dickey that used op-amps and R-C networks - see reference 8. We

shall return to that one too.

These networks are all designed to provide a phase difference, between two output terminals, of  $90^{\circ}$  within  $\pm 1^{\circ}$  or so across the speech band from 300 Hz to 3 kHz or thereabouts. The text books will tell you that this sort of performance results in an opposite sideband suppression of -40 dB, which is generally regarded as a respectable figure. At the same time the amplitudes of the outputs must remain within 2% of each other to maintain the same performance. It is probably not worth striving for much better than this as the

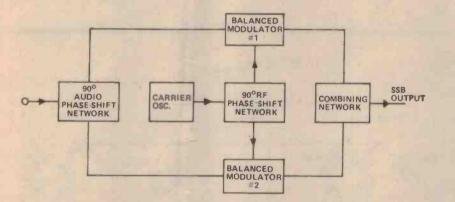


Fig. 1. Phasing method of SSB generation.

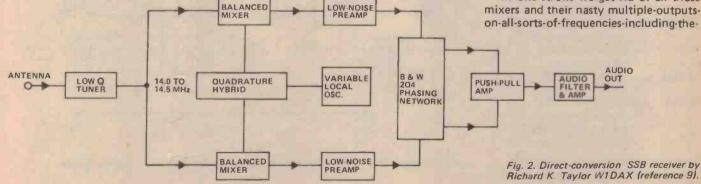
intermodulation distortion of anv amplifiers succeeding the SSB generator will be greater than the level quoted.

The RF quadrature phase difference networks were traditionally designed for single-frequency operation or operation over a very narrow band. A wide variety of techniques have been employed over the years, ranging from simple R-C circuits to coupled coils. Thus, the SSB was generated on one frequency and then heterodyned to the desired output frequency. Specifications for the RF PSN are similar to that for the audio PSN

One of the drawbacks of phasing SSB, that accounted for much of the subsequent popularity of the filter method, was the alignment and the long-term stability problems of the phasing technique. I now think that a phase-reversal on that view is possible, also.

To digress a little, let us consider for a moment direct-conversion techniques for SSB reception and perhaps generation. In 'Single Sideband for the Radio Amateur' (reference 9), Richard Taylor W1DAX describes a direct-conversion SSB receiver. A block diagram is shown in Fig. 2. The RF PSN covered the 20 m amateur band allowing the use of a variable local oscillator. If this technique is applied to Fig. 1 then we have direct-generation of SSB by the phasing method. Aha!

In one stroke we get rid of all those mixers and their nasty multiple-outputson-all-sorts-of-frequencies-including-the-



## **SSB** phasing rigs

\* All inductors for this network wound-on Philips toroids type 020-01010.

1.05 µH use 5 turns, 26 B&S enamel, close wound.

4.36 μH use 12 turns, 26 B&S enamel, spread around circumference of toroid.

15.4 μH use 24 turns, 26 B&S enamel around whole of circumference.

64.2 μH use 48 turns, 30 B&S enamel around whole of circumference.

26.3 pF use 27 pF, 5% NPO ceramic or silver mica.

110 pF use 110 pF, 5%, NPO ceramic or s.m.

386 pF use 390 pF, 5%, NPO

ceramic or s.m. 1605 pFuse 2700 pF, 5% and 3900 pF, 5% polyfilm capacitors in series.

Each arm in each bridge network is adjusted to resonate at the frequency shown.

T1, T2, T3 - see text.

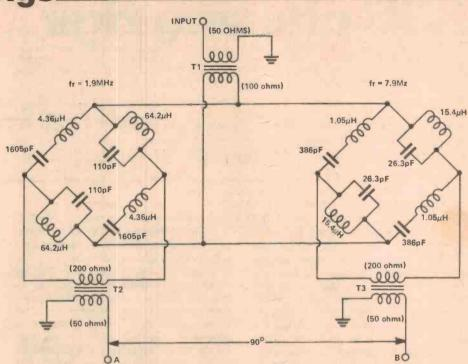


Fig. 3. Wideband RF quadrature phase difference network covering the range 1 MHz to 15 MHz designed by Jim Koehler, VE5FP. This network maintains a 90° phase difference between A and B within less than 1° across the range, and output amplitudes within 0.5 dB.

0.465 µH	luse	6 turns, 22 B&S
		enamel on 579x250x
		312/900 neosid
		toroid; spread around
		circumference.
1.84 µH	use	6 turns, 30 B&S
		enamel, close wound
		on Philips toroid type
		020-91010.
6.13 µH	use	12 turns, 26 B&S
		enamel spread around
		2/3 of Philips toroid
		020-91010.
24.2 µH	use	27 turns, 30 B&S
		enamel on Philips
		toroid 020-91010,
		spread around
		circumference.
12 pF	use	12 pF, 5%, NPO
		ceramic or silver mica.
46pF	use	47 pF, 5%, NPO
		ceramic or s.m.
153 pF	use	150 pF, 5%, NPO
		ceramic or s.m.
604 pF	use	680 pF, 5%, NPO
		ceramic or s.m. in
		series with a 5600 pF,
		5% polyfilm capacitor.

Each arm in each bridge network is adjusted to resonate at the frequency shown.

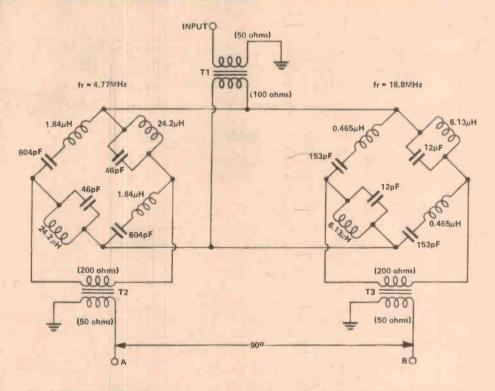


Fig 4. Wideband RF quadrature phase network similar to Fig. 3. but covering 3-30 MHz.

one-we-want that is necessary when SSB is generated on one frequency and then heterodyned to the output frequency – usually including a VFO and bandswitching arrangement along the way.

But. . . I can hear you all saying, that's (Fig. 2) only in a single band. What we need is a passive, wideband RF quadrature phase difference network. Right on!

#### PASSIVE, WIDEBAND RF QUADRATURE PHASE DIFFERENCE NETWORKS

Now this is where the story really starts. Peruse Fig. 3. This network is courtesy of Jim Koehler VE5FP/ VK2B0V who designed it for a circularly polarised ionospheric antenna system during his sabbatical leave in Australia during 1974-75. Two bridge networks provide a 90° phase difference over the range 1 MHz to 15 MHz with a phase error of less than 1° and amplitude differences between the outputs less than 0.5 dB across the range. A similar network covering the decade from 3 MHz to 30 MHz is shown in Fig. 4. It has similar characteristics.

The input and output port impedances are 200 ohms for each bridge in the networks. The transformers T2 and T3 are wideband 4:1 RF transformers. These are available from commercial sources or you can make one yourself. A small toroid of F14 or similar material may be used or a dual-hole balun core such as the Neosid 1050/1/F14 would be suitable. To construct a suitable transformer using the latter, take three 180 mm lengths of number 26 or 30 B & S enamelled copper wire and twist them together to obtain about two twists per 10 mm. Wind three turns of this through the two holes of the balun core (i.e three turns around the centre leg of the core).

Separate and identify the wires and connect the start of one to the finish of another so that the two windings are connected in series. This is then the 200 ohm winding. The third wire then becomes the 50 ohm winding (a more detailed description of a 4:1 transformer is given in ETI, June 1976, page 30).

If desired, the output windings of T2 and T3 may drive the input ports of diode-ring double balanced mixers directly.

Although the inputs of each bridge in the network are in parallel, resulting in an input impedance to the network of 100 ohms, T1 may be the same as T2 and T3 as the mismatch has no serious effect on the performance of the network.

The Q of each inductor in the network must be above 50 or 60, preferably higher, and the coupling between each arm of a bridge, other than the direct connection, must be kept to a minimum. Toroids are therefore recommended and have proved quite successful. As an alternative, standard coil formers and screened-can assemblies have been used but the Q must be adequate. Ferrite cup-cores used in conjunction with these assemblies are pretty well a must for this job. The data for the inductors specifies the use of some small toroids which result in quite high Q inductors of very small size.

Each arm (one L and one C) is constructed individually and the inductor is adjusted to resonate at the frequency indicated by squeezing or spreading the turns around the core of the toroid until resonance is achieved. A GDO was used to indicate resonance. A monitoring receiver is used to indicate how close to the frequency the GDO is.

An accuracy of 10-20 kHz is sufficient.

This operation should be carried out with the components in situ before they are finally connected as per the circuit.

The required capacitors may be selected by measuring a batch and using those of appropriate value. Where several are used in parallel or series to make up a value, they may be temporarily tacked together and measured, one of them being changed as necessary to arrive at or very near the required value. Values within ± 5% of the specified value are near enough.

Continued overleaf ...

## E.T.I. 485 GRAPHIC EQUALISER

• Flexible • Professional • Reliable • Economical

The New 485 Equaliser is an extremely versatile & flexible unit.

Kits Are Available for • Complete Stereo Unit to Match HI-FI

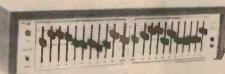
Systems. Rack Mounted Two Channel Unit for

the more professional user.

• Single Channel Units — Ideal for Mounting in Mixers, Guitar Amps electric Pianos etc.

• All Individual Components Are Available Separately.

KIT A. — Fibreglass P.C. Board and all components necessary for one channel \$25.00 plus \$1.00 freight.



KIT B. — Power supply module — Also makes an ideal General purpose 15VDC supply. Kit includes PC board; Transformer: Fuse, Power Cord; Power Switch; led; etc., \$17.00 plus \$1.00 freight

KIT C. — Štereo Chassis & H'Ware: Includes printed front & Rear Panel; Input, output sockets; Bypass & Mon Switches and H'ware \$39.00 plus \$1.50 freight Complete Stereo Kit including WOODWORK \$98.50 plus \$2.50 freight

#### ALSO AVAILABLE

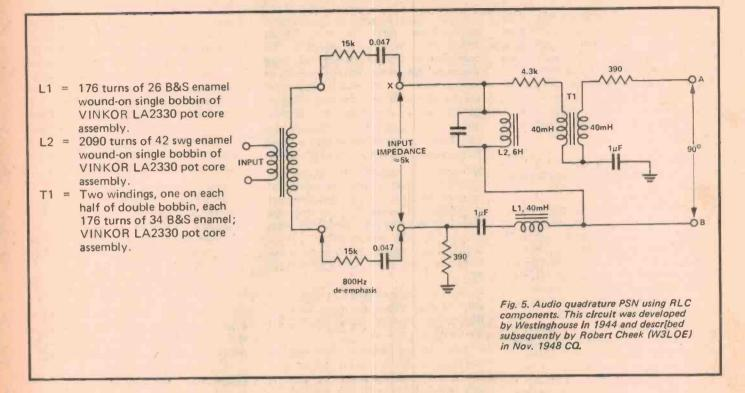
Rack Mount Adaptor Kit — Converts the Stereo Chassis to a Standard 3.5" x 19" Rack Mounted Unit.
Mono Front Panel & Chassis — Ideal for 'on board' Mounting.

SEND STAMPED ADDRESSED ENVELOPE FOR PRICE LISTS OF COMPONENTS AND DPTIONS AVAILABLE.



Tel: 211-5077 P.O. BOX K39, HAYMARKET N.S.W. AUST. 2000. 405 Sussex St., Sydney. ENTRANCE OFF LITTLE HAY ST.

## **SSB** phasing rigs



Keep the layout symmetrical and uncluttered. Avoid long leads to the transformers.

Active wideband RF quadrature phase difference circuits have been described (reference 2 and 10). These use digital techniques which I won't go into here. The non-sinusoidal output waveforms of these circuits causes problems with spurii, and, although harmonics may be removed with lowpass filters following the generator, circuit simplicity is lost and the extra spurii are a factor that has to be taken into consideration. See reference 2.

## AN UNUSUAL PASSIVE AUDIO PSN

The circuit in Fig. 5 is from reference The network was designed by Westinghouse in 1944 and subsequently described by Cheek (W3LOE) in 1948 as part of a phasing-type SSB exciter. In contrast to most R-C PSN's, which call for component values within 1%, the components in this network are relatively non-critical. The resistors and capacitors may be standard 5% or 10% tolerance types. Composition resistors and paper capacitors were used in the circuit described by Cheek. The main requirement is that each 40 mH inductor must resonate with the 1 µF capacitor at 800 Hz. The exact values appear to be uncritical so long as components of the nominal value specified

are used. The 6 H inductor and the 6.2 nF capacitor must resonate at 800 Hz also. In the original description, Cheek used re-wound audio transformers for L1 and T1 and two 3 H low current power supply chokes in series for L2.

The 40 mH inductors may be made from 88 mH toroids, which are popular with RTTY enthusiasts. These consist of two 44 mH coils wound on a toroid and connected in series. They can be obtained from local sources or from overseas suppliers. Turns may be removed from the 44 mH winding until resonance is achieved, using a  $1 \mu F$ capacitor to tune the winding. For this operation, a CRO or VTVM and an audio oscillator are necessary. The oscillator could be coupled to the toroid by means of an added temporary link. Resonance should occur close to 800 Hz. The exact frequency has no magic about it, 800 Hz is simply the geometric mean between 160 Hz and 4000 Hz which adequately covers the speech band. What is important is that each LC pair of the network resonates to the same frequency. This could just as easily be 750 Hz (geometric mean between 200 Hz and 2800 Hz) or 900 Hz (geometric mean between 270 Hz and 3000 Hz).

The transformer, T1, consists of two windings having equal numbers of turns

wound on the same core resonated at 800 Hz (or whatever) with the  $1 \mu F$  capacitor. The two windings are connected in series, the dots on the circuit in Fig. 5 indicating the start of each winding.

Alternatively, each inductor may be wound on a standard pot-core assembly or a suitable low frequency toroid. The author wound a set of inductors on VINKOR pot-core assemblies. These make quite a compact package. Ordinary polyfilm capacitors were used.

The two quadrature outputs can drive into a low impedance, the characteristics of the PSN being largely unaffected by the actual load impedance, which may be as low as 400 ohms. Input impedance is about 5 k and should be floating with respect to ground – which necessitates a transformer or differential amplifier.

The speech amplifier preceding the PSN must include de-emphasis below 800 Hz. If the network is transformer driven a de-emphasis network consisting of two 15 k resistors and two 47 nF capacitors, connected in series with each input terminal, serves this purpose. The input impedance is then about 40 k and the input transformer should be suitable to drive this impedance. This is suggested by Cheek in reference 7.

This network maintains the  $90^{\circ}$  phase shift within  $\pm 1^{\circ}$  or better

between 300 Hz and 3.5 kHz. The amplitude balance between the quadrature outputs is within 2% or better between 200 Hz and 4 kHz. Thus, an opposite sideband suppression of -40 dB is readily maintained across the speech band and beyond. This together with the low input and output impedances and the relatively noncritical nature of the components gives this circuit some advantages over the more common RC audio quadrature phase-shift networks. The overall loss is about 12-14 dB (excluding the deemphasis circuit). Naturally, the audio stages preceding the network must have a sharp cutoff above 3 kHz apart from the required de-emphasis.

## A SUGGESTED PHASING SSB GENERATOR/DETECTOR

Figure 6 shows a suggested circuit of a phasing SSB-generator/detector using the RF and audio quadrature phase-shift networks discussed.

Providing the loss in the audio PSN does not prove to be a handicap, the circuit could be bilateral – that is it may be used directly either as a generator or as a demodulator. What's more, it is all-passive. However, the circuit may be adapted to use active mixers such as the Plessey SL640 or SL641 or the MC1596 made by National and Motorola etc or perhaps the Fairchild 796. Preamplifiers may need to be inserted in each quadrature channel input in the demodulator mode, if necessary, as was done by Taylor in his receiver (reference 9). The 7 dB pad in the local RF input may be omjtted

### REFERENCES

(1) "Phasing-Type SSB Generator", W. Doyle W7CMJ, Ham Radio, April 1973, pp. 22-25.

(2) "Phasing-Type Single-Sideband Transmitter", G. K. Shubert WAOJYK, Ham Radio, June 1975, pp. 8-22.

(3) "Design Criteria for SSB Phase-Shift Networks", A.I.H. Wade G3RNW, Ham Radio, June 1970, p. 34.

(4) "Wideband Phase-Shift Networks", R.B. Dome W2WAM, Electronics, December 1946, p. 112.

(5) "Versatile Single Sideband Exciter", Donald E. Norgaard W2KNJ, CQ, March 1949, p. 34.

(6) "Wideband Audio Phase-Shift

and a wideband transformer inserted as in Figs. 3 and 4. However, some isolation for the local RF source is desirable. The pad provides 50 ohms impedance to the source and presents 100 ohms to the RF PSN input.

The two 1 k trimpots are for balancing the diode mixers. T1,2,3,4 are 4:1 wideband transformers as per Figs. 3 and 4.

Networks", N. Southwell UK2ZF, Amateur Radio (WIA journal), June 1955, p. 2 and July 1955, p. 2.

(7) "Single-Sideband for Everyone", Robert C. Cheek W3LOE, CQ, November 1948, p. 17.

(8) "Outputs of Op-amp Networks Have Fixed Phase Difference", Richard K. Dickey, Electronics, August 21st, 1975. (9) "A Direct-Conversion SSB Richard K. Taylor WIDAX, page 180. 'Single Sideband for the Radio Amateur' fifth edition 1970; reprinted from QST, September 1969.

(10) "Single Sideband Suppressed Carrier Generation", A.J. Turner G3UFP, Wireless World, September 1973, pp. 453-455.

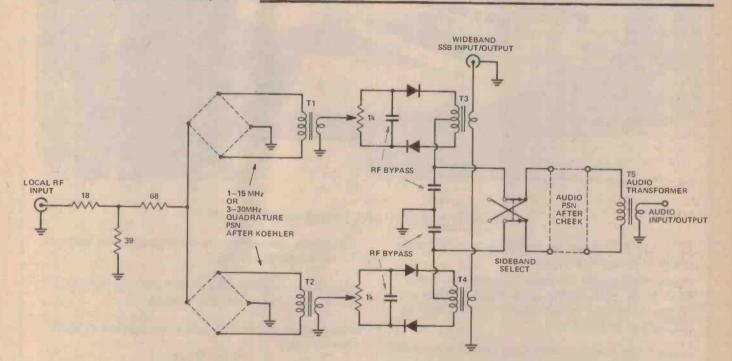


Fig. 6. Suggest passive bilateral wideband, phasing type SSB generator/demodulator.

ELECTRONICS TODAY INTERNATIONAL - SEPTEMBER 1977



NOW FOR SOMETHING MORE AMBITIOUS!

Here are full plans for building two full-scale electronic music synthesizers.

Many thousands of these remarkable units have been built world-wide since the series of constructional articles started in Electronics Today late in 1973.

Since then, the two units have gained a reputation as being among the most flexible and versatile of electronic instruments available.

They have been built as school and university group projects, by recording studios, professional

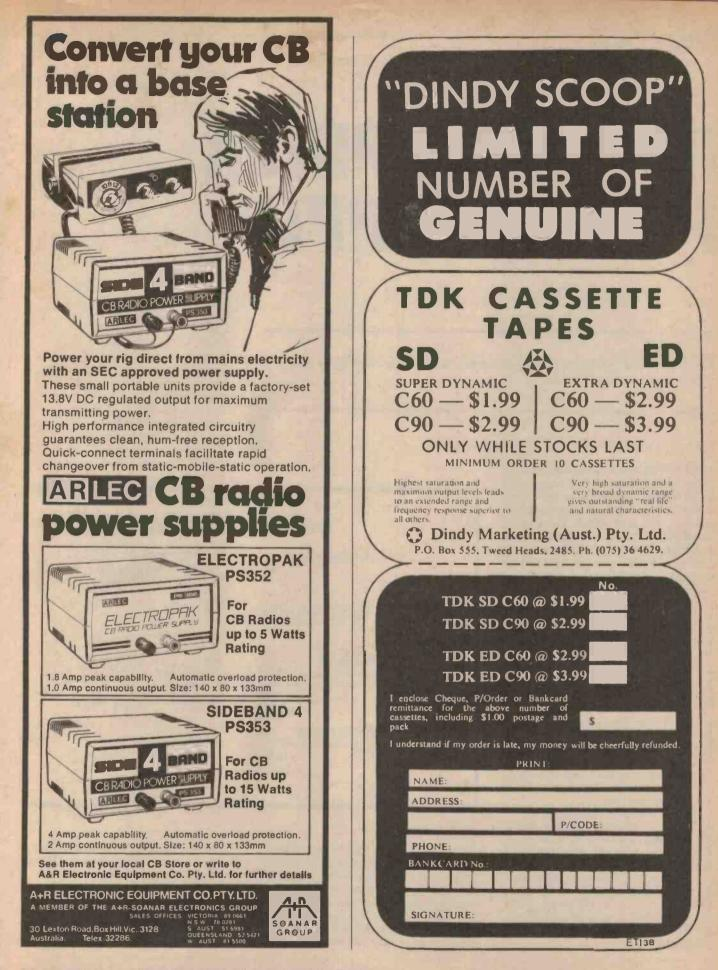
musicians, university music departments and as home hobby projects.

Here, the complete series has been reprinted in a completely corrected and up-dated form.

The book is available in a limited edition of 2000 copies only.

ENSURE YOUR COPY NOW!

Send \$12.50 to Electronics Today International, 15 Boundary Street, Rushcutters Bay NSW, 2011.



**ELECTRONICS TODAY INTERNATIONAL - SEPTEMBER 1977** 

## Project 635

# MICROCOMPUTER POWER SUPPLY

This supply has been specifically designed to power S100 (Altair and IMSAI type) computer systems.

ALTAIR/IMSAI TYPE microcomputers which use the Altair, or S100, bus (such as the Morrow front panel reviewed last month) use separate cards for the CPU, memory, 1/O and special functions. These 250 x 130 mm (approx.) cards each have on-board regulators to reduce cost by not requiring expensive high current regulation and b) avoid the damage which would be caused by catastrophic failure of such a regulator. With the on-board regulator scheme, if a regulator fails, damage is limited to one board.

S100 cards require three supply voltages; 8 V which provides the 5 V supply, +16 V which is regulated to 12 V to supply some MOS and linear IC's and -16 V for a -12 V supply to accomodate MOS substrate bias and op-amps. Although early Altairs had problems with an 8 V 8 A supply, the power consumption of memory has dropped considerably since then, and the 28 A supply of the IMSA1 may be viewed as a slight over-reaction.

If the 16 V secondaries are not loaded, this supply can give up to 10 A at 7 V, though the transformer must be adequately ventilated — this is sailing rather close to the wind. We have used a pre-regulator to avoid problems with the output voltage rising too high on light loads. A side benefit of the SCR regulator is the provision of a 100 Hz sync pulse which can be used as a Real Time Clock.

SPECIFICATION -	SPECIFICATION - ETI 635				
Nominal outputs	+8 V @ 7.5 A +16 V @ 750 mA -16 V @ 750 mA				
Actual output voltages @ full load, 240 V input	+7.5 V +15.3 V -16.2 V				
Regulation +8 V output, 0 – 7.5 A +16 V output, 0 – 750 mA –16 V output, 0 – 750 mA					
Ripple voltage @ full load +8 V +16 V -16 V	0.7 ∨ p - p 1.0 ∨ p - p 1.0 ∨ p - p				

#### **Design Features**

We initially had the transformer designed to give the required output voltage at full load but the moment we removed the load we knew that either a preregulator was needed or a much larger transformer to keep the voltage between the limits. Cost ruled out the larger transformer so that left the regulator. We first designed a series regulator but due to the additional losses involved (a total of about 20 watts at 10A output) this was ruled out. The SCR (silicon controlled rectifier) regulator was chosen as it has very little extra power loss compared to a straight rectified supply. As high regulation is not

needed we used a simple circuit without the usual choke associated with this type of regulator. Even so the output is maintained to approximately ½ volt over the load range.

92.50 Aloone32MA

ELVT

4700µF35WY 85°C

Ð

**(** 

#### Construction

Mount all the components except the transformer onto the printed circuit board. Due to the size of the main filter capacitor, the PC board is mounted directly to it. The capacitor is then bolted to the chassis by its clamp. When mounting the capacitor ensure that the tracks on the PC board are clean or tinned, preferably use the star type lock washers between the board and the capacitor.

The SCRs must have heatsinks fitted, the ones shown are the minium recommended. Alternatively a separate heatsink could be used. Remember that the currents are fairly high (peak currents around 40A in SCRs) and the cables used should be an appropiate size (40/0076 min).

If the unit is to be used continuously at full load in an enclosure adequate ventilation must be provided.




Fig. 1. Printed circuit layout. Full size 130 x 100 mm.

## Project 635

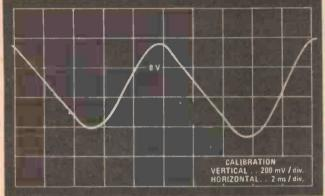


Fig. 2a. Ripple voltage on 8 volt output at 7.5 amps.

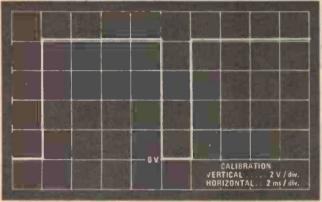


Fig. 2b. Sync pulse output.

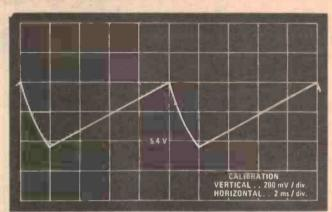


Fig. 2c. Waveform on the base of Q2.

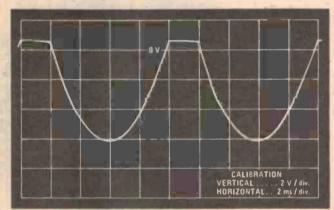


Fig. 2d. Waveform on the base of Q3.

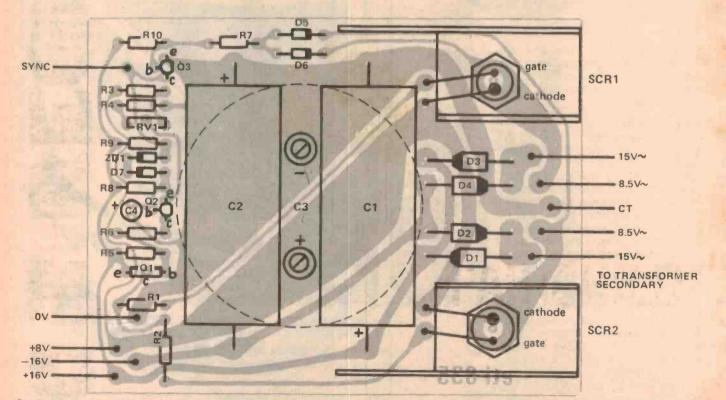


Fig. 3. Component overlay of the power supply. Note that capacitor C3 is bolted onto the copper side of the board.

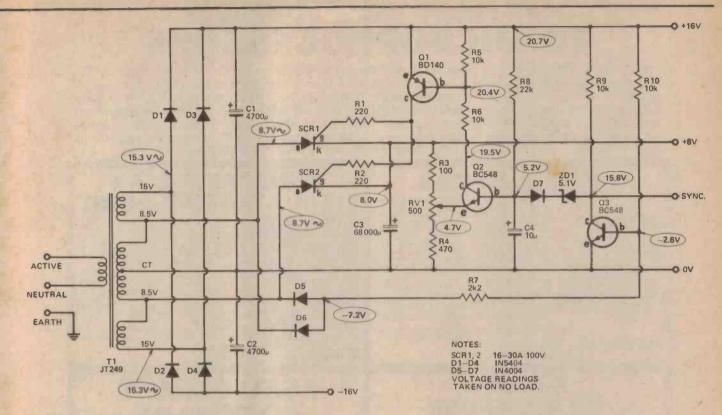
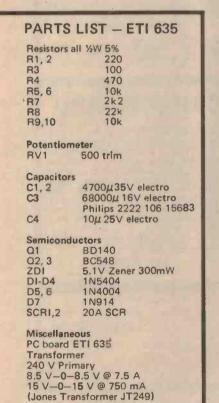
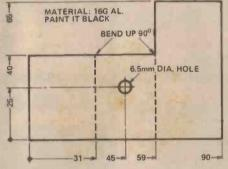
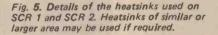
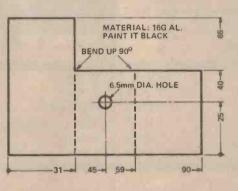


Fig. 4. The circuit diagram of the power supply.









## HOW IT WORKS - ETI 635

The  $\pm 16$  volt supplies are simply fullwave rectified and filtered, this giving adequate regulation and ripple rejection. The 8V supply however needs regulation. With this the normal rectifier diodes are replaced by SCRs (silicon controlled rectifiers) where the turn on point can be varied. The control of the SCRs is as follows.

Transistor Q3 is used to synchronise the triggering of the SCRs to the line frequency. It is normally biased "off" by the negative voltage generated by D5 and D6. However when the voltage approaches zero this transistor turns on for about 3ms. During this period capacitor C4 is discharged to about 5.6 volts and then it is allowed to charge up again via R7. The voltage rises only about 1V before it is again discharged by Q1.

This generates a sawtooth waveform at 100 Hz rate, transistor Q2 compares the voltage to that on RV1 which is proportional to the output voltage. The comparator transistor, Q2, controls the SCRs via Q1. Because the reference waveform is a sawtooth, as the output voltage falls the firing angle of the SCR moves forward in the cycle until the SCRs are on permanently and control is then lost. This point occurs at about 10A in this unit.

Due to the lack of a choke which is normally employed in this type of regulator, the relative fast charging of C3 causes the unit to move into a type of halfwave rectified output under light loads. The ripple still remains well within the 1Vp.p. limit specified.

## **A NEW APPROACH TO MICROPROCESSORS**

It is now a little over a year since we started selling microprocessors and related components. The rate of change in this challenging new technology has been staggering - our first products were a simple SC/MP kit, a 1 K RAM and a Power Supply. To day we offer a large range of kits, virtually every popular microprocessor chip, memories expandable to 64K and supply much sought after peripherals such as V.D.U's and Cassette interfaces. Our direct approach of offering cost effective products backed with highly qualified technical support has proven to be most successful. We are proud to be a leading ONE STOP MAIL ORDER STORE FOR COMPUTER PARTS AND PERIPHERALS.

## **K RAM. STICKS**

This unique new product has been esigned especially for the hobbyist ho wants to expand his system memwho wants to expand his system mem-ory in practical, affordable increments and its appeal has already been enor-mous. Each RAM STICK contains 8 prime quality 21L02 (450 ns) and interconnections between boards are made with 16 pin wire wrap sockets. The modules are supplied assembled and software tested, and are burnt in to ensure reliable performance. Memory can be readily expanded by plugging in additional RAM STICKS and con-necting the ENABLE to the address decoding. (32 K static memory occupies 12" x 2.5" x 6.5" and draws 8.5A max.) who

1K RAM STICK (100% TESTED 24 hr. burn in 12 months warranty \$25.50 A REPERCE 4 × RAM STICKS \$99.00

This is our economy 4 K RAM kit mounted on a top quality fibreglass board with solder resist and gold plated edge connector, and of course low profile sockets for the 2102 RAMS Low power 2102's with 450 ns access guar-antee minimum current consumption and full buffering in and out to ensure unambiguous data transfer. Applica-tion notes with each kit show how to connect memory to 280, 8080, 2650, SC/MP and 6800. Unique address selection so that any 1K block can be located any where within 64 K address space.

SM4000 RAM KIT with full instruc-\$100.00

8 x RAM STICKS \$189.00

4 K RAM

**ON S100 BUSS** 

**CT 750** 

## **MINISCAMP 8: AN DEAL STARTING POINT**



If you want to get into the very basics of microcomputers here is an ideal start-ing point. Based on an original article in Electronics Australia, the Miniscamp B uses the latest N. channel SC/MP chip and is constructed on two easily as-sembled PCB. The front panel data switches are directly mounted on the dis-play PCB to simplify the assembly. With our exclusive technical Manual and sample programs, you can build a Morse Code generator, an electronic organ, umber guessing game, reaction timer and lots more.

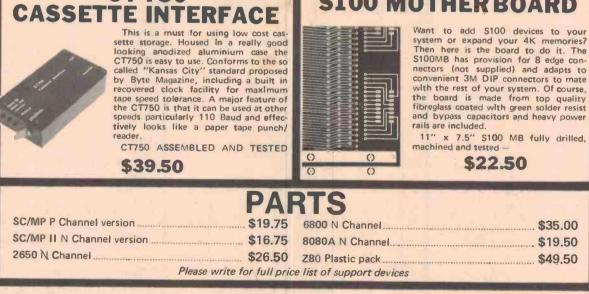
MINSCAMP 8 — Kit of all parts with Miniscamp Manual and full instructions. \$79.50

## **2650 GAMES** SOFTWARE PACKAGE

Newly released ASTRO-TREK (yes, the SPACE TREK Game) now available (requires only 3K of memory). Other games include Hangman, Nim, Mastermind, Target shooting, Number guessing and more. Package includes computer verified cassette tape (110 Baud PIPBUG format) program listings and instructions

\$12.50

## **S100 MOTHER BOARD**



Prices include sales tax. Please include \$1.00 postage for component orders or \$2.50 for kit orders. Tax exempt prices available on request.



109-111 Hunter St., Hornsby 2077 Phone: 476-4758 476-3759 Open Monday-Friday, 9-5 p.m. All Day Saturday



## **ELECTRONICS** FOR ENTHUSIASTS

## **HOBBY KITS**

**PLAYMASTER TWIN TWENTY FIVE one** of the most popular amplifiers ever produced. Kit is supplied with a heavy gauge brushed aluminium front panel and is complete down to the last nut and bolt. Our exclusive assembly manual and full technical support ensure that you can't fail,

## \$89.50 F

\$109.50 F

TWIN FORTY AMPLIFIER: we are proud to be the originators of this top performing amplifier and thousands of them are now in service. Naturally our kit includes a "C" core transformer, detailed assembly manual and full technical support. Optional timber sleeve and speaker protection available.

#### ETI 484 COMPANDER: new release!

Now with the full HOBBY KIT treatment this top performing unit is supplied with a redesigned case (marviplate cover with Heavy gauge brushed aluminium front panel) to match either of the amplifiers above. This simple compressor expander uses one IC and will dramatically enhance the performance when taping from old or noisy records.

## \$65.00 M

\$29.50 M

**ETI 546 GSR METER:** limited stocks only of this effective BIO-FEEDBACK instrument. Learn how to relax by building the kit then learn how to relax more by using it.

ETI 632 ECONOMY VDU: if you want to get into microprocessors this project is a must. You can build an economy slimline kit (it will fit under a keyboard) or the original plug in PCB version which also includes a power supply on the mother board. All you need do is add an ASCII encoded keyboard (details with each kit) and you have a very useful terminal

ETI 632SL economy VDU \$135.00 M ETI 632 modular VDU with power supply \$180.00 M "BABY 2650" easiest to use microprocessor kit. If you have access to a VDU or TELETYPE you can write your own programs or play computer based games or even develop your own system. The kit is supplied with complete documentation sample programs and full instructions. It can be readily expanded to form the ideal home

computer and we believe that once you have sampled the MAGIC

of MICROPROCESSORS you will want to do just that.

\$75.00 M

## POWER SUPPLIES FOR MICROPROCESSORS

AT512: a general purpose +5V 1A and +/- 12V 0.5A unit ideal for small evaluation kits. Available only factory built and tested and housed in a neat MARVIPLATE/Aluminium case to compliment any workshop.

## \$27.50 M

AT1250 heavy duty supply unit delivers +5V @ 3A regulated, +8V @ 3A unregulated, -12V @ 1A regulated, -15V @ 1Aunregulated and can be easily altered to supply other voltages. Available in kit form only

\$42.50 F

## PCB FROM ETI AND EA

We have greatly expanded our PCB production facility to cope with the ever increasing demand for our exclusive HOBBY BOARDS. All boards are produced to the magazine specifications on top quality fibreglass and are fully machined and drilled.

AUGUST	JUN	JE	MAY	
EA 77 a1 8	2.00 EA	77 up 6 2.25	ETI 449 A	2.00
EA 77 qbf 7	3.00 EA	77 E05 3.00	548	3.25
ETI 583	2.00 ETI	449 A	316	2.00
ETI 134	2.00 ETI	485 3.00	481 PS	6.75
ETI 603	2.75	581 2.50	444 M	1.00
JULY		712 2.50	444 S	3.25
		547 2.50	EA 77 PRE	2.00
EA 77b7	2.50	481 2.75	EA 77 TTY	6 2.50
EA 77d7	2.00 EA	77 u P 6 2.25	77 UP 5	5.75
EA 77TTY7 ETI 484	2.50 EA 3.00	77 E 05 3.00	APRIL	
ETI 317	2.00		ETI 133	2.50
ETI 582a 4b	2.00		631-2	2.75
	(set)		EA 77 TT 4	1.75
5.00	(set)		77 CC 4	5.00
				0.00

Other PCB available please enquire

We also have available a full range of transistors, IC's, resistors, capacitors, switches etc. - please write for details

## **POSTAGE & PACKING**

1. Items marked F will be sent freight collect at your expense.

2. Items marked M please add \$2.50 P/P if kit or \$1.00 for components



190 Hunter Street, Hornsby 476 4758 476 3759

Open Mon - Fri 9 to 5 Saturday All Day



TEAR OUT THIS PAGE AND SEND WITH REMITTANCE TO OUR MAIL ORDER DEPT. - POST FREE!



We get many enquiries from readers wanting to know where they can get kits for the projects we publish. The list below indicates the suppliers we know about and the kits they do.

Any companies who want to be included in this list should phone LES BELL on 33-4282.

Key to companies:

- A Applied Technology Pty. Ltd. 109 -111 Hunter St, Hornsby. 2077. NSW.
- Amateur Communications C Advancements, PO Box 57, Rozelle, NSW.
- D Dick Smith Pty. Ltd. of Crows Nest, NSW. (see Ads. for address).
- E.D. & E. Sales, Victoria. E
- Jaycar Pty. Ltd. 405 Sussex St., .1 Sydney 2000.
- L Delsound Pty. Queensland.
- N Nebula Electronics Pty. Ltd. 15 -19 Boundary St., Rushcutters Bay 2011. NSW.
- Appollo Video Games of Hornsby, 0 NSW.
- Pre-Pac Electronics. 718 Parramatta P Rd., Croydon NSW 2132.
- **BKX Electronics Supply Service.179** S Victoria St., Kings Cross. NSW 2011.

ETI 043	Heads or Tails					
ETI 044	Two-Tone Doorbell.					
ETI 061	Simple Amplifier					
ETI 064	Intercom					
ETI 066	Temperature Alarm.					
ETI 068	LED Dice				.A	

# **TEST EQUIPMENT**

ETI 101	Logic Power SupplyE
ETI 102	Audio Signal Generator E.D.
ETI 103 ETI 107	Logic Probe
ETI 108	Widerange VoltmeterE
ETI 109	Decade Resistance Box E Digital Frequency Meter E
ETI III	IC Power Supply
ETI 112	Audio Attenuator
ETI 113	7-Input Thermocouple Meter .P,E
ETI 116	Impedance Meter
ETI 117	Digital Voltmeter E,A
ETI 118	Simple Frequency Counter . E.A
ETI 119	5 V Switching Regulator supply. E
ETI 120	Logic Probe L.E
ETI 121	Logic Pulser L.E
ETI 122	Logic Tester
ETI 123 ETI 124	CMOS Tester
ETI 128	Tone Burst Generator
ETI 129	Audio Millivoltmeter L.E RF Signal Generator L.E
ETI 131	General Purpose power
	supply E.N
ETI 132	Power Supply

# SIMPLE PROJECTS

	206	MetronomeE	
	218	Monophonic Organ E.D	
	219	Siren	
ETI	220	Siren	
ETI	222	Transistor Tester	
	232	Courtesy Light Extender E	
		Simple IntercomE	
	236	Code Practice Oscillator	
	239	Breakdown Beacon	
L'AA	200	Dieakdown Deacon	

# **MOTORISTS' PROJECTS**

ETI 301	vari-wiper				
ET1 302	Tacho Dwell			E	
ET1 303	Brake-light Warning			F	
ETI 309	Battery Charger	1	• •	DE	
ETI 312	Dattery Charger	۰.		.F.E	
	CDI Electronic Ignition				
ETI 313	Car Alarm	100		E.D.	

# **AUDIO PROJECTS**

EEEE

ETI 401	Audio Mixer FET Four Input E
ETI 403	Guitar Sound Unit
ETI 406	One Transistor Receiver E
ETI 407	Due fransistor Receiver E
ETI 408	Dass A.p.
	Spring Reverb. Unit E
ETI 410	Bass A, p E Spring Reverb. Unit E Super Stereo E
ETI 413	100 Watt Guitar
	Amp x 200 Watt Bridge Amp
ETI 413	x 200 Watt Bridge Amn SE
ETI 414	Master Mixer
ETI 414	Stage MixerE
ETI 416	25 Watt Amplifier.
	25 watt Ampliner.
ETI 417	Amp Uverload Indicator E
ETI 419	Amp Overload Indicator
ETI 420	Four-channel Amplifier L.E
ET1 420E	Four-channel Amplifier L,E SQ Decoder
ET1 422.	International Stereo Amp SL.E.D Booster Amp 50 Watt Power Module
ETI 422B	Booster Amp
ETI 422	50 Watt Power Module F
ETI 423	Add-on Decoder Amp
ETI 424	Add-on Decoder Amp E Spring Reverberation Unit . SL,E
ETI 425	Spring Reverberation Unit. SL.E.
ETI 426	Integrated Audio System E
ETi 420	Rumble Filter
	Graphic Equaliser S L.E.J
ETI 430	Microphone Line Amp E
ETI 433	Active Crossover
ETI 435	Crossover AmpE.J
ET1 438	Audio Level Meter L.E
ETI 440	Simple 25 Watt Amp
ETI 441	Audio Noise Generator. L.E. Compressor-Expander
ETI 443	Compressor-Expander
ETI 444	Five Watt Stereo E
ETI 445	Presmo
ETI 446	PreampJ.E.D Audio Limiter,J.E
ETI 447	Phaser
ETi 449	Palamond Min Dranma
ETI 480	Balanced Mic Preamp J
	50 W, 100 W Power Amp A Power Supply A
ETI 480P	Power Supply
ETI 482A	Preamp Module
ETI 482B	Preamp Module
ETI 485	Graphic EqualizerJ

# **MISCELLANEOUS**

502	Emergency Flasher						E
503 505	Burglar Alarm				4		E
506	Strobe	*	•	*	L	, E.,	P
 000	Inna-wen Anaimi.	1.8			10		12

ET1 509 ETI 512	50-Day Timer
ETI 513	Photographic Timer
ETI 514	Flash Unit
AND A ULT	Flash Unit — Sound Operated
ETI 515	Flash Unit -
	Flash Unit – Light operated.
ETI 518	Light Beam Alarm
201 010	Angers sector reacting
ETI 525	Drill Speed Controller E
ETI 526	Printimer
ETI 527	Touch Control Light
	Dimmer
ETI 528	Home Burglar Alarm , PF
ETI 529	Electronic Poker Machine
ETI 533	Electronic Poker Machine E Digital Display. L.E.A
ET1 534	Calculator Stopwatch A.D
ETI 539	Touch Switch
ETI 540	Universal Timer
ETI 541	Train Controller,
ETI 543	Double Dice
ETI 544	Heartrate Monitor.

# **ELECTRONIC MUSIC**

-													
Synthesiser.		٠											J
Mini Organ	•			*	*	1	•	1	•	Ė	A	Ť	5
	Synthesiser.	Synthesiser.	Synthesiser	Synthesiser.	Synthesiser. Synthesiser. Mini Organ								

## **COMPUTER PROJECTS**

ETI 630	Hex Display	
ETI 631	VDU Keyboard Encoder A	
ETI 632	VDU 1 k x 8 Memory Card A	
ETI 633	VDU Sync Generator A	

# **RADIO PROJECTS**

ETI	701	TV Masthead Amplifier E.D
	702	Radar Intruder Alarm
	703	Antonno Matching Unit
		Antenna Matching Unit E
ETT	704	Crosshatch/Dot
_		Generator L,A,D,E
	706	Marker Generator E
ETI	707	Modern Solid State
		Converters C.E
ETI	708	Active Antenna
	710	2 metre Booster C,E
	711B	Single Relay Remote Control A
	711C	
E I I	1110	Double Relay Remote
-		Control
	711R	Receiver
ETI	711AR	Remote Control TransmitterA
		Remote Control Decoder A
ETI	740	FM Tuner
ETI	780	Novice Transmitter

## **ELECTRONIC GAMES**

ETI 804 Selecta-Game				. O,A,D
----------------------	--	--	--	---------

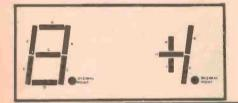
# **ETI data sheet LED DISPLAYS**

ABCUT THE ONLY feature common to the ranges of displays described in this Data Sheet is the way in which the various manufacturers identify the segments.

The standard method for doing this is shown below. We have deliberately excluded the 'overflow' type of L.E.D. display, in order to provide a better selection of normal types in the space available to us.

## **Calculated** Omission

There is another type of L.E.D. display now becoming more popular in general usage. This is the calculator display, of a type personified by the HP device shown here. We hope to deal with these more fully at a later date. Generally these types use very low power, being, readable at about  $100\mu$ A and with a varying number of digits, usually eight or ten.




# FND 500/507

The FND 500 is a common cathode display with an integral red filter. The decimal point is on the right-hand side of the device, which measures 15.3 mm by 16.5 mm high. This device is a pin for pin replacement to the Texas Instrument TIL322 display.

## **ELECTRICAL CHARACTERISTICS**

DIGIT SIZE	0.5 ins
COLOUR	red
AVERAGE FWD CURRENT/SEGMENT	25mA
FORWARD VOLTAGE	1.7V
MIN. REV. BREAKDOWN VOLTAGE	3.0V
MAX. REV. CURRENT	100uA
LIGHT INTENSITY PER SEGMENT	600ucd
MAX. POWER DISSIPATION	400mW



The FND 507 is a common anode version of the FND 500, and as such can be used to replace a TIL 321.

## Inclusion

Now that we've told you what isn't in here, perhaps we should explain what we have covered. Each display is described in a standard manner, using the same form of presentation for the relevant technical data. This is to facilitate easy comparison and subsequent selection.

Prices vary enormously from supplier to supplier, so we have not tried to give a definite price, just an indication. Don't be mis-LED, some market segments might well display lower prices!

# FAIRCHILD

	TAINCHIED
TYPICAL PRICE \$2.95	
	PIN OUT – FND 500/507         1 Segment E       6 Segment B         2 Segment D       7 Segment A         3 Common       8 Common
	4 Segment C       9 Segment F         5 Dec. point       10 Segment G         FND 500       common cathode         FND 507       common anode
1 2 3 4 5	FND 507 common anode

# DL 704/707

A very common and widely display, the 707 is the common version, with the 707R havin hand decimal point, as opport standard left decimal on the 707. The 704 is thus a common device. ELECTRICAL CHARACTE	mon anode ng a right- osed to the e 704 and on cathode	TYPICAL P	RICE \$2.50		
DIGIT SIZE	0.3 ins				
COLOUR YELLOW/RED/	ORANGE			1	and the second
AVERAGE FWD CURRENT/SEGMENT	25mA			•	
FORWARD VOLTAGE 2.5	5/1.6/1.6V				
MIN. REV. BREAKDOWN VOLTAGE	3.0V	PIN OUT-E	DL707/707R	PIN OUT	rDL 704
MAX. REV. CURRENT	10 <b>0</b> uA	1 Segment A	8 Segment D	1 Segment F	8 Segment C
LIGHT INTENSITY PER SEGMENT	220 - 4	2 Segment F 3 Anode	9 Anode 10 Segment C	2 Segment G 3 NC	9 Dec. point 10 NC
	320ucd	4 NC 5 NC	11 Segment G 12 NC	4 Cathode 5 NC	11 NC 12 Cathode
MAX. POWER DISSIPATION	500mW	6 Dec. point 7 Segment E	13 Segment B 14 Anode	6 Segment E 7 Segment D	13 Segment B 14 Segment A

# DL 747/750

# A 'Jumbo version' of the 707 and 704 devices. Widely available. Identify the common anode 747 by the missing pins - 1,9, 10 and 18.

The 750 is in full possession of its pins, and is common cathode. Decimal point is right-handed.

# **ELECTRICAL CHARACTERISTICS**

DIGIT SIZE	0.6 ins
COLOUR	RED
AVERAGE FWD CURRENT/SEGMENT	25mA
FORWARD VOLTAGE MIN. REV. BREAKDOWN VOLTAGE	2.4∨ 6.0∨
MAX. REV. CURRENT 100uA	
LIGHT INTENSITY PER SEGMENT	600ucd
MAX POWER	

VIAX. POWER DISSIPATION

-

960mW

# **TYPICAL PRICE \$3.50**



# PIN OUTS-DL747/750

1 NC	10 NC
2 Segment A	11 Segment D
3 Segment F	12 Common
4 Common	13 Segment C
5 Segment E	14 Segment G
6 Common	15 Segment B
7 Dec. point	16 NC
8 NC	17 Common
9 NC	18 NC

DL747 ..... common anode DL750 ..... common cathode Pins 1, 9, 10, 18, omitted from 747

**ELECTRONICS TODAY INTERNATIONAL – SEPTEMBER 1977** 


MONSANTO

# MONSANTO

# ETI data sheet

# TIL RANGE

A uniform range of large displays, with red, green or amber encapsulation. No filters are needed, and a wide viewing angle is possible. Within defined categories, the devices are matched for luminous intensity. These can also act as direct replacements for the Fairchild FND500/507 duet.



ELECTRICAL CHARACT	ERISTICS 321/322 015ins	ELECTRICAL CHARACT	ERISTICS 323/324 0.5ins	C
COLOUR	RED	COLOUR	GREEN	0
AVERAGE FWD CURRENT/SEGMENT	20mA	AVERAGE FWD CURRENT/SEGMENT	20mA	ć
FORWARD VOLTAGE	1.7V	FORWARD VOLTAGE MIN, REV, BREAKDOWN	2.5V	i P
VOLTAGE	3V	VOLTAGE MAX. REV. CURRENT	3∨ 100u A	) F
MAX. REV. CURRENT	100uA	LIGHT INTENSITY		i
PER SEGMENT MAX. POWER	600ucd	PER SEGMENT MAX. POWER	320ucd	
DISSIPATION	300mW	DISSIPATION	600mW	1

# XAN 352/4

**1 Segment** A 2 Segment F

3 Anode

4 Omitted 5 Omitted

6 Dec. point

7 Segment E

These two come from what is the largest range of displays available. Xciton make big play of having all devices brighter than the competition, and a list of equivalents from their range for most of the others. These two are common cathode (XAN 354) and common anode (352) 0.3" numerics, using high efficiency GaAsP.

### PIN OUT-XAN 352

Agent: R. & D. Electronics Pty. Ltd., 23 Burwood Road, Burwood, 3125 Vic. Ph. 288 8262.

# PIN OUT-XAN 354

8 Segment C

9 Dec. point

10 Omitted

11 Omitted

12 Cathode

**13 Segment B** 

14 Segment A

**1 Segment F** 2 Segment G 3 Omitted 4 Cathode 5 Omitted **6 Segment E** 7 Segment D

# Suppliers of LED displays:

Dick Smith Electronics. P.O. Box 747, Crows Nest. NSW 2065. Ph (02) 4395311. (Sydney, Brisbane, Melbourne.)

8 Segment D

**10 Segment C** 

**11 Segment G** 

**13 Segment B** 

12 Omitted

14 Anode

9 NC

Electronics Supply Service. 179 Victoria St. Kings Cross, NSW 2011, Ph (02) 3582420.

International Electronics Unlimited. Village Square, P.O. Box 449, Carmel Valley, CA 93924 U.S.A.

PIN OUTS

TIL321/323/325

As FND 507. Direct replacement.

PIN OUTS-TIL322/324/326 As FND 500, Direct replacement.

ELECTRICAL CHARACTERISTICS			
DIGIT SIZE	325/26 0.5ins		
COLOUR	AMBER		
AVERAGE FWD CURRENT/SEGMENT	20mA		
FORWARD VOLTAGE	2.5∨		
MIN. REV. BREAKDOWN VOLTAGE	3V		
MAX. REV. CURRENT	100uA		
LIGHT INTENSITY PER SEGMENT	340ucd		
MAX. POWER DISSIPATION	400mW		

XCITON

ELECTRICAL CHARACTERISTICS		
DIGIT SIZE	0.3ins	
COLOUR	GREEN	
AVERAGE FWD CURRENT/SEGMENT	25mA	
FORWARD VOLTAGE	2.0V	
MIN. REV. BREAKDOWN VOLTAGE	5V	
MAX. REV. GURRENT	100uA	
LIGHT INTENSITY PER SEGMENT	450ucd	
MAX. POWER DISSAPATION	400mW	

ELECTRICAL CHARACTERISTICS

Electronic Enthusiasts Emporium (EEE). P.O. Box 33, Pendle Hill, NSW 2145, Ph (02) 6366222.

Applied Technology. P.O. Box 355, Hornsby 2077, Ph (02) 4764755.

WHK Electronics & Scientific Instrumentation. 2 Gum Rd, St. Albans. 3021 VIC. (03) 3963742.

TEXAS

# XAN 650 SERIES

# XCITON

82/	34
DIGIT SIZE 0.6	ns.
COLOUR YELLC	w
AVERAGE FWD	C. P. C.
CURRENT/SEGMENT 25m	A
FORWARD VOLTAGE 2.2	PIN OUT XAN 652/654/682/684
MIN. REV. BREAKDOWN	1 Segment A 8 Segment D
VOLTAGE 3.0	
	3 Common 10 Segment C
MAX.REV. CURRENT 1000	i orginerit L
LIGHT INTENSITY	5 Omitted 12 Segment B
PER SEGMENT 700u	6 Dec. point 13 Omitted cd 7 Omitted 14 Common
7000	it common
MAX. POWER	XAN 684/654 common cathode
DISSIPATION 400m	

ELECTRICAL CHARACTERISTICS 52/54		
DIGIT SIZE	0.6ins	
COLOUR	GREEN	
AVERAGE FWD CURRENT/SEGMENT	25mA	
FORWARD VOLTAGE	2.0V	
MIN. REV. BREAKDOWN VOLTAGE	3V	
MAX. REV. CURRENT	100uA	
LIGHT INTENSITY PER SEGMENT	2000ucd	
MAX. POWER DISSIPATION	350mW	

**7400 SERIES** 

The 7400 series are 2.79mm GaSP numeric indicators, packaged in end stackable DIL casings. They are readable at 500µA per segment, and constructed for strobed operation in such a way that less lead connections are needed. A lens magnifier is fitted, with a good viewing angle.

# PIN OUT HP7402/7412

1 NC 2 Segment C **3** Segment C

4 Cathode 5 Dec. point 6 Cathode 7 Segment G

8 Segment D 9 Segment F 10 Cathode **11 Segment B** 12 Segment A 13 Omitted 14 Omitted

# PIN OUT HP7404/7414 1 Cathode

**2 Segment E 3 Segment C** 4 Cathode 5 Dec. point 6 Cathode 7 Segment G

8 Segment D **9 Segment F** 10 Cathode **11 Segment B** 12 Segment A 13 Omitted 14 Omitted

PIN OUT HP7405/7415 8 Segment 9 1 Cathode 9 Cathode 2 Segment E **3 Segment C 10 Segment F** 4 Cathode **11 NC** 5 Dec. point **12 Segment B** 6 Segment D 13 Cathode 7 Cathode **14 Segment A**  HEWLETT-PACKARD

# **ELECTRICAL CHARACTERISTICS DIGIT SIZE** (magnifier) 0.11ins COLOUR RED AVERAGE FWD CURRENT/SEGMENT 5mA FORWARD VOLTAGE 1.6V MIN. REV. BREAKDOWN VOLTAGE 5V MAX. REV. CURRENT 100uA LIGHT INTENSITY PER SEGMENT 20ucd MAX. POWER DISSIPATION 80mW

Digits per	Center	Right
Cluster	<b>Decimal Point</b>	<b>Decimal Point</b>
3 (right)	5082-7402	5082-7412
3 (left)	5082-7403	5082-7413
5 (leit)	0002-7403	5002-7415
4	5082-7404	5082-7414
- C	00027101	0002
5	5082-7405	5082-7414

PIN OUT H	IP 7403/7413
1 Cathode	8 Segment
2 Segment E	9 Segment
3 Segment C	10 Cathode
4 Cathode	11 Segment
5 Dec. point	12 Segment
6 NC	13 Omitted
7 Segment G	14 Omitted

**ELECTRONICS TODAY INTERNATIONAL - SEPTEMBER 1977** 

nent D

nent F

nent B

nent A



# 7750 SERIES

# HEWLETT-PACKARD

0.43ins

6V

10uA

400ucd

300mW



A fairly standard range of slightly larger than standard displays. The material is GaSP, and the devices use a standard 14 pin DIL package so that they can be plugged into standard sockets.

## PIN OUT HP7750

- 1 Segment A 2 Segment F 3 Anode 4 Omitted 5 Omitted 6 Dec. point 7 Segment E
- 8 Segment D 9 NC 10 Segment C 11 Segment G 12 Omitted 13 Segment B 14 Anode

### PIN OUT HP7751

8 Segment D 9 Dec. point

10 Segment C

**11 Segment G** 

**13 Segment B** 

12 Omitted

14 Anode

1 Segment A 2 Segment F 3 Anode 4 Omitted 5 Omitted 6 NC 7 Segment E

1 Seament A

**2 Segment F** 

3 Cathode

4 Omitted

5 Omitted

**7 Segment E** 

6 NC

# PIN OUT HP7760

8 Segment D 9 Dec. point 10 Segment C 11 Segment G 12 Omitted 13 Segment B 14 Cathode

COLOUR	RED
AVERAGE FWD CURRENT/SEGMENT	20mA
FORWARD VOLTAGE	1.6V
MAN DEV DREAKDOMM	

**ELECTRICAL CHARACTERISTICS** 

MIN. REV. BREAKDOWN VOLTAGE

MAX. REV. CURRENT LIGHT INTENSITY PER SEGMENT

MAX. POWER

DISSIPATION


**DIGIT SIZE** 



# WIDEST RANGE OF COMPONENTS EX STOCK ELECTRONIC ENTHUSIASTS EMPORIUM DISTRIBUTORS OF ELECTRONIC COMPONENTS AND MATERIALS

And the supervised states and the supervised states and the supervised states and the supervised states and the			
2N 3055 Full Spec .85	POPULAR PC 1 PLASTIC CASES \$4.25	BIG SCOOP PURCHASE	8080A \$35.00
NE 555	SAVE	T.I. DATA BOOKS	8038 \$6.95
.85 BDY 38	UPRIGHT CAPS 2000/64V can type	T.T.L. DATA BOOK TRANSISTOR DIODE PLUS OTHERS	LM 2917 \$3.50
Low spec 3055 .59	\$2.90 FND 357	PERSONAL SHOPPERS ONLY spending \$15 or more.	CL 8963 \$32.90
LEDS Red19c Green	(FND 70) <b>\$1.70</b> 7 seg. display	EACH AT THE ABSURD PRICE OF \$1.90	NE 571N \$12.50
Yellow	TWO 741 TYPE OF AMPs IN ONE PACK	WORTH AT LEAST \$6-\$10 VERY BIG HARD- BOUND	TMS 6011 (1883) UART \$11.70
Audio AMP \$1.90	MC 1458 .55 TCA 580	CB ACCESSORIES ALL YOU NEED EX STOCK	RC 4136 \$4.50
FERRIC CHLORIDE 4oz 125G	GYRATOR \$5.40 TCA 730 D.C. VOL AND	TRANSISTORS BC SERIES EX STOCK AT COMPETITIVE PRICES	REMEMBER LATEST COMPONENTS USUALLY
(approx) .99			
2sc 799 RF Power AMP W	BALANCE CON- TROL \$3.75	TRADE BUYERS MAKE YOUR ORDERS	AVAILABLE
\$2.90 REGULATORS POSITIVE 5, 6, 8, 12, 15	TCA 740 D.C. STEREO TONE CONTROL \$3.60	OUT TO ELECTRONIC (DISTRIBUTORS) TRADE PRICES AND TAX No. ACCEPTABLE	WE STOCK A COMPLETE RANGE OF FERGUSON
18 and 24V To 220 pack 1 AMP <b>\$1.95</b>	NATIONAL REED RELAYS RS 12V RS 6V \$3.50	AUDIO POWER MODULES 10 W AND 25W IN STOCK WITH DATA	TRANSFORMERS DO YOUR OWN THING
ELECTRO	NIC ENTHUS	IASTS EMPORIU	M (E.E.E.)

SHOPS 2 AND 3 POST OFFICE ARCADE JOYCE ST., PENDLE HILL, N.S.W. 2145 (OPP. RAILWAY) PLENTY OF PARKING AT REAR (02) 636-6222 MAIL ORDER MINIMUM \$10. No P/P UNDER 500G



# ROBERTS **RCB-55**



# **Order Now!**

# Trade enquiries only to:



DISTRIBUTED THROUGHOUT AUSTRALIA BY EXPO INTER-NATIONAL PTY LTD. OFFICES AND SERVICE IN ALL STATES.

N.S.W. Victoria Sth Aust West Aust

**Expo International Pty Limited Expo International Pty Limited** Queensland General Wholesalers Pty Limited Graham Noble Distributors G.K. Cameron & Co., Pty Ltd

47-49 Buckley Street, Marrickville 'Phone 519 4622 76 Victoria Street, North Richmond 'Phone 42 5939 33 Baxter Street, Fortitude Valley 'Phone 52 2679 Cnr Benjamin & Kiana Sts, St. Marys 'Phone 277 5666 246 Churchill Avenue, Subiaco 'Phone 81 3800

Ľ	a	te

# PROGRAM CODING FORM

Page

of

Title		•		Author		
Line No.	Label	Mnemonic	Comment .	Address	Op-code	Address  Data
		and the second				
1						
					-	
_						
<u> </u>			and the second second second			
_	- Carlos					
			in a family of the second second			
	_				-	
	_					
	_					
			and the state of the second			
					1.00	
					_	
				_		
-	_					
-						
				1		

# ULTRASONIC SWITCH

Two-board design forms basis for a wide range of applications from door-bells to data transmission!


THE USE OF an invisible beam to transmit information or to act as an alarm system has always been fascinating. We have described light operated systems of the infra-red (invisible), normal light and laser beam types. We have also published a radar alarm system. This unit uses a high frequency acoustical beam, well above the range of human hearing, which can be used simply as a door monitor, i.e. to give an alarm if the beam is broken, or can be modulated at up to several hundred Hz. This will allow information to be transmitted details of how to do this will be given in future issues.

# Construction

The construction of the units is not critical – any method may be used although the PC boards are recommended. We didn't mount the relay on the PCB as it can vary in size and if the unit is later used with a modulated beam, the relay will not be needed.

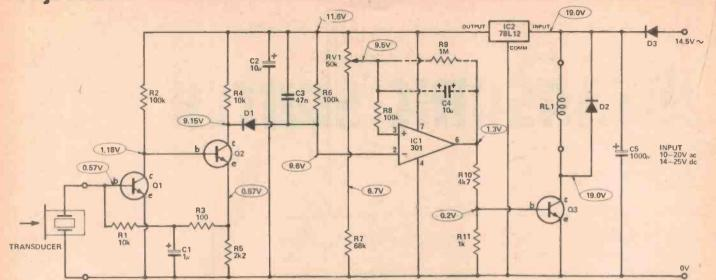
The only adjustment on the unit is the sensitivity control and this should be set to give reliable operation. The transmitter needs a supply voltage of 8 V to 20 V at about 5 mA. This could come from the regulated supply on the receiver board.


If it is required to extend the effect of a quick break in the beam or a quick burst from the transmitter, the resistor R9 can be replaced by C4 and this will give a minimum operation time of about 1 second.



SPECIFICATION -	ETI 585
Frequency	40 kHz
Range	5 meters
Maximum modulation frequency (not with relay output)	250 Hz
Output	relay, closed when beam is made.
Power supply	
Transmitter	14-25 V dc
Receiver	10-20 V ac 8-20 V dc, 4 mA

# Project 585





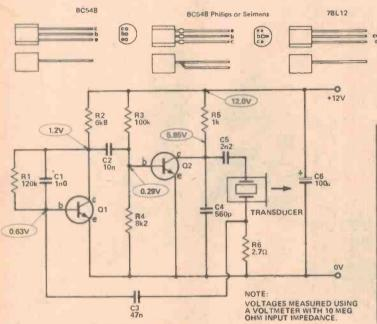


Fig. 2. Circuit diagram of the transmitter.

Flg. 3a. Waveform across the transducer on the the transmitter.

NOTES: VOLTAGES MEASURED WITH NO INPUT SIGNAL USING A VOLTMETER WITH 10 MEG OHM INPUT IMPEDANCE. Q1-Q3 ARE 80548 D1 IS 1N914 D2,D3 ARE 1N4001 C4 IS USED INSTEAD OF R9 IF A MONOSTABLE ACTION IS REQUIRED.

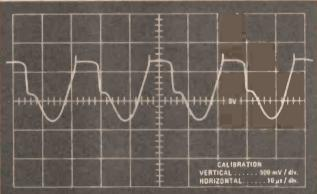


Fig. 3b. Voltage on the base of Q2 in the transmitter.

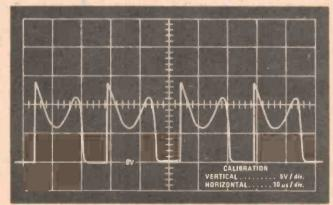
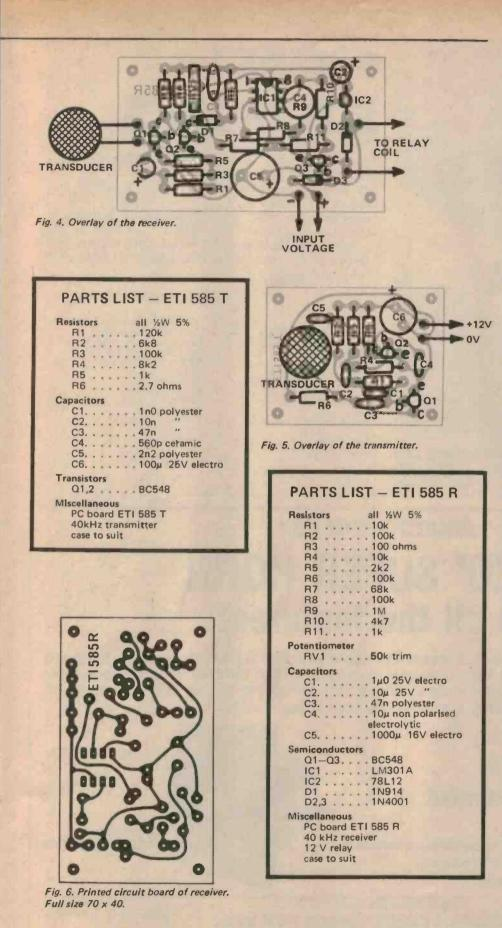


Fig. 3c. Voltage on the collector of Q2.



#### Fig. 7. Printed circuit board of transmitter. Full size 46 x 36.

# HOW IT WORKS - ETI 585

Transmitter

This is an oscillator the frequency of which is determined by the transducer characteristics. The impedance curve of the transducer is similar to that of a crystal with a minimum (series resonance) at 39.8 kHz followed by a maximum (parallel resonance) just above it at 41.5 kHz.

In the circuit the two transistors are used to form a non-inverting amplifier and positive feedback is supplied via the transducer, R6 and C3. At the series resonant frequency this feedback is strong enough to cause oscillation.

Capacitors C1 and C4 are used to prevent the circuit oscillating at the third harmonic or similar overtones while C5 is used to shift the series resonant point up about 500 Hz to better match the receiver.

#### Receiver

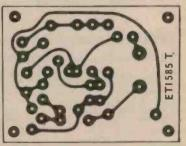
The output from the transducer is an a.c. voltage proportional to the signal being detected (40 kHz only). As it is only a very small level it is amplified by about 70 dB in Q1 and Q2. D.c. stabilization of this stage is set by R1 and R3 while C1 closes this feedback path to the 40 kHz a.c. signal.

The output of Q2 is rectified by D1 and the voltage on pin 2 of IC1 will go more negative as the input signal increases. If the input signal is strong the amplifier will simply clip the output, which on very strong signals will be a square wave swinging between the supply rails.

IC1 is used as a comparator and checks the voltage on pin 2, i.e. the sound level, to that on pin 3 which is the reference level. If pin 2 is at a lower voltage than pin 3, i.e. a signal is present, the output of IC1 will be high (about 10.5 volts) and this will turn on Q3 which will close the relay. The converse occurs if pin 2 is at a higher voltage than pin 3.

A small amount of positive feedback is provided by R9 to give some hysteresis to prevent relay chatter. If R9 is replaced by the capacitor C4 the IC becomes a monostable and if the signal is lost for only a short time the relay will drop out for about 1 second. If the signal is lost for more than 1 s the relay will be open for the duration of the loss of signal.

We used a voltage regulator to prevent supply voltage fluctuations triggering the unit. The relay was not included on the regulated supply, allowing a cheaper regulator to be used.



\$4.75

# PROJECT ELECTRONICS

OUT NOW

an ELECTRONICS TODAY publication



This unique project book has been designed specifically for the newcomer to electronic circuit construction, and in particular to fulfill the needs of schools' current three-segment technics syllabus in electronics.

Available at most major newsagents, kitsets and component suppliers or directly from Modern Magazines, 15 Boundary St, Rushcutters Bay. NSW 2011 -\$4.75 (special prices available for bulk orders from schools).

# CONTENTS INCLUDE

CONSTRUCTING PROJECTS SOLDERING ELECTRONIC COMPONENTS CONTINUITY TESTER SOIL MOISTURE INDICATOR HEADS OR TAILS TWO TONE DOORBELL 500 SECOND TIMER MORSE PRACTICE SET BATTERY SAVER BUZZ BOARD BASIC AMPLIFIER AM TUNER ELECTRONIC BONGOS SIMPLE INTERCOM TEMPERATURE ALARM SINGING MOISTURE METER TAPE NOISE LIMITER TWO-OCTAVE ORGAN LED DICE TACHOMETER OVER-REV ALARM INTRUDER ALARM CAR ALARM TRAIN CONTROLLER FM ANTENNA OVER-LED HI-FI SPEAKER ELECTRONIC SIREN PROBLEMS? COMPONENT CONNECTIONS

# **'PIEZO' SUPER HORN** has all the features!

Needs no cross-over network. Frequency response 4.000-30.000 Hz ± 3 dB patented momentum drive principle. No voice coils or magnets. High internal Impedance. Adapts to any system. High acoustic output. Many can be connected in series to form an array-increased output. Power handling capacity 25 volts RMS.

4 OHMS 100 WATTS

**Trade Enquiries Invited** 

As used by many major musical equipment manufacturers. Available through your local Hi-Fi, Electronic component or Music shop or direct SIZE: 338×338×278

Retail price \$16.00 \* P&P \$1.00.

Victorian Distributor; ZEPHYR PRODUCTS 70 Batesford Road Chadstone VIC 3148 Tel. 568-2922 Sole Australian Importer FREEDMAN ELECTRONICS PTY LTD. 89-914 Liverpool Road, Summer Hill, NSW 2130. Tel: 797-9941 - 797-0986 Tel. 87-3933

South Australian Distributor; BOB'S SOUND SYSTEMS 37 Angas Street Adelaide, SA Tel. 87-3933

# Why you should buy a digital multimeter from the leader in digital multimeters.


If you're shopping for your first multimeter, or moving up to digital from analog, there are a few things you should know.

First, look at more than price. You'll find, for instance, that the new Fluke 8020A DMM offers features you won't find on other DMMs at *any* price. And it's only \$179\*

Second, quality pays. Fluke is recognized as the leading maker of multimeters (among other things) with a 30-year heritage of quality, excellence and value that pays off for you in the 8020A.

Third, don't under-buy. You may think that a precision 3<sup>1</sup>/<sub>2</sub>-digit digital multimeter is too much instrument for you right now. But considering our rapidly changing technology, you're going to need digital yesterday.

# If you're just beginning, go digital.



Why not analog? Because the 8020A has 0.25% dc accuracy, and that's ten

times better than most analog meters.

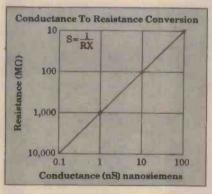
Also, the 8020A's digital performance means things like 26 ranges and seven functions. And the tougher your home projects get, the more you need the 8020A's full-range versatility and accuracy. The 8020A has it; analog meters don't.

# If you're a pro.

You already know Fluke. And you probably own a benchtop-model multimeter.

Now consider the 8020A: smaller in size, but just as big in capability. Like 2000-count resolution and high-low power ohms. Autozero and autopolarity. And the 8020A is MOV-protected to 6000V against hidden transients, and has overload protection to 300V ac.

# Nanosiemens?



Beginner or pro, you'll find the meter you now have can't measure nanosiemens. So what? With the 8020A conductance function, you can measure the equivalent of 10,000 megohms in nanosiemens. Like capacitor, circuit board and insulation leakage. And, you can check transistor gain with a simple, homemade adapter. Only with the 8020A, a 13-oz. heavyweight that goes where you go, with confidence.

# What price to pay.



\$179\*

Of course, you can pay more. Or less. In fact, you could pay almost as much for equally compact but more simplistic meters, and get far less versatility. And, the 8020A gives you the 'plus' of custom CMOS LSI chip design, and a minimum number of parts (47 in all). All parts and service available at more than 100 Fluke service centers, worldwide. Guaranteed, for a full year.

Rugged. Reliable. Inexpensive to own and to operate; a simple 9V battery assures continuous use for up to 200 hours.



\* Plus tax if applicable.

# Fluke 8020A DMM for Home Electronics Experts



Sydney: 736 2888 Melb. 233 4044 Brisb. 392 2884

# Varicaps for AM

Modern advances in the fabrication of Varicap diodes have produced fairly high values of capacitance suitable for use in MW receivers. By Brian Dance.

FM RECEIVERS can be tuned mechanically by means of a conventional ganged tuning capacitor, but many modern FM receivers are tuned by means of variable capacitance semiconductor diodes known as 'Varicap' or 'Varactor' diodes. The junction capacitance of these diodes varies with the applied tuning voltage, so they can be used to replace a ganged capacitor.

In the past it has not been possible to construct economical receivers for the AM bands llong, medium and short waves) in which tuning is carried out by Varicap diodes, since the maximum capacitance of reasonably priced examples has been limited to less than about 100pF. However, during the past few years economical Varicap diodes with maximum valves of some hundreds of pF have been developed both in Europe and in the USA.

## Some Advantages

A number of these high capacitance Varicap diodes can be employed to replace the conventional ganged capacitor used in an AM receiver which has a typical maximum capacitance value of some 150pF to 550pF per section. This brings the advantage that much space is saved, since multi-section ganged capacitors for AM tuning are fairly large components. In addition, it is easy to place the Varicap diodes in any position in the receiver and one can therefore usually reduce the lead lengths and unwanted stray coupling between circuits.

In the past it has not been possible to employ a single tuning knob in an FM/AM receiver when the FM section is tuned by Varicap diodes. However, the new high capacitance diodes may be employed in the AM section of such receivers and can be fed with the same tuning voltage as that which is used to tune the FM Varicap diodes. A single potentiometer may be used to provide this tuning voltage, but it should normally be a 10 turn potentiometer so that it can be easily adjusted with the required accuracy. Alternatively a potentiometer which has a long linear movement (a slider type) may be used. If required, fine tuning is easily incorporated using another potentiometer.

An important advantage obtained by the use of Varicap diodes is the ease with which remote tuning can be incorporated. Remote tuning is much more difficult to arrange when ganged capacitors are used.

On the other hand Varicap tuning is usually more expensive, while another possible disadvantage is the generation of harmonics in tuned circuits due to the non-linearity of Varicap devices; this will only be important at very high signal levels where the signal voltage is large enough to modulate the tuning voltage and hence affect the instantaneous value of the Varicap capacitance. It is most likely to be important only in the oscillator circuit where the alternating voltage is relatively high.

# **Principle of Operation**

The principle of operation of Varicap semiconductor diodes follows from the theory of semiconductor pn junctions, which may be briefly illustrated by Fig.1. As the negative reverse bias applied to the p type side increases, the negative electrons in the n type material are repelled further away from the p type material into the n type.

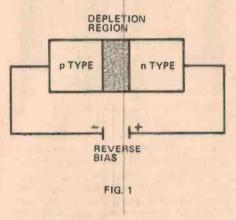


Fig. 1. The reverse blas applied to a semiconductor junction controls the depletion depth and therefore the capacitance of the diode.

Similarly the positive bias applied to the n type repels any holes farther into the p type. Thus the increase in the applied bias increases the width of the layer which is depleted of mobile charge carriers. The depletion region of this semiconductor capacitor has a very high resistivity, since it contains few charge carriers. Thus it may be compared with the insulating material between the plates of a conventional capacitor. An increase in the applied voltage increases the width of the depletion layer and therefore effectively separates the plates of the capacitor so that the capacitance value decreases. The change of capacitance is a non-linear function of the applied reverse voltage.

# **Motorola Devices**

The capacitance of the Motorola MVAM-1 and MVAM-2 diodes at various values of reverse voltage is shown in Fig.2, the scales being logarithmic. The MVAM-1 is a triple diode, each diode having a capacitance of about 500pF at an applied reverse voltage of 1V.

The maximum reverse voltage is 28V and the capacitance is guaranteed to fall by a factor of at least 15 as the applied voltage rises from 1V to 25V. The three diodes are fabricated by ion implanation techniques on a monolithic chip so that their capacitance values are matched to  $\pm 1.5$  percent over the whole of the 1 to 25V working range. This interesting component is now being discontinued, so it will not be discussed any further.

Motorola introduced the MVAM-2 dual AM tuning diode towards the end of 1974. As shown in Fig.2, the capacitance of each diode is somewhat less than that of the MVAM-1 diodes, However, the MVAM-2 device offers the same minimum capacitance ratio of 15:1 over a range of 1 to 25V, whilst the capacitance value of the two diodes is guaranteed to be matched to ±1.5% over the whole of the working range. It is intended that one diode should be used in a signal frequency stage of an AM receiver and the other in the oscillator circuit, so close matching is important if correct tracking is to be obtained.

It is also important that the Q factor (Quality factor) of the diode should be large if the selectivity of the tuned circuits is not to be impaired by its use. Figure 3 shows that the Q factor

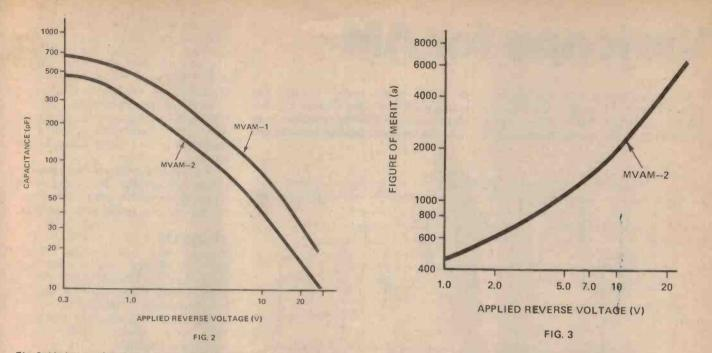


Fig. 2. Variation of the capacitance of the MVAM-1 triple diode and of the MVAM-2 double diode with the applied voltage. The graphs apply to any one of the diodes in a device,

of an MVAM-2 diode increases from about 450 at 1V bias to about 6000 at 20V bias. The temperature coefficient of the capacitance value is about 435 parts per million per °C at 1V bias, but falls by a factor of about 2 as the bias is increased to 6V and by about another factor of two as the bias rises to 25V. The MVAM-2 is encapsulated in a small plastic transistor type package with 3 leads, the cathodes of the diodes being common.

Motorola is now introducing single diodes for AM tuning. These should enable reduced coupling between the signal and oscillator circuit and should render the design of printed circuit boards easier than when a multiple tuning diode is employed. The variation of capacitance of these MVAM-115 and MVAM-125 diodes with respect to applied voltage is shown in Fig. 4. The recommended working range is 1 to 15V for the MVAM-115 and 1 to 25V for the MVAM-125 with absolute maximum voltages of 18V and 28V respectively to prevent possible breakdown. In both types the minimum capacitance swing is 15:1 over the working range, whilst diodes of the same type are matched to within ±1.5% of 1pF over this voltage range. At 1V the capacitance is typically 500pF (minimum 440pf, maximum 560pF).

# **Typical circuit**

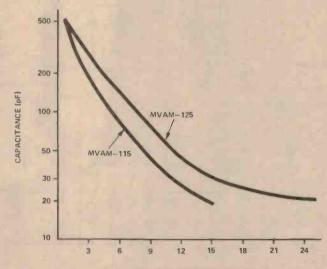
The type of circuit in which the Motorola AM tuning diodes may be used is shown in Fig. 5. Three of the tuning diodes are shown (D1, D2, D3), the special symbol indicating that these diodes are being used as capacitors. In some receivers the RF stage and the RF tuned circuit will be omitted, in which case only two tuning diodes will be required or one MVAM-2 double diode.

voltage

When S1 is in the position shown, the tuning voltage is taken from a multiturn potentiometer VR1. This can supply any voltage from 0 to -25V, but if MVAM-115 diodes are used, a -15Vsupply must be used. When S1 is in one of the other positions, the tuning voltage is taken from one of the multiturn preset potentiometers VR2 to VR4 inclusive. Any number of these preset potentiometers may be used for switched frequency selection. The -25V line must be stabilised to prevent frequency drift or the effects of any hum on the tuning line.

Fig. 3. The Q factor of the MVAM-2 plotted against the reverse

In the aerial tuned circuit CT is the trimmer capacitor and the tuning voltage is fed through the coil to D1. Blocking capacitors must be employed to prevent the tuning voltage from being shorted out at the input or output. The radio frequency tuned circuit is some-



APPLIED REVERSE VOLTAGE (V)

Fig.4. Variation of the capacitance of the MVAM-115 and MVAM-125 diodes with respect to applied voltage.

# **Varicaps for AM**

what similar except that the tuning voltage is applied through a 470 kilohm decoupling resistor and a single  $0.1\mu$ F blocking capacitor. The oscillator tuned

circuit is again rather similar, but contains not only the trimmer  $C_T$ , but also the normal padding capacitor  $C_P$  to maintain correct tracking between the

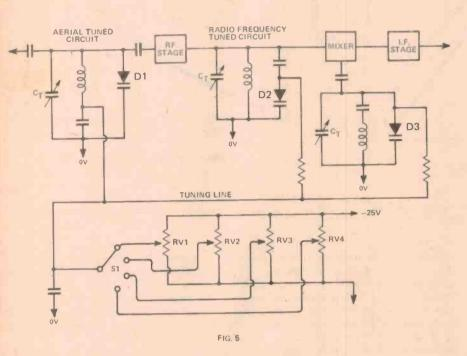


Fig. 5. Typical circuit for the use of AM tuning diodes.

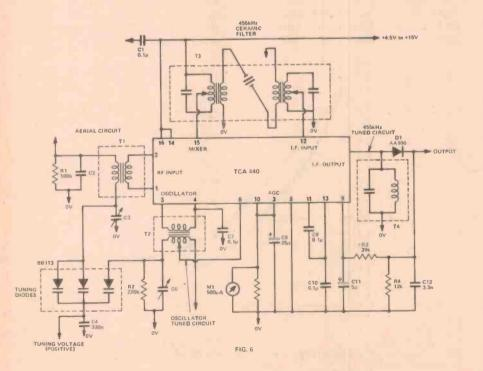


Fig. 6. A circuit using the BB113 tuning diodes and the TCA440 monolithic AM tuner.

oscillator and the signal frequency circuits. The maximum value of the reverse current is 100nA at 15V for the MVAM-115 and the same for the MVAM-125 at 25V, while it is 150nA at 25V for the MVAM-1 and MVAM-2. Thus in all cases the voltage drop across the 470 kilohm decoupling resistors will be less than 0.1V. These resistors will therefore have a very small effect on the tuning.

The circuit shown employs a negative tuning voltage, but the design of the circuit could be changed so that a positive tuning is fed to the diode cathodes.

## The BB113

Another AM tuning diode is the Siemens BB113 which has been marketed by the Philips group. This has a capacitance of between 230 and 280 pF per diode at 1V bias, falling to 13pF or less at 30V. Each BB113 device contains three similar tuning diodes matched to about 6%.

The three diodes of a BB113 may be used in three separate tuned circuits. An interesting example is detailed in Fig. 6, in which two diodes of a BB113 are used in the aerial tuned circuit and the third in the oscillator circuit and therefore the capacitance can be smaller.

This receiver circuit employs the Siemens TCA 440 integrated circuit. The latter contains all of the semiconductor devices required for the RF stage, mixer, oscillator, IF amplifier and AGC circuit. The audio output can be used to feed almost any monolithic audio amplifier device or a suitable audio amplifer using discrete components.

The TCA440 can be used for receiving frequencies of up to 50MHz. The meter M1 provides an indication of the signal strength. The AGC range of the RF section is 38dB and that of the IF section 62dB; thus the overall range is very large. A ceramic IF filter is shown in Fig. 6 between pins 15 and 12, but a normal IF double tuned circuit can be employed with inferior selectivity.

Unlike the circuit of Fig. 5, the Fig. 6 circuit requires a positive tuning voltage to the BB113 diodes.

### Conclusion

The use of Varicap tuning diodes by the home constructor can greatly simplify the problems associated with the provision of a suitable tuning scale and with remote tuning. In addition, it greatly simplifies the component layout in the receiver, since the tuned circuits can be placed at any convenient point and are not dependent on the position of the various sections of a ganged capacitor.

# for your computer

# K-Ration<sup>™</sup> 8Kx8 memory with SynchroFresh<sup>™</sup>.

\$198 assembled and warranted.

Now you can load your Altair, IMSAL Equipox 100 or other S-100 buss computer with 8K x 8 memory boards for just \$198 apiece ... and that's assembled, tested and warranted for repair or replacement for 1 full year. It's possible because Morrow's Micro-Stuff has developed Synchro-Fresh<sup>™</sup>, the first and only memory refreshing system that weaves itself invisibly into the natural timing of the S-100 buss. And that makes the K-Ration<sup>™</sup> 8Kx8 memory refreshingly reliable and helps keep the cost down. Just \$198\* assembled with 1 year warranty, kit just \$167\* (Cal. res. add tax). Postpaid from ThinkerToys<sup>TM</sup>.

K-Ration<sup>™</sup> 4Kx8 MEMORY is now the lowestcost 4K memory available for S-100 buss personal computers. A complete memory board kit, just \$115\*

ThinkerToys<sup>™</sup>. Product of Morrow's Micro-Stuff \*PLUS SALES TAX.

# COMPUTER BITS

A DIVISION OF AUTOMATION STATHAM PTY. LTD. 47 Birch Street. Phone (02) 709 4144

BANKSTOWN N.S.W. 2200

Telex AA26770

2102L2

# \$1:00 EACH

1024 BIT STATIC RAM

- 650 NS ACCESS TIME / LOW POWER 130MW
- FULLY TESTED AND GUARANTEED

# MAILMAN ELECTRONICS PO BOX 536 LANE COVE.

NSW, 2066 42-3788 **P&P FREE** 

**FANTASTIC OFFER!!** 

It's you against the computer. The first microprocessor based chess game, using an 8080A C.P.U. It utilizes an 8224 clock Using an 8080A C. P.U. It utilizes an 8224 clock generator/driver, 8228 system controller, 512 8-bit bytes of random access memory, that stores the position of the chess pieces, and a 16,384-bit read only memory. Software con-tains such elements as the rules of chess, the relative importance of the pieces, allowable moves and strategies. The micro computer plays by the book workles on the weighted plays by the book, working on the weighted value of the pieces, and completely scanning the board for the best available move each time. It plays aggressively, tries to control the centre of the board, and, if it's in trouble, will try for a stalemate. The keyboard can be used to verify the position of each chess plece at any time during

position or each chess piece at any time a new the game. It's easy to play: Just plug in and bring a new dimension of suspense and excitement to this internationally famous game. This is a beautifully finished, top-quality product at the special introductory price of \$385.25 delivered free anywhere in Australia.

To order or for information contact:

527 TOORONGA ROAD, NAWTHORN EAST, VICTORIA,









#### SPECIFICATIONS

AM/5watt Double Conversion Superheterodyne. Hum & Noise below 40DB of Signal. SSB/524 watts Single Conversion superheterodyne. Modulation by filter method and 3rd order distortion below 20Db.

AMERICAN REVIEW: This new model Cherokee A23 from Siltronics is there BEST YET. It will OUTSELL all other models and continue to lead the field for some time yet. Like all fine quality products, it costs a little more but in this case, it is well justified.

# SPECIAL DISCOUNT PRICES THIS MONTH ONLY BUT HURRY STOCKS LOW

INTERSTATE DISTRIBUTORS

N.S.W. PACIFIC CORPORATION 510 Sydney Road, SEA-FORTH

W.A. LOU'S TV HOSPITAL 771 BEAFORT STREET MT LAW-

DISTRIBUTORS WANTED VIC, QLD, TAS. DETAILS TO BOX 33, WARRADALE S.A. 5046.

# SEMCON MICROCOMPUTERS PTY LTD 8K BYTE, STATIC MEMORY CARD • Fast Access 350 ns chips • Low Current (25Ma max/device)



• \$298 Assembled with Parity

# CARD CAGES & BACKPLANES FOR MOTOROLA BOARDS EDGE CONNECTORS 43 x 2 x 0.156'' — \$9.75 (other connectors also available)

**POWER SUPPLIES:** modular especially designed for rack mounting in microcomputer systems.

# INTELLIGENT VDU CARD COMING SOON

**COMPONENTS:** We can supply a wide range of components from FAIRCHILD, MOSTEK, AMD & INTERSIL at very competitive rates.

## MICROPROCESSORS:

Z-80\$38	2
8080\$15.90	-
8224 \$6.00	- 1
8228\$7.26	4
6800\$22.00	2

MEMORIES: 2102 LFPC — true low power — fast access. 1-16, \$2.20; 17-40, \$1.99 41-64, \$1.92 2708 1k x 8 bit EPROM \$27.50

VOLTAGE REGULATORS
 OLOCK MODULES
 SPRAGUE CAPACITORS
 RESISTORS
 COMPLETE LINE DIGITAL & LINEAR I.C.'s.

# LOW POWER SCHOTTKY:

74LS 00		74LS 20	0.33	74LS 86	0.58
74LS 01	0.33	74LS 21	0.33	74LS 90	
74LS 02		74LS 27	0.33	74LS 92	1.17
74LS 03		74LS 28	0.51	74LS 93	1.17
74LS 04				74LS 109	
		74LS 32		74LS 113	
74LS 08		74LS 37		74LS 114	
74LS 09		74LS 38		74LS 138	
74LS 10		74LS 40		74LS 151	
74LS 11		74LS 42			
74LS 13		74LS 74		74LS 163	1.00
74LS 14	1.33	74LS 85	1.58		

Prices for quantity and on other devices not listed available on application. Phone for a very favourable quotation.

FERRANTI & PACKARD ELECTROMECHANICAL DISPLAYS FOR ALPHANUMERIC DISPLAYS 1"-18" HIGH CALL RAE (042) 28-6705 OR SEMCON

Send fifty cent stamp for a copy of our catalogue. SHOWROOM: 1 CHILVERS RD, THORNLEIGH 2120 N.S.W. Ph. 848-0007 or 848-0800 Mail Orders: P.O. Box 61 PENNANT HILLS 2120 (add \$2.00 P & P) Add 15 per cent tax where applicable. All prices subject to change without notice

# **ETI's COMPUTER SECTION**

# EPROMOTION

The 2708 EPROM (1 Kbyte Erasable Programmable Read Only Memory) is a very useful chip when you're working with microprocessors. Programs can be written and debugged first in RAM, then the EPROM can be programmed and a prototype system can be run for some time to check for the (inevitable) remaining bugs. If any are found, they can be exorcised by erasing the EPROM under ultra-violet light and then reprogramming it with a corrected version of the program. Finally, if you're a manufacturer, the EPROM will be replaced by a mask-programmed ROM in production units.

•

Amateurs use EPROM's like the 2708 for developing bootstrap loaders and other short routines which they may only need for a short time. Once a PROM is blown, it can't be re-used, whereas a 2708 can be erased. The only problem for amateurs is the price.

2708's have, until recently, been in the \$50 range. But now, a round of severe price cuts are in the offing, following the introduction of the 2716 (a 16 Kbit EPROM). Texas Instruments are planning a price reduction from \$32.75 to around \$22 (US 100-off price). The reason is simple; manufacturers are not just using them for development but are actually putting them into production equipment (as a hedge against bugs), so quantities are bigger than expected.

Many of the chip makers are ready to follow TI's move, including Mostek, Motorola and Signetics. Already some people are anticipating a price of \$10 by the end of the year. All this is good news for amateurs – we can predict that the 2708 will be very much more popular with hobbyists.

## More On 2708

National have announced their version of the 2708, priced in Australia at \$32.75

in 100-up quantities. Meanwhile, Motorola have had a bright idea. Normally, the 2708 is packaged in a ceramic DIP with a quartz window (to allow UV erasure), but Motorola reckon that a lot of their customers never erase their chips, and so are packaging them in a plastic DIP as conventional nonerasable PROM's. This means they can make a lot more, and make them cheaper.

#### **Radio Shack Computer**

The giant US electronics chain, Radio Shack, has released details of its TRS-80 microcomputer system. The US\$599.95 system includes a 12 inch CRT, keyboard, cassette recorder and CPU with 4 Kbytes of RAM and 4 Kbytes of ROM containing a BASIC interpreter. The CPU chip is a Z-80: witness that BASIC in 4 Kbytes. The bus structure is a Radio Shack 48-pin design which allows peripherals to be 'daisy-chained' – all the boards plug together rather than into a mother board.

Coming soon are RAM expansion to 62 Kbytes and 12 Kbytes of ROM, with extended BASIC, including double precision floating point package and graphics. Also in the pipeline are a minifloppy and a printer.

## Zilog Z-8

Many hobbyists are familiar with the Zilog Z-80, the top-of-the-line micro, the 'super 8080' with all kinds of nice features. Zilog is now readying to release the Z-8, a single-chip microcomputer for control applications. On the Z-8 are 2 Kbytes of ROM, 96 bytes of RAM, four 8-bit I/O ports, a serial I/O port, two timer/counters and a prescaler. A key feature of the Z-8 is its speed: maximum instruction execution time is only 750 ns.

Meanwhile, the Z-80 is now being second-sourced by SGS in Europe in addition to Zilog, Mostek and Sharp. The rest of the world is playing guessing games and wondering what the Z-800 will be like!

#### **1** Mbit Memory


....

•

The growth of memories continues with the spotlight gradually moving off MOS memories to more exotic types such as CCD's and magnetic bubble memories. Rockwell International's Autonetics Electronics Research Division has developed a one megabit bubble memory which it may introduce commercially by late 1978. The 10 x 9.5 mm chip utilises 1.8 micron diameter bubbles, and can operate at clock rates up to 300 kHz.

## **RAM Sticks**

This ingenious solution to the not-yetages-old problem of memory expansion comes from Applied Technology of 109 Hunter St., Hornsby, NSW 2077. Each board carries eight low power 2102's, and plugs into other RAMsticks so that they can be stacked. The RAMsticks are supplied fully assembled and tested, and 4 K will set you back \$99, while 8 K is \$189. The sticks can be expanded in 1 K increments, and Applied Technology have designed a 32 K x 8 bulk memory unit which includes power supply and stand-by battery.



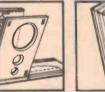
# **Save on top quality European speakers**

- assemble your own system with this complete Philips kit.



1 Screw the crossover networks to the baffle boards.






2 Apply glue to the case and fit baffle boards in

3 Wrap sides of case around baffle board.

By assembling these Philips speaker kits yourself you can either save yourself a packet on what you were expecting to pay - or achieve a much higher quality system for the same money.

No need to make excuses about not being an electrician. These kits are complete. All components are genuine Philips units. Every part is ready to install. Every step is covered in simple illustrated stages. It's as easy as assembling a simple model kit from a hobby shop.

Now simply connect up to your amplifier and turntable and you're in business. For information about your nearest dealer contact your state office or send in this coupon.



Insert speakers in holes 5 Clip fascia panel in and screw into position. 5 place. 4



Sydney 42 1261, 42 0361, Melbourne 699 0300 Brisbane 442471, Adelaide 2234022 Perth 654199

# Philips

**Electronic Components and Materials,** P.O. Box 50, Lane Cove. N.S.W. 2066. Please send me details on your High Fidelity Loudspeaker kits.

Name.

Address



Electronic Components and Materials

PHILIPS

Postcode.

153.0193

# THE SIDO BUS

Whether you're for it or agin it, you really should know about it. Here's Kevin Barnes with the inside info.

THE PIN DESIGNATION and PC card size originally used in the Altair 8800 computer has become somewhat of a standard in the US personal computing scene. So much so that there are over 40 manufacturers supplying electronically and mechanically compatible products for the Altair bus. The bus has also picked up a new name: it's now being called the S100 bus.

Originally defined by MITS when they designed the Altair 8800 computer around the 8080 microprocessor, S100 gained momentum as a standard when IMSAI released their 8080computer also using this bus. Now the range of boards available encompasses memory boards, which are the most common, floppy disk controllers, colour TV graphics boards, high speed cassette interfaces, multifunction and analog I/O boards, video monitor interfaces and even speech synthesizers and recognizers.

1977 has also seen an added dimension to the S100 bus. This is the availability of CPU boards for other microprocessors than the 8080. Now available in the States are S100 CPU boards built around the Z-80, the 6800 and the 6502 microprocessors.

#### Expandability

The very variety of \$100 boards has contributed enormously to the popularity of the standard. This variety means that you can tailor a system to your needs simply by plugging in the appropriate \$100 boards. For example, you might want to add some graphics display capability, say for the kids to try drawing on a computer. You have a choice of buying an expensive new Tektronix type terminal or of plugging in an \$100 board for quite a bit less: say a Merlin or Poly 88 video board.

However the S100 bus has not been without its critics. At a recent microcomputer club meeting, the announcement that a group of members was building an S100 system sparked a debate that lasted for more than two months.

BUS DEF	INITION		
PIN No.	SYMBOL	NAME	EXPLANATION
1	+8 V	+8 Volts	Unregulated input to +5 V regulators
2	+16 V	+16 Volts	Positive unregulated voltage
3	XRDY	External Ready	For special applications: pulling this
			line low will cause the processor to
			enter a WAIT state and allows the status
			of the normal Ready line (PRDY) to be
			examined.
4	VIO	Vectored Interrupt	the second s
1.1.1.1.1.1.1.1		Line 0	
5	VH1	Vectored Interrupt	
-		Line 1	
6	VI2	Vectored Interrupt	
-	140	Line 2	
7	VI3	Vectored Interrupt	
0	V14	Line 3	
8	V14	Vectored Interrupt Line 4	
9	V15		
9	015	Vectored Interrupt Line 5	
10	V16	Vectored Interrupt	
10	VIO	Line 6	
11	V17	Vectored Interrupt	the second s
	VII	Line 7	
18	STA DSB	Status Disable	This input to the CPU board tri-states
	0111000	Otatus Disabie	the buffers that output the status infor-
			mation to the bus. Signals affected are
			SINTA, SWO, SSTACK, SHLTA, SOUT,
			SMI, SINP, and SMEMR.
19	C/C DSB	Command/Control	This input to the CPU board tri-states
		Disable	the buffers that output the 8080 control
			signals to the bus. Signals affected are
			SYNC, DBIN, WAIT, WR, HLDA and
			INTE.
20	UNPROT	Unprotect	Is an input to the memory protect flip-
			flop on a memory board. To protect the
			contents of such boards a positive pulse
			should be applied to pin 70 to set the
			protect flip-flop. A positive pulse on the
21	SS	Single Step	UNPROT line will reset the flip-flop.
21	33	Single Step	This signal indicates the processor is
			performing a single step. It comes from
22	ADD DSB	Address Disable	the front panel and is an input to the CPU.
22	AUD 038	Address Disable	This input to the CPU tri-states all 16 address buffers and so isolates the 8080
			address bus from the system address bus.
23	DO DSB	Data Out Disable	This CPU board input tri-states the data
			out buffers. Use of the signals on pins
			18, 19, 22 and 23 effectively disconnect
			the CPU board from the system for DMA.
		and the second se	

The issue was never fully resolved (this type of discussion seldom is) but what did come out was that only a few people know the details of the bus well or understand what a commitment to it means. A bad situation when you could be spending hundreds of dollars.

At present, personal computer hackers are doing one of three things with S100: ignoring it completely and going their own way; using S100 and strictly S100 boards (i.e. buying boards proven to work with the bus); and thirdly using S100 but not staying within the strict S100 definition, for example changing the meaning of one or two control signals to suit their own CPU or peripherals.

The first and second groups don't run into any difficulties with the bus. The only exception is the member of the second group who wants to design his own boards to fit the bus. What he and the third group need is information about the bus. Hopefully, this article will provide some of that information.

#### Criticisms

The bus is also criticised because it is not completely standardised, the control signals are old-fashioned (?) and more complex than they need be. The justification for the claims is that there are variations in some control lines on boards from different manufacturers (not that they don't work, just that variations exist). What does worry people is that while board A may work with the bus and board B works with the bus, board A will not necessarily work with board B (without getting into the hardware, which many people are reluctant to do these days). One way around this is to plug the board into your system and try it before you complete the purchase, or borrow one from a friend or fellow club member.

The S100 bus was originally designed for only the 8080, at a time when some of its support chips (the 8228 and the 8224) were not available. This means that the control signals are using more of the bus than is absolutely necessary. One example of this is the allocation of three pins to send  $\phi_1$ ,  $\phi_2$  and CLOCK down the bus.  $\phi_1$  and  $\phi_2$  are the two phase clock signals used by the microprocessor and CLOCK is the output of the oscillator used to produce these signals. Some of the newer micro-

24 25	φ2 φ1	CLOCK PHASE 2 CLOCK PHASE 1	
26	PHLDA	Hold Acknowledge	This CPU output indicates that the 8080 has entered the hold state and that the address and data outputs of the chip have gone tri-state (though not necessarily their buffers).
27 28	PWAIT PINTE	Wait Interrupt Enable	CPU output indicating 8080 in wait state. CPU output indicating that the 8080 interrupt system is enabled and the chip will respond to interrupts.
29 30	A5 A4	Address Line 5 Address Line 4	
31	A3	Address Line 3	1 12 J
32 33	A15 A12	Address Line 15 Address Line 12	
34	A9	Address Line 9	
35	D01	Data Out Line 1	
36 37	DO0 A10	Data Out Line 0 Address Line 10	
38	DO4	Data Out Line 4	
39 40	DO5 DO6	Data Out Line 5 Data Out Line 6	
41	D12	Data In Line 2	
42 43	D13 D17	Data In Line 3 Data In Line 7	
44	SM1	M1	CPU status output; indicates instruction
45	SOUT	OUT	fetch cycle (important for front panel operation as machine must halt on M1). Indicates execution of an OUT
			instruction: address bus contains I/O port address and data bus will contain output data when PWR active. All memory boards should be disabled when SOUT or SINP at logic 1.
46	SINP	INP	As SOUT, but for an IN instruction. Data to be input should be placed on
47	SMEMR	MEMR	the data bus when PDBIN is active. CPU output indicating memory read in progress.
48 49	SHLTA CLOCK	HLTA Clock	CPU status output: halt acknowledge. In the Altair this is the inverted output
			of the 2 MHz oscillator that generates the two phase clock. However, other
			S100 cards are not staying with 2 MHz. The Morrow, for instance, outputs
			18 MHz from its 8224 clock driver, while Z-80 and other systems differ again.
50	GND	Ground	You have now read half way through this; congratulations on your perseve- rance and I hope you find what you're looking for!
51	+8 V	+8 Volts	See pin 1.
52 53	<u>-16 V</u> SSW DSB	-16 Volts Sense Switch Disable	Negative unregulated voltage. CPU input; disables data input buffers so that data from the front panel sense switches may be strobed onto the processor's bidirectional data bus.

processors like the 6502, the 8085 and the 6802 have oscillators built into the chip. Others, like the Z-80 use only a single-phase clock.

However, there is a plus side to this multiplicity of signals, in redundancy of information available from the bus. To the circuit designer this is flexibility he can exploit to adapt his circuit to S100. The bus also has some unique control lines that provide quite convenient features. One example is the provision of remote memory protect. The S100 definition allows for a memory protect flip-flop on the memory board. Applying a momentary positive pulse on the MEMORY PROTECT line sets the flip-flop and prevents data being written into memory on that board.

# **ROLLING YOUR OWN S100**

The physical facts of S100 are given in Fig. 1, a picture worth a thousand words. The bus supports sixteen address lines, allowing 65536 bytes of memory to be uniquely addressed. There are also two 8-bit data buses, one for data input (data flowing to the CPU) and one for data output (data flowing from the CPU to memory or peripherals).

There is also a set of control lines that are used for synchronisation, timing, data flow control and status control. Because the Altair is an 8080 based computer many of the control signals can be found described in the Intel data sheets. They can be found by looking at the similarity of names in Table 1 to those in the Intel User's Manual.

The S100 definition calls for each board to have its own voltage regulators. To this end there are three lines carrying unregulated voltages. There is +8 V on pins 1 and 51, +16 V on pin 2 and -16 V on pin 52. Ground is pins 50 and 100.

When you examine the different signals in Table 1 you will notice frequent reference to the front panel. In fact many of the control signals are generated on it. The Altair 8800 required the front panel to control the CPU board. However the newer CPU boards do not use front panel boards and themselves generate most of the control signals that are required by the S100 bus. This has happened through the use of an on-board ROM monitor program. You will need to bear this in mind if you plan to design and build your own CPU card.

	eren la billion	and the second	
54		External Clear	Generated by the front panel; is used by the Altair as a reset signal for I/O devices. In other systems it is tied together with RESET and POC. Are currently undefined on the Altair systems. However, a number of proposals have been put forward for their use. One proposal calls for a real time clock on pin 55 and the use of 56 – 60 as memory board selects. This would allow memory expansion in banks. Another proposal calls for 56 to be a strobe signal obtained from the 8224 clock chip and for pins 62 – 66 to be
68	MWRT	Memory Write	used to interface mass memory. For the time being, these pins are fair game for any special signals your system may require. A function of WR and SOUT, indicating data on data out bus is to be written
69	PS	Protect Status	into memory. An output from the memory board currently being addressed; indicates
70	PROT	Protect	status of memory protect flip-flop. Is the input to the memory protect
71	RUN	Run	flip-flop on the board currently addressed. Indicates the state of the RUN/STOP flip-flop.
72	PRDY	Ready	CPU board input that controls the run state of the processor. Pulling PRDY low causes the processor to enter a wait
73 74	PINT PHOLD	Interrupt Request Hold	state until PRDY goes high again. Causes the processor to enter a Hold state and subsequently acknowledge
75	PRESET	Reset	by putting PHLDA high. Resets program counter to zero.
76 77	PSYNC PWR	Sync Write	Identifies beginning of a machine cycle. Indicates data is being written to memory or I/O. Data on bus is stable while
78	PDBIN	Data Bus In	PWR is low. Processor output control signal indi- cating that data is being read into the CPU. Data on the the data bus should be stable while PDBIN is high.
79	AO	Address Line 0	
80 81	A1 A2	Address Line 1 Address Line 2	
82	A2 A6	Address Line 2	والمتشارية والمتحج والمتحد والمتحد
83	A7	Address Line 7	
84	A8	Address Line 8	
85 86	A13 A14	Address Line 13 Address Line 14	
87	A14 A11	Address Line 11	
88	DO2	Data Out Line 2	
89	DO3	Data Out Line 3	
90	<b>D</b> 07	Data Out Line 7	and the second se
91 92	D14 D15	Data In Line 4 Data In Line 5	

# **S100 BUS STRUCTURE**

S100 BUS STRUCTURE The S100 system bus structure consists of 100 lines. These are arranged with 50 on each side of the plug-in cards. The 'P' prefix indicates a processor command or control signal while the 'S' prefix indicates a processor status signal. All bus signals with the exception of the power supplies are TTL levels.	93 94 95 96 97 98 99 99	DI6 DI1 DI0 SINTA SWO SSTACK POC GND	Data In Line 6 Data In Line 1 Data In Line 0 INTA WO Stack Power On Clear Ground	Indicates interrupt acknowledge. Processor output indicating write cycle. Processor output indicating that the address bus holds the stack pointer. When mains is first applied this signal is generated to set up initial conditions on other boards in the system.
Fig. 1. Standard S100 card is 10" wide and nomin high. Some manufacturers are using different heig ding on circuit requirements. The board plugs into position edge connector with 0.125 Inch spacing, the connector strip is offset to prevent backward of the board. Pins on the component side are num to fifty, on the copper side fiftyone to one hundr	hts depen- o a 100 Note that insertion abered one		10" Fig.1. 1-50 component 51-100 copp	···


# WOULD YOU BELIEVE - A SINGLE-BOARD MICROCOMPUTER WITH:

- 16 bit words and a 16 bit minicomputer instruction set
- 512 Bytes RAM (expandable to 2K Bytes) on board
- IK PROM Monitor (and optional additional 1K PROM Instant Assembler
- EPROM Programmer (and optional 2708 x 2 2K Bytes) on board
- Expansion capability to 6K on-board RAM/ROM, and to 64K Bytes total RAM

# WELL, HERE IT IS:

# The TECHNICO 9900-SS 7" x 16" Single-Board Microcomputer

with expansion bus (enabling peripherals and memory to be interfaced)



Distributed in Australia by: **INNOVATIVE MICROPROCESSOR & COMPUTER** TECHNOLOGY, P.O. Box 177, Petersham NSW 2049 (560 7603)

PRICES SALES TA	X: INCL.	EXEMPT
Basic System,		
Unassembled	\$397	\$360
Basic System,		
Assembled & Tested	\$527	\$480
Expansion Memory to		
6K & Assembler	\$203	\$185
(Students: send stand	dard Sales Tax	exemption
form wit	h your order.)	

Yes! Please send me my TEC-9900-SS Microcomputer. I enclose payment of \$ . . . . I'm interested. Send me more information about the TEC-9900-SS Microcomputer. NAME:.... ADDRESS: .....

..... P/CODE ....

de dobbé journal of COMPL Calistheaics & Rinning Light With Martin Martin AMPRIDICE PREASE

DR. DOBB'S mainly software

PEOPLES COMPUTER COMPANY for education and the futuristics

PERSONAL COMPUTING easy reading for newly converted

BYTE the small systems magazines

INTERFACE AGE the real thing for hobbyists

Up to the minute news - product evaluations - software - projects, applications

Creative computing is back — and you should take part in it —

• PERSONAL COMPUTING 'an idea whose time has come'

- place your order for your subscription now!
- airmall copies for the impatient issues hot off
   the press from us to you
- surface mail directly from the US for those who have friends with airmail copies
- single copies and/or back issues are available
- complete subscription form indicate the magazine of your choice — and you'll have your first issue in your letter box before you can say 'disc crash'

BON	US	OF	FE	R
-----	----	----	----	---

 and if you make more than three annual subscriptions we will send you complete free of charge a valuable book on micro computers — either from the stable of Sam's or Scelby's Computerland/ Electronic Concepts bring you the five most respected micro-systems magazines servicing the exploding personal computer industry.

COMPLE

EODIE'S

COMPANI,

LHOUSE!

RETUR		0			
				Phone: 29 375;	e Street, Sydney, NSW 2000.
Please	Please supply me with the following subscriptions -				
		EY ORDER E ear Subscript	NCLOSE		GE MY BANK CARD Current Issue
1	Sur	face Mail		Jet Speed From US	Air Freight Surface
Byte Dr. Do Interfa PPC Persona		2 issues 0 issues 2 issues or more issue	13.00 21.60	Add \$23.	40 \$23.40 \$2.30 00 3.00 1.70 40 23.40 2.30
monthi January	I be issued 1	2 Issues	20.00	Add 23.4	
Name					
Addres	s				
City		State		P.C	
Expir	BANK CARD	P	ssues as i	marked nd me more	mation about back information about

# THE NEW HEATHKIT COMPUTER

## **Heath's Computers**


Firstly, sorry about the mix-up with the details of the Heath computers last month (what do you mean, you didn't notice?) – we managed to print a photo, but no story. Since then, we've received more details; here they are.

Heath have released two systems, based on the 8080 and on the LSI-11. The H8 computer has an 8080 CPU and an 'intelligent front panel' with 16 keys and a 9-digit LED display. The front panel works in octal and apparently is similar to the Morrow front panel reviewed last month. Like many older computers, the H8 has a built-in loudspeaker which beeps quickly if an operation has been performed correctly; if a long beep is heard, something is wrong.

There is a 1 Kbyte monitor program built in which presumably provides some of the front panel's intelligence as well as load and dump routines. The H8 doesn't use the S100 bus – apparently Heath's engineers considered it, but rejected it in favour of a 50-pin arrangement which will be known as the 'Benton Harbor' or 'BH' bus. An organisation with a lesser reputation than Heath's would almost certainly come up against strong consumer resistance to this change; but Heath are well known for the quality and reliability of their kits, and this will be the deciding factor for many people.

The H8 CPU board is supplied wired and tested. This, together with the legendary ease of assembly of Heathkits, will make the H8 a good choice for those without much hardware experience. (At the moment, it is estimated that as many as 80% of kit computers sold in the US never reach an operating state.)

A 4 K static RAM board (H8-1) is available, as well as a parallel I/O card (H8-2), a 4 K chip expansion set (H8-3)




and a serial I/O board (H8-5) which has a 300 and 1200 baud audio cassette interface. With its ten-slot motherboard the H8 can accept 32 Kbytes of memory and two I/O cards. Heath will release bus specifications soon; it will be interesting to see if any independent suppliers set out to supply other memory or I/O cards.


Extensive software is supplied with the H8, including PAM-8, the panel monitor, BUG-8, a debugger, HASL-8, an assembler, TED-8, text editor and BH (Benton Harbor) BASIC. The BASIC runs in 8 K and includes PEEK, POKE, PIN, OUT, SIN, COS, LOG and USER functions. It also features syntax error detection and automatic command completion (in other words, you type in the first few letters of a command, and the system supplies the rest). Extended BH BASIC runs in 12 K and includes string handling.

#### The H11

The heart of the H11 is Digital Equipment Corp's LSI-11 processor (it doesn't seem right to call it a *micro*processor), which means that it is virtually a PDP-11 minicomputer. The LSI-11 is a 16-bit device, and has 4 Kwords of RAM as standard, plus a built-in system monitor. The H11 also has a switching power supply, cooling fan and a back panel which will accept up to six cards.

A 4 K x 16 static RAM card (H11-1) is available, as well as a parallel interface (H11-2) and a serial interface (H11-3). But the nicest thing about the H11 is the fact that it is supplied with a DEC software package containing a PAL-II





putting together several programmed instruction courses. In addition, a small 6800-based trainer will be available to teach machine language programming and interfacing.

Heath have great plans for expansion in the near future, including better graphics capability (including colour, but this may be for NTSC only) a floppy disk system for the H11, and a printer. Various other ideas are under consideration, but Heath will rely on user feedback to guide them in development priorities. The Heath User's Group will obviously have a hand in this, as well as providing access to contributed software and information, in addition to minor software revisions from Heath.

The accent is very much on software and education of the user – in this field, it looks as though Heath already have a head start over their opposition. Their link with DEC is an interesting innovation; previously DEC did have a catalogue of 'Do-It-Yourself' computer products, but as previously mentioned, software was expensive and there wasn't anything like Heath's support available.

It looks as though Heath are on the right track and firing on all cylinders – they're at the top of my Christmas list this year.

## **HEATH COMPUTER PRICES**

Н8	\$375
H8-1	\$140
Н8-2	\$150
H8-3	. \$95
Н8-5	\$110
Н9	\$530
H10	\$350
H11	1295
H11-1	\$275
H11-2	\$95
	. 450

All prices in \$US

assembler, editor, linker, on-line debug package (ODT), I/O executive, plus DEC BASIC and FOCAL. This is all GREAT SOFTWARE. Mind you, Heath don't mention the amount of memory required to run it! Last time I checked in the States, the LSI-11 module from DEC (KD-11F) would cost at least \$850 and the single-user BASIC cost around \$750 on top of that. In addition, if my memory serves me right, you needed the RT-11 operating system to run it, and that was roughly another \$750! Obviously the Heathkit H11 at \$1295 is great value, but that free software is a great incentive to buy a lot more memory!

At the moment, the H11 will support up to 20 Kwords of memory and is paper tape oriented; but expansion is planned and we should see some nice mass storage like floppy disks – Heath seem to be aiming at the small business systems market.

## Hanging Around

As most of our readers will know, a computer is no use on its own; you've got to have lots of peripherals to hang round it. Heath have thoughtfully provided some nice bits and pieces to match your H8 or H11.

The H9 is a really stylish video terminal with 67 key keyboard, and 80

character by 12 line display. Amongst its beaut features are cursor control, batch mode, plot mode, and a format to display four 20-character columns of text. Serial interfaces are RS-232, 20 mA loop and TTL at selectable baud rates (110 to 9600 baud).

The H10 is the answer to many computer hobbyists dreams – a paper tape reader/punch unit at a reasonable price that even looks good! (You can tell I'm getting really enthusiastic, can't you?) The H10 interfaces through standard parallel TTL to any computer, and will read fanfold or rolled tapes at 50 c.p.s. The punch operates at 10 c.p.s. and both halves may be operated simultaneously (e.g. during an assembly).

For hard copy output, Heath will market DEC's LA36 DECwriter II printer. This is a really flash 30 c.p.s. printer with upper and lower case and forms handling capability. For such a fancy printer you can expect a fancy price – so this will still be a dream for many hobbyists.

#### Training

It's fun finding out the hard way in computers, as far as programming is concerned, anyway; but it can also be darned frustrating. Heath want their computers and their owners to be doing useful things quickly, and so they are

# **STOP PRESS:** NEW BENGAL SSB FROM STRATO THE ULTIMATE BASE STATION (with mounting brackets for mobile)

SPECIFICATIONS 12 volt/240 volt opera-

tion; up-front speaker; RF/MIC gain; 5-way meter; inbuilt TV trap; adjacent channel rejection — 50 dB.



Also available soon new SSB gear for mobile and base operation.

# FANON GLADIATOR FANON CENTURION

IF IT'S TOP QUALITY STRATO WILL SUPPLY IT WITH AFTER SALES SER-VICE AND TOP-LINE ACCESSORIES.



# STRATO COMMUNICATIONS Pty. Ltd.

MAIN OFFICE & SHOWROOM 25 WENTWORTH STREET, PARRAMATTA. 2150 PHONE: 635-3370, 635-9856, 635-5569 TELEX: 24573. Thursday night & Saturday morning trading. Shop Ph. 635-3370



#### **DISCOUNT COMPONENTS OUARTZ LCD DIGITAL WATCH** Continuous digital display. LINEARS: **REGULATORS:** 7805uc 5v. 1A. . . . . \$1.90 Display-Hour, Minute, Second, Month, Date. 555 ..... 500 10 for. \$4,50 7808uc 8v. 1A. . . . . \$1.20 It is STOP WATCH as well. uA741......40c 7812uc 12v. 1A. . . . \$1.90 You can read at dark by back light. uA723 7815uc 15v. 1A. . . . \$1.90 .50c One-year guarantee. Accurate to one minute per year. 556 .\$1.90 IN4004 DIODES 8c 7818uc 18v. 1A. . . . \$1 50 7824uc 24v. 1A. . . . \$1.20 Packed in elegant gift box. CAPACITORS WELDS GREEN CAP 100 VOLT .001, .0012, .0015, .0018, .0022, .0027, .0033, .0039 8c .0047, .0056, .0068, .0082, .01 8c .012, .015, .018, .022, .027, .033 10c .037, .047, .056 12c .066, .1, .12, .15 15c Water resistant. 1 vear FREE WATRON battery life P&P SOLAR CELLS \$59 ZENERS I.C. SOCKETS: 8 PIN 25c. 14 PIN 33c. 16 PIN 35c UELDS **RESISTORS:** I.R.H. metal glaze G.L.P. GL 1/2 watt 2.2 OHM TO 1 MEG. 2.5 cents each or mixed 2 cents for 100 plus. FAIRCHILD C.B. Regulator u A 78CB 13.8 v at 2 AMP...... \$2.90 WELLER CORDLESS SOLDERING IRON KIT. MODEL WC 100 DK15W. INCLUDES BATTERIES, SOLDER, 4 INTERCHANGE-ABLE TIPS, BATTERY CHARGER, PLUS INSTRUCTIONS FOR ONLY \$28.00 ALL GOODS NEW AND GUARANTEED. PRICE LIST ENCLOSED WITH EACH ORDER. PACKAGE AND POSTAGE CHARGE OF 40c Six functions LED watches \$22 each (3-month guarantee) PER ORDER. Chan Merchandising Co. Pty. Ltd., **ROD IRVING ELECTRONICS** TEL. (02) 211-4660 SYDNEY: 111 RESERVOIR STREET, SURRY HILLS 2010 P.O. BOX 135, NORTHCOTE VIC. 3070 TRANSCEIVERS



# AND ACCESSORIES

S.S.B. COBRA JOHNSON VIKING HY-GAIN X-TAL COURIER PANTHER

A.M. COBRA 21 COBRA 26 SIDEWINDER 111 PANASONIC A.M.-F.M.-C.B. ALSO AVAILABLE FULL RANGE OF ANTENNAS S.W.R. METERS. PLUGS, SOCKETS AND CABLE. FROM THE NORTHS LARGEST SUPPLIER OF C.B. EQUIPMENT

Ron Chapman Hi-Fi Centre pty ltd.,

880 Hunter Street, Newcastle West. 2302. Phone 69-2733 - 69-2796



	BUILT CONNECTORS AND CARLES	
Part Ne PL-259	PLUGS, COMMETCRS AND CASLES Descriptions. Nº Co-Axal Pug Acator: to: PL-259 plug for RG58/U cable Acator: to: PL-259 plug for RG58/U cable Pug emhi nock to the the distance of the Societies PL-259 for RG58/U cable Panel Societ without fixings suf PL-259 Panel Societ without fixings suf PL-259 Cable panel double firmalis suf PL-259 Cable panel double firmalis suf PL-259 Cable panel double firmalis suf SD-239 Cable panel double firmalis suf SD-239 Cable panel actuals and maile Cable panel, RG58/U cable In-line spice for RG58/U cable In-line spice for RG58/U cable	Price \$1.20
PLA-1 PLA-2	Adaptor for PL 259 plug for RG58/U cable	28c
PL-259 Q	Plug-"Pushon", not "screw-on" type Plug with inbuilt adapting for HG18UU cable	\$135 \$1.25
PL-259WA PL-259/R 50-239	Solderless PL-259 for RG58-U cable	\$1 25
SO-239 SO-2394 PL-258	Panel Socket without flange suit PL-259 Cable sinner double female suit PL-259	98c \$1.25
M-258 M-358	Cable joiner double male suit SO-239	\$1 66
M-358/A	(Double female and male)	\$3,90
NC 568 NC 569	In-line splice for RGSB/U cable	85c
M-359	In-ens spice to P GBRU cache Elboe or on phr angle connector (1 mais, 1 femate) Uphrome Filter and Arrestor (PL-259 plug to SO-239 social) (PL-259 plug to SO-239 social) Unannitre cover of 5 with 50 oms impodance. PL-259 plug Ummy icad ever of 5 with 50 oms impodance. PL-259 plug Ummy icad ever of 5 with 50 oms with PL-259 plug soch and — suit SMR et al. A sample restor, non-inductive with PL-259 plug soch and — suit SMR E3 4 gain microphone plug CB 4 gain microphone plug Universal jack disctor (E3 5 microphone plug Universal jack disctor in-the "cuspicione plug	\$2 80
L-258	Lightning Fifter and Arrestor	
·D-258	Dummy load with indicator lamp for	\$4 75
	impedance. PL-259 plug	\$3 00
D-258/A NC-535/1 PC-258	14 Cable Assemble or SWR setc	\$1.90 \$2.10
PC-258	1 metre cable Assembly RG58/U cable with PL-259 plug each end — suit SWR	
MP-4	and other test meters etc C8.4 pin microphone plug	\$4.30 \$1.50
MS-4 NC-512	CB 4 pin microphone panel socket CB 3 pin microphone plug	\$1.65 \$1.65
MS-4 NC-512 NC-557 NF-830	Universal jack adaptor In-line fuseholder with size	\$1 10 40
CC-2	In-fine fusionale with wire Mic cable 3 conductor, single shield curly-cord, collour black Cable 52 ahm low loss black per metre	\$1.75
RG-58/U		45c \$28 50
MICROPH	ONES METERS FTC	
Part No	Description Omer Directional hand held denamic	Price
040 30	microphone with 2M curly-cord	
DM-786	Otes         Streps           Description         Own-Unicational hand held dynamic microphone — with 2M cuty-cord imp 500 phms, Teg. Rasp 20 tw — 10 Mz mp 500 phms, Teg. Rasp 20 tw — 10 Mz Rasp Staflon Microphone           Basis Staflon Microphone         Basis Staflon Microphone	\$7.95 \$49.00
DM-1487	Base Station Microphone with "push-to	
04 4004	table" switch and lock, dual impedance 500/50K ohms Dynamic Headphone with Boom microphone limpedance 200 ohms) deal for motor billios, fractors, racing arc, seather-provide with mountime bracket Public address spease 3" norn type, 5 ohms 5 watt, weather-pool with mg	\$29.95
UM-1005L	(impedance 200 ohms) ideal for motor	\$32 95
K-815	Extension speaker, 8 ohms 5 watt,	
K-816	weather-proof with mounting bracket Public address speaker \$" horn type,	\$13.50
	bracket	\$11 50
MH-40	Microphone Holding Clip — magnetic mounting to car desh etc Microphone Holding Clip — with 2 sett-	750
MH-25	Microphone Holding Clip with 2 self- tapping screws	75c
SWR-300	tapping screws to-line SWR and Field Strangth mater Measures forward & milected power by bridge	
	Measures forward & milected power by bridge method. SWR 1.1 to 1.3 imp 52 ohms Accuracy percent indicates transmitter power output	5
	strangth	\$19.00
SWR-400	meter PWR 0-10, 0-100W, specs as	
JD-310		\$26.50 \$19.95
JD-171	In-line SWR and PWR meter to 10 watt In-line SWR, PWR and field strength meter, deluxe with 2 metres for	
		\$29.50
JD-175	with spece as SWR and Field strength meter with in-built Antenna Matcher, spec as SWR-300 and JD-140	
JD-140	as SWR-300 and JD 140	\$32.80
30-140	In the Add and 30 bedance matcher, use to 100 watts, with time and load controls, low loss type, new lower your SWR by correct matching of CB transceiver	
	SWR by correct matching of CB transcerver	\$16.50
SM-1	and aerial CB Transceiver side mount kit, with	\$10.30
	Contrainscense should include the write book 2 keys arc Suits all types. for easy service, adjustment, security Moh-init "Hiter-reduces ignition initefference — compresses choke and capacitor insert in 12V poss. lead Mot-line Filter-heavy duty 7 amp Senvertion Moise Filter	\$9.50
HL-1	Hot-line "Filter-reduces ignition interference — compresses choke and	
HL-2	capacitor insert in 12V pos. lead Hot-line Filter-heavy duty 7 amp	\$3.50 \$4.95 \$3.65
HL-3 HL-4	Generator Noise Filter Alternator Noise Filter	\$3.65 \$2.90 \$2.90
HL-5 HL-6	Generator Hoss Filter Americator Hoss Filter Turnable Generator Hosis Filter Loar Pass Filter-reduces TVI from Transceive Co-as Antenna Switch with downmy lead- for 3 aerials to 1 transceiver or vice versa	
TV1-1	Transceiver TV interference filter — mounts on TV	\$9.50 \$1,90
HL-7	Co-ax Antenna Switch with dummy load- for 3 aerials to 1 transceiver or vice versa	\$11.50
CE ANTEN	MAS	
Ca-6	AM/FM/CB lock-down-centre-loaded with splitter, cables and plugs, one for	
CA-65	CB one for AM/FM AM/FM/CB motoriaed Lock-Down (as CA-60) Magnetic Mount Whip — Center-loaded coil with 3m cable & PL-259 plug	\$32.00 \$49.00
CA-65 CA-70	Magnetic Mount Whip Centre-loaded coil with 3m cable & PL-259 plug	
	heavy ceramic mounting, no installation	\$19.00
CB-100	Roof or Boot Mount Whip-Base loaded coil, mount base for roof mount (hole)	
		\$19.95
C8-105	"Firstly" Roof or Boot mount whip -	
C8-110	Missi with cable and plug "Firstly" Roof or Boot mount whip — Base loaded, luminous yellow fibreglass with flashing red light on top Full length 9" Fibreglass whip — Territin centermer, nouse plus.	\$27.50
C8-110	Full length 9 Fibreglass whip	\$19.95
08-115	Full length 9 stanless steel whip with heavy duty spring and servel ball	220.60
CA-80	Gutter-grip Centre-toaded Antenna	\$39.50
C8-125	heavy diry spring and terivet ball mount — dakase Gutter-grip Centre-tosold Anterna — enth Isada and PL C359 plug vesund best performer, SWR form to 1.1.1 evenn turied with base 12% Labit & PL-259 plug to suit, extra Base Station Cround Plane-migr rod radiator, 19m toria, labit efficiency administry corrund Plane-migr rod radiator, 19m toria, labit efficiency administry constructions in 4 exchons accessib RL-259 plug Base Station Weiser ground plane anterna	\$19.50
	when luned with base	\$22.50
C8-200	Base Station Ground Plane-ring-rod	\$3.00
	verticely polarized, emni-directional	
	auminium construction in 4 sections accepts PL-259 plug	\$53.00
C6-220	accests Pt-259 ptg Bass Station W wave ground plane antenna 4 is 9t radrats, 9t contre radjator, very bor SWR, accests Pt-259 ptg Bass Station W wave ground plane- solid alumnium, screw together, 3 x 9t radiuls, 9t centre radjator, immodial	
C8-225	low SWR, accepts PL-259 plag Base Station Vs wave pround plane-	\$39,00
	solid aluminium, screw together, 3 x 9tt radiats, 9tt centre radiator,	
	and a second s	\$35.00
POWER S	UPPLIES Powermate Kit, you build it, 240V mains input, 13 6V 1,54 DC max output for all AM rigs As above, but 2 54 DC output, for SS price	
	for all AM rigs	\$18.50
Kit 2	As above, but 2 5A DC output, for	\$23.50
Kat 3	SSB rigs Regulated and overload protected, 2.5A DC output as in June ETI 712 preset	
	2 SA DC output as in June ETI 712 project	\$29.50
the	anad mean is at.	
ING	good gear is at:	
	Inopia And	
	tronic Ade	
100	and the state	
5.117	PARRAMATTA NO CO	NCORD

#### NEW PRODUCTS FOR MICROPROCESSOR USERS NUMERIC KEYBOARD KITS 0

-	-	-	
123	6.0		
6.0		3	
-	-	m	
	1		

Ideal for keyless entry systems, burglar alarms, micro processors etc Keys 0 to 9, blue with white lettering and CLR key, red with white lettering. Giant key-top 18 x 18mm, long life (10-6 guaranteed operations), made in Germany by Rafi, PC mount ing, very low profile. \$5.90 Full Kit or 75c per key. 10 kits \$5 ea 25 kits \$4ea.

# SWTPC 6800 COMPUTER SYSTEM from South West Technical Products Corp USA

Orders now being accepted for SWTPC products — working display model of 6800 system now available. at our showroom, hours as below. All kits are fully documented for hobbyist builders, technical backup service avail.

6800 Computer System CPU...\$598.00 CT 1024 Terminal System ......\$420.00 PR-40 Alphanumeric Printer....\$395.00 AC-30 Cassette Interface ......\$149,00 Technical data and further information is available --- send 50c PER ITEM to cover costs.




# SWTPC KEYBOARD KIT \$89.50



56 key full professional keyboard with one chip ASC11 ENCODER. Selectable upper and lower case, or TTY style outputs, unique character re-peat feature, gold plated contacts, power re-quirements 5V DC at 15MA and — 12V DC at 10MA, connection via 15 pin edge connector, size 11 5/8' x 61/8'. (with tac \$77.85)

BUILD YOUR OWN DIGITAL CLOCK MA 1003 MA1002 MA 1010 now only now only now only **\$12¤ \$17¤ \$27.50**¤



\$19.98

All clock modules include display, IC chip, ready assembled, add only switches etc. with application data. The MA1002 (½ digits) and MA1010 (000 digits) feature add on brightness control, radio/alarm output, require only transformer (\$6 extra) and switches. The MA1002 heraions are available in 12 hour (MA1002B) versions. The MA-1002 (0.3' digits) operates from 9-15V DC, designed for car or portable use, includes crystal.



# POWER SUPPLY KITS CB Powermate 1 \$18.50

EA January '77, 240V input, 13.6V DC 1.5AMP output, regulated, suit AM sets. **CB Powermate II \$23.50** As above, but 2.5 AMP output, suit SSB rigs.

CB ETI Project 712 \$29.50 CB. June '77 240V input, 13.6V DC 2.5 AMP out-put, regulated with fold-back current limit-

ing protection.

Note: current ratings are for continous duty. Don't be fooled by other advertisers who quote 'Peak ratings"

Battery Charger 4A \$16.50 240V input, 4A peak output, selfregulating, low-priced and easily built.

Regulated Bench Supply \$18.50

ETI project 111, 240V input, 1.5 to 15V DC output up to 1.5 AMPS, fully regulated with fold-back current limiting protection.



Was \$24.98, to clear at \$19.98 Perspex cover to suit \$5 extra.

Trading Hours — 12.00 — 6 pm Mon-Frl. 8.30 — 1 pm Sat. Mail Orders — P.O. Box 1005 Burwood North 2134. Post & Pack — Add 15 per cent up to 525 order value. 10 per cent over. Minimum Order Value — 55.00 C.O.D.'s Send 53.00 pre-paid Prices & Aveilability — as at 18/7/77

115-117 PARRAMATTA RO., CONCORD NSW Telephone (02) 747-6472

A

Write your Name, Address, P/Code here J and send your order to P.O. Box 1005, Burwood Nth. 2134.

# **CB NEWS**

# **CB CONTEST RESULTS**

After what seemed like several hours counting, Mike Sheridan and Collyn Rivers raised their heads and announced, 'Eight thousand two hundred and eighty one!'. That number (8281) is the number of diodes in the jar featured in the MS Components contest in the June issue of CB Australia. Congratulations go to Mrs. F. Hemming of Safety Bay, WA, who wins first prize of a Sidewinder III transceiver for her guess of 8282.

Second prize of an RF Signalizer goes to Garry Smith of Willagee, WA, and third prize (a Kaiser multimeter) to S.C. Hamp of Millicent, SA. Fourth and fifth were Ms. Phillipa Jarrett of Artarmon, NSW, and Bruce Notley of Kempsey NSW, who receive \$15 and \$10 gift vouchers, respectively.

We've already been in touch with the winners, but we thought we'd make them famous as well (How does it feel to see your name in print?). And now, the *infamous* department...

Wildest guess comes from someone in Belmont, Victoria who (for obvious reasons) we won't name. We would have needed 3800 jars to accommodate his guess of 31,415,927! Commiserations go to the character from Lakemba who wrote: 'I am going to WIN, DO YOU HEAR'. Frankly our hearts bleed for you.

# **BE PAID FOR YOUR HOBBY**

CB Australia will shortly be re-introduced in an exciting and totally new format. The publishers are currently seeking correspondents in all States to supply regular monthly reports on all CB-related topics.

We need CB club news, trade news and general interest articles related to CB. All contributions will be paid for at normal journalistic rates. If you feel you can help, telephone or write to the Publisher, CB Australia, 15 Boundary Street, Rushcutters Bay, NSW 2011, or ring Collyn Rivers on 33 4282.

### **Bright CB Convention**

The Apex Club of Bright is conducting a giant CB Convention on the weekend of October 8 and 9 in Bright. It is hoped that this will give CB'ers a chance to meet together in ideal surroundings to discuss CB as well as learn something through the planned lectures and demonstrations. Philips, Farad Electronics, Scalar Antennas, and Hills Antennas will give demonstrations, and there will be lectures on UHF, TVI, antennas, static displays of equipment, a ham radio setup and a 'Test your rig' booth. There will be plenty of opportunity for mixing with other CB'ers at the social functions and get-togethers organised by the Apex Club, which is running the convention to get CB'ers together and also to raise money for Lukaemia Research, which is the Apex Associations Project for this year. Further details from the Apex Club of Bright, P.O. Box 54, Bright, Vic. 3741.

# \$20 Licence - But Be Quick!

If you send in your licence application before October 1st it will be accepted and processed under the pre-budget licensing conditions. Only a \$20 fee per set will be necessary to accompany the application. After that you'll be 'Lynched' for \$25 per set as brought down in the August Federal budget. Get busy with your pens and cheque books.

27.065 MHz for Emergency Channel? Following much lobbying, the NCRA has finally gained some, tacit at least, recognition by the P&T. Mr. Wilkinson, the 1st Assistant Secretary has asked the NCRA to provide comments on the proposal to dedicate 27.065 MHz (Channel 5 – or channel 9 in the old system) as an official emergency channel and how such an emergency service would operate.

As the Wireless and Telegraphy (1905!) Act is currently being overhauled, the Dept. seems set to consider specific legislation designed to cater exclusively for the Citizen Radio Service.

These items, amongst others, were set out in a letter to the NCRA from Mr. Wilkinson as matters for comment and/or discussion.

### **CRS** Advisory Committee

The above-mentioned letter also indicated that the Dept. was interested in receiving proposals for the establishment of Advisory Committees to assist in resolving any problems that may arise between CB'ers and the community. The committees would operate in each state in a similar manner to the amateur radio advisory committees set up by the WIA.

# **Dick Donates Crystals**

Forty special crystals were donated by Dick Smith to the Surf Life Saving Association (S.L.S.A.) of New South Wales early in August. The crystals were designed to overcome 'image frequency' interference to the S.L.S.A. radio network on 27.98 MHz, from CB radios operating on or near new channels 5 and 6, or those using old channels 9 and 10.

The Deputy Vice President of the N.S.W. S.L.S.A., Gordon McNaughton, said that there have been a number of occasions when clubhouses have lost radio contact with with mobile rescue vehicles because of this type of interference from CB transmitters. The problem lies in the fact that the S.L.S.A. receivers' image frequency falls on 27.07 MHz. Strong CB signals on old channels 9 and 10 can be heard and thus cause interference.

The more than 300 radios used in surf clubs around N.S.W. all require conversion to avoid this type of interference. It is accomplished by fitting new receiver crystals above the 27.98 MHz safety frequency, putting the image well out of the heavily occupied CB band.

# Midland 18 channel Australian CB

The Midland model 77A-857 is an AM rig fitted with the 18 Australian channels and meeting the Australian P&T Specifications (RB249).

Dick Smith is marketing the rig in Australia and the 77A-857 has been nick-named the 'Silencer' by his staff as it features an advanced noise-limiting circuit, claimed to be very effective in 'knocking out' troublesome ignition interference. The rig also includes a delta tune control (not a switch), builtin S-meter and RF power meter along with the usual volume and squelch controls, external speaker and P.A. speaker connections. Price is an economical \$139.50, catalogue number D-1429.

# Portable CB

Dick Smith has announced the release of a 'go anywhere' portable CB rig. Made by Midland, and designated the 13-861, it is a 23 channel, 5 W rig that features military styling, internal whip, internal batteries and a mike that doubles as a apeaker.

The 13-861 can also be operated as a mobile or base rig as it has facilities to connect an external power source (batteries or 13.8 V mains supply) and external antenna.

The rig is popular in the US with hiking and camping enthusiasts. It will retail locally for around \$189 from Dick Smith and dealers.



# Introducing President CB. The top-of-the-line line.



Grant AM/SSB Mobile

PRESIDEN

Washington AM/SSB Base Station

We carry all kinds of CB's. But if you won't settle for anything less than the best, President is the line for you.

Every President model comes with 23/18 channels. Every President comes with everything you'd expect on a top-of-the-line CB—



plus sophisticated electronic features like Phase Lock Loop circuitry. And every President every single unit—gets thoroughly tested before it ever gets to you.

That's why we can recommend the entire President line to you without reservations. AM or SSB, mobile or base—every President is engineered to be the very best.

Aust. Distributors COBRA ELECTRONICS PTY. LTD. P.O. BOX 91, FORESTVILLE, N.S.W.

DISTRIBUTOR & DEALER ENQUIRIES PHONE: (02) 451 9683 SYDNEY, N.S.W. SYNTHES ZERS

A BEWILDERING VARIETY of CB transceivers is available on the Australian market today. There are economy AM transceivers, 'high-quality' dual-conversion AM transceivers, SSB/AM transceivers, PLL synthesizer transceivers, etc. – all finding some niche in the market according to price, promotion and performance. An increasing number are appearing 'tailored' to suit the Australian regulations (RB249), these being fitted for the local 18 channels – two of which are not in the US 23-channel scheme.

Well, let's have a look at how the various types of transceiver generate the required transmitter and receiver frequencies to put it on the channel you select.

CB transceivers are of the superhet type. For the receiver, the incoming signal is mixed or 'heterodyned' with another local frequency generated within the transceiver. The local frequency (generated by the local oscillator) is different from the received frequency by a certain fixed amount. The difference is called the intermediate frequency or IF. The signal is then amplified at this lower frequency and detected.

In a similar way, two oscillators within the transceiver can be mixed together to produce the required transmitter frequency on the same channel to which the receiver is tuned. This principle is used in some 'frequency synthesizers'.

Figure 1 shows the basic superhet scheme as it applies to a receiver or a transmitter.

Now, as the CB band is divided up into 18 channels the simplest transceiver would require one crystal each for the receiver and transmitter (non-superhet transmitter) for each channel – that's

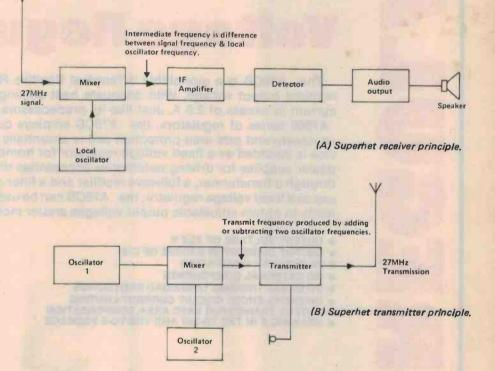


Figure 1. Basic principle of superhet as applied to receivers and transmitters.

36 crystals in all! At around \$4 each to the manufacturer, that would be over \$140! There's gotta be a better way! And there is - synthesizers.

#### **Crystal Synthesizers**

By using the superhet principle, the number of crystals required to generate the 18 channels on 27 MHZ can be reduced to 14 - a great saving!

Crystal synthesizers can be realised using any one of a number of basically similar systems. Generally, two sets of four 'low frequency' crystals are mixed with the outputs of six 'high frequency' crystals to obtain the required frequencies for the transmitter and receiver for each channel.

A typical single-conversion scheme, most often employed in economy AMonly transceivers, is illustrated in Fig. 2. For an incoming signal on 27.015 MHz (channel 1), the effective local oscillator signal for an IF of 455 kHz (0.455 MHz)

# UA 786B 13.8 VOLTS 2 AMPS

# 3 Terminal Voltage Regulators


The A78CB is a monolithic 3-Terminal Positive Regulator with a 13.8 V nominal output voltage. With adequate heat sinking, it can deliver output current in excess of 2.0 A. Just like its predecessors, the industry standard A7800 series of regulators, the A78CB employs current limiting, thermal shutdown and safe area protection and is essentially indestructible. The device is intended as a fixed voltage regulator for home base CB stations, and power supplies for driving automotive accessories directly from the AC line through a transformer, a fullwave rectifier and a filter capacitor. In addition to use as a fixed voltage regulator, the A78CB can be used with external components to obtain adjustable output voltages and/or increased output currents.

- OUTPUT VOLTAGE OF 13.8 V
- OUTPUT CURRENT IN EXCESS OF 2 A
- . 20 W POWER DISSIPATION

- NO EXTERNAL COMPONENTS
- . INTERNAL THERMAL OVERLOAD PROTECTION
- . INTERNAL SHORT CIRCUIT CURRENT LIMITING
- OUTPUT TRANSISTOR SAFE AREA COMPENSATION
- AVAILABLE IN THE TO-220 AND THE TO-3 PACKAGE

#### Contact your nearest Fairchild distributor

NSW:	George Brown, 519-5855
	Amtron Tyree, 698-9666
	Warburton Franki, 648-1711
VIC.:	Browntronics, 419-3992
	Amtron Tyree, 288-7099
	Warburton Franki, 699-4999
W.A.:	Warburton Franki, 65-7000
S.A.:	Gerard & Goodman, 223-2222
	Warburton Franki, 356-7333
QLD.:	Warburton Franki, 52-7255



# **CB** SYNTHESIZERS

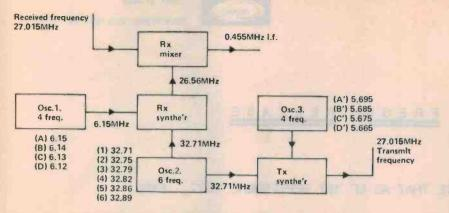


Fig.2. Crystal synthesis on an a.m. single conversion transceiver.

is 26.56 MHz. This is obtained by taking the difference between crystal A in oscillator 1 and crystal 1 in oscillator 2. (32.71 - 6.15.MHz = 26.56 MHz). A similar scheme applies for the transmitter. The difference between crystal A' in oscillator 3 and crystal 1 in oscillator 2 is 27.015 MHz! Each channel is obtained by selecting the appropriate crystals. This is accomplished by the switch operated by the channel selection knob on the transceiver.

Some transceivers employ 'dualconversion' which is a simple extension of the superhet principle — instead of converting the incoming frequency to an intermediate frequency once only, it is done twice. This has a number of advantages, chief amongst them being the reduction in response of the receiver to 'image' frequency interference (see CB Australia, February 1977, p.9).

A typical synthesizer scheme for transceivers employing dual-conversion

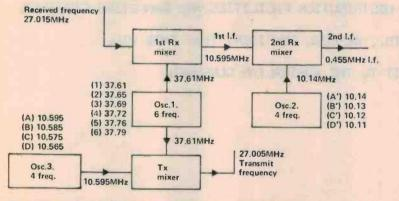


Fig.3. Crystal synthesis on an a.m. dual conversion transceiver.

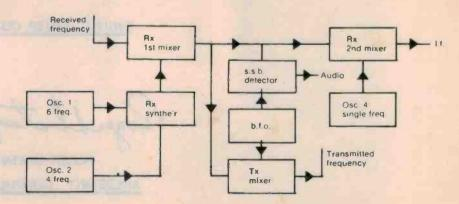


Fig.4. Crystal synthesis on an a.m./s.s.b. transceiver.

receivers is illustrated in Fig. 3. The crystal synthesizer system works in exactly the same manner as just described — only the numbers are different!

While AM transceivers may be relatively cheap, SSB has the advantage of greater efficiency over AM transmissions. Channel occupancy can be greater and there is often an advantage in greater range.

Most SSB rigs include AM transmission and reception and for this reason they employ dual conversion to a second IF of 455 kHz. The block diagram of a typical SSB/AM transceiver crystal synthesizer is illustrated in Fig. 4.

However, despite the popularity of the crystal frequency synthesis techniques, modern technology can reduce the number of crystals required to one; or two in practical systems, one for transmit and one for receive. These synthesizers use a circuit called a 'phaselocked loop', usually abbreviated to PLL.

#### **PLL Synthesizers**

PLL synthesizers utilise digital circuitry in parts of the system enabling a simple switch to 'program' the circuitry to produce the required frequency.

They have the great advantage over crystal synthesizers that their inherent frequency tolerance is much greater. All the channels are virtually 'spot-on', and remain that way over long periods. If one channel is out - all will be out!

The basic system of a phase-locked loop is shown in Fig. 5. The frequency of an oscillator is controlled by dividing down its output and comparing this with an accurate reference in a phase comparator which derives a control signal proportional to the difference between the divider output and the reference, thus setting the frequency of the oscillator and maintaining it very (Advertisement)

FANON/COURIER CORPORATION



990 SOUTH FAIR OAKS AVENUE PASADENA, CALIFORNIA 91105 TELEX: 67-5448 TELEPHONE: (213) 799-9164

# PRESS RELEASE

WE ARE PLEASED TO ANNOUNCE THAT AS OF 1ST SEPTEMBER, 1977, EXPC INTERNATIONAL PTY. LTD. OF 47 - 49 BUCKLEY STREET, MARRICKVILLE, N.S.W., HAVE BEEN APPOINTED THE EXCLUSIVE DISTRIBUTORS FOR AUSTRALIA, NEW ZEALAND, NEW GUINEA AND NORFOLK ISLAND, OF ALL COURIER AND FANON CITIZENS BAND TRANSCEIVERS.

WITH THE CONTINUEUS RESEARCH AND DEVELOPMENT PROGRAMME IN THE UNITED STATES OF THE FANON/COURIER CORPORATION, BACKED BY OUR PARENT COMPANY, RESDEL INDUSTRIES, COUPLED WITH THE DISTRIBUTION FACILITIES AND MARKETING EXPERTISE OF EXPO INTERNATIONAL PTY. LTD., WE FEEL CONFIDENT THAT THIS WILL ULTIMATELY BE OF GREAT BENEFIT TO THE AUSTRALIAN CONSUMER.

FANLN/COURIER CORPORATION

RUGER SHATAFIAN ASSISTANT GENERAL MANAGER

# SPARTAN PLL SSB

Detachable Plug-in Microphone

Extension Speaker Outlet

A Outlet

Volume/Power On-Off

AM/USB/LSB Switch

Illuminated S/BF Indicator



Noise Blanker

Local/Distance R.F. Control

## SPECIFICATIONS General

- Phase Locked Loop Digital Synthesizer
  Dimensions: 7-1/2" x 2-5/16" x 9-1/2"
  Weight: 6 pounds
- Transistors: 31 .
- Diodes: 47 .
- Integrated Circuits: 6
- . Thermistor: 1
- FET: 6
- Lattice crystal filter for SSB
- Mechanical ceramic filter for AM .
- SSB Noise Blanker: FET series gate type .
- Pos/Neg. ground .

#### Transmitter: SSB Section

- Input Power: 25 watts PEP at 13.8 VDC
- Output Power: 12 watts PEP at 13.8 VDC
- Spurious Harmonic Suppression: -50 dB
- Carrier Suppression: -40 dB
- Unwanted Sidebands: -45 dB
- SSB Filter: 7.8 MHz crystal lattice type 6 dB at 2.1 kHz, . 60 dB at 5.5 kHz
- Output Impedance: 50 ohms
- Frequency Stability: ± .003 percent at -20 C to +60 C

Illuminated Channel Indicator

**Clarifier Control** 

#### **Receiver: AM Section**

- Sensitivity: 0.4 v for 10 dB S+N/N Selectlvity: ±3.5 kHz at 6 dB Adjacent Channel Rejection: 60dB at 10kHz.

This lean and powerful SSB warrior, the

advanced Spartan PLL delivers full 12 watts PEP output on single sidebands. A stress terms, go anywhere mobile, the Spartan PLL can out-punch any rig in its class. In Spartan.Courler mates traditional power, quality and performance with rugged construction and solid styling. And Spartan's handsome exterior tells only part of the story. Along with superb sensitivity and selectivity, Courier offers

unique dual IF systems, lattice crystal filter

for SSB operation and mechanical

Spartan PLL features a vertically mounted

illuminated S/RF meter which provides fast direct readings. A local/distance RF

switch PA/CB control and a switchable noise blanker are also conveniently located on Spartan's rugged face plate. Controls include a 800 Hz clarifier for

optimum voice quality adjustable squelch and AM/Upper Sideband/Lower Sideband switch. The handsome illuminated channel indicator mounts in its own distinctive

Get everything you want in SSB with

ceramic filter for AM selectivity

Controls include a

chrome housing.

Spartan PLL. recommended retail price

60dB at 20kHz. Squeich Sensitivity: 0.4 v

# **Receiver: SSB Section**

- Sensitivity: 0.15 v for 10 dB S/N Selectivity: ±2.1 kHz at 6 dB
- Adjacent Channel Rejection: 70dB at 10kHz.
- 70dB at 20kHz. Squelch Sensitivity: 0.3 v

# Both AM & SSB Sections

- .
- Clarifier: ±800 Hz (Receive only) Noise Blanker: Series gate type (AM), FET (SSB) Audio Output: 5 watts: 450 Hz to 2500 Hz ± 6 dB

- Transmitter: AM Section Output Power: 3 to 4 watts at 13.8 VDC
- Modulation Capacity: 100 percent Spurious Harmonic Suppression: 50 dB
- Output Impedance: 50 ohms
- Frequency Stability: ± .003 percent

# PEARCE-SIMPSON BOBCAT 23D

• 23 channel 5 watt crystal controlled synthesized AM/CB transceiver
 ANL PA/CB Delta tune Large easy to read illuminated power and "S" meter mounting brackets supplied • Receiver sensitivity 0.3uV at 10 dB signal/noise.





# DISTRIBUTED THROUGHOUT AUSTRALIA BY EXPO INTER-NATIONAL PTY LTD. OFFICES AND SERVICE IN ALL STATES.

N.S.W. \'ictoria Queensland Sth Aust West Aust

**Expo International Pty Limited Expo International Pty Limited General Wholesalers Pty Limited Graham Noble Distributors** G.K. Cameron & Co., Pty Ltd

47-49 Buckley Street, Marrickville 'Phone 519 4622 76 Victoria Street, North Richmond 'Phone 42 5939 33 Baxter Street, Fortitude Valley 'Phone 52 2679 Cnr Benjamin & Kiana Sts, St. Marys 'Phone 277 5555 246 Churchill Avenue, Subiaco 'Phone 81 3800

# **CB** SYNTHESIZERS

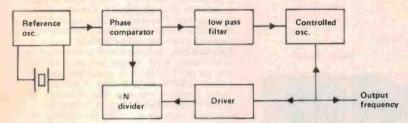
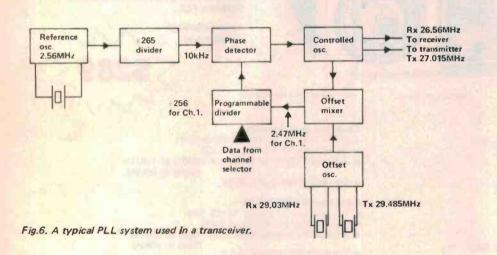


Fig.5. Basic phase locked loop synthesiser arrangement.



accurately. The controlled oscillator provides the output frequency. If the divide ratio (or number), N, is changed, then the oscillator will be forced onto a new frequency. The low pass filter between the phase comparator and the controlled oscillator helps to maintain the oscillator on frequency without any noticeable 'jitter', or small jumps and wanderings of the frequency.

As you can see, the circuit forms a loop which includes the controlled oscillator, the driver and divider, the phase comparator and low pass filter hence the name, phase-locked loop.

A typical PLL system used in a transceiver is illustrated in Fig. 6. A reference crystal oscillator on 2.56 MHz is divided down to 10 kHz and fed to the phase comparator which incorporates a low pass filter. Why isn't a 10 kHz crystal reference oscillator used? Well, 10 kHz crystals are quite expensive and the combination of a high frequency crystal followed by a divider is quite a lot cheaper.

Some output from the controlled oscillator is fed to a mixer which mixes it with the frequency of the 'offset oscillator'. This serves to alter the frequency for transmit and receive, these being 455 kHz apart. The receive offset oscillator frequency is 455 kHz lower than the transmit offset oscillator frequency to provide the correct frequency for the receiver mixer which produces the IF of 455 kHz as explained earlier in the article.

On receive, the controlled oscillator will be on 26.56 MHz for channel 1 reception. When this is mixed with the receive offset frequency of 29.03 MHz, the output of the offset mixer will be 2.47 MHz. The programmable divider is set to divide by 247 by the channel selector switch. Now 2.47 MHz divided by 247 equals 10 kHz, which is fed to the phase comparator. If the controlled oscillator is slightly different to the required frequency, say 26.565 kHz, then the output of the offset mixer will be 2.475 MHz. The programmable divider will divide this down to 10.02kHz which differs from the reference frequency of 10 kHz. The phase detector will then apply a control signal to the controlled oscillator, forcing it back down to 26.56 MHz. When the correction is complete, the output of the programmable divider will once again be 10 kHz and the loop will be back in the 'locked' state. All this happens very rapidly, in a tiny fraction of a second!

When the transmit button is pressed, the output of the offset oscillator is changed to 29.485 MHz. But the controlled oscillator will be on 26.56 MHz, thus the output of the offset mixer will be 2.925 MHz at this instant. The programmable divider will divide this down to 11.842 kHz. As this is a large difference from the reference frequency the output of the phase detector will be high, forcing the controlled oscillator to quickly change frequency.

When the controlled oscillator reaches 27.015 MHz, the output of the programmable divider will again be 10 kHz and the loop will be locked – all before you can say your first word!

When you switch to channel 2, the programmable divider will be set to divide by 248 and the whole process will be repeated – faster than you could run through the channels!

#### Advantages

The PLL synthesizer has many advantages over the old one-crystal-perchannel and heterodyne crystal synthesizers. The PLL synthesizer is a selfcorrecting device that cancels any 'drift' that may otherwise occur. The synthesizer requires only three crystals, greatly reducing the chances of crystal failure (a common fault in CB transceivers) and it allows more compact circuitry. Much of the circuitry of the PLL synthesizer may be (and is) incorporated in integrated circuits.

# A LEGITIMATE AMATEUR PRODUCT

Finally a true 80-10M linear amplifier really designed for amateur use, not a cheap class-C biased "CB" unit. The HF-150 is a true, band switching, class-B linear amplifier. Perfect for use with many of the low-powered HF transceivers now on the market.

# INSTRUMENT QUALITY

The HF-150 is designed and built by Communications Power, Inc., a company well established in the manufacture of industrial power amplifiers and ferrite RF components.

•• Thus, the HF-150 has such quality features as -50db minimum harmonic suppression on all bands, with built-in switchable harmonic filters. 10 times better than current FCC and ITU regulations.

•• In addition there is absolute stability into all phase angles of a 3:1 VSWR mismatch, plus a built-in 20db gain, low noise receiver pre-amplifier.

e 200W PEP input power

• Typical RF output: 100W AM-4W drive at 30MHz 160W PEP SSB-12W PEP drive

13.6VDC 150W CW-10W drive.

ee positive or negative ground

SSB-AM-CW operation

ee The built-in 20db gain, 2db noise figure broadband receiver rf preamplifier operates independently of the power amplifier and is just the thing to perk up a "dead" receiver. Compact size: 6.5"W-2"H-7.75"D

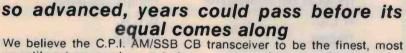
Provisions for simple plug-in installation of C.P.I.'s RC-1 remote control head.

Note: Illegal for use on the Citizens Band



# MADE IN THE U.S.A. BY COMMUNICATIONS POWER, INC.

# CP400 "THE" CB RADIO



versatile set you can buy ... today ... or a year from now. Please reflect on the list of features, bearing in mind that these are highlights that merely skim the surface. Even so, compare them with any other CB transceiver ... at any price, then make your own judgement.

BUILT-IN, 7-element TVI filter.

BUILT-IN JFET RF pre-selector with extremely low noise figure (only 1.5db)

BUILT-IN, highly effective, non-distorting RF noise BLANKER, not a LIMITER, Strictly commercial quality with its own noise-sampling receiver section.

BUILT-IN, logarithmic speech compressor for vital, bang-through increase in AVERAGE AM and SSB TALK POWER without overmodulation.

BUILT-IN 8-pole crystal lattice filter, gives -80db selectivity both on SSB and AM. C.P.I. is probably the only CB receiver with this high selectivity on both modes.

Superior quality U.S. made Turner power microphone. Comes standard with key lock anti-theft mounting bracket.



Distributed exclusively by E. F. Johnson (Aust) P.O. Box 246 Double Bay 2028 Phone 667-1114

# **DISTRIBUTORS** for the Electronic Industry

**ARE YOU AWARE??** 

THAT WE HAVE PROBABLY THE LARGEST RANGE IN AUSTRALIA OF TOP-BRAND, QUALITY PRODUCTS AT CURRENT MARKET PRICES WITH OFF-THE-SHELF AVAILABILITY.

# Semi-Conductors

Delco E.D.I. General Electric Intermetall I.T.T. National Semiconductor N.E.C. Philips Sanyo Signetics Solitron Texas Instruments

# **Passive Components**

Bournes Elna Erie I.T.T. Capacitors I.T.T. Thermistors Philips (Elcoma) R.C.A. Soanar Sprague **Electro-Mechanical** and Hardware Alco Cannon **Delco Heatsinks** I.T.T. Diecast Boxes I.T.T. Fans & Blowers Dica I.C. Accessories I.E.E. I.T.T. Relays Jean Renaud JAF National Relays Pomona Accessories **Rotron Fans** Switchcraft Connectors Thermallov Heatsinks T.I. I.C. Accessories

Trade enquiries to:



P.O. Box 2, Arncliffe. N.S.W. 2205. Ph (02) 597-1444 Adelaide 267-2393. Melbourne 95-9566. Sydney 597-1444



**DISTRIBUTORS:-**

**NORTH. J. A. SEVERN** P.O. Box 47 Epping 2121 869-1058

# **SOUTH.** BRYAN CATT INDUSTRIES.


105 Miranda Road South, (Near Motor Registry) Miranda. Phone: 524-4425 Telex AA27266



869 George Street, Sydney, N.S.W. 2000 Phone: 211-0191

# WEST. ELECTRONIC (DISTRIBUTORS)

(A Division of Electronic Enthusiasts Emporium). 2-3 Post Office Arcade, Joyce St., Pendle Hill, N.S.W. 2145. Phone 636-5222



# Why Binary

I understand how the binary system works but what I don't see is why it's used in computers. Why on earth don't they design them so they use the decimal numbering system that we've all grown up with?

J.L. Penrith, NSW.

It's possible to build computers the way you suggest but it's not practical. The difficulty is that 'decimal working' computers would need circuitry that generated, recognized and manipulated ten discrete voltage levels — one level for each digit and these voltage levels would have to be maintained very accurately. Whilst such a system is technically feasible it is far easier and inherently more reliable to use the binary counting system (scale of 2) in which only two voltage levels are required.

Transistor switching circuits are admirably suited for binary manipulation. Thus a transistor which is 'cut-off' can represent a 'O' and a transistor which is driven hard on (saturated) can represent a '1'. The technique is very simple to implement and is inherently stable.

## **DC Inverters**

I have been searching unsuccessfully for the circuit of an inverter for a particular application. The required specifications are: 12 V dc input, 240 V ac, 50 Hz sinewave output, power output approx. 250 W. Do you have any circuits or information which may be of use to me?

I.L. Nambour, Qld.

Many people have asked for an inverter similar to this but most people don't realise the implications.

An invertor of this power, running off 12 V dc would have an efficiency of only about 60%. This means an input power of about 400 watts or a current of 30 amps. As most car batteries are only 40 AH, this would give a life of a fully charged battery of only about one hour.

The generation of a sinewave output (with any efficiency) is not without problems. The commercial units use a special transformer which has high magnetic leakage between primary and secondary and the output is tuned by a capacitor to give the sinewave output. The alternative to this method is to use more complex electronics.

Both of these are expensive, but we are still looking at the problem and may publish a design in the future.

## Doubling the power

A friend insists that if I wish to double the sound intensity from my hi-fi system I will have to use ten times the amplifier power. Seems crazy to me – but he insists it's so – would you please advise.

## F.W. Double Bay, N.S.W.

He's right. Most (if not all) human physiological functions are vaguely logarithmic not linear. Hearing follows this law. In this case you'd need to increase amplifier power at least nine times to double the perceived loudness level.

# LEADERS IN C.B.

MAXIMUM CB security plus AM/FM stereo entertainment Royce Model 1-614 in-dash CB transceiver also has AM/FM stereo radio. So, you get security from theft, emergency protection, and entertainment — all on a set that measures only 7"W x 6"H and installs in the dash.

Model 1-408

For the man who demands the ultimate! Professional model. 6 channels. Dual power — 2 or 5 watts. Lightweight. 3-way meter monitors battery level, power output and incoming signal strangth. Telescopic antenna.







For the best in CB performance, there's single sideband. And for the best in mobile single sideband, there's Grant. It has unsurpassed sensitivity and selectivity, and has a powerful 12 watt PEP transmitter. Features include a variable mike gain control, a true RF noise blanker with manual override, a huge S/RF meter, and an easy-to-read and use upper and lower sideband selector/indicator.

Grant AM/SSB Mobile

"NOW AVAILABLE"

ALSO AVAILABLE: Cobra, Super Panther, Johnson A.M./S.S.B. Transceivers. J. D. Accessories, Cal Commaccessories, Royce SWR/Power Meters, Leson TW232 Comp/Amp Base Mics, Leson Hand Map Mics, Statronics CB Power Supplies, Helical Antennas, Bases, Leads, etc., RG58 C/U and RG8/U Cable, PL259 Plugs & Reducers.

FOR ALL YOUR REQUIREMENTS INCLUDING REPAIRS AND SERVICE — SEE THE SPECIALISTS!

S.M. CB RADIO AND ACCESSORIES, SHOP 11, GALLERY LEVEL, DEE WHY SQUARE, 26-28 OAKS AVE., DEE WHY. 2099. TELEPHONE: 98 6100



ESTABLISHED FOR THE PAST 35 YEARS FOR ALL YOUR REQUIREMENTS

**STILL ON TOP** 

**ELECTRONIC UNITS** 

• DECADE COUNTING UNITS TO 1 Hz • WIDE BAND AMPLIFIER FOR your counter 1 MV sensitivity, band width 1-250 MHz.

# DEVOTED EXCLUSIVELY TO THE MANUFACTURE OF

# PIEZO ELECTRIC CRYSTALS

Contractors to Federal & State Government Departments.



"All Types of Mountings"

REPRESENT	ATIVES -					
NSW	Hose & Equipment Co. Pty Ltd, 11 Salisbury St., Botany, 2019 Phone 666-8144					
S.A.	Rogers Electronics P.O. Box 3, Modbury North, S.A. Phone: 42-6666					
QLD	Fred Hoe & Sons Pty Ltd, 246 Evans Road, Salisbury North, Brisbane, Phone: 47-4311					
W.A.	Communication Systems, 32 Rudlock Road, Morley 6062 Phone 76-2566					
TAS.	Oilmond Instruments, P.O. Box 219, Bellerive, Hobart, Tas. Phone: 479-077.					
Send stamped addressed						
	e for new catalogue or or your requirements.					
RRICHT	STAR CRYSTALS P/L.					
	EN BOAD CLAYTON					

BRIGHT STAR CRYSTALS P/L. 35 EILEEN ROAD, CLAYTON, VICTORIA, 546-5076



Channel HA CON All units Teleco Type Approved (Licenc Required) Lafayette are 2-way specialists. Full range 27MHz crystals, antennas, auxiliary equipment available! Dealer enquiries invited the Communicators LAFAYETTE ELECTRONICS Div. of Electron Tube Distributors P/L 94 ST. KILDA RD., ST. KILDA


Victoria 3182. Tel. 94 6036

# AVAILABLE FROM ELECTRONICS TODAY INTERNATIONAL



## TOP PROJECTS VOL 3

Available from newsagents or directly from ETI. Contains FM tuner, 25 watt amplifier, active crossover, crossover amplifier, booster amplifier, 50 watt power module, 400 speaker system, audio noise generator, cross-hatch/dot generator, ETI utiliboard, linear IC tester. dual beam adaptor, impedance meter, tone burst generator, digital display, digital volt-meter, frequency counter, logic probe, logic pulser, switching regulator supply, nickel cadmium battery charger, radar Intruder alarm, intruder alarm, colour organ, car alarm, transistor connections. \$2.50 plus 40 cents postage and packing. Send orders to:- Electronics Today International, 15 Boundary Street, Rushcutters Bay, NSW 2011.



ETI CIRCUITS NO 1

Available from your newsagent or directly from us. ETI Circuits No 1 contains over 200 circuits largely based on the Tech Tips and data sheet sections of ETI. Great care has been taken to index each circuit to enable the reader to locate the item sought. This publication is likely to be regarded as a 'bible' by the experimenter for not only does it contain complete circuits but also ideas and circuit sub-assemblies. \$2.50 plus 40 cents postage and packing. Send orders to:- Electronics Today International. 15 Boundary Street, Rushcutters Bay, NSW 2011. SPECIALISTS AND CONSULTANTS CITIZENS BAND TWO–WAY RADIO COMMUNICATIONS SYSTEMS. Manufacturers of "The Helical Antenna" DISTRIBUTORS OF ALL CB PRODUCTS

PTY. LIMITED

#hyrange V



OMMUNICATIONS SYSTEMS

TRANSCEIVERS 23 CHANNEL SSB Hygain 674 B, Tram XL5, Tram D60, Tram D201, Base Station 23 CHANNEL AM TRAM D40

TRADE ENQUIRIES WELCOME

EQUIPMENT AVAILABLE

Representatives in all States Further Information and list of distributors:

OFFICE & FACTORY 17 Sloane Street, Marrickville 2204, N.S.W. Australia Phone: (02) 516-4500

Telex: 21416 Mobileone Cable: Mobilione Sydney P.O. Box 166, Randwick, N.S.W. 2031 Private: (02) 398-1385



MOBILE ONE

ANTENNA DX-1B – 5ft Helical Antenna DX-3B – 40" Helical Antenna DX1S – 6ft Helical Antenna DX-9 – 8ft Marine Antenna (with matching unit & cable).

Base station antenna

RETAIL SALES AT FACTORY ALL DAY SATURDAY



hhi <b>s an a</b>		OFFICE & FACTORY 17 Steams St., Marchardes, 2004 PTY. Lawrren PTY. Lawrren PTY. Lawrren
Соми	NICATIONS SYSTEMS	Cables MOBE CORE Systemy Teles 2141 AUDBLEONE P.O. Box 160, Randwick, NS Vi, 2031 Privater (02) 308 (395
1 × 24	SPECIFICATIONS	FOR 27 MUZ ANTENNA:
27/Special MH2 ELICAL	YELLOW LABEL :	marked 27 Special <u>Cut To Tune</u> * This agtenna has been tuned for 26.5 MinZ
27/C5	GREEN LABEL :	marked 27/Cb <u>Citizen's band</u> *
ALL ALL		This antenna has been tuned so that the band 26.965 to 27.255 is covered.
27Marine MHZ HELCAL	ORANGE BAND:	marked 27 Marine <u>Marine Band</u> * Th <b>is</b> antenna has been tuned so that
27./A1	BLUE LABEL:	marked 27/Al ALL BAND 27 MHZ *
MHZ HEUCAL		this antenna has been tuned so that the whole band 27.00 to 28.00 is covered.
	* REFLECTOR:	Recommended size 1.182
	* CALLE:	Recommended length 12 ft.
	WARRANTY :	Mobile One Pty Ltd., warrants that all "Helical Antenna" are free from manufactured defects
		from date of first sale for a period of 12 months.
	ANTENNA ENGINEERS HR VHF. & LHR. COM	AND COMBINING ATOMS CONSULTANTS RUNCATION BYSTEINS ENGINEERING



We'll print your 24 words (maximum) totally free of charge. Copy must be with us by the 7th of the month preceding the month of issue. Please, please write or preferably type your adverts clearly, using BLOCK LETTERS.

## -CONDITIONS -

Name and address plus phone number (if required) must be included within the 24 words allowed.

Reasonable abbreviations, such as 25 Wrms, count as one word. Private adverts only will be accepted. Please let us know if you find a commercial enterprise using this service.

Every effort will be made to publish all adverts received however, no responsibility for so doing is accepted or implied.

Adverts must relate to electronics or audio – general adverts cannot be accepted.

SELL Kyokuto 105XII 2m transceiver, 5/8 Scalar antenna \$280 . CB-Comander PR-26, 23+3 marine chanels, build in SWR meter, \$145 . Ex. cond. 73 Kootingal St. GRAYSTANES 2145, 636 3162.

Vain TAPE transport ex-computer, 25 reels. cost \$250, sell \$100. Kimber Allan keyboard \$70. Circuit boards P.E.Joanna \$35. James Black 21 Gilbert St, GILBERTON Adelaide Ph 269 3149.

SELL. 5V SA, 12V 1A power supply. Fully regulated. Completely tested and housed. Has facilities for extra regulators. After 6pm 498 6950. (Syd).

FOR SALE. 7 antique console radios. 1927 to 1939. Quantity of antique valves, futher details contact B.Bell. 49 Nurrawallee St. ULLADULLA. NSW 2539.

OSCILLOS(:OPE-Leader LB052B 5" 10Mhz, 10 mV/cm with 10:1 probe, good condition. \$160 R.Neate 53 Loongana Ave, GLENROY, VIC. 3046 (03) 306 6619.

WANTED- May 76 issue Electron mag. May 76 Popular Electronics. June 76 Radio Electronics. R.Neate. 53 Loongana Ave, GLENROY. VIC. (03) 306 6619.

FOR SALE ETI 422 50W/ch stereo perfect condition \$99 Also 27MHz crystals Glenn Block 19 FORFAR Rd. Hamlyn Heights GEELONG 3215 VIC.

WANTED- Electronics student requires copies/prints of the V.D.U. PCB designs 632A,B,C. Please contact S.Reichelt 7 Cinerea Ave, Ferntree Guily. Victoria. 3156 Phone 758 5061.

FOR SALE: 10MHz dual trace cro-BWD 539A, Complete with hard lether carry case, probes, accessories & manual. Very little use-mint condition. \$300 o.n.o. Phone C.J.Wright BRISBANE Qid, 3791138(AH).

FOR SALE 12" guitar P.A. speakers Etone 511-812 practially unused guarneed perfect condition. Two only \$70 pair. S.Reichelt 7 Cinerea Ave. F.T.G. Victoria 3156. Phone 7585061.

SELL 2 new dual beam Cro tubes. Phillips type DHM10-93. Kept as spares for BWD 420 Cro. \$50 Each. Pack, frt, ins, Free K.J.Cox, 31 Pell St, HOWLONG. NSW 2640.

WANTED, two tone-arms 12-16" length Best offer Phone Richard 065 43 1122.

SELL BWD539C Dual trace 5" Cro. 21x 1probes hardly used \$300. Also BWD \$41 Sine-sq wave gen \$90. Both boxed with manuals. G.Neale, IPSWICH QId, 075-6432 50 AH 07-2810532. send your ad to – ETI MiniMart, Modern Magazines, 15 Boundary Street, Rushcutters Bay, NSW 2011.

HARDLY used 16MHz BWD 536B dual trace Oscilloscope Two 1x10 Passive probe kits, One Demodulating&One H.V. probe \$350, 2775638, 4 Wendover Court, Mt. Waverley, VIC 3149.

PLAYBACK head for Tandberg 9000X Never been used-\$25. purchased in error. -J.Gehrmann, Camp Toukley.(043) 96 4336. SELL mastermind program for HP 25/25C ETC \$2. Includes random number generator I.Webber, 92 Royal Pde, St Johns Wood, 4060.

WANTED: CB mobile transceiver 12ch Xtal locked, Tx with tunable receiver Simliar to a Sharp CBT-72G. Reasonable price S.A.Darlow Lot 408 Juers Rd, KINGSTON 4114.

Mica Capacitors, app. 15,000, high tol, high volt., \$500 o.n.o. T. Sangster, 87 Wattle Valley Road, Canterbury, 3126 Vic. (03) 836 2597

Oscilloscope, BWD 530A. 25 MHz dual beam current model (professional) Suit new buyer. \$550 Peter Webb, Melbourne, Phone 439 1992

Melbourne Tape Friends. The Recording Society of Australia meets monthly for lectures, demonstrations, life recordings, etc. For further information, ring AH (03) 4591717

For sale VT-110 Akai B/W portable video recorder, camera, AC adapter, portable monitor. Good cond. Plenty extras, 24 ¼" tapes. \$485 o.n.o. Ringwood 870 7074.

JBL 4315 Studio Monitor professional speakers, as new, two months old, \$2,000. Phone 86 8201 (AH) or write, Michael Stevenson, 'Attunga', RMB 59, Harden, NSW 2587.

4600 Synthesizer modules, semi-assembled, new, unused, below cost. Also some back issues of ETL. Carl Vine, 116 Burton St., Darlinghurst, NSW. Ph. 31 6826

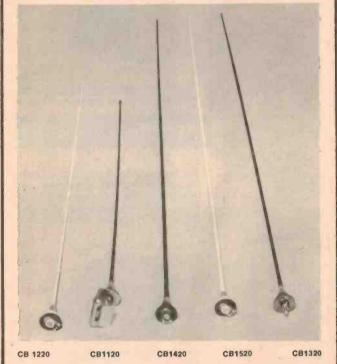
Please help me replace lost copies of ETI. Top prices plus freight paid for March, April 74, March 77. R.B. Thompson, 28 Dakota Ave., Beach Haven, Auckland 10 NZ.



F/L Head Office: 331 High Street, Chatswood, NSW 2067. Phone (02) 407-0261 — Telex: AA25728.

# **CITIZENS BAND** ANTENNAS

Made in Australia by SCALAR Industries. suppliers of communication antennas to Government, Industry and Commerce.



CB 1120 CB 1420 CB 1520.	42" centre loaded 30" centre loaded 60" helical/sector/top loaded 60" centre loaded
--------------------------------	--

SCALAR Citizen Band antennas are designed to provide efficient performance with reduced length. Either helical, centre or top loading on fibreglass rods, many thousands are already efficiently in use through-out Australia in vehicle, marine and base installations.

Dipole Simulator meets the need of installations of 27 MHz antennas where a ground plane is not available, it can be used with any SCALAR 27 MHz whip top and is particularly useful in installations on fibreglass and wooden boats and vehicles having fibreglass cabins. The helipole converts the whip into a 1/2 wave centrefed dipole, assuring a very stable and efficient antenna sys-tem.



Modified CB accessories, for whip top: o GUTTER GRIPS • SLOPE ADJUSTERS • MARINE KNOCK DOWN • VEHICLE KNOCK DOWN



Available from leading retailers and distributors Available from leading retailers and distributors throughout Australia. **SCALAR Industries Pty Ltd.** 18 Shalley Ave, Klieyth, Vic. 3137. Tel: (03) 725 9677. Telex: AA 34341. Cables: Weikin. NSW: 20 The Strand, Penhurst, 2222. Tel: (02) 570 1392 QLD: (07) 371 5677; WA: (092) 57 1555; SA: (08) 42 6666

7-

# **TELEVIEW CB**. WE'VE GOT I

# **ON SPECIAL:**

Hy-gain Hy Range V SSB	.\$249
Hy-gain Hy Range V SSB Shakespeare GBS5000 SSB	.\$239
Roberts RCB-55 AM	\$75
Tram Diamond 40 AM	.\$149
Stingray II SSB	.\$259
Gemtronics SSB	.\$239


THIS MONTH'S SUPER SPECIAL:

SSB AN	1 powe	r suppli	es 13.8	3V. 3	amp	\$45
AM/FM	CB ele	ctric car	aerial			\$38

Full range of CB accessories • Call for antenna check and tune Sorry, prices occasionally subject to change

218 Chapel St, Prahan. Teleview Melbourne, 3181. Phone 51-6743 Mail orders welcome

o CB WITHOUT THE BULLDUST o



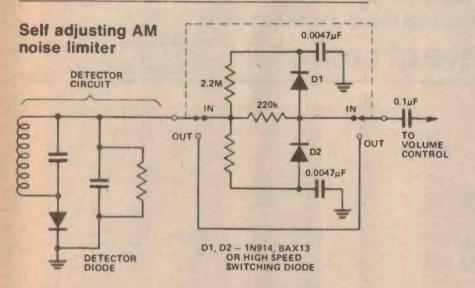
Protect and file your back issues of Electronics Today with these attractive binders. Price: \$4.50 plus postage and packing (80c NSW-\$1.70 other states).

MIINHII ELECTRONICS TODAY INTERNATIONAL MODERN MAGAZINES (HOLDINGS) LTD., **15 BOUNDARY ST., RUSHCUTTERS BAY, 2011** 

# Ideas for experimenters

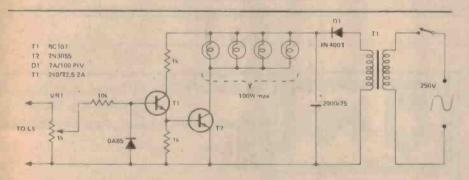
These pages are intended primarily as a source of ideas. As far as reasonably possible all material has been checked for feasibility, component availability etc, but the circuits have not necessarily been built and tested in our laboratory. Because of the nature of the information in this section we cannot enter into any correspondence about any of the circuits, nor can we produce constructional details.

Electronics Today is always seeking material for these pages. All published material is paid for - generally at a rate of \$5 to \$7 per item.



This is a very effective self-adjusting positive and negative peak noise limiter. The detector diode is part of the usual detector arrangement in a receiver and provides a negative bias which varies with the average signal strength (bias provided by D1 and D2). When a noise spike appears on the positive swing of the demodulated audio wave form. D1 conducts flattening out the spike. Similarly when a noise spike appears on negative swing of the audio, D2 conducts flattening out the spike.

The circuit causes considerable reduction in audio output when in circuit and cuts the high frequency response.



## **DANCING LIGHTS**

This device will produce a shifting light display in time to the signal from a loudspeaker. Setting will vary according to the volume at which the music is played. When VR1 is at maximum the lights remain lit most of the time. At minimum the lights may not come on at all. A suitable position can be established in between these two extremes.

The bulbs used can be any number at 25V each and the total should not be more than 100W. A heatsink should be used for the power transistor.

**ELECTRONICS TODAY INTERNATIONAL – SEPTEMBER 1977** 

# UNIQUE ELECTRONICS SECURITY CO. P/L. 682-3325

- A new shop catering for the hobbyist, CB'er and for the trade.
- We specialise in: Components Kits Technical Books Burglar alarm equip. CB Club needs.
- We have a range of data books for your use — or purchase your own copy.
- We stock a full range of security equipment Installation companies check our prices.
- If you are having technical problems with your equipment drop in and have a chat, perhaps we can help you.
- If you don't see what you want displayed, please ask us, we can probably obtain it for you.
- MAIL ORDERS WELCOME SEND YOUR ORDER TO P.O. BOX 402, PARRAMATTA, 2150
- TRADE SALES WELCOME



# **NEW MODEL, 3-30 MHz BI-LINEAR AMPLIFIER**

**HF-3-100L2** Frequency Range 3-30 MHz Input Power: 10W Nom, 5-20 W PEP range Output Power: 100W Nom  $\pm$  ½ dB across band 200-250W PEP output Input Impedance: 50  $\Omega$  nom, adjustable to match exciter range under 2 1 across band

Output Impedance:  $50 \Omega$  nom, up to 3:1 VSWR acceptable with little degradation Current Drain: 16A nom. 20 A supply recommended at 13.6 VDC Power Supply: 13.6 VDC recommended for best results, 11.14 VDC acceptable positive or negative ground

Pre-amp: 18 dB nom. gain across entire HF band, 15 dB typ at 50 MHz, 3-4 dB NF Size: 19.1 x 16.5 x 8.9 cm wt 11/2 Kg

# DEALERS ENQUIRIES WELCOME

SOLE AUSTRALIAN DISTRIBUTORS FOR SCS LINE OF LINEAR AMPLIFIERS

INA electronics

**PHONE 2124815** P.O. BOX K21, HAYMARKET, N.S.W. 2000

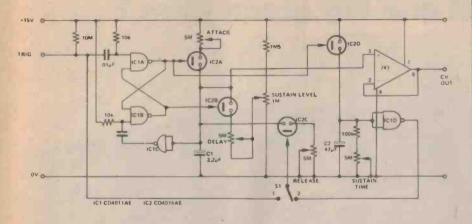
BOUD STATE LINEAR

(and

SOVEREIG CITY ELECTRON P.O. Box 623 B Victoria	NE556 1,43 UA77.10 .56 U139.74 3.03 U139.74 2.69	74.510         .36           74.511         .36           74.512         .36           74.514         .36           74.514         .36           74.514         .36           74.515         .36           74.517         .36           74.517         .36           74.527         .36           74.527         .43           74.527         .43           74.527         .43           74.527         .43           74.527         .41           74.527         .41           74.527         .41           74.527         .41           74.527         .41           74.537         .41           74.537         .41           74.537         .41           74.537         .41           74.538         .51           74.539         .54           74.537         .41           74.538         .54           74.539         .54           74.530         .54	744551 .35 744555 .56 744555 .56 744575 .67 734575 .67 744575 .67 744576 .199 744576 .199 74456 .56 744592 .1.23 744592 .1.23 744592 .1.23 744592 .1.23 744592 .53 7445113 .53 7445116 .53	746.5195         .62           746.5185         .92           746.5185         .52           746.5185         .52           746.5185         .52           746.5155         .52           746.5155         .52           746.5155         .57           746.5155         .127           746.5155         .127           746.5156         .127           746.5156         .127           746.5156         .127           746.5156         .127           746.5156         .127           746.5156         .127           746.5157         .59           746.5156         .127           746.5156         .127           746.5156         .127           746.5157         .128           746.5156         .127           746.5157         .128           746.5156         .127           746.5156         .126           746.5156         .127           746.5157         .126           746.5157         .126           746.5157         .126           74.5157         .126           74.5157 <t< th=""><th>742,5197         2,70           742,5272         8,61           742,5273         8,74           742,5275         8,74           742,5275         8,74           742,5275         8,74           742,5275         8,74           742,5275         8,74           742,5755         1,74           742,5765         1,99           742,5765         1,99           742,5765         1,99           742,5565         1,99           742,5565         1,99           742,5565         1,99           742,5565         1,99           742,5565         1,99           742,5565         1,99           742,5565         1,99           742,5565         1,99           742,5565         1,99           742,5565         1,99           742,5565         1,99           742,5565         1,99           742,5565         1,99           742,5565         1,99</th><th>CVG201         1, 49           C1220         2, 11           C1220         2, 54           C1220         4, 55           SC1400         4, 55           SC1500         1, 37           ST         -, 53           ST         -, 60           D1371         -, 60           D1372         1, 40           D474200         -, 20           H074000         -, 20</th><th>H0T (L)14         1,28           H0T 4015         1,24           H0T 4016         5,29           H0T 4017         1,24           H0T 4018         1,28           H0T 4019         1,28           H0T 4019         1,28           H0T 4019         1,28           H0T 4029         1,29           H0T 4022         1,29           H0T 4027         1,28           H0T 4027         1,29           H0T 4027         1,20           H0T 4020         1,20</th><th>HET (JAC)3         1,24           HET (JAC)3         1,24           HET (JAC)3         1,24           HET (JAC)3         1,24           HET (JAC)3         500           HET (JAC)3         1,24           HET (JAC)3         1,32           HET (JAC)3</th><th>HT 4082</th></t<>	742,5197         2,70           742,5272         8,61           742,5273         8,74           742,5275         8,74           742,5275         8,74           742,5275         8,74           742,5275         8,74           742,5275         8,74           742,5755         1,74           742,5765         1,99           742,5765         1,99           742,5765         1,99           742,5565         1,99           742,5565         1,99           742,5565         1,99           742,5565         1,99           742,5565         1,99           742,5565         1,99           742,5565         1,99           742,5565         1,99           742,5565         1,99           742,5565         1,99           742,5565         1,99           742,5565         1,99           742,5565         1,99           742,5565         1,99	CVG201         1, 49           C1220         2, 11           C1220         2, 54           C1220         4, 55           SC1400         4, 55           SC1500         1, 37           ST         -, 53           ST         -, 60           D1371         -, 60           D1372         1, 40           D474200         -, 20           H074000         -, 20	H0T (L)14         1,28           H0T 4015         1,24           H0T 4016         5,29           H0T 4017         1,24           H0T 4018         1,28           H0T 4019         1,28           H0T 4019         1,28           H0T 4019         1,28           H0T 4029         1,29           H0T 4022         1,29           H0T 4027         1,28           H0T 4027         1,29           H0T 4027         1,20           H0T 4020         1,20	HET (JAC)3         1,24           HET (JAC)3         1,24           HET (JAC)3         1,24           HET (JAC)3         1,24           HET (JAC)3         500           HET (JAC)3         1,24           HET (JAC)3         1,32           HET (JAC)3	HT 4082
NE555 Timers \$5.86/10	FAIRCHILD FLV117 Red Lec \$2.00/10 \$2.50/10 with mc		MINI 6A 1 \$1.00 80¢	15V D/1	TOGGLE	CB		.BV	97

PRE-PRINTED QUALITY QSL CDS	Successor	to QUALITY QSL 34 Devonshire Drive, Noble Park, Victoria
only		S Please rushhundred cards
\$4.90 per 100 plus 45 pp	12 W T 1 2	O Design No
<ul> <li>Printed in 2 cols on front depicting your State</li> <li>Info printed on rear in 3rd colour</li> <li>Printed on QUALITY "Kromekote" stock</li> </ul>	Succession	State of
	Design No101 LOCATION	at \$4.90 per 100 plus 45 pp
TRADE ENQUIRIES WELCOME		I enclose\$
<b>OUALITY</b> 34 Devonshire Drive		NAME
Noble Park, Vic 3174	AN CALSON DO YNW	ADDRESS
<b>YSL</b> 798-5008 - 878 9276	Design No102	Post code

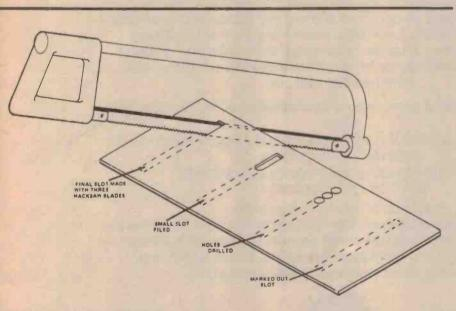
# **Ideas for experimenters**



# ADSR ENVELOPE SHAPER

When a negative going trigger pulse is applied to the input, IC2(c) disconnects the 'release' pot, the bistable is set and the 'attack' pot connected to C1. C1 charges up to the threshold voltage of IC1(c) where the bistable is reset. IC2(b) causes C1 to discharge to the level set on the 'sustain level' pot. If S1 is in position '1', when the trigger pulse goes high again IC2(c) causes C1 to discharge via the 'release' pot.

During the time IC1(a) is high C2 is charged up forcing the output of IC1(d) low. Once IC1(a) has gone low C2 begins to discharge and after a while IC1(d)'s output will go high sustain is controlled by the monostable thus formed. It is retriggerable so that should a second trigger arrive before the cycle has completed the cycle will restart. The 741 buffers the output.



## EASY SLIDER FITTING

After making out the slots in their respective positions, three or four holes are drilled close to each other at one end of the slot. These holes are then joined up by initially using a needle file followed by a flat ward file. The resultant slot should be large enough to accommodate three hacksaw blades side by side as shown on the sketch.

These blades are fixed in a standard hacksaw frame or can be hand held. Using this arrangement, the required width of the slider control slot can be easily cut for any given length, and finishing off with a file.

**ELECTRONICS TODAY INTERNATIONAL - SEPTEMBER 1977** 



AWA Thorn Valve TV Tuners \$5.00 ea. **EHT Stick Rectifiers** EHTStickneutrities75c ea.13KV,18KV,20KV75c ea.Plessey8"10W8Ω or15Ω4"8Ω\$1.50 ea.Many other types in

stock 12V DC5  $\Omega$  Solenoids \$2.00 ea.

12V AC Min. Relays 5 Amp. \$1.50 ea. Slide Pots. 20K to 3meg. Singles 35c ea.

Dual 60c ea. Resistors. Most values ¼ to 1 Watt. 3c ea.

Carbon Pots, Most values 30c ea. Duals 60c ea.

Skeleton Preset Pots 100\$2 to 3 meg. 8c ea. Green Caps .001 to .022uF 5c ea. .033 to .22uF 10c ea. .47 to .68uF 15c ea

Polystyrene Capacitors. Many Types 5c ea.

Disc Ceramics. Large Range. 5c ea.

Polyester Capacitors. Large Range. Up to 1.5uF 250V 10c to 25c ea.

New Desk Telephones - Grey, \$15.00 ea. Polyester Capacitors 6.8uF and 3.3uF 60c ea. 2.2uF 40c ea. Tantalum Capacitors. Good range 15c ea.

BC. 107 Transistors 10c ea.

OA636 600V 2A Fast Recovery Silicon Diodes - TV Type 25c ea.

Dual 100  $\Omega$  3W Wire Wound Pots. \$1.25 ea.

S.C.R. BT100A 300V 2AMP 60c ea.

Triacs. 2AMP 400V 60c ea.

2M3055, 90c ea. AD149, \$1.00 ea. AY8110, 80c ea. 0C912, \$1.00 ea. AY8139 and 9139, 45c ea. IN914 diodes 10c ea. 5 amp AC panel meters \$3.50 ea. 2500 uF 35V P/T electrolytics, 60c ea. 2200 uF 25V P/T electrolytics, 40c ea. Aluminium and plastic instrument boxes and ARLEC multimetres NOW IN STOCK.

Spkrs MAGNAVOX 5"x3" 8ohm \$1.50 ea.

Belt drive T/T kits 240V AC motor with speed change. 12" cast alloy platter, rubber mat, bearing, spindle and belt, \$25.00 ea. CTS 10" woofers Mod10W14P 8 ohm

50W continuous power, 30-200Hz. Air suspension foam cone surround, 15oz ALNICO V magnet. \$19.50 ea.

Silicon bridge rectifiers 400V, 1.5A, 85c ea.

Balance metres 35Mm x 15Mm, \$2.00 ea. A&R 240V ac primary, 115V secondary at 95Vamps, \$7.50 ea.

Phone enquiries and personal shopping only.

Also in stock – large range of electro-lytic capacitors – wire wound resistors switches - panel meters - transistors diodes - plugs - sockets edge connectors - vero board - transformers chokes. We could go on and on, so call in and browse around and check our

low, low prices.

# So you thought New Zealand was just one big green farm?



# Well, the wind of change is blowing down on the Farm

New Zealand electrical and electronic manufacturers export sophisticated systems, components and nuclear equipment world-wide. New Zealand-made equipment is automating the meat and dairy industries, biomedical engineering projects and miniaturising control equipment for a wide variety of uses from automatic petrol pumps to traffic control systems.

See New Zealand's up to the minute developments at the New Zealand stand

ELECTRICAL ELECTRONIC ENGINEERING MEASUREMENT AND CONTROL EXHIBITION ROYAL AGRICULTURAL SHOWGROUND, SYDNEY, 18 TO 21 OCTOBER, 1977

Products on display will include: Computer inter-face equipment, Communication systems, Calorifiers, Sound equipment, Packaged diesel generating sets and controls, Transformers, Fans, ventilators, extractors, Electrical ducting. These and many more specialised items at the

E.E.E.M.C. EXHIBITION

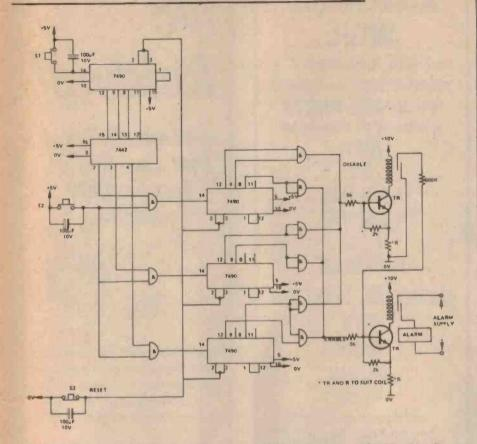


ROYAL AGRICULTURAL SHOWGROUND

# SYDNEY, 18 TO 21 OCTOBER, 1977

For further information and details contact New Zealand Trade Commissioners at Sydney, Melbourne, Brisbane, Canberra, Perth.

# **Ideas for experimenters**



# COMBINATION LOCK

The circuit and switching system is simplified by the use of a multiplex system. S1 inputs pulses to the decade counter 7490. The resulting BCD is decoded by the 7442. It is the decimal output of this which carries out the multiplexing via the AND-gates.

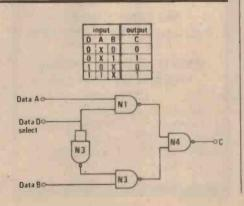
S2 inputs pulses which are transferred to the other 7490 decade counters by the AND-gate multiplex system. The BCD output from the 7490's is taken to the AND-gates whose outputs control the Alarm 'Disable' and 'Enable' switch system.

The 'Disable' function effectively prevents TR2 from being biased on

# THE 7400 A TWO-WAY DATA SELECTOR!

When the "DATA SELECT" terminal is at logical 'O', the output of N1 is held high, whilst information presented on the "DATA B" terminal is transferred to the output of the circuit. Similarly, when the "DATA SELECT" terminal is at logical "1", the output of N3 is held high, whilst "DATA A" is transferred to the output. In a parallel data system one 7400 would be used for each bit. and hence prevents the 'Enable' Reed relay from working.

This circuit has several advantages over conventional electronic combination locks as only two switches need be installed on the object to be guarded, regardless of the number of figures in the combination. The value of the example combination is 314. The alarm is triggered if any of these digits is exceeded in value. While the circuit is capable of directly driving an actuator it is recommended that it is only used to disable an alarm system conventional locks doing the actual locking. (To operate the example the switch sequence would be: S1, S2, S2, S2, S1, S2, S1, S2, S2, S2, S2, )



# AVAILABLE FROM ELECTRONICS TODAY INTERNATIONAL



#### ELECTRONICS IT'S EASY VOLS 1/2/3/

Volumes 1 & 2 are now reprinted as a revised second edition.

Volume 1 takes the reader from basic electronics to operational amplifiers. Volume 2 covers power supplies, waveforms, filters, logic systems etc. Volume 3 includes digital displays and systems, instrumentation and power control.

\$3.00 per volume – from most newsagents or \$3.40 per volume (incl post and packing) direct from ETI. Send orders to:- Electronics Today International, 15 Boundary Street, Rushcutters Bay, NSW 2011.




Send orders to:- Electronics Today International, 15 Boundary Street, Rushcutters Bay, NSW 2011.



# For diodes you can depend on

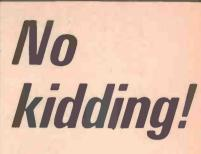
Germanium small signal Silicon small signal Zener voltage regulator Power rectifiers SCRS AND TRIACS Photodiodes



153 0190

PHILIPS

**AUSTRALIA** WIDE **FAST DELIVERY** monochrome --- colour **TV SPARE PARTS** A single source of supply for AWA GE GENERAL HEALING HMV **KRIESLER** NATIONAL PHILIPS PYF RANK THORN TYNF and European brands PC-BOARD SERVICE **TV-TUNER SERVICE REPAIR OR EXCHANGE** Antenna equipment, (300 ohm and 75 ohm), electronic components, resistors, capacitors, speakers, transformers, I.C., transistors, diodes, lubricants, CRC-TF, replacement styli and cartridge supply. FROM SELECTRO PARTS Pty. Ltd. **482 Hume Highway** P.O. Box 118, Yagoona, NSW, 2199 Rail to Yagoona Station. Phone (02) 708-3639 (24 hours) WE HAVE NOW BEEN APPOINTED DISTRIBUTORS FOR PLESSEY-FOSTER SPEAKERS. FULL RANGE IN STOCK



a semiconductor that can SNIFF combustible gases





THE FIGARO TGS gas sensors 812 and 813 are general purpose gas sensitive semiconductors whose conductivity varies with gas concentration. 812 is particularly suited to CO detection

813 is ideal for methane and natural gas detection.

Applications include:

Gas leak alarm for Town Gas, LPG, natural gas, car exhaust, etc.

Automatic ventilation

Carbon monoxide detector

Fire alarm

- Alcohol detector
- Air pollution monitor

Single unit price is \$9.78 (or \$8.50 + 15% sales tax)

Characteristics and suggested circuits supplied with each order or available separately on request.

Also available TEST BOX FOR CALIBRATION Complete with Electric Fan and Gas Injection Syringe.

> Price \$ 34.50 or \$ 30 PLUS 15% SALES TAX

# DIGITRON ENGINEERING

16 COVENEY ST, BEXLEY. P.O. Box 177, Bexley, 2207. Phone (02) 50-4361

**ELECTRONICS TODAY INTERNATIONAL - SEPTEMBER 1977** 

# ARREST A KILLER!

# Introducing the Home Blood Pressure Monitoring Kit!

Unitrex can help protect you and your family against one of the most dreaded human killers in the world. Heart disease and other illnesses associated with abnormal blood pressure. This simple but scientific blood pressure monitoring kit has been widely acclaimed in the U.S.

It includes professional blood pressure unit, nurse's stethoscope, Australian Heart Association booklet on "Blood Pressure", a complete instruction book and a three months supply of blood pressure recording forms.

This kit is not a replacement for regular medical check-ups. Just think of it as an extra precaution for peace of mind.

	\$29.9
0	Plus postage and handling

Please note – this offer is open to readers in Australia only. Do please allow at least three to four weeks for delivery.

Please send blood pressure monitoring kits to:-
Name
Address
Post Code
I enclose my cheque/postal note – payable to ETI – to the value of \$29.95 per unit plus \$4.95 postage and packing. Send to Unitrex Offer, Electronics Today International, 15-19 Boundary Street, Rushcutters Bay, NSW 2011.

Unitrex A Caldor Company





# HOW TO ORDER

ETI Circuits No 1, the Electronics It's Easy series, and Top Projects Vol 3 are available now from most newsagents or directly from ETI. Project Electronics will be available from newsagents and ourselves from May 9th onwards (approximately).

The Transducer and the Synthesizer books are available only from us and a number of kitset suppliers, they are not sold via newsagents.

Send orders to Electronics Today International 15 Boundary St, Rushcutters Bay

NSW 2011


#### ELECTRONICS IT'S EASY Vol 1/2/3.

Volumes 1 & 2 now reprinted as a second edition!

Vol 1. The first 12 parts of this very successful series produced as a 100 page book. This volume takes the reader from an Introduction to electronics through to operational amplifiers. Vol 2. The 'middle-third' of the series introduces the reader to more sophisticated techniques, and includes

power supplies, waveforms, filters and logic systems. Vol 3. The final volume covers digital displays and systems, computers, transmission systems. instrumentation and the control of power.

\$3.00 per volume plus 40 cents per volume post and packing (60 cents post and packing total if two or three volumes ordered at the same time.)



# ETI CIRCUITS NO 1

Just published! Available from your newsagent or directly from us. This is a new concept in specials. ETI Circuits No 1 contains over 200 circuits largely based on the Tech Tips and data sheet sections of ETI. Great care has been taken to index each circuit carefully to enable the reader rapidly to locate the item sought. This publication is likely to be regarded as a 'bible' by the experimenter for not only does it contain complete circuits but also Ideas and circuit sub-assemblies. \$2.50 plus 40 cents postage and packing.

#### Transducers in measurement and control

	CONTENTS
Chipter	8 Contaill Park print Harvedraphyseness or Spranne
	2 Industrial and Surveying Spage Longits Transformer
	3 Automatics Augo Basephiliters
	4 Till and bigamon
	1 Many Distinguistics and Ministers and Chapters' Publicary
	D Batany & Technique-of Estimation Blancounter
	2 Manuferences and Across Reports Mitchists of Dimensional Temperature
	· Management
	4 Para Pasadaren
	10 Fallers, Weight and Bandont
	11 Publishing Streeting 1
	+1 Pullature University
	11 Manuscher Drivetten, Innovemen Sylveneous
a construction of the local division of the	the second s
1.1.	the second s

#### TRANSDUCERS IN MEASUREMENT AND CONTROL

This book is an unusual reprint from the pages of ETI. It is a compllation of a series of articles completed about two years ago — which was so highly thought of by the University of New England that they republished the series splendidly for use as a standard textbook. Written by Peter Sydenham M.E., Ph.D., F. Inst. M.C., F.I.I.C.A., this publication covers practically every type

of transducer and measuring technique and deals with equipment and methods not covered in any other book. Enquiries from educational authorities, universities and colleges

for bulk ordering are welcomed.

\$4.50 plus 50 cents postage and packing. Available only from Electronics Today International directly.



# TOP PROJECTS Vol 3

Available from newsagents or directly from Electronics Today International. Published in October 1976. Contains FM Tuner, 25 Watt Amplifier, Active Crossover, Crossover Amplifier, Booster Amplifier, 50 Watt Power Module, 400 Speaker System, Audio Noise Generator, Crosshatch/Dot Generator, ETI Utiliboard, Linear IC Tester, Dual Beam Adaptor, Impedance Meter, Tone Burst Generator, Digital Display, Digital Voltmeter,

Frequency Counter, Logic Probe, Logic Pulser, Switching Regulator Supply, Nickel Cadmium Battery Charger, Radar Intruder Alarm, Intruder Alarm, Colour Organ, Car Alarm, Transistor Connections. \$2.50 plus 40 cents postage and packing.

International 3600 and 4600 Synthesizers

MAT & MODERN MAGAZINES publication

#### INTERNATIONAL 3600 AND 4600 SYNTHESIZERS

A totally revised and updated reprint of ETI's phenomenally successful music synthesizer book.

This book has been beautifully printed on heavy art paper and has a sturdy cover varnished for protection. Available only from ETI and some kit set suppliers \$12.50 including postage and packing.

We regret that due to heavy demand, Top Projects Vols 1 and 2 are no longer available.

# INTERNATIONAL ELECTRONICS UNLIMITED

	N	<b>FE</b>	$\mathbf{R}$	NA	T	IONAL ELE	<u>CTRONICS U</u>	NLIMITED
10% 0	DFF	WITH	1 \$25	ORDI			MEMORIES SPECI	
	_			OORE			1101 S.69 LINEAR	
				TO TOTAL		A new a	1103 .69 301 mDIP 1702A 5.95 723	10
				NCLUDED		A DOLLAR	733 10-5	FND 359
TTL						1	740200 2.25 380-8 mDIP	1.09 DISCRETE LEDs
7400 7401	.13	7451 7453	.17	74153	.89 1.20	11-2-2	745200         3.25         565           82S23         2.75         739	1.49 MVIOB 6/\$1.00
7402 7403	.15	7454 7460	.17	74155	.97	and the second se	02020 2.10 139 75491 mDIP	.59 MV50 16/\$1.00
7404	.16	7464	.35	74157	.99 1,79	6 Digit Clock Kit	75150 7410 Triple 3 input NAND gate .12	.99 MINI RED
7406	,20	7470	.30		1.23	MM5314 with 6 NS71 .27" displays 2 P.C.	7438 Quad 2 input NAND buffer (o.c.) .17	RL 209 12/\$1.00
7407 7408	.28	7473	.35	74162	.97 1.39	boards — Display board may be remote. Internal or wall transformer can be used.	7453 Exp. AND-OR-INVERT gate .14 7474 Dual D flip-flop .19	2708 \$16.95
7409 7410	.19	7474 7475	.49	74164	1.09	50-60 Hz, 12-24 hour. Includes all necessary transistors, resistors, capacitors, diodes, 3	7493 4 Bit binary counter .35 74121 One shot 29	2708 \$16.95
7411 7413	.25	7476 7483	.30	74165 74166	.99 1.25	switches and complete assembly instruc-	74153 Dual four-input multiplexer .69	
7414 7416	.65	7485 7486	.88		2.10	tions.	CENTRAL PROCESSING UNIT	UART AY51013A \$6.95
7417 7420	.35	7489 7490	2.25	74174	1.23	ске-з \$14.95	8008 \$16.95	SP-425-09 9 digit .25" neon direct
7422 7423	.30	7491	.75	74176	.89	MM 5330	8080A \$19.95	Interface with MOS/LSI.
7425	.27	7493	.48	74180	.90 2.45	4% DIGIT DVM LOGIC \$6.95		180 VDC. 7 seg. 1.79 MEMORIES
7427	.29	7495	.79	74182	.79 1.90	LH 0070	CALCULATOR 9 MAN 3 M DISPLAY ON PC BOARD	1101 256 bit RAM MOS 16 pin \$ .19
7430 7432	.20	74100	.79	74185	2.20	BCD BUFFERED REF. \$6.95	DISPLAT	1103 1024 bit RAM MOS Dynamic 18 pin
7437 7438	.25	74105	.44	74190	5.75	MM 5616 \$1.25	99 :	Elect. Programmable, UV Erasable 24 pm 9 95 2102 1024 (sit Ram Static 16 pin 1,39
7440 7441	.15	74121 74122	. 38 . 38	74192	1.25	QUAD BI-LATERAL SWITCH	KEYBOARD	5203 2048 bit PROM-STATIC Elect. Programmable, UV Ecasable 24 pin 9,95
7442 7443	.59 .73	74123 74125	.65 .54	74193 74194	.05 1.25	IC SOCKETS	The second se	5261 1024 bit RAM MOS Dynamic 16 pm 99 5262 1024 bit RAM MOS Dynamic 22 pin 1.29
7444 7445	.73 .73	74126 74132	.58 .89	74195 74916	.74 1.25	Solder Tall - low profile Bpin 5,17 24 pin .42	2 SLIDE SW \$1 40	MM5369 Divider mDIP \$2.35 Crystal 3.58 MHZ color TV \$1.50
7446 7447	.81	74141 74145	1.04	74197 74198	.73 1.73	14 pin .20 28 pln .59 16 pin .22 40 pln .69	3 1 31	Crystal 3.58 MHZ color TV \$1.50
7448	.79	74150	.97	74199	1.69	18 pin29	MINIATURE SOLID STATE	Contraction of the
LOWPO	-					SPECIAL DEVICES 372 AF-IF Strip Detector DIP 293	ELECTRONIC BUZZER	A CALLER AND
741.00	.29	74L51	.29	74190	1,40	546 AM Radio Receiver Subsystem DIP .75 1310 FM Stereo Demodulator DIP 2.90	25 mm	Brezent Children
74L02 74L03	.29 .23	74L55 74L71	.29	74L91 74L93	1,20	1495 Balanced Modulator-Demodulator .99 1800 Stereo multipleser DIP 2.48		
74L04 74L06	.29 .29	74L72 74L73	.45	74L95 74L98	1.50	ULN2200 FM Gain Block 34db (typ) mDIP 1.10 ULN2209 FM Gain Block 48db (typ) mDIP 1.35	14.5 mm	- Bartonia
74L10 74L20	.29	74L74 74L78	.56 .75	74L164 74L165	2.25	2513 Character Generator 641815 DIP-24 10.20 3066 Transistor Array DIP-14 .73	AL AT	4 Digit Clock Kit MM5312 and 4 N571 .27" displays 12-24
74L30 74L42	.29	74L85 74L86	1.09				2.2 mm MR. 275 mm	hours, 50-60 Hz. One P.C. board accom- modates clock, displays, and all necessary
LOWP					1.1	LINEAR CIRCUITS 300 \$ .71 373 2.42 .723 .62	her.	transistors, resistors, capacitors, diodes, 2 switches, complete instructions and sche-
74E500 74E502	.36	74L532 74L540	.38 .45	741 595 741 5107	. 59	301 .29 376 .68 733 .89 102 .53 180 1.30 739 0.07	LONG LIFE — HIGH RELIABILITY LOW CURRENT DRAIN	matics for assembly. CK4-2 \$10.95
74L504 74L508	.36 .38	74L542 74L574	.59	74L5164 74L5193		304 80 380-8 1.25 741 .32 305 .71 381 1.75 747 .71	NO MOVING CONTACTS	CARBON FILM RESISTORS +5%
74L510 74L520	. 36 . 36	74L590 74L593	1.30	7465197	2. 20	307 .26 382 1.75 748 .35 108 .89 531 2.95 1458 .62	78 dB min AT 1 FT 450 Hz EA EB-106 6V 15mA 4-9 VDC \$1.99	ALL STANDARD VALUES
HIGHS	PEED					10916 1.35 540 2.95 1800 2.48 310 1.07 550 .79 3900 .49	EB-112 12V 15mA 8-20 VDC 1.99	% OR ½ WATT
74H00 74H01	.25	74H22 74H30	.25	741461 741462	.25	311 .95 555 .45 7524 .71 319 1.33 556A 1.39 7525 .90	CLOCK CHIPS	QTY. PRICE PRICE (each) (Minimum 10
741404	.25	74H40 74H50	.25	74H74 74H101	.39 .50	1208 1,39 560 3,39 8038 4,25 1208 1,39 562 3,39 8864 2,25	MM5314 6 digit multiplexed 12-24 Hr, 50-60 Hz 24 pin 4.45	per value}
Z4H10 74H11	.25	74H52	.25	74Ht 102 74Ht 103	.58	3/2 1.70 565 1.18° 75150 1.75 324 1.52 566 1.95 75451 .35	MM5316 4 digit, 12-24 Hr, 50-60 Hz, alarm 4.95	0-10 \$.10 ea 10-100 \$.10 ea \$.05 ea
741420	.25	74H55 74H60	.25	74H106 74H108	.72	339 1.58 567 1.95 75452 .35 3408 1.69 709 .26 75453 .35	5375AA 4-6 digit, 12 hour, 60 Hz snooze alarm	100-1000 \$.04.ea
1.1	64.0					3401 1.49 710 .35 75491 .71 372 2.93 711 .26 75492 .80	brightness control capability, alarm tone output 24 pin 4.95	Incluse rented of othe
CM05 4000A	. 26	40 18A	1.39	4066 A	.89		CT7001 6 digit, 12-24 Hr, 50-60 Hz, alarm, timer and date circuits - 28 pin 6.95	ALL STANDARD VALUES ± 1% ¼ WATT
4001A 4002A	.25	4020A 4021A	1.72	4068A 4069A	.44	DISCRETE LED'S	SHIFT REGISTERS EACH	QTY. PRICE PRICE
4006A 4007A	1.35	4022A 4023A	.94	4071A 4072A	.26	ME4 INFRARED CLEAR DOME .20	2502 1024 bit MULT DYN 16 pin \$2.95	Teach) (Minimum 10 per value)
4008 A 4009 A	1.52	4024A 4025A	.89	407 3A 407 5A	.39	MV10B CLEAR DOME 170" .25	2504 1024 bit MULT DYN 8 pin 2.95 2511 Tri-State Dual 50-100-200 bit	0-10 \$.20 ea
4010A	.54	40 27 A	.59	4078A	. 39	MV50 CLEAR - AXIAL .09" .13 MV50 RED - AXIAL .09" .13		10-100 " \$.15 ea
4011A 4012A	.29	4028A	.98		.35	NSL100 RED .19" .12	2519 Hex 40-blt STATIC 16 pin 2.95	100-1000 " \$.10 ea
4013A 4014A	.45	4035A 4040A	1.27 1.39		1.56 L10	RL209 RED DIFF. SUBMINIATURE -12" .1	2527 Dual 250 bit STATIC 8 pin 2.95	TANTALUM CAPACITORS Solid dipped +20%
4015A 4016A	1.27	4042A 4049A	1:47			RLT-T1-03 WHITE DIFF. SUBMINIATURE NO FLANGE .124" .1	5013 1024 bit accum. Dynamic 8 pin 1.75	.1 mfd 35V \$ .25 10 mfd 16V \$ .40 .33 mfd 35V .25 10 mfd 25V .45
4017A	1.01	40 50 A	.59			RLC-200 RED DIFF. CURRENT REG. 190" CONST. BRIGHTNESS 4.5-12.5V .2		1 mid 35V .25 15 mid 10V .40 2.2 mid 20V .25 15 mid 20V .45
74C 00 74C 02	. 19	74C74 74C76	1.04	74C 163	2.49 2.66	RLC-201 RED DIFF. CURRENT REC. CONST. BRIGHTNESS 4.5-, 190" .2	MCD2 Opto isolator diode \$1 19	2.2 mid 35V .30 22 mid 16V .45 3.3 mid 35V .30 33 mid 10V .40
74C 04 74C 08	.44	74C 107 74C 151	1.13 2.62		2.66	RL-4403 RED DIFF. FULL FLOOD .190" .1	Date sheets on request. Add 30r each	4.7 mid 16V .30 47 mid 6V .40
74C 10 74C 20	.35	74C154 74C157	3.15	74C 195	2.26	GREEN SPO1 .190" .1 CLEAR POINT .190" .1	if item is priced below \$1.00 each.	6.8 mld 6V .30 56 mld 6V .45 6.8 mld 50V .40 150 mld 15V .50
74C42 74C73	1.61	74C 160 74C 161	2.48	80( 97	.96		FREE CATALOG AVAI	LABLE ON REQUEST
-	100	Director 1	8.47			LED S EA.	Satisfaction guaranteed. Shipment will	be made within 3 days from receipt of
CALCUL CT5002	12 digit,	4 function	on line	d decimal	1.9	DL10A RED CA .27" LHD \$1.8 DL 707 RED CA .30" RHD 1.4	Prices are in Australian S. Payment	may be made with personal check,
CT 5005	12 digit	4 functi	on plus	memory, f		DL 507 RED CA .50" RHD 1.4	international money order (include	receipt), charge card (include no. &
MM5725	8 digit,	4 functio		ing decima	6	DL 702 RED CC .30" LHD 1.3		
MM5736				attery	1.9	DL 500 RED CC .50" RHD 1.4	Add \$1.00 service charge for orders le	
MM 5738	I digit,	on — 18 5 functio	n plus	memory an	2.9 d	MANS GREEN CA .27" LHD "1.3 MANB YELLOW CA .27" LHD 1.3		ECTRONICS UNLIMITED
Section 199	operati	on 24	pin	al, 9V batte	3.9	MANB2 YELLOW CA 3" LHD 1.8	P.O. BOX 3036	MONTEREY, CA. 93940 USA
MM5739	9 digit, operati	4 functio on — 22	n, 9V b pin	attery	3.9	MAN66 RED CA .6" LHD 2.1 DL 747 RED CA .6" LHD 2.3		408) 659-3171 able on goods imported.
	-	-	-				Cart may be paye	

# electronics today SERVICES ADVERTISERS INDEX

Arnold Quick Charles O'Leary

Collyn Rivers

**Jim Hattersley** 

Maree Stanley

John Oxenford

37 Fullarton Rd, Kent

Nebula Electronics

Town 5067. Tel: 42-4858. Aubrey Barker, 38 Mounts Bay Rd, Perth. Tel: 22-3184. H.W. Lincolne Advance Publicity, 281 Elizabeth St, Nth Hobart 7000. Genzo Uchida, Bancho Media Service, 15 Sanyeicho, Shintuku-Ku, Tokyo 160. Electronics Today International, 25-27 Oxford St, London W1R2NT. Tel: 01 434-1781/2.

Louis A Challis & Assoc.

Bob Izzard

## **READERS' LETTERS**

No charge for replies but a foolscap-size stamped addressed envelope must be enclosed. **Project queries can only be answered if related to item as published.** We cannot assist if project is modified nor if components are otherwise than specified. We regret we cannot answer readers' enquiries by telephone.

## SUBSCRIPTIONS AND BACK ISSUES

ETI subscriptions cost \$17.00 per year (inc. postage) within Australia. Cost elsewhere is \$17.65 (inc. postage -- surface mail). Airmail rates on application.

Back issues cost \$1.25 (Sept onwards) each plus post & packing.

We can supply only the following issues.

1975: April, Nov., Dec.

1976: May, Nov., Dec.

1977: All issues except March and Jan.

Photostats are available of any article ever published in ETI. We charge a flat \$1.00 regardless of page quantity from any one issue of ETI. Thus if the article is in three issues the cost is \$3.00. Send orders to address below. Binders \$4.50 plus 80c post NSW, \$1.70 other states.

COPYRIGHT

The contents of Electronics Today International and associated publications is fully protected by the Commonwealth Copyright Act (1968).

Copyright extends to all written material, photographs, drawings, circuit diagrams and printed circuit boards. Although any form of reproduction is a breach of copyright, we are not concerned about individuals constructing projects for their own private use, nor by pop groups (for example) constructing one or more items for use in connection with their performances.

Commercial organisations should note that no project or part project described in Electronics Today International or associated publications may be offered for sale, or sold, in substantially or fully assembled form, unless a licence has been specifically obtained so to do from the publishers, Modern Magazines (Holdings) Ltd or from the copyright holders.

## LIABILITY

Whilst every effort has been made to ensure that all constructional projects referred to in this edition will operate as indicated efficiently and properly and that all necessary components to manufacture the same will be available, no responsibility whatsoever is accepted in respect of the failure for any reason at all of the project to operate effectively or at all whether due to any fault in design or otherwise and no responsibility is accepted for the failure to obtain any component parts in respect of any such project. Further no responsibility is accepted in respect of any injury or damage caused by any fault in the design of any such project as aforesaid.

## A MODERN MAGAZINES PUBLICATION

Managing Director: Secretary: Publisher:

## PRODUCTION

Art Director: Artist: Production Manager: Subscriptions & Circulation: Project Design: Acoustical Consultants:

#### ADVERTISING

Sydney:	Bob Taylor (Manager), Geoff Petschler (NSW Manager), 15	Perth:
	Boundary St, Rushcutters Bay 2011. Tel: 33-4282.	Hobart:
Melbourne:	Tom Bray (Manager), Poppe Davis, Suite 24, 553 St. Kilda Rd, Melbourne.	Tokyo:
Brisbane:	Tel: 51-9836. David Wood, 11-14 Buchanan St, West End	London:
Adelaide:	Brisbane. Tel: 44-3485. Ad Media Group of SA	

Electronics Today International is published by Modern Magazines (Holdings Ltd, 15 Boundary St, Rushcutters Bay NSW 2011. It is printed (in 1977) by Wilke & Co, Browns Rd, Clayton, Victoria and distributed by Australian Consolidated Press.

#### ADVERTISERS' INDEX

Automation Statham	
Applied Technology	
A& B Sonar 6	5
Acme Engineering	0
AWA	7
Audi Engineers	U
Auditec	
Bay City	
Bright Star 11	7
Bright Star	9
BSR1	4
Cobra	6
Ron Chapman	
Chan Merch	3
Convoy	0
Cashmore	
Digitron	6
Dindy	
Diggerman	4
Davred	
Danish HiFi	
Delsound	
Dick Smith	3
Emona	
Eyeball Centre	
Electronic Concepts	9
Elmeasco	7
Expo	1
EEE	9
Edge Electrix	
Elect. Agencies	6
Elektromart	
Electromart	
Emona1	2
Electrocraft	
Ferguson	
Futurtronics	
Freedman	0
Fairchild	8
Fairchild	8
Fairchild	8
Fairchild 55,10 Farrell Keyboards 4 General Electric Service 4 Hagemeyer IFC IBC Harman 2	8 3 6 C 8
Fairchlid	836C82
Fairchlid	836C82
Fairchild       .55,10         Farrell Keyboards       .4         General Electric Service       .4         Hagemeyer       .1FC IB0         Harman       .2         Haco       .2         Intern. Elect. Unlimited       .12         Instant Component Service       .114-11	836C8275
Fairchlid       .55,10         Farrell Keyboards.       .4         General Electric Service       .4         Hagemeyer       .1FC IBC         Harman       .2         Intern. Elect. Unlimited       .12         Instant Component Service       .114-11         Rod Irving       .10	836082753
Fairchild       .55,10         Farrell Keyboards.       .4         General Electric Service       .4         Hagemeyer       .IFC IB         Harco       .2         Intern. Elect. Unlimited       .12         Instant Component Service       .114-11         Rod Irving       .10	8360827532
Fairchlid       .55,10         Farrell Keyboards.       .4         General Electric Service       .4         Hagemeyer       .1FC IBC         Harman       .2         Intern. Elect. Unlimited       .12         Instant Component Service       .114-11         Rod Irving       .10	836C8275328
Fairchlid       .55,10         Farrell Keyboards	836C827532876
Fairchild       .55,10         Farrell Keyboards.       .4         General Electric Service       .44         Hagemeyer       .IFC IB0         Haroo       .2         Intern. Elect. Unlimited       .12         Instant Component Service       .114-11         Rod Irving       .10         Impact       .90         Intern. Corresp. School       .55         Interdyn       .50         Interdyn       .51	83608275328763
Fairchild       .55,10         Farrell Keyboards.       .4         General Electric Service       .4         Hagemeyer       .1FC IBG         Haron       .2         Instant Component Service       .114-11         Rod Inving       .10         Imark       .10         Interdyn       .55,10         Interdyn       .55         Interdyn       .55         Javcar       .16	836C82753287631
Fairchild       .55,10         Farrell Keyboards	836C827532876317
Fairchild       .55,10         Farrell Keyboards.       .4         General Electric Service       .44         Hagemeyer       .IFC IB0         Haron       .2         Intern. Elect. Unlimited       .12         Instant Component Service       .114-11         Rod Irving       .10         Impact       .9         Intern. Corresp. School       .5         Intern.       .5         Lafayette       .11         Jaycar       .6         Lafayette       .11         Leroya       .4	83608275328763175
Fairchild       .55,10         Farrell Keyboards	836082753287631751
Fairchild       .55,10         Farrell Keyboards.       .4         General Electric Service       .44         Hagemeyer       .IFC IBG         Haron       .2         Intern. Elect. Unlimited       .12         Instant Component Service       .114-11         Rod Irving       .10         Impact       .9         Intern. Corresp. School       .55         Interdyn       .51         Lafayette       .11         Leroya       .44         Mailman       .9         Mode Electronics       .9         Mode Electronics       .9         Mobile One       .11	83608275328763175178
Fairchild       .55,10         Farrell Keyboards.       .4         General Electric Service       .4         Hagemeyer       .IFC IBG         Harman       .2         Instant Component Service       .114-11         Rod Irving       .10         Imark       .10         Intern. Corresp. School       .5         Interdyn       .55         E.F. Johnson       .11         Jaycar       .6         Lafayette       .11         Leroya       .4         Mobile One       .11	836082753287631751780
Fairchild       .55,10         Farrell Keyboards	8360827532876317517804
Fairchild       .55,10         Farrell Keyboards	83608275328763175178043
Fairchild       .55,10         Farrell Keyboards	836082753287631751780430
Fairchild       .55,10         Farrell Keyboards	8360827532876317517804303
Fairchild       .55,10         Farrell Keyboards	8360827532876317517804303
Fairchild       .55,10         Farrell Keyboards	8360827532876317517804303864
Fairchild       .55, 10         Farrell Keyboards.       .4         General Electric Service       .44         Hagemeyer       .1FC IBG         Harman       .2         Intern. Elect. Unlimited       .12         Instant Component Service       .114-11         Rod Irving       .100         Imark       .101         Intern. Corresp. School       .55         Interdyn       .55         Leroya       .44         Mailman       .9         Mobile One       .11         Nzt. Consular       .25         OBC Imports       .12         Protector Alarm       .55         PhotImport       .3         PhotImport       .2         Quality QSL       .27	83608275328763175178043038642
Fairchild       .55, 10         Farrell Keyboards	836082753287631751780430386421
Fairchild       .55,10         Farrell Keyboards	8360827532876317517804303864219
Fairchild       .55,10         Farrell Keyboards.       .4         General Electric Service       .4         Hagemeyer       .IFC IBG         Harman       .2         Intern. Elect. Unlimited       .12         Instant Component Service       .114-11         Rod Irving       .10         Imark       .10         Imark       .10         Intern. Corresp. School       .5         Interdyn       .5         Lafoyette       .11         Leroya       .4         Maliman       .9         Mobile One       .11         Nebula       .56         NZ. Consular       .26         OBC Imports       .12         PhotImport       .33         Philips       .27,43,94,12         Ploneer       .27         Radio Despatch       .12         Selectroports       .12	83608275328763175178043038642196
Fairchild       .55,10         Farrell Keyboards	836082753287631751780430386421962
Fairchild       .55,10         Farrell Keyboards.       .4         General Electric Service       .4         Hagemeyer       .IFC IBG         Harman       .2         Intern. Elect. Unlimited       .12         Instant Component Service       .114-11         Rod Irving       .10         Imark       .10         Imark       .10         Intern. Corresp. School       .5         Interdyn       .5         Lafoyette       .11         Leroya       .4         Maliman       .9         Mobile One       .11         Nebula       .56         NZ. Consular       .26         OBC Imports       .12         PhotImport       .33         Philips       .27,43,94,12         Ploneer       .27         Radio Despatch       .12         Selectroports       .12	8360827532876317517804303864219620
Fairchild       .55,10         Farrell Keyboards	83608275328763175178043038642196202
Fairchild       .55,10         Farrell Keyboards.       .4         General Electric Service       .44         Hagemeyer       .IFC IBG         Harman       .2         Intern. Elect. Unlimited       .12         Instant Component Service       .114-11         Rod Irving       .100         Imark       .100         Imark       .101         Intern. Corresp. School       .55         Interdyn       .55         Lafayette       .111         Jaycar       .64         Mailman       .9         Mode Electronics       .112         Mobile One       .111         Nz. Consular       .12         Protector Alarm       .13         Protector Alarm       .3         Philips       .27,43,94,12         Paanity QSL       .2         Quality QSL       .2         Radio Despatch       .12         Selectroports       .12         Sovereign City       .12         Schaer       .12         Hotimport       .2         Sovereign City       .2         Schaer       .2         Scraar	8360827532876317517804303864219620220
Fairchild       .55,10         Farrell Keyboards.       .4         General Electric Service       .44         Hagemeyer       .IFC IBG         Harman       .2         Intern. Elect. Unlimited       .12         Instant Component Service       .114-11         Rod Irving       .100         Imark       .100         Imark       .101         Intern. Corresp. School       .55         Interdyn       .55         Lafayette       .111         Jaycar       .64         Mailman       .9         Mode Electronics       .112         Mobile One       .111         Nz. Consular       .12         Protector Alarm       .13         Protector Alarm       .3         Philips       .27,43,94,12         Paanity QSL       .2         Quality QSL       .2         Radio Despatch       .12         Selectroports       .12         Sovereign City       .12         Schaer       .12         Hotimport       .3         Philips       .27,43,94,12         Selectroports       .12         Sover	8360827532876317517804303864219620220
Fairchild       .55,10         Farrell Keyboards	836082753287631751780430386421962022071
Fairchild       .55,10         Farrell Keyboards.       .4         General Electric Service       .4         Hagemeyer       .IFC IBG         Harman       .2         Haco       .22         Intern. Elect. Unlimited       .12         Instant Component Service       .114-11         Rod Irving       .100         Imark       .100         Impact       .99         Intern. Corresp. School       .55         Interdyn       .56         Lafayette       .11         Lafayette       .11         Leroya       .4         Mailman       .9         Mode Electronics       .11         Nebula       .56         NZ. Consular       .12         Protector Alarm       .15         Protector Alarm       .15         Photimport       .3         Philips       .27,43,94,12         Photimport       .2         Selectroports       .12         Sovereign City       .12         Sovereign City       .12         Schacon Microcomputers       .12         Selectroports       .12         Scharcon M	8360827532876317517804303864219620220718
Fairchild       .55,10         Farrell Keyboards.       .4         General Electric Service       .4         Hagemeyer       .IFC IBG         Harman       .2         Intern. Elect. Unlimited       .12         Instant Component Service       .114-11         Rod Irving       .10         Imark       .10         Imark       .10         Intern. Corresp. School       .5         Interdyn       .55         Lafayette       .11         Leroya       .4         Mobile One       .111         Nebula       .56         NZ. Consular       .26         OBC Imports       .12         Protector Alarm       .56         PhotImport       .33         Philips       .27,43,94,12         Ploneer       .27         Scalar       .12         Sovereign City       .12         Scalar       .12         Scalar       .27         Scalar       .27         Scalar       .27         Scalar       .27         Scalar       .27         Scalar       .27         Sca	83608275328763175178043038642196202207186
Fairchild       .55,10         Farrell Keyboards.       .4         General Electric Service       .4         Hagemeyer       .IFC IBG         Harman       .2         Intern. Elect Unlimited       .12         Instant Component Service       .114-11         Rod Irving       .10         Imark       .10         Impact       .90         Interdyn       .55         Interdyn       .55         Lafayette       .11         Laroya       .4         Mallman       .99         Mode Electronics       .11         Mobile One       .11         NzZ. Consular       .12         OBC Imports       .12         Protector Alarm       .50         Phere de Teille       .4         Photimport       .22         Quality QSL       .22         Quality QSL       .12         Selectroports       .12         Sovereign City       .12         Scalar       .12         Scalar       .12         Scalar       .12         Scalar       .12         Scalar       .12	836082753287631751780430386421962022071864
Fairchild       .55,10         Farrell Keyboards.       .4         General Electric Service       .4         Hagemeyer       .IFC IBG         Harman       .2         Intern. Elect. Unlimited       .12         Instant Component Service       .114-11         Rod Irving       .10         Imark       .10         Imark       .10         Intern. Corresp. School       .5         Interdyn       .55         Lafayette       .11         Leroya       .4         Mobile One       .111         Nebula       .56         NZ. Consular       .26         OBC Imports       .12         Protector Alarm       .56         PhotImport       .33         Philips       .27,43,94,12         Ploneer       .27         Scalar       .12         Sovereign City       .12         Scalar       .12         Scalar       .27         Scalar       .27         Scalar       .27         Scalar       .27         Scalar       .27         Scalar       .27         Sca	836082753287631751780430386421962022071864

# WHY YOUR NEXT CASSETTE SHOULD BE A MAXELL UD

**THE SHELL** — Even the best tape can get mangled in a poorly constructed shell. That's why Maxell protects its tape with a precisely constructed shell, made of lasting heavy-duty plastic.

No fixed guide posts are used. Instead Maxell uses nylon rollers on stainless steel pins thus eliminating the major cause of skipping, jumping and unwinding.

A tough teflon (not waxed paper) slip sheet keeps the tape pack tight and flat. No more bent or nicked tape to ruin your recording.

Maxell doesn't use a welded seal, but puts the cassette together with precision screws. Result — Maxell doesn't jam.



**THE RESEARCH** — More than twenty years ago, Maxell produced their first reel of magnetic tape. At that time, Maxell made a commitment to produce and sell only the finest magnetic products their technology could create.

That commitment still stands today.


**THE TAPE** — This continuous research has lead to the development of the Maxell UD (ultra dynamic) cassette. A tape that has a coating of super-fine PX gamma ferric oxide particles with an extra smooth mirror-finish surface.

All of this adds up to high output, low noise, distortion free performance and a dynamic range equaling that of open reel tapes.

**THE LEADER** — A leader tape that has a four function purpose.

a) Non-abrasive head cleaning leader (cleans recording head for 5 secs.).

- b) 5 second cueing line (recording function starts 5 seconds after the line appears).
- c) Arrows indicating direction of tape travel.
- d) A/B side mark (indicates which side is ready for play).



Now you know why your next cassette should be a Maxell UD (ultra dynamic).

The sound expert's cassette. UD available in C60, C90 and C120. Distributed by Hagemeyer (Australasia) B.V. Branches in all States.

# The TEAC PC-10. The professional portable.

The TEAC PC-10 is the finest portable cassette machine ever created. It is actually superior to many of the most sophisticated cassette decks designed for audio use. Yet it's compact and light enough to carry with you for on-the-spot recordings anywhere.

The PC-10 uses a twomotor transport featuring a PLL motor system that keeps wow and flutter to 0.07% (WRMS) *under all operating conditions*. It has microphone attenuation, switchable Bias and EQ., a peak limiter and Dolby Noise Reduction\* And it is supplied with an AC power adapter for use indoors with standard line current.

The PC-10 is as at home in your home as it is in the field. We designed it for those who demand the finest in quality, indoors or out. There's nothing better. And we doubt that there ever will be.

TEAC

AUSTRALIAN DISTRIBUTORS Australian Musical Industries Pty Ltd., 155 Gladstone Street,

STH. MELBOURNE. Vic. 3205 Phone 699-6455

- INTERSTATE AGENTS
  - BTS SALES 55 Dickson Avenue, ARTARMON, NSW 2064 Phone 439-6966
- BTS SALES
   51 Norma Road, MYAREE W.A. 6154
   Phone 30-1255
- BTS SALES 53 Robertson Road, FORTITUDE VALLEY, QLD. 4006 Phone 52-8900
- TRUSCOTT ELECTRONICS PTY. LTD., 62 Hindmarsh Square, ADELAIDE S.A. 5000 Phone 223-3024