
JANUARY, 1960 50¢

AUDIO

...the original magazine about high fidelity!







Balanced Line

... FOR TRUE HI-FI PERFORMANCE!

All the beauty and satisfaction of tube hi-fi performance—brilliance ...quietude...power—can be yours when you design your amplifiers around the RCA "balanced" line of hi-fi tubes. Only four types—but a big PLUS FOUR that covers every high-fidelity application.

Your preamplifiers can have the low-noise and low-hum features of the RCA-7025 high-mu twin triode. For other low-level stages, you'll like the versatility of the RCA-7199, a sharp-cutoff pentode and medium-mu triode in one envelope. Compact and powerful best describes amplifiers using the miniature RCA-6973 beam-power tube—a pair in class AB₁ delivers up to 20 watts! And for that power output deluxe use the popular RCA-7027A beam-power tube—a pair in class AB₁ can deliver up to 76 watts with only 2% distortion.

Ask your RCA Field Representative about these four RCA tube types. For technical data, write RCA Commercial Engineering, Section A-91-DE, Harrison, N. J.

ANOTHER WAY RCA SERVES YOU THROUGH ELECTRONICS



EAST: 744 Broad Street Newark 2, New Jersey HUmboldt 5-3900 MIDWEST: Suite 1154 Merchandise Mart Plaza Chicago 54, 111. WH 4-2900 WEST: 6355 E. Washington Blvd. Los Angeles 22, Calif. RAymond 3-8361 JANUARY, 1960

VOL. 44, No. 1

Successor to RADIO, Est. 1917.



C. G. McProud, Editor and Publisher Henry A. Schober, Business Manager Harrie K. Richardson, Associate Editor Linda Sueskind, Assistant Editor Janet M. Durgin, Production Manager Edgar E. Newman, Circulation Director





Sanford L. Cahn, Advertising Director

6535 Wilshire Boulevard, Los Angeles 48, Calif.

Midwest Representative—
W. A. Cook and Associates
161 East Grand Ave., Chicago 11, Ill.
West Coast Representative—
James C. Galloway

CONTENTS

Audioclinic-Joseph Giovanelli	
Letters	6
Audioman of the Month	10
Audio ETC—Edward Tatnall Canby	
Editor's Review	
Universal Feedback Amplifier Circuit—Arnold J. Kander	
What's a Good Loudspeaker—L. G. Bostwick—From the Archives of Bell Telephone Laboratories	22
Another Look at Acoustic Suspension—Edgar M. Villchur	24
Audio Designer's Handbook—Prepared by Amperex Applications Engineering Laboratory—In Two Parts, Part I	
"Unclean Hands" Forfeit Patent Protection-Albert Woodruff Gray	32
Tape Guide—Improving the Signal-to-Noise Ratio—Herman Burstein—In Two Parts, Part I	
Equipment Profile—Harman-Kardon Citation II basic stereo amplifier kit	44
Record Revue—Edward Tatnall Canby	
Jazz and All That-Charles A. Robertson	
About Music—Harold Lawrence	60
New Products	64
Book Review	78
Employment	78
Industry Notes	79
Advertising Index	80
COVER PHOTO—Stereo loudspeakers in the Poughkeepsie, N. Y. home Audioman No. 4, Charles R. Doty, who is a senior Engineer with IBM. For furth description of his installation, turn to page 10.	of ter

AUDIO (title registered U. S. Pat. 0ff.) is published monthly by Radio Magazines. Inc., Henry A. Schober, President; C. G. McProud, Secretary. Executive and Editorial Offices, 204 Front St., Mineola, N. Y. Subscription rates—U. S. Possessions, Canada and Mexico, 34.00 for one year, \$7.00 for two years, all other countries, \$5.00 per year. Single copies 50e. Printed in U.S.A. at Lancaster, Pa. All rights reserved. Entire contents copyrighted 1960 by Radio Magazines, Inc. Entered as Second Class Matter February 9, 1950 at the Post Office, Lancaster, Pa. under the act of March 3, 1879.

RADIO MAGAZINES, INC., P. O. Box 629, MINEOLA, N. Y. Postmaster: Send Form 3579 to AUDIO, P. O. Box 629, Mineola, N. Y.

AUDIO • JANUARY, 1960



FOR COMPLETE SPECIFICATIONS WRITE GEPT, A-1.

CONFIDENTIAL INFORMATION

Not so long ago the mahatmas of hi fl were solemnly preaching anent loud-speaker enclosures that "the bigger the box, the better the sound." Since the advent of stereo, this catch-phrase is no longer heard. The reason, obviously, is purely commercial. The monaural market was able to swallow one big box, but the stereo market couldn't swallow two.

Since necessity is the mother of invention, this situation created a galaxy of new geniuses. Though they had never thought of it before stereo, or even said it couldn't be done, there suddenly ap-peared a rash of smail boxes, even "shelf-size," all with the most astonish ing attributes. They were "even better" than their big brothers. Actually, they were nothing more than smaller versions of the same old bass-reflexes and folded-horns with their inevitable boom and distortion.

Some time before this stereo-forced miniaturization, an entirely new, definiminiaturization, an entirely new, definitive and compact loudspeaker enclosure was invented . . . an invention of such outstanding novelty and merit that fifteen claims . . . all that were asked . . . were allowed by the Patent Office. Equally valuable foreign patents were also granted. The principle was ingenious, logical and scientific, and should appeal at once to anyone who has per ception enough to grasp the idea.

The best loudspeaker enclosure The best loudspeaker enclosure is, obviously, the totally enclosed cabinet because it is entirely neutral and neither adds to, nor takes from, speaker performance. Unfortunately, it must be large (20 cubic feet) or the enclosed air acts as a cushion upon cone movement, thereby impairing reproduction. The Bradford Baffle, by its patented pressure relief valve, eliminates this air pressure, and can, therefore, be made compact . . only a few inches larger than the speaker itself . . without sacrificing any of the performance values inherent in the large infinite baffle. Furference was supported to the performance values inherent in the large infinite baffle. Furfered to the programme contains the same programme values inherent in the large infinite baffle. Furfered to the programme values inherent in the large infinite baffle. Furfered to the programme values inherent in the large infinite baffle. herent in the large infinite baffle. Furthermore, there is no cabinet resonance, boom or distortion. For these reasons, the Bradford Baffle was and is the only compact cabinet fully equal to, or better than, the large enclosures, either before or after stereo.

Totally enclosed "acoustic suspension" systems have become popular. The Bradford Baffle was the original "acoustic suspension," only better, for the degree of "suspension" is automatically selfadjusting.

The Bradford Baffle is made in two sizes... one for 8s, 10s, and one for 12s and 15s, in all popular hardwoods, priced from \$34.50 to \$69.50. Made and finished better than most expensive, custom furniture.

Sold separately, for only \$85.00, is the Bakers Ultra 12" speaker. For those who appreciate natural facsimile instead of calculated artificiality, this is the finest speaker ever made. Its superiority is accomplished by ingenious cone design, plastic foam surround, 18,000 gauss magnet, and other exclusive features, without which ultimate reproduction is impossible. impossible.

If you love music, unalloyed; if boom If you love music, unalloyed; if boom and distortion shock your nervous system; and if you have ever stopped to wonder how the "bigger the box, the better the sound" advocates can now promote "shelf-size," bass-referes and folded-horns that are "even better than ever," write for literature. Bradford Audio Corporation, 27 East 38th St.. New York 16, N.Y.

Advertisement



About Capacitors and Resistors

Q. 1. There is no agreement concerning capacitors, either as to kind or polarity.
According to the latest Allied Radio catalog there are three kinds: (1) plastic, molded tubulars (2) paper tubular-metalized (3) oil-filled paper capacitors. R. G. Chaplick, in the Oct. 1958 Audio, uses mica capacitors. Hence, my question: What kind of coupling capacitors should I use for my building projects?

Different writers and different magazines use different systems to indicate the polarity of coupling capacitors. I assume that the white or black band around one end of a tubular capacitor means the outside foil. I assume this means negative, in the sense that the banded end goes to ground, B-minus, or the side of lowest voltage. Referring to the article by C. G. McProud in the Aug., 1958 issue of AUDIO—"The two-channel amplifier," I see, that, according to the drawing, the plates of the ECC83's are capacitance-coupled to the grids of the EL84's. The symbol for a capacitor is a bar paralleled by a curved line. I assume that the straight bar is positive, and the curved line is negative. According to this and most other diagrams in Audio—the positive end of the capaci-tor connects to the plate of the driver tube, and the negative fastens to the grid of the following, or driven, tubes. Hence, the question is: How do you hook up coupling capacitors—assuming that the capacitor is marked with a white or black band around one end?

2. Now for resistors. Again the authorities vary in their opinions as to which type of resistors to use in a given situation. give now as an example the McProud amplifier just mentioned in the previous question. I notice that only run-of-the-mill resistors were used in its construction.
This really confuses me. My question is this: Why not use the best resistor all the way through? In what stage or stages of any amplifier, can you use run-of-the-mill wirewound or carbon resistors, in the range of two watt or higher? I assume it would depend, to some extent, upon the power rating of the amplifier. Frank Ferry, Seattle, Wash.

A. 1. There are at least three considerations which govern types of capacitors to be used. 1. When space is a factor and for low values, ceramic coupling capacitors should be used. 2. Oil-filled capacitors may be used as coupling agents provided that their metal sleeves are not grounded. Grounding a sleeve tends to bypass highs. 3. Paper capacitors, whether plastic-molded, paper tubulars, or metalized may be used but be sure that the negative, or outside foil terminal is connected to a point near-

* 3420 Newkirk Ave., Brooklyn 3, N.Y.

est ground. The point nearest ground is not that of lowest d.c. voltage necessarily. It is the point of lowest impedance to ground. A grid is usually at a higher impedance than its preceding plate.

The manner of coupling these capacitors

is well known and accepted. However, the confusion stems from the lack of agreement as to the meaning of the symbols denoting a capacitor.

In this magazine, it is assumed that the curved line represents the ground connection, outside foil, or black band of plastic-molded capacitors. Ceramic and mica capacitors are not polarized.

These considerations apply to audio-frequency work only. When the choice of a coupling capacitor to be used in a tuner must be made, things such as inductance and temperature stability must be consid-

2. Now for resistors. Your information about resistors is accurate. In some applications, however, the use of the more ex-pensive metallic film resistor will give no better results than would be obtained from

a cheaper component.

For instance, in a power amplifier, the noise produced by carbon resistors is of insufficient magnitude to be disturbing, I have recently completed a 100-watt am-plifier in which all resistors used were twowatt carbon. Hiss level was barely audible, even with an ear right to the speaker. even with an ear right to the speaker. Even in most preamplifiers, I find that two-watt carbon resistors do an excellent job. The amount of power produced in the output of an amplifier does not govern the type of resistor used, except, of course, in the B supply where currents may be high, in which case the wattage of the resistor will be determined by the voltage drop across it and upon the current flowing through. It is, rather, the current in a circuit which bears upon the type of resistor used.

Preamplifiers and Crystal Pickups

Q. Somewhere, I saw a diagram for a network to follow an ordinary crystal phono cartridge. The device was to "look like" a magnetic cartridge to a preamplifier. In other words, this is to be a network which will allow a preamplifier to accept a junk-type crystal pickup. Can you give me the values of the components and the wiring scheme? Frank Ferry, Seattle, Wash.


A. The problem is complicated because each make of cartridge has at least slightly different characteristics. What you need to do is to roll-off the bass in the cartridge. This is done by using a resistor whose value is equal to that of the capacitive reactance of the cartridge at the frequency of 500 cps. The voltage output of the cartridge will however, be too high. Therefore, the shunt resistor should



"Nothing Short of Superb,"

says Raymond E. Ward, Distributor-Sales Mgr., Shure Brothers, Inc.

"That's our unanimous verdict on the results we have had with the Garrards used for laboratory testing of our new Stereo Dynetic Cartridges. Because we can rely on Garrard's precision construction and consistently accurate performance, we have been able to concentrate fully on developing the exceptional sound reproduction Garrard and Shure users expect...and get. Now, our seles records show that more of our new cartridges are our sales records show that more of our new cartridges are being installed in Garrard Record Changers than in any ot changer or turntable. This is only natural, because they work so well together."





"Complaints from Garrard Users? Practically Zero!"

says Joseph Pickert, Mgr., Service Dept., Shure Brothers, Inc.

"That's right! Garrard owners who install the new "That's right! Garrard owners wno install the new Shure Stereo Dynetic Cartridge get such perfect sound reproduction that we rarely get a complaint. The exact fit of the cartridge in the Garrard shell, the precision mounting of the tone arm, the controlled arm action and tracking at the lightest specified weight mean longer life for cartridge and records...along with the finest audio for stereo and monaural."

arrard changers are eminently superior with SHURE stereo cartridges"

What Mr. Ward and Mr. Pickert say about the Garrard Changer-for stereo-is typical of its universal acceptance by component manufacturers and high fidelity enthusiasts. In fact, more Garrard Changers are sold today as components for stereo-than all other turntables and changers combined! That's why-before you buy-you should see and hear stereo records played on a Garrard Changer such as the incomparable RC88.



The same reasons why Garrard Changers perform so well with Shure Dynetic Storeo Cartridges account for Garrard's popularity with all other manufacturers of fine stereo eartridges—Electro-Voice, Fairchild, General Electric, Pickering, etc.

- Vibration-free turntable.
 Vertical and lateral rumble completely inaudible. Wow and flutter far below exacting "broadcast tolerance" standards.
 Exclusive Aluminum tone arm precision-mounted at engineering works for optimum tracking angle, perfect sound
- engineering works for openion reproduction.
 Unrestricted choice of stereo cartridges—any of them will track at the manufacturer's lightest specified weight.
 Record handling gentler than the surest human hand.
 The important convenience of manual play plus completely automatic operation without compromise in performance.

These are the FACTS, no one can deny them with authority—and they are backed by the 36 years of experience that have created Garrard's unique reputation for unsurpassed quality.

For the best in Stereo ... Insist on a HANGER

THE WORLD'S FINEST!

Send for free Garrard Comparator Guide.

Your Name

Address

Mail to Dept. GA-10 at address below.

There's a Garrard for every high fidelity system ... all engineered and wired for Stereo and Monaural records.























GARRARD SALES CORPORATION, Division of British Industries Corporation, PORT WASHINGTON, N. Y.



made up of two resistors in the form of a voltage divider.

Values of these resistances for use with stereo cartridges would be approximately 250,000 ohms in series with 22,000 ohms. The signal is taken across the 22,000 ohm resistor. Since the preamplifier, however, is probably equipped with a 47,000-ohm input load, use another 47,000-ohm resistor put load, use another 47,000-ohm resistor instead of the 22,000 ohm resistor previously mentioned. The two 47,000-ohm resistors will be in parallel and, therefore, will be approximately equal to the 22,000 ohms specified above. If, for some reason, there is a great loss of highs, shunt the 250,000 ohm resistor with various sizes of capacitors until you find one which restores proper balance.

Pulling in the Weak Ones

Q. I wish to receive WFMT, Chicago, at 98.7 mc. A Rock Island station at 98.9 mc interferes with this reception considerably. I have a rotator, and I keep the antenna pointed between NE and ENE. If you will look at the map, you will see that Rock Island is north of here, and a little west. I can't figure out why my good antenna permits this interference. I am positive it is correctly installed. Would it be possible to obtain a booster that is tunable? I am using a broadband booster now and am wondering if I could get a tunable booster which will boost the 98.7 mc and not the 98.9. Maybe you can suggest something.

In the October, 1958, issue of Audio, in the Equipment Review, the Karg tuner was tested. Since each station operates on its own crystal do you think this would improve reception? John J. Haner, Gales-

burg, Ill.


A. A quick check of my atlas shows that you are about one-fifth as far from Rock Island as from Chicago. Furthermore, the direction from which the two signals come is quite similar as far as beam antennas are concerned. No beam antenna, however efficient, is good enough to reject this strong, undesired, local Rock Island signal. Further, the frequency separation of these two stations is only 200 ke—which is within the bandpass of a good FM tuner. In addition, the Chicago station is at the outermost fringe of FM reception, compli-

cating your problem even more.

I know that some radio amateurs have devised 36-element beam antennas. They are not commercially available. Perhaps you, or a ham operator friend of yours, can build one of them. After it is built, several days of trial and error adjustment are needed to make it work correctly—a case of "patience is a virtue." As you know, the more elements there are in a know, the more elements there are in a beam antenna, the sharper the directional characteristic becomes, together with a higher gain in the desired direction. When adjusting such a beam antenna, it is more important to get as high a front-to-back ratio as possible, rather than to achieve the greatest gain in the forward direction.

A tunable booster will help to improve the selectivity of an FM tuner since the

the selectivity of an FM tuner since the selectivity curve of such a booster is quite broad, perhaps being as wide as one or two megacycles at 3 db down. All that the booster will do is to amplify both signals. The crystal-controlled oscillator in the Kark tuner is valuable for eliminating annoying drift and for easy "tuning-in" of a station. The oscillator, though very stable, contributes nothing to selectivity. Selectivity is controlled mainly by the if. bandpass. Hence, the crystal tuning feature will be valueless in solving this problem. will be valueless in solving this problem.



A happy reel of spirited classics ... available in a special Audiotape bonus package

DETAILS OF THE PROGRAM

"High Spirits" includes these bright selections:

Strauss . . . Frisch Ins Feld
Strauss . . . from Fledermaus Waltz
Beethoven . . . from Symphony No. 1 in C
Tchaikovsky . . . from Capriccio Italien
Bizet from Carmen Suite
Berlioz . . . Rakoczy March

DETAILS OF THE OFFER

This exciting recording is available in a special bonus package at all Audiotape dealers. The package contains one 7-inch reel of Audiotape (on 1½-mil acetate base) and the valuable "High Spirits" program (professionally recorded on standard Audiotape). For the entire package, you pay only the price of two boxes of Audiotape, plus \$1. And you have your choice of the half-hour two-track stereo program or the full-hour monaural or four-track stereo versions. Don't wait. See your Audiotape dealer now.

LIKE your classics bright and melodic? Do you enjoy music of the toe-tapping variety? Then "High Spirits" is just for you. This reel of sparkling classics shows you how vibrant and colorful music can be when it's recorded on *Audiotape*.

The makers of Audiotape have not gone into the music business. They are simply using this reel to allow Audiotape to "speak for itself."

"High Spirits" is available RIGHT Now from Audiotape dealers everywhere. (And only from Audiotape dealers.) Ask to hear a portion of the program, if you like. Then, take your choice of a half-hour of two-track stereo, a full hour of four-track stereo, or an hour of dual-track monaural sound — all at $7\frac{1}{2}$ ips. Don't pass

up this unusual opportunity to put yourself in high spirits.

"High Spirits" makes an ideal companion to Audio's first bonus reel, "Blood-and-Thunder Classics," still available at Audiotape dealers.



audiotape

AUDIO DEVICES, INC., 444 Madison Ave., N. Y. 22, N. Y.
In Hollywood: 840 N. Fairfax Ave. • In Chicago: 5428 N. Milwaukee Ave.

for stereo and monophonic!

THE NEW TURNTARIE THAT CHANGES RECORDS!



MIRACORD XS-200

The pushbutton miracle of high fidelity sound—with every practical and proven feature for the perfect reproduction of stereophonic or monophonic records.

- it's a heavyweight, professional-type turntable and a fully-automatic changer!
- changer!
 a special switch adapts Miracord to stereophonic or monophonic reproduc-tion, with finest quality output on either system!
- vibration eliminated by special mounts! to relation eliminated by special mounts.
 push-buttons permit you to start, stop, pause, repeat or filter, without touching tone arm!
- touching tone arm!
 Magic Wand spindles eliminate pusher
 platforms and stabilizing arms!
 intermixes 10" and 12" in any sequence:
 plays all 4 speeds, has a 4-pole motor.
 Plug-in head! shuts off automatically, returns tone
- arm to rest position!
- and many other outstanding features, not found in any other record changer or record player!

-yet it costs only \$6750



STEREOTWIN 210/D a thrilling new standard in a stereo cartridge!

Acclaimed by engineers and audiophiles, STEREOTWIN 210/D is the finest cartridge for the stereo age. "Moving-magnet" principle gives new high in quality performance. Hum is eliminated by Mu-Metal casing. Stylus replacement is instant. Phenomenal separation: 22 db at 1000 cps. Exclusive Adjustment puts stylus in proper position both vertically and horizontally for record changers or manual tone arms. Truly an audio engineer's cartridge at an audiophile's price!

NOW \$3450



FAR AHEAD > THE FINEST BY FAR Available at selected dealers.

For Free catalogue, please write Dept. A

AUDIOGERSH CORP. 514 Broadway, New York 12, N. Y.

WORTH 6-0800



LETTERS

Gremlin Department

SIR .

It would seem that the "gremlins" were especially active in the "Low-Loading Selfhiased Amplifier" article in the December issue. Here are the corrections, and I do

hope you will publish an errata notice:
Figures 1 and 2 should have had the curves designated—A for the center curve, B for the upper curve, and C for the lower. Without these designations the punch is lost. (The author is right—we omitted

Figure 2 has extra zeros on the upper cycle of the log scale for harmonic distortion. The top figure should be 10, not 100, and zeros should be removed from the others, leaving 5, 4, 3, and 2. (Draftsman copied author's drawing, but we should have caught it.)

Figure 3 has reversed designations on the voltage table. C, should read 325 and 450, while C, should read 275 and 350. (Our error again.)

In the parts table on page 21, R_s and R_s should be $\frac{1}{2}$ watt, and the last tube referred to in the table for V_s should be an ECC33, which my reference shows as the equivalent of the 6SN7. (Ours too.)

I am most pleased that you did include the voltage table on the schematic. I feel that this notation should be standard on all circuits you publish. It would be very helpful to others who might build the units.

L. B. DALZELL, 1162 Fleetridge Drive San Diego 6, Calif.

Tuners and Turntables

SIR :

I have two questions you may be able to give me some help with.

Given the prospect of aligning an un-familiar FM tuner on which no technical data are available-and not wishing to cut loose with a can opener—how do you tell which end is the primary and which the secondary of the ratio detector or discriminator transformer (Connect a VTVM to the detector test point ahead of the a.f. coupling capacitor and try one of the adjustments while a signal is fed to the i.f. amplifier. The secondary is the one which causes a wide shift from negative to positive voltage. The primary adjustment gives much less variation.)

The second question relates to the rumble The second question relates to the rumble figure quoted for turntables and record changers tested for EQUIPMENT PROFILE. It is desirable, if only for relative comparisons, which is all that is claimed, of course. How is this test performed, and what is measured? I trust that it is total rumble content relative to not more than rumble content relative to not more than cm/sec (in contrast to at least one manufacturer who quotes figures which turn out to be the 120-cps component, only relative to 20 cm/sec.) Could I have your measured figures for the two or three turntables and changers which you have found to have the lowest rumble of those so far tested?

CHARLES H. CHANDLER,

1, Marlborough St., Boston 16, Mass.

The test and procedure were outlined in the June, 1959, issue, from which we quote the following: "The NARTB standard of measurement . . . specifies that rumble shall be rated in db below 1.4 cm/sec stylus velocity at 100 cps, which corresponds to 7 cm/sec at 1000 cps with standard equalization. We made this measurement in a simplified manner, but the result approximates the NARTB standard. We used a D & R Flutter and Rumble test record, which has

three bands—3000 cps with zero per cent flutter, 3000 cps with 1.5 per cent flutter, and an unmodulated band for the rumble test. The 3000-cps band is recorded at a level of 5.8 cm/sec, so by (observing) the output of this band, and then taking a second reading while playing the unmodulated band, the difference can be used to determine the NARTB figure. 5.8 cm/sec (at 3000 cps) is approximately 1.5 db below 1.4 cm/sec at 100 cps. . . . The acceptable rumble for a reproducing turntable is -35 db, in NARTB standards." Dual Model 1006 was measured at -36 db; Connoisseur Type B, -53,5 db; Collaro Constellation, -34 db; LESA, -32 db. These are all that have been tested in accordance with this method.)

Microphones

We have just reviewed the article by Herman Burstein, "Microphones for Re-cording," in the October issue, and we have a couple of comments and a question.

On page 36, Mr. Burstein points out that many of the old disadvantages of ribbon microphones have been at least somewhat overcome, allowing more versatile units. This is certainly true. However, in fairness to your readers, we feel it should be pointed out that the ribbon microphones are still limited to indoor applications. This was not pointed out in the article and could lead to sad experience by a reader who might purchase a ribbon microphone and try to use it as an all-around unit.

In this same section, it is mentioned that manufacturers of ribbon microphones make it possible for the user to replace the ribbon in the field in case of failure. In substance, this may be true, but it is extremely doubtful that, despite the method by which the manufacturer furnishes the ribbon, an unskilled home technician could replace the ribbon and retain the original quality of the microphone. Presuming that this is possible, we are certain you will agree it would be much easier to replace a dynamic element in the field although this

was not mentioned.
On page 40 in the Editor's note, you comment that the voice-coil impedance of typical dynamic microphones averages 30 50 ohms. This is universally true in the older dynamic microphones but the typical average dynamic today runs somewhere between 3 and 15 ohms. As a result, matching transformers are included even for 50-ohm input. This is a minor point and one which could hardly mislead your readers but for the sake of accuracy is worth mentioning.

The only remaining point is a question as to why Electro-Voice did not get a credit line for the cutaway drawing on page 36, which is obviously a cross section of the Model 664 microphone. Credits were given on all other photographs showing a specific type unit except on this one. Since this "Variable-D" type microphone is an origi-nal and exclusive Electro-Voice development, we would like to have it acknowledged as such. (Now you have it. Ed.)

No doubt someone has already noticed that the description of patterns B and C in Fig. 15 on page 42 is inverted. However, this would not be difficult for even the reader to catch.

In general, this is one of the most accurate and informative articles we've seen

on microphones for quite some time.

GEORGE R. RILEY,

Manager, Commercial Products,

Electro-Voice, Inc.,

Buchanan, Michigan



Amplifiers & Tuners

MORE OF THE BEST FROM THE LEADER

Heathkit, first in performance, quality and dependability, proudly presents a host of new, outstanding do-it-yourself projects designed, as always, to bring you the finest in kit-form electronics.

FOR THE FINEST IN STEREO . . . 14/14 WATT STEREO AMPLIFIER KIT (SA-2)

A complete dual channel amplifier/preamplifier combination, the new Heathkit SA-2, in one compact, handsomely styled unit provides every modern feature required for superb stereo reproduction . . . yet is priced well within your budget.

Delivers 14 watts per channel stereo, or 28 watts total monophonie. Maximum flexibility is provided by the 6-position function switch which gives you instant selection of "Amp. A" or "Amp. B" for single channel monophonic; "Mono. A" or "Mono. B" for dual channel monophonic using hoth amplifiers and either preamp; and "Stereo" or "Stereo reverse". A four-position input selector switch provides choice of magnetic phono, crystal phono, tuner, and high level auxiliary input for tape recorder, TV, etc. The magnetic phono input is RIAA equalized and features 3 my sensitivity—adequate for the lowest output cartridges available today.

Other features include a speaker phasing switch, two AC outlets for accessory equipment and hum balance controls in each channel. As beautiful as it is functional, the SA-2 will be a proud addition to your stereo sound system. Shgg. Wt. 23 lbs.

SPECIFICATIONS—Power output: 14 watts per channel, "hi-fi"; 12 watts per channel, "professional"; 16 watts per channel, "utility". Power response: ±1 db from 20 cps to 20 kc at 14 watts output. Total harmonic distortion: less than 2%, 30 cps to 15 kc at 14 watts output. Intermodulation distortion: less than 1% at 16 watts output using 60 cps and 6 kc signal mixed 41. Hum and noise: map, phono input, 47 db below 14 watts; tuner and crystal phono, 63 db below 14 watts. Controls: dual clutched volume; ganged bass, ganged treble; 4 vosition selector; speaker phasing switch. Inputs: 4 stereo or 8 monophonic. Outputs: 4, 8 and 16 ohms. Dimensions: 4% H. x 15" W. x8" D.

GO STEREO FOR JUST \$29.95 ECONOMY STEREO AMPLIFIER (SA-3)

This amazing performer delivers more than enough power for pure, undistorted room-filling stereophonic sound at the lowest possible cost. Featuring 3 watts per stereo channel and 6 watts as a monophonic amplifier, the SA-3 has been proven by exhaustive tests to be more than adequate in volume for every listening taste. A tremendous buy at this low Heathkit price. Shpg, Wt. 13 lbs.

SPECIFICATIONS—Power output: 3 watts per channel. Power response: ±1 db from 50 cps, 20 kc at 3 watts out. Total harmonic distortion: less than 3%; 60 cps, 20 kc. Intermodulation distortion: less than 2% & 3 watts output using 60 cycle 6 8 kc signal mixed 41. Hum and noise: 65 db felou full output. Controls: dual clutched volume; ganged treble, ganged bass; 7-position selector; speaker phasing switch; on-ord switch. Inputs (each channel): tuner, crystal or ceramic phono. Outputs (each channel): 4, 8, 16 ohms. Finish; black with gold trim. Dimensions: 12% W. x 6% D. x 3% H.

MORE STATIONS AND TRUE FM QUALITY ARE YOURS WITH THIS FINE TUNER KIT HIGH FIDELITY FM TUNER KIT (FM-4)

This handsomely styled FM tuner features better than 2.5 microvolt sensitivity, automatic frequency control (AFC) with on-off switch, and prewired, prealigned and pretested tuning unit. Clean chassis layout, prealigned intermediate stage transformers and assembled tuning unit makes construction simple—guarantees top performance. Flywheel tuning and new soft, evenly-lighted dial scale provide smooth, effortless operation. Vinyl-clad case has black, simulated-leather texture with gold design and trim. Multiplex adapter output also provided. Shpg. Wt. 8 lbs.

SPECIFICATIONS—Tuning range: 88 to 108 mc. Quieting sensitivity: 2.5 w for 20 do of quieting. If frequency: 10.7 mc. Image ratio: 45 db. AFC correction factor: 75 kc per voil, AM suppression: 25 db. Frequency: 10.7 mc. Image ratio: 45 db. AFC correction factor: 75 kc per voil, AM suppression: 25 db. Frequency: response: ± 2 db 20 to 20,000 cps. Harmonic distortion: less than 1.5%. 100 uv. 400 cycles: 100% modulation. Intermodulation distortion: less than 15%. 60 cycles and 6 kc mixed 4:1 1100 uv. 30% modulation. Antenna: 300 ohms. Quiptut impedance: 600 ohms (cathod follower). Output voitage: nominal .5 voit (with 30% modulation. 20 uv signal). Overall dimensions: 4%" H, x 13%" W. x 5%" D.

HEATH COMPANY Benton Harbor, Michigan



a subsidiary of Daystrom, Inc.



NOW-FOR THE FIRST TIME-EXCLUSIVELY FROM HEATH

ACOUSTIC SUSPENSION HI-FI SPEAKER SYSTEM KIT (AS-2)

A revolutionary principle in speaker design, the Acoustic Research speaker has been universally accepted as one of the most praiseworthy speaker systems in the world of high fidelity sound reproduction. Heathkit is proud to be the sole kit licensee of this Acoustic Suspension principle from AR, Inc., and now offers for the first time this remarkable speaker system in money-saving, easy-to-build kit form.

The 10° Acoustic Suspension woofer delivers clean, clear extendedrange bass response and outstanding high frequency distribution is provided by the specially designed "cross-fired" two-speaker tweeter assembly.

Another first in the Heathkit line is the availability of preassembled and prefinished cabinets. Cabinets are available in prefinished birch (blond) or mahogany, or in unfinished birch suitable for the finish of your choice. Kit assembly consists merely of mounting the speakers, wiring the simple crossover network and filling the cabinet with the fiberglass included. Recommended amplifier W-7A. Shpg. Wt. 32 lbs.

SPECIFICATIONS—Frequency response (at 10 waits input)*: ±8 db, 40 to 14,000 cps; 10 db down at 30 and 16,000 cps; Harmonic distortions below 2% down to 50 cps, below 3% down to 40 cps in 10 waits input in corner room location. Impedances 5 ofms. Suggested damping factor high 5ct or greaten. Efficiency; about 7%. Distribution angle: 30° in horizontal plane, Dimensions: 24° W. ± 13%° H. ± 13%° D. *Power input required for average listening level will not exceed 10 watts.

New



\$54⁹⁵



THE WORLD'S BIGGEST BARGAIN IN A HI-FI AMPLIFIER 55 WATT HI-FI AMPLIFIER KIT (W-7A)

Utilizing advanced design in components and tubes to achieve unprecedented performance with fewer parts. Heathkit has produced the world's first and only "dollar-a-watt" genuine high fidelity amplifier. Meeting full 55 watt hi-fi rating and 55 watt professional standards, the new improved W-7A provides a comfortable margin of distortion-free power for any high fidelity application.

The sleek, modern styling of this unit allows unobtrusive installation anywhere in the home. The clean, open layout of chassis and precut, cabled wiring harness makes the W-7A extremely easy to assemble. Shpg. Wt. 28 lbs.

SPECIFICATIONS—Power output: Hi-fi rating, 55 watts; Professional rating, 55 watts. Power response: ±1 db from 20 cps to 20 kc at 55 watts output. Total harmonic distortion: less than 2% from 30 cps to 15 kc at 55 watts output using 60 cps and 6 kc signal mixed 4:1. Hum and noise: 80 db below 55 watts, unweighted, Damping factor: Switch on front panel for selecting either maximum (20:1) or unity (1:1). Quiput Impedances: 4, 8 and 16 chms and 70 voll line. Power requirements: 117 volts, 50,60 cycles, 90-160 watts. Dimensions: 8½° D. x et 21 visits.

A NEW AMPLIFIER AND PREAMP UNIT PRICED WELL WITHIN ANY BUDGET

14 WATT HI-FI AMPLIFIER KIT (EA-3)

Delivers a full 14 watts of hi-fi rated power and easily meets professional standards as a 12-watt amplifier.

Rich, full range sound reproduction and low noise and distortion are achieved through careful design using the latest audio developments. Miniature tubes are used throughout, including EL-84 output tubes in a push-pull output circuit with a special-design output transformer. The built-in preamplifier has three separate switch-selected inputs for magnetic phono, crystal phono or tape, and AM-FM tuner. RIAA equalization is featured on the magnetic phono input. Shpg. Wt. 15 lbs.

NOTE THESE OUTSTANDING SPECIFICATIONS—Power output: 14 watts. Hi-fi; 12 watts. Professional; 16 watts. Utility. Power response: ±1 db from 20 cps to 20 kc at 14 watts output. Total harmonic distortion: less than 2% 30 cps to 15 kc at 14 watts output. Intermodulation distortion: less than 1% at 16 watts output using 60 cps and 6 kc signal mixed 41. Hum and noise: mag phono input, 47 db below 14 watts. Under and crystal phono, 63 db below 14 watts. Output impedances: 4,8 and 16 ohms.

HEATHKIT UA-2 HEATHKIT SP-2A \$56⁹⁵ (two-channel stereo). Shpg. Wt. 15 lbs. HEATHKIT C-SP-1A \$21.95 (converts SP-1A to SP-2A). Shag, Wt. 4 lbs. HEATHKIT SP-1A \$37.95

"UNIVERSAL" 14 WATT HI-FI AMPLIFIER KIT (UA-2)

Meeting 14-watt "hi-fi" and 12-watt "professional" standards, the UA-2 lives up to its title "universal" performing with equal brilliance in the most demanding monophonic or stereophonic high fidelity systems. Its high quality, remarkable economy and ease of assembly make it one of the finest values in high fidelity equipment. Buy two for stereo. Shpg. Wt. 13 lbs.

SPECIFICATIONS—Power output: Hi-fi rating, 14 walts; Professional rating, 12 walts, Power response: ±1 db from 20 cps to 20 kc at 17 walts output. Total harmonic distortion: less than 2% from 20 cps to 20 kc at 14 walts output. Intermodulation distortion: less than 1% at 14 walts output using 60 cps and 6 kc signal mixed 4:1. Hum and noise: 73 db below 14 walts. Output impedances: 4, 8 and 16 ohms. Damping factor: switched for unity or maximum (15:1). Input voltage for 14 watt output: .7 volts. Dimensions: 10° W. x 6½° D. x 4½° H.

STEREO-MONO PREAMP KIT (SP-2A, SP-1A)

Available in two outstanding versions! SP-2A (stereo) and SP-1A (monophonic). SP-1A convertible to stereo with conversion kit C-SP-1A. Use as the control center of your entire high fidelity system. Six inputs in each channel accommodate most any program source. Switch selection of NARTB or RIAA, LP and 78 rpm record compensation.

(single-channel me Shog, Wt. 13 lbs.



PROFESSIONAL QUALITY TAPE RECORDER KITS (TR-1 series)

These outstanding tape recorder kits offer a combination of features found only in higher priced professional equipment selling for \$350 to \$400. The precision tape mechanism is supplied completely assembled and tested, you build only the tape amplifiers. Two circuit boards are used for easy assembly and high stability. Separate record and playback heads and amplifiers allow monitoring while recording. Features include professional-type db sound level meter, counter, pause control, record interlock, 2 (switch-selected) speeds 3¾ and 7½ IPS. Frequency response: ±2.5 db 30 to 12,000 cps at 7½ IPS. NARTB equalization. Provision for mike or line inputs. Shpg. Wt. 30 lbs.

MODEL TR-1E: 4-track stereo playback, monophonic record & play. \$17.00 DN., \$14.00 MO. \$169⁹⁵

MODEL TR-1D: 2-track stereo playback, monophonic record & play. \$17.00 DN., \$14.00 MO. \$1695

MODEL TR-1C: monophonic record & playback. \$16.00 DN., \$14.00 MO. \$159⁹⁵

MODEL C-TR-1C: Converts TR-1C to TR-1D. 2 lbs.

MODEL C-TR-1D: Converts TR-1D to TR-1E. 2 lbs. \$14.95

MODEL C-TR-1CQ: Converts TR-1C to TR-1E. 2 lbs. \$19.95

STEREO-MONO TAPE RECORDER KIT (TR-1A series)

Our most versatile tape recorder kit, you can buy the new two-track (TR-1AH) or four-track (TR-1AQ) versions which record and playback both Stereo and Monophonic programming or the two-track Monophonic record-playback version (TR-1A). Precision bearings and close machining tolerances hold flutter and wow to less than 0.35%. NARTB equalization, separate record and playback gain controls and a safety interlock. Provision for mike or line inputs with 6E5 "magic eye" tube as sound level indicator. Two circuit boards for easy assembly.

MODEL TR-1A: Monophonic two-track record/playback with fast forward and rewind functions. Includes one TE-4 Tape Electronics kit. Shpg. Wt. 24 lbs.

\$10.00 DN., \$9.00 MO. *995

TR-1A Specifications—Frequency response: 7.5 IPS ±3 db 50 to 12.000 cps: 3,75 IPS ±3 db 50 to 7.000 cps. Signal-to-noise ratio: better than 45 db below full output of 1,25 volts / channel. Harmonic distortion: less than 2% at full output. Blas erase frequency: 60 kc (push-pull oscillator).

MODEL TR-1AH: Two-track monophonic and stereo record/playback with fast forward and rewind functions. Two TE-4 Tape Electronics kits. Shpg. Wt. 36 lbs. \$15.00 DN., \$13.00 MO. \$14.995

TR-1AH Specifications—Frequency response: 7.5 IPS ±3 db 40 to 15,000 cps; 3,75 IPS ±3 db 40 to 10,000 cps; Signal-to-noise ratio: 45 db below full output of 1 vol1/channel. Harmonic distortion: less than 2% at full output. Blas erase frequency: 60 kc)push-pull securities.

MODEL TR-1AQ: Four-track monophonic and stereo record/playback with fast forward and rewind functions. Two TE-4 Tape Electronics kits. Shpg. Wt. 36 lbs. \$15.00 DN., \$13.00 MO. \$14.995

TR-1AQ Specifications—Frequency response: 7.5 IPS ±3 db 40 to 15,000 cps; 3.75 IPS ±3 db 40 to 15,000 cps; 3.75 IPS ±3 db 40 to 10,000 cps; 3.75 olts (channel, Harmonic distortion: less than 2% at full output. Bias crase: 60 kc (push-pull oscillator).





Write today for free catalog describing over 100 easy-to-build kits in hi-fitest—marine and amateur radio fields.

Send for FREE Catalog

HEATH COMPANY	BENTON HARBOR 25, MICH.
subsidiary of Daystrom, Inc.	

□ Please send the latest Free Heathkit catalog.	Enclosed find \$
name	parcel post—express orders
	are shipped delivery charges collect. All prices F.O.B.
address	Benton Harbor, Mich. A 20%
	deposit is required on all
city & state	C.O.D. orders. Prices subject to change without notice.

ITEM	MODEL NO.	PRICE
	ITEM	ITEM MODEL NO.

\$19.95

ONLY the ACRO Stereo pre-amplifier gives you these years ahead design features!

CHECK THESE EXTRAS that no other kit gives:

- 1. Selective Rumble & Scratch Filters
- 2. 3rd Channel Dutput
- 3. Exclusive Mike Dub Switch
- 4. Phasing Switch
- 5. Input Level Controls
- 6. Exclusive Panel
- 7. Lowest Hum with D.C. Filament Supply
 - Plus many other features



ACRO'S STEREO PRE-AMPLIFIER

EASY TO ASSEMBLE KIT

Unequaled Versatility; Logical planning; Preassembled, tested, printed circuit board makes construction simple. A PERFECT MATE FOR ACRO'S STEREO 20 AND ULTRA LINEAR II AMPLIFIERS.

SPECIFICATIONS

INPUTS each channel

- Magnetic (Turntable & Changer)
 Equalized 78, LP, RIAA
- Crystal/ceramic (switched in mag. input) Sensitivity for 1.5V out Low Level 5 MV, High Level 30 MV.
- Tape Head Equalized NARTB Sensitivity 2 MV
- FM AM FM Multiplex Tape Head
- Microphone (switched into one channel for announcing, faded in or out with balance control)

OUTPUTS 2 Ampl., 2 Tape, 3rd Channel

INPUT SELECTOR (8 position) 78, LP, RIAA1, RIAA2, Tape Head, FM-AM, FM Multiplex & Aux.

OUTPUT SELECTOR 7 MODES (Check-A, Check-B, Stereo, Stereo Reverse, Monaural A-B, Monaural A, Monaural B, 6 panel light Matrix provides selection Mode at a glance,

CONTROLS Ganged Volume/Loudness, Balance, Individual Bass & Treble for each channel

SWITCHED EXTRAS effective each channel. Filters, scratch and rumble ● loudness ● phasing ● tape Input/monitor ● mike dub

AC OUTLETS 2 switched 2 direct TUBES (4) Type 7199 low noise pentode/triode DIMENSIONS 4-1/2H x 13-3/4L x 6-3/8D PRICE: Kit \$69.50 Self powered kit \$79.50

Write today for free folder

ACRO PRODUCTS COMPANY KIT DIV.

410 SHURS LANE, Dept. AUD-1 Philadelphia 28, Pa.

ACRO, THE FIRST NAME IN AUDIO!

AUDIOMAN NO. 4

Charles R. Doty, Senior Engineer at IBM, selected as the fourth Audioman—one who combines audio, music, and civic activities to make one multi-facet hobby.

special receiving set to present the Dempsey-Carpentier fight to a capacity audience in a Peekskill, N. Y., theater and used people as "loudspeakers" to relay the broadcaster's comments to the listeners, Charles R. Doty has continued with sound reproduction as an important hobby. In 1950, he founded and was first president of the Poughkeepsie Audio Society, an organization which holds monthly meetings for its more than 400 members, at which prominent people in the industry and from musical circles talk on subjects ranging from technical problems to psychoacousties and music. He has also served as program director for the society, as Director of the Dutchess County Philharmonic, as Treasurer of the Red Oaks Mill Fire Company, and as Deacon of the New Hackensack Reformed Church. He is a member of the AIEE, the IBM Country Club, IBM Study Club, and the IBM Quarter Century Club.

Mr. Doty is still using a Radio Craftsmen RC-8 tuner which, with a history of several modifications, he feels has no equal at this time. His stereo preamp was originally built for stereo as early as 1953, and it too has undergone several modifications (which is standard practice among dedicated audiofans, of course). Two husky power amplifiers using four 6550's each in pushpull parallel do double duty—in their 120-watt form they serve for concert use, and with two of the 6550's removed they provide 70 watts for home use, adequate for driving the speaker channels comprising AR-1W's with JansZen 1-30 electrostatic tweeters. He uses a Rck-O-Kut T-12H turnable with a 16-in. Fairchild arm and Fair-



Control rack in Mr. Doty's living room, which was planned as an ideal listening center in his Poughkeepsie, N. Y., home.



child 232 and Stereodyne II pickups. The equipment is all mounted in a modified rack, which includes the TV set, in a slight offset in the living room from which the cover photo was taken. Thus the control panel, shown here, permits proper adjustment of level and tone from a position where the average listener is likely to sit. The speakers shown on the cover are to the left and some 15 feet back of the rack position.

One of Mr. Doty's most interesting audio activities was undoubtedly unique in concept and execution. On the afternoon of February 26, 1956, he presented a recorded stereo concert to an audience of about 500 people in the Poughkeepsie High School auditorium. The concert raised some \$1500 and made it possible for the Dutchess County Philharmonic orchestra to "stay in business," and it still is. The program included excerpts from Saint-Saens A Minor Cello Concerto, Mozart's Eine Kleine Nachtmusic, excerpts from the Vassar Glee Club program at Skinner Recital Hall of December 3, 1955, and Brahms' Violin Concerto in D, Op. 77. In still another respect, Mr. Doty was way ahead of his time —he added a third speaker in the middle between the two end speakers, which were about 30 feet apart. in order to fill in the "hole in the middle." The middle channel was a combination of the two stereo channels and was played about 3 db higher in level than the end speakers. We have heard of other concerts where both live and recorded music was played to raise money, but this is the first one encountered where the musicians could sit in the audience and have the satisfaction of listening to re-corded music saving their jobs. With this strong interest in music and in the mechanics of its reproduction, Mr.

With this strong interest in music and in the mechanics of its reproduction, Mr. Doty combines a high degree of craftsmanship and a generous personality which results in giving considerable time, advice, and actual physical help to others who are planning and installing their own systems. AUDIO is proud to number Mr. Doty as one of the select circle of Audiomen.

Q: What's the only way to eliminate rumble?

A: Get rid of the motor and moving parts!

For those intent on elimination of turntable rumble, we offer the solution shown. For those who are still unwilling to take this simple (but drastic) step, we would like to address a few points.

All record players have *some* rumble. A well-engineered turntable will have so little rumble that it ceases to be a problem.

This rumble obsession has led to the use in some turntables of a lightweight motor which is primarily designed for constant load applications such as in clocks and timers. In turntable operation, however, a motor encounters constantly varying loads due to recording differences and modulations, changing tonearm position and variations in friction resulting from rotation and wear. When a lightweight motor is used in a turntable, performance and durability are sacrificed to eliminate a meaningless proportion of rumble—a truly false economy!

In the superb line of Rek-O-Kut STEREOTABLES, the hysteresis synchronous motor is precision-made and capacitor-operated to assure smoother multi-phase rotation for years of dependable performance. The motors are isolated from the turntable and

deck. Drive mechanisms and other moving parts
are machined to extremely close tolerances.
Rek-O-Kut STEREOTABLES were used
exclusively in the design and development

of the 45/45 playback stereo cartridge, because vertical rumble, another serious factor in stereo playback, is at an absolute minimum in the Rek-O-Kut line of hysteresis STEREOTABLES. All these engineering features contribute to the exclusively accurate, silent operation of a STEREOTABLE.

Look to Rek-O-Kut for the utmost quality and dependability in turntable design. Newest models, L-34H and L-37H provide two speeds (33%-45 and 33%-78) and are powered by rugged hysteresis motors. Only \$79.95. Eight other models are available for your individual needs...prices from \$39.95. And, with your Rek-O-Kut StereoTable, be sure to specify the Rek-O-Kut Tonearm for the ultimate in precision-tracking. From \$27.95. Write for a free brochure on the entire Rek-O-Kut line.

Looking for a new speaker system? See the incomparable Audax Paraflex—now at your dealer!





Model L-34 illustrated

REK-O-KUT COMPANY, INC., 38-19 108th St., Corona 68, N. Y. Export: Morhan Exporting Corp., 458 Broadway, N. Y. 13. Canada: Atlas Radio Corp., 50 Wingold Ave., Toronto 19

AUDIU ETC.

Edward Tatnall Canby

1. STEREO MYOPIA

Y TURNS I become resigned to, then peeved all over again at the shortsighted abuses of the stereo principle that are now prevalent in home phonograph products currently selling all over the place. Sometimes I wonder whether more than a relative handful of good Americans have any idea at all what stereo is, or sounds like. How could they, given these machines ?

No-I'm not fuming about the calibre of the insides, from turntable and cartridge through to loudspeaker and enclosure (if That, in all its low- and high-priced munificence, is about the same as ever, allowing for a slow rise in costs and, maybe, a very slow but steady upping of relative sound values. (Yes, the sound is really bet-ter now than, say, ten years ago, or even five, level for level, price for price, and speaking in general terms.) There's no news story in this. What gets me down is the simplest aspect of all, stereo-channel separation. Oh no—not electrical separation, as of the cartridge. I mean straight separation of the two speakers or speaker systems, in space. Now you see it, now you don't, and that's something new, all right.

It does look as though stereo were a success now. Everybody sells machines to play it, everybody blows it up in glowing terms, and at least in theory, everybody is quite right. Stereo is good. It is definitely a worthwhile improvement, and on every plane of listening you can think of. It definitely is a bargain, considering its present cost and the extensive doubling up of facilities that it requires. We should all be slapping each other's back and, in the ads anyhow, everybody is. Agreement, even if it is mostly expressed in those usual slick and meaningless phrases that greet every new audio development—the Ultimate in Tonal Realism, brings the Concert Hall right into your Living Room, a Thrill for the Entire Family (fam-ill-ee, it's pronounced by the admen) etcetc. OK, so we

Yet amid this monotonous flood of superlatives, we are seeing a strange growth, in the actual playing mechanisms, of true stereo and false stereo side by side under the very same publicity banners, in the selfsame lines and under the same brand names. It's a process that, shall I say, is



A nice fat triongle with you on the fat side.

screwily democratic-for the fact is that some of the cheapest and tinniest stereo softerings in some lines of these machines actually provide more true stereo potentiality than the cluttered behemoths of fancy furniture that fill up the higher sales levels in the very same lines.

Fat Triangle

It's so simple. Stereo, the stereo effect, depends first of all and beyond all else on separation—physical, real, spatial channel separation in relation to the listener. Stereo, as we all should know by now, is a fat triangle. The listener makes one point on that triangle, the apparent source (I say that advisedly) of each of the two basic channels make the other two points. Granted that there are complications, that room acoustics, reflections, can aid or de-

stroy or blur this tri-angle, that some systems are set up to make use of virtual images or reflected images. Even so—with all our ingenuity, we have not yet detached from the ourselves valid and basic stereo concept that is still the most useful approach to stereo listening. Speaker to the right, speaker to the left, listener in the middle, out front.

Some stereo phonographs provide for adequate separation, variably or inflexibly; others do not. And these last, judging by the goods now on display everywhere, are in the big majority. These handsome phonograph cabinets, you see, offer the greatest attraction imaginable on paper and in the ads—they let you have your cake and cat it too. "One-cabinet stereo"! That's what some of them call it. Now you can have stereo in all its wonderful somethingor-other without the inconvenience of those annoying two speaker boxes.

You can't always tell from the pictures, and my exploration of the department store and appliance outlets isn't at this point com-plete, but it's pretty sharp point.



Scrowny triangle

clear that in many stereo phonographs the two separate channels are reproduced separately at a distance of from a few inches to several feet, Wow! What superb stereo that gives! Real close-up.

As I remarked once before, as far back

as January, 1959, you can get an excellent and true stereo effect out of such a machine by resting your nose carefully on the bottom edge of the cabinet and opening both your ears wide. I mean it, I've tried

it. It works.

Or you can achieve the proper spatial triangle by emulating the stereo ads, à la Japanese, squatting yourself on the floor about two feet in front of the cabinet, your tiny little feet crossed neatly beneath you, the torso in upright stance, the ears alert. ... But if you are so utterly lazy as to move off and heave yourself into a sofa across the living room, you'll provide what might be called an infinitely acute triangle, so thin it borders upon a straight line with no width at all. That, my friends, has a

name-it's called mono. How many people who have bought stereo, or auditioned stereo, have in fact heard stereo I I honestly wonder. They say what you don't know won't hurt you. The modern parallel is that what you haven't heard you'll never want, and what you think you've heard you'll think you enjoy. People by the tens of thousands are now "enjoying" stereo on these happy terms.



. . . Resting your nose corefully on the bottom edge of the cabinet.

Zooming Curve

If you will look carefully at a few groups of our present stereo phonograph offerings I think you will find that a sort of stereo curve does exist, the curve of stereo potentiality. It has nothing to do with hi-fi and sound quality, which I maintain is almost completely beside the point here. Just separation.

(Sure, sound quality counts exactly as it has in the past. Yes, top hi-fi sound does perhaps convey somewhat more stereo message than low-fi sound, frequency-limited and full of distortion. But compared with the supreme importance—to stereo—of true spatial separation, not of vital account, though highly desirable. You will get far more stereo effect from two fifty-cent speakers six feet apart than from two hundred-dollar speaker systems two feet apart, and that is that.) This curve that I mention is a funny

one. At the very bottom of the price scale, the curve is high. Lots of stereo. In the middle, where we get to the fancy middle priced cabinetry from \$100 up to perhaps \$300 or so, the curve zooms down, down, almost to the rocky bottom of sheer mono-style stereo listening. Then, strangely, the curve at last starts upwards and at a thousand dollars or more you'll find some pretty



Over 1 MILLION EICO instruments in use



HF81 Stereo Amplifier-Preamplifier selects, HF81 Stereo Amplifier-Preamplifier selects, amplifies, controls any stereo source & feeds it thru self-contained dual 14W amplifiers to a pair of speakers. Provides 28W monophonically, Ganged level controls, separate balance control, independent bass & treble controls for each channel. Identical Williamson-type, push-pull EL84 pcwer amplifiers. "Excellent". SATURDAY REVIEW; HI-FI MUSIC AT HOME. "Gutstanding quality... extremely versatile." ELECTRONICS WORLD LAB-TESTED. Kit \$69.95. Wired \$109.95. Includes cover.

Includes cover

HF85 Stereo Preamplifier is a complete, master HF85 Stereo Preamplifier Is a complete, master stereo preamplifier-control unit, self-powered for flexibility & to avoid power-supply problems. Distortion borders on unmeasurable even at high output levels. Level, bass, & treble controls independent for each channel or ganged for both channels. Inputs for phono, tape head, mike, AM, FM, & FM-multiplex. Gne each auxiliary A & B input in each channel. Switched-in loudness compensator. 'Extreme flexibility. . a bargain.'—
H-F1 REVIEW. Kit \$39.95. Wired \$64.95. Includes cover.

New MF87 70-Watt Stereo Power Amplifier: Dual 35W power amplifiers of the highest quality. Uses top-quality output transformers for undistorted response across the entire audio range at full power to provide utmost clarity on full orchestra & organ. IN distortion 1% at 70W, harmonic distortion less than 1% from 20 to 20,000 cps within 1 db of 70W, Ultra-linear connected EL3A output stages. & surgistor-protected silicon diode rectifier power supply. Selector switch shooses mono or stereo service; 4, 8, 16, and 32 ohm speaker taps, input level convols; basic sensitivity 0.38 volts. Without exaggeration, one of the very finest stereo amplifiers available regardless of price. Use with self-powered stereo preambiller-control unit (HF85 recommended). Kit \$74.95. Wired \$134.95. Wired \$73.95. Wired \$73.95. New HF87 70-Watt Stereo Power Amplifier: Dual

Wired \$74,95, FM Tuner HFT90: Prewired, prealigned, tempera-ture-compensated "front end" is drift-free. Pre-wired exclusive precision eye-tronic® traveling tuning indicator. Sensitivity: 1.5 uv for 20 db quieting; 2.5 uv for 30 db quieting, full limiting

from 25 uv. IF bandwidth 260 kc at 6 db points. Both cathode follower P FEE ...

from 25 uv. IF bandwidth 260 kc at 6 db points. Both cathode follower & FM-multiplex stereo outputs, prevent obsolescence. Very low distortion. "One of the best buys in high fidelity kits." — AUDIOCRAFT. KIt \$39.95". Wired \$65.95". Cover \$3.95. "Less cover, F.E.T. Incl. New AM Tuner HFT94. Marches HFT90. Selects "hi-fi" wide (20c – 9kc @ – 3 db) or weakstation narrow (20c – 5kc @ – 3db) bandpass. Tuned RF stage for high selectivity & sensitivity; precision eye-tronic® tuning. Kit \$39.95". Wired \$65.95. Incl. Cover & F.E.T. New FM./AM Tuner HFT92 combines the re-

Kit 339.95. Wired \$65.95. Incl. Cover & F.E.T. New FM/AM Tuner HFT92 combines the re-nowned EICO MFT90 FM Tuner with excel-lent AM tuning facilities. Kit \$59.95. Wired \$94.95. Includes cover & F.E.T. New AF-4 Stereo Amplifier provides clean 4W per channel or 8W total output. Inputs for ceramic/crystal stereo pick-ups. AM-FM stereo, FM-multi stereo. 6-position stereo/mono selec-tor. Clutch-concentric level & tone controls. Use with a pair of HFS-5 Speaker Systems for good quality, low-cost stereo. Kit \$38.95. Wired \$64.95. MF12 Mono Integrated Amplifier provides com-

quality, low-cost stereo. Kit \$38.95. Wired \$64.95. MF12 Mono Integrated Amplifier provides complete "front-end" facililles and true high fidelity performance. Inputs for phono. Lape head, TV, tuner and crystal/ceramic cartridge. Preferred variable crossover, feedback type fone control circuit. Highly stable Williamson-type power amplifier circuit. Power output: 12W continuous, 25W peak. Kit \$34.95. Wired \$57.95. Includes cover

New HFS3 3-Way Speaker System Semi-Kit complete with factory-built 3/4" veneered plywood (4 sides) cablet. Bellow-suspension, full-inch excursion 12" woofer (22 cps res.), 8" mild-range speaker with high internal damping cone for smooth response, 31/2" cone tweeter. 21/4 cu. ft. ducted-port enclosure. System Q of 1/2 for smoothest frequency 8 best fransient response. 32-14,000 cps clean, useful response. 16 ohms impedance. HWD: 261/4", 131%", 143%". Unfinished birch 372.50. Wallout, mahogany or teak \$37.50.

New HFS5 2-Way Speaker System Semi-Kit complete with factory-built 3/4" veneered plywood (4 sides) cabinet. Bellows-suspension, 5/4" excur-



70W Stereo Power Amplifier HF87 28W Stereo Power Amplifier HF86


FM Tuner HFT90 FM/AM Tuner AM Tuner HFT94 HFT92

sion, 8" woofer (45 cps res.), & 31/2" cone tweeter, 11-a cu. ft. ducted-port enclosure. System Q of V2 for smoothest frequency & best fransient response. 45-14,000 cps clean, useful response. PWD: 24", 12/2", 10/2", Untrinshed birch \$47.58. Walnut, mahogany or leak \$59.50. MFS1 Bookshelf Speaker System complete with factory-built cabinet. Jensen 8" woofer, matching Jensen compression-driver exponential horn tweeter. Smooth clean bass; crisp extended highs. 70-116,000 cps range. 8 ohms. HWD: 23" x 11" x 9". Pr ce \$39.95.

HFS2 Omni-Birectional Speaker System (not illus.) HWD: 36", 15½", 11½", "Eminently musical", -HIGH FIDELITY, "Fine for stereo", -MODERN HI-FI. Comp etely factory-built, Mahogany or wal-nut \$139.95. Blond \$144.95.

EICO, 33-00 Northern Blvd., L.I.C. 1, N. Y. SHOW ME HOW TO SAVE 50% on 65

models of top quality: Hi-Fi Test Instruments "Ham" Gear Free STEREO Hi-Fi Guide Send FREE catalog & name of neigh-
borhood EICO dealer.
ADDRESS ZONE STATE
to the EICO Hour, WBAI-FM, N. Y. 99.5MC



Yes, AUDIO is publishing a cookbooknot that we intend to extend the subject of gastronomy to include recipes in future pages of AUDIO.

You may ask ... why?

And we would answer-Simply because we feel that people who read AUDIO, and enjoy the finest quality music reproduction also enjoy really good food on their tables.

Your next question may be... Is it a different kind of cookbook?

Of course our reply would be—Yes! Oh, it doesn't have a revolutionary format and it appears to look like any ordinary cookbook. But, the secret of its goodness is the recipes that fill its 148 pages... recipes responsible for the heart warming, flavorsome, homespun aromas experienced only in the kitchen of an Adirondack country home.

The name of the book is PLACID EATING, and it is chock full of palate-tempting recipes compiled by Climena M. Wikoff, owner of the Mirror Lake Inn...at (you guessed it) Lake Placid, New York.

Actually, the first edition (now out of print) was discovered by Mr. AUDIO (C. G. McProud) during his stay at Mrs. Wikoff's Mirror Lake Inn, where, in Mr. McProud's own words—"...every meal is so tasty that eating becomes a real joy, where each night's dessert excels the one from the night before, where one has to

push himself away from the table before upsetting the daily calorie count."

Here is a cookbook that will enable you to recreate in your own homes superb dishes experienced only at the Mirror Lake Inn—dishes like Lake Trout Baked In Wine and Adirondack Apple Pie, recipes for which are reproduced below—

LAKE TROUT BAKED IN WHITE WINE

Remove heads and tails from a 2-pound fish. Split open down beats and rinse well. Remove backbone and rab inside with lemons salt, pepper and thyme to taste. Knead 1 tabletpoon of butter and anchovy paste the size of a large pea; placing misture inside fish. Place fish in a greased baking pan and cover with ½ cup of white wine. Bake 25 to 30 minutes in moderate oven. 350 degrees. Baste frequently. Garnish with parsley and lemon and serve with plain boiled porators.

ADIRONDACK APPLE PIE

1 c. sugar 2 theps sifted flour 1/2 tsp. grated nutmeg 1/2 c. orange juice 3 theps white corn syrup 6 to 8 tart apples, thinly sliced pastry

Ye c. orange juice patry

Ye c. orange juice patry

Ye c. melted butter

Mix together the sugar, flour, nutmeg, orange juice, corn
syrup and melted butter. Add the sliced apples and mix thorough
ly. Butter a pie pan heavily before putting in your pastry. Fill the
pie shell with the apple mixture and make pastry strips for the
top which should be dipped In melted butter before putting on
the pie. Bake in 400 degree oven for 15 minutes: reduce heat to
250 degrees and hake \$5 to 40 minutes longer.

This colorful book, plastic bound for easy handling, will contribute many wonderful adventures in food for everyone in the family. Order a copy today, the Ladyof-the-house will adore you for it. Incidentally...it makes a wonderful gift for anyone. PLACID EATING, 152 pages, Plastic Bound: \$3.95.



true stereo, worthy of professional attention.

It works this way. The cheapest stereo phonographs, most of them, are of several types that virtually require at least one speaker to be detachable. Space limitations. Often, both are detachable, or at least can swing out and away from the body of the machine. In a large number of these attractive beach-portable, collegiate-type phonographs it is indeed possible to place the two stereo sound-sources at any convenient and workable distance. That does it (Also, you tend to sit closer to them)

it. (Also, you tend to sit closer to them.)
But—in the very same lines—when you raise your sights to higher prices you begin to run into cabinetry. And right there you smash straight into the critical area where the maker's conscience really must battle with sales appeal. Ouch—how it must hurt! A beautiful early-American or French Provincial cabinet and the designer is supposed to build separation into it | How ? Aesthetically impossible-and who wants a second beautiful early-American cabinet, just as big? (Who wants a pint-size early-American half-cabinet, either, to house that second speaker in less space and at less cost?) There's your fine furniture product just crying for two neatly placed speakers at symmetrical points of vision, say two feet apart, and that's where you'll likely find

How hideous, to destroy the early-American or French Provincial style by forcing the speaker placements further apart! Yet many makers' consciences have gone that far; there are phonographs by the dozen with an ugly blank area in the middle and two grill-cloth or plastic-covered speaker vents at the far sides of the cabinet. Ugly as sin, but you do get maybe another foot of width out of your cabinetry. Three feet. The curve moves upwards a tiny bit. You can get real stereo out of these machines if you move your living room chair close. Blow smoke right into the stereo singers' mouths.


Then, you see, we proceed on upwards into the fancier ranges. "Fancier" means, of course, more gadgetry and (variably) better innards. But even more important, it means bigger.

Don't think I'm optimistic enough to think that the more expensive machines are bigger specifically in order to provide wider stereo separation. They are bigger for a more compelling reason—to look more impressive.

But it so happens that in this respect you can actually have your cake and eat it. The whopping, wall-filing stereo monsters, complete with built-in bar and TV, do in plain fact offer potentially excellent stereo (quite aside from their insides) merely by being big—i.e., wide. Their separation is adequate for most living rooms, though portability, flexibility of the speaker placement, is something else again. These big sets often give you six feet of separation, which is just about enough—barely.

There's only one flaw in this last rising section of the curve. It would rise higher if the size of living rooms didn't tend to increase right along with the size of the machines. A seven-foot steree-bar-TV is as likely as not to land against one wall of a palatial fifty-foot living room, with couching facilities off thirty feet or so! Not much of a listening triangle there.

Now I will admit that a number of home machine makers have really tried to do something about the problem of speaker separation. Of course for most of us the only solution is also the most elementary and the simplest—components, plus two (Continued on page 48)



The 661 is available in two models—the 661A with a

30/50 ohm impedance and the 661B with 30/50,

150/250, or 20,000 ohm impedance, selected by
a convenient impedance control switch.
Frequency response is guaranteed from 30
to 15,000 cps. Prices: \$49.50 (661A); \$59.40 (661B)

Model 25B microphone stand: \$12.00

661 OMNIDIRECTIONAL, DYNAMIC

ALTEC LANSING CORPORATION, Dept. 1A
1515 S. Manchester Ave., Anaheim, Calif.
161 Sixth Ave., New York City 13, N.Y.
a subsidiary of Ling-Altec Electronics, Inc.

12-92

high fidelity recording where quality is a must.

EDITOR'S REVIEW

THREE-CHANNEL STEREO

ISLEADING ADVERTISING—to use a generous term—of "three-channel" stereo has crept into the papers these last few months, and finally the National Better Business Bureau has made an endeavor to secure agreement among phono manufacturers to discontinue the practice. Reports indicate that some of the manufacturers consider the "three-channel" gimmick to give them some edge over others in the same field, and these seem to be reluctant to conform to the NBBB's suggestions.

The misnomer has shown up in two separate forms, both wrong. No one who is technically familiar with stereo tapes and discs is going to be fooled for a minute, but then when one becomes familiar with the audio art he is not likely to become a customer of the products which are being described inaccurately anyhow. Threechannel tape is regularly used for master recordings -with both Ampex and Sony offering three-channel half-inch tape machines for that purpose; not priced for home use, however-but it is rare that such a tape is ever used outside the recording studio. To the best of our knowledge, no one has yet figured out a practical way of making a three-channel disc, although it should be theoretically possible to record three or four channels by a combination of the 45/45 groove geometry with the high-frequency earrier system developed by Jerry Minter, Obviously it would also be possible to broadcast three channels, with one on AM, one on FM, and one on either FM multiplex or TV. If four channels are necessary we could use all of them, and with the upcoming two-channel (for stereo) AM system it would be possible to have five or six altogether, depending on how many multiplex channels were to be employed.

However, none of these methods has yet been used for more-than-two-channel broadcasts, we believe—at least not commercially. And besides, we fail to see why three channels are needed, if we use the word *channel* in the stricter technical sense. The advertising in question has referred to two separate types of loudspeaker operation, and has degenerated into the three-channel designation for lack of a better name. All Audio readers are familiar with both of the loudspeaker arrangements described as "three-channel"—one simply

mixes part of the signal from each normal channel and feeds the combination into a center loudspeaker, while the other employs a single woofer which is fed with the low frequencies from both channels, using two separate tweeters for the individual high-frequency outputs from the right and left channels.

The basic problem seems to be attributable to a lack of precise usage of the English language—in other words, what do you call the so-called "three channel" system? In this day of three, four, or even five separate loudspeakers in even the lower priced console phonographs for each channel of production, the simple term "three speaker" is not correct, either, even though we took that easy way out in Mr. Canby's Audio ETC. for this month. His original manuscript employed the term "three-channel" throughout whereas he actually meant three loudspeakers although each loudspeaker might be composed of two or more separate loudspeaker mechanisms. To avoid the incorrect use of "three-channel," we changed all of his nomenclature except the first few, which we put in quotes.

We feel that the term "three-channel" when applied to sets using three loudspeakers or three loudspeaker systems in whatever form is, to say the least, misleading; we hope that the manufacturers who use the term are themselves mislead and that they are not intentionally attempting to deceive the public. Fortunately, stereo gave manufacturers a new word to publicize, and now those who make what is legitimately called high fidelity can again put the stress where it belongs—on high fidelity. Sufficient proof of the misconception in the public mind is the fact that a customer will come in and say, "I don't want high fidelity. I want stereo." He can have both, of course, but he doesn't always get it.

MODEST ADVERTISING

One good sign we noticed last month portends a return to honesty in advertising, anyhow. In a New York newspaper we ran across an ad which offered a portable phonograph which wasn't called "high-fidelity" nor even "hi-fi." Of course, it sold for \$9.77, which may be the reason. It seems there is an unwritten law about these things. You can't call it "hi-fi" unless the price is \$9.95 or higher.



Here is more for the best of everything in quality record reproduction—the more that makes the difference! more output!...more channel separation!... more response...more record life! In short—more to enjoy because there's more quality for more listening pleasure. Without question, Pickering's Collectors' Series 380 is the finest—with more features and more flexibility than any other stereo pickup in the world.

COLLECTORS' SERIES 380. Totally new and unique to high fidelity is the "Collectors' Ensemble"...a complete quality "pick-up-package" for reproduction of all records—stereo, microgroove, 78's.

OUTPUT: 15 mv per channel. CHANNEL SEPARATON: 30-35 db. FREQUENCY RESPONSE: + 2 db 20-20,000 cycles. SIGNAL TO NOISE RATIO: -656 db below reference. TRACKING FORCE: "A" type stylus-2-5 grams; "C" type stylus-3-7 grams.

Model 380E Collectors' Ensemble includes the Stanton Stereo FLUXVALVE with 3 "V-GUARD" styli for stereo, microgroove and 78 rpm records. \$50.00 Model 380A includes Stanton Stereo FLUXVALVE with D3807A "V-GUARD" stylus for transcription arms. \$34.50 Model 380C includes Stanton Stereo FLUXVALVE with D3807C "V-GUARD" stylus for auto-changer arms. \$29.85



Only the Stanton Stereo FLUXVALVE features the safe, comfortable, easily replaceable stylus assembly.

*PICKERING-for more than a decade—the world's most experienced manufacturer of high fidelity pickups...supplier to the recording industry.

†PICKERING AUTOMATED CRAFTSMANSHIP


FLUXVALVE,GUARD.GUARD. UNIPOISE PAG (TM)

For example, the 380 is fully encapsulated in radiation-proof precious mu-metal for absolutely hum-free performance in any record player regardless of type—make-model. The only true way to judge a high fidelity component is to compare it with another... measure its performance with the most vital instrument of all...the ear. For—those who can hear the difference choose PICKERING*.

PRO-STANDARD SERIES 371. Now, the new and revolutionary PAC† technique developed by PICKERING has effected economies in manufacture which permit a reduction in the price of the Pro-Standard Series...an industry standard and the universal choice of professionals. Features four coil push-pull hum rejection circuit.

OUTPUT: 10 my per channel. CHANNEL SEPARATION: 20-25 db. FREQUENCY RESPONSE: 20-15,000 cycles. TRACKING FORCE: "A" type stylus—2-5 grams; "C" type stylus—4-7 grams.





SHIP WITHOUT AN OCEAN


How do you lay a cable on the ocean floor—a cable that is connected to scores of large, heavy amplifiers? How do you "overboard" such a system in a continuous operation, without once halting the cable ship?

Bell Telephone Laboratories engineers must answer these questions in order to lay a new deep-sea telephone system designed to carry many more simultaneous conversations. They're experimenting on dry land because it is easier and more economical than on a ship. Ideas that couldn't even be attempted at sea are safely tested and evaluated.

In one experiment, they use a mock-up of the storage tank area of a cable ship (above). Here, they learn how amplifiers (see photo right), too rigid and heavy to be stored with the cable coils *below* decks, must be positioned *on* deck for trouble-free handling and overboarding.

Elsewhere in the Laboratories, engineers learn how best to grip the cable and control its speed, what happens as the cable with its amplifiers falls through the sea, and how fast it must be payed out to snugly fit the ocean floor. Oceanographic studies reveal the hills and valleys which will be encountered. Studies with naval architects show how the findings can be best put to work in actual cable ships.

This work is typical of the research and development effort that goes on at Bell Laboratories to bring you more and better communications services.



Experimental amplifier about to be "launched" from "cable ship." Like a giant string of beads, amplifiers and connecting cable must be overboarded without stopping the ship.



BELL TELEPHONE LABORATORIES

WORLD CENTER OF COMMUNICATIONS RESEARCH AND DEVELOPMENT

Universal Feedback Amplifier Circuit

ARNOLD J. KAUDER*

A simple amplifier of exceptional performance which should be adequate for practically any installation is the basis for this article, but its greatest value lies in the "universal" instructions for adjusting any feedback amplifier.

THE AMPLIFIER to be described has performed well with five different output transformers, which has led the writer to use the designation "universal." The amplifier has in each case been found completely stable with (a) no load, (b) 8-ohm resistive load, (c) 8 ohm loudspeaker load, and (d) a 0.1 µf capacitor load added to any of the load conditions of (a), (b), or (c) above. The feedback factor employed has been 20 db ±1 db.

Few of the "Williamson Type" and other amplifiers seen by the author have been capable of meeting such a stability test. Breathing of the loudspeaker cone, due to very-low-frequency oscillations, and supersonic oscillations readily seen on an oscilloscope are all too common. Either type of oscillation can produce negative charges on the grid sides of the output-tube coupling capacitors, with distortion and limited power output resulting. Marginally stable amplifiers have also been observed which do not normally oscillate, but are highly regenerative at extreme frequencies and do oscillate

* Principal Engineer, Bendix Aviation Corporation, North Hollywood, California. when audio signals with steep leading edges on the waveforms are fed to the input terminals.

A brief history of the development of the circuit is believed to be of interest and is as follows:

Development

The author was a "high fidelity" fan many years ago and is still not ashamed of the performance of a class-A pushpull 2A3 triode amplifier (power output of 7 watts) still on hand. After a lapse of 10 years, a reviewed interest in high fidelity led to a study of feedback and the present day amplifiers which have achieved recognition in the literature. The writer found to his annoyonce that it was not possible to duplicate a published amplifier circuit and employ a different output transformer and a more compact layout-unless extensive redesign of the coupling and feedback eircuits was carried out.

The author then made an analysis of the problems in the design of feedback amplifiers and established the following principles for his own amplifier.

1. It should have as few stages as

possible to achieve the required gain. Extra stages contribute phase shifts at low and high frequencies which reduce the inherent stability of the amplifier.

- 2. The simplest possible circuitry should be employed. Additional components which are not necessary simply add to the cost, complication, and potential for failure.
- 3. The output stage should be biased for Class A operation. It is not generally realized that plate current cutoff in a power output tube biased to AB operation can cause ringing and oscillation, as well as other forms of distortion due to the steep wavefronts in the output-transformer current waveform.
- 4. Multiple feedback paths should be employed, rather than a single path from output to the input, to achieve maximum stability.
- 5. Although the author is of the school which believes that a power output of 6 watts is adequate for the home, a power output between 15 and 20 watts should be employed to assure near-perfect linearity at the normal maximum 5-watt home listening level and to allow a reserve margin of power to compensate for tube aging, inefficient or mismatched speakers and other variables.

Circuitry

The schematic of the resulting amplifier is shown in Fig. 1, and its power supply in Fig. 2. It consists of a pentode voltage amplifier directly coupled to a split-load triode phase splitter, which is resistance coupled to the push-pull output pentodes. Actually, the amplifier may be thought of as the simplest twostage pentode resistance-coupled type, with the phase splitter added to convert the design to push-pull operation. This simple straightforward design is neither startlingly new or even original, but fulfills admirably the requirement of the least possible number of stages and coupling networks. This is the initial key to stability in a feedback amplifier. The final key to the high level of stability lies in the three feedback paths, which will be discussed in a later paragraph.

To satisfy the Class A and power design requirements, the output tubes had

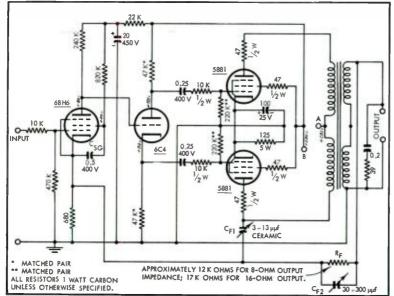


Fig. 1. Schematic of the author's "Universal" feedback amplifier.

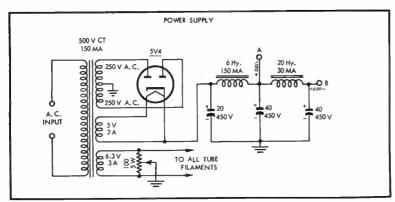


Fig. 2. Power supply for the "Universal" amplifier.

to be beam power tubes of the 6L6 type, with improved construction as exemplified in the type 5881 and 6L6GB. No available triodes are capable of providing either the high gain, or the power output in Class A operation which heam power tubes provide-and provide with modest power-supply and driver-stage requirements. Stabilizing resistors of suitable values are employed in the grid, screen grid, and plate circuits. The tubes are self-biased, since fixed bias does not appear to offer any advantage with beam-power tubes, while self bias permits the use of higher impedance in the grid circuits, with less loading of the driver stage.

The push-pull output stage is driven by a split-lond or cathodyne phase splitter employing a type 6C4 miniature triode. After considerable study of phase splitters, this type is considered by the writer to be superior to all others, including the cathode-coupled inverter—actually the only other type deemed worthy of consideration. There has been much talk about unhalance of the cathodyne phase inverter at high frequencies, but after reference to the available literature, the author considers this to be much talk not based on adequate investigation.

Actually, the equivalent source impedance of either output channel is1

$$R_0 = \frac{r_P R_L}{r_P + R_L (\mu + 2)} \tag{1}$$

Substituting a value of 56,000 ohms for R_L , 10,000 ohms for r_P and 19.5 for μ as applicable for the 6C4 tuhe employed in this amplifier,

$$R_0 = \frac{10,000 \times 56,000}{10,000 + 56,000 \text{ (19.5 + 2)}}$$
= 460 ohms approximately.

The output capacitances Co for each channel are, respectively¹ Plate Channel

$$C_0 = 2C_{pk} + C_{gp} \left(1 + \frac{1}{A}\right) \qquad (2)$$

Cathode Channel

$$C_0 = 2C_{pk} + C_{gk}\left(\frac{1}{A} - 1\right) + C_{hk} \quad (3)$$

where A = the channel gain of approximately 0.9

and $C_{pk} = \text{plate-to-cathode}$ tube capacitance

 $C_{gp} = \text{grid-to-plate tube capacitance}$ $C_{gk} = \text{grid-to-cathode tube capacitance}$

Chk = heater-to-cathode tuhe capaci-

For a 6C4 triode

 $C_{pk} = 1.3 \mu \mu f$

 $C_{gp} = 1.6 \, \mu\mu f$

 $C_{gk} = 1.8 \mu \text{mf}$

 $Chk = 2.5 \mu\mu f$

Substituting these values in Eqs. (2) and (3):

Plate channel

$$C_0 = 2(1.3) + 1.6\left(1 + \frac{1}{0.9}\right) = 5.96 \text{ }\mu\mu\text{f}$$

Cathode channel

$$C_0 = 2(1.3) + 1.8 \left(\frac{1}{0.9} - 1\right) + 2.5 + 5.28 \text{ muf}$$

If these output capacitances are added to values of 10 µµf for wiring and 10 uuf for the input capacitance of the power output tubes, the total shunting capacitance of the two channels are 25.96 µµf and 25.28 µµf respectively, a difference of 0.68 µµf or approximately 1.5 per cent. Referring back to Eq. (1), the value of 460 ohms equivalent source impedance Ro with a shunting capacitance of 30 µµf will result in an output within 3 db of mid-frequency output beyond 10 mc, well outside the range of any audio amplifier this citizen ever wishes to possess. Any unbalance within the range up to a few hundred kilocycles is considered negligible.

As employed, the cathodyne splitter contributes little phase shift, is virtually free of distortion itself, is easily balanced with two matched load resistors and readily meets the driving requirements of 30 volts peak-to-peak output for the two power output tubes. The

phase splitter is direct coupled to the input amplifier tube, a high transconductance type 6BH6 miniature pentode. The design of the first stage is conventional. However, the screen grid potential is chosen to permit operation with a relatively low value of bias resistor in the tube cathode circuit, to reduce the impedance of the main feedback network.

While it is believed that other triode and pentode tubes of similar characteristics may be employed in the first two stages, the 6B116 and 6C4 were chosen because they have low heater currents (150 ma), which have been found to minimize hum problems.

Reasons for Stability

The high degree of stability in this amplifier is achieved by means of three negative feedback paths of the simplest type as described below:

- (a) The first stage has an unbypassed cathode resistor, which constitutes the first path providing negative feedback.
- (b) A small adjustable capacitor Ct_I (3-12 µµf) connected between the plate of one output tube and the cathode of the input amplifier tube, provides the second negative feedback path. This path provides considerable feedback at the supersonic frequencies, eliminating the peak found in this region as the feedback factor is increased.
- (c) The third feedback path is provided by a voltage divider connected across the output transformer, consisting of the feedback resistor Rt and the 680-ohm unbypassed cathode resistor of the input pentode amplifier tube.

An adjustable capacitor Ct_2 (30–300 µµf) is connected across the feedback resistor to provide control of the feedback factor at the higher frequencies below the peak leveled by Ct_1 discussed above.

Adjustment Procedure

The following procedure should be employed to adjust the feedback networks for stable operation of the Universal Amplifier.

- 1. With Ct_1 , Ct_2 and the main feedback resistor Rt, disconnected, run a response curve on the amplifier with a 4-, 8-, or 16-ohm resistor connected to the proper amplifier-output terminals. Depending on the quality of the output transformer, the response should be level within about 3 db (30 per cent approximately) of the midrange response (400 to 1000 cps) to about 10,000 cps or higher. Any reasonable audio oscillator covering from 20 to 100.000 cps is suitable.
- 2. Connect a 25,000-ohm variable resistor to maximum resistance as Rt and note whether the amplifier gain decreases. If it increases, reverse the out-

^{1 &}quot;Radiotron Designer's Handbook." Edited by H. Langford-Smith, Fourth Edition, p. 330.



Fig. 3. Top view of the amplifier described.

put tube plate connections to the output transformer, or reverse the connections to the secondary winding of the output transformer.

- 3. Decrease the value of Rt slowly and look for a peak in the response of the amplifier in the high frequency ranges (usually found at about 40,000 cps or higher).
- 4. Connect Ct₁ and adjust as required to eliminate the high-frequency peak discussed above.
- 5. Continue to decrease R_t and readjust Ct_1 as required until the amplifier gain is reduced to one tenth of the value without feedback. This is a feedback factor of 20 db. With all but the highest quality output transformers a second response peak, in the frequency range somewhere between 17 and 30 kc will usually become evident. This peak will be considerably broader than the first response peak.
- 6. Connect Ct₂ and adjust as required to level the second peak.
- 7. Check the amplifier frequency response again and make slight readjustments of Ct_1 and Ct_2 as required to level any rises in the response curve. Connect the loudspeaker in place of the load resistor and repeat this step.
- 8. The amplifier may now be given the acid test of connecting capacitors across the output terminals. If the amplifier is not stable with at least a 0.02 μ f capacitor across the output terminals further adjustments of Ct_1 and Ct_2 should be made as necessary. Rt and Ct_2 should now be measured and replaced with fixed value components.

If a peak in the low-frequency response of the amplifier becomes evident during the feedback adjustments, the value of the screen-to-cathode bypass capacitor C_{sg} of the input pentode amplifier may be reduced (in one case from 0.5 μ f to 0.05 μ f) to level the low-frequency response.

Feedback factors as high as 40 db (a reduction of 100:1 in gain) have been achieved with high-quality transformers. However, the amplifier then requires a 10-volt rms input signal for 15 watts output, whereas approximately one volt is sufficient for full output with 20 db of feedback. No difference in listening performance has been discernible with

increase of the feedback factor beyond 20 db.

If any perfectionist (more power to such) does not accept the balance of the cathodyne phase splitter as being adequate, he may achieve theoretically perfect balance by adding a small adjustable capacitor across the cathode load resistor and check for perfect balance in the megacycle region. However, no test instruments should be connected to the cathodyne inverter itself, or the inherent added capacitance will invalidate the test results. The balance measurements must be made at the plate terminals of subsequent stages.

The author has tried the "ultra-linear" connection of the output tubes but has observed no advantage in performance to compensate for the reduction in gain. Those who prefer this method of output tube operation may change the bias resistor to a value approximating that for triode operation of the output tubes and follow otherwise the procedure outlined in this article.

This amplifier has been termed "Universal" since it is believed capable of




Fig. 4. Bottom view of the author's amplifier.

producing the optimum performance which is obtainable from any output transformer of suitable impedance ratios. There is no reason to believe that larger and smaller power tubes than the type 5881 cannot be used with equal success. However, the author takes a dim view of any type of operation of the output tubes except class A unless the output transformer is a top-grade unit and the screen grids of the output tubes are fed from a regulated power supply.

Additional Suggestions

The following notes are offered to prospective builders of the Universal Amplifier.

Note 1: The network across the transformer output terminals is intended to provide increased stability at high frequencies with no load. It is not needed with the best output transformers.

Note 2: It is recommended that all grounded leads be made to a common buss bar, which is isolated from the chassis except at the ground terminal of the input connector.

Note 3: No bias balancing control for the output tubes has been employed, since the 6L6GB and 5881 tubes seem to be quite uniform.

Note 4: The center tap of the 100-ohm balance potentiometer connected across the heater winding is grounded, since this connection makes hum inaudible with the ear at one foot from the loud speaker. With different tubes or a different layout, it may be advisable to return the potentiometer center tap to a positive potential, which may be provided by a resistive voltage divider at the output of the power supply. Positive potentials up to about 55 volts may be investigated for minimum hum.

Note 5: The author's speaker system calls for an 8-ohm output impedance and this was provided on each output transformer used. Values of 16 or 4 ohms will require a different value of feedback resistor Rt. The primary impedance should be between 5000 and 7000 ohms for type 5881 and similar tubes.

Distortion and intermodulation measurements have been made, but will not be presented in this article. Suffice that the amplifier is essentially distortionless up to the overload point of the output tubes or transformer, whichever is reached first. The frequency response is flat from the low-frequency limit of the output transformer to somewhat higher than the resonant frequency of the output transformer, beyond which the response falls smoothly at a rate of 6 to 10 db per octave. The resonant frequencies of the transformers used have ranged from approximately 38 to 100 kc.

Figures 3 and 4 are top and bottom views of one version of the Universal Amplifier which provides plate and filament power for a large AM-FM radio phonograph console, and therefore uses two 5V4G rectifier tubes.

Figures 5 and 6 are views of a second version of the Universal Amplifier using silicon rectifiers in the power supply. Masking tape used to protect the paint finish of the transformers during construction is shown in Fig. 5 as a useful suggestion.



Fig. 5. Another embodiment of the "Universal" amplifier—this one uses silicon rectifiers in the power supply section.

FROM THE ARCHIVES OF BELL TELEPHONE LABORATORIES

What's a Good Loudspeaker?*

Engineers have been concerned with loudspeaker response measurements for many years, as will be seen from this article which is over thirty years old. However, the principles of measurements remain the same today.

L. G. BOSTWICK**

HAT constitutes a good loudspeaker? To answer this question there is needed a more precise method of ascertaining the capabilities of a loudspeaker than is provided through a mere listening test. While the ear is, of course, the final judge of the merits of a loudspeaker, it is quite unsatisfactory as a means of analysis. One loudspeaker may sound better or worse than another with which it is directly compared, but to describe or specify in a definite manner the peculiar characteristics which distinguish one from the other is usually exremely difficult unless the two are widely different. Furthermore, a direct comparison between two devices is necessary, and the magnitude of the difference is always a matter of opinion in comparisons of this sort.

On the other hand, acoustic measurements on loudspeakers are complicated by a wide variety of acoustic factors which must be properly considered in order that such measurements be indicative of the capabilities of these loudspeakers. Such factors as peculiarities in the distribution of the sound energy by the loudspeaker, and sound reflection, absorption and interference effects due to the measuring room enclosure, may cause large variations in the results obtained. When these

*Reprinted by permission from Bell Laboratories Record, May, 1929. **Research Department, Bell Telephone Laboratories.

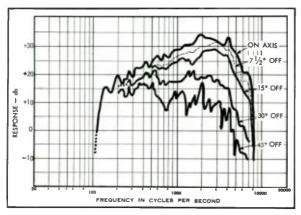


Fig. 2. Responsefrequency characteristics of 115-cps cutoff exponential horn with movingcoil receiver. Measured outdoors 12 feet from horn mouth at specified angles to horn axis.

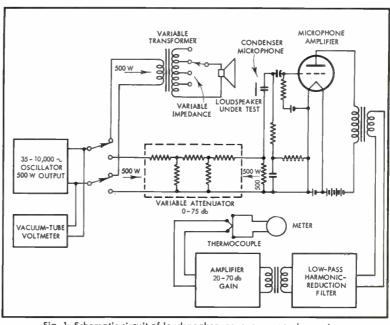


Fig. 1. Schematic circuit of loudspeaker response measuring system.

factors are not taken into consideration, acoustic measurements may give entirely misleading information. The measurements and discussion which follow illustrate the magnitude and character of some of the more important acoustic considerations involved in determining what constitutes a good loud-speaker.

Methods of Measurement

The system used in making these measurements is shown diagrammatically in Fig. 1. The available power output of the oscillator is kept constant at all frequencies by means of a vacuum-tube voltmeter. With the oscillator connected to a loudspeaker, through the transformer, the gain of the amplifier associated with the thermocouple is adjusted at different frequencies until a midscale deflection of the meter is obtained as a result of the voltage generated by the condenser microphone. After each adjustment, the oscillator is switched

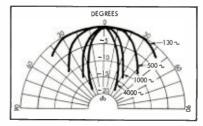
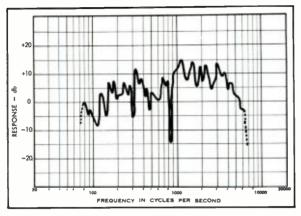


Fig. 3. Polar curves from data of Fig. 2.



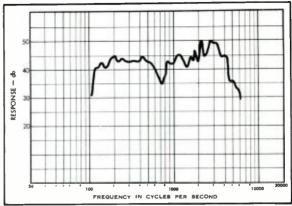


Fig. 4 (left). Response-frequency characteristic of 115-cps cutoff exponential horn. Measured outdoors on horn axis two inches from mouth, Fig. 5 (right). Response-frequency characteristic of 3½-inch piston-diaphragm loudspeaker. Measured 12 feet from diaphragm, in highly absorbing room.

room enclosures are absent. Such meas-

urements appear in Figs. 2, 3 and 4, for

a 115-eps cut-off exponential horn with

from the loudspeaker to the input terminals of the attenuator, and the attenuator is adjusted to give the same meter deflection. Variations in the attenuator settings with frequency show the variations in the performance of the loudspeaker in decibels.¹

Performance curves obtained for the same loudspeaker by such a procedure may differ widely, due primarily to three causes. These are: variations with frequency in the energy distribution of the sound field of the loudspeaker; wave interference at the condenser-microphone position due to sound reflections from the walls of the measuring room or to a difference in distance from the microphone to different points on the radiating surface; and variations with frequency in the energy-absorbing power of the measuring room.

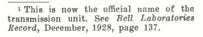
The magnitude of variations in the sound field distribution can be shown from measurements obtained outdoors in an open field where the effects of any

a loud-speaking receiver of the movingcoil type. Figure 2 shows response curves obtained when the condenser microphone is placed twelve feet from the center of the horn mouth and at different angles from the axis. As the microphone is moved away from the horn axis, the response at the higher frequencies becomes less, while at low frequencies the change is slight. This is because the angle subtended by the sound field becomes smaller the higher the frequency, and the sound energy is increasingly concentrated along the horn axis. Thus a response-frequency characteristic of almost any desired trend may be obtained by suitably locating the condenser microphone. Figure 3 is a polar coordinate curve plotted from the data of Fig. 2, showing the soundfield angles for four frequencies.

Figure 4 shows a curve obtained for the same loudspeaker, but with the condenser microphone on the axis only two inches from the mouth. This curve is considerably more irregular than the axis curve of Fig. 2. These irregularities can be attributed to interference between sounds reaching the condenser microphone from different points of the horn mouth. After a distance of about twelve feet has been reached, the sound paths from these points to the condenser microphone become substantially equal, and therefore, the interference disappears. Thus, the two axial curves in Figs. 2 and 4 are quite different.

Standing-Wave Effect

The effect, on the indoor response measurements, of interference or standing waves due to reflections from the walls of the measuring room is illustrated in Fig. 5. These measurements are of a loudspeaker with a three-andone-half-inch diaphragm of the piston type, with the condenser microphone located about twelve feet away on a line perpendicular to the center of the diaphragm. The loudspeaker and microphone were located equally distant from and on opposite sides of the center of (Continued on page 68)



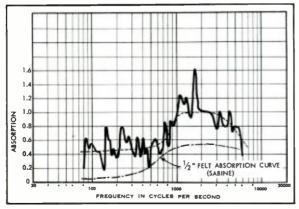


Fig. 6. Response-frequency characteristic of $3\frac{1}{2}$ -inch piston-diaphragm loudspeaker. Measured in highly absorbing room and averaged in small region 12 feet from diaphragm.

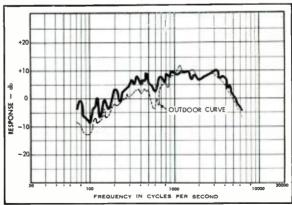


Fig. 7. Absorption-frequency characteristic of felt-lined room with respect to a region relatively near its center and the sound source. Calculated from data of Fig. 6.

Another Look at Acoustic Suspension

EDGAR M. VILLCHUR*

In order to clarify some apparent misunderstandings about the functioning of the acoustic suspension principle, its originator reiterates some of the basic philosophy and adds some supporting information.

URING THE PAST YEAR an increasing number of articles about the type of speaker system known as "acoustic suspension" or "air suspension" have appeared, whether or not these terms were actually used.

An article1 in the March, 1959, issue of this magazine attacks almost every point which the writer has used as a theoretical basis for explaining the acoustic suspension design. At the same time the authors describe another highcompliance-speaker/sealed-enclosure combination whose design they apparently justify on other grounds. Without taking up each point in turn, the writer felt that this would be a good opportunity to review some of the basic principles of the acoustic suspension system, and perhaps prevent some misconceptions from getting started.

* Acoustic Research, Inc., 24 Thorndike St., Cambridge 41, Mass.

¹Robert C. Avedon, Wayne Kooy, and Jack E. Burchfield, "Design of the wide-range ultra-compact Regal speaker system," Audio, March, 1959, pg. 22.

One statement in particular is made in the above-mentioned article which, if true, destroys as invalid the entire basis of the aconstic suspension speaker system. This is the statement that the air in the cabinet of an acoustic suspension system is significantly non-linear.

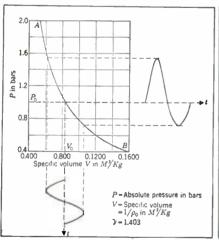
The first aim of the acoustic suspension design, over and above uniformity of frequency response, compactness, and extension of response into the low-bass range, is to reduce significantly the level of bass distortion that had previously been tolerated in loudspeakers. This is accomplished by substituting an airspring for a mechanical one. If, as claimed by Messrs. Avedon, Kooy, and Burchfield, the sealed cushion of air in the small cabinet is in actuality less linear than a good mechanical suspension, the writer has been barking up the wrong tree. Replacing a non-linear element-the elastic restoring force of the mechanical suspensions of a speakerwith another element even more nonlinear certainly does not put us ahead. Here is the first published theoretical

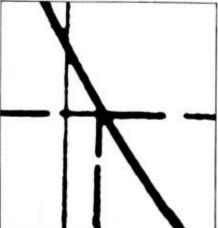
objection to the acoustic suspension system, that the writer is aware of, which is really germaine to the subject and which, if correct, invalidates the whole

Linearity of the Acoustic Suspension System

There are three basic types of speaker mounting for bass reproduction-the horn, the resonant enclosure (bass reflex, acoustical labyrinth, and so on) and the direct-radiator baffle.

Once a baffled direct-radiator system is chosen, it should be clearly understood that bass performance depends exclusively upon cone excursion, assuming a rigid cone. Knowledge of the distance. damping characteristics, and linearity of the motion of a given speaker cone-in short, knowledge of the position of the cone at every instant of time-will enable us to describe bass performance without knowing the size of the cabinet. This is like saying that knowledge of the diameter and r.p.m. of the wheels of a








Fig. 1. (A), left. Graph showing non-linearity of air when volume is compressed and expanded by a large amount—in this case approximately ± 25 per cent. (P_o = normal atmospheric pressure.) The curvature of the transfer characteristic produces the wave distortion shown. (B), center. Enlarged center portion of the same graph. Note that the curvature of the transfer characteristic is all but undetectable. (C), right. Further enlargement of the center portion. Although this section of the transfer characteristic (the heavy diagonal line) still represents a volume change of ± 5 per cent, the curvature for such a small change is not apparent. The actual maximum air volume change in an AR-1 speaker cabinet is ± 0.75 per cent, one-sixth of the section shown.

(By permission from "Acoustics," by Beranek. Copyright 1954, McGraw-Hill Book Co. Inc.)

24

vehicle will enable us to predict road speed, without knowing the horsepower of the engine, the number of cylinders, or other side matters.

Cone amplitude is dependent (assuming that the speaker is capable of sufficient excursion) on the bass resonant frequency of the woofer as mounted; response drops 12 db per octave below the resonant frequency. Linearity, or absence of distortion, depends primarily on the nature of the elastic restraint seen by the cone, and on the homogeneity of magnetic flux over the voice-coil path, the latter normally taken care of by voice-coil overhang.

The current commercial speakers employing the acoustic suspension system —in which the overwhelming part of cone restoring force is due to the airspring-have resonant frequencies representative of the lowest in the field (the AR-1, for example, has a mounted resonant frequency of 43 cps). There are no published technical arguments, to the writer's knowledge, which could lead anyone to expect any less excursion capability from a speaker in a 2-cubicfoot enclosure, with a given resonant frequency as mounted, than from a speaker in a 15-cubic-foot cabinet, where the two systems exhibit the same final resonant frequency. The speaker cone is obviously not able to sense the difference between mechanical suspension stiffness and air-pillow stiffness, ignoring questions of linearity, when it is deciding how far to move in response to a given applied force.

Until the appearance of the abovementioned article, there has also been nothing in the literature which would lead one to expect less linearity from a speaker utilizing an air-spring. On the contrary, both theory and practice clearly point to a significant increase in



Fig. 2. Fiberglass, in weighed-out amounts, being used to fill an AR speaker cabinet.

linearity and reduction in bass distortion. Now, however, we have on record an argument that does predict higher rather than lower bass distortion. The argument is stated as follows:

"It has been contended that the mechanical suspension non-linearity is much greater than the extreme linearity of the air-spring or sealed air volume of the cabinet. This is not true.

"... It is extremely difficult to make this process [air compression and rarefaction at an audio rate] anything other than adiabatic. The physics text will also show that adiabatic compression is inherently non-linear... so when it is said air suspensions are inherently more linear than mechanical suspensions a misstatement has been made, for mechanical suspensions are often made that are more linear than these compact air springs.

". the non-linearity of the air suspension overshadows any reduction in distortion derived from a throw longer than 3.-in."

Linearity of the Air Spring in the Speaker Enclosure

The interior volume of the enclosure of an AR-1 or AR-3 speaker system, making approximate allowance for the space taken up by the speaker itself and by the nine reinforcing braces, is 1.5 ft.3. The effective cone area for a 12-inch speaker may be calculated on the basis of a 10-inch diameter flat piston, as 78.5 sq. in.2. Therefore, when the cone is undergoing peak-to-peak excursions of 1/2 inch, the enclosure volume is alternately decreased and increased by 19.6 cu. in., the volume taken up by a center-to-peak excursion of the cone. This is readily calculable, in relation to the 2592 cu. in, of the enclosure, as representing a volume change of 0.75 per cent. Such a volume change, in turn, can be converted to terms of linearity, either by the well known gas equation2 or by a chart3 relating pressure and volume of air above and below atmospheric pressure.

The gas equation tells us that the pressure of our enclosed body of air will be inversely proportional to its volume raised to the 1.4 power. If we halve the volume, the pressure will not be merely doubled, but will be increased by 2^{1.4}, or 2.64. The non-linearity indicated is significant. On the other hand, when the volume is changed by a very small amount (in this particular case 0.75 per cent) the variation of pressure change from the inverse of volume change will be insignificantly small.

When the speaker cone moves back half an inch and decreases the air volume to 0.9925 of its former value, the

air pressure would, in the perfectly linear case, increase by a factor of 1.00755. Instead, in the non-linear case, it increases by a factor of (1.00755)^{1.4}, or 1.01. Raising the former number to the 1.4 power hardly changes it. The non-linear aberration involved—the difference between 1.00755 and 1.01—is of the order of one-fourth of one per cent. a totally insignificant figure in the field of loudspeakers.

One may achieve a better intuitive understanding of the mathematical principle illustrated above by an exercise in which different numbers are raised to a given power. For example, 10² equals 100; the ratio between the base number and its square is ten to one. 2² equals 4, and the ratio has decreased to only two to one. As the number being squared approaches one the ratio between it and its square also decreases, until, when the number is one, it is equal to its own square. This is why the number 1.00755, when raised to the 1.4 power, is increased by only 0.24 per cent.

The preceding analysis can also be represented graphically, as in (Λ) , (B), and (C) of Fig. 1.

Adiabatic and Isothermal Pressure Changes

The non-linearity described is characteristic of a volume of air subjected to pressure changes when there is no chance for the heat generated to flow out of the system. When a volume of air is compressed and heated, the accompanying rise in heat and hence in molecular activity increases the number of molecular collisions, and the air is effectively stiffened. Such a pressure change, accompanied by a change of temperature, is called adiabatic. Pressure changes associated with sound in free atmosphere are adiabatic, and sound pressure changes in an unlined speaker cabinet are also adiabatic, because the walls of the cabinet are unable to conduct the heat generated by these pressure changes quickly enough to the outside atmosphere.

If the speaker cabinet is filled with the proper kind and amount of material such as fiberglass, the air of the cabinet is exposed to a very large area of material, provided by the interstices and convolutions of the fiberglass. The generated heat of the compressed air can flow very quickly-this means within the period of the audio frequency pressure change-into the fiberglass, and back again. Thus the temperature of the air itself, and the corresponding molecular activity, remains constant. Such pressure changes are called isothermal. The isothermal behavior of air in a cavity filled with the proper absorbent material has been known for years, and is described in the literature.4

(Continued on page 75)

 $^{^{2}}$ P $\equiv \frac{K}{V^{1.4}}$ (a constant) (For certain gases, including air).

³ Leo L. Beranek, "Acoustics," pg. 274, McGraw-Hill Book Co., 1954.

⁴ Ibid., pg. 4, 220.

Audio Designer's Handbook

An up-to-date collection of amplifier circuits and design information chosen as being representative of current and possibly future trends. Here in one collection will be found circuits which should fill practically every need of the hobbyist.

Prepared by

AMPEREX APPLICATIONS ENGINEERING LABORATORY

Edited by DAVID SASLAW

In Two Parts—Part I

AUDIO SYSTEMS

Monophonic

In general a monophonic system consists of a phonograph pickup, a preamplifier, a power amplifier, and one or more loudspeakers. In addition, many systems include an AM/FM tuner and a tape recorder. No matter how good these components are, however, they can do no better than reproduce the signal supplied them from the record, tape, or broadcast. The signal will certainly contain some distortion. In the case of records and tapes a part of the distortion is deliberate.2 As far as the deliberate distortion (recording characteristics) is concerned, compensation is easily effected by means of an equalization network. There is no cure, however, for any other type of distortion in the signal. Fortunately, the recording and broadcast engineers have done an excellent job in producing signal sources with minimum undesired distortion.

Obviously, one of the criteria for selecting components must be the amount of distortion they will add to the signal. It would be incongruous to couple a low-distortion amplifier with a high-distortion speaker since the system would sound the same if a lower quality amplifier were used. Therefore, when components are selected their effect upon the over-all distortion of the entire amplifying system should be kept in mind.

Monophonic systems may be constructed with the preamplifier, power amplifier, and/or tuner all on the same chassis or each on a separate chassis. Usually the separate chassis systems are somewhat more flexible and can be easily

*Any departure from flat frequency response is a "distortion;" it is properly called "amplitude distortion" and when intentionally introduced in one part of a system all the way from studio microphone to your loudspeaker, it is usually compensated by introducing a complementary amplitude distortion in another part of the system. ED.

adapted to a variety of signal sources. For example, if all the signal sources used in a particular system are high level, say about 500 mv, an additional voltage amplifier is not necessary. On the other hand if a preamplifier is necessary, then there is considerable freedom in the choice of power amplifier. Also the separate chassis construction prevents harmful interaction between the components and simplifies heat dissipation. An additional advantage of this type of system is the possibility of retaining some of the components when converting to a stereophonic system.

On the other hand, a combination system undoubtedly makes more efficient use of parts and thus effects cost reduction. The efficiency of this type of unit is the natural result of specific knowledge about the pickup or tuner characteristics which permit design of the optimum circuit for these known quantities. Clearly then, either method may be "the best" depending upon the specific circumstances.

Stereophonic

Perhaps the easiest way to describe stereophonic reproducing systems is that they have more than double the problems inherent in the monophonic systems. Not only are there two channels, but there must of necessity be some method for relating these channels to each other to preserve the original balance. In addition, the stereophonic signal in many cases is lower in level than the monophonic signal. This calls for extra gain and less distortion in the system.

The comments in the monophonic section concerning the advantages and disadvantages of single- and separate-chassis systems apply equally to stereophonic equipment. Each system has its strong points which are directly related to the needs of the particular group of consumers concerned.

N RECENT YEARS tremendous strides have been made in the audio field, not only in technology, but in consumer demands as well. The ever-increasing quality of recordings has in turn created the need for ever-increasing quality in reproducing equipment. In addition to more demanding quality standards, modern audio equipment also has to cope with a variety of different signal sources; several kinds of phonograph pickups, tuners, tape (either preamplified or direct from the head), and microphones. The recent emergence of stereophonic recordings, both disc and tape, has added the need for two-channel playback without eliminating any of the previous requirements. It is indeed a tribute to the audio designer that he has not only kept up with the demands but in many cases has exceeded them.

A problem of great importance faced by the audio designer is cost. How can all the technical and consumer demands be satisfied without making the cost prohibitive? It was with the proper quality-cost balance in mind that this handbook was prepared. The design information and schematics in this handbook are meant to provide the audio designer with a collection of useful ideas and circuits. There are designs ranging from the simplest to the most elaborate; from the least expensive to the quality-at-anyprice category. In essence, this is a collection of various methods for solving the same design problems. Naturally there are many more methods which are not presented, some of which are being developed in our laboratories at this very moment. Information about these is yours for the asking.1

Before plunging into the technical aspects of amplifier design it might be helpful to review some of the over-all requirements of monophonic and stereophonic systems.

¹Write your problem to Amperex Applications Engineering Laboratory, 230 Duffy Ave., Hicksville, N. Y.

AMPLIFIER DESIGN

The Ideal Amplifier

The principal features of the ideal amplifier are:

- 1. The distortion produced by the aniplifier should be negligible up to maximum output. By distortion we mean the presence in the output of frequency components and phase relationships which were not present in the input. The frequency components consist of harmonics of the signal frequencies and of sum and difference frequencies resulting from intermodulation between different frequencies in the signal. In addition, parasitic oscillations give rise to undesired frequencies commonly called "ringing." The phase distortion is caused by phase shift of different frequencies.
- 2. The response of the amplifier should be uniform throughout the audible frequency range. The average ear will respond to frequencies in the range of 30 to 15,000 cps. The upper limit of this range may extend to 20,000 cps. To make realistic reproduction possible, therefore, the amplifier should handle frequencies between at least one octave above and one octave below the audible range.
- 3. The amplifier must have excellent transient response. Many sounds, particularly those from musical instruments, rise very rapidly, to a high intensity and decay relatively slowly. Such sounds are spoken of as "transients." The steeply rising wave fronts of transients can be shown to consist of a wide range of component frequencies. The ability of an amplifier to reproduce them faithfully will therefore depend on a wide frequency response and little phase shift over the whole frequency range. Variations in the relative phasing of the component frequencies of a transient would result in a change in its aural character.
- 4. An adequate reserve of power should be available. For faithful reproduction, the sound level should be comparable with that of "live" conditions. The amplifier should thus be capable of handling peak powers considerably above the average level to allow peak sounds to be reproduced without overloading and audible distortion.
- 5. The output impedance of the amplifier should be low. This will improve the performance of the loudspeaker and ensure clean reproduction, particularly of transients. Air loading of the loudspeaker tends to limit the low-frequency resonance of the cone and suspension. The electromagnetic damping of a low output impedance in the amplifier is, however, effective in maintaining adequate control of the cone movement over the entire frequency range. The output impedance should preferably be much

less than the impedance of the loudspeaker voice coil, the ratio of the two being termed the "damping factor." In practice, a damping factor above 10 is desirable.

6. Hum and noise in the amplifier should be below an audible level.

Amplifier Performance Criteria

The performance of an amplifier is normally specified with reference to some or all of the points listed in the previous section. However, these points define the ideal amplifier characteristics. The following definitions provide background for the amplifier performance measurements given in subsequent sections

- 1. Power. The audio power available at the output of an amplifier is defined as V_{load} */ R_{load} , where V_{load} is the voltage developed across a load resistance R_{load} connected to the output terminals of the amplifier when driven with sinusoidal input. The rated output power of the amplifier is the maximum audio power which can be obtained without exceeding either the maximum ratings of the tubes or the distortion level permitted for the system.
- 2. Distortion. The principal form of distortion which occurs in amplifiers is non-linear distortion which is normally divided into harmonic and intermodulation distortion. Each of these contributes some voltage to the output at frequencies which differ from those occurring in the input signal.
- (a) Harmonic Distortion. Voltage which occurs in the output at second, third, fourth, and so on, harmonics of the fundamental signal frequency comprises harmonic distortion. It is expressed as a percentage ratio of the voltage associated with the particular harmonic to the total output voltage of the amplifier. Total harmonic distortion is the ratio of the voltage associated with all the harmonics to the total output voltage. The total harmonic distortion D_{tot} is the rms value of the individual distortion D_t , D_t , and so on—that is:

$$D_{tot} = \sqrt{(D_s^2 + D_s^2 + D_s^2 + \dots)}$$

(b) Intermodulation Distortion. If an input signal contains several different frequencies, any nonlinearity in the amplifier will give rise to modulated waveforms having frequencies which are the sums and differences of the interacting waveforms. The extent of this distortion is measured by the degree of interaction between two pairs of test signals. The interaction between signals of very different frequencies is called intermodulation distortion.

Intermodulation distortion in amplifiers is measured with a test signal consisting of a low frequency—usually 60 cps, but can be anywhere from 40 to

100 cps—mixed with (but not modulating) a high frequency which is usually 7000 cps, though some methods use 3000 cps.³ The ratio of the peak-to-peak amplitudes of the low- and high-frequency test signals is 4:1. The output obtained with the two signals is assumed to be equivalent to the output obtained with a single sine-wave signal with a peak-to-peak amplitude of the combined waveform. The distortion is quoted as the rms value of the amplitudes of the sum and difference waveforms expressed as a percentage of the amplitude of the high-frequency signal.

(c) Hum and Noise. Contributions to the output from various stray signals picked up at points in the amplifier are normally lumped together and measured at the output with a load across the input to stimulate the pickup impedance. The fraction of the rated output voltage measured across the load resistance is then expressed in decibels below rated output, so that:

Hum and Noise (in db) =

 $20 \log_{10} \frac{voltage \ with \ input \ loaded}{rated \ output \ voltage}$

A level of hum and noise of -60 db means that the rated output voltage is 1000 times the voltage developed when the input is loaded as described.

(d) Negative Feedback. Negative feedback is used to improve amplifier performance. Part of the output is re-injected in an earlier stage 180 deg. out of phase with the input signal, thus reducing sensitivity and distortion. It is usual to refer to the amount of feedback in decibels, determined from the ratio of voltage gain of the amplifier without feedback to the voltage gain with feedback. Thus, a feedback of 26 db would mean that the gain with feedback is 20 times the gain with feedback

The gain of an amplifier without feedback must therefore be high enough to allow for the loss in gain resulting from feedback. This disadvantage of using feedback is far outweighed by the advantages which are:

- (1) reduced distortion
- (2) improved frequency response
- (3) lower output impedance
- (4) less phase shift
- (5) less dependence of gain upon changes in supply voltage

Circuit Design

Although the power-handling capacity of an audio amplifier is not the property which is most important to the listener

³ Other frequency combinations are used for specific types of measurements. The CCIF system, for example, uses a pair of frequencies differing by a specific amount (usually 400 cps), with both being varied simultaneously throughout the audio spectrum. ED.

(a low level of distortion is usually considered to be so); it is nevertheless the prime eoncern of the circuit designer. The peak power required for realistic reproduction of music depends mainly upon the size and acoustical nature of the room and upon the taste of the listener. In the home it is generally considered that an output power of 12 to 17 watts will be adequate with efficient leudspeakers. If simplicity and economy are the primary considerations, an output of 8 watts can give a generally acceptable standard of performance. In large rooms, however, a maximum output power of at least 50 watts will be necessary. The type of output stage used will depend upon the maximum power required of the amplifier. ('onsequently, the design of the amplifier usually proceeds from output to input stages, the requirements of the output stage dictating to a large extent the design of preceding stages.

Output Stage

Not many years ago triodes were considered to be the only useful output tubes. There was good reason for this attitude. The pentode and beam tetrodes available at that time had extremely high distortion. In recent years, however, with the development of low-distortion power pentodes such as the 6CA7/EL34, 6CW5/EL86, and the 6BQ5/EL84, this trend has been more than reversed.

For example, when the low-distortion characteristic of triode operation is desired, it is not at all uncommon to use a pentode in triode connection; or for a distortion level somewhere between the triode and the pentode a type of distributed loading popularly called "Ultra-Linear" operation is used.

Recently there has been increased interest in the use of power pentodes such as the 6CW5/EL86 which can operate at low voltage and high current. With this type of tube the low voltage and high current swing (low plate-to-plate load impedance) reduces the stringent primary inductance requirements of the output transformer. Thus fewer turns are necessary and both the leakage inductance and stray capacitance are also reduced. The result is improved transient response and increased stability.

The ability of the push-pull stage to

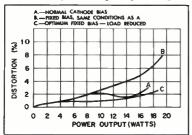


Fig. 1. Curve of distortion vs. power output under various bias conditions.

reduce harmonic distortion has made it the standard for high-quality amplifiers. However, because of the higher distortion tolerated in low cost amplifiers, the single-ended pentode output stage is more economical than the push-pull output stage.

Let us now examine more closely the three types of output stages previously mentioned—pentode, triode connected pentode, and distributed load.

1. Pentode Output Stage. The pentode output stage is usually in push-pull Class AB. The over-all efficiency of these stages is fairly high being of the order of 40 to 50 per cent and the harmonic distortion varies up to 4 per cent at full output. Consequently, negative feedback is necessary to reduce distortion.

The recommended operating conditions for Class AB are usually based on measurements with continuous sinusoidal drive. The cathode resistor is chosen so that with zero-signal input, the tubes are operated near Class A and at full drive near Class B. The plate-toplate load resistance is chosen for optimum performance at full drive. Shifting of the operating point is due to the effect of the increased plate and screen currents on the cathode bias resistor. With a typical output stage using two 6BQ5/EL84 pentodes with a plate supply of 310 volts, the increase in cathode current and consequently in grid bias is about 40 per cent with sinusoidal input voltage.

However, when speech and music are used to drive the stage instead of sinusoidal input, the situation is entirely different. The average amplitude of the signal compared with the occasional peaks is now very small and consequently the average variation in cathode current is also very small. Because of the relatively long time constant of the bias network, the operating point even under peak signal conditions shifts so little that the stage can be considered as operating with virtually fixed bias.

Therefore, to approximate speech and music conditions, full sinusoidal drive and fixed bias should be used for measurements.

When a Class AB stage is designed using measurements based upon sinusoidal drive and cathode instead of fixed bias, increased distortion during peak passages of speech and music will result. (See Fig. 1). To compensate for this, the quiescent operating point can be adjusted from Class-AB, operation to a point nearer to Class-B operation by increasing the cathode bias resistor. This involves a smaller zero-signal cathode current and plate-to-plate load resistance. As a result there are larger variations in the instantaneous plate and screen currents when the stage is driven. However, this effect is compensated for

by the increased time constant in the cathode circuit which keeps shifting of the operating point to a minimum.

It should be noted that this low loading form of operation is suitable only for use in speech or music reproduction and produces excessive distortion when driven by a sine-wave signal. For this reason it is difficult to measure directly the distortion levels which occur under practical conditions unless fixed bias is substituted for the cathode bias during test conditions.

Another method for improving performance is to use distributed loading in the output stage. Depending upon the precise loading used, the variation in plate and screen currents can be reduced to such a level that almost identical performance is obtained under cathode and fixed bias. This type of operation will be described in the section entitled Distributed Load Output Stage.

2. Triode Output Stage. A low level of distortion can be obtained in a pushpull triode stage operating Class AB. It has been found that power pentodes such as the 6CA7/EL34, triode connected, easily deliver 12 to 15 watts at harmonic distortion levels below 1 per cent using a supply voltage of about 425 volts.

Maximum power output and the corresponding distortion vary somewhat with the value of the load impedance. This is illustrated in Fig. 2 where the performance of the 6CA7/EL34 power pentode is shown in triode connection.

For plate-to-plate-load impedance below 7000 ohms, either a common or separate cathode resistors (bypassed) can be used; above 7000 ohms in proved operation is obtained with an unbypassed common eathode resistor. Operating conditions approach Class A as the load impedance is raised and optimum performance for high-quality operation is obtained with a load impedance of about 10,000 ohms.

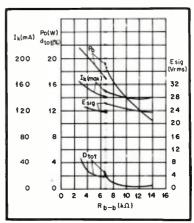


Fig. 2. Performance curves of the 6CA7/ EL34 in triode connection.

NEW! PILOT PSV-2

Compact 3-Way Speaker System...only \$6050



Latest addition! A high compliance acoustic suspension system. 12" woofer, 6" mid-range, 3" tweeter. Has solid, highly defined bass response 50 to over 16,000 cps. 16 ohms. Power rating, 30 watts. Use two for perfect stereo. Only 94" deep x 15%" wide x 18" high.

Don't fall victim to the myth that some of your stereo components can be weak links without loss in performance. A boy sent to do a man's job is still a boy no matter how many men surround him. Pilot stereo components are all "men." Each is a strong link in any system... each is as responsive an instrument as you could demand.



Pilot 232 Basic 40-Watt Stereophonic Amplifier \$89.50

Pilot 260 Basic 80-Watt Stereophonic Amplifier \$139.50

Pilot 580 Stereophonic FM-AM Tuner \$179.50

Pilot 240 30-Watt Stereophonic Preamplifier-Amplifier \$129.50

Pilot 590 Stereophonic FM-AM Tuner-Dual Preamplifier \$239.50

Pilot 216-A Professional Stereophonic Preamplifier \$199.50

Pilot 210 Stereophonic Preamplifier \$89.50

Pilot 680 Deluxe Stereophonic FM-AM Tuner \$219.50

Pilot 245-A 40-Watt Stereophonic Preamplifler-Amplifier \$199,50

Pilot 690-A Deluxe Stereophonic FM-AM Tuner-Dual Preamplifier \$289.50

Pilot 660 Basic FM Tuner \$149.50

Pilot PSV-1 5-Speaker, 3-Way Bookshelf System \$139.50



PILOT

Write for our 40th Anniversary Brochures, indicating whether you wish information on Pilot components, consoles, or both. PILOT RADIO CORPORATION, 37-04 36th St., Long Island City 1, N. Y.

The components shown are available as you see them, or in seven magnificent stereophonic consoles.

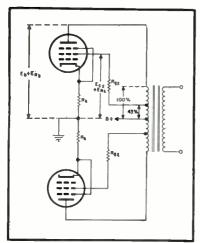


Fig. 3 Basic configuration of distributedload (Ultra-Linear) output stage.

This type of output stage (Williamson) has been used for a number of years in high-quality amplifiers. Because of the low inherent distortion, less negative feedback is necessary to give acceptable linearity as compared with the amount of feedback required in pentode or tetrode output stages of similar power outputs. Furthermore in three- or four-stage amplifiers with most of the feedback applied over the whole amplifier (including the output transformer) it is possible to obtain increased stability for a given distortion level.

3. Distributed-Load Output Stage. Although the triode push-pull output stage has great value (if distortion is a primary consideration) its low efficiency and limited power output are usually serious disadvantages. The distributedload output stage seems to have overcome these disadvantages while retaining the lower distortion of the triode stage. This type of operation involves the application of negative feedback in a non-linear manner through the screens. The screens of the output tubes are supplied through taps on the primary of the output transformer (see Fig. 3). Distributed-load characteristics are intermediate between pentode and triode operation and approaches triode operation as the percentage of primary turns to the plate and screen circuits increases.

Under optimum conditions, the distributed-load circuit delivers about 65 per cent of the power of the equivalent pentode stage, but with considerably lower distortion. With the output at the level of the equivalent triode output

TABLE II

	FIGU	RE 5	FIG		
Plate Supply Voltage	250	350	250	350	volts
Cathode Resistor	1200	820	68,000	82,000	ohms
Plate Resistors	0.22	0.22	0.1	0.15	megs
Output Voltage	35	45	20	35	rms volts
Gain	58	62	25	27	
Total Distortion	5.5	3.5	1,8	1.8	per cent

TABLE I—PERFORMANCE DATA

		OPERATING CONDITIONS						TOTAL DISTORTION (%)					
TUBE TYPE	MODE OF OPERATION	E _b (volts)	E _{g2} (volts)	R _k (ohms)	R _{p-p} (k-ohms)	R _{E2} (ohms)	10 w	14 w	20 w	30 w	40 w	60 w	
	Triode Connection	400	•	470 (each tube)	10	•	0.5	0.7	-	-	-	-	
6CA7/EL34	Distributed Load 20% common winding	400	400	470 (each tube)	7.0	1000 (each tube)	0.7	0.8	1.0	1.5	5.0	_	
UCA//LLSA	Distributed Load 43% common winding	400	400	470 (each tube)	6.6	1000 (each tube)	0.6	0.7	0.8	1.0	-	-	
	Pentode Connection	330	330	130 (common)	3.4	470 (common)	1.5	2.0	2.5	4.0	6.0	-	
							5	5 w 10 w		w 15 w		w	
68Q5/EL84	Triode Connection	300		150 (common)	10	•	1.0		1.0 _		_		
	Distributed Load 20% common winding	300	300	270 (each tube)	6.6	-	0.8		1.0		1.5		
	Distributed Load 43% common winding	300	300	270 (each tube)	8.0	-	0	.7	0.	9	_		
	Pentode Connection	300	300	270 (each tube)	8.0	_	1.	.5	2.	0	2.0		

Screen connected to plate

stage, the distortion is reduced to triode magnitude. At the same time the output impedance is reduced to a level comparable with that of the conventional pushpull triode stage.

Laboratory experiments have indicated that with a common winding ratio of 0.2 (that is 20 per cent of the winding common to plate and screen circuits), the distortion level is comparable to triode connection. Also it has been found that at higher outputs appreciable improvement is obtained if the common winding ratio is increased further. The best over-all performance has been obtained with a percentage of about 40 to 45. Approximately 60 watts can be obtained from a pair of 6CA7/EL34 with only about 2.5 per cent distortion at the start of grid circuit.

Figure 4 shows the typical performance of a 6CA7/EL34 when operated with the primary windings tapped at 43 per cent of the turns. The power output shown is into the load.

From the distortion figures in Table 1, it appears that little advantage would be gained by further approaching triode operation. There are, however, several advantages in operating at about 40 per cent of the primary turns. In the first place, almost identical performance is obtained under cathode bias and fixed bias because the closer we approach Class A triode operation the less variation we get in plate and screen currents as the stage is driven. Secondly, in common with normal triode operation, power output and distortion are less dependent on the value of the load impedance. With the tap at about 40 per cent of the turns little change in performance is observed by a change in plate-to-plate load impedance of 6000 to 9000 ohms.

Phase-Splitter and/or Driver Stage

The phase splitter delivers signals of opposite phase and appropriate ampli-(Continued on page 72)

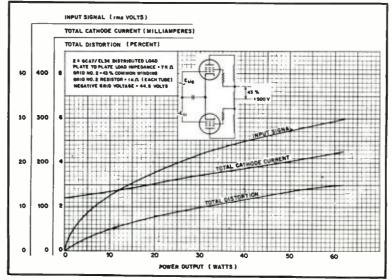


Fig. 4. Performance curves of 6CA7/EL34 in distributed-load output stage.



TWO TINY SATELLITES ... ONE SMALL CABINET ...




YOUR DECOR-DESIGNED STEREO SPEAKER





ensen

The stereo speaker system designed with your home in mind.



You've never seen a stereo speaker system like this . . . an inspired merging of function with decor . . . that takes less than a square foot of floor space (or can be off-the-floor entirely) ... yet gives you big speaker dual 3-way system performance with wide panoramic stereo sound for an entirely new listening thrill! For living room, or any room in your home... Jensen Galaxy II is the most livable stereo speaker system ever.

WRITE FOR BROCHURE GY

\$16950 complete in choice of Walnut, Mahogany or Tawny Ash



GALAXY II is the equivalent of two complete 3-way speaker systems with the added feature of a "derived third channel" for center-fill. Bookshelf-size Bass-Center Unit in handsome fine hardwood cabinet, contains the new dual channel 8" FLEXAIR* woofer (which handles all bass and center-fill middle frequencies from both stereo channels), dividing networks for both channels and terminal-receptacle panel. Two Satellite Units each with yokes and wall-mounting hardware, plus 20-foot cord, plug into terminal-receptacle panel on Bass-Center Unit. Satellites may be mounted high or low on end, side or adjacent walls or placed on horizontal surfaces up to 20 or more feet apart for wide panoramic stereo sound.



MANUFACTURING COMPANY

6601 South Laramie Avenue · Chicago 38, Illinois

In Canada: Renfrew Electric Co., Ltd., Toronto In Mexico: Radios Y Television, S.A., Mexico D.F.

*T.M.

"Unclean Hands" Forfeit Patent Protection

ALBERT WOODRUFF GRAY*

While lying, deceit, thievery, and other forms of hanky panky may succeed in some circles, they seem to be statutorially ruled out of patent infringement cases.

R EFUSAL by a Federal District Court in New Orleans to extend protection against infringement to the owner of a patent on the ground that, "The robber baron morality of another day is no longer acceptable," and that "Any patent obtained through fraud and dishonest dealings is unenforceable," was sustained on October 17th, 1958, by the United States Court of Appeals.1

In this litigation the invention involved, the heterodyne phase-comparison principle, relates to radio navigation in which the object, whether on land, sea or air, is accurately determined by an arrangement of transmitters and receivers of high-frequency radio waves.

During World War II an employee of the National Advisory Committee on Aeronautics, Charles E. Hastings, designed such a system for radio navigation which was called "Raydist." Later, in January, 1947, the commercial aspects of this subject became the the subject of a discussion by this inventor before the Institute of Aeronautical Science.

At this time interest of the petroleum industry in oil exploration in the off-shore areas of the Gulf of Mexico had become demanding. Given areas were explored in small vessels by underwater explosions and the recording of effects.

When the exact geographical location of these explosions or of the vessel could be determined, then by a comparison of the recorded effects a complete oil field could be plotted. The difficulty lay in the lack of accuracy when the ship was beyond sight of the shore.

Information came to the head of the geophysical research department of one of the petroleum companies that this design, "Raydist," was the simplest and most accurate system then available for radio navigation and surveying.

* 112-20 Seventy-second Dr., Forest Hills, N.Y.

1 Seismograph Service Corp. v. Offshore Raydist, Inc., 135 F.S.342, Sept. 29, 1955; aff'd 119 U.S.P.Q.146, October 17, 1958. In a little office in Virginia a few weeks later the designer of this system was visited by the research head of this petroleum company. At that time this designer gave a demonstration of a Raydist two-dimensional system—two fixed transmitters with a receiving set in a moving automobile.

The experiment proved a complete success and the automobile accurately located with but a few feet variation. From these results the petroleum research head was convinced that this system was the answer to the problem of off-shore oil exploration. Within a few days two department heads of the company were discussing appropriation of this Raydist system with the Seismograph Service Corporation.

Earlier Patent Granted

At this time the patent counsel of the inventor of this system became convinced that the system infringed a patent that had been issued for this same principle to a Frenchman, Etienne Augustin Honore, in 1939, and undertook to locate the patentee and secure either an assignment or license of the patent.

Not more than a week later sketches and specifications of this system were sent to the patent counsel of the Seismograph Corporation at Chicago with a letter of the Vice-President of the company, T. A. Manhart, that, "I am enclosing five disclosures relative to position determination by means of the heterodyne principle. If you will, as you suggested, study them we will get together as to what we will do with them after our visit to the Hastings people in Washington." Three days later the writer of this letter called at Hastings' office at Norfolk, Virginia.

This visit has been described by the United States Court of Appeals. "Pursuant to their plans Manhart visited Hastings the next day, May 15th, at Norfolk and represented to Hastings that he was not technically competent. Whether or not Manhart's degree in geological engineering and his prior experience with Seismograph refutes his claim of lack of technical qualification to un-

derstand the subject matter is purely speculative.

"During this meeting Manhart proposed a business deal, to use Raydist for electronic survey on the Gulf coast, which would give S. S. C. the exclusive right to exploit the seismic field in the industry."

In the meantime feverish efforts were being made by the officers of the company to identify and locate the French patent which Hastings had intimated would be infringed. Negotiations with Hastings dragged until September but assured of the French patent and equipped with information from Hastings the company, according to the Federal Court, "never contacted Hastings again nor did it ever drop so much as a subtle hint to Hastings that their bargainings had terminated."

On the 25th of October the final contract of the company with the French inventor was signed. Four months later Hastings' counsel, attempting to negotiate with the French inventor, learned for the first time that this inventor "had licensed his interest to others."

The Reckoning

In its decision of the suit subsequently brought for infringement of the Raydist patent, which unbeknown to Hastings it had secured, by the Seismograph Service Corporation, the Federal District Court in Louisiana said,

"The importance of the equitable issues in this case transcends the interest of the parties. The far reaching social and economic consequences of a patent give the public a permanent interest in seeing that patent monopolies spring from backgrounds free from fraud or other inequitable conduct.

"Courts are insisting on increasingly higher standards of commercial integity. It has long been recognized that any patent obtained through fraud and dishonest dealings is unenforceable in a court of equity.

"No single test can be applied in all cases where improper acquisition of business information is charged. The in
(Continued on page 71)

32

NEUMANN U-47a Condenser Microphone Systems • U-48a Condenser Microphone Systems • NG-2 Double power supply • M-49b Condenser Microphones and Microphone Systems • M-50b Condenser Microphones and Microphone Systems • KM-53a Condenser Microphone Systems • KM-54a Condenser Microphone Systems • KM-56 Condenser Microphone Systems • SM-2 Stereo Condenser Microphone Systems • MM-3, MM-3u, MM-5, MM-5u Calibration Microphone Systems • DK-2A Pistonphone • CF-3 Signal Light • M-31b Microphone Stand (for KM-series microphones) . M-72 Microphone Floor Stand (for U-47 or U-48 microphones) • M-35/G-35 Floor stand and boom • AM-31a Disk Recording Lathe • AM-32b Stereo Disk Mastering Lathe and Automated Lathe Systems • ZA 34/35 Photocell Automation System for Disk Mastering Equipment ZS-90/45 TELDEC Stereo Cutterhead and cutterhead systems • PA-2 Stereodisk player units TA-2 Pickup arms • DST Double Dynamic Stereo cartridge.

• • professional standards...by which all others are judged • • •

LYREC SM-8/3a Synchronous drive motors for Disk Lathes.

BEYER DT-48 Peak Performance Headphones DT-507 Miniature Dynamic Earpiece • DT-508s Light-Weight Stereo Headphone • M-26c Dynamic Microphone • M-50 Dynamic Microphone • M-41 Dynamic Microphones • M-61 Dynamic Microphone • M-100 Dynamic Professional Microphone • M-130 Ribbon Velocity Microphone M-160 Ribbon Velocity Microphone • M-61 Dynamic Microphone • M-150 Ribbon Velocity Microphone • M-150 Ribbon Velocity Microphone • TR-45 Series High Quality Miniature Input Transformers • TR-145 Series Transformers

ORTOFON DKS-571 Logarithmic Dynamic Compressor • SJ Peak Level Audio Signal Evaluation System.

AGFA PF-22 Low Noise Cobalt Recording Tape $\binom{1}{2}$ " and $\binom{1}{4}$ " widths).

GOTHAM AUDIO DEVELOPMENT CORP. PFB-150-WA 150-Watt Amplifier for Disk Cutting with B1/AGU Grampian Feedback Cutterhead • PFB-150-WD Audio Power Amplifier.

VIERLING TVM-20 Transistorized Voltmeter Z-800/1 Direct-Reading Impedance Meter.



Flown only to selected dealers . . . available only from selected dealers

Magnetic Service Corporation, Columbus, Ohio; D & N Distributing Company, Nashville, Tennessee; Radio Shack Corporation, Boston, Massachusetts; Rugar Electronics Company, Las Vegas, Nevada; W & W Distributing Company, Memphis, Tennessee; Audio Acoustic Equipment Company, Arlington, Texas; Harvey Radio Company, Inc., New York, N. Y.; High Fidelity House, Baltimore, Maryland; Magnetic Recorders Company, Los Angeles, California and San Francisco, California; Newark Electric Company, Chicago, Illinois; Twentieth Century Sales Company, Seattle, Washington;





Improving the Signal-to-Noise Ratio

HERMAN BURSTEIN*

If the performance you are getting from your tape recorder does not come up to the standards you would like, one or more of the suggestions offered may improve your lot. Most of the ideas are fairly simple, but collectively they could make even a poor machine satisfactory.

In Two Parts—Part I

HE CRITERIA of a tape recorder's quality may be placed on two broad categories: (1) mechanical motion (wow, flutter, timing accuracy); and (2) electrical performance. The latter comprises three basic criteria: frequency response, distortion, and signal-to-noise ratio. Of these three, signal-to-noise ratio is at least as important as the other two and is probably the characteristic most noticeable to the average user. It takes no particular skill and very little time to ascertain whether a given tape machine is excellent, average, or mediocre with respect to keeping noise and hum at a suitably low level with respect to the audio signal.

The problem of obtaining a high signal-to-noise ratio is generally greatest in playback, because the playback head delivers a very tiny audio signal. Hence it is difficult to keep noise and hum produced by the playback amplifier sufficiently below the signal as to be inaudible. In recording, one generally deals with a higher order of audio signal, unless using a microphone of quite low sensitivity, so that maintaining a high signal-to-noise ratio is less of a problem.

Obviously, one should pay careful attention to what a tape machine's specifications have to say about signal-tonoise ratio. Based on a recording level that produces 3 per cent harmonic distortion, a high-quality machine will provide a signal-to-noise ratio of at least 55 db in playback. If the rating is on the basis of 2 per cent harmonic distortion, one can subtract about 3 db, so that a ratio of at least 52 db is called

for. If the reference level is 1 per cent harmonic distortion, one can subtract another 3 db.

Since specifications and actual performance can differ, one should, if possible, check the performance of the machine one intends to buy. A quick way to check is to play a commercially recorded tape recorded at a level low enough to result in clear sound. The noise and hum produced by the tape machine should be of about the same order, relative to the audio signal, as encountered in the case of an FM tuner or when playing a phonograph record; at least this is so for a high-quality machine. At the worst, the noise from the tape machine should be only slightly greater relative to the audio signal than in the case of a tuner or phonograph.

Another way to check the playback noise of a tape recorder is to play a blank tape. If the dominant noise is tape hiss—as can be determined by listening to the tape amplifier with the tape still and with the tape in motion—it is safe to say that the tape machine has a very good signal-to-noise ratio in playback.

It is also advisable to cheek the noise in recording. One should record from a high-level source, as from an FM tuner, and, more important, from a microphone. Of course, the greater the sensitivity of the microphone (the higher its output for a given sound level), the higher will be the ratio of audio signal to noise produced by the record amplifier. One should attempt to use a microphone of average sensitivity, about -55 db/microbar, at fairly close range. In

playback, the signal-to-noise ratio should be roughly comparable with that from a tuner or phonograph.

A tape machine that originally had a very good signal-to-noise ratio may fail in this respect with age. Or the ratio may not have been as good as desired to begin with. In either case, there are various factors to be considered and measures that may be taken by the person wishing to improve the signal-to-noise ratio of his tape machine. Some of the measures to be discussed require a slight amount of technical ability, about the same order of ability acquired by those who have assembled an amplifier kit, which many thousands with no knowledge of electronics have done. Hence it does not seem amiss in these pages, intended especially for the layman, to deal with a few simple procedures requiring one to go inside the tape amplifier. Moreover, many readers probably can count among their friends at least one with sufficient knowledge of electronics to assist them.

Tube Selection

Tubes of a given type tend to vary from one to another because of manufacturing tolerances. Two of the respects in which they vary is the amount of noise and hum produced. In these respects, the most important tube is that in the first stage, because its noise and hum are amplified in all successive stages. Hence, to assure minimum noise and hum one should obtain three or four of the tube type employed in the first stage and try these successively. Since

^{* 280} Twin Lane E., Wantagh, N.Y.

Where Precision Counts...

IT'S SONY

- 1

AROUND THE WORLD!



SONY CR-4 RADIO Wireless MICROPHONE

The Sony model CR-4 is a complete professional wireless microphone with an alf-transistor FM transmitter, a dynamic lavalier microphone and an 8-tube FM receiver.

TRANSMITTER

- . Self powered with 2 inexpensive
- miniature batteries
- Detacháble small dynamic microphone
- Can be hand held, used as lavalier, or concealed
- · Flexible, detachable antenna . On-off switch

RECEIVER

- Small size and light weight, very attractive for desk use
- Detachable telescoping antenna
 Wide range AFC for stable
- operation

 High sensitivity and low noise
- Squelch circuit for elimination of interference
 Neon light for selective tuning
- 2 output jacks
- · Built-In monitor speaker with volume control

Ideally suited for all applications where freedom from wired communications is desired. Operates on FM band of 27.12 MC, No FCC license is required.

The professional Sony CR-4 wireless microphone is the outstanding value in the field!

only \$25000

Complete with carrying case



SONY DK-555A*

Sterecorder

The famous Sony Sterecorder is a complete 2 speed professional Stereophonic Tape Recording and Playback System designed for custom installation and portable use.

FREQUENCY RESPONSE: (per channel)

30-18000 cps @ 7½ ips ±2 DB 50-15000 cps 30-12,000 cps @ 3¾ ips Signal to noise ratio (per channel)

Less than 0.2% @ 7½ ips Less than 0.3% @ 3¾ ips

SPECIAL FEATURES

- Built-in stereo pre-ampliflers and power amplifiers (can be used for other components)
- Two V.U. meters for professional level indication
- Separate stereo outputs for loud speakers and connection to exter-nal amplifiers
- Separate inputs for live stereo and "off the air" stereo record-ing
- Automatic tape lifters (eliminates head wear in fast forward and rewind)

*Also available with an additional head to reproduce the new 4-track stereo tapes (Model DK555A-4).

Three Engineering Masterpieces From World Famous SONY Tokyo, Japan

SONY C-37A CONDENSER MICROPHONE

Acclaimed The World's Finest!

20

Designed to meet exacting professional standards where utmost performance, dependability and fidelity is essential. The exceptionally smooth frequency response of 20-20,000 CPS* is completely free of resonant peaks and dips.

*Actual anechoid response curve and descriptive brochure available upon request.

CP-2 POWER SUPPLY

Custom matched to each microphone



DIRECTIONAL CHARACTERISTICS:

Maximum front to back sensitivity of more than 15 db provides unequalled Cardioid pattern.

OUTPUT IMPEDANCE:

200 ohms balanced OUTPUT LEVEL: Uni directional -50 db Omni-directional -52 db

only \$29500

For Free Descriptive Literature and Name of Nearest Franchised Dealer write SUPERSCOPE, INC., Audio Electronics Division / Sun Valley, California



 AUDIO ACTUATED AUTOMATIC CON-TINUOUS PLAYBACK SLIDE PROJECTOR

SYNCHRONIZED AUTOMATIC MODULATION CONTROLS TRANSISTOR 4 different signals

simultaneously • 7 **Push Button JAM PROOF Keyboard** Self-contained SPEAKER SYSTEM and TAPE DECK Operation • REMOTE CONTROL DYNAMIC

SPEEDS from 15/16" • HYSTERESIS **SYNCHRONOUS** MOTOR • SEPARATE RECORDING AND PLAYBACK VOLUME CONTROLS • UP TO 8 HOURS RECORDING TIME • AUTOMATIC AUTOMATIC COUNTER -- to find your place in

40-16,000 CPS, Sig. to Noise Ratio 45 dbs, Wow and Flutter-or-.3% POWER SUPPLY **ANYWHERE**

MIXER -- takes REASONS WHY **TAPE** RECORDER IS NOT JUST MICROPHONE • 5 LIKE ANOTHER



WRITE for Catalog B. a "Demonstration in Print" WORKS ON ANY of the one and only 24-Feature Tape Recorder . .

FOR HI-FI MUSIC **DICTATION/TRANSCRIBING** the convertible





slightly higher in the West and South

TAPE RECORDER



Complete UHER UNIVERSAL Remote Control

WRITE Dept. AA-1 Microphone, for descriptive literature Carrying Case, and name of nearest **Empty Reel and** Dust Cover franchised dealer

WARREN WEISS ASSOCIATES Sole U. S. Agent, 1650 Broadway, New York 19, N. Y.

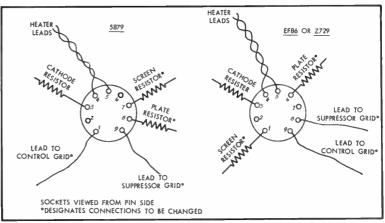


Fig. 1. Rewiring a tube socket to accommodate an EF86 or Z729.

tape amplifiers frequently employ the same tube for more than one stage, the extra tubes generally are not wasted.

The differences among tubes of a given type can be fairly profound-as much as 10 db in the case of hum if the heater is operated on a.c. The ear will generally serve as an adequate instrument for rejecting a tube that is poor so far as hum is concerned. Similarly, the ear can enable one to detect tubes that are outright hissy. However, if one is trying to select among tubes that differ by only a few decibels in their hum and noise characteristics, it is probably necessary to measure the output of the tape amplifier with a sensitive vacuum tube voltmeter to be sure which is the best tube. Moreover, when one does find the tube that is best, there is a possible pitfall: be sure that this tube provides as much amplification as the others, because sometimes a tube apparently has less noise and hum only because it provides less amplification. The amplification of a tube can be determined on a suitable tube tester; or, using a test tape with a constant signal, one can measure the output of the tape amplifier when various tubes are used in the first stage.

Tube Substitution

A significant reduction of noise and/or hum often can be achieved by substituting a simialr type of tube for the one originally used in the first stage. Perhaps the best example is the use of an ECC83 in place of a 12AX7, which is frequently the first stage tube. The ECC83, basically a European tube (although some are made in America), is electrically identical to the 12AX7 but on the average has superior hum and noise characteristics. Recently, American manufacturers have brought out the 7025, also intended to be a superior replacement for the 12AX7. Other highquality replacements include the American 12AY7 and the Telefunken 12AX7.

Sometimes a pentode is employed in the first stage. Here the European EF86 has won a position of very high esteem

If the tape amplifier presently has a 5879 (American) or Z729 (European) in the first stage, these can be replaced by the EF86. No rewiring of the tube socket is required, if the original tube was a Z729, whereas rewiring is necessary if it was a 5879. Figure 1 shows the pin locations of the 5879 and EF86. If the latter is substituted, it is necessary to rewire the resistors, capacitors and other elements of the first stage so that they are connected to the proper tube pins; this task requires probably no more than 10 to 15 minutes.

Reversing the Power Plug


As simple a measure as reversing the power plug in the house outlet can sometimes reduce hum by a significant amount. If the tape machine has a potentiometer for canceling hum, this should be readjusted for each position of the power plug.

Tube Shields

The first stage tube is, or at least should be, shielded against hum pickup. The shield should make firm contact with ground through the socket mounting or through other means. If the shield has worked loose, it may be ineffective: in fact, the loose shield may serve to increase hum above the level produced by an unshielded tube. For maximum protection against hum pickup, shields are available that are made of special material, such as the "Co-Netic" shields made by Perfection Mica Co. If one has access to Mumetal, it is possible to fashion a tube shield out of this ma-

Demagnetization of Tubes and Shields

A magnetized tube, particularly in the first stage of the tape amplifier, can be a source of hum. While tube selection can eliminate this difficulty, another technique is to demagnetize the offending tube by means of a bulk eraser, being eareful not to bring the tube too close to the eraser lest the powerful pull of



THE UHER STEREO RECORD III . (illustrated above and below)

4 TRACK • STEREO RECORD / STEREO PLAYBACK



completely self-contained AMPLIFIERS AND SPEAKERS IN ATTRACTIVE CARRYING CASE With 2 Dynamic Microphones

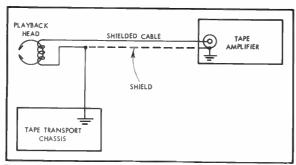
"I count on UHER STEREO for 'center aisle' sound wide range high fidelity . . . perfect performance every time," says LEONARD WARREN, leading Metropolitan Opera baritone

WRITE Dept. A-1 for descriptive literature and name of nearest franchised dealer

WARREN WEISS ASSOCIATES, Sole U. S. Agent, 1650 Broadway, New York

slightly higher in the West and South

\$39950



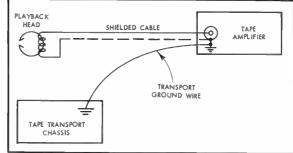


Fig. 2 (left). A method of grounding the tape transport that may produce hum. Fig. 3 (right). Method of grounding the tape transport that generally results in the least hum.

the latter dislodge any of the tube elements.

Similarly, a magnetized tube shield can be an unsuspected source of hum. Here tube substitution would probably do no good. However, the shield can be demagnetized by a bulk eraser.

Routing of the Cable from the Playback Head

If one employs only a tape transport, using the control amplifier instead of a tape amplifier to provide the necessary amplification and equalization of the signal produced by the playback head, careful attention must be paid to the routing of the cable between the head and the control amplifier. If the cable passes close to leads carrying a.e., or close to a power transformer, motor rectifier tube, or other component where a.c. is present. it may pick up enough hum to become audible; keep in mind that the signal presented by the cable to the amplifier undergoes tremendous amplification, which is greatest in the vicinity of the hum frequencies, namely 60 and 120 cps.

Sometimes one may run into a crosstalk problem if the cable from the playback head runs close to another cable carrying a high-level signal, for example from a tuner. Should the tuner be on, then one might hear a radio program along with the signal from the tape machine.

Grounding of the Tape Transport

Whether an integral tape amplifier or one's control amplifier is used in conjunction with the tape transport mechanism, there should be a good ground

DÚAL GROUND connection between the transport chassis and the amplifier. An increased hum level may result if one depends upon the cable shield for a ground between the transport and the amplifier, as in Fig. 2. Instead, a separate, heavy ground connection is generally preferable, as in Fig. 3. In this case the playback head should not be grounded to the transport chassis, for this will provide a second path to the amplifier ground point; the dual paths, as shown in Fig. 4, constitute a ground loop, which pieks up hum.

Lead Dress

Sometimes excessive hum is due to improper routing of the hot lead from the playback head to the grid of the first tube in the playback amplifier; the reference here is not to the routing of the cable between the head and the amplifier but to the path followed by the hot lead of the cable inside the amplifier. If the lead comes too close to a.c. heater wiring, other wires containing a.c., a power transformer, or the like, it may pick up enough hum to be audible. Moving the lead by a slight amount, perhaps a small fraction of an inch, can sometimes result in appreciable improvement. Of eourse this is a trial-and-error procedure, but the results on oceasion justify the effort expended. It may be preferable to leave the lead from the playback head in its original position and try moving other leads, such as a.c. heater

Installing a Hum-Bucking Pot

TAPE AMPLIFIER

To cancel hum due to operation of the tube filaments on a.c. instead of d.c., a

number of inexpensive tape machines connect a tap at the center of the heater winding on the power transformer to ground, as in Fig. 5. While this does greatly reduce hum, seldom does it minimize hum as fully as possible. A superior procedure, illustrated in Fig. 6, is to place a potentiometer across the heater winding, with the arm of the pot connected to ground, and adjust the arm for minimum hum. Usually it is not difficult to find room to install a pot. Drilling a hole takes a few moments. and the necessary connections are few and very simple. Note in Fig. 6 that the center lead of the heater winding is removed from ground.

Construction of a D.C. Heater Supply

The more ambitious home constructor may wish to install a source of d.c. for the heaters of the tubes in his tape amplifier, replacing the original a.c. supply. Figure 7 shows a suitable d.c. supply, which can be used for the first stage or first two stages of the tape amplifier. It will do no harm to continue operating the remaining stages on a.e.

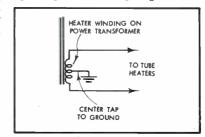


Fig. 5. Method of hum cancellation often used in moderate-priced tape recorders.

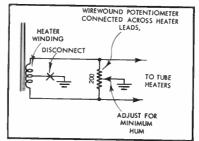
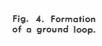


Fig. 6. Installation of a hum-bucking potentiometer.



PLAYBACK

HEAD

TAPE TRANSPORT

CHASSIS



FOR BETTER HIGH FREQUENCY REPRODUCTION . . . A HORN TYPE TWEETER

The model PT-4 is offered to the public at the price heretofore unthought of for a horn type speaker, the drastic price reduction being effected by eliminating all inessential parts as much as possible and also by facilitating mass production by employing conveyer systems, and moreover from the standpoint of efficiency, it is just as good as a conventional horn type speaker, and in addition improvements made in vibrating elements have brought about a superior high frequency characteristic, successfully solving a difficult problem considered inherent to such a speaker. If used in canjunction with the PIONEER 8", 10" ar 12" woafer, it will give a highly satisfactory performance, reproducing high frequency sound of vialin and trumpet in their pleasing natural tones.

- · Ideal for home high fidelity systems
- Despite its low price, the PT-4 provides identical performance as costly horn tweeters manufactured heretofore.
- Incorporating PIONEER's unique diaphragm and powerful magnetic field, the PT-4 provides clean undistorted high frequency reproduction.
- With its handsome appearance, the PT-4 horn tweeter will serve as a decorative accessory that will enhance the atmosphere of the listening room.



Voice coil impedance Cutoff frequency Frequency response Maximum power input Sensitivity Crossover frequency Total flux Flux density Weight

SPECIFICATIONS

16 ohms
1,500 cps
1,500—16,000 cps
20 watts
105 db/watt
over 3,000 cps
22,500 maxwell
14,400 gauss
694 g (24.5 oz.)

FUKUIN ELECTRIC, TOKYO, JAPAN

5 OTOWACHO 6-CHOME, BUNKYOKU, TOKYO, JAPAN

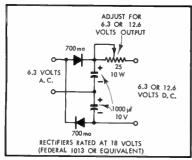


Fig. 7. Construction of a d.c. heater ylagus.

Re-Orienting the Motor

The transport motor is a major potential source of hum picked up by the playback head. Sometimes hum can be significantly reduced by re-orienting the motor, namely rotating it a number of degrees about its axis. If the motor is suspended by three bolts, as is frequently the case, one can then turn the motor 120 deg. in either direction.

Relocation of the On-Off Switch

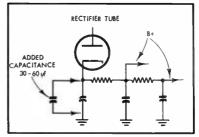
It is common practice for the on-off switch to be located on the gain control of the tape amplifier. However, the 60eps current at the switch creates a minute hum field which may be picked up in significant quantity by the gain control, particularly if the control is situated at an early stage of the amplifier so that there is a great deal of subsequent amplification. Installation of a separate toggle switch, as in Fig. 8, for turning the tape machine on and off can sometimes effect a worthwhile reduction in hum.

Adding Filter Capacitance

If hum is of the 120-cps varietythat is, pitched an octave higher than the 60-cps hum encountered when bringing a screwdriver or similar metal object close to the playback head-it may be possible to reduce it by adding filter capacitance, as in Fig. 9. Additional capacitance of about 30 to 60 µf will usually prove effective, particularly when added to the filtering stage closest to the rectifier stage. Of course, it is possible that a filter capacitor has opened or greatly decreased in value, so that one is really replacing rather than adding capacitance.

Shielding the Playback Head

Normally the playback head is partly encased in Mumetal or other special material designed to prevent hum pickup. In addition, the better tape machines surround the heads with a heavy shield with an aperture just wide enough to permit the tape to pass through. In other machines, a piece of Mumetal or other shielding material is sometimes mounted on the pressure pad holder so that when the pad is brought against the playback head the shield guards the face of the head against hum. As illustrated in Fig. 10, it may be possible for the handy



Adding filter capacitance reduce hum.

former, it may be possible to remedy this situation by placing a shield around the offending component. The shield may consist of Mumetal, Co-Netic, silicon steel laminations, or copper.

Defective Playback Head

Most playback heads have two windings which, when properly connected,

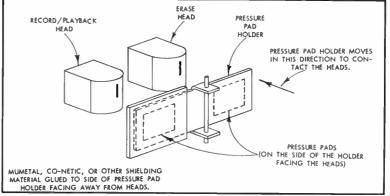


Fig. 10. Example of how a playback head can be shielded against hum pickup.

audiofan to rig up something of this kind himself. In addition to Mumetal, one can use Co-Netic for shielding purposes, or even a piece of silicon steel, fashioned from a transformer lamination. Co-Netic is very easily cut and bent to the desired shape.

Shielding Other Components

If hum is picked up by the playback head from the motor or power transserve to cancel hum picked up by the head. However, if for any reason the windings are electrically unequal, cancellation will be imperfect, resulting in an increase in hum. Shorted turns in one of the windings could produce such a situation. Replacement of the head is then called for.

Substitution of Resistors

One of the principal sources of noise -high-pitched rushing or hissy sounds as contrasted with hum-is the gardenvariety resistor. Imperfect contact of the particles within the ordinary molded carbon resistor results in internal arcing and consequent noise voltages. It is generally possible to obtain a substantial reduction in noise by substituting resistors with low-noise properties in the first stage or perhaps in the first two stages of the tape amplifier. Such resistors are called for in the plate, eathode, and grid circuits.

Wire-wound resistors have the best noise characteristics, but they are also quite expensive, as much as \$2 or \$3 apiece. Moreover, since they consist of a number of turns of wire, they may be-(Continued on page 74)

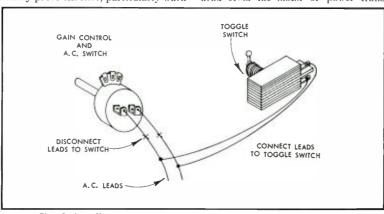


Fig. 8. Installing a separate on-off switch to reduce hum pickup.

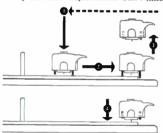
because you <u>get</u> authentic high fidelity stereo and monophonic reproduction plus all these extraordinary features

SINGLE PLAY TURNTABLE — For unrestricted manual play, you can place the tonearm anywhere on the record while turntable is either motionless or rotating. For fully automatic play, just press start button. In both cases, the tonearm can be moved about at will, returns to rest after play...and the motor shuts off.

AUTOMATIC RECORD CHANGER — Simply change spindles — nothing else to do. Only three buttons let you start, stop, reject, or repeat. Further, you can always rearrange a stack of records even while a record is playing!


TRACKS AND TRIPS AT AS LOW AS 1½ GRAMS — That's why you can use the most sensitive turntable cartridges with high compliance styli not ordinarily recommended for automatic equipment. This ensures extra long life for all your records.

FOOLPROOF RECORD INDEXING — The roller-feeler guides in the tonearm measure each record individually, letting you intermix amy size record (even under and oversized "standard" records) in any sequence. Eliminates need for troublesome mechanical linkages and arbitrary set-screw adjustments. Can't miss!



1. When START button is pressed, tone arm moves toward center. 2. With wheels down, arm glides lightly over top unused surface until outer wheel locates exact outer edge. 3. Arm rises and wheels retract. 4. Arm gently descends to play.

ELEVATOR ACTION CHANGER SPINDLE—
There's no pusher arm to chip record edges, no spindle offsets to enlarge center holes. The entire stack is lifted off the bottom record to let it descend gently to the turntable. Records can be removed from the turntable without need to remove the spindle itself.



1. Record stack ready to play. 2. Stack separates from bottom record. 3. Bottom record descends. 4. Stack gently lowers for next play.

POWERFUL RUMBLE-FREE MOTOR—So powerful, in fact, that the Dual's heavy turntable can reach full RPM in less than ½ turn from a dead start! And, because of its exceptionally high quality and exclusive rigid-equipoise suspension, rumble is eliminated at the source.

LAMINATED AND CONCENTRICALLY GIRDED TURNTABLE — Can't go out of round, can't warp, can't wobble. Dynamically balanced and rotates on heavy duty ballbearing. Result: professional performance.

CHOICE OF REPEAT — Now you can either repeat the same record *indefinitely*, or just once with the *self-cancelling* REPEAT button.

THE DUAL 1006

combination turntable/changer



IS YOUR ONE LOGICAL CHOICE

Tested and acclaimed by technical and consumer reporting organizations, the United Audio Dual-1006 is unquestionably your best value at only \$69.95

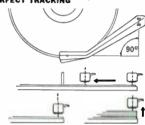


CONSTANT SPEED CHANGE CYCLE — You get fast record change regardless of playback speed, because the Dual has an independent auxiliary transmission used only for cycling.

ONE-PIECE PROFESSIONAL TONEARM—Avoids

ONE-PIECE PROFESSIONAL TONEARM—Avoids distortion of cartridge output and multiple resonances common to two-piece arms. A double set of ballbearings in each axis provides the perfect arm motion—lateral and vertical—vital for stereo tracking.

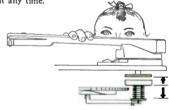
PERFECT TRACKING



Always perfect vertical and lateral stereo tracking because arm pivot axis remains 90° to cartridge axis.

AUTOMATIC GEAR DISENGAGEMENT—No need to remember "neutral," no worry about flat spot thump... because *all* of the individual speed gears and the idler disengage after every play.

JAMPROOF TONEARM SLIP-CLUTCH — Even if the tonearm is restrained while cycling, no damage will result, because it's engaged only by an ingenious slip-clutch which provides the further advantage of totally disengaging the arm during play. This allows the arm to track freely, with no drag and no variation in tracking force at any time.



INTERRUPT PLAY AT ANY TIME — You can stop and start again, any record exactly where you want—even during automatic changer operation—without affecting the cycling action.

BUILT-IN STYLUS FORCE MEASURING GAUGE Direct reading, easy to use, and conveniently located for instant check. No guesswork. And you have fingertip accessibility for a wide-range of adjustment.



LOCK-IN CARTRIDGE HOLDER — Lets you interchange cartridges instantly, effortlessly; takes all standard-size cartridges.

MULTI-PURPOSE STEREO/MONO SWITCH— Adapts your stereo cartridge for mono output, at the same time completely eliminating random noises from unused groove. Very convenient too for balancing stereo speaker systems.

COMPACT...in the fashion of the season

UNCOMPROMISING QUALITY

...in the tradition of ELECTRO-VOICE



At last, from Electro-Voice — the makers of the incomparable Patrician — a new concept of high-performance, low-resonance speaker systems. Listen to the new sound, note the naturalness . . . especially in vocal renditions. Relax, listen for hours without fatigue. Enjoy full range . . . from the soft sound of background music to the full dynamic response of orchestral climaxes. Whether your taste runs toward the economical Leyton or all the way to the "Patrician" of small speaker systems — E-V's new Royal 400 — you can't buy a better speaker system. Ask your dealer for a demonstration.

*All systems are illustrated with E-V's new Stereons for true 3-channel stereo. Esquire, Regal and Royal use Stereon 300 at \$49.50 each. Leyton matches Stereon 100 at \$J4.50 each.

Write Department 10 H. for your copy of our new Catalog No. 135 on High Fidelity Speakers and Systems

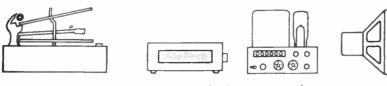


INC., BUCHANAN, MICHIGAN



AUDIO • JANUARY, 1960

ECONINENT



PROFILE

HARMAN-KARDON CITATION II STEREO BASIC AMPLIFIER KIT

Ever since the first announcement of Harman-Kardon's two Citation kits, the audio fraternity has been anxiously awaiting the actual appearance of these units on dealers' shelves. Since they are priced rather higher than most kits, there were some who felt that when the audiofan could afford to spend that much money he would probably prefer to buy a factory-built amplifier. On the other hand, there were many who felt that while they could afford that amount of money, they wanted better quality than it would buy readymade, and that therefore they could get top-quality merchandise at quite a saving.

When we first heard the Citations—I is a stereo preamp, II the power amplifier—at a press showing, our immediate reaction was that one listened through the amplifier system clear back to the original performance, and that the finer nuances of tone shading stood out clearly and distinctly for the first time. Now that we have assembled the Citation II for ourselves and have had an opportunity of "living with" the completed unit for a couple of weeks, we reiterate the same opinion, and add to our original impression some further comments.

The quality of reproduction reminds us of the solidity of Western Electric theatre amplifiers of some years ago—the 50-watt units using a pair of 284-D triodes with 1250 volts on the plates. The bass is clean and firm, and for the first time we noted that the low-frequency end appeared to be present even at low volumes without the need for the usual bass boost. This is, we are told, due to the elimination of phase shift in the low-frequency range, and in the words of the amplifier's operation manual, "an amplifier having a wide frequency response at usable power levels below 5 cps has a tight and clearly defined low end, particularly in the 40 to 100 cps region." Whatever the reason, there is no denying that the performance is really outstanding.

The operation manual also tells us that "a similar condition applies to the performance of an amplifier in the high-frequency spectrum. If an amplifier limits its high-frequency response to slightly above the limit of audibility, it may have a tendency toward strident reproduction and poor differentiation of instruments in the high overtones. Conversely, an amplifier which has a 'frequency response beyond 100,000 cps without evidence of ringing or instability with reactive loads will offer clean, transparent tone qualities in the higher frequencies with excellent instrument sepa-

ration." Most high-quality amplifiers to-day have good response in the high-frequency region, but some have been observed to become unstable under varying loads, and it must be admitted that the impedance presented to the amplifier by a loudspeaker varies constantly throughout the audio spectrum. We could find no evidence of instability in the Citation II with capacitive loads from .001 up to 15 μf_* although the response began to fall off, as observed on a 1000-cps square wave, with loads above 6 μf_* Inductive loads ranging from 1 to 10 mh showed no effect on the output wave whatsoever.

Circuitry

The Citation II, engineered by Stewart Hegeman, consists of two identical amplifiers powered by a low-resistance doubler circuit employing silicon rectifiers with more than adequate capacitance and a choke for filtering. The output stage of each amplifier uses a pair of KT88's, driven by a long-tailed pair of 12BY7 video pentodes as a phase-splitter, which is in turn preceded by another 12BY7 as the input stage. Relatively low plate loads are employed throughout, and feedback is applied in three separate loops—one from

each driver plate to its own grid, one from each output-tube plate to the opposite driver grid, and one from the secondary of the output transformer to the cathode of the input stage. Each feedback loop is compensated for phase shift, with the result that the equivalent of 30 db of over-all feedback is reached.


Output-tube bias is separately controllable for each of the four tubes, with a built-in meter indicating the normal plate current. In addition, an a.c. balance is provided to compensate for different values of gain in the two halves of each amplifier which might result as tubes age, with the optimum setting also indicated by the neter. The two output transformers and the power transformer together weigh 50 pounds in their shipping box—cardboard, and of little weight—which is, in itself, an indication of the quality of transformers. It is almost an axiom with amplifiers that the quality of the output transformer is proportional to its weight.

The Citation II is not small—measuring 16% in. wide, 11½ in. deep, and 9 in. high—and completed it weighs a total of 60 pounds. The unit, shown in Fig. 1, is finished in charcoal brown and gold, and a protective screen is available when the unit is to be installed where the tubes should not be exposed. Over-all power consumption is 350 watts, and no power switch is provided on the chassis, since it is likely that the user would control power from the preamplifier position.

Performance


Specifications for the Citation II call for an output rating of 60 watts per channel, with a peak power output of 130 watts per clannel. IM distortion is rated at less than 0.5 per cent at 60 watts, less than 0.2 per cent at 20 watts, and unmeasurable at normal listening level. Harmonic distortion is rated at less than 0.5 per cent at 60 watts from 20 to 20,000 cps, less than 0.1 per cent at 20 watts, and unmeasurable at normal listening level. Frequency response is rated at 18-40,000 cps +0, -1 db, at 60 watts, and 2-80,000 cps +0, -1 db at 20 watts, and 2-80,000 cps +0, -1 db at one watt.

Our own measurements gave IM figures of 0.35 per cent at 60 watts, .08 per cent



CITATION II

Fig. 1. Harman-Kardon's new Citation 11 basic stereo amplifier constructed from a kit
—or available completely wired.



A magnet assembly 92% more efficient than that employed by conventional bookshelf speaker systems, plus free-piston cone action for distortion-free response-these are but a few of the reasons behind the unparalleled performance of the XP-1. Its superiority can be discerned subjectively, in the quality of its sound-and objectively, by means of this simple comparison test:

■ Visit your dealer. Ask him to connect the XP-1 to any power and program source. Then, without changing the volume control setting, replace the XP-1 with a

WRITE TODAY FOR THE COMPLETE XP-1 STORY!

FISHER RADIO CORPORATION

similar speaker, containing an identical degree of damping and with comparable magnet size. To attain the same level of sound reproduced by the XP-1, the competitive speaker must be driven by almost twice the power!

■ For that reason, the XP-1 can even be used with modest ten-watt amplifiers. Frequency response-uniform from 30 cps to well beyond

the range of audibility. Hermetically-sealed enclosure, free of nails and screws. Finished on all sides. Available in Mahogany, \$129.50 Walnut or Cherry.

Slightly Higher in the Far West

21-29 44TH DRIVE . L. I. CITY 1, N.Y.

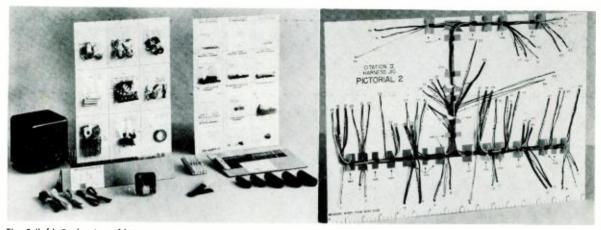


Fig. 2 (left). Packaging of kit parts in separate transparent bags makes identification simple, keeps parts separated. Note resistors in corrugated cardboard holders. Fig. 3 (right). Harness jig makes it possible for even the most inexperienced to fabricate an acceptable and neat harness for most of the wiring.

at 20 watts, and less than .05 per cent (which is essentially unmeasurable) from 10 watts down. Harmonics were measured at 60 watts, as follows: 20 cps (0.24 per cent), 100 cps (0.20) 400 cps (0.17), 5000 cps (0.16), 10,000 cps (0.30), and 15,000 cps (0.32). At 20 watts and over the same range of frequencies the highest distortion measured was .08 per cent, and at 2 watts the distortion was the same whether we measured the output of the oscillator alone—about .03 per cent—or with the amplifier in the circuit.

It is the firm policy of this department that no kit amplifier is ever profiled unless it is sent as a kit, to be assembled by us. This stand is taken because it is felt that the instruction book is a vital part of the kit, and unless the instructions are so clear and concise that an inexperienced constructor can end up with a satisfactory amplifier, the entire kit is a poor value. Thus we know that the Citation we built was not specially "groomed" for the measurements, nor were tubes matched especially for each location. With this knowledge, we feel that the measured figures are outstanding. Frequency response measurements were at least as good as the specifications, and hum and noise measured at 75 db below 1 watt, which is somewhat better than the rated 90 db below 60 watts. We feel that for comparison purposes the hum and noise rating should be made with a definite level, rather than to the maximum or rated power output, because regardless of the power of the amplifier, it is likely that the normal listening level in the home will be about the same. Thus while 90 db below 100 watts, for example, is the same as 70 db below 1 watt, if one compared such a 100-watt amplifier with a 1-watt amplifier, the former would appear to have a much lower hum level because of the higher numerical figure. However, let it be said that about 65 db below one watt is practically inaudible on even an efficient speaker.

Construction Details

The Citation II kit itself deserves some mention as regards the way it is packaged. Small parts and hardware are put together in polyethylene bags and stapled onto cards with descriptions of each. For example, all of the 4-40 screws for mounting the six noval sockets are in one bag, the lock washers in another, and the nuts in a third. All 6-32 hardware is similarly sepa-

rated into three bags, as are all other hardware items. Furthermore, the 4-40 hardware is all gold colored, the 6-32 hardware black, and the heavier screws and nuts are eadmium plated. The small resistors ($\frac{1}{2}$ watt) and the ceramic capacitors are carried in a corrugated cardboard strip, as shown in Fig. 2, which keeps the leads straight and keeps the parts separated and easily identifiable. The strip is die-cut so it folds over to form a holder on the bench. The larger resistors are carried on another die-cut strip. Wire is furnished in nine colors and in two weights of insulation and the instructions make it clear which is to be used in each place, and a wire stripper is included to simplify the

Much of the wiring is in the form of a harness, which is likely to be a mystery to most constructors, but the cardboard jig shown in Fig. 3 even simplifies making the harness. The jig is die-cut, and turn-up flaps are provided with slots in which the wires are fed, one by one, with the lengths shown on the step-by-step instructions, and holes provided on the jig so that the leads extend the right amount at each end. When the harness wires are all laid in place, they are taped together, avoiding the need for learning the more complicated lacing technique.

Most of the small resistors and capaci-

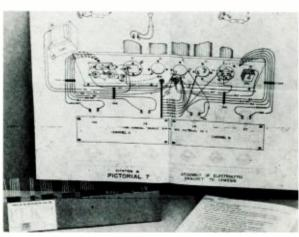
tors are mounted on a terminal board which is stenciled to show part numbers and the required strapping between the heavy terminal lugs. The terminal board mounts on stand-off rods, and wiring from the harness connects to the lugs before the resistors and capacitors are installed. Figure 4 shows a portion of one of the full-size pictorials furnished with the kit. Previously installed parts are shown in light outlines, while the steps covered by each pictorial are shown in heavy black lines for complete clarity. Even the transformers are shipped in individual close-fitting cardboard boxes which, after the covers are removed, are left on the transformers and serve to protect the finish until construction is completed.

It is obvious that considerable thought has gone into the preparation of the Citation as a kit, in addition to the many hours of development work which must have preceded the finalization of the circuitry itself. But when the amplifier is completed, the user may be assured of having a unit he can be proud of and one which will give him a quality of reproduction at least as good as any he has ever heard—and likely better.

The kit is a joy to construct, and the average construction time should be around 12 hours for the novice, 8 to 10 for the more experienced.

A-30

Fig. 4. Full-size pictorials clarify the work so each step can be followed readily.



AUDIO • JANUARY, 1960

FIFTY WATTS OF POWER



Music Power Free of Hum, Noise and Distortion at All Levels!



SIXTEEN INPUTS

For Every Stereo and Mono Program Source!

TWENTY-SEVEN CONTROLS ::::

Including Remote Control and Center-Channel Facilities!



Stereo Master Audio Control and Amplifier

From the day of its introduction in 1958, the best selling high-quality stereo control/amplifier has been the FISHER X-101. It has never seen its equal! Today, we are proud to announce an entirely new model in the same tradition, but with many additional features and a 25% increase in power! CONTROLS—more than you may ever use, but so comprehensive as to eliminate any possibility of obsolescence, ELECTRICAL QUALITY—so near the theoretical limits of perfection as to meet the most exacting requirements of audiophile or professional. QUALITY of materials and workmanship—so conspicuously fine that one glance, top side or inside, will tell you that there is no finer made.

STEREO DIMENSION CONTROL—so you can go beyond so-called 'curtains of sound' by fusing the signals from both channels, to create the sound distribution pattern perfectly suited to your home and your taste. CENTER CHANNEL FACILITIES—front-panel Center Channel Volume Control for three-channel stereo or remote speaker operation. REMOTE CONTROL—achieve perfect stereo balance without stirring from your chair,

operation. REMOTE CONTROL—achieve perfect stereo balance without stirring from your chair, by adding the low-cost FISHER RK-1 unit. PLUS—Record-Monitor and variable Speaker Damping Factor facilities, Channel Indicator Lights, separate Bass and Treble controls for each channel, Rumble and Scratch Filters, dual Bias, Phase Inverter and DC Balance controls. \$229.50

WRITE TODAY FOR COMPLETE DATA ON THE FABULOUS X-202!

FISHER RADIO CORPORATION • 21-29 44th DRIVE • LONG ISLAND CITY I, N. Y.

Export: Morhon Exporting Corp., 458 Braadway, New York 13, N.Y.

AUDIO ETC.

(from page 14)

neat, good looking speaker systems placed at the optimum listening points in the living room. But for whatever myopic reasons that may apply, this is still beyond the scope of flexibility for most of the homemachine makers. The concept of the phonograph—any phonograph—as an "it," rather than "they," is too solidly entrenched, even after a dozen years of multiple-component hi-fi. (See my own book of 1953 and 1955, "llome Music Systems," where this singular concept was explored at length.)

The more conscientious manufacturers have done what they could, in this one-piece frame of reference, and we thus have a variety of special types, the simplest of which is the most effective—and the most evasively advertised—the "extra" speaker attachment, at extra cost. I suppose it has to be said all over again: if we do that in autos, then we might as well expect it in whomes too.

in phonos too.

"Extra" equipment or standard, what counts in this arrangement is the match between the two speakers—for in many cases the "extra" cabinet is not equal to the built-in system. If adequate separation is the first stereo essential, then matched speaker sound is definitely the second, even if it is a question of matched fifty-centers, exactly alike.

I think the most ingenious of these compromise one-unit stereo systems are those wherein the speakers—or one speaker system, at least—are removable complete, inner cabinet and all. That really is having your cake and eating it, with excellent results and no indigestion. But it's an expensive idea at best, the cabinet-within-a-cabinet system.

Of course, I'm prejudiced in all of this, in that I was pre-sold on the advantages of component hi-fi years before there were any stereo phonographs and I am firmly persuaded that stereo has at least doubled the attractiveness—the necessity—of the component approach. And so you will forgive me for being a bit cynical about one-cabinet home stereo—to me, it just defies common sense, caters grossly to public prejudice, to false and fuzzy thinking, plays up people's supposed "wants" to the detriment of their own enjoyment and to the emptiment of their purses for no good purpose.

But stereo does seem to be booming in single cabinets. Maybe I'm the only one who... well, hardly that. But I do think we should all spread the true stereo gospel or, should I say, spread the speakers. Tell everybody that stereo is true and fine, even at \$29.99—if your speakers and you make a nice, fat triangle with you on the fat side.

Just tell them, too, that a scrawny triangle, a thin, aenemic one with you at the sharp point, is a stereo gyp at any price at all. That ought to do it.

2. THE THIRD CHANNEL GOES TO WORK

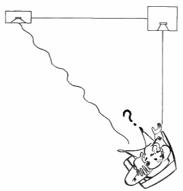
Well, then, how about so-called three-channel stereo? As far as the bome machine of the preceding account is concerned, my frank opinion is that it needs three "channels" like I need three eyes. If the two speaker systems of the standard arrangement are going to be crammed together so close that stereo separation is all but non-existent, then it is the acme of redundancy to derive still a third "channel" from those two and squeeze it in, however you may, between the two that are already too close. Talk about three being a crowd! And yet,

there are several lines of home phonographs that now advertise "three-channel" stereo, showing pictures, as per the above, of furniture cabinets in which there is barely room for one channel, let alone three.

Maybe these people have some way of

Maybe these people have some way of justifying such a procedure to themselves, but they'd have a hard time convincing me. I've been trying it out on my own. But the funny thing is that, actually, I'm sold on three-cabinet stereo. Sold, that is, for certain purposes. The three-cabinet system works surprisingly well when you put it to work at seven or eight feet or more separation.

As I mentioned last month, I've been playing around with a home-made "Pilot" three-speaker system, an amplifier modified to give me, in addition to the regular pair of channels, a third that is A plus B, the two channels combined additively. There are numerous ways to do this—just hooking up your two channels in parallel is not



What counts is the match between the two speakers.

one of them—but surely one of the most intriguing is the above-mentioned "Pilot" arrangement, whereby the output transformer "zero" points are shifted upwards to the electrical center of the transformer (4 ohms) instead of the normal end positions, the feedback is readjusted and the center speaker feed is taken from the outside ends of the two transformers. (See Fig. 7, p. 116, October AUDIO.) Call it, as Pilot does, "stereo-plus" or what you will, it is a relatively simple arrangement and in an amplifier built specifically for the purpose can be set up with few complications, as far as I can see.

I'll leave the circuitry again to the mercies of those of you who know more about it than I do; I'm interested in the results. My first step was to doctor-up an amplifier of very simple pretentions, a little Eico, a stereo job that give out all of a dozen or so watts, both channels, and doesn't even bother with a preamp for magnetic pickups. (Thank you, I wasn't going to dicker with the insides of a bigger amplifier until I found out whether it was going to be worth it.) It turned out to be a simple job for my assistant engineer, who just happens to work for Eico and was in a position to rescue us from dire trouble in case things got too mixed up! As it turned out, we didn't need to run to the Eico people, who probably did not much approve of this operation on their baby, anyhow. It worked quite easily and gave us three 16-ohm outputs, power very close to the original output and no noticeable change in sound quality, at least to my ears. In our set-up we necessarily used a ceramic cartridge, but I'm eventually going to feed the output of a stereo preamp into the system so that we can use magnetic cartridges—by that time, however, we'll probably have another and larger amplifier modified; for I have every intention, at this point, of making a semi-permanent three-way installation in my New York apartment. That's where it worked out best.

Given three more or less equal outputs derived in this manner (or by any one of numerous other center-speaker set-ups), what can you do \(^\frac{1}{2}\) Where and how is it use-

The Wider Spread

Three-speaker stereo is a surprisingly good proposition only when you deal with widely-spaced stereo reproduction. I mean really wide. I started at around standard separation in my medium-sized living room, and moved all the way out to maybe twenty or twenty-five feet. The further out the side speakers were placed, the more useful and effective was the center speaker. To put it another way, the center speaker enables you to spread your speakers further apart, to widen the angle between them and you and so provide "bigger," fuller stereo sound without losing the center of the stereo picture. In cases where the speakers must be spaced rather widely, as in my apartment living room, the center speaker becomes virtually an essential. But closer than seven or eight feet, it is mostly useless.

I have a plaguey piano on the long wall of this particular room and, after much trial (thanks to irregularities at both ends of the room) I found that the only possible placing for two stereo speakers was one on each side of the piano—which is no baby grand but a relatively big "parlor" model of around 1905 or so. That puts them a good ten feet apart, what with the shape of the walls and other considerations of passage and of piano bench space.

From the sofa opposite the piano, the speakers are at best too widely spaced, at an angle that strains the stereo center pretty thin, to put it mildly. There isn't any hole in the middle; there is just a sort of over-emphasis on the sides of the music and a rather unconvincing placement of the central portions, the solos, and so on. They are in the center, but tenuously so. A bit too much movement while listening and I find them off in one of the speakers—while the orchestra smears itself sidewise in the same direction. No—definitely not a hole. (I phase my speakers right.) But not a solid wall of sound, either.

Center Volume Control

An essential part of the third speaker output is, of course, a volume control, ideally a T or L pad affair. (See diagram as mentioned above.) We had an old rheostatish object lying around and it does well enough for me, though the taper is entirely in the last quarter of its rotation. No need for finer precision than this gives us so long as there is a no-signal point and a full-signal point and a fair adjustment between.

If you build a third speaker arrangement, you will find that this volume control is extremely important. In our trials, we found quickly that for many records the optimum center volume was somewhat less than the full output of the circuit. But since the center speaker has rather precise effects on the apparent placement of the sounds, and since records differ radically

in their stereo, there were numerous times when the volume could be adjusted all the way from zero to maximum with interesting usefulness.

Definitely, it should not be set, fixed, for all recordings. Often, even with very wide speaker spacing, you will want no center speaker at all. Just confuses the issue, dilutes the effect. For-never forget-too much center is the same thing as a heavy dose of mono sound. It is exactly that, this center signal; it receives basically the mono portion of the total signal, the parts that are alike in both channels, the sounds that belong in the center. But blow those sounds up too high, relatively, and the mono aspect begins to dim the stereo.

I noticed this particularly in relation to that most subtle and sensational of all stereo effects, the "wall-bounce" stereo liveness. This sound, the sound of being inside a big hall, is the essence of the improved realism in many stereo record, esspecially in the classical field. Shift from stereo to mono and you hear it go away, for a deader, duller, more distant effect. Switch it black—and "you are there," practically

in the stereo space.

Now in this respect the center speaker can be subtly devastating. The sound from the center adds nothing to the stereo reverberation. It detracts from it, in the degree to which it is a mono sound. The very first effect I noticed when I brought the center speaker in was the change in the livenessaway from stereo, towards the mono. Therefore, other things being equal, you must be careful with your center speaker, adding only as much as will leave the stereo liveness undamaged. And that, of course, depends on the liveness itself, on the stereo recording's particular character.

The Bulge In The Middle

But other things are not equal, and the center speaker has some more strikink effects, in two related ways. 1. It does fill out and strengthen the center area. 2. It also tends to "pull" the actual spacing to-

wards the center position. This second effect is well worth studying.

It works this way. Take an average symphonic record, well spaced out, the violins on the right, cellos on the left, various brass and percussion sounds here and there, all of the sound at enough distance, in enough space, so that it appears not at your speakers but around and behind them. In the center of such a stereo spread you will hear the parts of the orchestra that belong dead-center-perhaps an oboe, or the violas in front; and you will also hear the soloist, if any, in a central position on most records. (A few put them to one side for special effect.)

Now in rightly phased and balanced two-chaunel stereo these central sounds will always be straight ahead. They may be weakly placed and inclined to jump to the sides, but if you are on the right spot, even with widely spaced speakers, you'll hear them in the middle. When you bring in your third and center speaker, straight ahead of you (under my piano), these center sounds do not move. They just get louder and, seemingly, closer. With extra center volume you can bring them right up front, though the effect is apt to be false and undesirable.

On the other hand, those sounds which on the other hand, those sounds which are at the sides do not stay put; they move inwards as you bring up the center-speaker volume. A group of strings that seemed to be behind the right speaker when only two speakers were used is heard to move over towards the middle; at top center-volume they play from halfway be-(Continued on page 61)

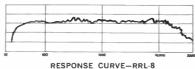
Inside University's NEW high compliance speaker systems

RRL ... radiation resistance loading ... is a significant development in achieving greater efficiency and cleaner response from compact high compliance systems. The use of a precisely matched acoustic coupler achieves a considerable increase in bass efficiency, and enables the woofer to develop ample sound output while using only a small portion of its great excursion potential. In fact, it needs only ¼ of the woofer excursion required by the older, fully sealed high compliance systems. Result: 75% less bass distortion at higher output levels ... and perfect reproduction from clean, low power amplifiers, such as the dual 10-12 watt models commonly used for stereo.

MODEL RRL-8 8" 3-SPEAKER SYSTEM

featuring University's NEW 8" High Compliance Woofer









SPECIFICATIONS: Components: 8" high compliance woofer. Two 3½" direct radiator tweeters. Variable brilliance control. Impedance: 8-16 ohms. Power rating: 30 watts integrated program material. Dimensions: 221/4" x 12" x 10-5/16" d. Cabinet type: radiation resistance loaded. Prices: unfinished-\$99.50, limed oak or walnut-\$102.50, oiled walnut-\$105.50.

MODEL RRL-12 12" 3-SPEAKER SYSTEM

featuring University's NEW Sphericon Super Tweeter





SPECIFICATIONS: Components: 12" high compliance woofer. 31/2" direct radiator speaker, Sphericon Super Tweeter. Variable brilliance control. Impedance: 8-16 ohms. Power rating: 40 watts integrated program. Dimensions: 25" x 15\%" x 12\/2" d. Cabinet type: radiation resistance loaded. Prices: unfinished-\$114.95, mahogany-\$119.95, walnut or limed oak-\$123.95, oiled walnut-\$125.95.

FOR THE DO-IT-YOURSELFER ... the following components are available from University now:
Model C-8HC 8" dual voice coil stereo version of RRL-8 woofer \$39.95
Model C-12HC 12" dual voice coil stereo version of RRL-12 woofer \$49.50 Cabinet construction and wiring details included

All University's speakers, systems, enclosures and kits are fully described in our latest catalog. Write for it today.

Desk R-2: University Loudspeakers, Inc., White Plains, N.Y. A subsidiary of Ling-Altec Electronics, Inc.,





Dear Rdr:

As stacks of new records keep growing, my conscience waxes uneasily (how else can it wax, after all?) as to our perennial problem of coverage. So much wonderful material at hand and more coming all the

To my surprise, though, I find I can listen to more records than I can write about. Writing, may I suggest, isn't easy especially when it must come out sounding easy. (That's when you work the hardest.) So I've tried a new trick this month, with partial success. I pledged myself to cram at least two reviews onto every narrow-columned page of my chicken-track typing, come what would. The challenge, in this New Year resolution, was to make a half page say what could so easily run to or five sheets of deathless prose. An excellent idea, wasn't it?

Ah, resolutions! Luckily, I'm not paid by

the word, so the problem was strictly in the realm of writesmanship. I did pretty well, as you'll see, but I'll admit that some of those single typed pages came out in two parts, the second marked "page one, cont."

Yra succnetly.

SATURDAY NIGHT & SUNDAY Gold Coast Saturday Night. Saka Acquaye and His African Ensemble.

Elektra 267-X stereo

This interesting stuff is that newly popu-This interesting stuff is that newly popular sort somewhere between the untouched "folk" and the sophisticated Western-style entertainment. These people try hard to be Western," but their very attempts have an exotic flavor (probably quite unbenownst to themselves) that is charming. A mixture of primitive instruments and singing plus the expected outlander night club sort of material. What'll you bet it was recorded in New York.

On the Road to Elath. Oranim Zabar Israeli Troupe. Elektra 156

Here is one of those topical sound-documents in entertainment form that blossom with the political and geographic winds; a group of Isrealis sing songs of the Negev. ostensibly out of the back seat of a desert jeep, complete with accordion. Frankly, I think this sort of show conveys lots of special emotion but not much of anything musically important. It just goes along, full of pep and a mixture of very conventional of pep and a mixture of very conventional Western harmonies plus near-East inflection. Judge for yourself whether it's for you. Lots more of similar nature from Elektra, and nobody will challenge the genuineness of the feelings conveyed. It's just the music

Tom Glazer Concert-for and with chil-Washington WC 301 dren.

The "with children" aspect of this intrigued me, and I'll admit the kids love it, all thousand or so of them, in this Saturday-morning type audience! Glazer has them in his pocket and no two ways about it. Only trouble

* 780 Greenwich St., New York 14, N.Y.

EDWARD TATNALL CANBY*

is, the music really isn't much though the songs and words are amusing. Let's just not call it a concert but let it go as a darned good kids' entertainment.

A Yuletide Song Fest (For the Entire Family). Rosalind Elias, Giorgio Tozzi; Chorus, Orch. Lehmann Engel.

RCA Victor LSC 2350 stereo

As I say each year, an Xmas record that's worth listening to ought to stand up at least worth listening to ought to stand up at least until January 15. This one most certainly will not. It is the dismallest potpourri of forced, rigged Xmas good humor I ever heard and, I suppose, was mainly issued not for the Entire Family—Heaven forbid—but probably with an eye to department store public address systems, beginning around Thanksgiving week. I trust most copies are safely worn out by

now.
What a way to treat two perfectly good

Carols of All Seasons. Jean Ritchie, with dulcimer: R. Abrahamson, harps., LaNoue Davenport, recorder. Tradition TLP 1031

I'm sure Jean Ritchle is human enough to have hoped for department store profits on this one, too, but some artists just can't do anything but the artistically right thing. do anything but the artisttically right thing, no matter how they try. This disc will endure all 366 days of this fine Leap Year and you won't put it aside even then. They are mostly our own native carols out of Kentucky and from England; Ritchie sings them with exquisite taste and musicianship—how many opera singers have a tenth of her musical sense!

Polish State Folk Ballet Slask. (Solos, Monitor MF 325 chorus, orchestra.)

It's pronounced "Schlonsk" if you want to It's pronounced "Schlonsk" if you want to know, and this is the ballet that came to New York recently for a big show, via S. Hurok. no less. The deal might seem pretty commercial, and this recording is put on with much slickness and impressively large forces, but I liked most of it a lot, all the same.

The iron-curtain countries have evolved a peculiar sort of popular folk music that comes off remarkably well, all things considered. It is highly organized, its music "arranged" for huge orchestras, fancy chorus singing and

is highly organized, its music "arranged" for huge orchestras, fancy chorus singing and solo work, but somehow it does retain not only a real spontaneity and excitement but also a considerable—even an astonishing—degree of so-called authenticity. These people really sing as though they loved it, and the effect is practically never that of the professional, hired entertaining group. Good! The old-fashioned tunes are highly catchy, too.

Prokofiev: Sinfonia Concertante for Cello and Orch., Op. 125. Shostakovitch: Concertino for Two Pianos. Rostropovitch, cello; Leningrad Philharmonic, Sanderling; Maxim and Dmitri Shostakovitch, pianists. Monitor MC 2040

Sputniks—yes; but no stereo from Russia so far. Instead, we've been getting very high grade mono tapes, typified by this excellent

disc.

The late Prokofiev piece is wonderfully played by Russia's odd-ball top cellist (I watched him in Philadelphia last fall—where he didn't play as well as this). The warm, popular-style piece is music to hear, often

quite beautiful if for our ears somewhat uneven. The piece has a rival recording—done in the West by the very same cellist, on exchange

Shortakovitch and his son Maxim play the short, brilliantly conventional Concertino for two pianos (without orchestra) and you'll find it interesting if a bit tame. Works up to a good climax.

The Birth of Christ. Netherlands Chamber Epic BC 1041 stereo Choir, de Nobel.

This earnest, expressive Dutch choir has This carnest, expressive Dutch choir has sung before on records, to my great pleasure. These are almost twenty short unaccompanied motets of the sixteenth century and early seventeenth by such as Lassus, Palestrina, Sweelinck, Handl, Hassler, Clemens on papa (the Clemens who wasn't the pope!), Practorius—a roster of names familiar to all who know the music of this period. The singing is most musical and full of understanding; I can feel reservations only about a cer-tain too-metrical quality, marching along in fairly strict time—but this is minimized by the excellent phrasing and pronunciation. Another all-year-'round disc.

Brahms: Liebeslieder Waltzes, complete (Opp. 52, 65). Elsie Morison, Marjorie Thomas, Richard Lewis, Donald Bell; Vronsky and Babin, duo-pianists.

Capitol SG 7189

They've done it again—put down still another version of these ever-fresh vocal waltzes just like too many versions in the past, sung by big. wobbly, operatic sololists who, for all their earnestness, simply kill this music's spontanelty and verve. I don't know just what singers Brahms had

in mind, almost a century ago, but I'm dead sure it could not have been this type. When sung by whole groups of simpler voices, col-lege amateurs, choruses and the like, the lege amateurs, choruses and the like, the waltzes come into their own today, and those who've tried them know just what I mean. Unforgettable, delightful. Take out the wobbles, remove the vocal fuss and feathers, and then you really have something.

The four-hand piano parts are nicely done by Vronsky and Babin—they sound like a labeled to half.

Light beilgedel.

Beethoven: The Early Quartets (Opus 18, #1-#6). Budapest Quartet.

Columbia M3S 606 (3) stereo

Which is preferable-the brilliant young artist, at the top of his technique, full of confidence and skill but raw in experience, or confidence and skill but raw in experience, or the long-time professional, veteran of thousands of performances, whose muscular skill is on the wane, whose verve is tempered by time and too many repetitions, but who knows the musical secrets that come, and come only, from long, exacting, profitable experience.

Here are four such artists, making one artistic group. They play all six of the first group of Beethoven quartets, on three stereo records. Enough said.

Bab Ballads and Cautionary Tales. (W. S. Gilbert, Hillaire Belloc.) Stanley Holloway and Joyce Grenfell.

Caedmon TC 1104

Are you a Gilbert & Sullivan fan? Prick up your ears, then, for here is Gilbert minus Sullivan, in the oft-mentioned Bab Ballads that

from

AUDIO FIDELITY RECORDS the highest standard in high fidelity!



THE NEWEST RELEASES . . . custom recording techniques . . . sheer artistry . . . outstanding performers . . . matchless purity in sound . . . the ultimate in high fidelity listening pleasure.

SATCHMO PLAYS KING OLIVER

Louis Armstrong plays jazz favorites born in the early 1900's . . . immortal classics that have withstood the test of time . . . music that is as vibrantly alive today as the day it was written. Satchmo played all the selections in this album with King Oliver, and, many of the selections were written by King Oliver himself. Listen now to Louis Armstrong play such classics as: "Saint James Infirmary", "Frankie & Johnny", "Jelly Roll Blues", "Big Butter & Egg Man", "Hot Time in the Old Town Tonight", "Panama", "I Ain't Got Nobody", "Dr. Jazz", "Drop That Sack" and others.

AFLP 1930/AFSD 5930.





THE HAPPY SOUND OF RAGTIME ... HARRY BREUER. The startling and exciting sounds of genuine Ragtime in effervescent rhythm played in the authentic happy manner of mallet virtuoso Harry Breuer. Selections include: "Temptation Rag," "Bugle Call Rag," "12th Street Rag" and "Dill Pickles."

AFLP 1912/AFSD 5912



REVIVAL with Rev. Gatemouth Moore and his Gospel Singers. The almost hypnotic, spirited rhythmic revival hymns sung with religious fervor by the Gospel singers in an awe inspiring manner. Selections in-clude: "Oown By The Riverside," "Blessed Quietness," and "Glory, Glory To His Name."

AFLP 1921 /AECD 5005 and "Glory, Glory To His AFLP 1921/AFSD 5921



PIAND RAGTIME . . . DUKES OF DIXIELAND. New Orleans . . . storyville . . high step-pin' music with the plunking piano, whomppin' music with the plunking piano, wnomp-pin' music with the plunking piano, wnomp-in' tuba and sliding trombones. Selections include: "Tiger Rag," "Original Dixieland One Step," and "Kansas City Stomp." AFLP 1928/AFS

OTHER NEW AUDIO FIDELITY RELEASES!!!

- MANDOLINO ITALIANO with DICK DIA. The happy nostalgia of romantic Italy aptly displayed in a blaze of mandolin virtuosity by an exciting new artist. Selections include: "Non Dimenticar," "Carnival of Venice" and "Santa Lucia."

 AFLP 1923/AFSD 5923
- ACCORDION POLKA JO BASILE, his Accordion and Orch. The wonderful fun-loving and exhilarating music of the polka played by a virtuoso accordion in such exciting selections as the "Beer Barrel Polka,"
 "Alpine Polka" and "Can Can Polka."

 AFLP 1914/AFSD 5914 AFLP 1914/AFSD 5914
 - AL HIRT . . . America's newest and greatest trumpet find! Spontaneous and exciting trumpet mastery with original and unique interpretations of such great numbers as "Birth of the Blues," "Basin Street Blues," and "After You've Gone. AFLP 1926/AFSD 5926
- VIVA MEXICO . . . RANCHERO de MEXICO. Exciting, gay romantic musical festivities of old Mexico that is guitars, sombreros, serapes, hombres and senoritas at spirited fiestas. Selections include: "La Raspa
 "Jesusita en Chihuahua." "Voy Del Gallo," and "La Cama de Piedra."

 AFLP 1898/AFSD 585
 - sita en Chihuahua," "Yoy Del Gallo," and "La Cama de Piedra."

 BAWDY COWBOY SONGS... OSCAR BRAND. Folk songs of the Old West sung in the manner they were learned... music for two-fisted, gun-totin' he-men... and calculated to inflame even the toughest exteriors. Selections include: "I Ride an Old Paint," "The Little Brown Bull," and "The Cowpuncher's Whore."

 AFLP 1920/AFSD 5920
- AL MELGARD, Vol. III. Thrill to the thunderous sounds and dynamics of the all powerful and earth shaking Sonic vibrations of the Chicago Stadium Organ as played by versatile Al Melgard. Selections include "Deep Purple," "Fascination," and "Children's Marching Song."

 AFLP 1907/AFSD 5907
 - GUITARRA FLAMENCA . . . FERNANDO SIRVENT. The wild and exciting 'flamenco' guitar music music of romance and passion . . . virtuoso playing of such selections as "Zapateado," "Sevillanas "Bulerias" and "Soleares." AFLP 1896/AFSD 5896









AFSD INDICATES RECORDS AVAILABLE IN STEREO . . . \$6.95 • EACH 12 INCH LONG PLAY . . . \$5.95

a complete catalog of all AUDIO FIDELITY RECORDS is available from: A-1, 770 ELEVENTH AVE., NEW YORK 19, N. DEPARTMENT

friction-free

breathlessly silent



WEATHERS SYNCHROMATIC TURNTABLE ML-1

Weathers electronic genius has produced the weathers electronic genius has produced the world's first and finest aluminum turntable. Friction-free bearing and the small 12 pole synchromatic motor combine to keep the noise level at 25 db less than the noise recorded on the best phonograph records available today

Audiophile Net . . . \$59.95

Ask your dealer for a FREE HOME DEMONSTRATION or write today for illustrated booklet, Dept. A-1

gold anodized turntable and mounting plate.

"Weathers Technical Magic Is Sound"

WEATHERS INDUSTRIES

Division of Advance Industries, Inc.

66 E. Gloucester Pike, Barrington, N. J. Export: Joseph Plasencia, Inc., 401 Broadway, New York 13, N. Y. nobody ever gets around to reading. Belloc

is more of the same, more or less.

Both poets write humorously in rickety verse about all sorts of odd and preciously im-probable people, mostly small kids of the Dennis-the-Menace or Eloise type. Tell the truth, I enjoyed Belloc more than Gilbert; the combination of Joyce Grenfell's throaty, madden-ingly reasonable voice and Belloc's racy whimsy is quite priceless. Wonderful party stuff!

Gilbert's somewhat tamer fancies, including the well known "Wreck of the Nancy Bell" (with its very polite cannibal sailor), somehow don't stand up by themselves as well as the similar Gilbert that attached itself to Sir Arthur Sullivan's music with such wonderful verve. G & S definitely beats just G. But this is a nice record side, even so.

Boogie & Blues. The Aristocrats. HifiRecord R610

Not bad. Even I, classical soul that I supposedly am, found these three guitar boys lots posedly am, found these three guitar boys lots of fun to listen-to-and-relax. Guess they must be pretty good and there's no doubt about the silckness and polish of their arrangements, for two electric guitars and . . . well, uh, something that looks like a guitar that didn't stop growing. (Electronic base? ED.) Just the three of them and they make an unusually docile sound without the familiar rhythm effects that come in most pops packages. Fancy hife, from half-inch tame via AKG,

Fancy hifi, from half-inch tape via AKG, Neumann, and Teldec.

John Williams Guitar Recital. Washington WR 424

According to Washington, this "infreteen year old" star, out of Australia and England, was born in 1946 and gave his first recital in 1951. Somebody got absent-minded on that, but admittedly the youth is a fabulous guitar technician and could well grow into a worthy successor to the great Negovia, who has huiled him as a chip off the old block (he dldn't use those works). those words)

Williams plays straight through a long Bach suite (originally cello) and a brace of semi-modern items including the now familiar semi-modern items including the now laminar First Etude of Villa-Lobos, with extraordinary ease and fluency. Somehow, his musical sense could use more developing—as is to be ex-pected in a young artist. There's that wholly natural feeling that his style and expression are mostly unoriginal, learned—with ease— from his immediate guitar sources. Give him another ten years. another ten years. . .

An Anthology of Guitar Music. Charles Washington WR 411 Byrd.

This companion release is much more re-This companion release is much more re-condite, played by an older guitar man who here assembles an interesting collection of sixteenth century Spanish music for the vibuela, an aristocratic double-stringed earlier relative of the guitar and a Spanish alterna-tion to the avertworther latter. tive to the ever-popular lute.

tive to the ever-popular lute.

The younger guitarists, like other modern players of instrumental music, tend to keep a rigid beat in their music—where old Segovia played his guitar classics with much sweet sliding and slurring, the tempo practically buried in rubato (expressive slowings-down). This man Byrd plays straight ahead with nary a glance to right or left; if he doesn't audibly tap his foot, you're likely to tap yours. The effect is one of initial monotony, but the sense of the music in the end is much clearer, I'll have to admit.

The music, by names like Valderrabano, Mudarra, de Narvaez, as well as Luys Milan, is characteristically sixteenth century (and it is the model for much familiar British Elizabethan music), sturdy tunes of a square.

It is the model for much familiar British Elizabethan music), sturdy tunes of a square, folkish sort, very simply harmonized and elaborately ornamented with runs and arpegio broken-up chords. Byrd knows the stuff well and makes it sound human, understandable. But don't expect any flamenco—it's an-

FANCY SINGING

Mahler: Lieder eines fahrenden Gesellen; Kindertotenlieder (Songs of a Wayfarer; Songs on the Death of Children). Christa

Ludwig; Philharmonia Orch., Boult, Van-Angel 5-35776 stereo

What a beautifully recorded disc—and what incredibly expressive music! These two sets of songs with orchestra are done here with a warm, solicitous British touch, slowly for the most part, exploiting every curve of melody and shade of instrumentation; the two performances are similar in this, though the conductors are different. A superb stereo orchesductors are different. A superb stereo orches-tra—note, for instance, the startling sound of a nasal oboe, almost off-mike at the back of the stage. The singer is held to a surprisingly low volume level, as in an actual concert, quite OK for direct stereo listening. Spatially she tends to wander a bit, perhaps due to confusing wall reflections.

Christa Ludwig sings superbly, though much of the music is low for her. A trace more volume would add recorded drama—but maybe this new quiet style of solo recording is good

this new quiet style of solo recording is good for us to get used to, in stereo. Much more

Mozart: Cosi fan tutte. Della Casa, Ludwig, Loose, Kunz, Dermota, Schoeffler; Vienna State Opera, Orch. Boehm

London OSA 1312 (3) stereo

A wonderfully lyric, lively, but never bumptuous "Cosi" with an impressive set of star voices to sing the humorous double-take pairing of two couples, the husbands out to prove their wives' constancy by seducing them in disguise—each the other's girl. An odd plot; the two gals might as well be one, they are so much alike and sing so often in duet, and so also with the hubbles.

My album lacked the libretto—shocking! So I couldn't even decide who was singing what, though I suspect the more lithesome, flexible soprano is Christa Ludwig (of the utterly different Mahler song, above) and the more florid soprano is Della Casa. One of the husbands blurs his pitch now and then, but both are dynamic and musical; the musicianship throughout is top-level with that gentle, warm

Viennese quality so appropriate to Mozart.

The stereo is imaginative. The abundant recitative is spread out, conversationally, not so much in motion (which is confusing) as in sharply contrasting locations at different times. The orchestra is slanted towards the times. The orchestra is slanted towards the left, the singers make a balance, closer, on the right side mostly. The pair of couples in their nicely balanced pairs of urias has each a spatial location, to keep things straight, All in all, this is the best and most constructive operatic stereo I've yet heard and worth close study (along with the music itself) by all interested parties.

Prokofieff: War and Peace. Soloists Nat. Opera of Belgrade; Vienna State Opera Orch., Vienna Kammerchor, Werner M-G-M 3 GC-2 (3) Janssen.

"War and Peace," after the famous Tolstoi novel about Napoleon's invasion of Russia, has novel about Napoleon's invasion of Russia, has been waiting a long time for an appearance in America and many record owners will jump at this chance to hear it complete in its final version—medium length. (The first was insufficient, the second too long.) The opera was begun just before the war but got its further impetus from the Hitlerian Invasion, so arrestingly like that of Napoleon.

Those who knew Prokofied's earlier big-cole works of nativities meaning the film

Those who knew Frokohen's earlier big-scale works of patriotism, especially the film music (and concert cantata) for "Alexander Nevsky" will know what to expect here. The work, for our ears, is spotty, with mixed val-ues., though the Russians themselves may have their own ideas on this score. There is nave their own ideas on this score. There is superb music throughout, an enclanting waltz scene (and a "valse triste" theme that is haunting), plus that stark, grand, military music for which l'rokofieff is already famous. There are big choral scenes, and an end full of rejoicing that—again for us—turns corny and coverhouse. and overblown.

It would be foolish to toss this aside as

mere politically inspired propaganda music; Prokofieff was much too big for that. But you can't help wondering what he could have done if a more original idiom had been possible for him. Idle speculation—what is here is worth many a playing, and you can follow the story in English and Russian (Western



THE STANDARD THAT SAVES DOLLARS

Since its introduction, the Ampex 351 Series has been acknowledged as the standard of excellence in professional recorders for the broadcast industry. Broadcasters-and other users with highly critical recording requirements, such as recording studios and educational institutions-will find that the purchase of an Ampex 351 is further justified by these important facts:

The recognized precision and engineering skill which go into each Ampex 351 guarantees unsurpassed durability and reliability for a long, dependable life. As a result...on a cost-per-operatinghour basis, Ampex is the most economical of any recorder made.

PERFORMANCE SPECIFICATIONS

Note: As professional equipment, the Ampex 351 specifications listed are occurate measurements required by NAB stondards and do not incorporate any exaggerated sales claims. These are the guoronteed minimum performance specifications the customer can expect in long-ronge operation.

Frequency Response: 15 ips ±2db 30 to 15,000 cps

7½ ips ± 4db 30 to 15,000 cps

 \pm 2db 40 to 10,000 cps

15 ips-well below 0.15% RMS Flutter and Wow:

7½ ips — well below 0.2% RMS Within $\pm 0.2\%$ (± 3.6 sec. in a 30 min. recording) Timing Accuracy:

Full speed in less than 1/10 sec.

At 15 ips, tape moves less than 2" after pressing

"Stop" button.

Holf track, full track, 2 track stereo (separate erase to each track). Console, portable and rock mount.



Starting Time:

Models:

Stopping Time:


FULL REMOTE CONTROL

The Ampex 351 Series con be operated in the relay-solenoid tape motion control unit for Stort, Stop, Fast Forward, Rewind and Record modes from ony remote location.

There are 185 Ampex deolers to serve you. Check the Recording Equipment listing in the yellow poges of metropoliton oreo directories, or write Dept. 304 for the name of your nearest dealer.

934 CHARTER STREET . REDWOOD CITY, CALIFORNIA Offices and representatives in principal cities throughout the world.





THE STANDARD - Bozak speaker systems have earned world-wide acceptance as the standard by which all others are judged. The reason is not hard to understand. Through fundamentally valid design and superb craftsmanship, Bozak produces the only speaker systems available which combine all of the proven quality features necessary for natural, fatigue-free reproduction of musical sound.

- Variable-density cones of felted paper
- Linear-displacement magnetic motors
- Linear-compliance cone suspensions
- Exclusive damping devices
- Non-ringing crossover networks
- Passive infinite-baffle enclosures
- Broad polar dispersion

VERY BEST SIC alphabet) as you go along. The oddly inter-national cast does a brilliant, slightly hysteri-cal job, full of drama and sincerity; the mono recording is excellent.

Mozart: The Marriage of Figaro. Tozzi, Peters, Della Casa, London, Elias; Vienna Philharmonic, State Opera Chorus, Leins-RCA Victor LSC 6408 (4) stereo dorf.

This recording, which has been "selected" y the Metropolitan Opera—whatever that by the Metropolitan Opera—whatever that means—is the type which has finally made the Met's singing a success on discs, after some pretty dismal failures in past years. The backing-up forces are not from the Met at all but strictly top-Viennese, and the locale is Vienna, too. The singers are out of the RCA American stable, and the Met's, though they have their own musical lives as well, of course. The conductor is again RCA and Met property. Met property.

This combination—with heavy stress on the Met aspect, in the album's publicity—is actually a good example, of the best Metropolitan opera style of production, as American as all get-out wherever the personnel may as all get-out wherever the personnel may have come from. It is loud, dramatic Mozart, strong and somewhat brash but enormously professional; there isn't a trace (in the sing-ing) of that slightly dewy sentiment that comes over most Mozart in Austrian or Ger-nan productions, yet there's nothing careless or musically sloppy to provoke criticism on grounds of musical accuracy.

Skillful stage gusto, not very profound, is the way I'd put it—the style is more Rossini

Skillful stage gusto, not very profound, is the way I'd put it—the style is more Rossini than Mozart and could easily become slapstick if it weren't so expert. Mozart lovers will probably be wounded at a great many points but I'll have to credit these performers for putting over a lot of the real iron in Mozart's semi-satire. No harm done there.

With libretto in hand, you'll find the complex stereo stage motions both interesting and helpful; but you must know exactly what is going on. For more casual listening, this sort of stereo is apt to confuse; there's too much and too constant motion yet without enough precision to keep the singers' feet on the ground—they seem often to sail vaguely through the air, hither and yon. Disconcerting. Better, I say, to simplify and exaggerate the stereo placement, as London does; you can't be literal anyhow, and you might as well not try.

The bilg Viennese orchestra, draped around the rear, is just wonderful—and it stays put.

the rear, is just wonderful—and it stays put.

SYMPHONY ORCHESTRA

Overtures by Weber. Philharmonia Orch., Sawallisch. Angel S 35754 stereo

Rossini Overtures. Paris Conservatoire London CS 6089 stereo Orch., Maag.

Suppé Overtures. Hallé Orch., Sir John Barbirolli. Mercury SR 19016 stereo

Here is the audible history of the Nine-teenth century overture on a trio of fine discs—you'll be dizzy if you play them straight through, but a sampling of one or two of each at a time is most rewarding. No wonder the overture as such became so popu-lar as an independent musical form! The type is sure-fire; almost every one begins with a solemn or mysterious idea (occasionally set off by some sudden loud motto), followed for minutes by sweet, slow, leisurely Romantic minutes by sweet, slow, leisurely Romantic dalliance in musical terms (with all that big dathance in musical terms (with all that big orchestra just waiting to go), often no more than a single cello solo or the like—then sud-denly, bang! and we're off in a whirlwind of sound. The endings are typical, too, full of brass and cymbal clashings, loud, triumphant repeated chords. Yes, it was a grand time for

repeated chords. Yes, it was a grand time for the overture, back in those days.

If you'll start with the least of these three, von Suppé, you'll be gratified to find him quite surprisingly interesting, in a not too profound way. Last time I heard "Poet & Peasant" was on a mechanical carousel organ—I found the original to be a "real good piece." So, too, with the others, most of which in these imaginative Barbirolli readings will be fresh and new for your ears.

Moving on to Rossini, you'll encounter a

bigger mind, that still knows how to turn out bigger mind, that still knows how to turn out an effective show piece with all the trimmings and no great profundities either; he's just more original, more electric than Suppé. And as for Weber, the earliest of the three and the best, his music is just plain superb, in overture after overture. Weber has the umph and drama of the other two, but his musical ideas strike suddenly deep, to bring the tears to your eyes. A great man and splendid musical dramatist, his music unusually well sensed by the lithish orchestra under the German by the British orchestra under the German conductor.

All three bring stereo's dramatic advan-tages, in the Suppe from Mercury a close-up, sharp clarity a bit on the dry side, in the Weber just the opposite, Angel's being a warm, bosky, golden liveness, somewhat distant, London hits a very pleasant medium point, right for Rossini, who needs to giltter

Schubert: Symphony in C Major ("The Great"). Boston Symphony, Munch.

RCA Victor LSC 2344 stereo

There have been some splendid releases in this Roston Symphony stereo series, with Munch. This one strikes me as a fifty-fifty proposition.

Lady of my acquaintance recently heard the BSO (Boston Symphony) "live," on tour in New Haven, Conn. She's a regular subscriber. Dear me, she said, they play so loud.

I think I know what she means. This per-formance has the big, impressive effect deformance has the big, impressive effect demanded by the symphony, and not always achieved in today's hectic-paced stylings (the Toscanini version, for example); this one is both note-perfect and style-perfect, for the BSO is a very skillful ensemble of top-rank players. But, somehow, Munch whomps upevery climax a bit beyond its due; the utterly lovely detail, again and again, are given merely an accurate lip-service, so to speak, without great conviction. It is an outward performance of a work that is all inward beauty.

Nothing wrong with RCA's fine BSO stereo. as effective as anything in the business.

Beethoven: Symphony #6 ("Pastorale"). Vienna Symphony, Dorati.

Epic BC 1038 stereo

Most surprising. On another label, with his own home orchestra, the Minneapolls, Dorati has struck me again and again as a hard, driving, often unmusical conductor. Hiere is a sweet, yielding, gentle, ever-moving "Sixth" that I found unusually good. Is it the Viennese players, who know this music so intimately? Is it in part the difference in mike technique whereby Dorati's home-grown readings are made exaggeratedly hard and driving via closeup mike accentuation? I suspect both elements are involved, but I do recommend this version as in excellent taste and style, very musical. Could also be a good combina-tion of Dorati drive with traditional Viennese

Beethoven: Symphony #6 ("Pastoral"). Vienna Philharmonic, Monteux

RCA Victor LSC 2316 stereo

Oh-oh, Now here's still another Pastoral" (RCA likes it without the final e) and the or-chestra is "almost" the same as in the Epic-moreover, the over-all qualities are similar to that in the Dorati-Epic version. Would that that in the Dorati-Epic version. Would that I could compare the two in detail, and at length! It would be well worth it, time and space allowing. But I can say that both display a fine sense of the rather touchy and exacting style needed for this tricky work, with all its tone painting. Out of dozens of recordings, only a handful really hit it right in this respect; these two do it. "Papa" Monteux, remember, is one of the best and most musical of older conductors, French but broadmindedly so, and good in any

French but broadmindedly so, and good in any music be chooses to conduct. It's a privilege to hear him with a Viennese orchestra.

Schumann: Symphony #1 ("Spring"). Manfred Overture. Cleveland Orch., Epic BC 1039 stereo

Szell's ('leveland Orchestra is getting hot-(Continued on page 69)

The Very Best Now Costs You Less



STEREO HI-FI


challenges comparison with the costliest components . . prove it for yourself on our 15-day free home trial.. doubly guaranteed: specifications meet or exceed published figures or we refund your money . . unconditionally guaranteed for one full year . . .





deluxe 60-watt complete stereo amplifier

Fifteen stereophonic and monophonic controls • 60 watts rated stereo output...76 watts usable...152 watts peak-to-peak • ± 0.5 db. 25-20,000 cps • Third channel speaker output with new additive full-range circuit • 5 pairs of stereo inputs...including auxiliary for new cartridge tape playback . Long-life silicon diode heat-free power supply with oversize transformer . Humless DC on all preamp tubes . Vinyl-clad metal case included in price . Anodized front panel in brushed gold and charcoal brown . Shpg. wt., 35 lbs....only \$149.95. \$5.00 down.





deluxe stereo FM-AM tuner

Separate FM and AM sections for stereo reception • Adjustable DSR corrective feedback for lowest distortion of FM • Front panel audio and a.c. switching for multiplex • Dual limiters on FM • Tuned RF stage on both FM and AM • 2.5 microvolt sensitivity on FM • ± 0.5 db, 20-20,000 cps • Cathode follower multiplex and tape output jacks • Dual "Microbeam" tuning indicators • Illuminated 91/2" tuning scale • Low-noise 50-ohm extra antenna terminals . Solid aluminum front panel, gold anodized, with vinyl-clad case. Shpg. wt., 21 lbs....only \$139.95. \$5.00 down.

New Easy Terms: Only \$5 down (or less)

on orders up to \$200. Up to 24 months to pay

FREE 1960 ALLIED CATALOG

Send for your complete, money saving guide to the world's largest selection of hi-fi components and systems. See everything in stereo; all the new KNIGHT components; all leading make lines. For everything in hi-fi, for everything in Electronics, get the 1960 ALLIED Catalog. FREE-write for it today.

	or	dei	7	ron	7				
A	L	L	ı	E	D	R	A	D	C

ALLIED RADIO, Dept. 19 100 N. Western Ave., Ch	
Ship the following Knight Co	omponents:
☐ KN-760. \$enclosed	(I understand your 15-day tris) and money-back guarantee applies to this purchase.)

□ KN-1232	applies to this perchase.
□ Send FREE 1960 ALLIED	Catalog
Name	
Address	

Zone__ _State-



CHARLES A. ROBERTSON*

STEREOPHONIC

Quincy Jones: The Birth Of A Band Mercury Stereo SR60129

When an aspiring leader receives a guarantee of two years work, the time has come to believe in the return of hig bands. An auspicious beginning like this, of course, is dependent on unusual circumstances, Quincy Jones has supplied original scores and arrangements for some of the leading Jazz organizations in this country and Europe, but his experience as head of such a group is limited largely to recording studios. The chance to strike out on his own arose due to Harold Arben's need for an orchestrator with a knowledge of jazz. The composer's new musked. "Free and Easy." had fallen heir to the numerous troubles that can come from trying to mount a blues opera in the same manner as the ordinary Broadway show. On the advice of that tireless worker hehind the scenes. John Hammond, the job of reshaping the score was given to Jones.

Hammond is credited also with the idea of having bona fac jazz musicians, dressed in the 1800 costumes of the show's period setting, grace the stage during performances and play at dances and concerts while on tour. An assimment to assemble the group launched Jones on his new career. And the promise of a lengthy engagement brought some of the best musicians in the business into the fold. The show will tour Europe and return in the spring to make its American debut, reaching New York after playing in San Francisco and Los Angeles, Following the December opening in Amsterdam, the itinerary lists Brussels, Munich, Essen, Stockholm, London, and possibly some cities behind the Iron Curtain.

Before departing these shores, the band was

able to make its recording debut, playing numbers to be featured at its appearances appart from the show. Not everyone present at the studio left on the trip and the hand may be completely different by the time it gets back, but the program gives a good sampling of the varied treats in store for jazz fans oversens. For dancers, there are Tuxedo Junction, with Harry Edison and Sam Taylor, and A Change Of Pace, which hears a close resemblance to Ellington's In A Mellotone. Bobby Timmons' tune Moanin', as arranged by Jones, becomes a real crowd pleaser. For the serious listener, there is Chrk Terry's soulful trumpet on I Remember Clifford, and Zoot Sims' tenorsax solo on Whisper Not. Bob Fine, the engineer at the session, centers the saxophone soloists, in stereo, and places the section at the left with Milt Hinton's bass. The brass and drummer Sam Woodyard are on the right.

Dukes Of Dixieland: The Dukes At Carnegie Hall

Audio Fidelity Stereodisc AFSD 5918

Something about Carnegie Hall brings out the best in any performer, and all its magical properties were at work on the night in 1958 when the Dukes of Dixleland stepped on stage. On this recording of the event, the little group

* 732 The Parkway, Mamaroneck, N. Y.

from New Orleans is completely at ease before the ovations of an audience that packed the house to overflowing. The melodic introductions, provided on Tin Roof Blues, help create an atmosphere favorable to an amiable review of such past successes as Royal Garden Blues, and Muskrat Ramble. Fred Assunto slips into his trombone specialty on Slide, Frog, Slide, and stops the show as usual.

A pair of show times prove to be wholly in

A pair of show times prove to be wholly in character. Kurt Well's Mack The Knife. with brother Frank carrying both vocal and trumpet honors, is especially adaptable to New Orleans style improvisation. Merceliti Willson's 76 Trombones, with Papa Jac making a belated entrance to complete the trombone team moves along briskly to a traditional marching beat. Eugene Isolen, an asset throughout, plays a moving clarinet solo on Yellow Dag Blues, and soars above the ensemble on Necet Georgia Broten, which brings a memorable evening to a rousing close. Stereo adds to the depth and definitions, without being too directional.

definitions, without being too directional.
Recording techniques have improved considerably since a single microphone was hung over the Carnegie Hall stage at the first Benny Goodman concert, but the auditorium still leads a special sound to a recorded concert. It has qualities of depth and presence not found in a studio, although some halls in other cities are more generally acclaimed. It happens to be located in Manhattan, however, where it will be sorely missed should the new buildings at the Lincoln Center of Performing Arts turn out to be no more suitable for recording than London's Royal Festival Hall. Perhaps the richer disk Jockeys could buy the place, thereby turning a share of their profits back to the record companies. With reduced rates after midnight, it could operate twenty-four hours a day and might break even as a combination recording studio and concert hall.

Coleman Hawkins: Hawk Eyes Prestige Stereo 7156

This is free and easy mainstream jazz, heard as it heads with undiminished vigor into a new decade. The lead has always indicated his liking for a stopping hand, even stating that he would rather work in rock and roll than not play at all, and allows nothing to inhibit him here. The one hallad, La Rosita, on which the Hawkins tenor tax is the lone horn, finds him rhapsodizing in brisk and assertive fashion. His own blues composition. C'mon In. checks out at twelve minutes and he is still going strong when it fades away on his final chorus. Trummy Young's Through For The Night, a smartly-styled riff tune, receives forceful treatment.

styled rift tune, receives forceful treatment.
Johning him in the sextet is the irrepressible Charlie Shavers and their swift exchanges on the title tune are very effective in stereo. Besides indulging in his enstonary open-horn dynamics, the trumpeter turns in a fine mutted chorus on the blues, Ray Bryant, a perfect pinnist for the group, delivers an expressive solo on a blues contributed by drummer Osie Johnson, Bassist George Duvivier and guitarist Tiny Grimes complete the rhythm section, which is well distributed in stereo.

Lionel Hampton: Hamp's Big Band Audio Fidelity Stereodisc AFSD5913

When Lionel Hampton makes one of his frequent television appearances, the leader leaps from the pian to drums or vibraphone, pausing momentarily in mid-flight to deliver a hasty vocal chorus, while the band is heard dimly in the background. On this occasion, both the star attraction and a full crew of nineteen men have time to stretch out. Although Hampton runs through a number of his specialties, he does so as an integral part of the band, setting a lively pace on Flying Home, and Air Mail Special. His drum gymnastics receive the active support of drummers Wilbur Hogan and Charlie Persip on Hamp's Mambo, all three being spread across the stereo stage. Guitarist William Mackel helps drive the leader's piano home on Hamp's Boogic Woogic, and returns to exchange solos with flutist Bob Plater on Elaine & Duffy.

The arrival of Cat Anderson, a guest artist borrowed from Duke Ellington's trumpet section, is the signal for the band to take off its wraps. A high-note expert who practices more than two hours every day to keep in trim, Anderson is somewhat of a maverick when soloing on his own, being inclined to bolt into the stratosphere at the slightest provocation. Since last playing for Hampton back in 1943, he has trained on the showpieces and seemingly impossible brass climaxes which Ellington wrote to accommodate his specific talents. But his real alter ego is still Hampton, who gives him a prodigal son's welcome by way of extended solo space on Big Brass, and Le Chat Noir. Anderson uses the knowledge gained from Ellington to play with admirable taste. The band backs his dazzling technique exuberantly, mounting massive sonorities on Night Train. There can be no doubts about Hampton's band after this, and the recording is excellent.

Joe Wilder: The Pretty Sound
Columbia Stereo CS8173
Jonah Jones: Swingin' Around The World
Capitol Stereo S71237

A happy aftermath to the rise of Jonah Jones on the list of best-selling LPs is the number of opportunities offered to his fellow trumpet luminaries. The latest to bid for public approval is Joe Wilder, a veteran of the Lionel Hampton and Count Basie hand, who is also no stranger to the pretty sound. It earns him a pretty good living in television studios, enabling him to relax later on jazz dates. This is the first time it has been exploited to such a degree on records, and the pleasure is all yours and mine. Wilder is featured on romantic ballads, helped out by Jerome Richardson, Urbie Green, Hank Jones and other accomplished players. Included are Harbor Lights, Blue Moon, Greensleeves, and Brahms' Lullaby.

Meanwhile, Jones continues on his merry way, calling at such ports as Shanghai, Bra-

Meanwhile. Jones continues on his merry way, calling at such ports as Shanghai, Brazil, and Isle Of Capri. Many rivals have tried to imitate his style and capture his formula, without success. As Wilder makes no such attempt, the two albums complement each other to perfection, and the trumpet sounds are beautifully recorded.

Shelly Manne & His Men Play More "Peter Gunn"

Contemporary Stereo \$7566 Elmer Bernstein: Staccato

Capitol Stereo ST1287

A new front line swings into action to aid Shelly Manne in the drummer's second encounter with the music from "Peter Gunn." Richie Kamuca, tenor sax, and Joe Gordon, trumpet, John in the free improvisation on the Henry Mancini television themes. As the originals in these episodes contain more solos, the sextet takes greater liberty with time signatures and tempos. There is no need to play for visual impact, only aural. Manne, apparently having just listened to Max Roach, trips into three-quarter passages on several occasions. Vibraharpist Vic Feldman again doubles on marimba, crenting a beautiful sound in stereo.

Elmer Bernstein conducts three groups of different sizes on his modern jazz score for a competing series. Rumor has it that the show will undergo considerable alterations, possibly dropping the Jazz backgrounds, although the one time I watched the faults were every place but the score. Some of Bernstein's concepts seem too large for a 21-inch screen, being more suited to a movie theater. Manchal made the walking bass his trademark, and Bernstein might look for some simple device that would be equally popular. Bernstein was the first to break the barrier in scoring for the movie "Man With the Golden Arm," and his work is well worth study. As the liner falls to list personnel, possibly because many of the soloists are under contract to other labels, you need to be a detective to discover the operatives.

Art Farmer: Brass Shout United Artists Stereo UAS5047

Stepping out of his working role as a tenor-sax improvisor, Benny Golson conducts a basic jazz brass easemble, augmented with French horn, tuba, and baritone horn, on seven of his own orchestrations. Although several of his compositions are noted as vehicles for trumpet players, this is the first time he has attempted so ambirious a project. As principal soloist, Art Farmer interprets an exacting variety of moods, earning the nominal title of leader. His clean, lyrical trumpet voice is the answer to the arranger's desire to get "a round, full sound out of the horns, instead of the usual brassy hare."

Golson attains this effect most dramatically on ballads, obtaining a sound close to that of a symphonic band. Here the intent is to reach a wider audience. Should the same people who enjoy hearing a featured cornetist in front of the Goldman Band also like Art Farmer's solo on April In Paris, it is no accident. Golson deserves a commission to compose for a full symphonic band, provided there is time left over to write such driving jazz originals as Five Spot After Dark, and Minor Vamp. The French horn of Julius Watkins, the tuba of Don Butterfield, and the baritone horn of James Haughton are all splendidly arrayed in stereo by engineer Lewis Merritt.

Count Basie: Basie/Eckstine, Inc.

Roulette Stereo SR52029

Van Alexander: The Home Of Happy Feet Capitol Stereo ST1243

The sound of yesterday becomes as fresh as that of today on these two albuns. With or without the Count at the piano, the Basie band is in great demand to lend support to vocalists of varying degrees of ability. This time its efforts are on behalf of one of the best, and Basie is willing and eager to enact the role of the leader who gave Billy Eckstine his start. As the singer recalls the days spent with Earl Hines and at the head of his own band, Basie provides the steady pulse of the blues on Don't Ory Baby, Jelly Jelly, and Stormy Monday Blues. Both are in rare form while paying tribute on Piano Man, aided and abetted by the rhythmic chording of guitarist Freddte Green. The stereo spread is just right and the voice unencumbered by echo.

Freddte Green. The stereo spread is just right and the voice unencumbered by echo.

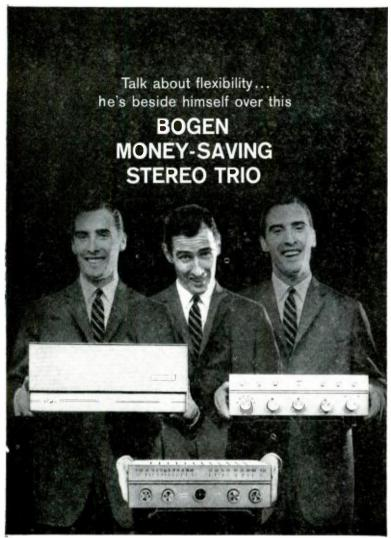
While still in his teens, Van Alexander began arranging for Chick Webb and knew the Savoy Ballroom from the Inside. He offers new arrangements of a dozen jazz classics created by hands that made the place their home. There are Webb's Let's Get Together, Teddy Hill's Uptown Rhapwody, Don Redman's Ohant Of The Weed, and Ellington's East St. Louis. Plas Johnson, on tenor sax, duplicates Pha Textell's vocal on Until The Real Thing Comes Along, and Shorty Sherock plays Red Allen's trumpet chorus on Rides, Red, Ride. The original arrangement, which made Alexander and Ella Fitzgerald famous, is followed on A-Tieket A-Tasket. Some of the best Hollywood musicians are distributed about the studio and Capitol turns out its usual fine big band sound.

Annie Ross: Gypsy

World Pacific Stereo 1028

Both collectors of Broadway musicals and jazz fans should be pleased with the chance to hear Annie Ross singing about the trials





YOU WILL BE TOO, when you present yourself (or some other perfectionist) with this new, economical, incomparable stereo combination. Simply plug together the new PR2 Preamplifier-Control Center, DS225 Power Amplifier and ST442 Tuner, connect to your speakers ...and listen to a brilliantly versatile achievement in electronic engineering. Never before has a separate preamplifier with so much flexibility been available at such a price: the PR2 and DS225 together cost no more than many single-chassis amplifiers. For more information on this sound investment, write to Department AD-10, BOGEN-PRESTO, Paramus, New Jersey. A Division of The Siegler Corporation.

PR2. Response: 20 to 20,000 ± 1 db. Distortion: less than 0.4%, at 2v. Controls: Input Selector. (Mic. Tape, Mag. Tuner, Aux, Multiplex), Mode (Steree Reverse, Left Channel Only, Right Channel Only, Steree Normal, Mone Left, Mone Right), Power, Loudness, Phase, Hi Filter, Lo Filter, Mone Phone (all cartridges), Individual Bass and Treble for each channel. Price: \$89.50. Enclosure and legs: \$7.50. D\$225. Output Power: 50 watts (two 25-watt channels). Distortion: less than 0.5%. Response: 20 to 20,000 cycles ± 1 db. Price: \$79.95. For greater power, order the D\$265 (130 watts): \$149.50. \$7442. Companion Bogen Steree FM-AM Tuner with built-in provision for Multiplex adapter. Price: \$149.50. Enclosure and legs: \$7.50, (Prices slightly higher in the west.)



and tribulations of the Lee family. No song belter (except when hitting a trumpet riff), the better third of the Lambert-Hendricks-Ross vocal trio is winningly feminine on Everythiny's Coming Up Roses, and does the boy song of the show as All I Need Is A Boy. Even Ethel Merman, as a stage mother, might blush at the slightly naughty version of Let Me Entertain You, Buddy Bregman leads his dance band on an overture and provides a skillful setting for the singer. Besides being a nephew of Jule Styne, the composer of the score, he has backed Ethel Merman on all her television appearances. All in all a swinging delight, and the sterce sound is wonderful.

Larry Adler: Harmonica Virtuosa Audio Fidelity Stereodisc AFSD5916

In the first sentence of an entertaining set of liner notes. Larry Adler states quite honsetly that he is no jazz musician, Part of this disclaimer is due to the fact that he has no consistent desire to play his harmonica like a horn, preferring at times to adopt the phrasing of a violin or the cascading obligatios of a harp. On many of his lyric passages, the sound resembles that of Eddie South, and his more intense moments are apt to remind one of Stuff Smith or Ray Nance. He does confess to a genuine liking for jazz and its players, selecting Ruby Braff and Ellis Larkins as fellow soloists on a dozen tunes.

Adler was the first American to win the

Adler was the first American to win the Grand Prix du Disque, acquiring the prize in 1953 with a recording of Jean Weiner's Le Grisbi, a blues theme from a French gangster film. Improvising on it axain for the benefit of stereo, he accounts for some remarkable playing and evokes a scene of melancholy beauty. One of Adler's own movie scores is the source of Genevieve, a lilting waltz, and Rodgers and Hart are represented four times. There are also two songs from "Porgy and less," Harold Arlen's Blues In The Night, and Ellington's Sophisticated Lady. Larkins proves again to be a sensitive plano accompanist, while Braff's trumpet sorties add a touch of spice and color. The stereo version furnishes the harmonica with an ideal setting amongst a rhythm section.

Robert Merrill: Take Me Along RCA Victor Stereo LSO 1050 Hal Holbrook: Mark Twain Tanight! Columbia Stereo OS2019

The sterco versions of both these Broadway productions contain elements to commend them above the monophonic. In a lightning display of how fast it can get a hand in the till, RCA Victor had plain ordinary LP's of "Take Me Along" in retail stores on the day the show opened. Customers who wanted to hear the original cast singing the Robert Merrill score in stereo had to walt two or three weeks longer. Their patience was amply rewarded. By now it should be general knowledge that the highlights are the vocal duets, and these are the numbers which stereo enhances best. Jackle Gleason engages Walter Pidgeon on the title song, Robert Morse declares an adolescent's love to Susan Luckey, and Gleason returns to spar with Eileen Herile, who seems destined to carve a niche beside Bea Lillie and the late Gertrude Lawrence, Capitol should have demanded that she do an album in return for the loan of Gleason. Stereo aiso brightens such scenes as the opening parade, the volunteer firenen's picnic, and Pidgeon shuffling merrily through the old softshoe, Lehman Engel conducts with his customary buoyancy.

Until Hai Holbrook is heard pacing the stereo stage and delivering Mark Twain's words of wisdom from calculated vantage points, it is reasonable to doubt the need for recording a monologuist in stereo. But listen to carefully timed afterthoughts or witty ripostes to his own remarks, as they come from unexpected quarters, and be convinced. The New York critics were unanimous in praise of the actor's performance, and in the words of William Dean Howells about Twain, "he gathered that audience up in the palm of his hand and tickled it."

Cecil Taylor: Looking Aheadl Contemporary Stereo 7562 Cecil Taylor: Love For Sale United Artists Stereo UASS046

About the best thing that can happen to a new Jazz artist is to have a great deal of controversy thunder over his head. It is louder and attracts more attention than paeans of praise. Notices of Cecil Taylor's challenging piano explarations have ranged from an abrupt dismissal to such detailed analysis as to surprise even him. His third and fourth LP's are in current release as a result, and it seems likely that each stage in his future development will be exposed on records. On Contemporary, he plays five originals, including one named for Fats Waller, and his own version of Ellington's famed subway ride, now retitled Excursion On A Wobbly Rail. The trio becomes a quartet with the addition of Earl Griffith, a vibraharpist capable of complementing the leader's style. Although lacking Taylor's imagination, his one piece of writing, African Violets, is well worth hearing.

That even such prickly characters as Taylor are recognized to recognize the recognized the recognized that the content of the properties as Earlors and the recognized the recognization over the content of the properties as Earlors are recognized to recognize the recognized the recognized that the page of the properties are recognized to recognize the recognized that the properties are recognized to recognize the recognized that the properties are recognized to the recognized that the page of the properties are recognized to the properties are recognized to the recognized that the properties are recognized to the properties are properties are recognized to the properties are recognized to the

That even such prickly characters as Taylor are responsive to recognition is shown on his work for United Artists. Like a cactus flowering after rain descends on a desert garden, the planist bursts into full bloom on

three Cole Porter songs. With Rudy Collins, a new drummer, and Buell Neidlinger, his associate from the start on bass, he applies his magical formula to the title tune, Get Out of Town, and I Love Paris. Anyone who has yet to meet Taylor is advised to make his acquaintance here, with the warning that it may lead to an acquired taste and end in the purchase of his other LP's. Blue Note intends to reissue his initial nibum from the Transition label. Ted Curzon, trumpet, and tenorsaxist Bill Barron are added on two Taylor originals. Both recordings were made at Noia Studios and the astringent piano sound is clearly defined.

John Klein: A Christmas Sound Spectacular RCA Victor Stereo LSP2023

Although this item arrived too late for review before Christmas, it is being brought to the attention of those audio fans who might like a 1,453-bell carillon in the living room. If they do not agree that it is the most spectacular sound on records today, the manufacturer promises to refund the purchase price, provided the record is returned by January 31, 1960. John Klein plays the Carillon Americana, said to be the largest in the world, at the Schulmerich Carillon Studio in Sellers ville, Pa. An electronic instrument, its design

permits direct pickup and no open mikes are needed to record the dual sets of bells. These are rung from a two manual keyboard, making an ideal setup for stereo. A lively chorus and orchestra help out on a dozen tunes, and an informative booklet is enclosed. Component dealers will find it ideal demonstration material at any season of the year. On a dismal afternoon in March, nothing promotes a feeling of affluence and general goodwill like the sound of Jinule Bells.

MONOPHONIC

Bob Gibson: Ski Songs Elektra EKL177

After all the tall tales have been told and the group singing begins, skiers can finish off an evening now by working out on eleven of their own songs. Bob Glbson, a folk singer of some repute, knows the hazards of the ski run and relates a number of perils and pleasures learned from experience. Accompanying himself on banjo and 12-string guitar, he tells of Highland Lassie, Bend In His Knees, and Ski Patrol. Many of the times are familiar, including Battle Hymn Of The Republic. There is a lument for the arrival of spring, but none for a January thaw. Perhaps the next collection will contain one, along with a dirge set to When The Saints Go Marching In.



The same material cannot properly be a rigid cone and a compliant suspension. In all KLH speakers, cone and suspension are separate parts.

Here the suspension is being formed, by hand, of liquid butyl rubber.

A KLH cone is rigid. Its suspension is compliant.




Research and Development Corp.

Cambridge, Massachusetts

THE NEWEST PRODUCT IN THE WORLD



NEAT TRP-82



NEAT ONKYO DENKI CO., LTD.
No. 4 1-chome Kanda Hotagocho
Chiyoda-ku Tokyo Japan

ABOUT MUSHE

THE MUSICIAN'S SCHEMATIC

HAROLD LAWRENCE*

TO THE LAYMAN, the full orchestral score of The Rite of Spring, with its profusion of staves, notes, numbers, and verbal indications in Italian is as formidable a sight as the intricate schematic of a stereo control unit. Only a trained musician can decipher Stravinsky's musical symbols and conjure up in his mind the orchestral picture, and only an audioman can tell you exactly how the preamplifier in question will operate. But who would suggest for a moment that the musician curl up with a good score rather than go to concerts or listen to records, or that the audioman content himself with examining schematics and never take up a soldering iron? This unlikely proposal, as it applies to music, has nevertheless been put forth by some who claim that because a skilled score-reader can hear a given work in his inner ear he can dispense with the physical sounds most of the time and thus free himself from total dependency on performers. Fortunately for the performers and the public, music is still a recreative art, and is in no imminent danger of falling into the category of books, which can be read and enjoyed without benefit of interpreters. Besides, as the composer, Gordon Jacob, observed, "One might as well say that the imaginary taste of a glass of champagne is preferable to the real thing or that a hungry man can be satisfied by a 'still life' of a beef-steak."

Certainly the eye will never replace the ear in musical enjoyment, no matter how many fluent score-readers there are. And, by the looks of it, schematic-readers will continue to outnumber score-readers for a long time to come. In the latter group, there are various degrees of literacy. Take the case of the non-professional music lover who listens to a performance with the score in his lap, spotting entrances, locating themes, and turning pages at the proper time. What he is doing is not reading the score: he is following it. As a score-follower, he need only relate the sounds he hears emanating from the stage or from the loudspeaker to the notes in the score. He must be able to distinguish between the oboe and the English horn, trombone and tuba, snare and kettle-drum, cello and viola, and so on, he must have a working knowledge of notation, and he must be able to hang on to rhythmic values even when an avalauche of uotes slides down the pages of a modern orchestral work.

There is a world of difference between the score-follower and the score-reader. Place the latter in a room devoid of phonograph or piano, give him an orchestral score, and he will "imagine" the performance of this score from start to finish, in detail and unerring precision. Now this does not mean acquiring a rough idea of the mood of the piece, and of its tempi and thematic development alone. It means all this and more. The score-reader does not merely perceive the fact that certain instruments are sounding notes in a particular tonality and at a given intensity: he is able to put all this information together and evoke a sonic image that transcends the isolated details. The end result is that he hears the over-all sound of the work.

When the hypnotist suggests to his subject: "You are now on a subway platform, you smell the ozone in the air, you hear the screech of brakes as the train lurches into the station, and so on," the latter instantly senses all these sights, sounds, and smells. The same kind of sensuous recall is one of the basic ingredients that go into the making of a proficient score-reader. But before this, he must have a thoroughgoing knowledge of orchestration, since he cannot very well recall what he does not know consciously. Therefore he must acquaint himself with the timbres, capabilities, and ranges of every instrument in the orchestra. He must know, for example, that each of the viola's four strings has its own distinctive color: the A string is nasal and piercing, the D mellow and softer, the G rich and songful, and the C powerful and full. He must likewise be familiar with the performance characteristics of all the other instruments in their different registers. He must develop the capacity to tell at a glance which instruments will emerge from the orchestral fabric, and which will remain subdued under a given circumstance: when the violins play an arpeggio figure that bounces lightly over the strings, he should be able to hear in his mind those notes that are meant to sound above the other instruments. In another instance, the trumpets may be playing along with the tutti, merely adding solidity to the accompaniment, when suddenly, they come to the fore for part of a bar, only to melt as quickly into the background in the next measure.

Add to the perception of timbres and instrumental balance the ability to "hear" harmonic progressions and transpose notation of such instruments as the clarinet, horn, and trumpet, which are written in one key but actually sound in another, and you have a general idea of the full extent of the score-reader's task.

Score-reading is an essential aspect of the musical lives of the composer, musicologist, and conductor. The composer reads scores for obvious reasons, the musicologist exploring unfamiliar musical territory has to be a score-reader in order to write competently about his subject, and the conductor cannot direct an orchestra unless he knows the score. Ignorance of the full score, however, did not prevent

^{* 26} W. Ninth St., New York 11, N. Y.

many conductors in the last century from wielding a baton, as Hector Berlioz acidly reported: "There is an art indispensable to the conductor . . . the absence or presence of which makes the conductor either the composer's best interpreter or his most formidable enemy. This indispensable art is that of reading the score.

"He who employs a simplified score, or a simple first violin part, as is often done in our day especially in France, cannot detect half the mistakes in the performance and, if he does point out a fault, exposes himself to some such answer as this from the musician addressed: 'What do you know about it? You don't have my part,'one of the least of the inconveniences arising from this deplorable custom."

Robert Schumann summed up the matter of score-reading in the following succinct words: "He is a good musician who understands the music without the score, and the score without the music. The ear should not need the eye, the eye should not need the (outer) ear."

AUDIO ETC

tween the side and the center, or perhaps even nearer the middle,

A clarinet that seemed halfway between center and side, via two speakers, will bisect that pie-shaped segment of the space in front of you and move over to the threequarter position-three-quarters of the way

between side and center speaker.

Aha! You begin to see a Grand Principle emerging. The plain fact is that the center speaker can very well narrow the apparent stereo spatial effect by actually pulling it away from the sides-and the further out the sound is placed, the further inwards does it move. Far from a hole in the middle, this stereo with too much center speaker develops a colossal bulge which if you increase the volume still some more—can simply take over the entire sound. Then you have a huge middle, straight monophonic, and two feeble little stereo side outposts that have all but lost their voices.

This, my friends, is quite possible and practicable. I did it, by mistake, with the Weathers type of center-speaker set-up, whereby the central signal, properly additive (A+B), is fed to a third power amplifier and thus can be blown up to almost any exaggeration. I did just that, until I figured what was wrong. However, with the Pilot system only the original pair of am-plifiers is used, the power divided three ways, and thus the center speaker is theo-retically equal to the outer two, and no

I found that-once I had set up my three speakers for continued listening—I used the center-speaker volume control constantly, and at many different settings; but the average and best overall arrangement was at roughly three-quarters full volume, or at a level where the middle specker could be distinguished separately only was a I walked up to within two or three feet of it. (The sound was quite loud, but so was that from the outer speakers.) It should never stand out on its own-unless you want mono sound. Blend it, always.

You want mone sound. Hend it, always.

For those records in which the side elements were close-up and unusually well defined, the center signal could be eranked up a bit higher. For big, misty, distant-pickup stereo or chestra, the center took care of itself and I turned the middle speaker down or all the way off. The degree of control that this results in all the second of the gree of control that this provides is really astonishing. Also, the degree of choice

Build This Superb Schoker Organ From Simple Kits and SAVE OVER 50%! The Beautiful



Give Your Family A Lifetime of Musical Joy With A Magnificent Schober ELECTRONIC Organ!

THE GREAT

CONCERT MODEL

neers specifications of

American Guild

of Organists

Now you can build the brilliant, full-range Schober Consolette or the larger Concert
Model with simple hand tools. No skills The coupon will bring you a handsome 16are necessary to construct an instrument with page booklet in full color describing Schober

one of the finest reputations among electronic organs. No woodworking necessary - consoles come completely assembled and finished. All you do is assemble clearly marked elec-tronic parts guided by clear il-

lustrations and detailed step-by-step instructions. Even teen-agers can assemble the Schober! You build from kits, as fast or as slowly as you please ... at home, in spare time — with a small table serving as your entire work shop!

Pay As You Build Your Organ; Start With As Little As \$18.94!

You may start building your Schober at once with an investment of as little as \$18.94. The musical instrument you assemble is as fine, and technically perfect, as a commercial organ built in a factory — yet you save over 50% on top-quality electronic parts, on high-priced labor, on usual retail store markup! In your own home, with your own hands you build an organ with genuine pipe organ tones in an infinite variety of tone colors to bring into your home the full grandeur of the Emperor of Instruments. You may build the Consolette for your home, or you may want to build the great CONCERT Model for home, church, school or theatre. You save 50% and more in either case.

Send For Complete Details On Schober Organs and For Hi-Fi Demonstration Record

organs in detail, plus articles on how easy and rewarding it is to build your own organ and how pleasant and quick it is to learn to play the organ. In addition, we have prepared an exciting 10" hi-fi LP record demonstrat-

ing the full range of tones and voices available on the Schober, which you may have for only \$2.00 (refunded when you order a kit). Literature on the Schober is FREE! There is no obligation; no salesman will call.

Mail This Coupon For FREE Literature and Hi-Fi Record Today!

-	L	100	-		-	-	_		
The	S	chob	er Org	gan	Cor	р.,	Dept.	AE-	2
224	8	Broa	dway	, Ne	w	York	24,	N. Y	
	ni				cr	rr	full o	olo-	he

other literature on the Schober organs. Please send me the 10" hi-fi Schober demonstration record. I enclose \$2.00 (refundable on receipt of my first kit order)

	receipt	٠.	,	11131	,,,,	010017.	
	Name						
	Addess						

among differing effects, for you may take your pick and nobody can prove one way better or worse than another if you don't want to agree.

In another plane, the center speaker gives you an even more important control over the actual width of your speaker spacing and this, as I said above, is the first value of all. Many an impossible stereo set-up becomes practicable with a center speaker. Many a wide system can be stretched even wider via the useful cohesiveness of the variable center speaker. If you are a speaker mover, an adjustablestereo man, you'll find yourself doing even more speaker-lugging with three speakers than with two. I'm always moving my two speakers sidewise, for different recordings; now I can move them even further, ever wider. And do I love it! Note to stereo lecturers on big platforms in large halls: if you really want stereo effective. ness, quick get yourself a center speaker and blanket your stage with speakers.

—Which brings up a penultimate point. Does the third speaker help to widen the practicable listening area in front of the stereo reproduction? That is a big claim of some users.

Well, I think it does. But I'm not really very positive. My first-hand impression, without prejudice, is that your center speaker, properly balanced (as above) against the sides, does make possible a somewhat wider range of listener positioning than minus the center speaker. Not much—if you're looking for stereo. You can enjoy stereo sound from the sides quite nicely, in both three-speaker and two speaker set-ups, though it is not spatially very accurate. The music is there and the stereo liveness is audible almost anywhere in a room.

If you mean, cau you hear the soloist

in the center from a wider seating area? I can only say that the louder the center speaker, the further to the side can you sit and still hear the soloist spang in the middle. But you lose out in the stereo.

Indeed, as you'll now understand, if you really want your soloist in the middle from a wide range of seating positions the answer is simple enough! Just whomp up the center speaker all the way and turn off the side ones.

It's a question of what you want out of your steree, I don't feel that hearing the soloist in the center from a side position is of any great importance, in my way of life. I'm after subtler and more varied steree effects, and—in moderation—the center speaker is helping me to get them. helping me to get good steree under a wider variety of conditions, helping me towards a bigger range of steree sensation. That's enough.

Three-way Phasing

Whoa—can't end yet. What about phasing? Well, oughth't to waste much space on that. Your three speakers must be in phase—all three. I tried all possible combinations, in and out, just to see what happens. I did it this way, with my handy pluggable extension phase switches that insert into any of my speaker lines, can be switched directly from the listening position.

First, phase the outside speakers rightly, the center speaker turned off. Use a mono sound-source, for clear audible difference. Better—move the two speakers up face to face, a quarter inch or less apart. In phase, the sound is muffled and bassy. Out of phase, it virtually disappears—the two speakers just pump each other back and forth. Very dramatic. (I learned this trick from Jan Syrjala.)

Then phase one side speaker with the middle. You can't turn the other side's amplifier off, because the center speaker uses the output of both amplifirs; so you unplug the speaker on one side (the amplifier can take it if you're careful) and switch phasing on the center speaker, to agree with the other side. If you want to double-check, try it with both sides, but you shouldn't have to. If A=B and A=C, then B=C.

What happens when your speakers are out of phase? All sorts of merry things.

- 1. If the outside (main) speakers are out of phase, then the middle speaker must agree with one or the other. You hear the entire sound crammed into one half of your space, right or left, in between the two agreeing speakers. The other half, on the other side, is as dead as though the speaker over there were turned off. Switch the center speaker's terminals and the sound jumps over to the other half. Very odd.
- 2. If the outside speakers are correctly phased but the center speaker is out (out of phase with both), then instead of filling in the center, it does exactly the opposite—it digs a large hole, pushing the center sound off to each side.

The louder the center speaker, the bigger is the hole, and there, dear readers, is the way to get a whopping hole-in-the-middle if you really want to hear one! It's the genuine article.

P.S. What about the speakers themselves—what sort I'll suggest only one good principle, in two parts. First, always use identical speakers for your main (outer) channels, or as close to identical as you can manage. (Same-brand speakers often match pretty well; or identical



K 50 DYNAMIC HEADSET

New construction ideas incorporated in these headphones give highest reproduction fidelity through the entire audible range. Ideal for monitoring monaural as well as stereo programs. Extremely light and comfortable (weight 3 oz.) they feature easy cleaning, very low distortion and power drain.



TECHNICAL DATA

Range: 30 - 20000 cps.

Impedance: monaural 800 ohms, stereo 2 x 400 ohms.

Max. load: monaural 4 volts on 800 ohms, stereo 2 volts on 400 ohms on each system.

Level requirements for normal monitoring: monaural 0.5 volts, sterec 2×0.25 volts.

Colors: Capsules gray, headband gray, shells crystal clear.

Write for professional audio bulletin describing all of our quality products.

In Dallas: Audio Acoustics, 130 Fairview Drive, Arlington, Texas In Los Angeles: Ralph Auf der Heide, P. O. Box 201, Altadena, Calif. In New York: Harvey Radio Co., 103 W. 43rd St., New York 36, N. Y. Harry Reizes (Rep.), 1473 Sylvia Lane, Eastmeadow, L. I., N. Y.

electronic applications, inc., 194 Richmond Hill Ave., Stamford, Conn.

speakers can perhaps go into differing cabinets.)

Second, the center speaker should ideally make three of a kind but if you must use a different speaker somewhere, put it in the middle. At first trial I had two KLHs on the outside, and an AR-2 in the center. Plenty eleme enough in sound

Plenty close enough in sound.
P.P.S. In view of prevailing "threchannel" commercial systems, what again is the minimum width in spacing for a true third channel? I say seven or eight feet—no closer. The usefulness of the central speaker goes down very rapidly as you narrow the spacing, and the disadvantages, the monoizing effects, go sharply up. A center "channel" at three-foot spacing is just a killing parasite, spoiling what little steree effect there is. That's the way I hear it, anyhow.

3. B & O

Hey—I promised months ago I'd report on two very nice mikes I got hold of 'way back last summer, originally for my stereo four-track experiments. I call them the Baltimore and Ohio mikes because their name comes out B & O, the initials of the Danish company that makes them. They sell through Dynaco, Inc., of Dynakit, they are bi-directional ribbons with multiple impedance and a close-talk feature, slim, trim, brown, thin like a rather large test tube, and not very expensive—for a good mike. Their correct designation, which I keep forgetting, is the Dynaco-B&O 53.


Unfortunately, something about the himpedance position of this particular mike didn't match the needs of my Tandberg Model 5-2 four-track recorder, as mentioned last fall, and I wasn't able to latch onto a pair of proper transformers, to make use of the more normal low-impedance professional position. I got along with the tricky little Tandberg ceranics, and reserved the B & O pair for later use. I finally thought of a good interim way

I finally thought of a good interim way to try them out and I duly report on same. I hooked one of them into my regular broadcast tape set-up, in Connecticut, low-impedance. I have a fine big mixer to go with my Anipex 350 and so I put the B & O on one mike input, my regular professional Western Electric 639A cardioid on another and proceeded to record test AB comparisons by voice—and let me tell you, the speaking voice is a better test of sound quality than any music I can think of. It shows up the slightest irregularity, especially on AB trial, in both mikes and speakers not to mention all other possible sources of distortion.

I could hear no difference at all between the "B & O" and the professional cardioid. which costs at least twice as much, even though one was dead at the rear and the other live. (There wasn't much to be picked up in the rear, luckily.) There was a difference in background hiss, but I quickly traced that to my own mixer. One channel has more noise than another. So I switched the two mikes, and the hiss went over to the Western Electric.

I switched the two nikes, and the hiss went over to the Western Electric.

Pending further use, this is the highest recommendation I can give this mike from Dynaco, but I suspect it's plenty. Just try three or four cheap mikes, one after the other, and see whether they all sound the same! This mike is sturdy, for a ribbon, nicely shaped and casy to use; you can get a special stereo close-up dual mount, with sound-deadened separator, that's supposed to give stereo from a one-foot spacing. Just fine (without the separator, I found) for "true binaural" carphone recordings. They remain a much neglected hobby and I hope, soon to make a few more with the aid of these two mikes. Æ





Model Dt. 7-35 Basic 50-watt Amphifier (100 watts peak). With 2 units: 100-watt stereo with SP 21; 200 watts peak stereo. \$159.95 Audio Net



Model SP 21 Stereophonic-Monophonic Pre-Amplifier Control Unit. \$159.95 Audio Net

that yours is—and will remain—the best quality stereophonic high fidelity ever produced.

1 YEAR FULL WARRANTY ON ALL COMPONENTS; TUBES 90 DAYS.

Prices slightly higher west of the Rockies.

BEAM-ECHO INTERNATIONAL, LTD., Dept. A1 820 Greenwich St., New York 14, N.Y.

PLEASE SEND ME FREE CATALOG AND NAME OF NEAREST DEALER.

Name		_
Address		
City	ZoneState	_

NEW PRODUCTS

Sony Wireless Microphone. Announced recently as the newest addition to the expanding line of Sony electronic products is the CR-4 wireles microphone. Operating on the license-free FM band of 27.12 mc, the complete CR-4 assembly consists of an all-transistor FM transmitter and an 8-tube FM receiver with wide-band a.f.c., a small lavaller-type dynamic microphone, and a portable carrying case. The tiny transmitter, which is self-powered by two miniature batteries, has a squelch-on range of up to 300 ft.; with squelch off

finished or in walnut, for open or shelf mounting. Ampex Audio Inc., 1020 Kifer Road, Sunnyvale, Calif.

e Altec Speaker System. A direct-radiator tweeter which eliminates the need for an expensive crossover network has recently been added to the line of high fidelity reproducers manufactured by Altec Lansing Corporation, 1516 S. Manchester Ave., Anaheim, Calif. The 200B, Illustrated, has a gap suspension of novel design which forms a mechanical high-pass filter, thereby protecting the unit against damage

Knight Electrostatic Speaker System. Consisting of a newly-developed 12-in. high-compliance woofer and two Janszen electrostatic radiators installed in a compact acoustically-correct enclosure, the Knight Model KN-3000 has a power handling capacity of 50 watts, wish 100 watt peaks. Small in size, measuring only 14" x 26½" x 13", the cabinet fits in a book-



shelf or mantel, and may be turned upright as a highboy, since it is finished on four sides. Frequency response of the KN-3000 is given as 30 to 25,000 cps ±3.0 db. Harmonic distortion at 50 watts input is stated to be 0.16 per cent at 4000 cps. Impedance is 8 ohms. Tweeters operate from regular line voltage and are equipped with an on-off switch. Available from Allied Radio Corporation, 100 N. Western Ave., Chicago 80, Ill.

• G-E Stereo Amplifiers. Dual concentric bass and treble controls are featured in two new stereo amplifiers recently introduced by General Electric. Similar in most respects, the G-7700 series (illustrated) has a per-channel IHFM music power



rating of 28 watts, while the more economical G-7600 is rated at 20 watts perchannel. Tone controls are of the split friction type to permit individual channel adjustment of bass or treble to compensate for room acoustics and for non-matching speaker systems. The friction drive between the split knobs also permits convenient dual rotation by rotating either knob. Other control features of the new G-E amplifiers include: a balance control to adjust for different speaker efficiencies and for variations in channel levels; an input selector for stereo or monophonic tape, phono, or tuner; a mode selector for stereo channel reverse, normal or parallel, and monophonic two channels or either channel individually; a contour control, and a rumble filter. Frequency response is 20 to 20,000 cps ± 0.5 db, and harmonic distortion is below 1.0 per cent per channel at full rated mid-frequency output. The model RG-1000 Remote Control unit, available as an accessory, allows adjustment of both channel balance and volume anywhere within a listening distance of 30 feet. Audio Components Product Section, General Electric, Bridgeport, Conn. A-6

e Level Controls. Two new Series "L" controls, recently introduced by P. R. Mallory & Co., Inc., 3029 E. Washington St., Indianapolis 6, Ind., were designed with current requirements of stereo and monophonic hi-fi equipment in mind. The new "LL" pad provides single-knob adjustment of both channels in a stereo system. It is of dual-tandem design and can



the range is up to 800 ft. Maximum frequency is ±10 kc. Audio frequency range of the transmitter assembly, including microphone, is 70 to 10,000 cps ±5.0 db. The microphone is detachable, and may be hand-held, desk-mounted, or concealed, along with the transmitter, on the person of the user. Signal-to-noise ratio of the receiver is better than 40 db. The CR-4 is ideally suited for all applications where short-range wireless communication is desired, and is especially useful for TV performers, night club entertainers and private investigators. For descriptive literature, write Superscope, Inc., Audio-Electronics Division, Sun Valley, Calif.

e Ampex Stereo Audio Control Center. The ability to select Instantly any desired source of sound for stereo or monophonic reproduction is featured in the new Ampex Model 403. Pushbutton selection automatically assures the proper matching, equalization, and balance for input signals from tape, records, tuner, microphone or other external program sources. For use with any quality audio system, the 403 is the same as that used in Ampex console home music systems. Separate bass and treble controls permit individual adjustment as desired, with a maximum boost or cut of approximately 15 db. Two loudness



controls—one for each channel—are mounted on concentric shafts and friction-coupled to permit setting and maintaining uniform calibration and balance of audio levels. A pushbutton control is provided for reversing left and right channels. The most advanced type of tone control contour is used—one especially designed with constant slope and variable turnover point. Frequency response is 20 to 20,000 cps within 2.0 db when feeding a 270,000-ohm load. Available uncased for built-ins, or with handsome hardwood cabinet, un-



by low-frequency signals. Frequency response of the tweeter is 1500 to 18.000 cps. Companion bass driver for the 200B is the 402B, an 8-in. controlled-linear-excursion speaker with stress-free assembly. Frequency response is 40 to 10,000 cps. Both units have a power rating of 14 watts. Used together, with a capacitor serving as the crossover network, the two speakers provide a high-quality sound system for a small investment.

e Sargent-Rayment Tuners-Preamps. Based on the same engineering and styling concepts established with the earlier Model SR-1000, Sargent-Rayment is introducing two new stereo components, each of which combines the functions of an FM-AM stereo tuner and a stereo preamplifier with flexible audio controls. Designated Models SR-7000 and SR-8000 cillustrated), both instruments feature "Stereo Separation Control," designed for control of the degree of separation between stereo channels. With this control



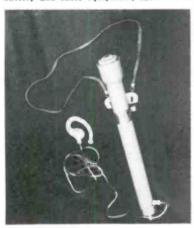
equal portions of each channel may be blended into the other, thereby achieving a marked three-source-stereo effect. Extremely low noise characteristics are assured through the use of carbon-deposited resistors throughout the preamps. The SIR-8000 offers such deluxe features as phase alternation switch, push-button rumble and scratch filters, and separate electronic tuning indicators for AM and FM. The SR-7000 offers the same basic functions but its control assembly is tallored to offer maximum economy. Literature is available from the manufacturer, Sargent-Rayment Company, 4926 E. 12th A-4

also be used as a stereo balance or master volume control for low-level low-impedance audio circuits. It includes two separate "L" pads mounted in a piggy-back arrangement and operated by a common



shaft. The new "LA" control was developed as a level control for monophonic equipment and features an extra-long bushing to facilitate mounting on speaker cabinets without need for an extension A-7

• Remote Microphone. This 12-ounce microphone-amplifier assembly is the newest addition to the line of broadcast equipment manufactured by Collins Radio Company, P. O. Box 1894, Dallas 21, Texas. Developed to take the place of as much as 45 pounds of conventional amplifier battery and cable equipment, the M-60 is



only 11% inches long and is designed for swift mobility. The amplifier has six 2N241A transistors. It has a special phase splitter coupled to a push-pull output stage providing wide frequency response with low distortion. The transistors are of the plug-in type for easy removal. The unit is equipped with a non-directional havalier-type microphone head. Its "Dynafex" non-metallic diaphragm gives smooth response and withstands temperature extremes, mechanical shock and high humidity. The mike is a sealed unit. It attaches to the threaded amplifier housing in such a manner that the two may be separated without disturbing the factory-sealed microphone chamber. By unscrewing the base plug, the entire amplifier and battery case can be pulled out, allowing imediate replacement of the battery and transistors. Frequency response is 60 to 15,000 cps ±1.5 db. Amplifier output is +12 dbm.

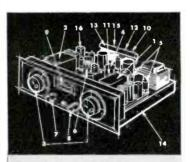
Improved Stereo Cartridge. The Stereodyne II uses the same push-pull magnetic principle as the earlier Stereodyne I, but features a new high-compliance stylus suspension which is readily interchanged by the user. A four-coil structure combined with a moving-iron member gives completely symmetrical performance in

3 NEW TUNERS FROM H.H. SCOTT



Wide-Band FM...Wide-Range AM Make These World's Most Sensitive, Most Selective Tuners!

The completely separate FM section of the radically new H. H. Scott 330D stereo tuner utilizes H. H. Scott's exclusive Wide-Band FM circuitry to assure absolutely drift-free and interference-free reception in even the weakest signal areas. Wide-Band design also lets you separate stations so close together on the dial that ordinary tuners would pass them by. The separate AM section utilizes H. H. Scott's unique Wide-Range detector so that, for the first time, you can receive full range AM broadcasts with fidelity and frequency response comparable to FM. Special multiplex adaptor facilities let you convert to multiplex at any time.



1. Separate FM front-end, silver plated for maximum sensitivity. 2. Separate AM front-end. 3. Separate AM and FM professional tuning controls. 4. Wide-Band FM detector for distortion-free reception on all signals. 5. Highly selective FM IF stages permit separation of stations close together on dial. 6. Wide-range AM detector. 7. Selector switch, 8. Band switch with these positions: FM, AM Wide, AM Normal, AM Distant. 9. Illuminated tuning meter, 10. Stereo output jacks, 11. Jack for instant connection of multiplex adaptor-12. Stereo tape recorder output jacks. 13. AM Ferrite Loop Antenna. 14. Chassis constructed of heavy copper bonded to aluminum to insure reliability. 15. 10 KC whistle filter. Specifications: FM sensitivity 2 microvolts for 20db of quieting; (IHFM rating 2.5 µv); FM detector bandwidth 2 mega-

320 AM-FM TUNER

The many fine features built into this superlative tuner, including Wide-Range AM and Wide-Band FM,



have never been available before for less than \$200. This tuner is ideal where AM-FM stereo reception is not available. \$159.95*

310C FM TUNER

This professional tuner is the most sensitive and selective available. Its outstanding per-



formance and sensitivity have made it the choice of universities and laboratories throughout the world. Sensitivity 1.5 μv for 20 db of quieting. (IHFM rating 2 μv) \$174.95*

"Slightly higher West of Rockies. Accessory case extra

..... H.H. SCOTT

H.H. Scott, Inc. 11	1 Powder	mill Road	, Dept. A	-1. Maynar	rd, Mass.	
Rush me ne	w cata	alog ar	nd con	iplete to	chnical spe-	4
cifications of	on all	new	н. н.	Scott	components	
Name						
Address						
City				State		
-						۰
Export: Telesco I	nternatio	nal, 36 W	. 40th St.,	N.Y.C.		

HEAR THE FABULOUS LONDON-SCOTT INTEGRATED STEREO ARM AND CARTRIDGE

each stereo channel. This symmetry permits channel separation of 30 db or more. High compliance and small moving mass permit 2-gram tracking. Frequency response is smooth and essentially flat from 20 to above 15,000 cps with exceptionally



low distortion. The coil structure is balanced to reject hum, and the body is double shielded with a mu-metal housing. Complete information on the Stereodyne

Il is available from Dynaco, Inc., 3916 Powelton Ave., Philadelphia. Pa. A-9


• Madison Fielding Stereo Receiver. Soon to be advertised as "the receiver that will do everything but fly," the new M-F 440 mounts on a single chassis an AM-FM



stereo tuner, a 40-watt (dual 20) power amplifier, and a complete audio control center. All the user must supply is his own loudspeaker and record player for a complete stereo hi-fi music system. Among

circuit features of the 440 is an automatic additive mixing of both channels, ideal for a three-speaker system or for stereo in one room and monophonic reproduction in another. An "Aural Zero Null" circuit affords electronic balancing of stereo outputs. Amplifier frequency response is 10 to 30,000 cps within ±0.5 db at 1.0 watt; 30 to 20,000 cps within ±1.0 db at full output. Tone control ranges are ±12 db at 50 and 10,000 cps. Mixing is afforded for any two high- or low-level inputs. So complete and flexible is the 440 that there is virtually no audio control function which it will not perform. Manufactured by Crosby Electronics, a subsidiary of Crosby-Teletronics Corporation, Westbury, N. Y. All Madison Fielding equipment is marketed by Brand Products, Inc., 39 W. 55th. New York 19, N. Y.

• Duo-Phonic Inductor. This device is unique in that it affords a distinct stereo effect with the playing of standard monophonic records. With monophonic music systems it requires the use of a second amplifier and speaker, or it may be used



with dual stereo systems. In essence, it is an electro-mechanical transducer which creates a time delay and phase shift between two audio channels, without frequency cancellation. For further information write The Audionics Company, 8 W. Walnut St., Metuchen, N. J.

A-11

• Compact Tape Recorder. The Hosho 105 is a compact, portable recorder weighing only 18 lbs., yet including power amplifier and twin speakers. It is a dual-speed unit, operating at 7½ and 3% ips, and offers many of the features usually found in



more expensive recorders. Some of the outstanding qualities of the Hosho 105 are remote control, precision transport mechanism with dynamically balanced flywheel assembly, optically lapped heads, high-frequency erasure, magic-eye level indicator, and provision for headphone monitoring. Inputs are provided for recording from radio, television, phonograph, and microphone. For complete information, write Hosho of America, Inc., 1549 N. Vine St., Hollywood 28, Calif.



NEW LITERATURE

• Bozak, Darien, Conn., has just released an attractive two-color brochure which illustrates and describes the company's impressive new line of high-fidelity equipment cabinets. The "Provincial," "Urban," and "Spinet" models are identical with Bozak speaker enclosures bearing corresponding model designations, thus enabling Bozak speaker owners to form complete harmonizing monophonic or stereo music-center ensembles. Your copy of this interesting publication will be mailed free upon written request. A-15

• H. H. Scott, Inc., 111 Powdermill Road, Maynard, Mass., announces a new 20-page catalog featuring the company's Stereomaster high fidelity components for 1960. In addition to complete descriptions and technical specifications of all H. H. Scott components, the catalog includes: a complete high fidelity guide; explanation of stereo, what it is and how it works, and pictures of typical home installations of H. H. Scott equipment. Your copy of this excellent catalog will be mailed free upon written request.

A-16

• James B. Lansing Sound, Inc., 3249 Casitas Ave., Los Angeles 39, Calif., has available a new 24-page general catalog with photographs and descriptive data for all JBL speakers and systems. The Paragon and Metregon JBL-Ranger stereo reproducers are featured in an impressive center spread. Extended range speakers, woofers, tweeters, dividing networks and enclosures, as well as the product list for the JBL linear efficiency series, are given full treatment.

• Seco Manufacturing Company, 5015 Penn Ave. South, Minneapolis, Minn, has just released a handy, pocket-sized brochure which provides full details and specifications on its complete line of tube testers, battery eliminator, VTVM, and other service aids, Of particular interest to audio technicians is a new transister tester. Fully illustrated, this attractive folder also gives prices on all Seco units. For your free copy ask for Form No. M-CO99.

e Bogen-Presto Company, Box 500, Paramus, N. J., is publishing a new, fifth edition of "Understanding High Fidelity," the 64-page book which has sold nearly 300,000 copies in four earlier editions. Written for the general reader as well as for the confirmed hi-fi enthusiast, the new edition reflects all of the latest developments in stereophonic sound. Distinguishing between monophonic and stereophonic sound systems, the handbook describes in detail equipment needed for a complete high fidelity installation. The new edition contains numerous photographs as well as detailed diagrams, making for clarity and easy understanding of the test. An expanded glossary of technical terms is included. The publication is available at 25 cents per copy from all Bogen-Presto dealers or it may be ordered direct from the company.

e Motorola, Inc., Semiconductor Products Division, 5005 E. McDowell Road, Phoenix, Ariz., has just published a comprehensive 130-page manual covering basic theory, design characteristics and applications for zener (voltage limiting) diodes. The book covers quite thoroughly the use of zener diodes in regulated power supplies, also their use to protect against load current surges, supply voltage surges, decreasing supply voltage, arcing, and over-voltage in transistor circuits and circuits incorporating meters. Design engineers, hams, and hobbyists will find the Motorola zener diode handbook an excellent reference as well as a good introduction to a relatively little-known electrical component. Copies of the book are available for \$1.00 from any Motorola semiconductor distributor, or by writing direct to Dept. ZDH at the address shown above.



INTERNATIONAL ELECTRONICS CORP.
81 SPRING ST., NEW YORK 12, N.Y.

WHAT'S A GOOD LOUDSPEAKER?

(from page 23)

the room, and mid-way between the ceiling and floor. The bounding surfaces of the room were covered with hair felt one-half inch thick. Although an attempt was thus made to reduce the magnitude of the reflections, the curve obtained is very irregular.

One method of compensating for the effect of standing waves, and of thereby obtaining indoors a curve that is representative of the performance of the loudspeaker, is to average the measurements at several positions or within a region rather than at one position. This

is accomplished in these Laboratories by a machine which rotates the condenser microphone in a circle which is nearly six feet in diameter and whose plane is inclined at an angle with the horizontal. Figure 6 shows a curve for the pistondiaphragm loudspeaker measured under the same conditions as the curve in Fig. 5. but with the rotating condenser microphone. The center of the circle was located at the same point as the condenser microphone for Fig. 5. A comparison of the solid curve in Fig. 6 with the dotted curve, obtained



*World's best most vainly imitated tweeter, Electrostat-3
— THREE TIMES rated Best, for upper high frequencies!

*World's finest value in "acoustic suspension" speakers, AR-2
— THREE TIMES rated Top Value for superb bass!

*World's only place you can get this complete system by mail . . . AND SAVE

3 times dissected, tested, listened-to - by laboratory experts. It's the speaker system all agree represents superb value! An Electrostat-3 (5000-25,000) cps for spacious "highs" you've never heard before at any price. An AR-2 for the no-distortion "lows" and "middles" that have made this maker's "acoustic suspension" principle the most frantically imitated idea in hi-fi history. Plus a Crossover Network for smooth balance between the units. A truly outstanding — and EXCLUSIVE — Radio Shack mail order bargain. Order now! Electrostat-3, 11%" x 5%" x 4½", ship. wt. 7 lbs. AR-2, 13½" x 11" x 24", ship. wt. 40

ONLY 5 DOWN Includes Electrostat-3 (any finish), AR-2 (unfinished), Cross over Network, 25 ft, speaker AR-2. see coupon). STEREO SPECIAL!

lbs. Crossover, ship. wt. 2 lbs. System ship. wt. 55 lbs. EXPRESS ONLY.						
RADIO SHACK Corporation 730	Commonwealth Avenue Boston 17, Mass.					
Please send: Complete system, No. 92LX310Y @ \$119.99 Includes AR-2 (unfinished) and Electrostat-3 (any finish). Please specify, see below. Above system, with furniture-finish AR-2 Mahogany complete system price, \$126.95 Mahout, \$132.95						
AR-2 alone (unfinished), No. 33CX745Y @ \$89.00 Above, mahog., No. 33CX743Y @ \$96.00	CityState					

outdoors for the same loudspeaker, shows the extent to which rotating the transmitter in this manner obviates the effect of wall reflections.

The uniformly greater response at low frequencies of the indoor curve in Fig. 6 can be attributed to the fact that the sound absorbing ability of the measuring room varies with frequency. Indoors the energy reaching the condensermicrophone position directly from the loudspeaker is supplemented by energy reflected to the same position from the walls of the measuring room, Variations with frequency in the reflecting or absorbing ability of the walls of the room will, therefore, cause variations in the magnitude of the response measurements. From the difference between the two curves in Fig. 6 it is possible to calculate the ratio of the outdoor to indoor energy densities at different frequencies at the transmitter position and to obtain the solid curve shown in Fig. 7. The dotted curve is an average curve showing the trend. A comparison of this dotted curve, with the dot-dash curve of the absorbing ability of onehalf inch of hair felt, shows an interesting correlation in the trends of the two curves. The difference in magnitude of the two curves can be accounted for by the fact that the sound passing through the microphone position probably undergoes several reflections before returning to this position again.

Conclusions

From the above illustrations it is obviously quite impossible to determine from acoustic measurements whether or not a loudspeaker is "good," unless the curves expressing the measurements are qualified by statements regarding the measuring conditions. Especially must information be given as to the position of the condenser microphone relative to the loudspeaker, the method of measurement (whether pressures are measured at one position or averaged within a region), and the size and nature of the medium. In general, response measurements, to be most indicative of the capabilities of a loudspeaker, should be made with the condenser microphone at a distance from the loudspeaker commensurate with or equivalent to the most likely listening distance of an observer. In addition, determining which of two loudspeaker response curves is the better requires an interpretation of the auditory significance of the magnitude and position in the frequency spectrum of departures in the curves from a straight horizontal line. Such an interpretation involves physiological considerations. Although complicated by such a wide variety of factors, the response-frequency characteristic has been found the most significant single criterion upon which to base a judgment of the merits of a loudspeaker.



Advanced pulse techniques and Dynaco's patented para-coupled windings and massive grain-oriented cores insure superior square wave performance and near-perfect transients. All transformers handle full rated power from 20 cps to 20 KC, and are conservatively rated and guaranteed to handle double nominal power from 30 cps to 15 KC. SPECIFICATIONS

Response: Plus or minus 1 db 6 cps to 60 KC.
Power Curve: Within 1 db 20 cps to 20 KC.
Square Wave Response: No ringing or distortion from 20 cps. to 20 KC.
Permissible Feedback: 30 db.

MODELS

A-410 15 watts El.84 6V6 6AQ5 14.95 A-420 30 watts 5881, El-34, KT-66 19.95 A-430 60 watts KT-88, El-34 29.95 A-440 120 watts KT-88, 65:50 39.95 A-450 120 watts pp par KT-88, El-34 39.95 (all with tapped primaries except A-440 which has tertiary for screen or cathode feedback)

Write for complete data on Dynaco transformers including suggested circuits and modernization of Williamson-type amplifiers to 50 walts output

INC.

3916 Powelton Ave., Philadelphia 4, Pa.

Wide-Band Ribbon Microphones

FOR

STEREO

AND

MONO

61

 SMOOTHEST **RESPONSE**

 PRECISE FIGURE 8 **PATTERN**

· FOR PRO-**FESSIONAL** AND HOME USE



STEREO SPACER

for consistently superior stereo recordings



DYNACO, INCORPORATED

3916 Powelton Ave., Philadelphia 4, Pa.

RECORDS

(from page 55)

ter and hotter on records. This is one of the ter an intere of records. This sole of the best "Spring" Symphonics I can remember— and it's a tough work to put over, too. Again its rightly styled, the real sense of the Schu-mann language understood. A fine buy, I'd

Tchaikowsky: Symphony #6 ("Pathé-tique"). Vienna State Opera Orch., Golschmann. (Stereo demo disc).

Vanguard SRV112SD stereo

Vanguard picks interesting items for its oc-

Vanguard picks interesting items for its oc-ca-donal demo discs, at pleasantly low prices. This one will please the demo people as well as the bargain hunters; it's a honey. Trouble with this piece is that I've heard it so often I forget what the performance is like about ten minutes after I finish playing it. This one, I say hastily, is excellent; my ears pricked up when I saw the name Golschmann, for the retired long-time conductor of the St. Louis Orchestra is particularly good at French and Russian music of the last 75 years or so (and very bad at Mozart, Haydn, and the like). He does a splendid job here with the plastic but sometimes sluggish Viennese ensemble, whipping them to an ideal intensity never one bit over-done.

BACH, HANDEL & CO.

Bach: Complete Organ Works: Trio Sonatas and Trios. Carl Weinrich, organ. Westminster WST 302 (3) sterea

I sample this perennial series every so often see how it's coming along—this one was a find, I've disliked earlier Weinrich because of his rather dogmatic and not-too-accurate playing, exaggerated by extreme close-up multi-mike stereo; but these three-voiced works were his first recorded offering on Musicraft years ago and he plays them generally with a great deal of thought and expression. But in addition, the superb tone colors of the Swed-ish organ, one "color" for each of the three simultaneous molodies, are absolutely lovely on the ears, as are the interwoven musical strands themselves; close-up stereo here makes it better. Very nice and only a few not-sogood spots in the playing.

Bach: Six French Suites; Fantasia and Fugue in A Minar. Ralph Kirkpatrick Archive ARC 3112, 3113 harpsichord.

Bach: Clavier-Ubung, First Part—Six Partitas. Ralph Kirkpatrick.

Archive 73129, -30, -31 stereo

These are part of the grand project at Deutsche Grammophon that is systematically covering everything in sight by linch, and dozens of other masters as well. I made a dozens of other masters as well. I made a brief direct comparison out of curiosity, here—stereo, the new release, vs. mono, from awhile back. The stereo recording is mainly just somewhat louder, surprisingly enough. I tried the stereo disc on mono (the two channels paralleled) and can only say that the difference with a weather than the difference with the difference w higher sense of presence to the harpsichord sound. I'd pay the difference, if I were you and had good stereo.

Kirkpatrick is now one of the finest harpsichordists we have and is honored by the

Germans in this choice—an American, recording the central essence of all German harpsichord music of the time! His playing is force-ful, accurate, beautifully registered and just as concentrated, for listening, as is old Bach himself. Not easy—but if you want a good start, try the melodious French Suites; they are by far the easiest material to absorb. (See also the English Suites.)

Bach: Overtures (Suites) #2, #3 for Orchestra. (#2) Kammermusikkreis Scheck-G. Scheck, German flute. (#3) Solisten-





The First Book of its Kind—No Other Like It! SOUND in the THEATRE

by Harold Burris-Meyer and Vincent Mallory

othing like SOUND in the THEATRE has ever been published. It is the first book to set forth in authoritative detail what you can do with sound by electronic control, and how to do it whenever the source (singer, musician, speaker, etc.) and the audience are present together. The book develops the requirements for electronic sound control from the necessities of the performance, the characteristics of the audience (hearing and psychoacoustics), and the way sound is modified by environment, hall, and scenery. Sound sources are considered for their susceptibility of control and need for it, and the many techniques for applying electronic sound control are described and illustrated in thirty-two specific problems. From these problems are de-

rived systems and equipment specifications. Complete procedures are given for: Planning, assembling, and testing sound control installations-Articulating sound control with other elements of production-Rehearsals and performances - Operation and maintenance of sound control equipment.

During the past thirty years, the authors have developed the techniques of sound control in opera, open-air amphithe teamingues of Source of Broadway, theatres on-the-road and off-Broadway, in concert halls and night clubs, in Holly-wood and in the laboratory. Some of their techniques are used in broadcast and recording as well as in performances where an audience is present. From their laboratory have come notably successful applications of sound control to psychological warfare and psychological screening.

RADIO MAGAZINES, INC. Dept. 2 Post Office Box 629 Mineola, New York I am enclosing my remittance for \$10.00 Send my copy of SOUND in the THEATRE postpaid (No C.O.D., all books sent postpaid in U.S.A and possessions, Canada, and Mexico. Add 50c for Foreign orders.) __ Zone ____ State

vereinigung der Bochwoche Ansbach. Rieger. Archive ARC 3114

Bach: Harpsichord Concerti #1, #2. Ralph Kirkpatrick; Festival Strings Lucerne, Boumgartner.

Archive ARC 73132 stereo

As I say, this project is nothing if not thorough. Here is another pair, a mono and a brand new stereo, featuring Kirkpatrick again. The Bach "overtures"—actually, the familiar two suites so often played—are of course, done here in the new authentic manner; the B Minor Suite even uses an 18th century Ger-man flute (minus the modern Boehm finger system), and there is the proper harpsichord accompaniment. But the spirit of the two per-forming groups is quite different; the Second Suite is done most correctly, but the styling is a bit stiff, the (correct) added ornamentation isn't very spontaneous. Not had at all. But the Third Sulte is so much more musically alive and vigorous that there is quite a con-trast: Suite #3 (Overture #3, that is) gets one of the micest performances I remember hearing—and "authentic" too.

nearing—and "authentic" too.

The two harpsichord concerti, one the familiar D. Minor "piano" concerto in its proper gulse, are played with really fine effect, but the best feature in both is the natural miked balance between harpsichord and orchestra no solo mike, no accentuation, no added loudness and closeness. The harpsichord is, indeed, remarkably faint; but in these works it should sound exactly this way and in no time your ears adjust and are able to hear its potent expression even at the lower volume.

Oddly, the only other similar job of proper harpstchord balance I know of is on London records, but with the Ansbach Festival performers featured in the excellent Third Suite

Needless to repeat, Ralph Kirkpatrick is a fine soloist in both of these dynamic concerti and the stereo addition is well worthwhile.

Russell Oberlin Handel Arias. Orch. conducted by Thomas Dunn.

Decca DL 79407 stereo

Russell Oberlin has a gorgeous, beautifully

Russell Oberlin has a gorgeous, beautifully controlled voice of the ancient and honorable variety known as the countertenor: he sings up into the high alto and soprano range. By this time, most concert and record audiences are completely used to the once-odd sound and can simply judge the voice and the music as with other sorts of vocal production. Handel, in his strongly sinewed contralto arias, is dead-center perfect for this particular voice and Oberlin is accordingly at his very best in this recording. His instrument hasn't much variety nor has he any particular historical sense; his Elizabethan music and his Handel all sounds about the same, lacking often in musical imaginativeness. But in Handel—and with a superbly intelligent accompanying orchestral force here—he does nobly, from "Messiah" and "Israel in Egypt" through several opera selections in Handellan Italian. Thomas Dunn does the unusually alive orchestral accompaniments.

Bach: Cantatas #54, #53, #200; arias for contralto. Helen Watts; Philamusica af London, Thurston Dart.

L'Oiseau-Lyre SOL 60003 stereo

Suddenly, London's L'Oiseau reappears, for another group of works in the manner of the long and distinguished series of records by this British group, back in mono days. (The Philomusica name is new but the spirit is as of old.)

These are very British performances, in agenteel English tradition that lacks only the once-usual English texts—these are in German—to fit straight into the distinguished lach of England's musical past. The Watts voice is one of those typically earnest, breathly, British instruments full of expressive weakliber and laurees that don't think it ton't wobbles and lunges—but don't think it isn't musical. The orchestra accompanies with due reverence, and one piece isn't by Bach at all. Somebody made a mistake, back in the nine-teenth century. It has bells in it, this plece.

"UNCLEAN HANDS" FORFEIT PATENT PROTECTION

(from page 32)

ventiveness of the devious mind staggers the imagination. It is simply the difference between right and wrong, honesty and dishonesty, which is the touchstone in an issue of this kind."

To this general comment on the patent has doctrine of "unclean hands" and the loss through wrongdoing by a patent owner of the right to the benefits of his patent, the court added its review of these circumstances.

"In April, 1947, Hastings owned business information and trade secrets which Seismograph badly needed. Seismograph's principal client was pressing Seismograph for solution of the radio location problem involved in offshore surveying. Instead of going to Hastings as upright business men, Seismograph determined to steal his work. An officer and director of Seismograph on learning the details of the Raydist system, immediately applied for patents on the system and variations thereon in the hope that inexperienced and impecunious Hastings had not already done so.

"But Seismograph did not stop there. It sent its executive vice-president to Virginia to learn more of Hastings' secrets and to offer him a brave plan by which they would form a joint venture to exploit the system. The brave plan was even reduced to writing and presented to Hastings for his consideration. Seismograph invited Hastings to its home office further to pick his brains and milk him of the information on Raydist he had been so long acquiring."

As an authority for this decision holding that by reason of this wrongdoing no relief could be granted against this claimed infringement the Federal District Court referred to a ruling by the United States Supreme Court in a similar controversy a few years before.

"The guiding doctrine in this case," said that court of the penalty for the unclean hands of the patentee, "is the equitable maxim that he who comes into equity must come with clean hands. This maxim is far more than a mere banality.

"It is a self imposed ordinance that closes the door of a court of equity to one tainted with inequitableness or bad faith relative to a matter in which he seeks relief, however improper may have been the behavior of the other party.

"That doctrine is rooted in the historical concept of a court of equity as a vehicle for affirmatively enforcing the requirements of conscience and good faith. This presupposes a refusal on its part to be 'the abetter of inequity.' Thus while equity does not demand that its suitors shall have led blameless lives

as to other matters it does require that they shall have acted fairly and without fraud or deceit as to the controversy in issue. $^{\alpha_2}$

From this decision the Seismograph Service Corporation appealed. In the affirmance of that judgment in October, 1958, the United States Court of Appeals added this comment to those of the trial court.

"In conclusion it is evident that throughout their relationship Seismograph was playing a 'cat and mouse'

² Precision Instrument Mfg. Co. v. Automotive Maintenance Machinery Co., 324 U. S. 866, April 23, 1945.

game with Hastings. Since Dr. Hawkins described his conduct as 'clean, hard play' and declared that he and his company would repeat their performance if given an opportunity, saying he spoke for his company in so declaring, we can only conclude that the officers of Seismograph have erroneous concepts of fair play in business morals and ethics.

"Beyond a reasonable doubt the evidence here shows that Seismograph led Hastings through a tortuous path laden with deception, knavery, and misrepresentation. Not once throughout their relationship did Seismograph play it straight' with Hastings."



stereo recorder that has exciting features found only in the finest instruments. You won't believe it until you see it!

FEATHER TOUCH PUSH-BUTTON OPERATION • 4 HEADS, INCLUDING SEPARATE 2-TRACK AND 4-TRACK PLAYBACK HEADS • 3 MOTORS, INCLUDING HYSTERESIS DRIVE • MECHANICAL FLUTTER FILTER • DYNAMICALLY BALANCED CAPSTAN FLYWHEEL • INSTANT SOURCE/TAPE MONITORING • TWO RECORD/PLAYBACK PREAMPLIFIERS • INSTANT START/STOP • AUTOMATIC CUT-OFF SWITCH • 3¾-7½ IPS SPEEDS • AUTOMATIC TAPE LIFTERS • TAPE LOCATION INDICATOR • SEPARATE MICROPHONE/LINE INPUTS, EACH CHANNEL.

See the phenomenal
CONCERTONE 505
at your dealer, or send
the coupon for a
descriptive brochure and
the name of your
nearest dealer.

	AMERICAN ELECTRONICS, INC. AMERICAN CONCERTONE DIVISION 9449 West Jefferson Boulevard, Dept. AUD-1 Culver City. California
	Gentlemen: Please send your illustrated brochure on the new CONCERTONE 505 STEREO RECORDER, and the name of nearest dealer.
ļ	Name
ļ	Address
1	CityZoneState



DUAL CONCENTRIC SPEAKERS EXCELLENT IN MONOPHONIC SUPERB IN STEREO



Advocating now, as in the past, that the enclosure is an integral part of the speaker system. Tannoy has designed two new enclosures for use in stereo reproduction. Due to the inherent quality of the Dual Concentric speakers to provide fundamental response at the low end of the spectrum, and an ingenious loading device in the enclosure design, it is now possible to present a system of small physical dimensions and yet still maintain the extended frequency response of 30 to 20,000 cycles for which the Tannoy Dual Concentrics are famous. These systems provide absolute minimum harmonic and intermodulation distortion, excellent transients, and in addition, an integrated sound source so necessary for good stereophonic reproduction.

BELVEDERE



BELVEDERE SENIOR For the 12" Dual Concentric (or the 12" Direct Radiator) there is the 'BELVEDERE', Designed for vertical or horizontal positioning, its external dimensions are 26" x 18" x 12".

The 'BELVEDERE SENIOR' houses the 15" or 12" 'MON-ITOR' Dual Cencentric, It is a compact 311/2" x 233/4" x 16", and is of solid 11/6" construction.

Both cabinets are acoustically corrected, and handsomely finished in either walnut or mahogany.

Prices:	'BELVEDERE'	with 12" Dual Concentric	\$203.00
	'BELVEDERE'	with 12" Direct Radiator	\$144.00
	'BELVEDERE'	only	\$ 65.00
	'BELVEDERE	SENIOR' with 12" Dual Concentric	\$223.00
	BELVEDERE	SENIOR' with 12" Direct Radiator	\$164.00
	BELVEDERE	SENIOR' with 15" Dual Concentric	\$264.00
	'BELVEDERE	SENIOR' only	\$ 85.00
		relightly bigher in the West)	

WRITE FOR DETAILS TANNOY (CANADA) LTD., 36 WELLINGTON ST. EAST. TORONTO, ONT.

TANNOY (AMERICA) LTD., BOX 177, EAST NORWICH, L. I., N. Y.

Circle 72A

with Koss Stereophones

the only limits
to perfect stereo
are the limits of
the human ear

Koss Stereophones reproduce
your stereo records and tapes
as perfectly as sound can be
recorded. You'll find they add
a brilliant new dimension to
your hi-fi or stereo installation.

Ask your Hi-Fi Dealer for a Demonstration or write:



THE SECRET: Ultra-sensitive 3½ inch reproducers mounted in specially designed acoustic earpieces. You get complete separation of sound channels. Stereophones reproduce tones a full octave below any other earphone.

They attain perfection on your monaural equipment, too. \$24.95



Inc 2227 N. 31st STREET MILWAUKEE, WISCONSIN

Circle 728

HANDBOOK

(from page 30)

tude to the grids of the push-pull output tubes. These signals should be balanced and of low distortion content. In addition, if a considerable amount of gain can be obtained it may possibly climinate the need for additional stages. Naturally, the fewer the stages, the less the phase shift will be so that stability can be maintained even with heavy negative feedback.

Some designers prefer a high gain at the cost of high distortion and use a higher negative feedback factor to reduce the extra distortion produced. Other designers prefer a minimum of distortion in the phase-splitter stage and obtain their gain by an extra amplifier stage. A typical circuit used by designers of the first group is shown in Fig. 5 whereas Fig. 6 shows a low distortion phase inverter. The high-mu, low-hum twin triode 12AX7/ECC83 is used in both circuits. Table 2 shows the operating conditions for this tube in each circuit.

Although the first circuit does achieve higher output voltage, the second achieves much lower distortion and very little phase shift because of the phase splitter. Since the gain of the 12AX7/ECC3 is still reasonable in the cathodecoupled circuit, it has become very popular with the designers of high-quality equipment.

The drive required for a pair of 6CA7/EL34 type pentodes for full output is about 2×21 volts rms while the $^{\hat{6}\mathrm{BQ5/EL84}}$ type pentodes require 2×10 volts rms. In both cases the requirements are similar for triode, pentode, or distributed-load connection. This implies that the input voltage of the 12AX7/ECC83 with a 350-volt plate supply should be in the order of 0.4 volts rms to drive a pair of 6CA7/EL34 pentodes in push-pull; with a cathodecoupled phase splitter roughly 0.9 volts rms is required. For a pair of 6BQ5/ EL84 pentodes these figures are 0.17 and 0.4 volts rms respectively with the plate supply at 250 volts.

With 26 db of feedback, the input voltage requirements are increased by a factor of 20. In this case, the normal phase splitter requires a preamplifier stage. One of the most effective preamplifier tubes in use today is the 6267/ EF86, a low noise pentode. If this tube is adjusted for maximum gain, which is the general practice, the total sensitivity of the complete amplifier is too high for use with a high-output pickup. In the amplifier shown in Circuit A3 advantage is taken of the excess gain by incorporating tone-control circuits. On the other hand when a magnetic pickup is used, the sensitivity is usually insufficient. In

3 See Part II.

see rait ii.

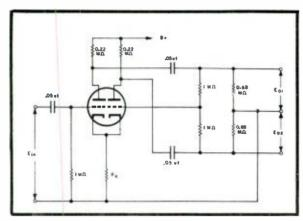


Fig. 5. "Paraphase" type of phase splitter.

that case additional stages of premaplification will be required and this again can be used for control and equalization networks.

With the problem of sensitivity in mind a new type of phase splitter has been developed in which a combination of positive and negative feedback leads to an extremely high gain combined with adequate stability and reasonably low

connected to the left cathode resistor R_2 resulting in positive feedback which increases the gain of the circuits. The positive feedback through R_2 might easily lead to instability if the lower end of the right section. The cathode circuit acts as a high resistance in series with the plate resistor of the left section for d.c. This results in negative feedback to the

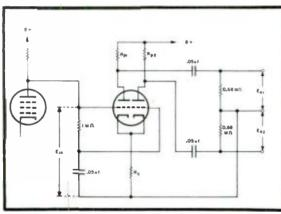


Fig. 6. "Langtailed pair" phase splitter stage.

distortion. A gain of about 800 can be obtained with this circuit but the attenuation at high frequencies is considerable. Therefore, the gain of the practical circuit shown in Fig. 7 has been reduced to about 220.

The plate of the left section of the 12AX7/ECC83 is fed through R_s from the cathode of the right section. The low end of the right cathode resistor is

plate of the left section, preventing run-away.

This phase splitter and a conventional push-pull output stage when used with 26–30 db of negative feedback makes a voltage-amplifier stage unnecessary. If separate tone and equalizing controls are used, then a voltage amplifier stage is required.

(TO BE CONTINUED)

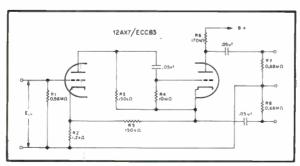


Fig. 7. Phase-splitter circuit emplaying bath pasitive and negative feedback.





Now you can own a professional electronic organ and save up to 50% on an easy pay-as-you-build plan ... The world famous ARTISAN ORGAN—in 14 models from the popular 2-manual Home entertainment style to the majestic 4-manual Theatre and Church style is now available in kit form. Simple step-by-step instructions, pictorial diagrams and sentenatics make this an ideal spare-time project for anyone.

FREE LITERATURE on REQUEST

Get the Artisan Story before you purchase any Organ, Kit or commercial model.



ELECTRONIC ORGAN ARTS, INC.

4949 YORK BLVD., Dept. A-8 LOS ANGELES 42, CALIF. Circle 74A

FOR COMPLETE ERASURE



ROBINS NEW MAGNETIC
BULK TAPE ERASER (ME-99)
U. L. Approved List \$33.00

Be assured of greatly improved recordings by removing completely recorded and Unwanted signals.

Engineered to professional broadcast recording standards, Robins ME-99 provides superior demagnatizing of tape by reducing the background noise levels of tapes from 3 to 6 db below normal erase head levels

Makes old tapes with accumulated background noises perform like new.

Easy to operate, it can demagnetize tope up to ½" wide and reels up to 10½" in diam. in a matter of moments. Operates 110-120 volts cycle AC.

At Dealers Everywhere! Send for FREE catalog: Robins Industries Corp. Flushing 54, N. Y. Att.: Miss Ronda

GIBSON GIRL®

Please	send	free	catalog	to:
Name				

City Zone State

太

TAPE GUIDE

(from page 10)

have as an inductance and pick up a slight amount of hum, which is then subject to great amplification in the tape amplifier.

The audiofan seeking to improve the signal-to-noise ratio of his tape recorder will find that some of the deposited-metal-film resistors are virtually as good as the wirewound and cost only about half as much or less. The Davohm 850 series is recommended.

Deposited-carbon resistors have frequently been acclaimed for their lownoise properties, but one must be very careful here. It is true that certain deposited-carbon resistors, particularly of foreign manufacture, produce extremely little noise and are suitable for highgrade applications. Unfortunately, a number of other deposited-carbon resistors are hardly, if at all, better than the conventional molded ones that sell for a few cents apiece.

Accordingly, the audiofan desiring a high degree of assurance of good results will invest in wirewound or deposited metal resistors. If he uses the latter, he should bear in mind that occasionally appoor one will get into the lot, and that failure to get improved results might be due to such an occasional mischance.

If a cost of \$1 or more for each resistor seems too high for a not necessarily successful attempt to reduce noise, the audiofan may try another expedient, which is to use conventional resistors of relatively large wattage rating. Whereas ½-watt resistors are usually employed in the plate, cathode, and grid circuits, he may substitute 2-watt resistors and thereby possibly achieve an appreciable noise reduction.

Demagnetization of Heads

Noise is often due to heads that have become magnetized. Every time that a recorded tape is played back, noise is added to it by the magnetized heads. In recording, a magnetized head presents a d.c. component that serves to bring up modulation noise on the tape, which is due to unevenness in the coating and/or base.

The tape heads can be quickly and easily demagnetized by exposing them for a few seconds to a head demagnetizer. One should follow a regular course of preventive maintenance in this regard, namely demagnetizing the heads after about every 8 hours of use. Once noise has been added to a tape by a magnetized head, the noise cannot be removed without also removing the audio signal.

(TO BE CONTINUED)



Two-stage resistance-coupled, with fransformers in both input and output. For use as microphone preamplifier or as booster or line amplifier. Panel knob releases for instant removal.

Gain: input loaded, 31, 36, or 42 db: unloaded, 35, 40, or 46 db.
Output level: +26 dbm (1_b = 25 ma); +18 dbm (1_b = 8 ma).

(h = 8 ma).
Distortion: < 0.2% at 1000 cps; < 1% at 20,000 cps.
20,000 cps.
Power: 275-300 v, 25 or 12 ma; 6.3 v at 0.9 a.

Noise level: 123 db below U sam with AC en neaters.

Power: 275-300 v, 25 or 12 ma; 6.3 v at 0.9 a.

AC or DC.

Net Price: without jacks, \$105.00; with jacks, \$125.00

ELECTRODYNE

503 South McClay St., Santa Ana, Calif. New York City: Robert Marcy and Assoc., 1776 Bway. Send for latest cataling

Circle 74C

ADVANCE ORDERS

BOUND VOLUMES

1959 Issues
Audio Magazine

Order Now*

LIMITED NUMBER
AVAILABLE

\$10.00 EACH POSTPAID
U. S. DELIVERY ONLY

Send Order and Remittance Today

Book Division
Radio Magazines, Inc.
P. O. Box 629
Mineola, N. Y.

*Delivery January 15, 1960

ACOUSTIC SUSPENSION

(from page 25)

Thus even the tiny amount of distortion associated with air non-linearity is not present in an acoustic suspension system designed according to the writer's patent.⁵ It is true that the primary purpose of the fiberglass is not to eliminate distortion due to air non-linearity (which is so small in amount as to be without significance to begin with), but it is interesting to note that even this small amount of distortion does not remain. The air-cushion of the acoustic suspension speaker enclosure has been described, and I believe with accuracy, as a near-perfect spring.

Further Effects of Fiberglass in the Cabinet

The article referred to also contains the following statements:

"Curves were run on a sealed box system . . . with and without the interior of the box filed with sound absorbent material. . . . With accurate recording equipment the results show a negligible difference between the two curves. Filing the interior of small cavities with sound absorbent material is unnecessary."

This, too, is in direct contradiction to theory and practice described by the writer.

The change from adiabatic to isothermal conditions created by the fiberglass, as we have seen, decreases the stiffness of the enclosed air by a factor of 1.4. This is the equivalent of saying that the effective cubic volume of the cabinet is increased 1.4 times. The result is a reduction of the resonant frequency of the speaker as mounted (assuming that at least three-quarters of the elastic restoring force is due to the air cushion) by about 16 per cent.

Such a difference would have to show up clearly in the response curve. Since no difference in bass response was noted by Messrs. Avedon, Kooy, and Burchfield, it must be assumed that their (unspecified) sound absorbent material was not of the type that created isothermal conditions in the amounts used.

At the Acoustic Research plant the amount of fiberglass that is used in the cabinet (see Fig. 2) is determined by measurements of the bass resonant frequency of the system with and without the fiberglass; that amount of fiberglass which reduces the resonant frequency from approximately 51 cps to 43 cps is the correct amount for the AR-1 or AR-3.

In addition to the function just described, the fiberglass damps out the familiar standing-wave resonances that

⁵ E. M. Villchur, "Sound Translating Devices," U. S. Patent No. 2,775,309, Dec., 1956.

WHERE THERE'S A FINE TAPE REGORDER...





note to MAGNEGORD owners

To insure optimum recording quality with your excellent machine, the recommended tape is **irish** #211... and for uninterrupted recording, **irish** #602 gives 50% more playing time than standard tape on any given reel size. Send for technical bulletin.

ORR INDUSTRIES INC.

Opelika, Alabama

Circle 75A



the arm that defies gravity Hi Fi Review explains the importance to you of the ESL Gyro/Balance arm:

"A turntable that is not strictly level normally causes the stylus to ride the downhill side of the groove. This is bad enough in monophonic discs, but can be downright disastrous with stereo records where the stylus must always maintain equal contact with both sides of the groove to assure proper channel balance and separation.

"[The ESL Gyro/Balance arm's] combined vertical and lateral stabilization... keeps it tracking the groove regardless of turntable tilt. It would even play upside down if the record were glued on... Aside from these spectacular capabilities, the ESL arm is of quality design throughout."

FOR LISTENING AT ITS BEST Electro-Sonic Laboratories, Inc.

Dept. A . 35-54 Thirty-sixth Street . Long Island City 1. N.Y.

Circle 75B

AUDIO • JANUARY, 1960



NEW!

No. 120

THE 4th AUDIO ANTHOLOGY

\$2.95 Postpaid

This is the biggest Audio Anthology ever! Contains a wealth of essential high fidelity know-how in 144 pages of complete articles by world-famous authors.



"the best of AUDIO"

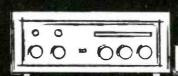
A new compendium of AUDIO knowledge.

Here is a collection of the best of AUDIO-The AUDIOclinic by Joseph Giovanelli...noted audio engineer and the original high fidelity answer-man-EQUIPMENT PROFILES edited by C. G. McProud... Editor of AUDIO. Here is a wealth of hi-fi and audio information. Answers to the most important issues in high fidelity and a valuable reference on the performance of leading makes of high fidelity components. Volume I \$2.00



bookshelf

A convenient service to AUDIO readers. Order your books leisurely by mail-save time and travel, we pay the postage.



NEW! Greatest Reference Work on Audio & Hi Fi No. 123

"The AUDIO Cyclopedia" by Howard M. Tremaine

Up to the minute, including stereo! . 1280 pages

3400 topics

• 1600 illustrations

Here is one single volume with the most comprehensive coverage of every phase of audio. Concise, accurate explanations of all audio and hi fi subjects. More than 7 years in preparation-the most authoritative encyclopedic work with a unique quick reference system for instant answers to any question. A vital complete reference book for every audio engineer, technician, and serious audiophile, \$19.95



No. 115

McPROUD HIGH FIDELITY OMNIBOOK

Prepared and edited by C. G. McProud, publisher of Audio and noted authority and pioneer in the field of high fidelity. Contains a wealth of ideas, how to's, what to's and when to's, written so plainly that both engineer and layman can appreciate its valuable context. Covers plannlng, problems with decoration, cabinets and building hi-fi furniture. A perfect guide. \$2.50 Postpaid.



JANUARY

SPECIAL!

SAVE

\$6.95!

You save almost 60% with this combination of valuable audio and high fidelity books. The Fourth Anthology (\$2.95); The Third AUDIO Anthology (\$2.50); Handbook of Sound Reproduction (\$6.50).


TOTAL VALUE OF ALL THREE \$11.95. Your Cost ONLY \$5.00 POSTPAID

This offer expires January 31, 1960 Good only on direct sale from the publisher. ORDER #OS11


HANDBOOK OF SOUND REPRODUCTION No. 110

by Edgar M. Villchur

Right up to date, a complete course on sound reproduction. Covers everything from the basic elements to individual chapters of each of the important components of a high fidelity system. Regularly \$6.50...offered for a limited time at only \$3.75.



book when you order it with any other book on this page.




\$6.45!

You save 55% with this combination of valuable audio and high fidelity hooks. The Handbook of Sound Reproduction (\$6.50); the best of AUDIO (\$2.00); Tape Recorders and Tape Recording (\$2.95).

TOTAL VALUE OF ALL THREE \$11.45 Your cost ONLY \$5.00 POSTPAID

This offer expires January 31, 1960 Good only on direct sale from the publisher. ORDER #OS12



AUDIO Bookshelf

RADIO MAGAZINES, INC., Dept. M

P.O. Box 629, Mineola, New York

Please send me the books I have circled below. I am enclosing the

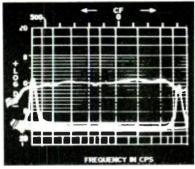
full remittance of \$.....(No. C.O.D.) All U.S.A. and CANADIAN orders shipped postpaid. Add 50¢ for Foreign orders (sent at buyer's risk).

BOOKS: 115 120 123 124 **OS11 OS12**

NAME ADDRESS.

CITY_ ZONE STATE

americanaradiohistory.com



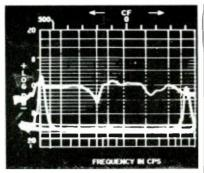


Fig. 3. (A), left. Automatic frequency-response trace, an a linear 1000-cps sweep, af a standard AR-2. Marker pips are at 350 and 1350 cps. (AR's anechaic chambers are nat suitable for measurements at law frequencies.) Harizantal divisions are in 1-db steps. (B), right. Response trace of the same speaker system over the same frequency range, with the fiberglass removed from the cabinet. All ather measurements are the same as in (A). Display is an a Panaramic Sanic Analyzer, model LP1a.

would form in a rectangular wooden enclosure, resonances which would create easily measurable peaks and dips in the frequency response of an otherwise smooth loudspeaker. In Fig. 3, (A) shows the acoustic frequency response trace, recorded automatically, of a standard AR-2 woofer in the range between 350 and 1350 cps. (AR's indoor measuring facilities are not adequate at lower frequencies) (B) in Fig. 3 is the response trace of the same speaker system with the fiberglass removed from the cabinet. measured in the same anechoic chamber with all conditions held constant. The response irregularities of the latter are obvious.

Enclosure Leaks

The three authors are quoted again:

'Need the cavity behind the driver be sealed absolutely air tight, resorting even to a stethoscope to determine air leaks? It is seen that nowhere was the output reduced by more than 1 db with a



Fig. 4. Stethascope check for air leaks. The speaker is being driven by a 20-cps sianal.

total of 8 14-in holes. . . . Therefore, a well crafted box with reasonable joinery is all that is necessary.'

Here the writer must plead half-guilty to the implied charges of over-design. The extreme care used in conserving a good acoustic seal at the AR plant, care which involves gaskets between the speaker flange and the cabinet, and stethoscope checks (see Fig. 4), is a "touch-up" rather than a basic operation. In return for a relatively inexpensive additional procedure, we receive freedom from the danger of slightly decreased low-bass output, and more important, freedom from a sort of hissing noise that would accompany low-frequency program material of high power when leaks are present.

Conclusion


Messrs. A., K., and B. state:

"The ultra-compact cabinet has one big advantage: small size. However, no diminutive speaker system can perform because of its size. On almost every point of performance the small cabinet speaker is at a disadvantage. These performance problems must be solved on a compromise

It should be clear by now that the authors do not have to worry about nonlinearity of the air in the cabinet, and I can find no other disadvantages to the box described in their article that have to do directly with the fidelity of sound reproduction rather than with efficiency.

There is a group of old wives' tales in the audio field which are not subject to the attack of reason, but only give way to time. For example, there is the old saying, almost forgotten by now: "Triodes are always sweeter-sounding than pentodes." Another oft-repeated maxim states that bass reproduction from a small speaker enclosure is inevitably inferior to that from a large one. In my opinion, the support for this principle derives merely from its own repetition.

Low-Cost Hi-Fi with the SOUND ECONOMY



THE SOUND THAT STANDS ALONE

Now, with W/B Stentorians, you can enjoy high-quality high fidelity at unbelievably low.

low cost!
Manufactured in England by world-renowned Whiteley Electrical Radio Company
originators of the first commercial permanent magnet loudspeakers in 1927—

manent magnet loudspeakers in 1927—Stentorians provide a beauty and realism that has wen the unqualified praise of nearly every leading audio critic and user, both here and abroad.

But hearing is believing! Hear the W/B Stentorians at your very first opportunity and discover for yourself why these distinguished units are the leading low-cost speakers in the world today.

STENTORIAN EXTENDED RANGE SPEAKERS 15" STENTORIAN WOOFER Model HF 1514 Response, 25 — 4,000 cps.; bass re-	SPECIAL AUDIOPHILE NET
sonance, 35 cps.; power rating, 25 watts; 10 lb. Alcomax Magnet System List \$149.50	\$89.50
12" STENTORIAN EXTENDED RANGE LOUDSPEAKER Model HF 1214 Response, 25 — 14,000 cps.; bass resonance, 39 cps.; power rating, 15 watts; 5½ lb. Alcomax Magnet System List \$87.50	\$52.50
Model HF 810 (8") Response, 50 — 12,000 cps.; bass resonance, 65 cps List \$18.25 Model HF 610 (6")	\$10.95
Response, 60 — 12,000 cps.; bass re- sonance, 70 cps List \$14.95 UNIVERSAL IMPEDANCE LOUOSPEAKERS	\$ 8.95
WITH 4, 8 & 16 OHM VOICE COILS Model HF 1012-U (10") Response, 30 — 14,000 cps.; bass resonance, 35 cps.; power rating, 10 watts; 12,000 gauss; 2 lb. Alcomax Magnet System	\$18.95
ance, 35 cps.; power rating, 15 watts; 16,000 gauss; 3½ lb. Alcomax Magnet SystemList \$61.95	\$36.50
Model 812-U (8") Response, 50 — 12,000 cps.; bass resonance, 65 cps.; power rating, 10 watts; 12,000 gauss; 2 lb. Alcomax Magnet System	
STENTORIAN TWEETERS Pressure Tweeter Model T-10	
Response, 2000-16,000 cps.; power rating, 5 watts; 2½ lb. Alcomax Magnet System List \$35.00	\$20.95
Response, 3000-17,000 cps.; power rating, 15 watts; 9,000 gauss; 8 oz. Alcomax Magnet SystemList \$25.00	\$14.95

For complete literature on these and many other famous Stentorian loudspeakers and audio occessories, see your dealer or write:

Barker Sales Company

339 Broad Avenue, Ridgefield, N. J. U.S.A. Exclusive Sales Agents for the U.S.A. and South America Charter Member: Inst. of High Fidelity Mfrs., Inc.

*T/M Whiteley Electrical Radio Company



TWEETERS FOR HIGH FIDELITY SOUND REPRODUCER

HORN TYPE





H-1 (OTL)

2H-1

CORN TYPE





HJ-220

2H-2

MANUFACTURER FUKUYO SOUND

25-2, Horifune, Kita-ku, Tokyo Cable: CORALFUKUYO



Circle 78B

BOOK REVIEW

Sound in the Theatre, by Harold Burris-Meyer and Vincent Mallory. Radio Magazines, Inc., \$10.00.

This book contains fascinating things for anyone who enjoys the theatre and likes to know what goes on behind the scenes, but it is specifically addressed to the professional backstage people who are responsible for making theatrical makebelieve believable. It tells how to use modern electroacoustic equipment not merely to reinforce or magnify sound (a use so commonplace as to be taken for granted) but to control sound so as to make stage illusions convincing and to enhance and extend them. Sound can be controlled as artfully and artistically as stage scenery and lighting, but it rarely is, be-cause of ignorance of the available tech-nical resources and lack of imagination. The writers have demonstrated their practical knowledge and bold imagination in many theatrical productions over the last thirty years. The book is based on their experience.

Their approach is not academic or theoretical. Even the background information they present on the characteristics of sound and hearing is not the standard textbook material, although the familiar graphs of the Fletcher-Munson curves and optimum reverberation times are included (along with many others not so familiar).

The introductory chapters are followed by a discussion of the sound sources, con-ventional and unconventional, encountered in the theatre, and how they should be picked up.

The chapter on control techniques describes procedures the authors have fol-lowed in thirty-two actual production problems ranging from making speech un-derstandable in a 3500-seat house to making fantasy believable in such plays as "The Tempest," "A Midsummer Night's Dream," and "Lazarus Laughed." Chapters on systems, equipment, organization and planning, installation, operation and maintenance make up the remainder of the book.

It is in these last-named chapters that the user will get his money's worth. They constitute a practical handbook of sound constitute a practical nanthbook of sound control in the theatre. Hardware is described in detail, even to the manufacturer's catalog number for the recommended push-button switches in the input and output lines, for example. Sample set-up schedules and operating sheets are reproduced. Hard truths about such things as budget (sound should get as large a share as lighting), asignment of adequate authority to the sound director, and time for rehearsals ("sound needs more re-hearsal than any other technical element of the show") are not omitted.

"Controlling sound electronically looks easy. It isn't," the authors say, and anyone who reads their last fifty pages will find this easy to believe.

The book is handsome in format, with

many clear charts and pictures.

-William J. Temple

Rates: 10° per word per insertion for noncommercial advertisements; 25° per word for commercial adver-tisements. Rates are not, and no discounts will allowed. Copy must be accompanied by restitions in full, and must reach the New York office by the first of the meeth preceding the date of issue.

TRADE UP TO STEREO: Largest selection of new, used Hi-Fi components. Professional service facilities available. Write Audio Exchange, Dept. AE, for trading information, 153-21 Hilliadie Ave., Jamaica 32, N. Y. Branches in Brooklyn, White Plains, Manhasset.

HIGH FIDELITY SPEAKERS REPAIRED
Amprite Speaker Service
70 Vesey St., New York 7, N. Y. BA 7-2580

ENJOY PLEASANT SURPRISES? Then write us before you purchase any hi-fi. You'll be glad you did. Unusual savings. Key Electronics. 120 Liberty St., New York 6, N. Y. EVergreen 4-6071.

WRITE for confidential money-saving prices on your Hi-Fidelity amplifiers, tuners, speak-ers, tape recorders, Individual quotations only; no catalogs, Classified Hi-Fi Exchange, AR, 2375 E. 65 St., Brooklyn 34, N. Y.

INDUCTORS for crossover networks. 118 types in stock. Send for brochure. C & M Coils, 3016 Holmes Ave., N.W., Huntsville. Aln.

UNUSUAL VALUES. Hi-Fi components, tapes and tape recorders. Send for package quotations. Stereo Center, 18 W. 37th St., N, Y. C.

RENT STEREO TAPES—over 800 different—all major labels—free catalog. Stereo-Parti.
1608-II Centinela Ave., Inglewood 3, Cali-

SALE: 78 rpm recordings, 1900-1950, Free lists. Collections bought. P. O. Box 155 (AU), Verona, N. J.

TWO GROMMES 260-A 60-watt amplifiers—new—\$85, each. Write for list of other hi-fibargains—shipped postaid. Box 847. Sierra Vista. Arizona.

HI-FI COMPONENTS, tape recorders. Special quotes Dynakits, Bell equipment. Bayla Co., 1470-0 Elmer Rd., Wantagh. N. Y.

SELL: AR-1, mahogany, \$115; University C15W woofer, \$50; University SA-HF midrange driver, Cobraftex horn. \$20; Stephens 214 tweeter, \$20: crossovers. L-pads, \$10. All perfect. S. R. Slovenko, 63-204 Alderton, Rego Park 74, N. Y.

SELL: Presto 8D-G disc recording lathe, excellent condition, Fairchild disc lathe with cutter. Presto 92-R amplifier. Tom Jones Recordings, 519 Fourth St., N.W., Rochester,

SELL: Leak Varislope III Preamp, TL/50-watt amplifier. Like new. Best offer. BUY: Used Kil.H 4 speaker system. Frankel. 309 W. 57th St., New York 19, N. Y.

FOR SALE: 15" Jensen Tri-axial speaker in superb mahogany enclosure, stiffly braced with tuned nort. A real huy at \$60. Raskin, 316 West 79th St. N. Y. C. SU 7-0145.

NEW: Dyna preamp; DSC-1 stereo adapter. LIKE NEW: Dyna preamp, Heath W5M amplifier, each meticulously wired; National AM-FM stereo tuner; Gonset auro FM tuner. Reasonable. M. Kramer. 141-05 Pershing Crescent. Jamaica S5, N. Y.

WANTED: Diameter equalizer for micro-groove disc cutting, Draeger Recording, 1910½ Taylor Avenue, Racine, Wisconsin.

SELL: Factory tested Heath SP-2 stereo preamp, \$60; XO-1 crossover, \$20; 10-watt amplifier, \$20, \$85 takes all, Shipped express collect, Irvin Block, 4002 Herndon St., Corpus Christi, Texas.

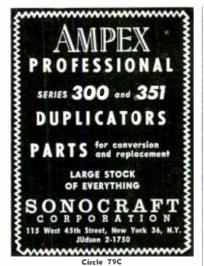
EMPLOYMENT

MICROPHONE ENGINEER

Must be familiar with microphone manufacturing and design. Excellent oppor-tunity with well-rated Midwest concern for a qualified engineer. Our employees know of this ad. Write Box CA-1, AUDIO, P. O. Box 629, Mineola, N. Y.

COPYWRITER - MUSICIAN -HI-FI ADDICT

Midwestern (small town) AAAA agency has opening for assistant account executive-copywriter. A combination of musical training and component hi-fi experience practically assures you the job. Agency training or experience not necessary. Send resumes to Box CA-2. AUDIO, P. O. Box 629, Mineola, N. Y. Interviews will be





Circle 79D



Get more FM stations with the world's most powerful FM Yagi Antenna systems. Send 25# for booklet "Theme And Verle-tions" containing FM Station Directory.

APPARATUS DEVELOPMENT CO. Wethersfield 9. Connecticut

CANADA High Fidelity Equipment

Complete Lines • Complete Service Hi-Fi Records — Components and Accessories

LECTRO-VOICE SOUND SYSTEMS
126 DUNDAS ST. WEST. TORONTO, CANADA

Circle 79F



Industry Notes ...

Glaser-Steers Corp. has just appointed John Pacconi, Jr. as customer service manager to be in charge of the company's authorized national service agency network and to handle customer correspondwork and to namue customer correspondence regarding service information. Mr. Pacconi was formerly with Lafayette Radio in a similar capacity . . . Abraham B. Cohen, president of Advanced Acoustics Corporation, has just appointed Edward V. Reiss as plant manager of its new facilities at Nutley, N. J. Mr. Reiss' previous connections in the industry include Langevin Company and University Loud-speakers, Inc. The corporation, which has recently been acquired by **Electronic Re**search Associates, Inc., Cedar Grove, N. J., will manufacture and market newly designed high fidelity industrial sound equipment, ultrasonic and military transducers. and related devices.

United Stereo Tapes, a division of Ampex Audio, Inc., opened its first companyowned branch in Montclair, N. J. on October 5. Mounting demand for 4-track stereo tapes throughout the East made the move necessary. John Beaumont, formerly with Vanguard Records, is general manager of the new branch. United Stereo Tapes has just signed an exclusive contract with London Records, Inc., bringing the number of recording companies for the number of recording companies for which they produce and/or distribute fourtrack tapes to twenty three. Among the early London tape releases will be eleven complete operas, and within a month some 35 classical tapes will be available from this label.

Ronald L. McFarlan, consultant to the DATAmatic Corp. and Raytheon Manufacturing Co., has been elected president of the Institute of Eadio Engineers for 1960. The world's largest engineering society, the IRE now has some 76,000 members

CORRECTION

The price of the ALTEC 412B Biflex speaker advertised in the November issue was incorrectly listed as \$51.00. Correct price is \$54.00.

Circle 79H

BEST IN HI-FI VALUES!

DELAY SERVICE All orders rushed to you in factory-sealed cartons. Write for free catalog.

audien

25-A Oxford Road Massapequa, New York

Circle 79K

stereo tapes

- · over 800 different albums
- · all major labels
- · no deposits on tapes rented
- · postpaid to and from your home

Free catalog



1608-C CENTINELA AVE., INGLEWDOD, CALIF

Circle 79L



THE WORLD'S GREATEST ARTISTS ARE NOW ON 4-TRACK 71/2 IPS STEREO TAPE

THE WORLD'S GREATEST ARTISTS ARE

NOW ON 4-TRACK 71/2 IPS STEREO TAPE

SIR ADRIAN BOULT - DAVID ROSE - LEOPOLO STOWNOWSKI
BILLY VAUGHN - CAESAR GIOVARMI - VIENNA STATE OPERA

ORCH - MARIN - CAESAR GIOVARMI - VIENNA STATE OPERA

ORCH - MARIN - COSTI - SATE - LOSH WHITE - BILLY MAY

JOE WILLIAMS - THE MASTERSOUNDS - SHEP FIELDS

BUDDY BREGMAN - AFIE BRASAMIAN - JIMMY GUIFFRE

CHICO HAMILTON - ELLA FITZEERALD - THE DURES OF

EDUAND STREUSS - COSTI MATTHEWS - ANTHUR LYMAN

JOE WILLIAMS - THE MASTERSOUNDS - SHEP FIELDS

CHOLO HAMILTON - ELLA FITZEERALD - THE DURES OF

EDUAND STREUSS - COSTI MATTHEWS - ANTHUR LYMAN

JOE WILLIAMS - THE MASTERSOUNDS - SHEP FIELDS

DINIELAMD - PAUL PRACM - WINNEAPOLIS SYMPHOMY ORCH.

EDUAND STREUSS - CHON BATTHEWS - ANTHUR LYMAN

VIENNE - CHON BATTHEWS - ANTHUR LYMAN

GEORGE CHELEE - RALPH FONT - LOUIS ARMSTRONG

ERNIE ELEKSES - LOON GERRY - MAGTIN BORDER

DAVID ASROCI - COMMIE FRANCIS - ANDRE PREVIN

MARREN BATTEN - CONNIE FRANCIS - ANDRE PREVIN

DICK LEBEST - LIONEL HAMPTON - LAWRISCE WELK

BOBBY SEREMOD - MINE SIMPSON - LAWRISCE WELK

B

UNITED STEREO TAPES 4

Circle 79A



HOW TO LOOK AT A SPEAKER BY

Like this connoisseur, judge a speaker by its sound, not by its looks. With Wigo, you get sound performance...because Wigo puts the quality and value on the inside where you may not see it, but you sure can hear it! For literature, write...



PRODUCTS OF DISTINCTION 202-4 East 19th St., N. Y.3, N. Y.

Circle 79B

Jafayette Superior Quality Hi-Fi Kits

OUTSTANDING DESIGN - INCOMPARABLE PERFORMANCE



• 50 WATTS MONAURALLY - 25 WATTS EACH STEREO CHANNEL RESPONSE 17-21,000 CP5 ±1 DB (at normal listening level) • UNIQUE "BLEND" CONTROL PREMIUM EL86 OUTPUT TUBES . SEPA-TE BASS AND TREBLE CONTROLS
CLUTCH-OPERATED VOLUME CONTROL • 3rd CHANNEL OUT

KT-250 50 WATT INTE-GRATED STEREO AMPLIFIER

completely new stereo high fidelity amplifler

LA-250 Stereo Amplifler, wired... Net 89.50

KT-500 LT-50 IN KIT FORM COMPLETELY WIRED 74.50 124.50 Multiplex Output for New Stereo FM

• 11 Tubes (including 4 dual-purpose) + Tuning Eye + Selenium restifier Provide 17 Tube Performance • Pre-aligned IF's Dual Cathode Tuned Cascode FM Follower Output

KT-500 FM-AM STEREO TUNER KIT

More than a year of research, planning and en-More than a year of research, planning and en-gineering went into the making of the Lafayette Stereo Tuner. FM specifications include grounded-grid triode low noise front end with triode mixer, double-tuned dual limiters with Foster-Seeley dis-criminator, less than 1% harmonic distortion, full 200 kc bandwidth and sensitivity of 2 microvolts for 30 db quieting with full limiting at one mi-crovolt.

KT-600 PROFESSIONAL STEREO CONTROL CENTER

Solves Every Stereo/Mongural Control Problem!

Provides such unusual features as a Bridge Con-tral, for variable cross-channel signal feed for elimination of "ping-pong" (exaggerated separa-Net 79.50

KT-600 LA-600 IN KIT FORM COMPLETELY WIRED 79.50 134.50 A REVOLUTIONARY DEVELOPMENT IN STEREO HIGH FIDELITY.

UNIQUE STEREO & MONAURAL CONTROL . AMAZING NEW BRIDGE CIR-FEATURES CUITRY FOR VARIABLE 3d CHANNEL OUTPUT & CROSS-CHANNEL FEED PRECISE "NULL" BALANCING SYSTEM . RESPONSE 5-40,000 CPS ± 1 DB

lafayette Radio

P.O. BOX 222 JAMAICA 31, N. Y.

DEPT. AA-6

☐ Send FREE LAFAYETTE Catalog 600 — 308 pages CUT OUT AND PASTE ON

POSTCARD City..... Zone... State.....



ADVERTISING INDEX

•			
	111		
Acro Products Company	10 78		
Altec Lansing Corporation 15.	79		
American Electronics, Inc., American			
Concertone Division	71 53		
Apparatus Development Corporation	79		
Audio Bookshelf	76		
Audio Devices, Inc.	5		
Audio Fidelity Records	51		
Audion	79		
Barker Sales Company	77		
Beam-Echo International, Ltd.	63		
Bell Telephone Laboratories	18		
Bogen-Presto	58 54		
Bozak, R. T., Sales Co.	2		
British Industries Corporation	3		
Classified	78		
Dynaco, Inc.	69		
	13		
Electrodyne Corporation	74		
Electronic Application Inc	62		
Electronic Organ Arts Inc.	74		
Electro-Voice, Inc	75 43		
Electro-Voice Sound Systems, Inc.	79		
Federation Nationale des Industries			
Electroniques	47		
Fisher Radio Corp	39		
Fukuyo Sound Co. Ltd. (Coral)	78		
Gotham Audio Sales Co., Inc			
Heath Company	7-9		
International Electronics Corp. (Mullard)	67		
Jensen Manufacturing Company	31		
	79		
Key Electronics	79		
KLH Research & Development Corporation Koss, Inc.	59 72		
Lansing, James B., Sound, Inc Cov.			
Neat Onko Denki Co., Ltd	60		
ORR Industries, Inc.	75		
Pickering & Company	17		
Pilot Radio Corporation	29		
Professional Directory	79		
Radio Corporation of America Cov.			
Radio Shack Corporation	68		
Robins Industries Corp.	74		
Sansui	70		
Schober Organ Corp.			
Scott, H. H., Inc.	65		
Sherwood Electronics Laboratories	73		
	79		
Stereo-Parti	79		
Superscope, Inc.	35		
Tandberg of America, Inc.	57 72		
Uher 36.	37		
United Audio	79 79		
United Steres Tapes University Loudspeakers, Inc.	49		
Weathers Industries			
Weiss, Warren 36,			

ACOUSTIC RESEARCH ANNOUNCES A NEW AR SPEAKER SYSTEM.



he AR-2a consists of an AR-2 (ten-inch acoustic suspension woofer with a newly improved cone, and two five-inch cone tweeters) in combination with our 13%-inch dome-type super-tweeter (the same one used in the AR-3).

The AR-2 has earned a unique reputation in both home and professional use. The 1%-inch super-tweeter that converts the AR-2 to an AR-2a is our most nearly perfect driver—its performance, in the high treble range, conforms more closely to the ideal* than any of our other speaker drivers in their frequency ranges.

AR-2a prices range from \$109 to \$128, depending on cabinet finish. Except for the pine model, cabinets are finished on all four sides. Further information is available on request.



*On-axis response from 7,500 cps to 20,000 cps is ± 1½ db; maintenance of excellent (although somewhat attenuated) response off-axis, both horizontally and vertically, is inherent in the use of the very small, stiff diaphragm as a direct-radiator.

We invite you to hear this and other models of AR speakers at the AR Music Room, our permanent display on the west balcony of New York's Grand Central Terminal.

ACOUSTIC RESEARCH, INC. 24 Thorndike St. Cambridge 41, Mass.

