


SEPTEMBER, 1960 50¢

... the original magazine about high fidelity !



## You capture the shading with RCA-7025 ..

. the low-noise high-mu twin triode for supersensitive preamplification



Shifting overtones give the piano its vibrant ring. Lower register tones, as the first oscillogram indicates, may generate 10 or more perceptible overtones that continually change in relative intensity. In higher registers, as the second oscillogram shows, the struck tone dominates at first, but fades quickly leaving the first octave predominant. The subtlest shadings emerge with utmost clarity when you design your preamp circuits around the RCA-7025.

C above C, 523.25

Developed especially for high-gain resistancecoupled preamplifier stages in top-quality audio systems, this 9-pin miniature twin triode performs with almost imperceptible hum and noise. Hum is minimized by use of a double helical hairpin-type heater in each triode unit. Minimum noise and microphonics are assured by use of an exceptionally sturdy cage structure with short, stiff leads, oversized side rods and newly designed micas.

**Result:** average noise and hum voltage for each unit is only 1.8 microvolts rms. And—this versatile performer operates from either a 6.3- or 12.6-volt heater supply for extra design flexibility.

Characteristics, Class A <sub>1</sub>	Amplit	fier (Ead	h Unit):
Plate Voltage	100	250	volts
Grid Voltage	-1	-2	volts
Amplification Factor	100	100	
Plate Resistance (approx.)	80000	62500	ohms
Transconductance	1250	1600	μmhos
Plate Current	0.5	1.2	ma



Discover a new world of preamp performance with the RCA-7025. For full information on RCA's comprehensive line of audio tubes, check with your RCA Field Representative, or write to *RCA Electron Tube Division*, Commercial Engineering, Section I-91-DE, Harrison, N. J.



The Most Trusted Name in Electronics RADIO CORPORATION OF AMERICA



SEPTEMBER, 1960 VOL. 44, No. 9

Successor to RADIO, Est. 1917.



C. G. McProud, Editor and Publisher Henry A. Schober, Business Manager David Saslaw, Managing Editor Janet M. Durgin, Production Manager Edgar E. Newman, Circulation Director



West Coast Representative-James C. Galloway 6535 Wilshire Boulevard, Los Angeles 48, Calif.

Sanford L. Cahn, Advertising Director

#### CONTENTS


Audioclinic—Joseph Giovanelli	4
Audioman No. 12-Richard J. Henry	6
Letters	6
Light Listening-Chester Santon	8
Audio ETC-Edward Tatnall Canby	10
Editor's Review	16
Electronic Crossover Design-Norman H. Crowhurst	19
The Musical Scale as an Engineering Tool-D. E. Johnson	23
Graphical Solution to the Tracking Problem-W. B. Bernard	24
I Married a Hi-Fi Addict—Alice Brooks	
"Circuit Sentry" Protects Tubes in P. A. Amplifier-J. Levitsky	28
Tape Guide-Checking Frequency Response, Equalization and	
Azimuth—Herman Burstein	
Buyer's Guide Additions	40
Equipment Profile—EICO HF-S9 100-watt stereo power amplifier; Connoisseur Fixed 2-Speed transcription turntable; Homewood	
Industries' speaker cabinet kit	42
Record Revue—Edward Tatnall Canby	
Jazz and All That-Charles A. Robertson	52
New York High Fidelity Show Exhibitors	57
New Products	62
About Music-Harold Lawrence	
New Literature	
Industry Notes and People	
Advertising Index	80

COVER PHOTO-The "Second Hearth of the Home" is the description of the stereophonic high fidelity music system in this model room which was featured in the August issue of *Living for Young Homemakers*. To the right of the fireplace are a Fisher stereo receiver and a Rek-O-Kut turntable and tone arm, and Audax loudspeakers are located on the lower shelves of the two bookcases.

AUDIO (tille registered U.S. Pat. OR.) is published monthly by Radio Magazines, Inc., Henry A. Schober, President; C. G. McPreud, Secretary Executive and Editorial Offices, 204 Front St., Mineola, N. Y. Subscription rates — U. S. Possessions, Canada, and Mexico, \$4.00 for one year, \$7.00 for two years, all other contriles, \$5.00 per year. Single copies 50¢. Printed in U.S.A. at 10 McGovern Ave, Lancaster, Pa. All rights reserved. Entire contents copyrighted 1960 by Radio Magazines, Inc. Second Class postage paid at Lancaster, Pa.

RADIO MAGAZINES, INC., P. O. Box 629, MINEOLA, N. Y. Postmaster: Send Form 3579 to AUDIO, P. O. Box 629, Mineola, N. Y.

AUDIO • SEPTEMBER, 1960



only for those who want the ultimate

## SHERWOOD-S-3000 Ⅲ

#### FM/MX STEREO TUNER

The FM tuner that has everything . . . 0.95µv sensitivity, Interchannel Hush noise muting system, "Acro-Beam" tuning eye, cascode balanced input, automatic frequency control, "local-distant" switch . . . now brings you the only

#### FM TUNER with "CORRECTIVE" INVERSE FEEDBACK

Every high fidelity amplifier today incorporates "corrective" inverse feedback for lower distortion and improved response. Now, Sherwood brings the same performance benefits to the S-3000 III FM Tuner; these include reduction of distortion due to overmodulation by the FM station and better quality longdistance reception.

#### READY FOR FM STEREO

Stereo via FM multiplex broadcasting is just around the corner. The S-3000 III contains chassis space and all control facilities to plug in a stereo multiplex adapter. Other features include flywheel tuning, plus 7" expanded slide rule tuning scale, cathode-follower output, and front panel output level control. Sherwood Electronic Laboratories, Inc., 4300 N. California Ave., Chicago 18, III.

(\*) Other fine Sherwood Tuners: S-2000 II AM-FM Tuner \$145.50 S-2200 AM-FM MX Stereo Tuner \$179.50

FOR COMPLETE TECHNICAL DETAILS WRITE DEPT. A-9.

1



#### an Entirely New Kind of Record Playing Unit

# AN AUTOMATIC TURNTABLE GARRARD'S LABORATORY SERIES TYPE A

Now, at last, you can enjoy all the advantages of a true, dynamically-balanced tone-arm (with a built-in calibrated pressure gauge), a full-size, heavy-weight, professional turntable, a laboratory balanced precision motor...plus the much-wanted convenience of the world's finest automatic record-player... all in one superb instrument!  $\triangle$  No one but the Garrard Laboratories, with their unmatched facilities, could have accomplished it. With 40 years of manufacturing experience, and the highest engineering and precision standards in the Industry, Garrard set out to develop an all-in-one unit that would satisfy every critical requirement, even surpassing the professional turntable standards established by the NARTB.

THE ONLY DYNAMICALLY-BALANCED TONE ARM ON AN AUTOMATIC UNIT Now, for the first time, a tone arm which meets the very latest engineering standards established by the Industry-has been incorporated into an integrated record-playing unit. This highly advanced tone arm is put in perfect dynamic balance by moving an adjustable counterweight. At this point, it is in "gyroscopic" balance, with zero pressure. To set the tracking pressure designated for any cartridge, a pointer is moved along a calibrated scale at the side of the arm, which is graduated in grams. This built-in stylus pressure gauge now shows the precise tracking force. The accuracy of this setting is even greater than that which could be measured by any separate stylus pressure gauge. The arm will now track correctly even if the player is intentionally tilted, or if the record is warped or not perfectly concentric.



And incidentally, regardless of the number of records on the turntable, the angle at which the stylus meets the record is negligible, due to the unique geometry of this arm.  $\triangle$  Since all of these engineering refinements guarantee that there is no unequal pressure on the sides of the stereo record grooves... distortion, channel imbalance, record and stylus wear are eliminated, resulting in perfect stereo reproduction. But "perfect performance" also requires minimum friction, and this is assured by the two precision needle pivots on which the arm is set. This arm is precision-mounted for you, thus affording all the advantages of the separate arm, yet none of its

inherent disadvantages. The danger of the tracking error which often occurs in the mounting of separate tone arms, is eliminated completely because there is no possibility of even the slightest mislocation of the arm.

FULL-SIZED, HEAVILY WEIGHTED, BALANCED, POLISHED, CAST TURNTABLE The weight of six pounds has been determined as the optimum for perfect balance, torque and flywheel action in this unit. This combination insures silent, on-speed running. The Garrard engineers have conceived of this new turntable as a "sandwich". It is actually two turntables balanced together...a drive table inside, and a heavy, cast turntable outside. The two turntables are separated by a resilient foam barrier, which effectively damps out

any possibility of noise or vibration. Furthermore, being of non-ferrous metal, the cast tables offer no attraction to sensitive magnetic pickups.

**NEW "LABORATORY SERIES" MOTOR** The Type A is built around a newly-developed Garrard four-pole shaded motor, which was designed especially for it. This laboratory motor is the perfect match for the new turntable system, and provides quiet accuracy, regardless of load or voltage changes. Constancy of speed is such that this motor will bear the closest scrutiny by sensitive measuring instruments. The armature is micro-balanced on exclusive Garrard equipment, and free of vibration. The total result is true musical pitch and clear sustained musical passages, without the irritation of wow or flutter. The "Laboratory Series" motor is completely shielded, top and bottom, with specially-designed and accurately oriented

plates, insuring the absence of hum, even with the most sensitive magnetic pickups. To minimize even the slightest vibrations, the entire motor assembly is isolated from the unit by shock mounts of a special formula and design.



#### THE GREAT PLUS FEATURE OF AUTOMATIC PLAY-WITH-

**OUT COMPROMISE!** The convenience and desirability of being able to play records automatically, and to have the unit shut itself off, have long been recognized and accepted. Certainly, even the most critical user would want these features, but only if they could be incorporated without compromising the quality, performance or inducing record wear. This has now been accomplished in the Type A, by adding Garrard's exclusive pusher platform changing mechanism, with its smooth, one-piece center spindle, to the arm, turntable and motor described above. This unique combination of features means that for the first time ever, of there is a record playing unit which answers every requirement of both performance



and convenience. It accomplishes this to such a degree that it is certain to appeal to every person, regardless of whether he already owns equipment, or is planning to buy a new system. The fact is that the Type A obsoletes all previous equipment. It protects records better. It has performance and features superior to separate turntables and arms. It also incorporates professional characteristics not found in any record changers.

The concept of this great new Garrard record-playing unit was extravagant, but the price... \$69.50 is surprisingly modest - made possible only because of Garrard's extensive facilities, highly developed production methods and critical quality control procedures.  $\triangle$  If there ever was a single record-playing device which answered every requirement of every music system-we believe this is it. △ And with the Type A, once and for all let us lay the ghost that simply because a record player makes available certain automatic conveniences (which you may or may not use at your option)-that this in any way implies that the unit cannot be actually superior to a separate turntable and arm.  $\triangle$  For in this bold new unit you will find the realization of everything you have wanted in a record player. Examine it thoroughly, and you'll want to install the Garrard Laboratory Series Type A in your own music system—now. △ Your dealer has-or soon will receive-the LABORATORY SERIES TYPE A GARRARD. Let your own eyes and your own searching examination, prove beyond doubt that this is indeed the record player for you. Or, if you prefer, write today for illustrated, descriptive booklet.



Garrard Division of British Industries Corporation, Port Washington, New York.


Canadian inquiries to Chas. W. Pointon, Ltd., 66 Racine Road, Rexdale, Ontario. Territories other than U.S.A. and Canada to Garrard Engineering & Mfg. Co., Ltd., Swindon, Witts., England

Silky Tone from Orient



SPECIFICATIONS
Operating Principle/
Stylus Diamter/
.7mil or .5mil
Frequency Response/ 30-18000 cps
Stylus Pressure/
3-5 grams Output Signal/
5mV 1000 cps 5 cm/sec Stereo Separation/
30dB 1000 cps
Compliance/ $4 \times 10^{-6}$ cm/dyne
Stereo Blance/
±1 dB 1000 cps D.C. Resistance/
<b>P</b> <sub>1.2</sub> kΩ
Road Resistance/ 50 kn

NEAT ONKYO DENKI CO., LTD. No. 4, 1-chome, Kanda Hatagocho, Chiyoda-ku, Tokyo, Japan



#### **JOSEPH GIOVANELLI\***

#### The Electronic Crossover

Q. Please discuss the benefits of channeling a single-system source (monophonie) through separate bass and treble amplifiers to separate treble and bass speaker systems.

A. The benefits of funneling a singlechannel monophonic sound source through separate bass and treble amplifiers are matters of subjective opinion. Some authorities advocate this practice in order to make monophonic sources appear to be stereo sources, with all the low sounds coming from the bass speaker and all of the high sounds coming from the treble speaker. Of course, the sound thus achieved is very different from the sound derived through the use of two-channel sources.

Enthusiastic advocates of this two-channel, electronic crossover system (as it is called) believe this method can eliminate intermodulation distortion to a very considerable extent. After all, this intermodulation distortion results when high tones are modulated by low ones. Since the highs and lows are completely separated, distortion is at once minimized over that produced by conventional single-channel methods. It is possible to eliminate the more conventional crossover networks found in the two-way speaker system, thereby eliminating distortion from this source. This distortion results because of the resonant circuits used in the more complex low- and high-pass filters.

high-pass filters. Proponents of the electronic crossover system also believe that this system can be balanced to suit the acoustical environment of the listening room better than can be done with ordinary systems.

be done with ordinary systems. Opponents claim that the results are not really that good, especially when you take into account the increase cost of such an arrangement. The CCIF method for measuring IM distortion shows that distortion is still present at both low and high frequencies, so nothing is gained when these blocks of sound are separated. Their contention is that the separation does not lead to as true a blending of sound as occurs when a single amplifier is used. They state, also, that the fewer the tubes and other circuit elements in a system, the less will be the over-all alteration of the sound.

You take your choice.

The following three questions came from the same source:

#### A Shorted Power Transformer

Q. What effect would a one- or two-turn short circuit in the high-voltage secondary have on a power transformer and could this condition be detected?

\* 3420 Newkirk Ave., Brooklyn 3, N.Y.

A. A one or two-turn short in the highvoltage secondary winding of a power transformer would not alter its characteristics very much, but the short would place a load on the transformer which would create a hot spot at the shorted turns. The degree to which the effect will be noticed depends upon the efficiency of the transformer and upon the location of the short with respect to the primary. It can be expected that the transformer would gradually destroy itself because of overheating. More and more turns will short. Finally there would be an additional short which would be sufficiently serious to cause the transformer to smoke and become inoperative. Before this point is reached, however, one of the turns might open, immediately ending the life of the unit. The only way that such a condition could be detected is if it were noticed that

The only way that such a condition could be detected is if it were noticed that the transformer was running abnormally warm or hot. Of course, this overheated condition is also symptomatic of leaky filter capacitors, trouble in the filament circuit and/or anything else which places an abnormally high load on the power transformer. I would suspect this type of trouble sooner than I would suspect the possibility of the shorted turns which was under discussion here.

#### Plate Resistance and

**Transformer** Impedance

Q. How can it be determined that the primary impedance of the output transformer is matched to the plate resistance of the output tubes working push-pull?

A. It is not really possible to determine when an output transformer is matched to the plate of the output stage to which it is connected. This is true because we do not match impedances in output stages. Pentodes have too high a plate resistance to wind a transformer with enough turns to match impedances properly. Further, we do not wish to match impedances correctly despite the fact that such a match would give us maximum power transfer. But unfortunately, this condition also gives us maximum distortion transfer. Tube manufacturers determine empirically and mathematically just what the proper relationship is between the tubes' plate impedances and the actually impedance of the transformer with which the tubes are associated. The whole picture is further complicated when negative feedback is applied. This has the effect of lowering the impedance of the output stage as a whole

piled. This has the effect of lowering the impedance of the output stage as a whole. Perhaps what you would really need to know is the impedance of a particular transformer, and whether this transformer can be used with a particular set of output (Continued on page 60)

4

1. . . . . . . . .



Shortest Condepeaber report on record

from



(Edward Tatnall Canby)

"I planned to talk about the AR-3 and I haven't left myself room. Everybody's had his say about that Acoustic Research speaker but me...

"I'll only state then, that I have been using the two AR-3 units since last June for most of my listening and intend to continue using them indefinitely. That's for the record and it's enough."

AR-3's (and other models of AR speakers) are on demonstration at the AR Music Room, on the west balcony of Grand Central Terminal in New York City. No sales are made or initiated at the Music Room, but AR speakers are played continuously in stereo, from 10:30 to 7:00 on weekdays, 11:30 to 5:30 on Saturday.

ACOUSTIC RESEARCH, INC., 24 Thorndike Street, Cambridge 41, Massachusetts

## AUDIOMAN NO. 12 LETTERS


### Richard J. Henry, 26, single, draftsman and Chicago resident, latest to join ranks of Audiomen of the Month.

**P**ULFILLING the tradition of Audiomen, Richard J. Henry is constantly being called upon to help his friends and neighbors in planning their own hi-fi sys-tems. And he is well equipped to help others because of the experience he has had in de-signing and building his own system over the past seven years, during which time he has been both music lover and audio hobby-ist. He has a record collection of more than ist. He has a record collection of more than 250 LP's and some 50 stereo discs, and more than 50 stereo tapes. He has facilities for playback of both tape and disc in stereo, and so far records only monophonically, but looks forward to the time when there will be something on the air to record on stereo so he can increase his stereo tape collection.

For equipment—at the last writing, and anything can change in an Audioman's equipment line-up in a week, even-Mr. Henry was using two Dynakits for his power amplifiers, and two Dynakit pre-amplifier-control units, a Metzner Starlight turntable with a Rek-O-Kut arm, a Knight-kit FM tuner, and a Viking stereo tape deck. Additional heads for the Rek-O-Kut arm particular to interchange cartridges arm permit him to interchange cartridges

arm permit him to interchange cartridges between stereo and monophonic reproduc-tion—a Fairchild 225 serving for the mono application and a Shure M3D for stereo. His loudspeakers are a University Master in the left channel and a Stephens FR-80 in the right, the latter being enclosed in cabinet of the Argos type. The "special" inputs to the Dynakit pre-amps have been wired to tape equalization for stereo reproduction, but a Viking rec-ord/playback amplifier is used for both op-erations on mono. The tape deck and the recording preamp are mounted on a hinged panel in the bookcase at one side of the fireplace. The preamps and FM tuner are mounted over this panel on shelves. Mr. Henry's ingenuity came to his rescue in the design of the shelves, for they do not exdesign of the shelves, for they do not ex-tend all the way to the rear of the bookcase —thus providing considerable ventilation to the units. The hinged door which mounts the tape recorder is covered with grille cloth which obscures the two openings in the wooden panel that provide for circulation

of air. The phono turntable is spring mounted in a base resting on top of the mantle. The major heat source—the two Dynakit power amplifiers—are mounted on a shelf in the basement, as shown below. This is always



desirable if the home will permit it, but rarely possible when one lives in a multistoried apartment building.

To make his speaker system cabinets, Mr. Henry obtained plans from University for the "Master" System, and the second unit is built along the lines of the Argos "Californian" enclosure. Time for these constructional projects was borrowed from his hobby activities of skin and SCUBA diving, but he still finds time to hear a live concert of the Chicago Symphony Orchestra several times a year.

#### And so go the Audiomen-dedicated hob-

byists who give of their time and energy to help others to find the same enjoyment from music reproduction that they have enjoyed for many years. Contrary to general belief, high fidelity is not a new hobby—it has been active for at least thirty years. In the early days one had to compromise between a "flat" high end and needle scratch—now it is likely to be a compromise between adequate bass and too much rumble. But so it goes—and the Audioman, recognized or not, is the mainstay of the art, the backbone of the industry, and the originator of many of the art's innovations.





Left, the entire system mounted adjacent to the fireplace, ex-cept for the power amplifiers (above) mounted on a shelf in the basement.

www.americaranadiohistory.com.

#### Air Suspension—Another Excursion SIR:

Mr. Avedon's introduction to his article<sup>1</sup> in the June Audio creates the impression that it is a rebutal to my article<sup>2</sup> in the Jannary issue. In fact it is not; where Mr. Avedon does touch on the main issue (i.e., whether the enclosed air in an acoustic suspension system creates significant speaker distortion) he has come over to the other side, and I make him welcome.

I would like to make four points about his article:

1. The major issue in the two original 1. The major issue in the two original articles<sup>3</sup> has almost disappeared from view, and an inconsequential side issue has taken its place. Mr. Avedon no longer claims that the air-spring in an acoustic suspension en-closure exhibits significant uon-linearity; his new (and correct) thesis is that the now admitted by time around of non-linearity is his new (and correct) thesis is that the now admittedly tiny amount of non-linearity is only partly due to the adiabatic process, and that isothermal operation would not erase but merely reduce a non-linearity that has no significance to begin with. 2. The lack of consequence of this side issue is pointed up, ironically enough, by the fact that Messrs. Avedon, Kooy, and Burchfield in their original 1959 article, and L in my January article, both made the

I in my January article, both made the same error with respect to it (blaming air non-linearity entirely on the adiabatic proc-ess), without this error affecting our abil-ity to disagree. They wrote:

"It is extremely difficult to make this process anything other than adiabatic ... [the] pressure variations must cause greater distortion for a given excursion of the cone due to the inherent non-linearity of the adiabatic process (italics mine). This is an unavoidable consequence of the laws of physics. So when it is said air suspensions are inherently more linear than mechanical suspensions a misstatement has been made. .

a misstatement has been made. . . ." I, too, considered only that part of air non-linearity associated with adiabatic con-ditions in my discussion of the gas equa-tion, although in addition I employed a complete, and accurate graphical demon-stration. My error was caught by Mr. Novak (LETTERS, March) and acknowl-edged by me (LETTERS, May). Now Mr. Avedon taxes me with this error, actually made by both of us, as though it were cen-tral to the issues between us, devoting a major part of his article to the subject. 3. The real point at issue, the one that leads to meaningful conclusions, was de-scribed in my original answer as follows: "One statement in particular is made in

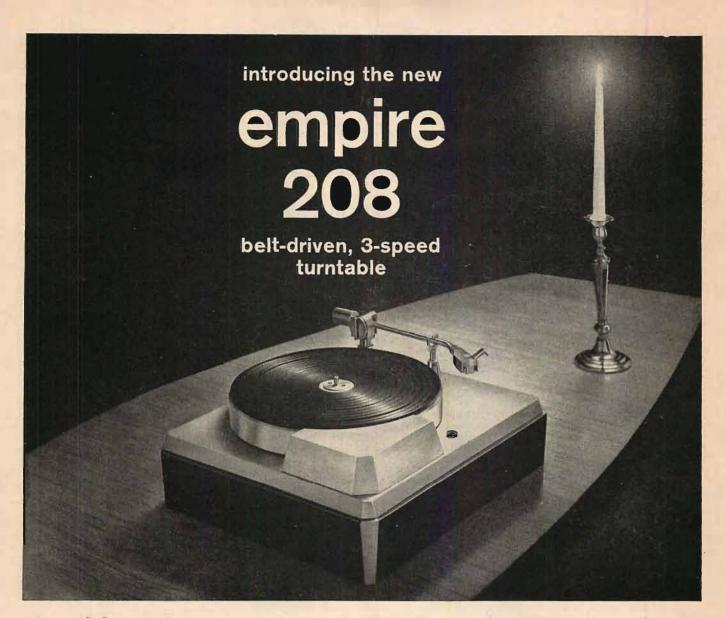
"One statement in particular is made in the above-mentioned article which, if true, destroys as invalid the entire basis of the acoustic suspension system. This is the statement that the air in the cabinet of an acoustic suspension system is significantly non-linear. . . Here is the first published theoretical objection to the acoustic suspension system, that the

(Continued on page 64)

<sup>1</sup>Robert C. Avedon, "More on the air

<sup>1</sup> Robert C. Avedon, "More on the air spring and the ultra-compact loudspeaker", Aunio, June, 1960, pg. 22 <sup>2</sup> E. M. Villchur, "Another look at acous-tic suspension", AUDIO, Jan., 1960, pg. 24 <sup>3</sup> Ibid. and R. C. Avedon, W. Kooy, and J. E. Burchfield, "Design of the wide-range Regal speaker system", AUDIO, March, 1959, pr. 22

pg. 22



#### so quiet—no known amplifier can provide nearly enough bass boost to bring the rumble content to the audible level of the recorded music

Turntable noise or rumble is the inevitable by-product of mechanical motion. For, mechanical motion implies moving parts, and moving parts must contend with friction and tolerance, the two primary causes of rumble.

It is as impossible to eliminate rumble as it is impossible to eliminate the need for moving parts. However, by reducing the number of required moving parts; by refining the working tolerances; and by introducing effective friction-reducing techniques, rumble can be brought to a level that is so insignificant as to be virtually non-existent.

This is how the Empire 208 achieves a rumble content so incredibly low that no amount of available bass boost can bring it to the audible level of the recorded music.

There are only two moving parts in the Empire 208 — the motor and the turntable platter. There are no intermediate idlers. A continuous seamless belt couples the motor directly to the turntable.

The motor is a heavy-duty hysteresis-synchronous unit with a dynamically balanced rotor. There is no measurable lateral tolerance or 'wobble' in the shaft. And, the 3-step pulley,

audio empire

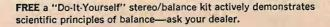
1075 STEWART AVE., GARDEN CITY, N, Y, Export: EMEC, PLAINVIEW. N. Y. CANADA: ACTIVE RADIO & TV LTD., TORONTO 2. ONT. press-fitted to the shaft, is ground to perfect concentricity with its rotary motion.

The turntable platter itself, a homogeneous aluminum alloy casting, is ground to precise concentricity, and then, carefully balanced. Its weight is six pounds. And the distribution of its mass has been carefully calculated to produce maximum flywheel effectiveness.

A case-hardened, lapped-surface, steel shaft serves as the main bearing. This shaft fits precisely into a lubricated shaftwell and rotates on a single polished steel ball. The inner wall of the shaft well is honed to a micro finish.

The idea of a single, ball-thrust bearing is not new. But, in the Empire 208, the ball is made an integral part of the shaft. It rests and rotates on a Nylon 'seat' at the bottom of the well. The use of Nylon is significant because of its extremely low friction coefficient and its high resiliency, the cushioning effect of which contributes to the absence of vertical rumble.

Empire 208 ......\$87.50 Wood base in walnut, mahogany or fruitwood ......\$12.50





AUDIO • SEPTEMBER, 1960

www.ametheduratable platter itself, a homogeneous aluminum alloy



#### 1. IF-IH

Periodically, these days, I seem to get involved with the Japanese-not in Japan (how I wish I could find a good excuse to get over there), but by indirection. Japanese hi-fi has been discussed here

before, more precisely, just a short time before the invasion of our shores by the present varied wave of Japanese equipment. Then later it was a recording of Japanese Noh drama (reviewed, duly). And, shortly thereafter, the stuff itself, the imported Kabuki troupe which gave a week of genuine Japanese stage stuff, with music, in New York City. My old friend in Tokyo, head of AP and enthusiastic hi-fi installer for the Tokyo international press and diplomatic corps, turned up in New York recently with a new Japanese wife. She speaks American, learned in Tokyo while in school; he speaks no Japanese though he's been there ten years. "What would you do," he said, "if you were try-ing to learn a language that is written in algebra?" algebra?"

(Aside: Mr. AP, better known as John Randolph, hasn't got around to stereo yet in Tokyo. How can you put stereo in a Japanese "living room"? If the American housewife doesn't like two boxes where she thinks one will suffice, the Japanese lady has a whole world of delicate traditions as to living space that must not be disturbed by crass invasions of multiple blocks of furniture. And what of the Japanese room rurniture. And what of the Japanese room itself, with its sliding walls and variable spaces? Besides, Mr. Randolph won a vital domestic battle, long ago, when he man-aged to install a huge corner speaker in his Tokyo living room. What—TWO corner speakers? What?—Junk my precious folded horn?)

A Canadian correspondent, French name, English-writing, has been exchanging notes on Japan with me from an unlikely spot-Quebec. Seems he lived in Japan for a long while. He is my latest source of gossip on the hi-fi situation in Japan, supplementing my AP friend.

My Quebec friend has sent me a batch of Japanese hi-fi catalogues-not the ones for American consumption but those for the local fans. I pass on to you without personal comment—how would I know—his observation, that contrary to general im-pressions here, Japanese goods are neither cheap, nor built with "cheap labor" at this stage.

The stuff he sent me, in flyers and cata-logues, is not exported because it is no longer competitive with our equivalent hifi, tends to cost more even in Japan. But the variety is astonishing; a catalogue from Sansui Electric (460 Izumicho, Sugi-nami-ku, Tokyo) features, for instance, two pages of assorted radio tuners, in all the varied forms we might find in one of our own catalogues plus stereo presume our own catalogues, plus stereo preamps and a large line of amplifiers ranging up to a 100-watt monster with carrying

8

#### Edward Tatnall Canby

handles (\$200); this is followed by pages of bewildering transformer arrays, dozens and dozens of them, with all the technical data, the whole printed via thousands of elegant Japanese characters and Western numerals, plus photos. Most impressive. "The days of cheap labour in Japan are numbered in high-quality manufactured goods." writes my correspondent. Mr.

numbered in high-quality manufactured goods," writes my correspondent, Mr. André Thivierge. "If some of them are still slightly cheaper, look for other fac-tors: low manufacturer's profit (around 1 per cent. . . . yes, 1 per cent; they depend on volume; here is a good lesson for the American producers). Automated plants have also reduced the cost of production.

"You will see that the prices in Tokyo, although interesting, are appreciably higher than most people think: skilled labour is well paid, salaries keep going up, and the cost of living is sinking to a new low everyday."

At that point in his epistle, Mr. Thi-vierge went off into the interesting question of Japanese music and the Noh plays, ending up with a fine list of recommended books in English on Japan itself—quite a versatile Canadian, this. But I'll stick to my subject. Xz BF ZZ XS

AZ BF ZZ AS The astonishing thing about the Japa-nese hi-fi catalogues and flyers I have in front of me, as this is being written, is that they look so much like ours, are so clearly derived from our technology, use our Western technical terminology not only in the numbers but even in whole groups of latters and wat being Inponess structure for the second state of the second s

tation. I remember opining on this subject in earlier writing, some years back, the impression is enormously heightened by these more recent developments. I wish you could see a few pages of this literature, printed in Japan for Japanese consumers. It is, shall we say, 100 per cent grown-up, mature. Nothing amateurish, naive, amus-ing—far from it. The mere look of the pages will bowl you over.

And the strangest thing of all is the curious mixture of Japanese and English that they display—for Japanese readers. Across the bottom of a double page, for instance, it says SANSUI'S TRANSFORMERS HIGH FIDELITY AMPLIFIERS—just like that. And under a trained bid rates of M And, under a typical hi-fi photo of Mr. Family Man listening to his rig—only this gent is very Japanese and he's curled up with his knees crossed on top of a Western with his knees crossed on top of a Western arm chair—there are four model photos, each with specs next to it, each with a Western designation: the FM-5, AF-350, PM-880, and so on. Most of the rest is printed in fine-line Japanese characters, but the terminology of importance stands out in "English." If I may substitute mean-ingless latters for the Japanese characters ingless letters for the Japanese characters, here are some typical lines of amplifier specs.

Xz BF ZZ XS 6AQ8, (12AU7) x 2, Xz BF ZZ XS 6AQ8,  $(12AU7) \times 2$ , (6CA7) x4, (5AR4) x2. That, as you can catch, is the tube complement. Power out-put is thus: SBF TZ 70W  $(35W \times 2 SX$ GBF SZ SLX). Easy—a dual 35-watt stereo job. So it goes, right down the line, and even without the meaningless charac-ters you can figure practically everything you need to know about each of these am-lifors tuners and transformers plifiers, tuners and transformers.

plifiers, tuners and transformers. Of course the correct characters are much prettier than my substitute jargon-letters and, indeed, the whole page layout of these catalogues is delicate and quite beautifully set up, the characters them-selves done in sharp, very fine type and printed with spidery accuracy.

As you can see, the Western and Japa-nese terminology is thoroughly mixed, the nese terminology is thoroughly mixed, the recognizable letters and numbers appear right along with the unrecognizable charac-ters, all in the same line. The same goes for numerous fine-lined diagrams, explain-ing stereo speaker hookups, varying inputs and outputs and the like—you can read all the pertinent info, interspersed with cryptic hieroglyphics.

#### Four-Way

-Which brings me to a much possible may have been blossoming obscurely in may have been blossoming as you read the may have been blossoming obscurely in the back of your mind as you read the above. You had thought, as did I, that Japanese characters were printed up-and-down, in columns. And if not that, then (you thought vaguely), don't they go "backwards," from right to left? How in blazes can you read a hi fi catalogue (or purthing also of the act) in which studd anything else of the sort) in which standard Western stuff is intermixed with the oriental?

I have one flyer here, for instance, that presents arms and turntables, from a company that must perforce remain anony-mous because its name on the flyer is in Japanese characters. So are the large, boldface names for the various models, and quite decorative, too. But in the middle of

■ 規	格
使用真空管	(12AX7)×4, (12AT7)×2, 6X4
信号对辅音比	HIGH LEVEL 60 db.
	LOW LEVEL55 db
利养	MIC 猶子、入力 2mVにて出力1V
	TAPE端子 〃 2mVにて 〃 1V
	MAG 端子 # 2mVにて # 1V
	X·TAL端子 # 25mVにて # 1V
	TUNER 端子 # 250mVにて # 1V
	AUX 端子 # 200mVにて # 1V
トーンコントロー	ν 20 c/s ·····± 17 db(BASS)
	20K c/s ± 18db (TREBLE)
ランブルフィルタ	- 20 c/s ····· フラット
	50 c/s1K c/s にて-3 db
	100 c/s1K c/sにて-3 db
ラウドネス	0FF
	1 ボリュームを光に絞った位置
	で1Kc/sに対し
	+ 4 db (20 c/s)
	2ボリュームを治に絞った位置
	で1Kc/ぁに対し
クロスオーバー、	+ 8 db (20 c/s)
	100V 50~60 c/s
	積rti 386 man 奥行 222 man
	商サン124 mm 重量 7.8kg
<b>1 1</b>	
· · · · · · · · · · · · · · · · · · ·	<b>1</b> 29,700円完成品
- 36 36 IL 10	23,700[]·····£ /// III
Reproductio	n of part of a page from

the Japanese catalog described by Mr. Canby.



Exclusive advanced systematized engineering Lastest and finest quality parts Exclusive "Beginner-Tested" easy step-by-step instructions Exclusive TRIPLE quality control Exclusive LIFETIME guarantee at nominal cost STOCK Compare they take the step of the state IN STOCK — Compare, then take home any EICO equipment — right "off the shelf"—from 1500 neighborhood EICO dealers throughout the U.S. and Canada.

and Canada. HF81 Stereo Amplifier-Preamplifier selects, amplifies, controls any stereo source & feeds it thru self-contained dual 14W amplifiers to a pair of speakers. Provides 28W monophonically. Ganged level controls, separate balance control, independent bass and treble controls for each channel. Identical Williamson-type, push-puil EL84 power amplifiers. "Excellent" — SATURDAY REVIEW. "Outstanding... extremely versatile." — ELECTRONICS WORLD. Kit \$69.95. Wired \$109.95. Incl. cover.

\$109.95. Incl. cover. HF85 Stereo Preamplifier: Complete master stereo preamplifier-control unit, self-powered. Distortion borders on unmeasurable. Level, bass, & treble controls independent for each channel or ganged for both channels. Inputs for phono, tape head, mike, AM, FM, & FM-multiplex. One each auxiliary A & B input in each channel. "Extreme flexibility . . a bargain." — HI-FI REVIEW. Kit \$39.95. Wired \$64.95. Incl. cover. New HER9 100.Watt Steren Power Amplifier. REVIEW. Kit \$39.95. Wired \$64.95. Incl. cover. New HF89 100-Watt Stereo Power Amplifiers. Dual 50W highest quality power amplifiers. 200W peak power output. Uses superlative ultra-linear connected output transformers for undistorted response across the entire audio range at full power, assuring utmost clarity on full orchestra & organ. 60 db channel separation. IM distortion 0.5% at 100W; harmonic distortion less than 1% from 20-20,000 cps within 1 db of 100W, Kit \$99.50. Wired \$139.50.

HF87 70-Watt Stereo Power Amplifier. Dual 35W power amplifiers identical circuit-wise to the superb HF89, differing only in rating of the out-put transformers. IM distortion 1% at 70W; harmonic distortion less than 1% from 20-20,000 cps within 1 db of 70W. Kit \$74.95. Wired \$114.95. HF86 28-Watt Stereo Power Amp. Flawless repro-duction at modest price. Kit \$43.95. Wired \$74.95.

AUDIO • SEPTEMBER, 1960

FM Tuner HFT90: Prewired, prealigned, tempera-ture-compensated "front end" is drift-free. Pre-wired exclusive precision eye-tronic® traveling tuning indicator. Sensitivity: 1.5 uv for 20 db quieting; 2.5 uv for 30 db quieting, full limiting from 25 uv. IF bandwidth 260 kc at 6 db points. Both cathode follower & FM-multiplex stereo outputs, prevent obsolescence. Very low distor-tion. "One of the best buys in high fidelity kits." — AUDIOCRAFT. Kit \$39.95\*. Wired \$65.95\*. Cover \$3.95. \*Less cover, F.E.T. incl. AM Tuner HFT94: Matches HFT 90. Selects "hi-fi"

AM Tuner HFT94: Matches HFT 90. Selects "hi-fi" wide (20-9000 cps @ -3 db) or weak-station narrow (20-5000 cps @ -3 db) bandpass, Tuned RF stage for high selectivity & sensitivity. Pre-cision eye-tronic@ tuning. "One of the best available." -HI-FI SYSTEMS. Kit \$39.95. Wired \$65.95. Incl. cover & F.E.T.

New FM/AM Tuner HFT92 combines renowned EICO HFT90 FM Tuner with excellent AM tuning facilities. Kit \$59.95. Wired \$94.95. Incl. cover & F.E.T.

New AF-4 Economy Stereo Integrated Amplifier provides clean 4W per channel or 8W total out-put. Kit \$38.95. Wired \$64.95. Incl. cover & F.E.T HF12 Mono Integrated Amplifier (not illus.): Com-plete "front end" facilities & true hi-fi perform-ance. 12W continuous, 25W peak. Kit \$34.95. Wired \$57.95. Incl. cover.

Wired \$57.95. Incl. cover. New HFS3 3-Way Speaker System Semi-Kit com-plete with factory-built %" veneered plywood (4 sides) cabinet. Bellows-suspension, full-inch ex-cursion 12" woofer (22 cps res.) 8" mid-range speaker with high internal damping cone for smooth response, 3½" cone tweeter. 2¼ cu. ft. ducted-port enclosure. System Q of ½ for smoothest frequency & best transient response. 32-14,000 cps clean, useful response. 16 ohms impedance. HWD: 263/2", 13/6", 14/4". Un-finished birch. Kit \$72.50. Wired \$84.50. Walnut, or mahogany. Kit \$87.50. Wired \$99.50.

New HFS5 2-Way Speaker System Semi-Kit com-plete with factory-built 34" veneered plywood (4 sides) cabinet. Bellows-suspension, 54" excur-sion, 8" woofer (45 cps. res.), & 342" cone tweeter. 114" cu. 1t. ducted-port enclosure. Sys-tem Q of 42 for smoothest freq. & best translent resp. 45-14,000 cps clean, useful resp. 16 ohms.

HWD: 24", 121/2", 101/2", Unfinished birch. Kit \$47.50. Wired \$56.50. Walnut or mahogany. Kit \$59.50. Wired \$69.50

HFS1 Bookshelf Speaker System complete with factory-built cabinet. Jensen 8" woofer, match-ing Jensen compression-driver exponential horn tweeter. Smooth clean bass; crisp extended highs: 70-12,000 cps range, 8 ohms. HWD: 23" x 11" x 9". Kit \$39.95. Wired \$47.95

HFS2 Omni-Directional Speaker System (not illus.) HWD: 36", 15¼", 11½", "Fine for stereo" – MODERN HI-FI. Completely factory-built, Mahog-any or walnut \$139.95. Blond \$144.95.

any or walnut \$139.95. Blond \$144.95. New Steree Automatic Changer/Player: Jam-proof 4-speed, all record sizes, automatic changer and auto/manual player. New extremely smooth, low distortion moisture-proof steree crystal cartridge designed integrally with tonearm to eliminate mid-range resonances. Constant 442 grams stylus force is optimum to prevent groove flutter distortion. No hum, turntable attractions, acoustic feedback, center-hole enlargement. Only 10% x 13". 1007S: 0.7 mil, 3 mil sapphire, \$49,75. Incl. FET and "Magnadaptor."

†Shown in optional Furniture Wood Cabinet WE71: Unfinished Birch, \$9.95; Walnut or Mahogany, \$13.95.

††Shown in optional Furniture Wood Cabinet WE70: Unfinished Birch, \$8.95; Walnut or Mahogany, \$12.50.

EICO, 33-00 N.	Blvd., L.I.C. 1, N. Y.	A-9
Show me how	to SAVE 50% on eas	sy-to-build
top-quality HI-F	i. Send FREE catalog, St ne of neighborhood ElC	ereo Hi-Fi
Guide prus han	ne of nergibornood Er	o ucarer.
Name		
Address		
City	Zone State	

See and hear all—EICO Stereo at N. Y. Hi Fi Show, Rooms 305 and 306. Listen to the EICO Hour, WABC-FM, N. Y. 95.5 MC, Mon.-Fri., 7:15-8 PM. © 1960 by EICO, 33-00 N. Blvd., L. I. C. 1, N.Y.

independent bass and treble controls for each

9



A PLEASURE TO

OWN...more features, more craftsmanship, more superb music-making quality for monaural or stereo

A PLEASURE TO **RECOMMEND** to friend or favored customer, with the confidenceinspiring Thorens 1-year guarantee

#### **THE THORENS TD-124 TRANSCRIPTION TURNTABLE**

More rotating pounds than any comparable 12" turntable! More features per pound! Look at them:

- 4 speeds . . . 16<sup>2</sup>/<sub>3</sub>, 33<sup>1</sup>/<sub>3</sub>, 45, 78
- 11<sup>1</sup>/<sub>2</sub> pound table for smooth running
- Exclusive double-table with clutch for
- fast starts
- · Precision, hairline adjustment for all speeds
- Built-in illuminated strobe
- arm change Built-in precision circular level

Easy arm installation or change . . . no

metal drilling, no unsightly holes after

- Large, knurled, leveling screws
- Motor operates on 50/60 cps, any voltage from 100 to 250. 0.2
- ... and many more. See the TD-124 at your franchised Thorens dealer's today.



Guaranteed for one full year. Sold only through carefully selected franchised dealers.



SWISS MADE PRODUCTS HI-FI COMPONENTS • LIGHTERS SPRING-POWERED SHAVERS MUSIC BOXES

a lactionistory.com

NEW HYDE PARK, NEW YORK Circle 14 on Reader Service Card

each long and cryptic model name I seelike so many Japanese characters them-selves—the letters Hi-Fi, imbedded in the meaningless array! Sort of like this:

#### RzSplftXYzHi-FiXwrfTszPlf

My first thought was that you probably should read this from the right-hand end, then when you get to the middle you re-verse, to take in "Hi-Fi", and then con-tinue backwards out to the left. So I started in asking casual acquaintances about this li'l matter of directionality, and you'd be surprised how long it took to get

you'd be surprised how long it took to get a positive answer. It came, again, from Quebee and Mr. Thivierge. He says that, yes, Japanese characters do—or did—go down, not across. But we must remember that these characters do not represent letters in our sense, nor do they present whole words, either. (They once did, I gather, but have been stretched from the original meanings of each sec-tion of the complex characters into new uses.) Instead, they represent syllables, or equivalent. (They would seem, if I'm right myself, to be a rongh equivalent of shorthand, except that shorthand removes shorthand, except that shorthand removes

shorthand, except that shorthand removes all the vowels that it can.) In any case, what with the modern world being as complicated as it is, the Japanese have philosophically adapted themselves to everybody in sight; they read their characters any old way, up, down, sidewise, in circles or what have you. If I understand Mr. Thivierge rightly (and a lot of readers will have had some direct experience of this), Japanese char-acters run left to right when convenient, and especially in technical literature where Western symbols and words are used in Western symbols and words are used in their own shapes. Thus, the quantities of detailed information in my hi-fi catalogues detailed information in my in-in catalogues is clearly printed in horizontal format, not vertical, and it doubtless reads from left to right throughout, in order to accommo-date the Western terminology—including that fine term, hi-fi. But there's a further twist to all this colligraphy. Scene that with their culleble

calligraphy. Seems that, with their syllable writing, the Japanese also transliterate large numbers of our words into rough Japanese syllable equivalents, and write them out in their own characters. Mainly the new-style terms imported from the West, like telephone, and so on.


west, nke telephone, and so on. Now when these get into the four-way stretch, as to reading direction, there can be oddities to baffle the Western mind. He quotes a three-syllable, three-character word which is pronounced, more or less, To-ba-ko, and means what it says. But in Jananese practice these three counts Japanese practice these three sounds, as represented by the equivalent trio of char-acters, may run in any old direction, de-pending mainly on aesthetics—which, al-ways, are of ultraspecial importance in Lorance thinking Japanese thinking. If the page looks better, or the sign out-

If the page looks better, or the sign out-side a shop pleases the eye more delight-fully, the syllables are just as likely as not to appear "reversed"—i.e., Ko-ba-to. Just read it the other way. Now I'm wondering, as I think of the import of all this, how many terms of audio importance have made the transition in these catalogues I have from Japan, and appear there not in recognizable West-ern letters and numbers but in Japanese syllable-equivalents? syllable-equivalents?

Until I study Japanese, I won't know. But I do suspect that every loyal audio man in that country is already quite fa-miliar with if-ih.

#### 2. Earphone Stereo

As if we hadn't bollixed up stereo enough—I'm increasingly disturbed (in a



#### **HIGH IMPEDANCE SPEAKERS FOR TRANSISTOR RADIOS**

PIONEER miniature-size speakers for transistor radios have been highly rated because of unexcelled tone quality and uniform characteristics; and entirely new high-impedance speakers, in addition to those popular standard models, are now being mass-produced.


The notable feature of a high-impedance speaker is that it requires no output transformer; therefore truly natural tone quality is obtained by eliminating distortions due to output transformer. Furthermore not only a sizable expenditure for output transformer is saved but also the important issue of portable transistor radio —reduction of its weight—can be solved. However besides its merits just described above, a high-impedance speaker unfortunately has its demerits—difficulties present in mass-producing voice coil of excellent quality. The uniform and superior voice coils for PIONEER high-impedance speakers are now being successfully massproduced by the application of unique winding devised by PIONEER research staff and by the adoption of new mass production system. On account of the rational combination of three essential components—voice coil of good quality, powerful magnetic circuit and exclusive cone paper—, a PIONEER high-impedance speaker reproduces sound amazingly beautifully.

There are now, ready for the market, 18 kinds of highimpedance speakers for transistor radios, and we are fully prepared to meet large orders—however large they happen to be.

#### SPECIFICATIONS

Model No.	Voice coil impedance	Resonance frequency	Frequency range	Power input	Sensitivity
AH-6656A-3	70 ohms	310-410 cps	310-4,000 cps	0.1 watt	94 db/watt
AH-6656B-3	100 ohms	"	"	"	"
ML-8411A-3	70 ohms	200-280 cps	200-4,000 cps	0.3 watt	96 db/watt
ML-8411B-3	100 ohms	"	"	"	"
POV-467A-3	70 ohms	110-160 cps	110-8,000 cps	1.5 watt	98 db/watt
POV-467B-3	100 ohms	"	"	"	"





Yes, AUDIO is publishing a cookbooknot that we intend to extend the subject of gastronomy to include recipes in future pages of AUDIO.

You may ask ... why?

And we would answer-Simply because we feel that people who read AUDIO, and enjoy the finest quality music reproduction also enjoy really good food on their tables.

Your next question may be... Is it a different kind of cookbook?

Of course our reply would be-Yes! Oh, it doesn't have a revolutionary format and it appears to look like any ordinary cookbook. But, the secret of its goodness is the recipes that fill its 148 pages ... recipes responsible for the heart warming, flavorsome, homespun aromas experienced only in the kitchen of an Adirondack country home.

The name of the book is PLACID EATING, and it is chock full of palate-tempting recipes compiled by Climena M. Wikoff, owner of the Mirror Lake Inn .. at (you guessed it) Lake Placid, New York.

Actually, the first edition (now out of print) was discovered by Mr. AUDIO (C. G. McProud) during his stay at Mrs. Wikoff's Mirror Lake Inn, where, in Mr. McProud's own words-"... every meal is so tasty that eating becomes a real joy, where each night's dessert excels the one from the night before, where one has to



push himself away from the table before upsetting the daily calorie count."

Here is a cookbook that will enable you to recreate in your own homes superb dishes experienced only at the Mirror Lake Inn-dishes like Lake Trout Baked In Wine and Adirondack Apple Pie, recipes for which are reproduced below-

#### LAKE TROUT BAKED IN WHITE WINE

Remove heads and tails from a 2-pound fish. Split open down back and rinse well. Remove backbone and rub inside with lemon, sail, pepper and thyme to taste. Knead I tablespoon of butter and anchovy paste the size of a large pea; placing mixture inside fish. Place fish in a greased baking pan and cover with 1/4 cup of white wine. Bake 25 to 30 minutes in moderate oven, 550 degrees. Baste frequently. Garnish with parsley and lemon and serve with plain boiled potatoes.

#### ADIRONDACK APPLE PIE

I c. sugar	3 theps. white corn syrup
2 thsps. sifted flour	6 to 8 tart apples, thinly
1/2 tsp. grated nutmeg	aliced
1/2 c. orange juice	pastry
14 c maltad button	

Mix together the sugar, flour, nutmeg, orange juice, corn syrup and melted butter. Add the sliced apples and mix thorough ly. Butter a pie pan heavily before putting in your pastry. Fill the pie shell with the apple mixture and make pastry strips for the top which should be dipped in melted butter before putting on the pie. Bake in 400 degree oven for 15 minutes; reduce heat to 250 degrees and hake 35 to 40 minutes longer.

This colorful book, plastic bound for easy handling, will contribute many wonderful adventures in food for everyone in the family. Order a copy today, the Ladyof-the-house will adore you for it. Incidentally... it makes a wonderful gift for anyone. PLACID EATING, 152 pages, Plastic Bound: \$3.95.

mild way) by the numerous and revived sales pitches for what we once called, quite logically, binaural earphones—two-channel phones, one channel to each ear. In days of yore, these phones were used for their proper purpose, the re-creation of a startling sense of presence and of na-tural liveness via two-channel earphone of a startling sense of presence and of na-tural liveness via two-channel earphone recording. Not stereo recording at all, but "binaural," the two mikes set close to-gether in an approximation (that's all you need) of the actual placement of the cars. Sometimes, the painstaking specialists buid up actual dummy heads, complete with ear canals, or with specially designed mikes-plus-baffles to give the actual pickup of the ear. But generally speaking, any two mikes will do, provided they aren't more than, say, two feet or so apart. That's a big enough "head" for anybody, thank you.

you. Now, opportunely, these same phones are back again in force,—for stereo. "For stereo reproduction unattainable with speakers" shouts one fine ad, out of our walco) is decidely not the only one which claims stereo sound out of headphones. Some Very Big Names are doing the same, more or less.

#### **Binaural Again**

Now looky (as we used to say when I was a kid). Lookit. You don't get stereo sound out of any earphones, because phones bring you each of two channels exclusively to a single ear. You hear, relatively speak-ing, as you do in nature, the two micro-phones—if there were two—acting as your care in extension ears, in extension.

Stereo is produced via loudspeakers, and it depends on a more complex set of fac-tors, defying exact description by the likes of me, but undeniably and definitely dependent on the *hearing of each channel* by both ears. You hear the left speaker by both ears. You hear the left speaker with both ears and you hear the right speaker with the same—and if there's a center speaker, you hear that with both ears too. Utterly different from the ear-phone situation, yes? Now stereo has its tricks and techniques.

The ability to recreate a sound-curtain that spreads across from side to side and that spreads across from side to side and extends back in apparent 3-D, all from two loudspeakers, is the essence of good stereo, and it is something that at first, ten years ago, I really didn't believe could be done. Yes, I know, I came upon "loudspeaker binaural" sort of late, considering that it was active back in the early Thirties, with Stokowsky and Blumlein and who-all. But, then, the demonstrations I got weren't very convincing, in the pre-commercial stereo then, the demonstrations I got weren't very convincing, in the pre-commercial stereo years, and (to admit a very important point) my ears weren't trained to hear stereo. (Millions of people suffer from that lamentable lack of training today, too, and I wish we'd do something about it it.

No, I didn't think much of early stereo. But as graybeards will recollect, I was nuts about earphone binaural. I still am. It's an astonishing phenomenon, if still largely uncommercial. You just have to do it for yourself, with your handy stereo tape recorder. But what uncanny effects! Especially in the case of such ordinary jumbles of sound as confused conversation, the pauses between wurst at repeared jumbles of sound as confused conversation, the pauses between music at rehearsals (when people talk, here and there, in casual, half-whispered conversation). I've always found, like the fabled Siamese, that in earphone listening of this sort, the tuning up is the best part of a concert, if the intermission isu't even better. And there are the bird songs, recorded

(Continued on page 77)

#### STEREO CONDENSER MICROPHONE

The pre-eminent microphone for stereo recording and transmissions by MS and/or XY pickup techniques • The relative angle of the two sensitive mikes in the slender head can be varied through 180° with visual indication of their positions • Nine different directionalsensitivity patterns, from Hypercardioid (-15 db or better) through Figure-8, are available independently for each channel, instantly and silently by electrical remote control • Output impedances of 50 and 200 Ohms selected by a simple change of connections • Each C24 supplied complete with all needed cables, transistor-stabilized power supply, twin remote-control selector unit, and individual frequencyresponse curves for each mike. Write today to the USA import and service representatives for full data and names of dealers.



30 to 20,000 cps
-15 db or better
-40 db or better
3 db re 1mW for sound field of 10 dynes/sq cm.
20 phon or less
50 and 200 Ohms
1 mV/microbar
6072 (12AY7)
45, 220, 245 VAC; 50-60 cps
5/8"; Weight, 1 Ib 3 oz.

ELECTRONIC APPLICATIONS, INC . STAMFORD, CONNECTICUT . (203) DAvis 5-1574



#### **CHESTER SANTON\***

the stars.

tured organist for twenty years with the Para-mount Publix Chain of movie theatres in the

Central and Intermountain States. Those were the days when movlegoers demanded glamor-ous sound and the organist shared billing with

The Wurlitzer heard in this reel first saw the light of a theatre in 1930 as a three-manual, nineteen-rank job at Staten Island's Paramount Theatre. It was moved to Salt

Paramount Theatre, It was moved to Salt Lake City in the early fifties. Following a year of reconditioning, it is now heard in this re-cording as a five-manual, twenty-four-rank in-strument with over 230 stops. Housed in a hall seating only 200 people, the two tone cham-bers face each other at a distance of forty feet. A nice set up for stereo. If this compilation of data has whetted your sonic appetite, I'm sure you won't be disillusioned when you hear this tape on a system that doesn't have to apologize for its handling of bass fundamentals. Equally at-tractive is the transparent nature of the sound of the organ throughout its range. Gus Farney

of the organ throughout its range. Gus Farney has versatility to spare in a program that covers Londonderry Air, Granada, Singin' in the Rain, and the Orpheus in Hades Overture.

In recent years, relatively few light-music tapes have been issued that can stand up to this one in over-all appeal. It steers a middle course, Play it at background level and you have music in three-quarter time that avoids

have music in three-quarter time that avoids any suggestion of corn. Open it up a bit and the strings of the David Rose orchestra blos-som with the sweetness you get after replacing a year-old set of amplifier output tubes. David Rose is in a position to take much of the credit for the success of this release. His arranging these days has a poise that puts in the shade some of the sunniest hits of his early career. Although he covers a variety of waltzes in the course of this reel, Rose sets himself a stern task at the beginning with Johann Strauss' Tales From The Vienna Woods. A polished reading of this waltz has eluded far more exalted conductors. He has a very effective wrinkle in the course of this

Woods. A poinsned reading of this waitz has eluded far more exaited conductors. He has a very effective wrinkle in the course of this arrangement—a contrast in dynamics seldom tried on pop tapes. Midway through the piece, the strings are suddenly hushed to about one third of normal volume for a subtle interplay within the orchestra that only stereo could capture. So daring is the deliberate drop in signal, many tape fans will instinctively perk up their ears at this point for entrance of tape hiss. I was pleased to discover that, un-like some of the first four-track tapes, this release has ample leeway in signal-to-noise ratio. On my set up, the reel came through with flying colors in a low level passage that might have embarrassed some of the early two-track stereo tapes as well as the present four. Of course, it is still possible to en-counter a recent four-track with noticeable background noise but, by and large, the items processed for release this summer have licked this particular problem.

processed for release this similar have ficked this particular problem. The seating plan of the orchestra is on the unorthodox side, having been worked out to give maximum advantage to the strings. The sound source in the studio is a lazily curving semi-circle with the string-less choirs relegated to the background. A neat feature of the al-bum is the ease with which the scene shifts

Kapp 🗘 KT 41027

David Rose: Waltzes in Stereo

The symbol O indicates the United Stereo Tapes 4-track  $7\frac{1}{2}$  ips tape number. When Mr. Santon has lis-tened to the tape only, the tape number is listed first. Otherwise, the corresponding tape number is fur-nished by United Stereo Tapes,

#### **STEREO**

#### On Tour With The New Glenn Miller RCA Victor ۞ FTP 1001 Orchestra

At the time this tape was reviewed, United

cartridge. The latest batch of stereo records received The latest batch of stereo records received for review contained a new disc by the Miller-McKinley orchestra (Dance Anyone? RCA LSP 2193). The same studio had been used for both recordings, Studio A in New York City. The disc, while not the cleanest stereo recording coming out of Victor's plants these days, had considerably less distortion than the tape. The dance program based on re-recordings of many of the original arrange-ments in the old Miller library (Adios, Sun-rise Sevenade, etc.) was playable with ade-quate adjustment of the treble controls but the tape presented an insurmountable prob-lem. As luck would have it, the tape has the more interesting program of the two because it contains the music played by the band in its recent tour of Europe (both sides of the Iron Curtain) and North Africa.

#### **Gus Farney:** Colossus

#### Warner Bros. 🗘 WST-1359

It is surprising how small a percentage of the current tape catalog is devoted to organ recordings. Leon Berry, Dick Liebert, and George Wright have been well represented on discs. Wright alone has a sizeable quantity of tapes on the market. A fourth organist now joins the tape roster to intrigue those who feel that the stereo disc can not do justice to the pedal notes of a Wurlitzer organ. Gus Farney, before settling down in Salt Lake City, the scene of this recording, was a fea-

\* 12 Forest Ave., Hastings-on-Hudson, N.Y.

14

from Vienna to Hollywood and then to Tin Pan Alley. The treatment of Victor Young's Around the World is the best I've heard with the exception of the original sound track (Decca tape 9046) but that older reel cannot match this recording in cleanliness of sound, Diane and Intermezzo represent other movie classics. Irving Berlin's Remember shares honors with Beautiful Ohio and Missouri Waltz in the nostalgia department. Operetta favorites such as Deep in my Heart and Die Fledermaus Waltz complete the collection. In the taste of its musical concept and instru-mental performance, this release is equal to albums turned out by the leading aggregations is a welcome bonus. is a welcome bonus.

#### The Button-Down Mind of Bob Newhart Warner Bros. 🗘 WST 1379

The appearance of comedian's monologues The appearance of comedan's monologues on tape recordings would indicate that there are homes in this country with electricity and tape machines but no running phonographs. Discs will probably continue to be the more economical medium for night club humor with anyone who absorbs a comedian's act in one playthrough and then forgets about it. Those who subject comedy to the rigors of repeated playback under party conditions may find the idea of humor on tape not too far fetched. Shelley Berman and Jonathan Winters are already available on tape (Berman in mono) and now UST has added the reel version of Bob Newhart's initial recording which cata-pulted him to fame last spring. Without re-sorting to the razor sharpness of a Sahl or a Berman, Newhart activates the imagination of his audience with a minimum of verblage. The hazards of a driving instructor are con-veyed with refreshing subtlety and indirec-tion. The political advice to Abe Lincoln in present-day public relations jargon has estabon tape recordings would indicate that there present-day public relations jargon has estab-lished Newhart as a wit to be reckoned with in future releases.

#### **Famous Continental Marches**

#### London 🗘 LPM 70023 Goldman Band: Sousa Marches in Hi-Fi Decca 🗘 ST7-8807

The London tapes are still coming through with a whale of a lot of variation in top-end response. This collection of marches from the Continent played by the Band of the Grenadier Guards requires somewhat more treble rolloff than any other London tape I've heard so far. than any other London tape I've heard so far. The curve on the tape may be similar to that used for Mantovani's strings but the piercing blare of music for brass band adds its own share of complications. After some fiddling, I finally got the reel under control by setting my cutoff filter at 7000 cps and rolling back variable treble from the zero position norm-ally used for tape. The puzzling top end oc-casionally encountered in their tapes tempts me to go along with the theory that some London tapes arriving in this country for processing by UST still have the British CCIR recording characteristic. Once oriented, the band of the Grenadier Guards campaigns with distinction through four European countries distinction through four European countries in famous marches from France, Spain, Ger-

in famous marches from France, Spann, many, and Italy. The Goldman Band, in contrast, sounds comfortably civilian in the marches of John Philip Sousa. Richard Franko Goldman, the son of the band's founder, has included a few surprises in his program. Some of the marches, written for Sousa operettas such as "The written for Sousa opereitas such as "The Bride Elect" and "The Free Lance," were originally meant to be sung. Listening to them now, it is obvious that singers and audiences of that day were made of sterner stuff.

#### Les Brown: Swing Song Book Coral () ST7 57300

Tape is providing a better grade of fuel for the Les Brown powerhouse. This outfit is one of the few survivors of the famous era of large swing bands—the decade that began in the mid-thirties. The appearance of a few more tapes such as this one could lead to a revival of interest in the big bands that once ruled the roost. This reel gives every sign that Les Brown has preserved a brand of morale in his (Continued on page 71)

AUDIO • SEPTEMBER, 1960

days, had considerably less distortion than weakwww.addedagabladioblation bas

recording characteristic Once oriented the

# <u>Announcing</u> <u>a</u> Major Breakthrough

In High Fidelity Reproduction



MODEL K-10

■ It is well established that one's perception of the size of the room or hall in which music is being played is based on the amount of reverberation in the signal reaching one's ears. With the revolutionary new FISHER Dynamic Spacexpander, Model K-10, you can now literally create living concert hall acoustics *in your own home*, and on *any* type of signal—whether from records, radio or tape—at the turn of *one simple control!* The results are astonishing.

The patented design of the FISHER K-10 permits the blending of any desired degree of reverberation with the input signal to create a result that is truly the living music itself. Listen to any of your favorite programs or records with the FISHER K-10 in operation and you will find that, without it, the program actually sounds 'dead'-the most dramatic proof of what the FISHER Spacexpander does!

Best of all, there are *no* moving parts to get out of adjustment—*no* motors, *no* continuous tape belts, *no* complicated drive mechanisms. The FISHER K-10 is a marvel of simplicity and superb electronics, designed to give years of trouble-free, thrilling service.

Complete assembly, \$59.50

TRADEMARK

#### FOR USE WITH MOST HI-FI SYSTEMS! EASY INSTALLATION!



THE FISHER DYNAMIC SPACEXPANDER WILL BE DEMONSTRATED AT THE NEW YORK HIGH FIDELITY SHOW, ROOMS 529, 534 AND 537

FISHER RADIO CORPORATION • 21-29 44th DRIVE • LONG ISLAND CITY 1, N. Y.

Export: Morhan Exporting Corp., 458 Broadway, New York 13, N. Y. 🔳 Available in Canada through Canadian-Marconi

AUDIO • SEPTEMBER, 1960

15

beration in the signal reaching one's ears. With river will find that owithout it, the program actually

## EDITOR'S REVIEW

#### THE SHOW SEASON

Each year when September rolls around we begin to get into the spirit of the show season. There is a distinct possibility that there is something about our own interests that sets us apart from the average individual in that we enjoy hi-fi shows. But since we recognize the fact that there is a lot of fun to be had at a show and so many new things to see and hear, there is still some hope for us—or so we would like to believe.

By and large, hi-fl shows are too loud, too crowded, and too full of "showmanship." In the first place, there are too few rooms in which one is likely to hear good sound reproduced at levels which would be acceptable in the average living room.

But it has long been the custom of exhibitors when they feel that the audience of the moment has been there long enough, to reduce the sound level for a few minutes. Immediately the crowd leaves the room and when the sound level is raised to the show normal which we would estimate to be around 95 to 100 db the room fills up again. Now there is nothing wrong with that technique—if the same people stayed in an exhibitor's room for an entire day he would be able to show his wares to not more than twenty-five people, and that wouldn't pay him for the time of his staff and for the rent of the room. Consequently he must take the necessary steps to "ventilate" the room properly—to ensure a continuous circulation of people.

It is also considered standard practice to use a reproduction curve which has been called—in these columns as well as elsewhere—the standard hi-fi show curve. This curve consists of a boost of around 10 db at 100 and 10,000 cps. But there is a very good psychological reason for this reproducing characteristic. When people come into an exhibit room for the first time, they expect something out of the ordinary. Given two rooms with equivalent equipment and the same records, the room with the boosted highs and lows is the one in which the people will congregate.

Actually, there is a very good reason for this. When one listens to properly reproduced music in a crowd, it is not likely to make an impression. Consequently, the person in charge of the exhibit soon learns to boost the bass and the treble to give a "showy" effect. The average customer reaction is "listen to that bass" or "those highs," as the case may be. The average hi-fi customer, upon installing a system in his own home, will play it with the highs and lows accentuated for the first week or so. Then he will begin to realize that it doesn't sound right, and he will gradually lower both ends so that in about a month he is playing it either with the controls in a flat position—giving him electrically flat response—or in whatever position will give an acoustic response which is approximately flat.

We are in full accord with this custom. We know from experience that the average visitor to a show will walk right past a room in which the reproduction is what would be termed "flat." Actually, frequency response is one of the least of our problems—distortion is far more important—and distortionless reproduction *can* be demonstrated easily by any component manufacturer. The important thing is to offer some musical reproduction which is clean and sufficiently "doctored up" that it is impressive to the ear.

Showtime is the opportunity the industry has to let people know just how good component high fidelity can sound—let us make the best of it. But it is most important that we make use of some showmanship, regardless of what form it may take. We must first get the people interested enough to notice hi-fi—once it penetrates their consciousness, its own quality will clinch the interest and win more converts to the growing number of audiofans.

#### WHERE ARE THE SHOWS?

In the first place, that is a good question. So far, we know of only four shows scheduled for the next three months-even though there are rumors of a few others. To begin the season, there is the New York High Fidelity Music Show which opens on September 7 for a five-day run at the New York Trade Show building. The next one we know about is the 9th Annual Chicago High Fidelity Home Entertainment Show operated by the International Sight and Sound Exposition at the Palmer House in Chicago on September 23, 24, and 25. Then comes the 1960 Stereo Hi Fi Show sponsored by the Sacramento (California) Valley Electric League. This show is held at the fabulous Sacramento Inn, where the first show in that area was held in the spring of 1959. The dates for this show are October 28, 29, and 30.

Following that comes the Northwest High Fidelity Music and Stereophonic Show at the Hotel Learnington, Minneapolis, on November 25, 26, and 27.

Then, for the benefit of travelers—or those who can use the shows as a *reason* for traveling—there is the Audio Fair in Yorkshire, England, and the Feria de Alta Fidelidad in Mexico. There will probably be others—but unfortunately we often do not learn about them until after they have taken place.

Anyhow, we like 'em, and we'll attend as many as possible.



STANTON Calibration Standard: Model 381 – An ultra-linear professional pickup for recording channel calibration, radio stations and record evaluation by engineers and critics...from \$48.00



Collectors Series: Model 380—A precision pickup for the discriminating record collector...from \$29.85



Pro-Standard Series: MK II—A professional pickup outstanding for quality control...from \$24.00



StereoPlayer Series: Stereo 90 – A fine quality stereo magnetic pickup for the audiophile...\$16.50

#### more for everyone...more for every application

... so much more for everyone ... for every application ... in the complete line of Stanton Stereo Fluxvalves.

Here is responsible performance... in four superb models... for all who can hear the difference. From a gentle pianissimo to a resounding crescendo-every movement of the stylus reflects a quality touch possessed only by the Stereo Fluxvalve.

LISTEN!...and you will agree Pickering has more for the best of everything in record reproduction \_mono or stereo, More Output-More Channel Separation-More Response-More Record Life! In short...more to enjoy...because, there's more quality for more listening pleasure.

> Ask for a Stanton Stereo Fluxvalve\* demonstration at your Hi-Fi Dealer today!

> > \*U. S. Patent No. 2.917.590



Send for Pickering Tech-Specs-a handy guide for planning a stereo high fidelity system...address Dept. B-90

STERED FLUXVALVE, STEREOPLAYER, COLLECTORS SERIES, PRO-STANDARD SERIES, CALIBRATION STANDARD ARE TRADEMARKS USED TO DENOTE THE QUALITY OF PICKERING COMPANY, INC. PRODUCTS.

#### 15 THOUSANDTHS OF A SECOND IS A VERY LONG TIME

It's much faster than you can wink an eye, yet time enough for Bell Laboratories' new high-speed switching terminal to transfer your voice to another channel while you are talking by telephone.

The new terminal-recently introduced on the transatlantic cable-uses the idle time in the conversations of talkers on a group of channels to provide paths for other talkers. This time-sharing technique, called Time Assignment Speech Interpolation, permits the sending of 72 simultaneous phone conversations over this deepsea system where only 36 could be sent before.

TASI takes advantage of the fact that in a normal telephone conversation you actually talk less than half the time. You do not talk when you are listening, and even when you do talk there are pauses between sentences, words, and syllables. When there are more talkers than channels, TASI puts this idle time to use.

Scanning each circuit thousands of times a second, TASI instantly notices when you aren't talking, then quickly switches in someone who *is.* TASI also notices when you resume talking, immediately finds a channel not in use that moment and switches you to it. Your voice may be switched many times during a single conversation in a time too fast-about 15 milliseconds-for your ear to perceive.

The TASI switching terminal was rendered feasible by the transistor—an invention of Bell Telephone Laboratories. More than 16,000 transistors are employed to achieve the compact, dependable, high-speed circuitry required. TASI is another example of how Bell Laboratories works to keep your telephone service the world's finest.



BELL TELEPHONE LABORATORIES WORLD CENTER OF COMMUNICATIONS RESEARCH AND DEVELOPMENT

www.americanianiohistory.com

## **Electronic Crossover Design**

#### NORMAN H. CROWHURST\*

While some sort of complementary responses can be obtained by guesswork, the methods presented here will ensure accuracy of matching between low- and high-pass sections.

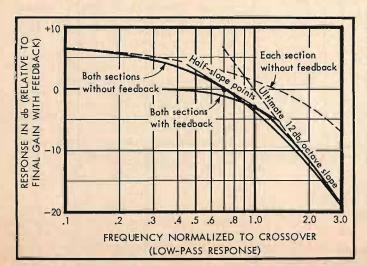
LECTRONIC CROSSOVER is the term often applied to circuits in which the only electronic parts are tubes serving purely as normal amplifiers; the crossover function is performed solely by R-C elements. As an earlier article showed, it is impossible for a simple R-C network of more than one stage to achieve the desired crossover response.1 The regular L-C type crossovers, to be inserted in the loudspeaker circuit, have been covered elsewhere.2,3,4,5

However, the modern trend is towards separate amplifiers, using an 'electronic' crossover ahead of the power amplifiers, which is where these units, generally of poor design, are used. Correct design procedure is no more difficult, once understood, and takes few, if any, more components. This article will give step by step details of designs using different slopes, as well as the basic derivation for the methods (in the appendix).

Most people want the simplest circuit that will do the trick, but what constitutes the trick may vary with circumstances. If you only want an ultimate rolloff of 6 db/octave, then a single R-C combination is all you need. But many favor a greater slope to get more definitive separation, so they need an electronic type, using more than one R-C section, with feedback to give the requisite shaping.

That last phrase is italicized because,

\* 216-18 40th Ave., Bayside 61, N.Y.



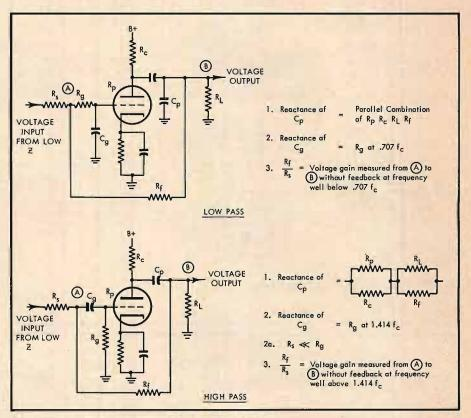


Fig. 2. Method of design based on calculations, using tube circuits. Triodes are shown for simplicity, but pentodes can be used equally well.

in spite of several statements the writer has made in various places to this effect, the fact does not seem to be generally accepted. It is a mathematical fact.

As with many things of this nature,

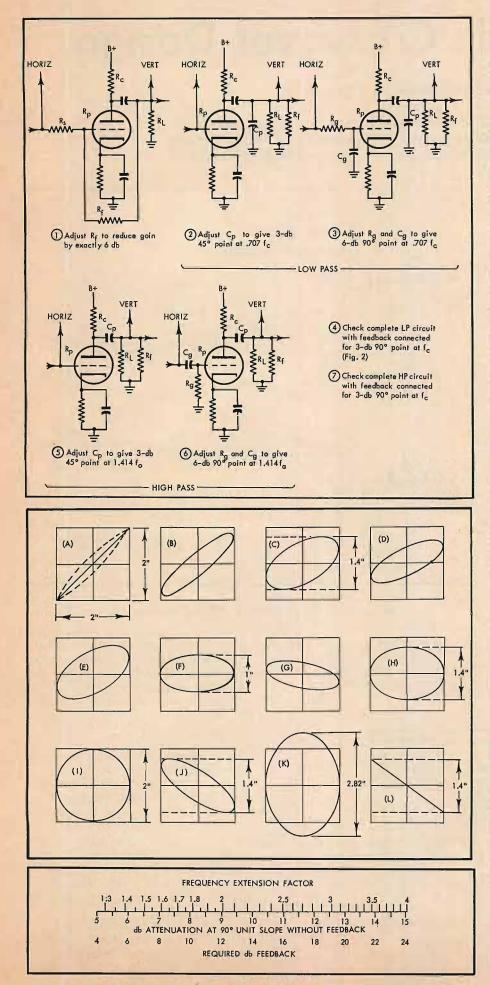
Fig. 1. The basic response relationships in a two-section filter, with feedback, using identical non-interacting sections, to produce a 12 db/octave type.

there is more than one way of tackling the design, according to your fancy. You can do the whole thing by theory; you can adopt a completely practical method : or you can use a combination of both.

#### 12 db/octave Type

The theory of the 12 db/octave type is illustrated graphically at Fig. 1. The sharpest possible turnover without feedback uses two identical rolloffs, without interaction between them, to give 3 db, 45 deg. cach, or 6 db, 90 deg. total at the design frequency. This point will also give unit, or half-ultimate, slope. Applying feedback cuts down the gain in the pass range, but runs into the same ultimate 12 db/octave slope, as feedback becomes ineffective.

By using 6 db of feedback, the location of the unit slope reference point is pushed "out" (up in a low-pass or down in a high-pass) by a ratio of  $\sqrt{2}$ . The



←Fig. 3. Sequence of adjustments for setting up correct response experimentally.

attenuation from pass band level is brought to 3 db, and the phase shift is the correct 90 deg.

So the procedure is to calculate the response of both the grid- and plate-circuit rolloffs to give their 3-db, 45-deg. points at a frequency ratio of  $\sqrt{2}$  before crossover, and then apply feedback so the loop includes both these rolloffs in the forward transmission path, to just 6 db. This is easy to calculate, because the attenuation of the feedback has to just equal the forward gain.

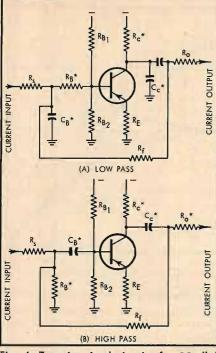
In calculating the rolloffs, be sure to include all effective resistance elements. For the low-pass type, where shunt capacitance bypasses the circuit conductance, the parallel value of all resistances must be used. In the grid circuit of a tube, this will be a series feed resistor, coming from a low-impedance point to which the feedback is connected. In the plate circuit the plate resistance of the tube must be taken in parallel with platecoupling resistor, the output-load resistor, and the feedback resistor.

For the high-pass type, series coupling capacitance must be referred to the total resistance with which it is connected in series. In the grid circuit this will usually be the grid resistor, because the input side will be kept lower in value to avoid interference with the feedback. In the plate circuit, the plate resistance of the tube, in parallel with the platecoupling resistor, must be added to the output-load resistor in parallel with the feedback resistor.

←Fig. 4. Scope patterns associated with practical alignment method, for filters of different sharpness. (A). Set horizontal and verticol trace at low or high frequency (within pass band) to standard measurement. (2). Dashed curve is permissible elliptical deviation from straight line. (B), (C), (D). Succession of ellipses passing through 3-db 45-deg. point of single section. (C) is precise point. (E), (F), (G). Succession of ellipses passing through 6-db 90-deg. point of two identical non-interacting sections without feedback. (F) is precise point. (H). Trace at crossover frequency of 12 db/octave type when correctly adjusted. (I). Trace of two-stage loop of 18 db/octave type, correctly adjusted, before extra stage is added. (J). Trace of complete 18 db/octave type, correctly adjusted at crossover. (K). Trace of two-stage loop of 24 db/octave type, correctly adjusted, be-fore extra two stages are added. (L). Trace of complete 24 db/octave type, correctly adjusted at crossover.

←Fig. 5. Scale to assist in determining frequency shift and amount of feedback to use in conjunction with two sections that give other than 6 db attenuation at 90-deg. unit-slope point.

AUDIO • SEPTEMBER, 1960



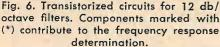


Figure 2 shows the low- and high-pass versions with relevant quantities for a tube circuit design.

To be sure you have the right response shape, the practical method is better. In fact for transistor circuits it is the only workable method, because there is inevitable interaction between input and output circuits that does not occur with tube circuits. But knowing the design basis makes the practical method very easy to use.

If you try to juggle all the circuit values, you have just too many parameters to see where you are going. So it is best to start without the feedback and adjust the rolloffs so addition of the feedback will push the response into the right place. With a tube circuit the plate circuit rolloff can be set first, using a low-resistance input to make the grid rolloff ineffective (*Fig.* 3). Then the

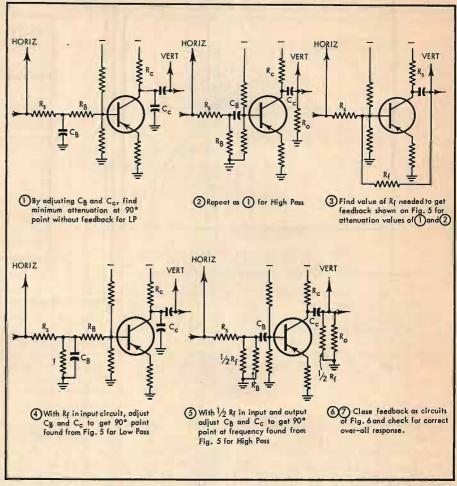
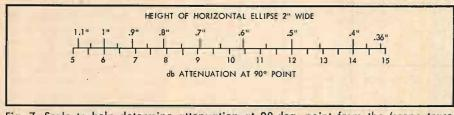
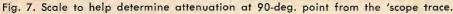


Fig. 9. Sequence of adjustments and measurements to set up a transistorized filter with correct response.

input point can be moved back to adjust the grid-circuit values.

These adjustments can be made by looking at the transfer characteristic on the 'scope. Set the gain of the vertical and horizontal 'scope amplifiers so the trace at mid-band frequency (the middle of the band crossover is intended to *pass*) is a 45 deg. line, or narrow ellipse, measuring 2 in. wide by 2 in. high on the 'scope graticule. Now move frequency to the point  $\sqrt{2}$  before crossover: if the crossover is 1000 cps, this will be 707 cps








Fig. 8. Scale to aid in calculation of feedback resistor, by giving relation between internal input and fed back component.

AUDIO • SEPTEMBER, 1960

for the low-pass and 1414 cps for the high-pass.

When only one rolloff is being checked, the 3 db, 45-deg. ellipse is characterized by its height dropping from 2 to 1.4 in., while the width remains at 2 in. When you are checking two identical ones together, the 90-deg. ellipse is the one where it lies horizontal in its transition from sloping one way to the other (*Fig.* 4). You want to set the ellipse so the height of this horizontal one is exactly half its width. Without feedback, it will never be more than half the width, but it may be less.

You also need to get this 90 deg., 6-db point (which is what being half the height means) precisely at the  $\sqrt{2}$ -tocrossover frequency. Finally you add 6 db of feedback and the response moves into its correct form, characterized by the height of the horizontal ellipse being 1.4 in. high when it is 2 in. wide. Be sure to check the mid-band transfer pattern for 2 in. each way before you make each measurement.

You may fancy using a lot more than 6 db feedback in a tube stage, and in a transistor circuit, you will probably have no choice, because the interaction will prevent you from getting the 6-db, 90deg. combination that is only possible with identical *non-interacting* sections.

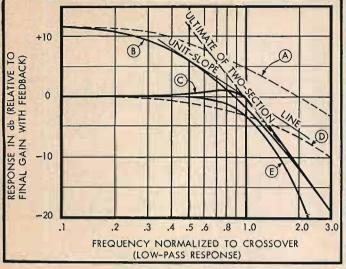


Fig. 11. Basic response relationships in the alternative method of constructing an 18 db/octave filter, using identical non-interacting sections in feedback loop. (A). Response of each section inside feedback loop. (B). Combined response of both sections without feedback. (C). Response of twosection part with feedback added. (D). Response of external section. (1). Over-all response, 18 db/octave.

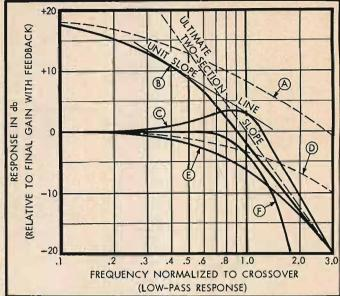


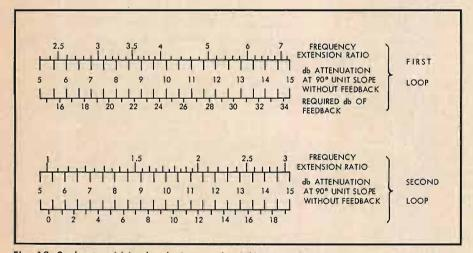
Fig. 14. Basic response relationships in the alternative construction of a 24 db/octave filter, using identical non-interacting sections inside feedback loop. (A). Response of each section inside feedback loop. (B). Response of both sections without feedback. (C). Response of two-sections with feedback added. (D). Response of each external section. (E). Combined response of both external sections. (F). Over-all response, 24 db/octave.

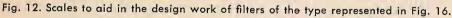
The ready-reference scale of Fig. 5 will help in this operation.

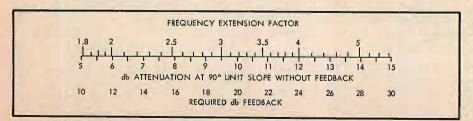
Either decide how much feedback you want to use, or find out (with the transistor circuit of Fig. 6) the minimum attenuation you can get at the 90-deg. point without feedback. From this, using

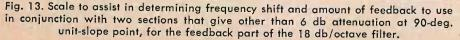
1.5

the appropriate scale on Fig. 5, find the frequency shift the feedback will give you. This enables you to calculate the frequency to which the 90-deg. point must be adjusted without feedback. The db attenuation at the 90-deg. point can easily be figured from the height of the









22

horizontal ellipse on the 'scope. Using a 2-in. reference size, the scale of *Fig.* 7 will give a quick reference for this.

Having adjusted the 90-deg. point to one of the frequency/attenuation combinations dictated by Fig. 5, all you have to do is to add the corresponding amount of feedback and your response should be right. To aid in calculating feedback values, Fig. 8 shows the relative feedback voltage or current, against the nofeedback input, for different amounts of feedback.

But in getting the feedback right, watch that the value of feedback resistor needed does not load the output circuit so as to change the equivalent response without feedback. This is most likely to prove a problem where the forward gain is not very high and an appreciable fraction of the output has to be fed back.

If, as may happen in transistor circuits, it is not economically possible to use feedback resistors high enough to avoid modifying the circuit resistance values, a modified approach may help. First find out, from the possible response without feedback, how much feedback you are going to need. Suppose this proves to be 8 db, next find the resistance value that will give you this much feedback in the pass band. Then get the response without feedback in the right place, by returning the feedback resistor you are going to use to ground instead of the input or output circuit and adjusting the rolloff values. Finally connect the feedback and you should have the right response. Figure 9 shows this sequence.

(Continued on page 65)

## The Musical Scale as an **Engineering Tool**

#### D. E. JOHNSON\*

While the musical scale is particularly familiar to musicians, it may not be so generally recognized that it is based on the logarithmic system in the same manner as are decibels.

HE USE OF LOGARITHMIC ratio units to express amplitude is common practice, but such units are seldom used for frequency. Perhaps the chief reason is the awkward size of the better known log frequency units. A chance relationship between the decibel and the musical scale makes consideration of the scale as an engineering tool well worthwhile.

#### **Development of Logarithmic Frequency Units**

As the art of telephony progress, the need for logarithmic amplitude measurement became evident. Several units were devised to meet the need. These units, such as the standard cable mile, the



Fig. 1. One octave, as it appears on a keyboard instrument, consists of twelve semitones.

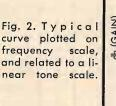
neper, and the decibel, were each carefully defined mathematically.

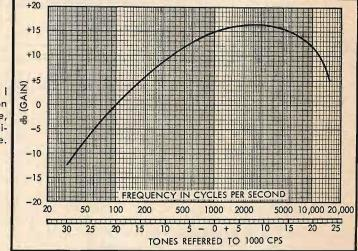
Exactly the opposite had taken place in the field of music centuries before. Logarithmic units of pitch were developed and used long before they could be defined. In fact, they were in use even before the relationship between pitch and frequency was discovered. The result was ambiguity and, quite often, error in the naming of the units.

Probably the oldest logarithmic fre-

\* Member of the Technical Staff, Western Electric Company, Winston-Salem, N.C.

AUDIO • SEPTEMBER, 1960





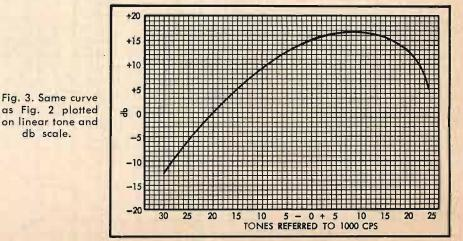
quency unit is the octave, which represents a ratio of 2 to 1. Ancient music was essentially melodic rather than harmonic. It consisted of tones sounded in succession rather than together. The ancients, however, did discover that any melody could be sung by two people at two different pitches, without discord. The required pitch relationship, which we now call an octave, became so well established that practically all of the many musical scales devised were subjected to an attempt to make them fit it. The octave was divided into five equal steps by the Javanese, into seven equal steps by the Siamese, into five unequal steps by the

Japanese, into several scales of five unequal steps each by the Greeks, and into many other scales<sup>1</sup> by many other peoples.

Our modern scale stems from the Greek scales by way of medieval monasteries<sup>2</sup>. Certain of the Greek scales were modified and used by the early Christian Church. The tones were given the letters of the alphabet r (gamma), A, B, C, (Continued on page 58)

<sup>1</sup> International Cyclopedia of Music and Musicians, New York: Dodd Mead and Company, 1952. <sup>2</sup> Hannah Smith, Music: How It Came To

Be What It Is. New York: Scribner, 1907.



db scale.

Company, 1952.

## **Graphical Solution to the Tracking Problem**

This method of determining optimum offset angle, optimum overhang, or the minimum distortion point will appeal to those who do not have the patience or equipment to make the more conventional measurements normally employed.

#### W. B. BERNARD\*

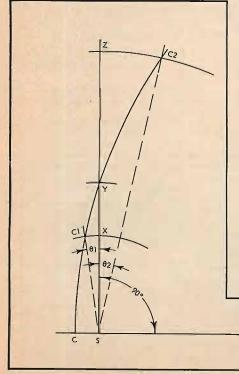
ITHIN THE LAST FEW YEARS there have been published a mathematical analysis1 and a graphical analysis<sup>2</sup> of the stylus tracking problem. The mathematical analysis of the problem is excellent but if you do not have the equations available when you wish to set up the new turntable and arm you still have the problem. The graphical solution referred to will show the errors but will not indicate the optimum overhang or offset angle for a given situation.

By making a change in the graphical solution it is possible to find easily the optimum overhang of the stylus and the

\* 3151 South Glebe Road, Arlington 2,

Pa.
 <sup>1</sup> Dr. John D. Seagrave, "Minimizing pickup tracking error." Audiocraft, December, 1956.

<sup>2</sup> F. J. Hennessy, "Tracking errors in record production." Wireless World, No-vember, 1958.



optimum offset angle. If we consider the record to be moving under the pickup arm the graphical analysis becomes much simpler and will yield the desired information needed for optimum adjustment of the arm. Let us start with a nonoffset arm to simplify the analysis in the beginning. Referring to Fig. 1, the point P is the point about which the arm pivots, or in this case, the point about which the rest of the record playing assembly pivots underneath the arm. Point S represents the stylus which moves laterally in the direction of the line SYZ when subjected to the action of the undulations of the record groove. A circle of radius SX, of which the arc  $C_1$  X is a part, represents all possible positions of the center of the turntable when the stylus is at the minimum playing radius and a circle of radius SZ, of which the arc  $Z C_2$  is a part, represents all possible positions of the center of the turntable when the stylus is at the maximum playing radius on the record.

For a non-offset arm the optimum tracking is obtained when the stylus "underhangs" the center of the turntable. In the case illustrated in Fig. 1 the underhang is represented by the distance CS. The arc C,  $C_1$ ,  $C_2$  represents the path of the center of the turntable as it moves under the pickup arm with the underhang CS. This arc crosses the arc representing the minimum playing radius at  $C_1$  and crosses the arc representing the maximum playing radius at  $C_2$ . The line  $C_1S$  represents a radial from the center of the turntable to the stylus and therefore is the direction in which the stylus should be moved by the record when the stylus is at that radius. Since the line SZ represents the direction in which the stylus is free to move, the angle  $C_1SX$  represents the tracking error at the minimum playing radius. Similarly the angle  $C_2SZ$  represents the tracking error when the stylus is at the maximum playing radius. For any other playing radius the error can be found by measuring the angle from the line SZ to a line connecting point S with the intersection of an arc at the radius under consideration and the arc C,  $C_1$ ,  $C_2$ . Thus we see that at a playing radius equal to SY there is no tracking error.

By using an offset in the end of the pickup arm it is possible to have a zero tracking error at two radii and to greatly reduce the error at other radii in comparison to errors obtainable with a nonoffset arm. Figure 2 is a graphical plot of the determination of errors for an arm with an offset angle of  $\phi$  and an overhang of SC. In this case, line SZ represents the direction in which the stylus is free to move and the arc C C1 Cz C3 represents the path of the center of the turntable under the overhang of SC. The arc W C, represents the smallest playing radius and the arc  $Z C_s$  represents the maximum playing radius. The lines from S to the intersection of the arc C C1 C2 Cs with the radius under consideration represents the proper line of motion for the stylus when it is at these points. As in Fig. 1 the tracking error at a given radius is the angle between line SZ and the line representing the correct direction of motion for the stylus. Thus the error at the minimum radius is the angle  $C_1SZ$  which we have labeled  $\theta 1$ , and the error at the maximum radius is  $C_sSZ$  which is labeled  $\theta 3$ . There is a maximum error of the other sign at a (Continued on page 76)

Fig. 1. Graphical diagram as described by the author as it appears for a straight arm.



Dramatically new in styling and components. Totally improved in concept.

Jensen presents the brilliant new Galaxy\* III—a stereo system creatively designed with big speaker full-range stereophonic sound combined with the finest in furniture styling . . . all within a fraction of the space used by conventional stereo systems. As you see, one center speaker combines with two matching "Satellite" speakers to create brilliant panoramic stereo sound.

Jensen chooses only the finest "style woods" for their exclusive Decorator Group cabinetry. The woods are mated with graceful furniture designs to fit the mood of your home—whatever it may be. You may choose from smart modern Danish in warm Walnut, subtle Contemporary in clean Limed Oak, elegant Traditional in rich Mahogany, authentic Provincial in lustrous Cherry, or a special unfinished utility model. Jensen's world-wide acceptance as the finest name in high fidelity speakers assures you of superlor-quality components carefully matched

#### GALAXY III STEREO SYSTEM ...

Featuring a new advanced-design 12" FLEXAIR\* woofer with SYNTOX-6\* magnet to reproduce the bass from 20 to 350 cycles from both channels and to add a touch of center fill for full sound scope. Two satellites placed on shelves or "pinned up" on walls from 8 to 20 ft. apart carry specially developed eliptical midrange speakers and compression supertweeters extending smoothly to the limits of audibility and produce the stereo spread.



and balanced to provide the finest home speaker systems ever produced. Visit your high fidelity center and see the Jensen Galaxy III stereo system soon. Hear a demonstration of the rich full-range sound. You will find it a rewarding experience.

Galaxy III furniture model—\$229.50 (without base) unfinished model—\$195.50 consolette base—\$9.95

Division of the Muter Co. / In Canada: Renfrew Electric Co., Ltd., Toronto In Mexico: Universal De Mexico, S.A., Mexico D.F.

(\*) T. M.

Write for Free Illustrated Brochure "KU"

## I Married a Hi-Fi Addict

by

#### ALICE BROOKS\*

Relatively few wives are as good-natured about their husband's hobby as this one who authored this typical saga of the gradual creation of the family's first home system.

HE OTHER DAY, having run out of Good Housekeepings and Ladies Home Journals, I picked up my husband's copy of AUDIO and idly began to look at the pictures, for being a mere woman I generally find the text a bit difficult to understand.

This time it was different—I found a very amusing article by J. Gordon Holt entitled "What is High Fidelity?" which was right up my alley. The very preface of the article marked it as mine:

"All hitherto published explanations of high fidelity have been written for the specific purpose of confusing the novice hi-fi enthusiast and frightening away the would-be hi-fi enthusiast. Here at last is the hi-fi primer to end all hi-fi primers, written in the simplest of terms and sugar-coated for the person who likes to daydream while reading."

My only wish is that I could have read it several years ago.

To most women, and to a great many men too if they'll admit it, the term "hi-fi" is just another name for a radiophonograph. They realize that they'd like to own one because it is better than the set they bought ten years ago, but they don't know why it is better. Those who have recently acquired a high-fidelity component rig enjoy the fuller, richer tone of the music, the greater range and the sense of being present in the same room as the orchestra or artist. But, again, most of these don't know why they enjoy it more and—let's face it—don't particularly care.

I didn't particularly care either until my husband was bitten by the hi-fi bug five years ago.

#### Winter in the Yukon

At the time we were living at Whitehorse in the Yukon Territory where there is no television and recreation is somewhat limited during the long winter months. Most of the inhabitants develop an interest or hobby of some sort which is apt to be more active than it would be "outside."

My husband and I have always been

\* 34 Bourkewood Place, Winnipeg 12, Manitoba. somewhat longhair in our choice of music and gravitated towards those of similar taste at Whitehorse. One of our new friends, as a hobby, had built his own hi-fi set from components and some of these were built from kits in a kind of prefabricated manner. My husband, although limited in radio or electrical experience, became intensely interested.

At the time, however, we weren't in a financial position to go right out and buy all the components for a music system and so we started accumulating the parts (pardon me, components) one at a time.

Mr. Holt in his article described components in this way:

"A high-fidelity system may be visualized as a chain with a phonograph pickup at one end and a listener at the other end, with sausage-like links, called components, in the middle."

Our first component was a large speaker, which I later discovered had cost quite a lot of money. If I had known then how much it cost, it would probably have been our last component.

However, there we were with a speaker —a thing of dubious beauty and not much joy all by itself.

About six months after we acquired the speaker, we were transferred from Whitehorse to Trenton in eastern Ontario and, on the way through the States, we stopped at a factory which makes radio and hi-fi kits and picked up two containing the parts for an amplifier and something called a preamplifier. The need for both has been explained to me many times, but I guess I just don't have the right kind of mind. I do realize, however, that they must both be necessary or they wouldn't be there—and there they are.

It was some time before we got settled into a permanent home in Trenton and the kits were finally assembled. This, by the way, was about a year after we got the speaker, or first component.

By this time, I was beginning to realize that this was all costing money, and probably quite a bit, but we now had such an investment in our three components that it seemed easier to go along with the whole thing than to bring it to an unpleasant head. In my silly female way I asumed that we were nearing the end. Ha!

The next item for the set was another speaker. It seems that the big one, a combination middle-range speaker and woofer, captures the middle range and brings out the bass response just dandy, but a small speaker, called a tweeter (no less important because of its size and, I was assured, much lower cost), is necessary to capture those high, high notes. I think I could have done without the tweeter and the high, high notes, for as Mr. Holt says:

"Woofers are preferred by people who do not like treble tones, such as women." How true.

Now, just in case you've not been following too closely and have gotten lost among the components, we now possessed two speakers, a preamplifier and an amplifier and it had only taken a year and I don't know how much money. (I've never inquired too closely into the cost of the set—I really prefer not to know.)

Looking back the sequence of events gets a bit hazy, but I think the next items we bought, on a trip to Syracuse, N.Y., were a turntable and an AM tuner. I know we got the tuner in Syracuse because it worked beautifully in a large city with several broadcasting stations, but didn't in Trenton, a small city with only one. The trouble was that it brought in too many distant stations and they all ran together—something to do with "sensitivity" or "selectivity"—well, anyway, it didn't work worth a darn. We live in Winnipeg now where there are six local stations and it operates quite efficiently.

#### The AM Tuner—What it Does

Oh, by the way, I discovered that an AM tuner is the same thing as a plain, ordinary radio, without an amplifier and speaker. You wire it into the music system when, as and if it is ever finished, and out comes music and people talking. The turntable was pice but it did.'t

The turntable was nice, but it didn't have a pickup arm.

Back to Mr. Holt:

"The pickup picks up the bends in a (Continued on page 60)

# from Melntosh

... the finest performance available

## the MacKit 30 A 30-Watt Unity Coupled Amplifier Kit\*



\*Identical to the renowned McIntosh MC-30 Amplifier

Price \$120

Enjoy the wonderful experience and satisfaction of putting the finest amplifier together yourself.



Now available at Franchised McIntosh Dealers

## "Circuit Sentry" Protects Tubes in P.A. Amplifier

Simple protector circuit added to conventional amplifier prevents damage to output tubes in case of shorts on the loudspeaker line.

#### J. LEVITSKY\*

N MOST COMMERCIAL and industrial public address systems utilizing fairly high power amplifiers, break-down of the amplifier output tubes often results from a short or a severe overload of the speaker line. In many such systems, the amplifier feeds power via the 70-volt line to numerous speakers distributed over wide areas, each speaker being provided with its own separate matching transformer. Under such conditions, due to the long runs of line and a large number of components connected across it,

\* Chief Engineer, Fanon Electronic Industries, Inc., 439 Frelinghuysen Ave., Newark 12, N. J.

TABLE I			
Power Output	Input Signal	Normal Plate	Shorted-Output
watts	volts	Dissipation, watts	Dissipation, watts
5	.08	19.8	57.2
10	.13	21.8	73.7
20	.19	23.0	81.5
30	.24	25.0	81.8
40	.29	28.3	82.1
50	.31	30.2	84.8
60	.34	27.3	83.5
70	.38	24.5	82.2

partial or complete shorts may occur rather frequently.

The severity of the problem can be seen by a glance at the data in Table I.

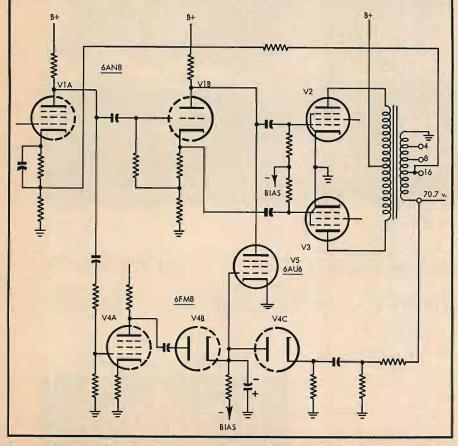



Fig. 1. Schematic of final stages of typical P.A. amplifier to which the "Circuit Sentry" has been added (enclosed in dotted lines) to remove signal in case speaker line becomes shorted.

This data was taken with the Fanon 70watt amplifier (model 3370), employing two EL-34 power output tubes, operating in class AB<sub>1</sub>. Columns 1 and 2 show the audio power output for different levels of input under normal trouble-free conditions. Column 3 shows the corresponding power dissipations per tube under the same conditions. Column 4 shows the tube dissipations for the same levels of input signals, with the 70-volt line shorted to ground. Since the average audio power output of a P.A. amplifier may be somewhere between 25 and 30 per cent of its peak output, when signal is being applied, the data in column 4 indicate that if a short occurs in the speaker line, each tube is dissipating roughly three times its maximum rated power. Even if a high-resistance short takes place, say about 25 per cent of the rated load, the dissipation in each tube is much higher than the maximum allowable, as shown in Fig. 4.

The reason for this very high dissipation in a class B or AB type amplifier under conditions of a speaker-line short are two-fold. One reason is that with the speaker line shorted, the plate-to-plate impedance of the output transformer primary is very low, and therefore the signal plate voltage variation is quite small. The plate dissipation is therefore much higher than normal, since under normal conditions the plate voltage varies over a wide range.

The second reason is that most amplifiers employ negative feedback in order to improve stability, minimize distortion, and so on. With the speaker line (Continued on page 74)



## CLASSICS THAT MADE THE HIT PARADE

#### DETAILS OF THE PROGRAM

"Classics that Made the Hit Parade" includes these popular symphonic themes:

Borodin	Polovtsian Dances from Prince Igor (Stranger in Paradise)
Tchaikovsky	Symphony No. 5 in E (Moon Love)
Waldteufel	Espana Waltz (Hot Diggity)
Chopin	Polonaise No. 6, in Ab Major (Till the End of Time)
Tchaikovsky	Symphony No. 6 in B (The Story of a Starry Night)
Rachmaninoff	Piano Concerto No. 2 in C Minor (Full Moon and Empty Arms)
Chopin	Fantasie Impromptu in C# Minor (I'm Always Chasing Rainbows)
Tchaikovsky	Romeo and Juliet Overture (Our Love)

#### DETAILS OF THE OFFER

This exciting recording is available in a spe-cial bonus package at all Audiotape dealers. The package contains one 7-inch reel of Audiotape (on 1½-mil acetate base) and the valuable "Classics that Made the Hit Parade" valuable "Classics that Made the fift Farade program (professionally recorded on Audio-tape). For both items, you pay only the price of two reels of Audiotape, plus \$1. And you have your choice of the half-hour two-track stereo program or the 55-minute monaural or four-track stereo versions.

......................

See your Audiotape dealer now.

#### - a new bonus reel from Audiotape

Some of our greatest popular songs - hits like "Full Moon and Empty Arms," "Till the End of Time," "Stranger in Paradise" - took their melodies from the classics. Eight of these lovely themes-in their original classical setting – are the basis for "Classics that Made the Hit Parade," a program with strength, variety, and, of course, rich melodic beauty.

This unusual program, professionally recorded in sparkling full fidelity on Audiotape, is available RIGHT Now from Audiotape dealers everywhere. (And only from Audiotape dealers.) Ask to hear a portion of the program, if you like. Then, take your choice of a halfhour of two-track stereo, or 55 minutes of four-track stereo or dual-track monaural sound - all at 7½ ips. Don't pass up this unique opportunity.

"Classics that Made the Hit Parade" makes an ideal addition to Audio's first two bonus reels, "Blood-and-Thunder Classics" and "High Spirits," still available at Audiotape dealers.





"it speaks for itself"

AUDIO DEVICES, INC., 444 Madison Ave., N. Y. 22, N. Y. In Hollywood: 840 N. Fairfax Ave. . In Chicago: 5428 N. Milwaukee Ave.



## Checking Frequency Response, Equalization, and Azimuth

HERMAN BURSTEIN\*

Checking the performance of a tape machine to maintain it in optimum condition requires making a series of tests. The methods of making them and of evaluating the results are all described here.

HEN SOUND REPRODUCTION is faulty, various checks of the tape machine's performance are obviously needed. More than this, the meticulous audiofan may wish to keep a step ahead of impaired performance by having his tape machine checked periodically, however well it may be working at the time. Accordingly, it is the purpose of this article and the following one to discuss basic tests of tape recorder performance. The present article deals with the inter-related factors of frequency response, equalization, and azimuth. The next article will deal with checks of other aspects of performance, including bias current, distortion, signalto-noise ratio, record-level indication, wow and flutter, tape speed, erasure, and head height.

In these days when very good audio test equipment, such as vacuum tube voltmeters, oscillators, oscilloscopes, distortion analyzers, and the like, can be had in kit form at modest prices, it is not unusual to find the audiofan possessing some of these instruments or able to borrow them from friends. Therefore this article is aimed in part at the audiofan in a position to make instrument checks of his tape machine.

But this is not meant to suggest that the serious audiofan should go out and purchase or otherwise obtain access to test equipment if he has not already done

\* 280 Twin Lane E., Wantagh, N.Y.

30

so. In most instances the owner of a tape machine will rightfully turn to a qualified technician for a check of performance. Nevertheless, a comprehension of testing procedures may stand him in good stead, and therefore this article is aimed equally at the latter type of owner. If he knows what should be checked and how to check it, there is a better chance of his wants or needs being met by the technician, at least in part because the two speak the same language. The knowledgeable audiofan is in a position to ask the right questions and to profit by the answers.

The testing techniques to be discussed are basic procedures that apply to the majority of tape recorders in home use. It should be noted, however, that because of variations in the design of various brands and models of tape machines, the *specific* procedures may be somewhat different for certain tests. Hence the audiofan who plans to probe the operation of his machine is well advised to obtain a service manual from the manufacturer.

#### **Frequency Response**

The effects of azimuth alignment, bias current, dirty heads, tape-to-head contact, and other factors upon frequency response have been discussed in earlier articles. It is presumed that all these have been attended to before checking frequency response, or else that they will be attended to as the result of checking frequency response.


In checking frequency response we may be concerned with (1) over-all response, namely the result of recording and playing back audio signals; (2) playback response only; (3) with both over-all response and playback response. If a tape machine is used only for playback of recorded tapes, over-all response is obviously not a consideration. On the other hand, although a machine is used for recording as well as playback, one will still be interested in playback response in itself if he plans to play recorded tapes. It is quite possible for a tape machine to have relatively flat record-playback response, yet fall quite wide of the mark in playing recorded tapes.

The best course in checking playback response is to use a test tape. It is not sufficient to check playback equalization, namely the frequency response of the playback amplifier, to ascertain whether this equalization conforms to a standard curve. By playing a test tape one takes into account not only the playback equalization but also the characteristics of the playback head, which tend to produce treble losses, and other factors that may affect frequency response, such as the cable from the head to the playback amplifier.

Using a test tape, it is quite difficult and generally unsatisfactory to check

AUDIO • SEPTEMBER, 1960

The testing techniques to be discussed



#### AT NORMAL LISTENING LEVELS THE ONLY MEASURABLE DISTORTION COMES FROM THE TEST EQUIPMENT!

Measuring intermodulation, harmonic or phase distortion on the new Citation Kits can be a unique experience for any engineer. He will find that at normal listening levels the only measurable distortion comes from the test equipment.

But let's put the numbers away. The real distinction of Citation is not in its specifications — remarkable as they are. It is, rather, in its performance — which goes well beyond the point of numbers. *Citation actually* sounds recognizably best. The "Citation Sound" has created so profound an impression, that the words have become part of the language of high fidelity.

In AUDIO MAGAZINE, editor C. G. McProud, wrote: "When we heard the Citations, our immediate reaction was that one listened through the amplifier system clear back to the original performance, and that the finer nuances of tone shading stood out clearly and distinctly for the first time." The basic quality of the "Citation Sound" was summed up by the Hirsch-Houck Labs in HIGH FIDELITY: "The more one listens...the more pleasing its sound becomes." Another glowing tribute to Citation and its talented engineering group, headed by Stew Hegeman (shown above), came from Herbert Reid who said in HI-FI STEREO REVIEW: "Over and above the details of design and performance, we felt that the Citation group bore eloquent witness to the one vital aspect of audio that for so many of us has elevated high fidelity from a casual hobby to a lifelong interest: the earnest attempt to reach an ideal – not for the sake of technical showmanship – but for the sake of music and our demanding love of it."

THE CITATION I, Stereophonic Preamplifier Control Center... \$159.95; Factory-Wired ... \$249.95; Walnut Enclosure, WC-1... \$29.95.

THE CITATION 11, 120 Watt Stereophonic Power Amplifier... \$159.95; Factory-Wired... \$229.95; Charcoal Brown Enclosure, AC-2... \$7.95. All prices slightly higher in the West.

kardon

For a complete report on these remarkable instruments, write Dept. A-9, Citation Kit Division, Harman-Kardon, Plainview, N. Y.

Build the Very Best **ITATION KITS** by harman

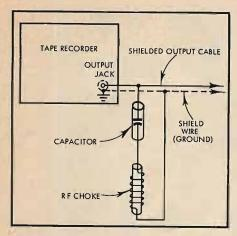


Fig. 5. Method of connecting a bias trap across output.

cause after various frequencies are recorded, the tape must be rewound and then played back. Accordingly, it may be desired to check a minimum number of frequencies spanning the audio range. However, these frequencies should be no more than about an octave apart. The following ten frequencies would provide a fairly satisfactory measure of response: 30, 50, 100, 200, 500, 1000, 2000, 5000, 10,000, and 15,000 cps.

A more thorough check of frequency response, one that is more likely to uncover significant peaks or dips, might use the following frequencies: 30, 50, 70, 100, 200, 300, 500, 700, 1000, 2000, 3000, 5000, 6000, 7000, 8000, 9000, 10,000, 12,000, and 15,000 cps. Note the emphasis on the 5000 to 10,000 cps region. In the attempt to achieve response out to 15,000 cps, some machines peak excessively in the region of 5000 to 10,000 cps. This is illustrated in Fig. 4. Curve A shows over-all response that is only 3 db down at 15,000 cps but at the cost of a 5 db peak at 8000 cps. Curve B is smoother, having a peak of only 2 db at 8000 cps, although response is therefore down 6 db at 15,000 eps. By and large, Curve B provides more accurate reproduction and better listening.

It is vital that the test frequencies be recorded at a level at least 20 db below the maximum permissible recording level as indicated by the record-level indicator. The procedure would be to feed in a tone, say 1000 cps, that causes the indicator to read maximum-the eye to close in the case of an electronic indicator, or the pointer to read O VU or slightly higher in the case of a VU meter. Then the signal of the audio oscillator would be reduced 20 db (or more) as measured by a VTVM connected directly to the oscillator. This signal reduction is imperative to avoid overloading the tape at high frequencies due to the large amount of treble boost incorporated in the record amplifier. (In the case of program material, the highs are usually much lower in level than the mid-frequencies, so that tape overload is thereby avoided.)

When checking frequency response of a tape machine with separate record and playback heads, there is no problem in keeping track of the frequency being tested. But there is a problem of frequency identification when checking a machine that uses a record-playback head, because all the frequencies must be recorded, the tape rewound, and then played back. One method of frequency identification is to intersperse voiced announcements with a microphone, and to monitor the tape playback with a speaker. However, this is laborious. Another technique is to "mark" several key frequencies, say 100, 1000, and 10,000 cps. This can be done by turning the oscillator on and off several times when each of the key frequencies are recorded, causing the VTVM pointer to fluctuate in playback as an indication that a key point has been reached in the schedule of recorded frequencies. Monitoring the tape with an oscilloscope can serve in identifying the test frequencies.

While testing frequency response is on the whole much easier in the case of a machine with separate record and playback heads, because one can record and play back simultaneously, there tends to be one drawback. This concerns pickup of bias current at the output jack of the tape machine. Hence the VTVM may be reading not only audio signal but also bias signal, preventing an accurate measurement of frequency response. Bias current, which typically lies between 50,000 and 100,000 cps, has radio frequency characteristics and therefore is apt to appear at various places, including the output jack. This tends to be especially true in compact home machines, where the record and playback amplifiers are very close together and it is difficult to shield adequately against radiation of the bias frequency. The fact that it is necessary to check frequency response at a level at least 20 db below maximum permissible recording level aggravates the problem.

To prevent bias current reaching the VTVM in significant quantity, one can connect a simple, inexpensive bias trap across the output jack, as illustrated in Fig. 5. This consists of an r.f. choke and a capacitor in series between the high side of the output jack and ground. If the resonant frequency of these two components corresponds to the bias frequency, the latter will be shorted out to ground. A garden variety 2.5 millihenry choke and a capacitor in the range of 1000 to 4000 µµf (micromicrofarads) will cover the range of 50,000 to 100,000 cps, wherein the bias frequency probably lies. Given the bias frequency (as stated by the manufacturer of the tape machine), one can calculate the required capacitor from the formula  $C = 1/\pi^2 f^2 L$ , with C representing the capacitor in farads, f the frequency in cps, and L the the inductance in henries of the choke. This formula can be stated in more convenient terms as approximately C = 25,- $000/f^2L$  with C in  $\mu\mu f$ , f in kilocycles (thousands of cycles), and L in millihenries.

If the calculated capacitance calls for a non-standard value of capacitor, one may try using several capacitors of the nearest standard value; due to their tolerance, one or the other may fall sufficiently wide of nominal value to achieve maximum attenuation of the bias current. In most tape machines it is possible to change the bias frequency by adjusting the slug in the oscillator transformer. One could adjust the oscillator frequency to coincide with the resonant frequency of the bias trap, but this is unwise. Changes in bias frequency can change the amount of bias current going through the record head and thereby alter the distortion and frequency response of the tape recorder. Also, changes in bias frequency (upward) tend to decrease the

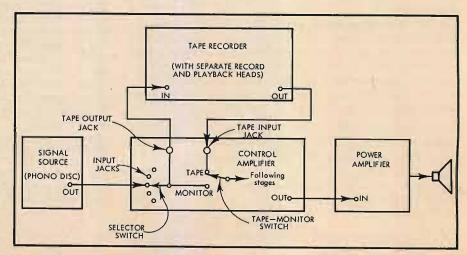


Fig. 6. Set-up for checking record-playback response by comparing playback signal with original source.

## **DESIGN ADVANCE in MICROPHONES**

# from ALTEC...

#### 685A CARDIOID STUDIO MODEL

Offering flat frontal response, 40-16,000 cycles with average front-to-back discrimination of 18 db over entire frequency range. 3 impedances selectable from cable plug. Output level of -54 dbm/10 dynes/cm<sup>2</sup>. Slip-on adapter. Deluxe storage case. Calibration curve chart is supplied with this model. Price: \$96.00 net. introducing great new improvements in performance

Big news of the year in microphones is Altec's recent introduction of a new concept in microphone design. From Altec's great experience in engineering and manufacturing broadcast equipment and extensive acoustical research, comes a breakthrough development which introduces notable improvements in microphone performance and styling. This unique design incorporates Altec's famous sintered bronze filter for unmatched protection against moisture, contaminants,

and blast—and Altec's new rugged "golden" diaphragm with its remarkably smooth, wider response and output. Individual certified calibration curve chart is provided with models 684A and 685A. Make a comparison; it is convincing proof that feature for feature—Altec offers the year's best value in microphones. True professional quality from Altec—the best you can buy, no matter what price you have in mind. For more detailed technical information and specifications, write to Dept. ADM-3.

 684A OMNIDIRECTIONAL STUDIO MODEL. Uniform response over 35-20,000 cycles. High output of -55 dbm/10 dynes/cm². Slip-on adapter. Deluxe storage case. Calibration curve chart is supplied with this model.

 Price: \$81.00 net.

ALTEC LANSING CORPORATION A subsidiary of Ling-Temco Electronics, Inc. 1515 Manchester, Anaheim, California 161 Sixth Avenue, New York 13, N.Y.



M20 "LIPSTICK" CONDENSER SYSTEM. Just

3<sup>1</sup>/<sub>8</sub>" x <sup>5</sup>/<sub>8</sub>", this small versatile microphone is widely used in laboratory record-

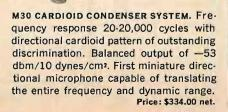
ing because of its extreme sensitivity as

well as broadcast studios. Balanced out-


put of -48 dbm/10 dynes/cm2. Omni-

directional pick-up pattern.





www.americantadiobistory.com



686A DYNAMIC LAVALIER MODEL. Just 3<sup>1</sup>/<sub>2</sub>" long, weighing 3 ounces (not including cable and plug). Uniform response over 70-20,000 cycles. 2 impedances selectable at cable plug. Includes 24 feet of cable, neck cord with slip-on adapter and tie clip. Deluxe storage case. Price: \$54.00 net.

where the second

Price: \$236.00 net.

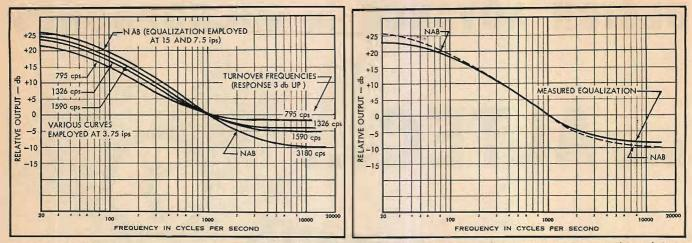


Fig. 7. (left) Playback equalization curves. Fig. 8. (right) Typical measured playback equalization into a tape machine claiming adherence to the NAB curve.

effectiveness of the erase head. One will probably find that even though the resonant frequency of the bias trap is not exactly the same as the bias frequency, nevertheless sufficient attenuation will take place to prove satisfactory.

In the absence of test equipment, one can nevertheless make a fairly good evaluation of a tape machine's over-all frequency response by recording the music from a phonograph disc of good quality and wide range, and then comparing the tape playback with the disc. If the tape machine has separate record and playback heads, one can immediately compare the incoming signal (from the record) with the playback signal, provided that the control amplifier of the audio system has a tape-monitor switch, as illustrated in Fig. 6. Otherwise, and in the case of a machine having a recordplayback head, it is necessary to record the tape, rewind it, and compare the tape playback with a replay of the disc.

With a little experience, one can learn to synchronize the two. Play a few measures of the recorded tape and stop the machine at an easily recognized point in the music. Start the record, and when it reaches the same point in the music, start the tape machine again. Switch between the tape machine and the phono disc by means of the selector switch in the audio system. If the record and the tape are not fully synchronized, either slow down the record by pressing a finger against the edge or slow down the tape by briefly turning the transport motor off and then on.

#### Equalization

As brought out in earlier articles, the tape recorder employs large amounts of equalization to compensate for bass and treble losses that occur in the recordplayback process. If a test of tape recorder performance reveals that frequency response is deficient in playback or over-all, then one of the things we wish to check in order to learn the cause is the equalization in the record and playback tape amplifiers.

A check of playback equalization can enable us to ascertain fairly well whether the tape machine meets a standard playback characteristic, such as the NAB curve. Figure 7 shows the NAB playback curve, commonly used at 15 and 7.5 ips, as well as three curves that have been or are being used at 3.75 ips. If the measured equalization shows insufficient cut (referred to 1000 eps) in the upper treble range, there may be a very good reason, namely that the remaining treble cut is produced by the playback head and possibly other circuit elements. If the measured equalization shows insufficient bass boost, again there may be good reason. For one thing, the NAB standard permits response to be 4 db down at 50 cps. For another, the playback head may behave in a manner that causes some bass boost; a small head tends to behave in the same manner as its gap at very low frequencies, where the head as a whole is small relative to the wavelength recorded on the tape. Figure 8 shows the measured equalization that one might typically find in a machine of good quality, operating at 7.5 ips. There is somewhat less bass boost than called for by the NAB curve, and there is somewhat less treble cut (referred to 1000 cps) to compensate for high frequency

losses due to the playback head. On the other hand, note that between 100 and 10,000 cps the measured equalization corresponds to the NAB curve, which presumes the use of an "ideal" playback head.

If the measured playback equalization comes within  $\pm 2$  db of the NAB curve or other given curve between 100 and 10,000 cps, this may be considered excellent; within  $\pm 3$  db is good. At 50 cps, the measured bass boost should not be more than 4 db below that of the standard curve. At 15,000 cps, the measured treble cut should not be more than 4 db in excess of the standard curve; taking into account the likelihood of head losses, the measured treble cut should probably be no greater than the standard curve.

The technique commonly used to measure playback equalization is shown in Fig. 9. The signal is inserted into the playback amplifier through the playback head in order to take into account high-frequency losses due to winding capacitance of the head, as well as other circuit capacitances. The signal is taken from a voltage divider made up of  $R_1$  and  $R_2$  in order to present a very small signal (on the order of 1 millivolt or less) to the head and thereby prevent overloading the playback amplifier. The gain control of the audio oscillator should be ad-

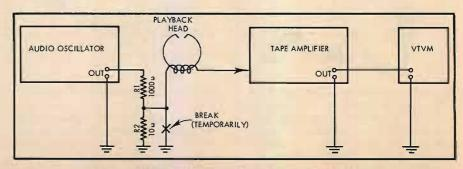


Fig. 9. Set-up for measuring playback equalization.

## COLLARO INTRODUCES A NEW THREE MOTOR, THREE SPEED TAPE TRANSPORT MECHANISM

**Professional quality now at a popular price!** Here is a tape transport combining typically British top quality performance, ease of handling and truly unique economy. Utilizing the three motor design, usually confined to only the most expensive equipment, this newest Collaro unit offers the user perfect tape handling at speeds of 1%, 3%, and 7% ips. Now you can enjoy a versatile quarter track stereo/monaural recorder-reproducer, with separate heads for erase, record, and monitoring. Suitable amplifiers are commercially available for recording. Particularly with the growth of high fidelity quarter track pre-recorded tapes, this new Collaro tape deck, when equipped with a reproduce head only, offers an unusual opportunity for maximum musical enjoyment at a minimum investment.

It utilizes your existing high fidelity music system — connects to the magnetic cartridge input—thereby eliminating expensive additional electronics.

Three motor drive provides more versatile tape handling, while reducing the number of mechanical parts normally found in single motor mechanisms. The result—greater reliability and smoother operation • Reel size up to and including 7" diameter, band type brakes, low wow and flutter • Three fully shielded motors to reduce magnetic and electrostatic fields • Head configurations are available to suit individual requirements • Unit equipped with six jacks for input and output circuits.

ww.americananadiohistory.

All this at prices starting as low as \$99.50. For information on the Collaro Tape Transport Mechanism and Collaro record changers and turntables, write Dept. A-9, Rockbar Corp., Mamaroneck, N.Y.



AUDIO • SEPTEMBER, 1960

RC-20

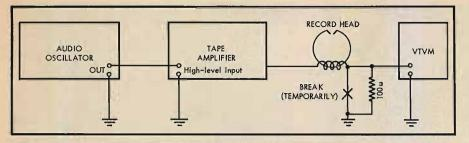


Fig. 10. Set-up for measuring recording equalization.

justed so that the playback amplifier delivers no more than about 1 volt output. Maximum output will occur at the bass end, with decreasing output as frequency rises. In the case of NAB equalization, there is 36 db of emphasis of the extreme bass relative to the extreme treble. In other words, if signal output is 1 volt below 50 cps, then the output will be only about 16 millivolts at 15,000 cps. Hence a sensitive VTVM is required. If a sufficiently sensitive VTVM is not available, one may increase the signal input into the head at a mid-range frequency, say 500 cps, and take into account the amount of signal increase in measuring output of frequencies from 500 cps upward. Bnt, as stated before, the signal input should not cause signal output to exceed 1 volt.

Figure 10 shows the procedure commonly used to measure record equalization, which may be compared with the record equalization curve-treble boostspecified by the manufacturer of the tape machine. (At a given speed, record equalization varies somewhat from one tape machine to another according to the manufacturer's decision as to the bias current that achieves the optimum combination of low distortion and extended treble response.) A low-value resistor, typically 100 ohms, is inserted between the ground lead of the record head and ground. As signals of varying frequency are fed into the record amplifier, voltage measurements are taken across the resistor to indicate the equalization characteristic.

If the VTVM does not have sufficient sensitivity, it may be feasible to use a 1000 ohm resistor instead. The important thing is that the resistance be small at all frequencies compared with the impedance of the head and other circuit elements (including plate resistance of the tube that drives the record head and the "constant current" resistor between the plate of this tube and the head). To be on the safe side, however, a 100-ohm resistor and a sensitive VTVM should be used. Before taking measurements of the equalization charactristic, it is necessary to remove the oscillator tube. Otherwise one will be measuring bias current, which is several times as great as the audio current that flows through the record head.

If record or playback equalization departs significantly from the prescribed curve, it may be possible to correct the situation readily by means of a control incorporated in the tape amplifier for this purpose. Such controls ordinarily are found only in machines of semi-professional and professional caliber. The less expensive machines generally incorporate fixed instead of variable equalization, and it becomes necessary to replace components, namely a resistor, capacitor, or inductance, in order to change equalization. This is usually a task for a service technician.

If playback response has been checked out as satisfactory (including equalization of the tape amplifier plus characteristics of the head and other circuit elements), and if bias current has also been checked out as correct (discussed in a following article), but it appears that record equalization requires adjustment, the proper procedure is to make the adjustment such that over-all response is as flat as possible. This may be somewhat more laborious than conforming the record equalization to the manufacturer's specified curve, particularly if the tape machine employs a record-playback head, so that it is necessary to rewind the tape before it can be played and checked for over-all response. However, adjusting on the basis of overall response allows for slight deviations in bias current and for the characteristics of the particular head and tape one is using, whereas conforming to the manufacturer's record equalization may result in performance that, although good, is not as good as could be.

To avoid the possibility of overload in checking record equalization, the signal input to the record amplifier should be kept low enough to prevent the recordlevel indicator from exceeding a normal reading at any frequency.

## **Azimuth Alignment**

To assure that the gap of the head is at right angles to the length of the tape, many tape machines provide for facile azimuth adjustment by simply turning one of the screws that fastens the head to the tape deck. Turning the screw up or down causes the head to tilt in one direction or the other. There are three ways in which the operator can check for azimuth alignment of the playback head or of a record-playback head:

1. The simplest and least expensive is to make the adjustment by ear when listening to a commercial prerecorded tape known to have wide frequency range. The head is tilted for maximum brilliance of sound.

2. The standard procedure is to employ an azimuth alignment tape, of which there are a number on the market. These tapes contain a high frequency tone, such as 7500 or 10,000 cps. A VTVM is connected to the output of the tape machine, and the head is adjusted for maximum output while playing the test tape. One should be on the watchout for "false peaks"—minor peaks on either side of the major peak indicated by the VTVM. One can also adjust on the basis of listening to the azimuth tone.

3. A laboratory technique, employed in making an azimuth test tape, consists of the following complex and time-consuming "absolute" procedure. Using an audio oscillator as the signal source, a high-frequency tone is recorded by means of the playback head one wishes to align. This tape is played back with the base instead of the coating against the head. A weak but measureable playback signal will be obtained. The playback head is adjusted for maximum output. Then the head is returned to a point half-way, as nearly as one can judge, between its first position and the second position; a half-way adjustment is called for because the azimuth error in playback is in the opposite direction of that in recording, as illustrated in Fig. 11. The procedure is repeated a number of times, until it is found that adjusting the head in playback results in no signal increase.

If the tape machine employs a separate record head, the playback head is aligned first. Then the record head is adjusted so that maximum output is obtained when recording and simultaneously playing back a high-frequency tone.

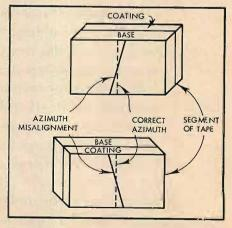


Fig. 11. Reversal of direction of azimuth misalignment when tape is played with base instead of coating against the head.

measurements are taken across the re- of the vontrent and a statistic voor is




Both shielded cables have the same number of twisted pairs with identical AWG. But . . . the cable with exclusive Belden BELDFOIL is smaller in diameter.

What does this mean to you? It means that when you specify BELDFOIL, you are really buying extra space—extra conduit space, extra raceway space, extra console and rack space.

A new development by Belden—BELDFOIL shielding is 100% effective. It is a major development in quiet cables. BELDFOIL eliminates crosstalk and is superior for stationary or limited flexing at both audio and radio frequencies.

BELDFOIL shielding is a lamination of aluminum foil with Mylar which provides a high dielectric strength insulation that is lighter in weight, requires less space, and is usually lower in cost. For multiple-paired cables, with each pair separately shielded, the Mylar is applied *outside* with an *inward* folded edge.\*\* This gives 100% isolation between shields and adjacent pairs.





\*Belden Trademark Reg. U. S. Pat. Off. \*\*Patent applied for

8-5-0



power supply cords • cord sets and portable cordage • electrical household cords • magnet wire • lead wire • automotive wire and cable • aircraft wires • welding cable

AUDIO • SEPTEMBER, 1960

# **Buyers' Guide Additions**

OT ENTIRELY UNEXPECTED-as evidenced by our opening remarks to the August Buyers' Guide sectionthere were some manufacturers whose products were omitted. It is almost impossible to include everyobody-some did not send in photographs and information, and in some instances the products were on a limited availability basis, and so were omitted by ourselves.

We trust the information below will find the same reader acceptance that the entire Buyers' Guide section of the August issue did, and we commend all readers to this additional information.

## **BLONDER-TONGUE**

• Audio "Baton." This is a unique high-fidel-ity instrument for providing complete control of the audio spectrum. It providing complete control of the audio spectrum. It provides a 28-db con-trol range for compensating for deficiencies in program source or in reproducing equipment. Nine compensator controls are octave-spaced at 40, 80, 160, 320, 1280, 2560, 5120, and



10,240 cps. Input is 1.5 volts rms, maximum, with impedance of 125,000 ohms at 1000 cps. Output is 1.5 volts rms, maximum, with im-pedance of 20,000 ohms at 1000 cps. Hum and noise are 60 db below rated output. Frequency range is 20 to 20,000 cps  $\pm 2$  db. Harmonic distortion is well under 1.0 per cent. A panel-mounted switch permits bypassing the Audio Baton when desired. This is an excellent in-strument for the perfectionist in reproduced sound. Blonder-Tongue Laboratories, Inc., 9 Alling St., Newark 2, N.J. User net price, \$119.95. Alling \$ \$119.95.

## **TRANSIS-TRONICS**

• All Transistor Stereo Amplifier. Providing all the required facilities for a home music an the required factures for a none must system amplifier with a power consumption of 70 watts maximum with both channels put-ting out the rated 25 watts, the Transis-Tronics TEC-25 amplifier is a remarkable de-



velopment of the semi-conductor art. Perform-ance specifications show a music power out-put of 34 watts, a frequency response of 20 to 20,000 cps  $\pm$  2 db, and harmonic and inter-modulation distortions below 1 per cent at 25 watts, the TEC-25 is well suited for any home or profesisonal application. Direct con-nection to a battery supply of anywhere be-tween 12 and 18 volts permits use in an auto-mobile or on camping trips—or even during line power failures in the home. 16 inputs, and 4. 8. and 16-ohm speaker outputs, plus velopment of the semi-conductor art. Performand 4-, 8-, and 16-ohm speaker outputs, plus a mixed A + B output for a center speaker. Transis-Tronics, Inc., 1650 21st St., Santa Monica, Calif. User net price, \$249,50.

## SONOTONE

• Ceramic Stereo Cartridge. A turnover stereo cartridge for all record speeds, the new Sono-tone model 9T plays monophonic records as do many currently available monophonic cart-ridges. Frequency response of the 9T is flat, plus or minus 1 db, from 20 to 17,000 cps. A compliance of  $3.5 \times 10^{-6}$  cm/dyne permits stylus force of 2 grams for professional pickup arms



and 3 grams for changers. Output is 0.4 volts. One feature of the cartridge is the gold-plated metal cover which shields the cartridge both mechanically and electrically. Stylus replace-ment is simplified because of the virtually un-breakable nylon needle assembly and pre-wired terminal plug. Protection for the styli is provided by turning the stylus positioning lever halfway between either position, thus eliminating the need for a needle guard. Sono-tone Corporation, Elmsford, New York, Avail-able with sapphire styli at \$16.50, or diamondable with sapphire styli at \$16.50, or diamond-sapphire styli at \$19.50.

## **STEPHENS**

• "Steredot" SD101 Speaker System. This sys-• "Steredot" SD101 Speaker System. This sys-tem comprises two speakers in small sealed en-closures which are placed on each side of a full-range speaker to achieve three-channel stereo reproduction. The placement is not critical, and may be as little as four feet from the center speaker, or as much as the entire length of the wall. In operation, a filter network is connected to both stereo amplifiers,



the Stereodot units, and the center speaker. This network feeds all frequencies below 250 cps to the center speaker, at the same time cps to the center speaker, at the same time feeding each Stereodot unit with one of the side channels at frequencies upward from 250 cps. The network also combines the two side channels to form a "matrixed" third channel signal which is fed to the center speaker through a level control. It is this third channel which makes possible the surprisingly realistic performance of the Stereodot system. The two Stereodot speakers, not having to reproduce bass, are extremely compact and easy to place in any installation. Stephens Trusonic, Inc., 8538 Warner Drive, Culver City, Calif. User net price, including level control, \$139,50. E2/12T 2-way spkr sys, C. Eames design \$275.00

itereodot SD102 spkr sys 249.	50
30FR 8" full-range spkr \$31.	50
20FR 12" full-range spkr 60.	00
50FR 15" full-range spkr 87.	00
20CX 12" coaxial 97.	50
50W 15" woofer 87.	00

Www.englagaaaadiohistorv

## ALTEC

• Polyester Film Microphone. One of a new line of modestly priced professional-quality microphones, the Altec model 683A features a polyester film diaphragm and a sintered bronze filter. The use of polyester film as the dia-phragm material, instead of aluminum, greatly



increases the ruggedness of the diaphragm thus taking it out of the delicate, easily dam-aged category. The sintered bronze filter placed in front of the diaphragm protects it from foreign particles such as ferrous filings, dust, and water,

CHARACTERISTICS

Type: Cardioid dynamic. Frequency range: 45 to 15,000 cps. Output impedance: 30/50, 150/250, and 20,000

ohny impedance: 30/30, 130/230, and 20,000 ohns (selection by connections in micro-phone cable plug). Output level: - 54 dbm/10 dynes/cm<sup>2</sup>. Hnm: - 120 db (ref. 10-<sup>2</sup> gauss). Weight: 11 ounces (not including cable and

Weight, H. ohnees (not including came and plug).
Finish: Two-tone baked enamel, black and dark green, dark brown and platinum pink, or brushed chrome plating.
Altec Lansing Corp., Anaheim, Calif. User net price, \$66.00.

## MUSICRAFT

• Electronic organ Kit. Offering an attractive • Electronic organ Kit. Otherning an attractive organ kit for home construction, National Son-ics Corporation, 680 E. Taylor Ave., Sunny-vale, California, is now reaching the market. Shown at the San Francisco High Fidelity Show in January of this year, the Musicraft



organ is small enough for the average living room without giving it that overbalanced feel-ing that a full-sized organ console would. Yet it provides a complete variety of stops, and, optionally, external orchestra bells and the percussion circuitry required to obtain such tones as piano, guitar, harpstchord, and so on. Construction time for the entire organ is in the vicinity of thirty hours because of the ready-built and finished console and the unique key-switch assembly that is thoroughly en-closed for protection from dust and for sim-plification of the building process. User net price, approximately \$750.00.

## AUDIO • SEPTEMBER, 1960



## UP TO FOUR TIMES THE WORKING DISTANCE OF CARDIOID TYPES\* with the Electro-Voice model 644 sound spot

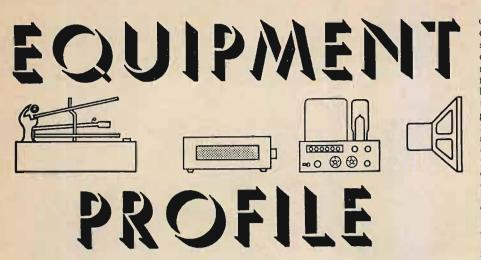
Of all the audio problems confronting sound engineers, one of the most difficult to overcome is the use of microphones in spacious areas. Churches, auditoriums and amphitheaters present formidable problems in room acoustics and reverberation which degrade audio quality. Consequently, microphones cannot be placed at conventional distances from the source of sound. Under such conditions, loss of level and "presence" further add to the enigma of proper pick-up. The Model 644 Sound Spot is the answer. Here is a microphone providing acceptance within an included angle of 90° at high frequencies, high axial sensitivity, wide frequency response extending from 40 to 12,000 cps and excellent wind noise cancelling characteristics. Its highly directional feature permits unusual microphone working distances as well as startling flexibility in loudspeaker placement. Effective cancellation of sound at the rear and sides for unparalleled rejection of random noise, reverberation and feedback without frequency response loss. See Polar Pattern, Stop at your Electro-Voice distributor today and let him demonstrate the Model 644. \*Depending on Acoustical conditions.

Other features: Output level—53 db. 150 ohm and high impedance. Impedance changed by moving one connection to connector. Low impedance only: line balanced to ground and phased. Acoustalloy diaphragm, shielded from dust and magnetic particles. Non-welded circuit with Alnico V and Armco magnetic iron. Pressure cast case. %''-27 thread. Satin chrome finish. 18 ft. cable with MC4M connector. ON-OFF switch. Size: 2%'' diam. 16" length. Net.Wt.: 2 lb. 9 oz. less cable. List Price \$110.00. Desk stand available (extra).



-lecho-

Commercial Products Division ELECTRO-VOICE, INC. Dept. 90A Buchanan, Michigan



## EICO MODEL HF-89 100-WATT STEREO POWER AMPLIFIER

With the increased popularity of lowefficiency loudspeakers, there exists a growing demand for amplifiers of higher and higher power, so that 50-watt—dual 25watt—stereo power amplifiers are almost ordinary and dual 35's and dual 50's and even higher-power units are becoming more and more important. While it must be admitted that there is relatively little need for a total of 100 watts for a home system over some 98 per cent of the time, it is the remaining two per cent where it *is* necessary to accommodate a transient peak without the certainty of a break-up in the sound. And the additonal power availability makes it possible to get out of the habit of cringing every time a loud passage comes along.

Then, too, many audiofans like the idea of being able to feed speakers in other rooms of the home along with those in the main listening area without the necessity for additional amplifiers.

One of the newer of the EICO kits is the Model HF-89, which comprises two 50-watt sections powered by a single silicon-rectifier supply, thus reducing the over-all cost below that of two separate amplifiers in addi-

tion to simplifying the construction. Each section consists of one half of a 12AX7 as a voltage amplifying stage direct coupled to a 6SN7 connected as a cathode-coupled phase splitter which, in turn, drives a pair of EL34's in an Ultra-Linear output stage. The power supply employs two silicon diodes in a voltage-doubler circuit which furnishes 475 volts to the output stage. A slide switch on the top deck of the chassis permits paralleling the two amplifier sections, resulting in a single 100-watt amplifier. Another diode is used for the fixed-bias supply. To ensure long life for the silicon diode rectifiers, as well as for the filter capacitors and the output tubes, a surgistor is connected in the primary circuit of the power transformer to limit the starting surge currents. Physically, the HF-89, shown in Fig. 1. measures 11 by 15 inches, and is 6 inches high, and it weighs 37 1/2 pounds.

## Construction

Building the HF-89 is comparatively simple, and should be completed in about eight hours as a maximum. None of the wiring is difficult, and the instructions are clear enough that even the novice should

www.americantantiohistory.com



Fig. 1. EICO Mcdel HF-89 dual 50-watt stereo power amplifier.

encounter no trouble in any step of the construction. Tie points are used profusely so that all parts are "tied down" at both ends (we have seen some units in which a resistor or a capacitor was fastened to a fixed point at only one end, with a wire being connected to the unanchored lead of the part-we do not consider this to be good design). Lengths of leads are specified for all connections, and the drawings are clear and easily readable. One feature of the instruction booklet that we are pleased to see is a voltage and resistance chart which shows d.c. voltages on all tube elements at no signal and at an output of 100 watts, and a.c. signal voltages (1000 cps) for a 0.5-volt input, as well as the usual resistance measurements to ground. Another feature of the EICO instruction books that we like is the over-all arrangement-the construction section is located in the center pages, while description, operation, and servicing data are located in the front and back pages. After the construction is completed and each step marked off, the center pages can be removed, leaving a much thinner book for permanent reference use. Actually, in most instances there is no need to keep the sheets covering the construction steps once the unit is completed -the few exceptions are with amplifiers which must be partially disassembled to change a component part.

## Performance

Specifications for the HF-89 indicate a power output of 100 watts at an IM distortion of 0.5 per cent, and a harmonic dis-tortion of less than 0.25 per cent from 30 to 15,000 cps and less than 1 per cent from 20 to 20,000 cps within 1 db of 100 watts. This specification of power seems to be a very small difference from the rated value, but it must be remembered that 1 db below 100 watts is 79 watts, which means that the harmonic distortion figures relate, ef-fectively, to two 40-watt amplifiers. However, our measured results are even better than the specifications anyway. Our own measurements showed an IM distortion of 0.46 per cent at 50 watts on one channel and 0.48 per cent on the other. Separate bias and balance controls on the two sec-tions permit adjustment to optimum per-formance separately. Harmonic distortion at 1000 cps measured 0.42 and 0.55 per cent respectively on the two channels at 50-watt outputs, and music power output measured 55 and 59 watts respectively at 1 per cent. An input signal of 0.53 volts drives the amplifier to full output, and with a 50-watt output on one channel and a shorted input to the other, the separation measured 57 db. Hum and noise measured 75 and 77 db db. Hum and noise measured 75 and 77 db below 1 watt output, which is slightly bet-ter than the specification of 90 db below rated ontput, since 1 watt is 17 db below 50 watts. We believe that all amplifiers should be rated for hum and noise as so many db below a fixed reference, since the normal listening level is likely to be about bound intering to is in aximum output power, and it would be a more revealing way of specifying hum and noise.

Thus combining ease of construction and full conformance with the specifications, the HF-89 turns out to be an excellent amplifier. Listening quality is clean and smooth, with a good solid feel in the bass register which is the mark of a good amplifier. The output is adequate for even the most inefficient loudspeakers, and after one becomes accustomed to high-power amplifiers, he is not likely to be satisfied with any others. J-28 MUSIC SOUNDS BEST ON TAPE... he listens... he's enthusiastic... he agrees! From the full richness of opera to the tingling brilliance of jazz, you hear it all on 4-track stereo tape. Economical, too...because with 4-track stereo tape you get twice as much music on a reel. Listen to it today at stores displaying the 4-track symbol and you'll agree, too ... music sounds best on tape. Write for complete catalog: 1024 Kifer Road, Sunnyvale, California. UNITED STEREO TAPES



Fig. 2. Connoisseur F2S turntable and integrated arm and pickup on Formica-surfaced base.

## CONNOISSEUR FIXED 2-SPEED TRANSCRIPTION TURNTABLE

Somewhat simplified from the original three-speed Councisseur turntable and the eurrent Model B, the newest model in this British-made line is obviously designed for the only two speeds that are of much interest to the present-day audiofan. For all ordinary uses, the 78-rpm record is in the same category as the dodo bird—it is only those who have a collection of old records which are important principally for nostalgic reasons that have much interest in the highest of the three speeds. Thus the economy of the two-speed construction permits anyone to own a high-quality turntable at a cost about half that of the three-speed models.

First introduced in the Model B, nylon graphite bearings are about the last word for turntable applications. As used in the Councisseur, these bearings appear to consist of a block of nylon in which a square hole has been cut, and a saw cut is made through one corner of the square. The hole itself has a nominal width slightly larger than the diameter of the spindle, and an adjusting screw pinches the square together to fit the spindle. Thus the actual bearing surface consists of four lines of contact, all parallel to the axis, and this type of construction permits extremely close adjustment for a minimum of play in the bearing, in addition to making it possible to compensate for wear. The bottom bearings for both motor and turntable shafts are selflocating single pin points resting on nylon graphite. Drive between the synchronous motor and the turntable is effected by a double-stepped motor shaft and an idler assembly, with both motor and idler being carried on exceptionally resilient mountings. Speed selection is by a single knob which retracts the idler when the unit is not being used to avoid making flat spots, and the motor is started and stopped by a push button on-off switch. A neon indicator lamp shows when the power is on. Monnting requires a single entout and three screw holes to provide a solid attachment of the platform to the motor board, and the pickup arm is then fitted to the board so as to preclude the possibility of any relative movement between the turntable shaft and the pickup—an absolute necessity for good reproduction.

## Performance

The important consideration in any stereo turntable is that of rumble—wow and flutter are practically unmeasurable in any good unit on the market today. The model tested measured 52 db below a stylns velocity of 1.4 cm/see at 100 cps—17 db better than NAB standards. Neither wow nor flutter is detectable to the ear—using piano records for the former and violins for the latter. The unit comes up to full speed in about one revolution of the turntable at  $33\frac{1}{3}$  r.p.m. Using the Formica-covered base available for the unit, and with the Connoisseur integrated pickup and arm—both shown with the turntable in Fig. 2—we could not find any trace of acoustic feedback when playing in a typical living room with the londspeakers six feet from the turntable.

This is the third Connoisseur turntable we have had an opportunity of using—the first is still in use after six years, and is just as quiet as when new; the second has been in fairly heavy use for over a year. The F2S—Fixed 2 Speed—follows the same general type of construction, and would appear to be capable of providing a long and satisfactory life. It is attractively finished throughout, with shafts ground and polished to mirror-like surfaces, and with all internal parts finished as thought done by a watchmaker. This model is a fine performer, and its appearance indicates that it would be—in fact, the appearance probably contributes to the performance.

**J-29** 

Don't Miss The New York High Fidelity Show
New York Trade Show Building New York City
September 7, 8, 9 4:00-11:00 p.m. September 10 . 11:00 a.m11:00 p.m. September 11 1:00-7:00 p.m.
INSTITUTE OF HIGH FIDELITY MANUFACTURERS

## HOMEWOOD INDUSTRIES' SPEAKER CABINET KIT

Of the great variety of speaker cabinets on the market, the bass reflex still appears to be the logical model for use with a variety of loudspeakers—most other designs require quite a bit of "tailoring" to match a specific loudspeaker mechanism, and while performance may be better when cabinet and speaker are designed to work together, the reflex can give excellent performance with almost any speaker unit, providing a few simple precautions are followed. Measuring some 19 inches wide by 12

Measuring some 19 inches wide by 12 inches deep and standing 29 inches high on its 5-inch legs, the cabinet offered by Homewood Industries in kit form has an internal volume of about 2.6 cu. ft. The speaker pauel has a cutout for a 12-in. unit and a reflex port with an area of 48 sq. in. The parts are all saw-cut to make neat joints which gives a factory-built appearance when completed. The frame for the front fits perfectly and complete construction of the cabinet will take only about 45 minutes. Sauding and finishing takes quite a bit longer, of course, depending on the type of finish desired. We used a Cabinart finishing kit which included stain, filler, and fine cabinetmakers varnish. A coat of stain takes about 15 minutes to apply, then one must wait until the next day. Filling and drying takes perhaps a half hour for the former and a day for the latter—except in humid weather. Two coats of varnish and the necessary drying take another two days, at least, again depending on the weather. No mention was made of the time for sanding, but the outside surfaces are well finished to start with, and an hour is adequate for the first sanding, and two more for final rubbing down of the varnish coats. When complete, however, the unit looks just like a factory-built cabinet.

We mounted a General Electric 12-in. woofer and a 4-in. tweeter for test listening, and found results more than satisfactory. Since the speaker panel is removable from the inside of the cabinet, this model is ideal for experimental mounting of various types and sizes of speakers. In all, this cabinet will give a few hours


In all, this cabinet will give a few hours of interesting work and result in a neat and attractive speaker for most any application. J-30



Fig. 3. Homewood Industries' loudspeaker cabinet built from a kit.

44

AUDIO • SEPTEMBER, 1960



# WHAT'S BEHIND THE EXTRAORDINARY PERFORMANCE OF THE PILOT 602 RECEIVER?


**COMPACTNESS...** The rear panel of Pilot's new 602 stereo receiver is an impressive concentration of inputs, outputs and terminals. It reveals the ingenious use of space that makes this the most compact allin-one stereo instrument available. Imagine a stereo FM-AM tuner, a stereo preamplifier, and a 30 watt stereo power amplifier all on a single chassis no larger than most tuners!

**COOL RUNNING...** Pilot engineers have paid meticulous attention to circuitry and design, making possible the close proximity of component elements . . . tuner, preamplifier, and dual channel amplifier . . . without excessive heat generation. This makes the 602 ideally suited for wall, cabinet or bookshelf installations. Or, in its own enclosure, it makes a handsome tabletop unit.

**DEPENDABILITY...** Many thousands of audiophiles all over the country now using the 602 report completely trouble-free performance. This functionally versatile unit has been approved by Underwriters Laboratories and may be used in custom installations with complete confidence. Simply connect speakers and record changer for a complete, flexible stereo system. Play AM or FM broadcasts alone or simultaneously for stereocasts. Pilot's exclusive Stereo-Plus Curtain-of-Sound center channel signal allows you to add a third speaker to eliminate the "hole-in-the-middle." The Pilot 602 stereo receiver costs only \$249.50. Write today for full specifications.

Pilot RADIO CORPORATION, 37-04 36TH STREET, LONG ISLAND CITY 1, NEW YORK





## 1. Ever Victorious . . .

## Strauss' Don Quixote. Chicago Symphony, Reiner; Antonio Janigro, cello. RCA Victor LSS 2384 stereo

This is a splendid example of the Soria-style record spectacular—it includes a big color booklet of extensive comment plus Skira prints, all about Cervantes and Don Quixote, the whole enclosed in a fancy book-type albnm.

the whole enclosed in a fancy book-type album. "Don Quixote" is, of course, an excellent bet for the Soria technique. Everybody im-portant has written about Don Q. and his author, Cervantes; but even better, every artist worth his paint and pencils has done a picture of Don Q., Sancho Panza and/or that noble and gawky steed, Rosinante. In this album we range in Skira prints from Dali to Doré to Daumier, from Picasso to Goya. What an art show! Worth the cash just in the prints themselves. The commentary is excel-lent, by the Irish Cervantes authority Walter Starkie (who has done a very funny Irish-accented reading of the Don on records). And the music is tops, too; nobody can turn out better Richard Stranss than Reiner, particularly in the longwinded works that can stand tensing-up and pulling-together. Makes an immense difference here—it's a long time since I've been able to listen to this picce all the way through without getting bored. If I believed in definitive recordings, I'd say this was one of them.

was one of them.

## Festival. Chicago Symphony, Reiner. RCA Victor LSC 2423 stereo

Fritz Reiner, I suspect, is not a man to be pushed where he doesn't want to go. For ob-

pushed where he doesn't want to go. For ob-scure, probably contractual or sales reasons, RCA has lately been setting him to work on pot-boilers and chestnuts, exalted and other-wise, and the results, for those who know Reiner at his best—say, in Strauss and Bartok —are definitely not good. Here we have such over-ripe items as that eternal Night on a Bare (Baid) Mountain, the once-dismal Marche Slave, which just drags along impatiently nowndays, the Russlan and Ludmilla overture, the usual Prince Igor stnff, even a bit of noisy Kabelevsky. A festival of Russian corn, or so it comes out here. The Reiner approach to such music is hard, cold, fast, intense, without the compensating musi-cal glow of his really fine conducting; you can't help but feel a certain clear resentment in this playing, via the musicians themselves and via the conductor. Funny—some famous conductors can do a

Funny—some famous conductors can do a fine job with this kind of potboiling. Ormandy, for example, with the Philadelphia. Not Reiner, and RCA had better try somewhere

The Virtuoso Liszt. Gary Graffman, piano. RCA Victor LSC 2443 stereo

This disc was an unexpected pleasure. Graffman is one of those powerhouse, prizewinning young pianists who get snapped up by record companies these days and I somehow expected a Liszt that would be all bang

\* 780 Greenwich St., New York 14, N.Y.

-are definitely not good.

and whang, noisy and show-off. That's the current style. Not at all. Graffman does, to be sure, play with a modern tension and a rather typical lack of subtlety in piano tone—gradations of pianistic color are now just about a lost art. Paderewski and Cortot might well call this playing crude, from their tonal point of view. But, in terms of our present accept-ance, this pianist has an unusually good feel-ing for the old master of piano pyrotechnics :

wiew. But, in terms of our present accept-ance, this planist has an unusually good feel-ing for the old master of plano pyrotechnics; his playing is both sympathetic and musical. Lizst, as anybody who has got to know him ander the bombast. Anything less than purely musical understanding of his harmonies makes tinkling jargon, overblown nousense, out of by the bombast. Anything less than purely musical understanding of his harmonies makes inkling jargon, overblown nousense, out of the seast works. To overplay him is deadly, but even worse is to play him apologetically, play-ing down the showmanship. The clue to right-ness in Lizst is in sheer musicality—for then, the stuff makes sense and sounds right. This where Graffman is good. The Graffman pianistic ear is perfect for the music's harmonies, no matter how thick the finger-frosting. His pedal never blars, the sense is always matter-of-factly clear and taken for granted. (How many other quick-fingered planists are stone deaf to it!) Phrasing, though not magically subtle adommo-sense sort that gets Liszt over, makes the fancy plano figuration seem, quite reason-ablance of internal elements, the main tune against the decor, is always good. Recommended, then, as an excellent intro-duction to the Liszt sort of plano music. (You'll find here one side of assorted short the familiar *Liebestraum*, and the second side devoted to the Liszt plano arrangements of paganini Etudes, including his variations on the famous tune also used by Brahms and Rachmaninoft.

Rachmaninoff.)

## Schumann: Piano Concerto in A Minor. Van Cliburn; Chicago Symphony, Reiner. RCA Victor LSC 2455 stereo

The music critic of the Chicago Tribune thought this was pretty fine, in its "live" performance in Chicago; in its recorded form, at least, I find it's not very fine at all. Don't like it much.

True, Cliburn has generally a right disposi-tion for such music—but it takes much more than a mere suitability for the job to bring out what's in Schumann—who is surely the than a mere suitability for the job to bring out what's in Schumann—who is surely the most difficult of the Romantics to project con-vincingly today. It takes, in effect, what Cli-burn does not now have, a supremely experi-enced sense of Romantic drama, of phrasing and rubato, that tricky hesitation that makes or breaks a Romantic performance. Somehow, I keep feeling that Cliburn is counting time, not strictly, but as though inserting irregu-larities by rote. It isn't masterfully spon-taneous, it doesn't carry poetic conviction and it doesn't jibe with Reiner's playing either. Reiner, for his part, somehow manages to make this into another of his warhorse read-ings, done in the Reiner warhorse manner, which is to say with a certain impatience and irritability, as though to get it over with. His lack of poetry is prickly and hard, where Cliburn's is soft and unformed. Not a happy

combination-they don't even get their timing right in chord afer chord that ought to coincide.

For all of RCA's impressively clean stereo, and in spite of a first rate orchestra and a fine piano, the piece comes off badly, Schu-mann's personalized idiom seems repetitive and even banal. It shouldn't.

Schumann: Piano Concerto in A Minor; Introduction and Allegro appasionato, Op. 92; Novelette in F, Toccata in C. Svjatoslav Richter; Warsaw National Philharmonic, Rowicki.

#### Deutsche Gramm. 138 077 stereo

Deutsche Gramm. 138 077 stereo Here is the sort of competition, from afar, that points up the domestic policies of our own record companies in respect to standard repertory—for though this record's sonnd is duller than RCA's, the orchestra is much less competent, the piano is not brilliant, its strings aren't even carefully in tune, I found this performance of the Schumanu Concerto by the new Russian piano sensation astonish-ingly more alive and interesting than that by Cliburn and Reiner for RCA. It takes more than outward spit and polish to make fine Schumann, whether musically or technically. It's simple enough. First, Richter—who will be coming to the U.S. soon and may be next season's big sensation—has a masterful way with the music. In the most unobtrustve man-ner he puts into it the very strengths that Cliburn lacks—his melodies really sing, with poetry, with melodic tension, with intuitively right shaping and balance. And second, the strange orchestra from Poland and its Polish conductor are with their pianist every step of the way. It's a fine collaboration in musical terms, even if the stereo impact is low and the mikes pick up too nuch piano and not the mikes pick up too much piano and not enough orchestra.

There are dividends, too, especially the quite lovely concerto fragment in the form of an Introduction and a passionate Allegro, a piece that is fresh and new in its own right. Two solo piano pieces manage to find room on the record, too—altogether a musical bargain.

# Grieg: Piano Concerto in A Minor. Liszt: Piano Concerto #1. Rubinstein; RCA Victor Symphony, Wallenstein.

RCA Victor LSC 2429 stereo

Might as well lay on the axe here too,

-Might as well lay on the axe here too, while I'm at it. This one, too, seems to me to be an excellent example of warhorse perform-ance, musically full of fustian, technically superb in its big sound, but nevertheless tired and un-fresh in far too much of the music. Rubinstein's solo piano recordings of slightly less-than-standard repertory have lately been really excellent, displaying his best and most sngacious musical abilities. But here, in a piece that he must have played hundreds of times, he reverts to the old trouper. The Grieg just sags, in spite of all efforts to keep it alive and puffing. Sounds merely tedious and utterly dated, which it surely is if you play it this way. It needs a rest, as far as these performers are con-cerned. The Liszt "Triangle," with more scintillation and less length, comes out fairly

## AUDIO • SEPTEMBER, 1960



**AFLP 1924** 

**AFSD 5924** 

**AFLP 1928** 

**AFSD 5928** 

\* YOU'LL

THE STEREOPHONIC

PIANO RAGTIME ....

' DUKES OF DIXIELAND. New Orleans

... storyville ... high steppin' music with the plunking piano, whompin'

tuba and sliding trombones. Selections include: "Tiger Rag," "Original

Dixieland One Step," and "Kansas

STEDE

DUKES OF VOL. 11

DIXIELAND

SEPARATION ON

JAZZ HISTORY IN THE MAKING!

AF STEREO STERADOSC 455 LOUIE dukes =

**OF DIXIELAND** 

with

MRJP 1925

"... maximum directionality, separation and presence!" begins

AUDIO FIDELITY / AF

MASTERPIECES OF STEREOPHONIC RECORDING

## LOUIS and the DUKES OF DIXIELAND.

A record business first on Audio Fidelity Records joins LOUIS "SATCHMO" ARMSTRONG with the Joins LOUIS "SATCHMO" ARMSTRONG with the incomparable DUKES! Outstanding, hardly suf-fices to describe their inspirational treatment of: "Bourbon Street Parade", "Washington & Lee Swing", "Just A Closer Walk With Thee", "Sweet Georgia Brown", "Dixie", "That's A Plenty", "Limehouse Blues", "South", "New Orleans", "Sheik of Araby", "Avalon" and "Wolverine Blues".



**AFLP 1922 AFSD 5922** 

LATEST

RELEASE

## DANCES of PORT SAID-VOL. 5...

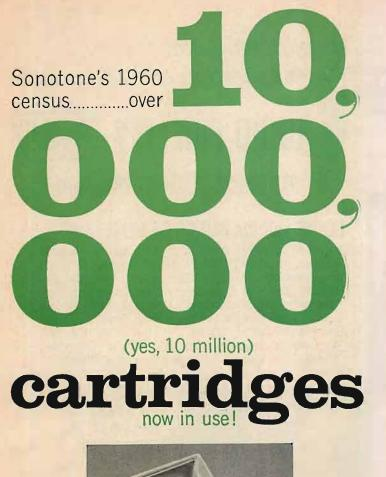
Provocative, authentic music of the Middle East. Selections by MOHAMMED EL-BAKKAR describe the pungent, bustling, Port Said bazaar by day and the seething human panorama of the Djema'a el-Fna by night in all their fascinating turbulence. Reeds, bells, cymbals, strings, with varied native percussion devices, weave visions of sensuous harem dance rituals and the ancient slave mart in rhythmic, exciting melody.



## AUDIO • SEPTEMBER, 1960


City Stomp."

47





Only a few years ago, Sonotone invented the ceramic cartridge ... and has been setting sales records ever since. And no wonder! Over the years, Sonotone has developed its fine cartridge line to the point where today it's the standard of the industry. Models available for virtually every type of phonograph...used as original equipment by over 70 manufacturers. In fact, Sonotone has already sold over 10,000,000 cartridges. You'll hear the difference when you change to Sonotone ceramic or new crystal cartridges.



BATTERIES · CARTRIDGES · SPEAKERS · TAPE HEADS · MIKES · ELECTRONIC TUBES

well, for Rubinstein is a master of its pyro-

well, for Rubinstein is a master of its pyro-technics, making them sound easy and off-hand, as they should. Takes skill and experi-ence; he has both. Mr. Wallenstein is again the too-willing pur-veyor of musical conventionalities, as he has been for other companies. He doesn't get much out of this thin-voiced orchestral ensemble, whose strings sound particularly weak.

#### Tomas Luis de Victoria-Spanish Church Music of the 16th Century. Dessoff Choirs, Boepple. Fantasy 8035 stereo

Choirs, Boepple. Fantasy 8035 stereo Victoria didn't know it, but he was to become in this last century the father of the great revival of "early" music, even more clearly than Palestrina, whose name had always been around on our musical monu-ments. Victoria came back into prominence with the last of the Romanticists—they are still with us, as interpreters—and indeed his music was peculiarly "romantic" in its own mystically Spanish way. It lent itself mar-velously to that slow, inspiring singing that swells up and dies away in religious ecstasy. That style is an anachronism now; most music of the 16th centry has come down to carth for a more realistic, if no less musical performance. But Victoria's music was meant to sound mystical—far more than Pales-trina's. And Victoria was a musical ham of the highest sort; he knew a telling effect and

trina's. And Victoria was a musical ham of the highest sort; he knew a telling effect and again. He must have wowed them, in his days. All this comes upon listening to this big, blow-up sound, a large chorus in a perfectly huge and resonant space, doing Victoria up in full cathedral style. (I was at the re-cording session myself—but I hear the re-sult through my professional ears, and I hear an enormous space though I happen to know that it was neither enormous nor re-motely cathedral-like!) I suspect that, were this any other com-

know that it was neither enormous nor re-motely cathedral-like!) Is uspect that, were this any other com-poser, there could be some criticism of this wast and bulky sound, the slow tempi, the mammoth expenses of choral tone. But in victoria the music asks for it and can take the markably well. The largest item is the Requiem Mass, rather long and unwieldy here, some of the source of the upper parts, the frequent Gregorian chant (solo voices) not always in the with neighboring music due to the edit-ting together of sections made at different items the partarch of all well known 16th century works of this sort. The medium-long Magnificat, for dispersed choral groups, is invelve voice-parts. As a member of Dessoff's board of directors f am currently urging the chorus to record victoria the full chorus is acceptable as a specialty. A very impressive sound in its best moments.

best moments.

Offenbach in America, Boston Pops Orch., Fiedler.

## RCA Victor LSC 1990 stereo

Interesting, This recording was issued in mono form 'way back in early 1956—it prob-ably dates, then, from 1955. This stereo ver-slon appears to be the original, made at the time, one of RCA's pioneer big-stereo experi-ments on two-track tape. Shows how a solid ord forward looking moreding nolling and hay

ments on two-track tape. Shows how a solid and forward-looking recording policy can pay off. Now if only Toscanini. . The stereo sound does, indeed, have a familiar ring to me: that big, overly-wide separation, spread 'way out, with a sort of vagueness (if not an actual hole) in the middle, the sound that so wowed us all in the early demonstrations. It still sounds good, if like an orchestra in Madison Square Gar-den. But newer stereo is much more precise in spatial location, with a better middle sense and, all in all, a more natural and simple effect. effect.

P.S. Aha! I just proved that this is, in fact, the 1955 recording. The clarinet in one solo passage makes a slight break, a hiccup. It appears in both the 1955 mono and 1960 stereo versions.

## 2. Stereo Operatics

Mozart: Don Giovanni. Fischer-Dieskau, Kohn, Kreppel, Jurinac, Laefliger, Stader, Sardi, Seefried; Berlin Radio Symphony, **RIAS Chamber Choir, Fricsay** 

## Deutsche Grammophon DGSO 7302 (3) stereo

This is a fine example of imaginative stereo miking, making use of un-stage-like close-up vocal recording to heighten the musical drama in its stereo form.

In addition, it is a mostly high-ranking per-formance of the opera, faithful to the tradiformance of the opera, faithful to the tradi-tion, vigorous and sincere in the acting and singing though the approach is somewhat softer and more serious than some of the more sparkling performances of the past. Fischer-Dieskau and Karl Kohn make a good pair of rogues, the Don and his servant Le-porello; the others fall into their familiar attitudes, the coy peasant girl and swain, the jilted virago, the ever-so-virtuous pair of lovers (Anna and Ottavio) and the rest. John Brownlee, one of the greatest 20th century Dons, writes an amusing personal account of the role in the fine accompanying booklet, which has other good material plus the usual libretto in Italian and English. llbretto in Italian and English

Here, the close-up stereo miking of the solo

voices is especially useful in two ways. First, it keeps the fast-moving action sharp and clear; distinguishing, for instance, between the two baritone rogues, the Don and his servant and accomplice, Leporello, who hold endless high-speed, half-confidential conversa-tions at close range often almost whispersed tions at close range, often almost whispered. One of them is on the right, the other to the left, and thus all that happens is clear enough —you can tell them apart. So too, with other pairs of singers, with trios and with pairs of pairs; judicious separation makes their musi-

pairs; judicious separation makes their musi-cal and dramatic roles clear. Secondly, the grand Mozartean finales, where many characters sing together—six or so at a time—are made immeasurably more effective and easier to follow, amid all the cross-talk of different texts, by the stereo sprend from right to left. In standard mono recording these multi-voiced finales are a jumble, the voices super-imposed on top of one another. Separation does much to restore the original musical effect.

A big stereo principle emerges from re-cordings such as this, namely, that whereas spatial *separation* is wonderfully effective in recorded opera, spatial motion is something else again, resulting more often than not in chaos or, worse, false and unexpected effects that can be ludicrous. There is no aesthetic value to the seeming spectacle of a dignified

singer swimming sedately through the air towards you—or crawling grotesquely on his belly along the floor! Remember that the stereo "stage" is at best only seven or eight feet wide as you hear it, in the area where the singers do their work Only the most obvious and congregated work. Only the most obvious and exaggerated stereo motions, then, can carry conviction and aid the operatic drama and music. They thus must be deliberately false to begin with, if they are to create an illusion of naturalness.


Distrust all record-company claims that soand-so opera's normal stage movements are re-created in a stereo recording! It doesn't work; and it never will, except by gross simplification and plenty of illusion.

Renata Tebaldi-Operatic Arias. Orch. of Accademia di Santa Cecilia, Rome, various conductors.

### London OS 25120 stereo

You'll find the famed Tebaldi in many a full-length operatic recording, but this single disc gives all of us a good chance to size her up in concentrated form. She is the reigning queen of Italian opera in most fans' estimation.

For those of us who are not regular patrons of the Met, Tebaldi shows up here as a ster-



This is probably the last man who will ever see the inside of your KLH speaker system.



KLH RESEARCH AND DEVELOPMENT CORPORATION 30 CROSS STREET, CAMBRIDGE 39, MASSACHUSETTS

Descriptive literature, with the name of your nearest franchised KLH dealer, is available on request.

# **12th ANNUAL CONVENTION AND EXHIBITS** OF THE **AUDIO** ENGINEERING SOCIETY

Showing Professional Audio Equipment for Studio and Laboratory

## **OCTOBER 11 THROUGH 14**

AT THE HOTEL NEW YORKER, 34TH STREET AND EIGHTH AVENUE, NEW YORK CITY, NEW YORK

EIGHTY-THREE PAPERS • Psychoacoustical Engineering • Speech Analysis, Synthesis and Compression • Music and Electronics • Speech Input Components and Systems • Loudspeakers • Amplifiers Disc Recording and Reproducing • Magnetic Tape Recording and Reproducing • Architectural Acoustics and Electronics • Stereophonics • Audio Applications • Measurements and Standards •

SESSIONS: Tuesday through Friday, 9:00 a.m., 1:30 and 7:30 p.m. (except Tuesday, 9:30 a.m.). Annual Award Banquet, Thursday, 6:00 p.m. EXHIBITION: Tuesday through Friday, noon to 6:45 p.m. (except Thursday to 5:00 p.m.).



ling singer, of impeccable sureness in the pres-ent-day style of opera performance and notably with a long-breathed sense of phrasing that makes her the envy of almost any singer you can name. Such breath control! Such confi-dence! And, of course, a fine sense of the somewhat special Italian dramatics, never too work progra too little

somewhat special Italian dramatics, never too much, never too little. In comparison with the great voices of the past, Tebaldi's is typically modern, which means to my ear that it has a whiter, less brilliant sound than the great ladies of the turn of the century, a slower, less regular vibrato, considerably less flexibility in fast passages, a greater restraint in the use of varying tone colors and in sheer, all-out phys-ical drama. The older singers weren't afraid of real gusty chest tones, of sighs, breaks, shrieks (always on pitch); but that was an-other age. other age.

Gluck: Der Betrogene Kadi (Comic opera). Soloists, Camerata Academica des Salzburger Mozarteums, Paumgart-Epic BC 1062 stereo ner.

The outside of this record is a real budget job, minus description of the opera and even minus the soloists' names (they are on the record)—but an all-important item is present, anyhow, the complete text in German and English; it runs economically onto the two sides of the inner paper liner. I took me to the nearest dictionary to find out more, and herewith oblige.

This was originally a comic opera with French text, the then-current rage, though it was performed at Schoenbrunn castle (the Versailles of Austria) for the Viennese court. Gluck's more famous and later French operas

Versifies of Austria) for the Viennese cont. Gluck's more famous and later French operas were composed for Paris itself, where one of the Austrian princesses, Marie Antoinette, had gone as the wife of the Dauphin, soon to be Louis XVI. Gluck was German, not French (born near what is now Czechoslovakia, lived much of his life in Vienna) but in the fashion of the day he wrote his serious operas in Italian and, later, in French. Now--the opera itself, You'll find it quite a delightful short bit, the usual 18th century funny story of the Turkish harem, though here the plot concerns a "Kadi"—some species of potentate, I suppose—who lusts for wife No. 2 in the face of his furious No. 1, and is tricked into falling for an odious gal by a bit of hocus-pocus with Turkish veils. It's all over in no time, and he returns good-naturedly to wife No. 1, who shrugs her shoulders philosophically.

Mattering to whe who. A, who shidgs her shoulders philosophically. What interests me—and will you—is the music, and its style. Maybe it was composed to a French text, in supposed French opera-comique style, but what we hear today is a clear foretaste of the Beethoven-Weber Ro-montic opera, by-passing Mozart entirely. The German words, even though not the original, tend to emphasize this interesting musical similarity. Note that the date here is 'way back, 1761; Mozart at that point was just five years old—yet this suggests Beethoven! If you know "Fidelio" (and any of the Weber operas, too), you'll find surprising resem-blances in the more serious arias here, in the simplicity of the melodies, the clear, slow

simplicity of the melodies, the clear, slow pacing, so unlike Mozart. Also, of course, there are solid touches of Gluck himself, as of his later and much bigger operas in French, "Alceste," the French ver-sion of "Orpheus" and so on.

sion of "Orpheus" and so on, Nice little performance here, lively and well sung—well acted, too, in the German-dialog, which may serve you as a good Ger-man lesson. Only anomaly is the stereo sound of the spoken dialog, which is produced in the same big liveness as the music and ac-cordingly seems to take place in some vast and murky dungeon ! That's one of the haz-ards of stereo and hi-fi.

## 3. Nocturnes and Battles

Mozart: Notturno in D for 4 Orchestras, K. 286; Serenata Notturna in D, K. 239; Overture to "Lucio Silla," Interludes from "Thamos," K. 345. London Symphony, London CS 6133 stereo Maag.

Here's one of the nicest collections of odd Mozart to come out in a long while. It has

AUDIO • SEPTEMBER, 1960

unexpected musical values, imaginative play-ing and perceptive use of stereo technique. Side 1 has the stereo stunt stuff, out of the vast supply of small-scale entertainment music

vast supply of small-scale entertainment music by the composer. One piece calls for four small orchestras, the other for a solo group contrasted with an orchestral group ripieno of strings and drums. In the first, the four orchestras actually comprise three "echoes" for one main orches-tra. The four groups are neatly placed in stereo for a three-dimensional—not a two-dimensional—effect; the main group is in front, the first "echo" behind and of to the left and the last "echo" still further back but on the right again. Since the entire function of these rearward orchestras is to repeat the end of what the front group has to say in of these rearward orchestras is to repeat the end of what the front group has to say in each phrase—each repeat shorter than the previous one—the result here is unexpectedly charming and all that the playful Mozart could have wanted. How easy it was for this master to turn out disarmingly simple echoes, overlapping, yet without clashes in the har-mony! It sounds easy, anyhow—it's just a nice little Mozartean suite, ending with a minuet and trio; but everything gets the in-genious echo treatment. As for the Serenata Notturna, the Night

genious echo treatment. As for the Sevenata Notturna, the Night Serenade, it gets a similarly imaginative por-traval of its own special space-challenge. In this one, the contrast is between the small solo group of four string players (including double bass) and the larger orchestra of strings and drums and stuff. You'll quickly find that the small group plays a game here— it produces a highly sophisticated sound, whereas the larger group is obviously intended as a bunch of musical pensants and confines itself to loud and platitudinous comment on the small group's playing, with much whang-ing of kettledrums.

Itself to loud and platitudinous comment on the small group's playing, with much whang-ing of kettledrums. It's an amusing contrast and London has made the best of it by putting the small group up forward, center. The large group surrounds it in the rear and to both sides for a pompously big effect, like an instru-mental chorus. Excellent, and the piece lasn't been done as well before. The second side of the record contains wonderful and serious music of symphonic proportions. The brief and early overture for Lucio Silla (aged 16) is soon over, but Thamos turns out to be top-drawer mature Mozart of unusual seriousness and expressiv-ity, in the manner of the arresting statue music of Don Giovanni or the more solemn parts of The Magic Flute and the Masonic music. Remarkable, since we practically never get to hear these incidental items. Altogether a most worthwhile and memor-able Mozart record.

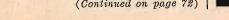
able Mozart record.

#### Britten: Nocturne, for Tenor and Orchestra; Four Sea Interludes and Passacaglia (Peter Grimes). Peter Pears; London Symphony, Royal Opera House Orch., Brit-London CS 6179 stereo ten.

ten. London CS 6179 stereo The Sea Interludes and Passacaglia are filler items here, taken out of the recent com-plete "Peter Grimes" recording. What is really interesting (since the Interludes have been heard over and over again before) is the Noc-turn, as sung by the Britten specialist, Peter Pears. It is a kind of exalted recent sequel to one of Britten's finest earlier pieces, the Serenade for Tenor and Horn with orchestra, and like that work is a series of settings of various English poems from authors well dis-tributed in time. Unfortunately, this splendid performance is dismally marred by London's short-sighted packaging—not a single word of the texts is included and the long explanatory notes in-credibly omit even their very titles and au-thors!' Nor does the record itself help; the operations and without titles. Pending some better information on what

Pending some better information on what goes on here, I can only say that there are fascinating sounds in the work, fine singing, highly dramatic orchestration and some interesting elaborations of the Britten technique —at the beginning, the music is less tonal than any of his I remember hearing.

(Continued on page 72)





Stereo 70-\$99.95 kit, \$129.95 assembled, including cover

The DYNAKIT STEREO 70 is in a class by itself among high quality stereo power amplifiers, and no others can approach its unique combination of quality, reliability, simplicity and sheer listening pleasure for the discriminating audio buyer.

#### BEST -1 27 . 7

Whether you purchase a kit, or prefer a factory wired and tested STEREO 70, you can be sure performance specifications will be met or exceeded in all respects. The basic DYNAKIT amplifier circuit, utiliz-ing DYNACO's patented output transformers (worth one-half the cost of the kit) and other top quality components, yield an amplifier of uncompromised performance.

The two 35 watt amplifiers provide sufficient power for any need, in a compact, attractive package which you can assemble in one enjoyable evening. DYNAKIT's heavy duty pre-assembled etched circuits save you more than <sup>2</sup>/<sub>3</sub> of the effort, and provide an added measure of reliability for years to come. Detailed step-by-step instructions and large pictorial diagrams enable the kit builder to construct this amplifier with complete confidence even without previous experience.

It is not necessary to spend a lot of money to have the best sound avail-able. DYNAKITS are designed to be the finest and to be used by those who are not satisfied with less than the best. The ultimate economy lics in sustained performance of equipment whose quality makes changes needless. We invite you to visit your high fidelity dealer and compare the DYNAKITS with the most expensive alternatives. Send us a postcard for complete specifications.

I I ..... (WWW.americaniadio history.com

## **★** Finest Performance

Finest Performance 35 watts continuous (80 watts peak) each chan-nel at less than 1% distortion. Frequency re-sponse  $\pm 0.5$  db from 10 cps to 40 KC. Power response within 1 db of 35 watts without ex-ceeding 1% distortion. Hum and noise more than 90 db below 35 watts (below audiblity) due to choke filtered power supply. Superior square wave performance at any test fre-quency demonstrates its outstanding transient response and unconditional stability under any load. Perfect results are obtained with any dynamic or electrostatic loudspeaker. 1.3 volt sensitivity enables use with any preamplifier. Close tolerance components provide accurate stereo balance.

## \* Most Conservative Operation

Output tubes operated at only 65% of capacity and filter capacitors at less than 85% of rated voltage. Highly efficient operation allows cooler running. Traditional DYNAKIT design makes possible a one-year guarantee, unique in the kit field, and seldam found on the most expen-sive amplifiers. In the words of one reviewer:

"This amplifier's components are operated more Conservatively than those in any other com-mercial amplifier we have tested ... Its power and distortion ratings are completely conserva-tive. Its listening quality is unsurpassed."--H.H. Lab Report, High Fidelity Magazine, December 1959.

## \* Highest Quality Components

Matched EL34 output tubes, XXXP etched circuit. boards, highest quality plastic molded copaci-tors and all premium grade resistors assure utmost reliability. Critical components are pre-assembled on the etched circuit board. Heavy plated 18 gauge bright nickel steel chassis for unparalleled structural rigidity. The cover, which is included, is finished in abrasion-resistant charcoal brown baked vinyl.

## \* Patented Dynaco Circuit

The DYNACO-developed pentode-triode phase-inverter-driver and advanced-design feedback output stage minimize the number of phase-shifting stages, providing improved overload and stability characteristics by virture of its implicit simplicity. Fewer stages mean lower distortion. Exclusive Dyna Biaset eliminates need for critical adjustments.

conservatively man mose in any other com-

DYNACO, INC., 3916 POWELTON AVENUE, PHILA. 4, PA. CABLE ADDRESS: DYNACO, PHILA.



## CHARLES A. ROBERTSON\*

## STEREO

Louis Armstrong: Louie And The Dukes Audio Fidelity AFSD5924 Of Dixieland

With all obstacles finally rolled out of the way, the Dukes of Dixieland fulfill one of their fondest ambitions and march valiantly down the street behind Louis Armstrong. Actually, this is the second time they have paraded to gether, but the previous recording appears destined to remain in limbo indefinitely. Al-though the trunpeter's tone might seem dy-namic and powerful enough to remove any

destined to remain in limbo indefinitely. Al-though the trumpeter's tone might seem dy-namic and powerful enough to remove any obstruction, obtaining clearance for tunes selected at the first session proved to be too much. A wait of five years, plus a little bit of luck, may free them yet, according to Audio Fidelity's indomitable Sidney Frey. To look on the sunny side, the preliminary baptism of fire and extra rehearsal time un-doubtedly helped to bring about the fine temper of the later meeting held at New York's Web-ster Hall. It could be that the impasse also prompted Louis to a stunning series of im-provisations on Wolverine Blues, as though to prove the folly of placing restraining labels and titles on jazz. He needs no encouragement to take liberties with a set of lyrics, however, and his vocals proceed with customary aban-don. Somehow his claims of forgetting words seem suspect by now, but it does serve as a good excuse to make pop material sound like New Orleans. Avalon, for instance, is trans-ported straight to the Gulf of Mexico. Some of the best blues singers go down in defeat when forced to work with Tin Pan Alley tunes. Louis always manages to rewrite them as he goes along. With Snooks Eaglin, the blind New Orleans street singer, he shares the ability to reshape battered tunes into something fresh and authentic. When the oc-casion arises, as on *Sheik Of Araby*, he matches both the sharp satire of Billie Holi-doy and the robust humor of Fats Waller. But once Louis sinks his teeth into songs he thor-oughly enjoys, such as the succulent New

once Louis sinks his teeth into songs he thor-oughly enjoys, such as the succulent New oughly enjoys, such as the succulent Neto Orleans, and South, the aroma of home cook-ing fills the air. A vocal joust with Frank Assunto lifts his spirits even higher during Bourbon Street Parade, and his magnificent best pours forth on Just A Closer Walk With Thee.

best pours forth on Just A Closer Walk With Thee. Aside from being expansive hosts, the Dukes add support to the contention that Armstrong should depart from his regular routine more often. Papa Jac Assunto and his son Fred join forces on trombone to head the welcom-ing committee, but son Frank does the most to make his guest feel at home. As well as be-ing a ready vocal foil, he gives Louis effective trumpet support, both in torrid chases and muted backgrounds. Jack Fuller, a new mem-ber who gained experience during five years spent with Jack Teagarden, is well versed in the traditional liquid tone and soaring lines of New Orleans clarinet style. Pianist Stanley Mendelsohn introduces Sweet Georgia Brown. Rich Matteson plays helicon, which provides the sonic treats of a tuba while moving with much greater rhythmic agility. Given this im-petus and the swinging drive of Mo Mahoney, a recent arrival on drums, the Dukes step off to a lively beat. to a lively beat.

\* 732 The Parkway, Mamaroneck, N.Y.

uny and the topast humor of a dis

When Armstrong performed for this label with his own group, the full impact of his trumpet playing was preserved intact for the first time. If anything, his tone appears to be even more brilliant and pure in this in-stance. Contributing factors are the spacious-ness of the marching numbers and the deep, fullsome bass on *Thal's A'Plenty* and *Lime-house Blues*. The rich vibrato of his low reg-ister resembles the purr of a sleeping tiger and is wholly unmarred by distortion. Several attempts to record New Orleans bands out-of-doors, either in the search for realism or due to difficulties in obtaining studio space, all have resulted in sound of poor quality however high the emotive con-tent. By way of contrast, stereo placement in this case conveys the impression of an open expanse, despite the absence of ping-pong ef-fects, while studio conditions ensure no fre-When Armstrong performed for this label

fects, while studio conditions ensure no fre-quency losses. Or to cite the views expressed by Mr. Frey, "I like a broad panorama of sound so that each of the musiclans is placed sound so that each of the musicians is placed —and heard—according to where he'd actually be standing in a performance. Also, we record with very little reverberation. There's already enough in the room. And we get all the pres-ence, intimacy, and warmth of sound we can so that the listener can identify himself with what's coince on " what's going on." A good deal of the spaciousness extends to

the monophonic version, and the band setup is ontlined on the liner. Perhaps someday Joe Glaser will feel a twinge of conscience and permit Louis to record with an augmented Eureka Brass Band under similar circumstances.

#### Mahalia Jackson: Come On Children, Let's Sing Columbia CS8225 Brother John Sellers: Baptist Shouts And Gospel Songs **Monitor MFS335**

The leading light among gospel singers and one of her proteges demonstrate here many of the factors which make their chosen field a vital and moving force in American music today. As few audio fans are unaware of today. As few audio fans are unaware of Mahalia Jackson's artistry and powerful voice, she needs no introduction, but the material programed is likely to be a new experience to most. The majority of the songs are of recent gospel origin and only two seem suited to secular fancy. One being the lively title tune, while the other is *Brown Baby*, a touch-ing lullaby of universal proportions. The re-mainder permit the singer to affirm her faith once again, and the listener can only marvel at the sense of dedication which transforms each line of verse. The Falls-Wells ensemble, her staunch accompanying group, is arrayed in faultless stereo.

John Sellers spent boyhood years singing in churches and carned a featured billing as "Little Brother John" before reaching his teens. He toured with Mahalia Jackson and teens. He toured with Mahalia Jackson and then went out on his own as a soloist at the age of seventeen. All of his previous LP's emphasize blues and folk songs, although the gospel sound is always evident. This time only the works he does best are heard, and his most satisfactory performance is the result. Thomas A Dorsen a predict composer of gospel source A. Dorsey, a prolific composer of gospel songs, contributes to the liner notes and also is

When and an and an and an and an and

credited with Precious Lord, Coming Back Home, and Wooden Church On The Hill. Sellres is the arranger of several older times, and blues collectors may remark the similarity between I Had A Dream, and Big Bill Broonzy's Just A Dream. In the stereo setting Broonzy's Just A Dream. In the stered setting engineered by Dave Hancock, the organ play-ing of Ernest Hayes balances the plano of Herman Stevens. The guitarist is Mickey Baker, while Haywood Henry's flute inter-ludes make that instrument sound as though it belower. He decourse an invitation to use it it belongs. He deserves an invitation to use it on a jazz date.

## Katie Lee: Life Is Just A Bed Of Neuroses **RCA Victor LSP2214**

After a session with the reigning purveyors of sick humor, a quick and reliable remedy is Katie Lee's healthy dissection of the language of psychiatry. The material was prepared by a grim body of writers, all showing signs of having rested on the bed of neuroses known as an analyst's couch. Each is peculiarly fitted to describe some spacific upblem and dispace as an analyst's couch. Each is peculiarly fitted to describe some specific problem and dispose of it according to Jung or Freud. Musical antidotes for such items as *Case History, Men-tal Blocks*, and *The Insecure Tango* are dreamed up by Ray Martin, who also conducts a roving band driven mad from wondering whether to ping or to pong in stereo. A guitar-picking life as a practicing folksinger has re-moved the last of Miss Lee's inhibitions, and she ends it all with a hearty *Get Well March*.

## Duke Ellington: Blues In Orbit

Columbia CS8241

Despite extensive changes going on in the orchestra, Duke Ellington's busy schedule con-tinues unabated, and this midnight session took place last December in the midst of the reorganization process. It affords the always rewarding opportunity of witnessing the lead-er's creative powers at work on new men and ideas. One of his many qualities is the faculty to discern the best in a musician and use it to enrich orchestral textures. Certainly Matthew Gee has never been employed more advantageously than on baritone horn in The Swingers Get The Blues Too. A temporary re-placement, he also plays open trombone solos on C Jam Blues and The Swinger's Jump. Booty Wood, another newcomer in the section, handles muted assignments and manipulates Despite extensive changes going on in the handles muted assignments and manipulates a plunger in ducal fashion on Sweet And Pungent. Jimmy Johnson, whose drum battles with Sam Woodyard were a feature of last

yith Sam Woodyard were a feature of last season's festival season, carries on alone and finishes off his first entire LP with the band, driving it along splendidly. Veteran members, of course, only need be let loose on the blues to exercise initiative. Johnny Hodges turns from rhapsodizing to match Jimmy Hamilton in furious forays. Ray Nance is the lone trumpeter, although reed and trombone sections for the most part are complete, and extends himself fully to meet all demands. Among the stereo treats is Ellington snapping his fingers as the sole ac-companiment to Harry Carney's bass clarinet on Blues In Blueprint. As the Duke is still trying out new men and ideas, it is too early to determine how this effort will rate in the new order, historically speaking. It does as-sess high on the current market. sess high on the current market.

#### **Bud Shank Plays Tenor** Pacific Jazz 4 Charlie Barnet: Jazz Oasis


## Capitol ST1403


A pair of triple-threat reedmen are heard treating standards with respect for the melody and little regard for the current hard school of playing. Bud Shank is best known for his work on alto sax and flute, possibly because a goodly number of West Coast tenor players a goodly number of West Coast tenor players esponse a similar style, while the supply of experts on the other two instruments is limited. The chance to test accumulated ideas without interference from section mates or arrangers occurs on this LP. For the first time Shank confines himself entirely to tenor sax, leisurely applying polish to such tunes as *Thou Swell, I Never Knew, Blue Lou,* and particularly *Body And Soul.* Claude William-son is the excellent conversationalist on piano, while Don Prell, bass, and drummer Chuck Flores complete the quartet. Charlie Barnet is spending most of his time out California way, where he still etches a



INCREASE THE NUMBER OF WAYS YOU ENJOY YOUR HIGH FIDELITY SYSTEM





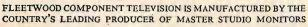


ADD



## COMPONENT TELEVISION

Now your high fidelity system becomes the *complete* center of home entertainment with the new Fleetwood Television Receiver, an entirely new component. The Fleetwood receiver gives you high fidelity audio in two ways: You can connect the detector to your preamplifier and use your complete system to reproduce sound...can tape TV concerts, operas, musicals, and history-in-the making off the air. Or, you can drive a loudspeaker directly from the amplifier that is built into the Fleetwood. The quality of the picture can only be described by the words "high fidelity"—in the purest sense of the phrase. Transfer to Fleetwood video every standard by which we appraise high fidelity audio—precision definition, low distortion, flat response, wide range—and you will *see* why Fleetwood is becoming a part of every perfectionist's plans. The new Fleetwood is delivered complete with a twenty-three inch picture tube. Mask and frame are factory installed. An opening, shelf, and ventilation are all that is required for a clean, professional-looking custom installation. Fleetwood is available with a new sonic, wireless remote control. Witness television the way it is seen by the studio engineer...see Fleetwood monitor-quality in your Audio Specialist's demonstration room.



www.emericentediahistery.ee



FLEETWOOD COMPONENT TELEVISION IS MARKETED BY JBL INTERNATIONAL, LOS ANGELES 39, CALIFORNIA



5. New scratch-proof, height-adjustable nylon and metal arm rest provides dual positions for easy lifting or positive locking of arm.

6. Precision, miniature ball bearings for all motions reduce friction to vanishing point, and enable tracking down to 11/2 gram force with high quality cartridges.

7. New, larger plug-in aluminum shell with integral finger lift accepts all standard cartridges. New shell shape exposes front of cartridge and stylus for accurate cueing.

8. Unequalled elegance of appearance will grace the finest living rooms.

www.ameniaminadiabistory.com

9. Novel, accurate mounting and aligning aids provided for easy mounting. O. Extremely short overall length enables mounting in restricted spaces.

11. Height of arm and arm rest are adjustable for all turntables.

The ESL-S2000 super GYRO/BALANCE arm is coming soon to your dealer's. Only \$34.95; write for free information. N

FOR LISTENING AT ITS BEST CSP Electro-Sonic Laboratories, Inc.. Dept. A. 35-54 Thirty-sixth Street-Long Island City 1, N.Y.

lyric line with the warmth of Johnny Hodges About all the liner tells about the on-the-spot recording is that it was done on the spur of moment at a Palm Springs club. The three members of the rhythm section are unidenti-fied, and Barnet almost disappears behind the fied, and Barnet almost disappears behind the palms himself. No mention is made of the fact that he switches from tenor to alto and oc-casionally to soprano sax, which he plays with the intonation and some of the vibrato of Sidney Bechet. But there is an accurate stereo picture of a typical night in a pleasant club, with the dancers enjoying themselves, and Barnet running through his own Let The Good Times Roll, It's Only A Paper Moon, and Charlie's Blues.

## Larry Clinton: My Million Sellers

#### Everest SDBR1096 The New Glenn Miller Orchestra: Dance, **RCA Victor LSP2193** Anyone?

The name bands of the swing era continue to enchant the dancing public with distinctive sounds, and here are two of the best. Larry Clinton dusts off the old original arrange-ments, fattens them a bit for today's stereo market, and distributes the parts to a seven-teen-piece studio band. His most popular hits are revived, namely the adaptations from the classics My Reverie, Our Love, and Martha. His special talent was voicing originals and arrangements so that they could be played by either swing or dance bands. Leaders of unarrangements so that they could be played by either swing or dance bands. Leaders of un-swinging bands could always whip up a sem-blance of the real thing on *Dipsy Doodle*, *Johnson Rag*, and *Study In Brown*. The pres-ent band comes closer to swinging than most recreations, even though it must yield to a vocal group on *Satan Takes A Holiday*, and *Shadrack*.

Shadrack. Ray McKinley remains determined to keep the Glenn Miller legend alive and growing. Under his leadership, the band renews older numbers and adds new arrangements by Dean Kincaide and Joe Cribari. Among the revivals are Bill Finnegan's settings of Adios, Sunrise Serenade, and Along The Santa Fe Trail. The program holds to medium tempos for dancing, until McKinley takes the center of the stereo stage for drum solos on Boomshot and Houedy Friends. Friends.

#### Jackie Cain and Roy Kral: Sweet And Low Down Columbia CS8260 **Poll Winners Three!**

## Contemporary S7576

The shining star throughout both these albums is Barney Kessel, the bespectacled Hollywood guitarist. Among the first to suc-cessfully integrate vocal sounds with instru-mental in jazz, Jackie Cain and Roy Kral attracted a large following and their influence can be discerned in a wide assortment of later groups. Their arrangements are their own, worked out by Roy at the piano, and need bow to no other recorded performance for ingenuity and swing. Solos are created from

worked out by Roy at the piano, and need work to no other recorded performance for ingenuity and swing. Solos are created from a thorough knowledge of jazz and not copled from outstanding choruses originated by some-or else. In addition to the title tune, two other Gershwin songs are included, along with such favorites as *Chicago*, *Mountain Greenery*, and *Experiment*. New pieces are Roy's *Wingin' With The Wind* and *Fun Life*, from "The Nervous Set." Old married hands as they are, the Krals have never sounded so well before-or reason being Kessel's presence in the ac-companying quintet, and another that stereo the motive for singling out Kessel rather than Shelly Manne or Ray Brown is his au-thorship of quotable liner notes, in which he world. He's got everything-tone, time, choice of notes. I'm afraid we take him for granted, the way we do Shelly. Besides being a good drummer, Shelly listens to what other people and results are announced. But there is noth-ing cranted, recording the trio before the an-thor such tunes as *Soft Winds*, *Easy* 

AUDIO • SEPTEMBER, 1960

WORKED OUT DV KOV at the biano and need

#### Mose Allison: Transfiguration Of Hiram Brown Columbia CS8240

In switching from the Prestige label, Mose Allison takes the occasion to premiere another of the characteristic piano suites which es-tablished his reputation. Unlike earlier en-deavors telling of a boyhood spent in Missis-sippi, the latest saga brings his story down to the present day with an entertaining recitai to the present day with an entertaining recitai of comic and tragic episodes. Hiram Brown is a naive and barefoot bumpkin before going to the big city. There he attains a certain amount of sophistication, becomes disillu-sioned, and finally undergoes the transfigur-ing experience which leads to maturity. A brief synopsis such as this makes it all seem like so much Horatio Alger, at the ex-panse of Allisor's chility to sketch a sharp

A brief synopsis such as this makes it all seem like so much Horatio Alger, at the ex-pense of Allison's ability to sketch a sharp musical portrait. He conducts our hero down a dusty country road and through Gotham's byways with an apt choice of rhythms, or re-veals budding aspirations in a tart vocal. Good stereo, bassist Addison Farmer, and drummer Jerry Segal all help smooth the journey. Some of the material was composed more than ten years ago, but the finishing toches were applied only recently. A section called *The River*, with the serene feeling of confidence which follows the climax, is a powerful piece of writing. Just as Allison's suites are a fusion of vari-ous styles and periods of jazz, his treatments of standard tunes, on the reverse side, adhere two as that of any folksinger would keep his vocals from sounding conventional, regardless of intention. It may be sampled on 'Deed I Do and Baby, Please Dow' Go. But for modern and highly charged piano playing, try Love For Sale.

For Sale.

## Pepe Romero: Flamenco Fenomeno! **Contemporary \$9004**

Flamenco is native to Spain, but the art has become so widespread in recent years that has become so widespread in recent years that a new guitar phenomenon may turn up in any part of the world. Aged fifteen at the time of this recording. Pepe Romero is a student at Hollywood High School and began playing the guitar when he was a three-year-old in Ma-laga, Spain. All of his formal training came from his father a gifted concert artist but guitar when he was a three-year-old in Ma-laga, Spain. All of his formal training came from his father, a gifted concert artist, but the boy also listened to the gypsies around his home and soon learned the traditional rhythms of Andalucia. The family moved to California in 1957, and Pepe now has pupils of his own, including several experienced studio musicians. Quite possibly they supplied 'he extra touch of professional seasoning needed to prepare the youthful teacher for this exciting debut program. The brilliant variations expected of a flamenco performer flow from his fingers in an undiminishing stream, and the rhythmic pulse is sure and swift. Jazz students interested in the art of improvisation would do well to listen. The only written piece is Noche en Malaga, a a composition of his father, Celedonio Romero, based on the Malaguena rhythms popularized by Lecuona and Albeniz. Roy DuNann's engl-neering is close and intimate, and stereo brings the guitar right into the living room.

## MONO

## **Blues By Lonnie Johnson**


#### Prestige/Bluesville 1007 **Riverside RLP12-321** John Lee Hooker

As the attention record companies are cur-As the attention record companies are chi-rently giving blues singers brings more and more out of hiding, it is doubtful if the ques-tion of which one is "best" will be decided for some time to come. One of the latest to be rediscovered is Lonnie Johnson, who was tracked down at his janitor's job in a Phila-daphile hotel and already has a new \$500 tracked down at his janitor's job in a Phila-delphia hotel and already has a new \$500 electric guitar to show for it. His most valued recordings were made for the Okeh label with Louis Armstrong and the guitarist Eddie Lang, but the most remunerative were his own blues hits that sold as many as three million copies. After touring England in 1952, he drifted into obscurity and finally stopped playing playing. A youth of twenty when he left his native

## **Research Makes The Difference**



for your hi-fidelity system Receives both FM and standard broadcasts with worldfamous SONY precision and clarity. Works instantly and with equal excellence indoors or outdoors. Can also be used as tuner with your Hi-Fi system! And as a very special gift, it has few equals. (ill. above) SONY TFM 121 with 12-transistors, self-contained telescopic dipole antennae. Measures 2¼"x 5"x 9¼". Weighs 3½ lbs. Complete with batteries.



(III, directly above) SONY TR 812-3band 8-transistor portable. Receives AM, Short Wave and Marine broadcasts, Size 10¼" × 7¼" × 3%". Telescopic antenna. "The Peak of Electronic Perfection" SONY CORP. OF AMERICA 514 Broadway, New York 12, New York Canada: Gen'l Distribulors. Ltd., 791 Holre Dame Ave., Winnipeg 3 At fine radio & dept. stores, or write Dept. A9 for name of nearest store.

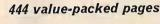
www.americanatadiohistory.com

----

55

# save on everything in STEREO HI-FI

## see the best values in the



CATALOG

send for it

196

ALLIED

## see what's NEW in

**Stereo Music Systems Stereo Amplifiers & Tuners Speakers & Enclosures Changers & Turntables** Cartridges & Pickups **Tape Recorders & Accessories** Stereo Records & Tape **Hi-Fi Cabinetry** 

## **ALLIED EXCLUSIVES:**



Knight<sup>®</sup> Stereo systems and components—equal to the very finest in design, quality and performance, yet far lower in cost. KNIGHT hi-fi components are exclusive ALLIED products.



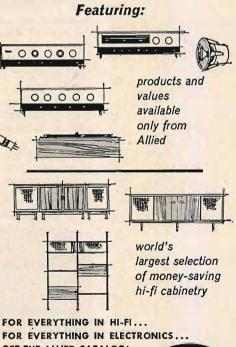
knight-kits<sup>®</sup>—build your own at big savings. It's easy, it's fun to assemble your own stereo hi-fi components and complete systems. You get absolutely professional performance and appearance. KNIGHT-KITS are an exclusive ALLIED product.

**Big Buying Advantages:** You get everything in hi-fi from ALLIED-fast—at money-saving prices. 15-day trial on systems a components. Satisfaction and guaranteed or your money back.

ONLY \$5 DOWN (or less) on orders up to \$200; up to 24 months to pay.

## ALLIED RADIO

America's Stereo Hi-Fi Center OUR 40TH YEAR



everything in

electronics

IED

1961

RADIO

melectronics

GET THE ALLIED CATALOG! free send for it

ALLIED RADIO, Dept. 111-J 100 N. Western Ave., Chicago 80, III.

Send FREE 1961 ALLIED Catalog

Name		
Address		
City	Zone	State

New Orleans, he returns to the studios a vet-eran of sixty, bringing along a dozen brand new blues prepared for the occasion. While not strictly in the rural tradition, his blues are authentic enough and this first LP barely scratches the surface of his vast repertoire. Hal Singer, tenor sax, and pianist Claude Hopkins lend idiomatic support, along with Wendell Marshall, bass, and drummer Bobby Donaldson. Prestige's new series is one of the few to place blues singers in a proper setting, striking, a happy medium between the juke-box sound of some companies and the anti-septic folk atmosphere of others. John Lee Hooker departs from the country blues of his first Riverside LP, drawing up an urban renewal plan of his own while sing-ing of life as it is lived in the big city. He even has a timely campaign song in *Demo-cratic Man*. He also enjoys the dubious dis-tinction of being told on the liner that he needs to be "freed from the burden of carrying the full rhythm load." Bassist Sam Jones and drummer Louis Hayes are employel for the task, but why the halfway measures? Hooker should be either left alone or assisted by an adequate small group.

adequate small group.

## Bob Wilber: New Clarinet In Town **Classic Jazz CJ8**

Classic Jazz CJ8 While not precisely a new clarinetist, Bob Wilber has yet to obtain all the recognition he deserves, so perhaps there are reasonable grounds for the album title. As the liner notes bear his name, they are more accurate than most and soon correct any misconceptions. Wilber, who has played clarinet off and on for nearly twenty years, offers the explana-tion that two approaches and settings new to him are being tried out. But detection of the knowledge picked up while an understudy to Benny Goodman for two years is left to the alertness of the listener. It will be quite plain to many that his journey to Brussels as a member of Goodman's sax section also in-cluded a postgraduate course in clarinet tech-nique.

Wilber finds other ways to express his gratitude, however, and his choice of Charlie Byrd as a partner recalls the association of Gradman and Charlie Christian, especially on Byrd as a partner recalls the association of Goodman and Charlie Christian, especially on three quintet numbers. The debt is repaid in full on *Benny Rides Again*, a sparkling tour de force by all concerned. Ellington comes in for attention on Dave Brubeck's *The Duke*, and his own *Upper Manhattan Medical Group*. The Goodman small groups were most creative when the leader was inspired by men of equal caliber Wilber enjoys just such company in

when the leader was inspired by men of equal caliber. Wilber enjoys just such company in Dave McKenna, piano, George Duvivier, bass, and drunner Bobby Donaldson. A larger ensemble permits Byrd to send re-gards to another guitarist on Django Rein-hardt's Swing 39 and Django. Augmenting the quintet are a string quartet and Tony Mi-randa, French horn, on arrangements by Dean Kincaide, which include All Too Soon, Lonely Town, and Mel Powell's Clarinade. The writ-ing is a good contemporary example of the style pioneered by Willard Robison, who used strings more effectively thirty years ago than most high-priced arrangers for vocalists do today. This album will endure the test of time equally well, and Dave Hancock's engineering of guitar and strings is superb.

## Horace Parlan: Movin' & Groovin'

## **Blue Note 4028** John Handy: In The Vernacular

**Roulette R52042** 

**Roulette R52042** By a coincidence not unlike the one which made these two youngsters members of the Charlie Mingus Jazz Workshop during the same period, the departure times of the first flights scheduled on their own brings them together once more. Horace Parlan grew up in Pittsburgh and studied piano with the same teacher as Ahmad Jamal, mainly to strengthen a right hand paralyzed by polio. Only two fingers and his thumb can be used, requiring him to depend a good deal on his good left hand. While the technique he has developed is unusual, it appears to impose remarkably few conditions on the growth of a personal style. At this stage, Parlan is too intent on

## AUDIO • SEPTEMBER, 1960

proving his ability to compete with other modern pianists. He makes a plea for sim-plicity on the liner, but allows his enthusiasm to overcome his better judgment in practice. Chalk it up to a program consisting mainly of standards and a desire to make an im-pressive debut. Next time, a few originals may help Parlan achieve his own aims and fulfill the great promise shown here. John Handy, who worked with Randy Wes-

the great promise shown here. John Handy, who worked with Randy Wes-ton after leaving the Mingus nest, concen-trates on originals and immediately makes known his individual concepts and capacities as an alto saxist. No holds are barred on his tussles with basic blues, the spirit of Charlie Parker, and Oriental themes, before the relax-ing serenade, Dance To The Lady. Also par-ticipating are two other Mingus pupils, planist Roland Hanna and the fine new trumpeter Dick Williams. The set is opened by 1'll Close My Expes, and closed by 1'll Never Smile Again. Experience in clubs as a leader will season Handy, but admirers of his work with Mingus will be gratified by his current progress, if not by the quality of the recording.

## Red Garland: Red Alone

## Prestige/Moodsville Vol. 3 Erroll Garner: The One and Only Columbia CL1452

The distinction between a jazz planist playing to create a mood or for a crowd gathered for cocktails is subtle and depends largely upon the hour. Both of these artists exercise wiles appropriate to late evening listening rather than the brief period before dinner. With ample time to relax and stretch out, they eventually leave surface sentiment be-hind and work toward investing each song with the amount of sinew or persistence needed to overcome resistance. As befits the occasion, Red Garland ventures forth alone, making a first appearance unassisted by bass and drums. A firm left hand and a steady melodic sense keeps him on the primrose path during These Foolish Things, The Nearness Of You, Nancy With The Laughing Face, and other romantic ballads.

Erroll Garner is trying to force withdrawal of his present album, but whether the threat-ened court action is due to contract talks or the nature of the recording would be hard to say. The tapes have evidently rested in the vaults for several years, and the selections are more likely to instill a mood than impress. A trio format is employed to illumine Once In AWhile, Daneing Tambowrine, and Rose Room. Garner fans who admire the planist's work before it reached the eminence of the concert stage may need to move fast in order to collect a copy.

#### Coleman Hawkins with the Red Garland Prestige/Swingville 2001 Trio

In view of the fact that Coleman Hawkins avoided settling into a convenient jazz cate-gory for three decades. Prestige should know better than to try and classify his latest ef-fort. True the elder statesman of the tenor sax sums up the subject of swing in an opening statement on 1t's A Blue World, and engages in a spirited colloquy with Red Garland on the pianist's Red Beans. But the agenda also includes a moody and sentimental I Want To Be Loved, which the State Department might well consider forwarding to both Khrushchev and Castro. Following the short recess called to reverse the record, protocol is set aside en-tirely and the remainder of the session con-sists of a powerful exposition of blues themes. Just as Hawkins spanned the jazz scene throughout the years, he accounts for swing, mody ballads and the blues, covering in one fell swoop all three subdivisions in the Pres-tine. In view of the fact that Coleman Hawkins

fell swoop all three subdivisions in the Pres-tige line. The new alliance proves to be one of the strongest Hawkins has yet formed. Not only does the pianist hold up his end of the part-nership when soloing, but his accompanying block chords are timed to further reinforce the plump Hawkins tone. With the assistance of Doug Watkins, bass, and drummer Specs Wright, they make a formidable team, whose eloquence and rich sound sits well on any turntable. turntable.

# **New York High Fidelity Show** LIST OF EXHIBITORS

HE HIGH SPOT of the Fall season comes early this year with the opening of the 1960 New York High Fidelity Music Show at the Trade Show Building at 4:00 p.m. Wednesday, September 7. Ex-hibit hours are from 4:00 to 11:00 p.m. on Wednesday, Thursday, and Friday, from 11:00 a.m. to 11:00 p.m. on Saturday, and

EXHIBITOR

from 1:00 to 7:00 p.m. on Sunday, September 11. In addition to the ninety-two exhibit rooms listed below, two refreshment rooms are situated on each floor where exhibitors and visitors alike can rest their feet while feeding the inner men.

Now, everybody, let's go!

#### ROOM EXHIBITOR ROOM Acoustic Research ..... 544-5 London Records, Inc. ..... 407 Acro Products ..... 340 McIntosh Laboratory ..... 433, 606 Advanced Acoustic Corp. ..... 602 Marantz Co. ..... 329-30 Altec Lansing ..... 308 Minnesota Mining & Mfg. ..... 522 American Concertone ..... 614 Motorola, Inc. ..... 426-7 Ampex Radio ..... 307-349 Neshaminy ..... 651-2 Apparatus Development ...... 322 Norelco ..... 542 ORR Industries ..... 348 Audio Devices ..... 501 Audio Empire ..... 547 Paco Electronics Co. ..... 526 Pickering & Co., Inc. ..... 309-12 Audio Fidelity ..... 601 Pilot Radio Corp. ..... 527-8 Audio Magazine ..... 404 Radio Frequency Labs. ..... 401 Bogen-Presto ..... 333-5 R. T. Bozak Sales Co. ..... 509-10 Radio Stations: WABC-FM ..... 505, 512 British Industries ..... 628-9 Capitol Records ..... 409 WRFM ..... 605-11 WNYC ..... 405-6 Conrac, Inc. ..... 552-3 RCA ..... 531-2-3 Reeves Soundcraft ..... 441 Rek-O-Kut ..... 328 DuKane Corp. ..... 303 Revere Camera Co. ..... 316 Dynaco, Inc. ..... 502-24 Rizzo & Associates ..... 412 EICO ..... 305-6 Roberts Elect ..... 345 Electrophono & Parts ..... 347 Rockbar Corp. ..... 541-6 Electro-Sonic Labs. ..... 315 Rockford Special Furniture ..... 635 Electro-Voice, Inc. ..... 438-9 Roulette Records, Inc. ..... 301 Ercona Corp. ..... 515 Sargent-Rayment ..... 338-42 Scope Electronics Corp. ..... 429 Fairchild Recording ..... 627 H. H. Scott, Inc. ..... 640 Fisher Radio Corp. .... 529, 534-37 Shell Electronics Mfg. Corp. .... 302 Sherwood Electronics Labs. ..... 408 Gernsback Publications ..... 525 Shure Brothers, Inc. ..... 428 Glaser-Steers ..... 445 Stromberg-Carlson ..... 446-7 Grand Award Records ..... 444 Tandberg of America ..... 645 Grommes ..... 507 Tannoy (America) Ltd. ..... 642 Harman-Kardon, Inc. ..... 424 Telectrosonic Corp. ..... 346 Hartley Products ..... 518 Thorens Company ..... 327 Heath Company ..... 623 Time Records ..... 402 Transis-Tronics ..... 500 Integrand Corp. ..... 506-8 United Audio Products ..... 422 University Loudspeakers ........ 633 Weathers Industries ..... 600 KLH ..... 339 Wollensak Optical Co. ..... 318 Koss, Inc. . . . . . . . . . . . . . . . . . 617 Zenith ..... 648-49-50 Ziff-Davis Publishing Co. ..... 442-3 J. B. Lansing Sound ..... 552-3 Lectronics of City Line Center ... 332

-----

AUDIO • SEPTEMBER, 1960

## **MUSICAL SCALE AS ENGINEERING TOOL**

D, E, F, and G, and a real attempt was made to standardize pitch. They were also given single-syllable names as a teaching aid.  $\Gamma$  was called *ut*, A was called *re*, B was called *mi*, and so on. The scale thus developed became known as the gamma-ut or gamut and is the basis of the modern scale.

The development of the gamut came at a time when most music was simple and there was no need for a versatile scale or for an acurate definition of pitch. The early Christian hymns were simple melodies of rather narrow range. The (from page 23)

frequency standard in each monastery was the larynx of the monk who could sound the lowest note. That note was taken as  $\Gamma$ , and everyone set his own pitch accordingly.

As music became more complex, the gamut proved inadequate; and the octave was divided into more steps. The final result was the presently-used, equaltempered chromatic scale, each octave having twelve equal steps called semitones, shown in Fig. 1. (On tuning standards, the semitone is sometimes further divided into one hundred



FEATHER TOUCH PUSH-BUTTON OPERATION • 4 HEADS, INCLUDING SEPA-RATE 2-TRACK AND 4-TRACK PLAYBACK HEADS • 3 MOTORS, INCLUDING HYSTERESIS DRIVE • MECHANICAL FLUTTER FILTER • DYNAMICALLY BAL-ANCED CAPSTAN FLYWHEEL • INSTANT SOURCE/TAPE MONITORING • TWO RECORD/PLAYBACK PREAMPLIFIERS • INSTANT START/STOP • AUTOMATIC CUT-OFF SWITCH • 3<sup>3</sup>/<sub>4</sub>-7<sup>1</sup>/<sub>2</sub> IPS SPEEDS • AUTOMATIC TAPE LIFTERS • TAPE LOCATION INDICATOR • SEPARATE MICROPHONE/LINE INPUTS, EACH CHANNEL

See the phenomenal	
CONCERTONE 505	i
t your dealer, or send	Genti
the coupon for a	Pleas 505 S
criptive brochure and	1000
the name of your	Name
nearest dealer.	Addre
	0.1

1	A DIVISION OF ASTRO-SCIENCE CORPORATION	
1	9449 West Jefferson Boulevard, Dept. AUD-9 Culver City, California	
	Gentlemen: Please send your illustrated brochure on the new CONCERTONE 505 STEREO RECORDER, and the name of nearest dealer.	
ł	Name	
i	Address	
	CityZoneState	

AMERICAN CONCERTONE, INC.

"cents".) Equal-tempered means that the same frequency ratio exists between any two adjacent notes on the scale. Each pitch described by a letter is one whole tone above the preceding one except for the steps of B to C and E to F, which are one semitone each. The octave derives its name from the fact that there are eight letter pitches (counting the first and last) included.

## The Decibel-Tone Relationship

The octave has been adopted as a log frequency unit for engineering work, but its popularity has been limited by its large size. The decade, a much larger unit representing a ratio of 10 to 1, is even less popular.

Since the frequency ratio of an octave is 2 to 1 and there are twelve semitones in each octave, the frequency ratio of each semitone is  $\sqrt[12]{2}$  to 1 and of each tone,  $\sqrt[6]{2}$  to 1. This produces one of those rare coincidences for which engineers live:

In sound pressure, or in voltage or current a decibel represents a ratio of  $\sqrt[\infty]{10}$  to 1.

> $\sqrt[30]{10} = 1.12203$  $\sqrt[6]{2} = 1.2246$

A tone is to frequency almost exactly what a decibel is to voltage or current. Any mathematics which can be used with decibels and voltage can also be used with tones and frequency. The small error involved (1 tone = 1.0034 db) does not cause trouble in ordinary calculations. Actually, this error has been tolerated for years in the use of 6 decibels to represent a voltage ratio of 2 to 1.

## **Application of Tones**

The direct relationship between the tone and the decibel, and the fact that techniques used to solve problems concerning decibels can be used equally well when tones are involved, make the tone far superior to such units as the octave or deci-octave. Voltage and current are often directly or inversely proportional to frequency. If, when plotting graphs of voltage or current amplitude versus frequency, the amplitude is expressed in decibels and the frequency in tones, the two are effectively in the same units; and the mathematics encountered in many problems is simplified. The slope of the frequency of a single stage differentiator is +1 db/tn. Two diferentiator stages will produce a slope of +2 db/tn, and so on. The effect with integrators is the same except that the slope is negative.

AUDIO • SEPTEMBER, 1960

des

If the practice of plotting amplitude/ frequency curves on a "square" scale (1 db=1 tn) is adhered to strictly, direct comparison of graphs is possible. It is not necessary for the scales of two graphs being compared to be equal; if the same scale relationship is used in both, the shape of the curves presented will not be altered. In cases of extremely great or small slope, a square scale cannot be used; but much of the advantage is retained if one scale is made a whole multiple of the other and a notation to that effect is put in a conspicuous place on the graph.

Figure 2 shows a graph in which one decibel equals one tone. There are several varieties of commercially available semilog graph paper, such as 5 cycle  $\times$  70 or 3 cycle  $\times$  84, which can be used to produce a graph of this type. In the case of the 5 cycle  $\times$  70 paper, each ordinate division is a semitone. Figure 3 shows a graph in which direct frequency presentation has been sacrificed for the neat appearance and ease of plotting of a linear scale.

In loop stability studies, it is often helpful to be able to determine a phase characteristic directly from an amplitude characteristic. If an amplitude characteristic is straight for about six tones in both directions from a point in question and there are no lattice networks involved, the phase shift at that point can be derived from the slope:

$$\Phi = \frac{\pi}{2} \mathbf{M}$$


where  $\Phi$  is the phase angle in radians and M is the slope in db/tn, or,

## $\Phi = 90 \text{ M}$

where  $\Phi$  is the phase angle in degrees. The sign of the phase angle is the same as that of the slope.

Absolute levels of power and amplitude are commonly expressed in terms of decibels above or below certain convenient absolute levels such as one milliwatt (0 dbm), one kilowatt (0 dbk), or one volt (0 dbv). In the same way, tones can be used to represent frequency rather than frequency ratio. One convenient set of reference frequencies is one kilowycle, one megacycle, and one kilomegacycle. These are in 60 tone steps, making it possible to be always within 30 tones of a reference frequency. Therefore, the error produced by handling tones as decibels never exceeds 0.1 tone.

Occasionally an engineer needs to know the frequency of a musical note. Since tones can be handled as decibels, it is only necessary to know the reference frequency. The standard musical scale now in use is based on A = 440 cps. There is also a so-called mathematicians' musical scale which is 0.21 tone lower and is based on  $C = 2^{10}$  or 1.024 cps.



## This dramatic 5-minute test-demonstration will prove the most compelling musical experience you ever enjoyed outside a concert hall

Any Spacial Fidelity dealer will be happy to give you this exciting 5-minute demonstration. He will first select a famous, brand-name speaker system in his stock, or you may suggest one. He will then select a Spacial Fidelity system. Both will be connected to a high fidelity music system so that he can switch instantly from one to the other.

Your dealer will then play a high fidelity monophonic record through the first speaker. After about one minute he will switch the music to the Spacial Fidelity system, so you can hear the difference. There will be no mistaking it.

So startling is this difference in performance between Spacial Fidelity and conventional speaker systems, that in similar test-demonstrations for random groups, eight out of ten listeners identified the *monophonic* performance of the Spacial Fidelity speaker system as *stereo*.

Your next question will probably be about stereo. Your dealer will point out that a Spacial Fidelity speaker system is actually a complete stereo reproducer in a single cabinet enclosure—and that if, at some later date, you convert your high fidelity system from mono to stereo, no additional speakers will be required. To demonstrate this point, he will play a stereo record or tape through the Spacial Fidelity speaker system.

If you have ever attended a concert, an opera, a musical—any live performance—you know the sensation, the unmistakable dimensional quality which the environmental/surroundings impart to the music. Stereo Spacial Fidelity can offer you no more—only the delightful realization that you can now recreate this experience—at will—in the comfortable privacy of your own home. The Contemporary (illustrated) exemplifies the fine cabinetry, woods, workmanship and finishes available in the deluxe series consoles. A Petruccelli original, it captures the simple beauty of the modern Scandinavian mode, expressed in selected walnut grains or in rosewood, \$735. Other models from \$225 to \$795. Prices slightly higher in west.

Arrange today for a personal 5-minute test-demonstration of Spacial Fidelity. For the name of the dealer nearest you, and descriptive literature, write to:

AUDIO PRODUCTS DIVISION, RADIO FREQUENCY LABORATORIES INC., BOONTON, NEW JERSEY

## AUDIO • SEPTEMBER, 1960

59

## **HI FI ADDICT**

(from page 26)

record groove and converts them into various forms of distortion and frequency response. The turntable is sometimes considered an integral part of the pickup, but it isn't really because they may be purchased separately, too, except when the turntable is a record changer." Ours wasn't a record changer.

I've forgotten to mention that somewhere between the little speaker, pardon me-tweeter—and the turntable, we got a cartridge with a diamond stylus. (This use to be called a needle when I was young and didn't know any better.) Well, anyway, we still didn't have a pickup arm and I finally got fed up with the whole state of affairs and bought one for my husband's birthday.

This completed our components, with the exception of an FM tuner which wasn't essential to the reproduction of recorded music.

In the meantime, back in the basement, my husband had been building a cabinet to house the two speakers. Now these speakers weigh together about 25 or 30 pounds; the whole speaker cabinet weighs about 300 pounds. And please don't ask me why. All I know is that it has something to do with pieces of wood to make the music go round and round



Gunstock walnut wood Smaller in size and mass Vertical balance adjustment Lateral balance adjustment Tracking force adjustment

Vertical azimuth adjustment Interchangeable cartridges Adjustable overhang alignment Completely wired to preamp Ultrafine shielded cable

LABORATORY SERIES TONE ARM \$39.50 With Custom Cartridge \$69.50 – With Master Cartridge \$85.00 Custom Cartridge \$32.50 – Master Cartridge \$49.50 – Micro Tone Arm \$29.95

For further information write: **GRADO** LABORATORIES, INC. 4614 Seventh Ave., Brooklyn 20, N. Y. • Export – Simontrice, 25 Warren St., N. Y. C.

and a load of insulation to cut down vibration.

Finally, two years after the beginning, the set was ready to test. More work was still needed on the cabinet, but essentially the system itself was completed. The whole thing was still in the basement but we used to sit down there in the evening and listen to records. We usually turned out the lights because the laundry tubs and furnace had a certain distracting effect on Beethoven's Sixth.

## The First Finish

About this time, while the set was still in the basement, fellow audiofans learned that "Brooks has his system finished" and, at all hours of the evening, strange men would come to the door, staggering under the weight of amplifiers or speakers or turntables, and lurch to the basement to test them.

This testing business is a trying one for everybody except the hi-fi addict. From somewhere he suddenly acquires two or three obnoxious test records. These are made up of such sounds as little bells, big bells, gongs, shrill whistles, jungle bird calls, bongo drums, bass drums, and bass viols. You learn to steel yourself when you hear one of them being put on the turntable. You can tell it's a test record by the unctuous voice of an announcer asking "What is Hi-Fi?" or "Are you ready for an ad-venture in sound?" and then come the sound effects. I finally had to put my foot down about testing after nine in the evening because the children couldn't sleep through it and each morning looked as though they'd been through a bombing raid in the night.

The day finally came when the whole shebang came upstairs. It only took three men to get it up and they put the stair railing back when they finished, so it was relatively uneventful.

The cabinet was beautiful, a striking piece of furniture finished in blonde mahogany with black and gold grille cloth. And the sound which came from it was a revelation, heard now in a living room with proper acoustic effect. I was even more proud of it than was my husband.

An FM tuner has been added since then and we're beginning to talk about changing to stereo, but stereo could never sound better to me than our set did the first time we played a favorite record through it three years ago. *E* 

## AUDIOCLINIC

(from page 4)

tubes. I am second guessing you here. Assuming that I have guessed your actual problem, you should know that the tube manual shows the impedance recommended

I mahogany with black and gold grilla

for each type of output under the conditions it is to be operated.

In the AUDIOCLINIC for October, 1958, over the name Al Kerper, I describe a method for determining the impedance of the primary winding of an output transformer. Remember that the impedance from end to end of the primary winding is four times the impedance taken from one end to the B plus tap. If the transformer has ultra-linear taps, don't worry about them; they won't upset thiugs too nuch.

## A Dynamically Balanced Tonearm

Q. If I were to manufacture a balanced tonearm, would it be more advantageous to obtain stylus force by spring tension or by a weight applied to the cartridge holder?

A. Before deciding whether it is better to weight the cartridge or to use spring loading to achieve a truly balauced arm, it is a good idea to know just what is meant by a truly balanced tone arm. When a tonearm is truly balanced, external forces which strike it from any direction are cancelled by opposite forces in the arm assembly. Let us assume that a force acts to move the arm in an upward direction. This same force is applied to the counterweight. The effect is an attempt to lift this weight. But lifting the weight and lifting the front of the arm will result in the arm's staying in one position. This can only occur when the mass at the front of the arm equals that of the mass of the rear—behind the pivot.

pivot. This is similar to saying that we have two people on a seesaw. When the weights are distributed just right, the seesaw comes to balance. Gravity acts to pull each end downward and the result is that no motion can occur. When the masses are unequal, however, the seesaw will gravitate downward in the direction of the heavier force because the downward pull from the other side of the fulerum is not sufficient to oppose the pull of the heavier force.

side of the fulerum is not sufficient to oppose the pull of the heavier force. This is also true for a balanced tonearm. The arm must be balanced for the particular cartridge with which it is to be used because cartridges made by various manufacturers will weigh different amounts. These differences in weight must be balanced out by means of the rear counterweight. The final balanced state means that the arm can be placed in any position and can exert no tracking force.

Now to the actual problem. To obtain the needed tracking force. Now to the actual problem. To obtain the needed tracking force, some sort of weighting must be employed, the amount of which is determined by the tracking force. If the weight is added by placing weights on the cartridge holder, the balance we have so carefully worked out will be disturbed. After all, the increased weight just applied is the same as saying that we have replaced the desired cartridge with one which is heavier. To over come this unbalance, spring pressure, rather than weights, should be used. The spring pressure will overcome the downward pull of the rear counterweight to the degree desired, but it will not disturb the equality of forward and rear masses. The spring acts as a selective gravity system because its effects are noted only in front of the pivot.

The tonearm balancing problem we have been discussing is made more difficult when taking into account horizontal drift and distribution of masses for horizontal balance. That is probably a subject itself, and since I've just about run out of space, it is just as well to leave this problem in somewhat incomplete balance. take the controls see why everything a tape recorder should do...



From the moment you hear its incomparable high fidelity performance—from the instant you realize the wide range of capabilities the versatile controls put at your command—you know that the Uher Stereo Record III is an exciting new experience in stereo tape recording.

Here's what the Stereo Record III does . . . and why it does it best!

High Fidelity Performance, Unsurpassed—Broad 40 to 20,000 cps frequency response; negligible wow and flutter 0.1%; high -55 db signal-to-noise ratio and constant speed hysteresis-synchronous motor assure the highest possible performance standards.

Versatility, Unlimited-Sound-on-sound! Play back on one track, record on the other -simultaneously. It plays either 2 or 4-track pre-recorded tape, 4-tracks of ½ mil tape, on a 7-inch reel, played at 1% ips provide more than 17 hours of play. The optional AKUSTOMAT automatically operates the tape transport only when voice or program material reaches the microphone. The Stereo Record III is adaptable for synchronizing-automatic slide projectors.

Flexibility, Unequalled — Fool-proof and jam-proof controls provide individual adjustments of each channel: volume, tone, fade-in and fade-out, channel and speaker selection. Fingertip control of pause, stop, rewind, fast rewind, forward, fast forward, speed selections of  $7\frac{1}{2}$ ,  $3\frac{3}{4}$ , or  $1\frac{7}{8}$  ips, and a recording safety lock. Has an accurate digital cueing meter.

Monitoring facilities, plus dual recording level indicators, simplify making stereo or mono recordings. High and low impedance inputs accommodate any type of program source. Outputs for external speakers and for direct connection to external high fidelity amplifiers are provided. Truly portable—weighs only 33 pounds. Complete with 2 Dynamic High Impedance Microphones, Amplifiers, Speakers and Carrying Case. \$399:50

FAMOUS UHER UNIVERSAL — High fidelity performance—a most remarkable dictating/playback instrument—3 speeds from 15/16 ips—voice activated automatic continuous playback. With Remote Control Microphone, Carrying Case, Reel, Dust Cover. \$299.95 plus f.e.t.



Your dealer invites you to take the controls of the exciting Uher Stereo Record III.

For further details write: Dept. A-9, WARREN J. WEISS ASSOCIATES Sole U. S. Agents, 346 West 44th Street, New York 36, New York

AUDIO • SEPTEMBER, 1960

61


# NEW PRODUCTS

• 4-Track Tape Recorder. Moderate cost and quality performance distinguish the Sony Model 262-SL tape recorder. The 262-SL records 4 tracks monophonically and plays back 2 and 4 tracks stereophonically. Monophonic preamplifier, recording amplifier, and power amplifier are built in. Also built in is the second channel play-




back amplifier. Features sound-with-sound recording which makes it useful for language and music instruction. Supplied complete with portable case, earphone, monitor speaker, dynamic microphone, and connecting leads for stereo playback. Also available as tape deck Model 262-D. Superscope, Inc., Sun Valley, Calif. J-1

• "Minnette" Speaker System. Designed to fit into a small area at a small price, the new Lafayette "Minuette" speaker system, Model SK-181, is ideal for expanding your present system into other areas of your home. It employs a 5" × 7" speaker in a



rear-loaded reflex type enclosure to provide a frequency range of 100-12,000 cps. Impedance is 8 ohms and power handling capability is 10 watts. The cabinet is finished in genuine walnut on four sides. Supplied with 6 feet of cable and a phone plug. Lafayette Radio, 165-08 Liberty Ave., Jamaica 33, N. Y. J-2

• Improved Version of Stereo Amplifier. The new H. H. Scott Model 299B complete stereo amplifier is an improved version of their best selling Model 299. The improvements are in the nature of added conveniences and engineering advances rather than major redesign. For example, tape




monitoring provisions and an extra highlevel input for connection of an electronic organ have been incorporated. In addition, the output power has been increased to 50 watts (IHFM standards). Further information may be obtained by writing to H. H. Scott, Inc., Dept. P., 111 Powdermill Road, Maynard, Mass. J-3

• Gray ST-33 Turntable. Equipped with a precision hysteresis-synchronous motor, the Gray ST-33 turntable provides a high level of performance for playing 33 1/3 rpm stereo and monophonic records. Rumble is minimized by four live rubber shock absorbers and a polyurethane belt drive which isolates the motor both vertically and horizontally. The mounting plate is




fabricated from  $\frac{1}{3}$ -inch steel to add rigidity to the entire unit. A mounting hole is drilled in the plate to accommodate most 12-inch tone arms. Handsomely finished in "Sunset Gray" baked enamel with contrasting black and polished aluminum trim. Available as a kit with a smaller mounting plate (PK-33). The Gray Manufacturing Company, Special Products Division, 16 Arbor Street, Hartford 1, Conn. J-4

• Inverted Speaker Design. Featuring an extremely slim profile, the new "Magni-Magic" speaker by Utah is available in both the 8" and  $6" \times 9"$  sizes. The slim profile is achieved by removing the pot and magnet assembly from the back of the speaker and placing them inside the cone. Of special value for mounting in cabinets where space is at a premium, the



new speaker is claimed to achieve the efficiency and performance of conventional speaker designs. The magnetic circuit utilizes a dual-diameter Alnico V magnet in conjunction with a pure iron magnetic return circuit plus a self-centering pole assembly. Utah Radio & Electronic Corp., Huntington, Indiana. J-5

• Four-Track Tape Head. One of the smallest available ¼-track heads conforming to E.I.A. dimensional standards, the new Fidelitone tape head is designed to accommodate a wide range of electrical connections with different values of inductance. This, coupled with optional left or right-hand mounting, provides unusual flexibility and ease of installation. The manufacturer states that frequency response is flat up to 15,000 cps (with standard compensations) at 3% ips because of a novel tapered core design. Full information from Fidelitone, Inc., 6415 Ravenswood Ave., Chicago 26, Illinois. J-6



• Professional Tape Recorder Series. New Crown "X" all-electric control plus available remote control make the Crown International 800 series extremely versatile. Rugged aluminum construction, standard rack mount, plus satin anodized deep engraved panels clearly indicate professional quality. Featuring third head monitor with A-B and echo switch; three speeds with a separate motor for each speed; photocell actuated automatic



stop; synchronous capstan motor; patented differential magnetic braking; and provision for 10" reels with 14" reel capacity available. Frequency response at 15 ips, plus or minus 2 db, 30-30,000 cps with flutter and wow 0.06 per cent and noise ratio 58 db; at 7½ ips, plus or minus 2 db, 20-22,000 cps with flutter and wow 0.09 per cent and noise ratio 55 db; at 3¾ ips, plus or minus 3 db, 30-15,000 cps with flutter and wow 0.18 per cent and noise ratio 51 db. Harmonic distortion below 3 per cent measured by professional NAB standards. Crown International, South 17th St. & Mishawaba Road, Elkhart, Indiana. J-7

• Fisher FM-50 Wide-Band FM Tuner. Though moderately priced, the Fisher




AUDIO • SEPTEMBER, 1960

ins plus or minus 2 db 20, 20,000 one with


FM-50 offers features found in much costfier tuners. An exclusive feature of the M-50 is the dual-purpose Micro-Ray funing Indicator. It can be used in the normal manner as a tuning indicator or, a the turn of a switch, it serves as a fecording level indicator. A red warning hand signals overload in a manner similar to a VU meter. Sensitivity is 1.3 microotype and the turn of a switch is serves as a fecording level indicator. A red warning hand signals overload in a manner similar to a VU meter. Sensitivity is 1.3 microotype and selectivity at a bandwidth of 200 kc, 6 db down. A wide-band ratio detector, utilizing two matched germanizes distortion. Frequency response is o to 20,000 cps plus or minus 1 db (inbludge standard 75 microsecond de-emphasis). Harmonic distortion is less than on bludes AGC, interstation noise suppresor, and local-distant switch. For further of a price cent at 000 per cent modulation conduces AGC, interstation noise suppresor, and local-distant switch. For further of a price cent at the fisher Radio Corp. 12-21 4th Drive, Long Island City 1, N. 2-28

• Unfinished 8-inch Speaker Enclosure. Measuring only  $10^{"} \times 16^{"} \times 9^{"}$ , the Homewood Model 6 fits on most bookshelves and is finish sanded on all sides to simplify placement. A pair of Model 6 enclosures, with appropriate speakers, can be used as midrange/tweeter satellites for a separately enclosed, non-directional bass speaker. Constructed of  $\frac{1}{2}$ -inch plywood



with acoustic damping material installed at the factory, the Model 6 achieves a good level of performance with most 8inch speakers. Ports are cut on either side of the main speaker cut-out to reinforce the low frequencies. Supplied with grille cloth framed in picture-frame type molding. Homewood Industries, Inc., 26 Court St., Brooklyn, N. Y. J-9

• Speaker Selector Switches. Control of up to three pairs of speakers in any combination is afforded by this newest addition to the Audiotex line of speakerselector switches. Impedance is automatically matched as single units or pair



combinations are brought into play. Switches are simple to install, and are equipped with screw-type terminals to aliminate soldering. All models are in decorative brushed brass housings complete with matching hardware. Further information may be obtained from Audiotex Mfg. Co., Division of GC-Textron, Inc., Dept. FR, 3225 Exposition Place, Los Angeles 18, Calif. J-10



# New H. H. Scott 88 watt Stereo Amplifier drives 20 KLH Speakers at once!



## UNLIMITED VERSATILITY

The versatility of the 272 is unmatched. It has 25 separate controls. Its advanced features include such H. H. Scott exclusives as: electronic Dynaural Rumble Suppressor\* which automatically removes annoying turntable and record-changer rumble without audible loss of music; unique Pick-Up Selector Switch; separate Bass and Treble controls on each channel; Center Channel Output with front panel control; massive output transformers using EL34 output tubes. Total weight 47 pounds. Power Rating: 44 watts per channel (IHFM rating); 0.8% Total Harmonic Distortion; Power Band Width 20-25000 cps. \$269.95. Slightly higher West of Rockies. Accessory Case Extra.

......

H.H. SCOTT
H. H. Scott Inc., Dept. A-9 111 Powdermill Road, Maynard, Mass.
Rush me your new 1960 Hi Fi Guide and Catalog.
Also include complete technical in- formation on your powerful new 272 complete stereo amplifier.
NAME
ADDRESS
CITYSTATE
Export: Telesco International, 36 W 40th St., N.Y.C.
* Covered by one or more of the fol- lowing patents: 2,606,971, 2,606,972, 2,606,973.

www.amoricantadiabietory.co

## LETTERS

## (from page 6)

writer is aware of, which is really germane to the subject and which, if correct, invalidates the whole idea."

Apparently this, the fundamental issue, has now been cleared up to the satisfaction of all, although Mr. Avedon's reference to it derivation avowedly designed to show that isothermal conditions do not banish non-linearity, he calculates absolute values of the air distortion in an extreme case (equivalent to <sup>1</sup>/<sub>2</sub>-inch excursions in an AR-1) as:

Air distortion (isothermal case) = 0.37%

Air distortion (isomerinar case) = 0.37%Since no more than 85 per cent of the elastic restoring force in an acoustic sus-pension system is normally in the air-spring, the contribution of the air distor-tion is reduced to 0.31 or 0.36 per cent,

I do not think that there are any speak-ers whose total distortion, at the bass sound levels involved, is not of the order of twenty times 0.36 per cent, and with the type of speaker in which mechanical suspensions constitute the controlling element at low frequencies—the condition that the acoustic suspension system was designed to correct—distortion percentages well over a hundred times this amount have been re-ported by public testing organizations. 4. The frequency-response curves pub-lished in the first article in which Mr. Ave-

don was a participating author showed no significant effect from filling the cabinet with an unspecified sound absorbent material. The curves in my answering article

showed that removal of fiberglass from a standard AR-2 created a 6-db dip at 725 eps, and a 3-db broader dip at 1100 eps, plus general loss of smoothness.

The new frequency-response curves pub-lished by Mr. Avedon, however, are in agreement with mine. He takes his curve only to 1000 eps, but shows a 7-db dip at 750 cps and a somewhat reduced smoothness at the upper end with removal of the filling, which this time is specified as fiber-glass. I could not ask for better agreement in experimental data.

As to the effect of fiberglass at low frequencies, I would like to summarize the re-sults of Mr. Avedon's computations:

It is possible to choose an amount of fi-berglass stuffing—the amount is not speci-fied—such that the compliance of a speaker euclosure, and its effective cubic volume, is increased by 19.2 per cent instead of the theoretical limit of 40 per cent associated with isothermal conditions. I agree. EDGAR VILLCHUR

Acoustic Research, Inc. 24 Thorndike St., Cambridge 41, Mass.

## **Cooperative Student Training**

SIR

We read with interest your June editorial about the Shure education plan. You will be interested to know that Electro-Voice has had a cooperative student training pro-gram for almost ten years. We thought it was a good idea and we are glad to see others in the industry undertaking similar programs. An increased pool of competent engineers will benefit the entire industry.

Electro-Voice which has perhaps the highest ratio of engineers to production people in the industry has been founded on the philosophy of "an engineering com-

pany" and we are doing everything in our power to improve the supply of engineers familiar with electro-acoustic problems and raise the calibre of our own fine group. LAWRENCE LEKASHMAN,

Vice-President, Sales, Electro-Voice, Inc., Buchanan, Michigan.

#### Silicon Diodes


#### SIR:

In his letter of comment on my Silicon Diode article, Mr. Bruce R. Kaufman brings out an interesting point. The idea of matching rectifier diodes for use in series strings was considered, but omitted from the article for practicable reasons. Today the manufacturers of sili-con diodes rate their products most comreasons. Today the manufacturers of shi-con diodes rate their products most con-servatively, and I feel that the 1N2071 is an outstanding example. I have yet to find one of these that will not handle a 600-volt P.I.V. In fact, I was recently informed of a case where a series pair handled an 1800-volt P.I.V. for a couple of hours before one of the units failed. Perhaps a matched pair would have gone on much longer before both failed. I still hold that the P.I.V. ratings of

I still hold that the P.I.V. ratings of multiple-unit strings are additive, but I must agree that conservative operation with an ample safety margin makes good sense. It would seen to me that the integrity of the manufacturer is important, although a 100 per cent guarantee would not make sense. Given a proper design that includes a margin for safety, diodes pur-chased "across the counter" should display an extremely high survival rate without the need for selection.

L. B. DALZELL, 1162 Fleetridge Drive, San Diego 6, Calif.

A mediocre tube is like a mediocre musician!



**DON'T SETTLE FOR MEDIOCRITY... USE GENERAL ELECTRIC HI-FI TUBES!** 

White americananadiohistory am

🗝 GENERAL 🌮 ELECTRIC

AUDIO • SEPTEMBER, 1960

64

BALLE TH

## **CROSSOVER**

## (from page 22)

This may sound a little complicated, but once you have done it, you will find how easy it is. The feedback invariably obeys the rules!

In designing transistor circuits, it is more important than in tube circuits to watch the effect of all components or over-all linearity of amplification. This is another advantage of using the oscilloscope method of set-up: distortion is at once evident. The feedback component has to be current rather than the voltage required for tubes. But the impedance in the base circuit must be kept adequately high, otherwise this will produce distortion, as well as loading or modifying the response in the collector circuit.

For this reason you may find it necessary to use an emitter follower with a gain stage, providing a low outputsource resistance with a reasonably high output voltage-or over-all voltage gain, so the feedback resistance can be high enough to satisfy these other requirements. Such a circuit is shown at Fig. 10.

## 18 db/octave Type

The same method could be applied to the hypothetical circuit of Fig. 18, the theory for which was developed in an earlier article.6 This would use either two stages to get satisfactory buffer action between the three rolloffs, or interaction could be permitted between the nominally non-identical ones, so the overall result comes out the same as the specified non-interacting ones. But a simpler approach is possible that also gives the correct response.

This consists of increasing the feedback around the two section type until the response has its unit slope, 90-deg. point at zero level (with a slight peak of about 1.25 db just inside the pass band). A further single rolloff at crossover then pulls the over-all response down to -3 at crossover, and the over-all shaping is correct (Fig. 11). Procedure is as follows:

The internal rolloffs are each set to a frequency that is half crossover for low pass or double it for high pass, so the 6-db, 90-deg. point, without feedback, is at this frequency. Then 12 db of feedback is applied to bring this to zero level at crossover. Alternatively, as with the 12 db/octave design, different combinations can be used, for which the scale of Fig. 13 can be used in the same way to aid in this step.

Finally, this feedback section is combined with a simple rolloff, external to it, and with minimum interaction, giving its 3 db point at crossover. Tube and transistor versions of this are shown at Figs. 16 and 17.

20001 1.20 00 10St DISIOE FOR DASS

the ultimate in a dynamicallybalanced tonearm NEW

licropoise

Model S-220 12" arm **9**95

## PLUS THESE EXTRA FEATURES...

- Acoustically isolated counterweight.
- Exclusive precision low friction Sili-cone damped horizontal bearing eliminates horizontal oscillation.
- Exclusive gimbal assembly incorporates individual double sets of 5 ball, 1 mm. bearings - provides freest lateral and vertical motion and assures perfect tracking.
- Plus many other exclusive Rek-O-Kut

sadiohistory.com

# STEREO TONEARM

with superb new features for higher playback quality and installation ease:

> MICROPOISE DYNAMIC BALANCE CONTROL—By dialing the cushioned, spring-tension Microscope Balance Control, the arm is dynamically balanced and set for accurate stylus pressure:

PERMANENTLY ATTACHED PLUG-IN CABLE-fully shielded single-jacket cable is anchored to the arm-includes two color-coded plug-in leads, 2 shields and a ground wire. No soldering! No hum problem! Fast, correct installation assured!

FAST SINGLE-HOLE MOUNTING Arm base mounts through single hole by tightening of single locknut.

Revolutionary automatic control accommodating the S-220 will soon be announced!

9	Rek-O-Kut Company, Inc., Dept. A9 38-19 108th St., Corona 68, N. Y.
Pleas	e send me free brochure:
Name	
Addre	
City_	ZoneState

Export: Morhan Exporting Corp. 458 Broadway, N. Y. 13. Canada: Atlas Radio, 50 Wingold Ave., Toronto 19.

1 1 3 111 1 94 91

## 24 db/octave Type

The theoretically ideal 24 db/octave response can be achieved using the hypothetical circuit of Fig. 15. However, a mere glance at it shows its set-up procedure will get quite involved-and require a large number of components, since two feedback loops are needed in each channel. If any readers want to be academically correct, the scales of Fig. 12 can be used as a design-experimenting adjunct in the same way as those given for the 12 and 18 db/octave circuits.

But there is much simpler approach that gives 24 db/octave, with very little

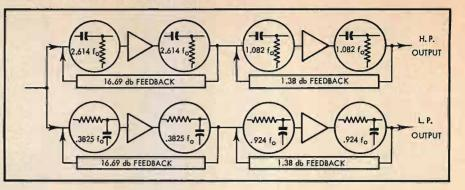



Fig. 15. A theoretical type of filter to give precise 24 db/octave response of maximum sharpness uses two feedback loops in each filter.



Bell engineers, preliminary to the design of their Carillon Model 6060, 2 channel, 60 watt Stereo Amplifier, can-vassed the industry for tube types offering something truly exceptional in the way of reliability, low distortion, low noise, low hum and absence of microphonics.

As has frequently been their experience, the people at Bell found these qualities best exemplified by Amperex tubes. Thus, the tube complement of the Bell Model 6060 includes two Amperex 6CA7/EL34's and three Amperex 12AX7/ECC83's in each channel.

These and many other Amperex 'preferred' tube types have proven their reliability and unique design advantages in the world's finest audio components. Applications engineering assistance and detailed data

are always available to equipment manufacturers. Write: Amperex Electronic Corp., Special Purpose Tube Divi-sion, 230 Duffy Avenue, Hicksville, L. I., New York.

## AMPEREX TUBES FOR QUALITY HIGH-FIDELITY AUDIO APPLICATIONS RF AMPLIFIERS

6ES8: Frame grid twin triode

6AQ8/ECC85: Dual triode for FM tuners

RECTIFIERS

6DC8/EBF89: Duo-diode pentode

6V4/EZ80: Indirectly heated, 90 mA 6CA4/EZ81: Indirectly heated, 150 mA

5AR4/GZ34: Indirectly heated, 250 mA

POWER AMPLIFIERS 6CA7/EL34: 60 w. distributed load 7189: 20 w., push-pull 6BQ5/EL86: 17 w., push-pull 6CW5/EL86: 25 w., high current, low voltage 6BM8/ECL82: Triode-pentode, 8 w., push-pull

VOLTAGE AMPLIFIERS 6267/EF86: Pentode for pre-amps 12AT7/ECC81: ) Twin triodes, low 12AU7/ECC82: ) hum, noise and 12AX7/ECC83: ) microphonics 6BL8/ECF80: High gain, triode-pentode, low hum, noise and microphonics

INDICATORS 6FG6/EM84: Bar pattern 6ER5: Frame grid shielded triode IM3/DM70: Subminiature "excla-mation" pattern 6EH7/EF183: Frame grid pentode for IF, remote cut-off 6EJ7/EF184: Frame grid pentode for IF, sharp cut-off

SEMICONDUCTORS 2N1517: RF transistor, 70 mc 2N1516: RF transistor, 70 mc 2N1515: RF transistor, 70 mc IN542: Matched pair discriminator diodes

IN87A: AM detector diode, subminiature

deviation from the ideal "constant resistance" characteristic. This uses a minimum of 18 db feedback (using identical non-interacting sections inside the feedback loop) with a frequency extension factor of  $\sqrt{8}$ , or 2.828. Other values for the 90-deg. point without feedback, the frequency shift, and the amount of feedback necessary, are given by the scale of Fig. 11.

In this case it is advisable to check the final response before the external sections are added, which should have the 90-deg. phase shift at crossover and at +3 db (height of 2.82 in. for width of 2 in. on 'scope). Now adding two separate networks, one at the input and one at the output, yields the required response: -3 db at crossover, with the right slope (Fig. 14).

This simplified adaptation requires few more components than the 12 or 18 db/octave types, and the error in response is quite small. The greatest error

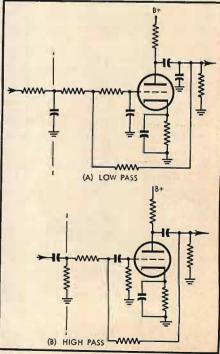
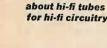


Fig. 16. Configuration of circuits for 18 db/octave filters using tubes. Extra stage is indicated by vertical lines separating it at front end.



AUDIO • SEPTEMBER, 1960

occurs at frequencies above and below crossover by ratio  $\sqrt{3}$  (1.73) where the attenuation is 0.3 db more than the ideal circuit would give. It is probable that a circuit based on the ideal would deviate by at least this much in practice, due to its greater complexity and the corresponding involvement in setting it up.

Figures 19 and 20 show tube and transistor versions of the 24 db/octave circuit, which can be built on this design method.

All these circuits should be designed bearing in mind that, while the feedback used operates to reduce distortion in the pass range, it is virtually non-existent for distortion reduction at crossover. Of course, an internal feedback loop can be used to linearize the stage if necessary, as well as taking precautions that the circuit values used do not run the tubes or transistors into unnecessary distortion.

## ADDITIONAL REFERENCES

<sup>1</sup> Norman H. Crowhurst, "The RC cross-over compromise." AUDIO, July, 1957. Herbert Ravenswood, "Electronic divid-ing networks," *Radio-Electronics*, Septem-

ber, 1957.

Norman H. Crowhurst, "Loudspeaker crossover design." Radio-Electronics, July, 1952

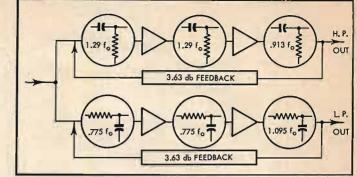
Norman H. Crowhurst, "More about fil-ters." Radio-Electronics, April-May, 1953.

<sup>2</sup> Norman H. Crowhurst, "Basic design of constant resistance crossovers." AUDIO EN-GINEERING, October, 1953.

<sup>3</sup> "Crossover networks for multiple speakers." Service, February, 1956.

4 Norman H. Crowhurst, "Questions about crossovers." Radio-Electronics, July-August, 1956.

Fig. 18. One theoretical type of feedback filter to give 18 db/octave rolloffs.



<sup>5</sup> Norman H. Crowhurst, "Choosing your crossovers." Radio & Television News, October, 1957.

Norman H. Crowhurst, "Multi-channel ectronic crossovers." Radio-Electronics, electronic December, 1957.



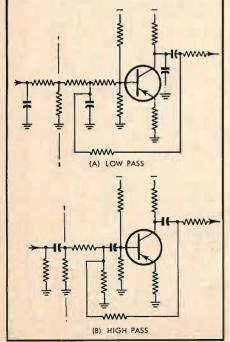


Fig. 17. Configuration of circuits for 18 db/octave filters using transistors.

AUDIO • SEPTEMBER, 1960

www.ameriaganaclindaistary.com



# The First Book of its Kind—No Other Like It! **SOUND** in the THEATRE


by Harold Burris-Meyer and Vincent Mallory

Nothing like SOUND in the THEATRE has ever been published. It is the first book to set forth in authoritative detail what you can do with sound by electronic control, and how to do it whenever the source (singer, and now to do it whenever the source (singer, musician, speaker, etc.) and the audience are present together. The book develops the re-quirements for electronic sound control from the necessities of the performance, the char-acteristics of the audience (hearing and psy-choacoustics), and the way sound is modified by environment, hall, and scenery. Sound sources are considered for their susceptibility of control and need for it and the many techof control and need for it, and the many techniques for applying electronic sound control are described and illustrated in thirty-two specific problems. From these problems are de-

rived systems and equipment specifications. Complete procedures are given for: Planning, assembling, and testing sound control installations-Articulating sound control with other elements of production-Rehearsals and per-formances - Operation and maintenance of sound control equipment.

#### THE AUTHORS

During the past thirty years, the authors have developed the techniques of sound control in opera, open-air amphi-theatres, theatres on Broadway, theatres on-the-road and off-Broadway, in concert halls and night clubs, in Holly-wood and in the laboratory. Some of their techniques are used in broadcast and recording as well as in perform-ances where an audience is present. From their laboratory have come notably successful applications of sound con-trol to psychological warfare and psychological screening. trol to psychological warfare and psychological screening.



6 Norman H. Crowhurst, "Feedback filters for two-channel amplifiers." Audio, October, 1954.

<sup>7</sup> Norman H. Crowhurst, "The interaction concept in feedback design." AUDIO, October-November, 1956.

#### APPENDIX

Any two-section filter, without feedback, has a response that can be written

$$db = 10 \log_{10} \left[ 1 + ax^2 + x^4 \right]$$
 (1)

where x is  $f/f_o$  for low-pass and  $f_o/f$  for high-pass, and  $f_o$  is the frequency of unit slope, 90-deg. phase shift. For identical non-interacting networks a has the value 2, and  $f_o$  is the 3-db, 45-deg. point of each network. For other combinations,  $f_o$  is the recompeting mean hat were the two 3-db 45. geometric mean between the two 3-db, 45deg. points, assuming non-interacting types. For interacting types, see appendices to earlier articles.<sup>7</sup>

At the unit slope point, the attenuation given by Eq. (1) reduces to

$$db_{\phi} = 10 \log_{10} \left[ \mathcal{Z} + a \right] \tag{2}$$

When feedback to the extent of a feedback factor F is applied, reducing mid-band gain by  $20 \log_{10} F$ , or  $10 \log_{10} F^*$ , the response modifies to

$$db = 10 \log_{10} \left[ 1 + \frac{a - 2(F - 1)}{F^2} \cdot x^2 + \frac{x^4}{F^2} \right] \quad (3)$$

By use of the frequency extension factor  $x^{\epsilon}/y^2 = F$  (the square root of the feedback factor, this may be normalized to the new unit slope point, with feedback

$$db = 10 \log_{10} \left[ 1 + \left( \frac{a+2}{F} - 2 \right) y^{s} + y^{s} \right]$$
(4)

At the new unit slope point, the attenua-tion given by Eq. (4) reduces to

 $db_{\phi f} = 10 \log_{10} \left[ \frac{2+a}{F} \right]$ 

 $= 10 \log_{10} [2 + a] - 10 \log_{10} F$ (5)Thus the attenuation (or boost) at the unit slope point is raised in level by half the down the mid-band gain.

amount (in db) that the feedback cuts For the identical non-interacting case, F = 2 for Eq. (5) to reduce to 3 db, and the frequency extension factor  $\sqrt{F}$  is  $\sqrt{2}$ . The feedback required is 10 log10 2° or 6 db. For

other values,  $F = \frac{a+\beta}{a}$ . 2

The alternative approach for the 18 db/ octave type is based on equating the factor  $\left(\frac{a+2}{n}-2\right)$  in Eq. (4) to -1, so that

when this is combined with a further nonwhen this is combined with a further non-interacting section, having its 3-db, 45-deg. point at the same frequency as the refer-ence frequency for Eq. (4), the terms in  $y^{e}$  and  $y^{4}$  for the combination response disappear, leaving

$$db = 10 \log_{10} [1 + y^6]$$
 (6)

This requires a value of feedback, such that F = a + 2. For identical non-interacting sections, the feedback is 12 db, and the ex tension factor 2. For other cases the feedback is 6 db more than for the 12 db/octave type, and the frequency extension factor

 $\sqrt{2}$  times it. The basis for the academically correct approach to the 24 db/octave case was given in ref.<sup>6</sup> The response reduces to the form

#### $db = 10 \log_{10} [1 + y^8]$ (8)

The basis for the simplified approxima-tion rests on using an amount of feedback that, combined with two external identical non-interacting sections, will yield the half-ultimate-slope, half-ultimate-phase-shift point at -3 db. This requires

AUDIO • SEPTEMBER, 1960

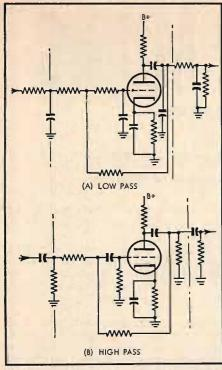


Fig. 19. Configuration of circuits for 24 db/octave filters using this technique with tubes.

 $db = 10 \log_{10} \left[ 1 + \left( \frac{a+2}{F} - 2 \right) y^2 + y^3 \right]$  $+ 10 \log_{10} \left[ 1 + 2y^2 + y^4 \right]$ (9) should reduce to 3 db at y = 1, or

$$\frac{+\mathscr{Z}}{F} - \mathscr{Z} = \frac{\mathscr{Z}}{\mathscr{Z}}$$

(10)

Foot

Pedal

Accessory

Available

www.americanatadiohistory.com

reducing to 
$$F = 2(a+2)$$
.

This means the arrangement requires another 6 db more feedback, or 12 db more feedback than the 12 db/octave type, with twice the frequency extension ratio of that type. The error from making this simple ap-

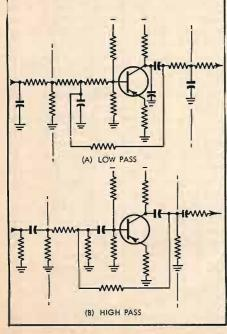


Fig. 20. Configuration of circuits for 24 db/octave filters using this technique with transistors.

AUDIO • SEPTEMBER, 1960




Fig. 21. Scale to aid in determining feedback relationships in simplified version of 24 db/octave filters. the approximate maxima or 3. Substituting these

proximation produces a response of	equating to zero, the approximate maxima
$db = 10 \log_{10} \left[ 1 + \frac{1}{2}y^2 - y^5 + \frac{1}{2}y^6 + y^5 \right] $ (11)	occur when $y^2 = \frac{1}{3}$ or 3. Substituting these values into the error expressiin shows the
in place of Eq. (8).	excess loss at these frequencies to be
Differentiating the error [the difference between Eqs. $(8)$ and $(11)$ ] by $u$ and	$10 \log_{10} \frac{44}{41} = 0.3 \text{ db.}$



Here is breath-taking perfection encased in a unique, modern styled cabinet . . . the embodiment of Tandberg brilliance for incorporation into your present Hi-Fi system. Among the many outstanding features you will find: \*3 separate heads for erase, record, playback. \*Push button control. \*High and low level input. \*Sound-on-Sound Simultaneous record and playback. \*Wide range of frequency response. \*Pause control. \*Dual pulsating electronic eyes. \*4-Track Stereo and Monaural Record.

SEE AND HEAR ... FOR YOURSELF!

"Tanubery of America, Inc., 8 Third Avenue, Pelham, New York

69

## **YOUR NEEDLE IS DISTORTING** SOUND BY AS **MUCH AS 85%** (if it isn't a Fidelitone Pyramid Diamond)

A conventional needle with a rounded ball tip can't fit the microgroove accurately. Its rounded shape prevents proper contact in the high tonal passages. Result? Distortion and noise.

But, Fidelitone's new Pyramid Diamond is shaped like the original cutting stylus to fit the record groove exactly. It maintains proper contact in all frequency areas. This lowers background neise and distortion by as much as 85%, and reproduces only maximum true sound - stereo or monaural.

HERE'S WHY ....



**Recording Stylus** 

C

B

C-1

A-1

B-1

Pyramid Diamond Ordinary Needle

Fidelitone's new Pyramid Diamond is shaped similar to the stylus that recorded the original sound. It perfectly follows every contour created by the recording

stylus. In an unmodulated, or low frequency groove, the recording stylus (A) cuts a groove (W-1) wide enough to let an ordinary ball point needle (C) and the Fidelitone Pyramid Diamond (B) track the centerline of the groove accurate-ly, and contact all recorded sound impressions.

As the groove is modulated by As the groove is modulated by high tones, the groove width (W-2) cut by the recording stylus (A-1) narrows. This causes the ordinary ball needle (C-1) to rise and "pinch out" of the record groove. It bridges modulation crests, mistracks centerline and dictors sound improvements distorts sound impressions. The Pyramid Diamond (B-1), because of its new shape, stays solidly in the record groove, smoothly glides along the centerline positively driven by the groove walls.



BALL POINT DIAMOND PYRAMID DIAMOND

And the new shape of the Pyramid Diamond allows more surface contact between needle and record, substantially reducing contact pressure. This greatly increases needle and record life. See your record dealer or hi-fi specialist today. Demand the Fidelitone Pyramid Point. You owe it to your records and your listening pleasure.

For the complete story on the revolutionary new Pyramid Diamond, or the name of your nearest dealer, write Fidelitone, Chicago 26, Illinois.



HAROLD LAWRENCE\*

## "And Everywhere That Mary Went"-**One View of Background Music**

N A CLASSIC W. C. Fields movie about a prodigal son returning home to his parents' hut in the icy North, the late comedian prepares to go out into the cold to milk the deer. With his hand on the doorknob, he pauses to utter these words, "It ain't a fit night for man nor beast." Opening the door, he is hit in the face by flying slush.

I am reminded of this every time I visit the corner tailor shop. My first impulse is to duck aurally to get out of the way of the noise. The loud sounds filling the shop are created not by the steam-snorting presser, or the old-fashioned sewing machine, but by a table model radio set to near-maximum level. There is nothing to do but shout "Press" or "Clean," point to the deposited garment, and depart hastily. If I happen to hail a taxi, the chances are that the driver, too, is operating his radio at a hearty volume, loud enough to be heard above the clamor of Manhattan's traffic. The cab driver is on the whole cooperative when asked to turn off his radio, although he is one of the rare dispensers of processed music over which we can exercise some control. For in a world where music, whether of the radio or Muzak variety, is so much a part of our lives, it has become almost impossible to escape the ubiquitous loudspeakers.

## **Functional Melodies**

During the past decade or two, an increasing number of hotels, factories, retail stores, art galleries, rest rooms, and countless other public places have been wired for sound. The design of virtually all new office buildings, "luxury" apartment houses, air terminals, theatres, and so forth, includes built-in music. It would seem that the aim of hotel operators, businessmen, and industrial magnates is to saturate their areas with background music. Industry reports, for example, tell us that output is increased and errors reduced when music is piped into the plant. Muzak's program director once gave out his recipe for work-with-music in The Saturday Review (Sept. 28, 1957): "When the employee shows up in the mornings he's usually in good spirits, and, accordingly, the music is relatively calm. By ten-thirty, he's getting a little tired and feels a bit of tension, so we hit him with something that will give him a lift. Around noontime he's looking forward to lunch, which calls for melodies in a more relaxed mood. Then toward the middle of the afternoon, fatigue is likely to set in, and once more we pep

\* 26 W. 9th St., New York 11, N.Y.

him up with something rhythmic, usually with an even stronger beat than in the morning."

Similarly, Muzak's services cover other public functions such as transportation (Hawaiian songs are programmed on Hawaiian-bound flights), finance (banks are not what they used to be), diuing, swimming, and so on.

There is nothing anyone can do about the rising tide of background music, so enthusiastically supported by market surveys and efficiency experts. Nevertheless, many regard piped-in music as an intrusion, though their opinions are obviously not shared by the majority. However, since "there is nothing democratic about a captive audience" (as William Schuman, president of the Juilliard School of Music pointed out), a minority report is in order.

One of Detroit's finest hotels has lined its elevator interiors with full-length mirrors. When you are riding with several passengers, you can almost forget about the glass, but when you enter the elevator alone in the early morning, it can be a trying experience. It's difficult enough to have to face yourself in the bathroom mirror while shaving, but to see your reflection from different angles is really unfair. To add to this, the hotel management has installed Muzak (the term is used generically) with the result that you are bombarded with optimistic arrangements of popular songs all of which seem to say, "Smile, darn you!"

An art gallery on Fifty-Seventh Street, now presenting an exhibition of French paintings, including the works of Dufy, Renoir, Redon, and Vuillard, has recently installed a wired music system. The choice of music could not be more incongrous: the loudspeakers fill the small gallery with mediocre versions of popular songs, thereby breaking the mood which the artist intended to create in the mind of the viewer.

Advertisements notwithstanding, commercial jet planes have not yet succeeded in keeping the noise of the engines from the passengers, although the degree of insulation is high when one considers the tremendous roar and squeal produced by the jets. Many of the airlines have now equipped their cabins with wired music, but it is seldom effective when the plane is airborne. Most of the time, the reproduction is distorted, suffers from wow, and makes for an unpleasant whine in the background. Ou one particular flight, the pitch waver was so pronounced that it sounded like a 45-rpm record being played off-center on a normal-spindle turntable.

## AUDIO • SEPTEMBER, 1960

## **Random Noise**

The air is contaminated not only by commercial piped-in music but by other factors as well. On a recent Antarctic expedition, it was reported that, with the exception of the captain's quarters, the sound of rock 'n roll discs penetrated every corner and hole of the ship throughout the crew's waking hours. The pattern is probably true of all our military outposts, submarines, and surface vessels.

The boom in portable transistor radios has also swelled the ranks of the music in-truders. At Lewisoln Stadium concerts, it is not unusual to see someone in the audience listening to a radio program while a performance for which he has paid to attend is being given at that very moment.

The car radio played on important role in the career of a record promotion man. Whenever one of his firm's records was being broadcast by one of the local disc jockeys, he would raise the level of his sporty convertible's radio to maximum output, and in order to enable everyone within a twenty-block radius to hear it.

It is interesting that with the increasingly wider dispersion of Muzak and other media, the public has come to take music in the air for granted. Half-an-ear listening is the result. But, as Max Frankel recently reported from Moscow in the New York Times, it is impossible for even the most insensitive ears to remain indifferent to "the blaring of loudspeakers pouring forth a din of martial rhythms and inspirational lectures into trains, ships, parks and public squares." A powerful Russian literary journal has finally raised its voice in protest and inaugurated an anti-noise campaign with the slogan, "That those who want to listen can listen and those who don't should be spared the noise."

It looks as if those on this side of the Iron Curtain who don't want to listen may be forced to follow the lead of Time, Inc. In the magazine's new building, air conditioning outlets in the ceilings contain "a noise maker giving off a low, controlled hum." This noise was created deliberately to combat the noises produced by the "pool" (offices separated by movable partitions): namely, the sounds of voices, telephones, typewriters, and teletype machines. On a smaller scale, why not design a portable transistor hum-maker for individual antinoise and anti-wired music use? Æ

## LIGHT LISTENING

## (from page 14)

outfit that the other bands of his day have not been able to maintain. Then too, he has never indulged in ornate styles that would tend to date the band. Never having heard the band in person, I was surprised to dis-cover what tape is able to do for the sonic punch in a typical Brown full ensemble at-tack. Discs have not revealed the solidity you can get today when this band meets a well-designed tape head. The selection of music in this set reflects

designed tape head. The selection of music in this set reflects the band's intimate association with the swing era. With the exception of Billy May's Lean Baby and a show tune from "Bells Are Ring-ing," most of the material has had years of service. The Goodman favorite King Porter Stomp rubs shoulders with Moten Swing and Ellington classics such as Take the "A" Train and Ellington classics such as Take the "A" Train and I'm Beginning to See the Light. Add the Ralph Burns Early Autumn featured by Woody

transistor num-maker for individual anti-



0

Maximum

www.waericasselioniatorw

Herman, along with George Shearing's Lullaby of Birdland and you have a lineup that could do credit to any swing band. A feature that will be welcomed by any listener with sensible spacing of stereo speakers is the absence of adolescent gimmicks both in the arrangements and the orchestra's seating plan.

## Bells Are Ringing-Original Soundtrack Capitol SW 1435

In transferring this hit musical to the screen, M-G-M has captured most of the flavor of the New York production. Judy Holliday again plays the lead she created on Broadway in this story of the elaborately comical role talohone answering sowice operator can a telephone answering service operator can

If you buy this, insist that you want a "libretto" or text from London, and make the dealer inguire for you. Somebody ought to tell Loudon. .

## Grofé: Grand Canyon Suite.

Beethoven: Wellington's Victory (The "Battle Symphony"). Morton Gould and His Orchestra.

### RCA Victor LSC 2433 stereo

This is rightly billed, and sold, as a Stereo Spectacular. It's all of that, if not too much more. But what surprised me here was the good show put on by Mr. Beethoven, whose musical battle is between the Duke of Wellington and Napoleon's French.

I'll let the Grand Canyon pass; you can I'll let the Grand Canyon pass; you can figure for yourself how it'll sound in Morton Gould's enormous stereo. I went straight to the big fight. The *Battle Symphony* is regu-larly castigated by music critics as a plece of junk, unworthy of its great author. Perversely, I myself have had a small warm spot for it in my own affections, ever since I first heard it on records back in the Thirties. A wonder-ful and truly Beethovanian liftle set of write ful and truly Beethovanian little set of varia-tions on My Country 'Tis of Thee was part

tions on My Country 'Tis of Thee was part of its charm, for me. But more was simply in the fact that this was an honest piece which did exactly what it intended to, put on a mock musical battle. After all, the original was written for a mon-ster mechanical orchestra, twenty times the size of our puny carousel "organs"—why, in-deed, should it sound like the Eroica Sym-phony? It sounds like a musical battle, and it's an effective one in Napoleonic terms, com-plete with military marching, drums, guns, cannon, plus God Save the King representing the British and The Bear Goes Over the Mountain (as we know it) representing the French. French.

French. In stereo this battle-axe of a showpiece suddenly takes on a dramatic genuineness that you would not suspect via the one-dimensional format, for how, after all, can a musical battle be one-dimensional? Here, the English are in one speaker and the French in the other, and the battle is all over the place! In good old-fashioned style, the armies draw up at parade attention before the fight begins; we hear splendid pipings and drum rolls, first on one side and then the other. Then the cannons roar, the muskets rattle, the Bear goes over his Mountain slower and slower, in the minor, as the French are deslower, in the minor, as the French are de-feated, and to cap the victory, God Saves his British King in the abovementioned noble set of variations.

It's a lively show, come into its own in stereo, and if you are inclined to disapprove of Mr. Beethoven, you'd better not try; oddly enough, the whole thing reeks of Beethoven from beginning to end and you won't for an instant be able to forget who was responsible. No need to, really.

## 4. Quartets, Quintets

The String Quartets of Franz Joseph Haydn. (a) Op. 71, #3; Op. 74, #2, #3. (b)

Op. 71, #1, #2; Op. 74, #3. Griller String Quartet.

play in the life of a client at PL 0-4433. Dean Martin handles the romantic songs at that exchange with unpretentious aplomb. The Jule Styne songs, including two new ones written for the film, take on higher gloss with the studio orchestra under the direction of Andre Previn. The best use of stereo occurs in the dance sequence midway through the tune "Just in Time" as Judy Holliday and Dean Martin move from speaker to speaker in an old-fashioned patter routine.

#### George Melachrino: Music of Victor Her-**RCA Victor LSP 2129** bert

Many light music fans have been condi-tioned to the Mantovani and Kostelanetz treat-

**RECORD REVUE** 

(from page 51)

Vanguard VSD 2033, 2034 stereo (also mono)

Haydn: String Quartets Op. 54, #1 and #2. Amadeus String Quartet.

## Angel 45024

Haydn quartet nomenclature is painfully hard on the eyes (as above) but the music is good for the ears, decidedly. You're not likely to exhaust the supply of these quartets in your casual listening—there are eighty-odd, composed over a long span of years, and even the very earliest, virtually the first true string quartets ever written, are masterfully composed. There's a little serenade movement from one of the very first that is often heard in restaurant and mood music form, for in-stance. (It's better where it belongs, with four solo strings.) solo strings.)

stance. (It's better where it belongs, with rour solo strings.) Vanguard's Griller Quartet is the leading British group, mature (1928), seasoned, in today's fast-moving musical world a pleasingly old-fashioned quartet with a big, poetic sound, rather lush, a reverent musical approach that makes the most of every musical detail in rela-tively leisurely fashion. The Haydn Quartets don't suffer at all under this treatment— indeed, it avoids both the overly high-power speed treatment and that slightly prim, over-fussy sound that are often associated with Haydn quartet playing to be found in the work of other quartets—Budapest, for in-stance—a longer line and more subtlety of phrasing; but the Grillers make up for this in warmth, humanity, and vigor. Their playing is excellent for inquiring minds who want to know what quartet music is like under good home listening conditions. Angel's Amadeus Quartet is a yonnger group (three of them ware five yeags old when the

Angel's Amadeus Quartet is a yonnger group (three of them were five years old when the Griller was founded), nominally British but actually three-quarters Austrian; its name is Mozart's middle name. Its playing is corres-pondingly more of a contemporary sort, leaner, somewhat drier and less Romantic, with more emphasis on over-all shape and structural de-tails less on leisurely melody on the losse In

emphasis on over-all shape and structural de-tails, less on leisurely melody on the loose. In corresponding fashion, Angel's recording is drier, closer, the string tone more edgy and leaner than Vanguard's for the other group. Stereo (in Vanguard) is important in de-fining the space in which the music is played, rather than as a means for separating the instruments. ('They don't spread out in a straight line, in any case.) You won't worry as to whether the cello is heard ou the right or to whether the cello is heard on the right or the left—it's unimportant. What counts is the stereo room-realism. That's plenty, and it justifies a great deal of excellent chamber music stereo, right down to single instruments, in a realistic space.

## Mozart Quintets. Griller String Quartet with William Primrose, viola.

## Vanguard VSD 2060/61/62 stereo

These three LP's came in after I had writ-ten the preceding account of the Griller's Hayda, all they can share much of the Griller's scription. The discs are available separately, in stereo or mono, and include five. Quintets plus the Adagio and Fugue in C Minor, K.546 (played by the Quartet). What is extraordinary about these Quintets in their latence and component their fully

is their lateness and, consequently, their full maturity. The earliest has a "K." number in

ment of Victor Herbert's music. Heavy com-mercial drive in every phrase has been part of their trademark. After the first fifteen minutes of this album, I was ready to admit preference for the low-pressure method Melachrino used in a dozen of the more familiar operetta melo-dies. The realism of this spacious, made-in-England recording doesn't need sonped-up ar-rangements to sell the music. Impressively low in distortion, this is one of the smoothest pop recording jobs on any label in recent months. The term "pop" is a bit out of place in this case because the illusion of depth in the clever handling of the March of the Toys is equal to that of the best symphonic stereo recordings. This one is worth hearing even if Victor Her-bert's output doesn't hold a sanctified place in your heart. in your heart. Æ

the 400's and the last is one of the few final Mozart works with "600" identifications. The Quintets began thus, when the long series of Mozart Quartets was practically ended, and represent the very top of Mozart's expression. In addition, there is the extra richness of color and texture given by the pairs of violins and violas (the cello on the bottom) to add more interest. If you don't know Mozart well, you could at first think of these Quintets as light-hearted in many spots—you would be right, but very wrong if you concluded that this meant superficiality. Mozart's most hys-terlcally gay music often is a part of his most intense musical expression; the final Quintet in E Flat, K. 614, is a superb ex-ample. ample.

## Haydn: Quartet in C, Op. 76 No. 3 ("Emperor"). Mozart: Quartet in C, K. 465 ("Dissonant"). Paganini String Quar-Kapp KC 9045-S stereo tet.

The Paganini group, named after the four "Strads" it plays, which were once owned by Paganini hinself, is an American-born quartet that has enormous competence and technique, a mellifluous tone (aided by the instruments, of course) and for my ear, a certain ineffable slickness which, in places, amounts to superficiality.

Instruments, of course) and for my ear, a certain ineffable slickuess which, in places, amounts to superficiality. I don't mean superficiality in any but a relative sense, for quartet playing is a very exacting art with enormously high standards of execution. This is a masterful quartet in ensemble and technique and no two ways about that. But there is, nevertheless, a cer-tain softness of phrasing, a lack of dramatic shaping of the ideas and, above all, an un-awareness of the really great and mystical moments in these works, that makes this playing top-drawer, for this music. I note particularly the lovely Haydn variations on his own Austrian national anthem, the Em-peror's hymn, and the almost magically sim-ple sequences in the slow movement of the Mozart—they are "just played" here, impec-cably, instead of projected with intimations of awesome greatness. It can be done, and has, awesome greatness. It can be done, and has, but not this time.

## 5. Horns and Pipes

French Horn Masterpieces. James Stagliano; Paul Ulanowsky, piano. Boston BST 1009 stereo

Boston BST 1009 stereo I question the word "masterpiece" in con-nection with many of the juicily Romantic items on Mr. Stagliano's program, but other-wise I find this as pleasantly hornful a rec-ord as you'll run into, showing off the pro-fessional sound of the instrument most ad-mirably. Almost all of the pieces are slow and dreamy (a few fast, blatty items, for con-trast) and the horn—particularly in stereo— comes from far, far away in that peculiarly spaceless manner that is its greatest asset. Nice recording.

The piano is good too; it ought to be, with the accomplished Paul Ulanowsky at the keyboard.

Color Contrasts. The Horn Club of Los Capitol SP 8525 stereo Angeles.

My first thought, when I put on the Mendelssohn Song without Words that graces the opening of this LP, was of a herd of wal-ruses—those dozens of wallowing walruses that appeared on a cover of *LIFE* some time back

It's the darndest thing the way specialists like to specialize. Here, you have a braying, blatting, honking herd of French horns and the sound is not only of the utmost virtuosity but of the most curious strangeness. All that's missing, alas, is music, with the excep-tion, as I hear the stuff, of two echo-effect pieces by those ancients Lassus and Palestrina, both of which works live sung in their original vocal form. Fine music and not at all bad in the horny format, even if minus the essential words.

The rest, Mendelssohn-Walrus aside, is pro-fessional horn stuff. How can so much be written to say so little? It does, of course, written to say so fittle? It does, of course, project every known virtuoso effect in the horn repertory and a good many more which surely no man has before imagined, for you don't often get to hear a herd of walruses— horns, pardon me—all by themselves in this fashion. Very curious, I'll have to admit, if not exactly, as Capitol claims, a "startling showcase."

## The Festive Pipes-Five Centuries of Dance Muisc for Recorders. Krainis Recorder Consort.

#### Kapp KC 9034-S stereo

<text><text><text>

## **CIRCUIT SENTRY**

## (from page 28)

shorted, the feedback voltage disappears, and the gain of the amplifier as measured from the input to the grids of the output tubes is increased. If an amplifier normally uses 10 db of feedback, there is a 10 db increase, or three times the normal voltage gain. For a given signal input to the amplifier, this higher gain causes a higher signal voltage at the grids of the output tubes, and a higher plate current. The plate dissipation is thereby further increased.

In order to protect the output tubes from this type of fault, a circuit has been devised which in the event of a short in the speaker line removes signal voltage from the grids of the output tubes, thereby rendering the plate dissipation the same as under no signal conditions.

### **Circuit Arrangement**

The new circuit is shown within the dash-line area in Fig. 1. In this figure,

from the input to the grids of the output |

endowed with uncanny intelligence ....



\* GENTLY AUTOMATIC \* **GLASER \* STEERS** 

Handles your records gently with all the care you would want them to receive. Superb performance of stereo and monophonic records. World's only record changer with 'turntable pause.' \$59.50 (less cartridge and base). At your hi-fi dealer or write for brochure. DEPT. A9

Glaser-Steers Corp., 155 Oraton Street, Newark 4, N. J. A Subsidiary of American Machine and Metals Inc. Circle 73a

## DON'T SPEND ANOTHER CENT ON STEREO **READ THIS** UNTIL YOU BOOK!

Why play hit-or-miss with your stereo system? The fact - filled, illustrated STEREO HICH FIDELITY HANDBOOK will be worth many times its price in savings to you on home sound systems. Its accurate, easy-to-follow instructions tell and show you

HIGH FIDELITY HANDBOOK

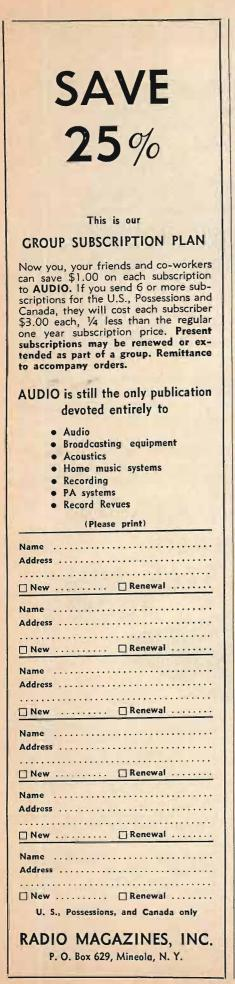
- how to buy, build, place and connect your stereo equipment
- how to convert your present mono set to stereo
- how to keep your stereo system in top shape without incurring expensive repair bills
- how to choose among the latest components and how to rate the newest developments

Written by a leading electronics engineer, this trouble-shooting handbook guides you step by illustrated step through every stereo problem, and and I. Circle 73b

www.ameriaanadiohistory.com

answers all your questions about the theory of stereophonic sound. It will give you a new understanding of the whole world of high fidelity. Illustated with hundreds of helpful photographs. Order your copy of Norman H. Crowhurst's STEREO HIGH FIDELITY HANDBOOK today. \$5.95

RADIO MAGAZINES, INC. P.O. Box 629, Minneola, N. Y.
Send me Crowhurst's STEREO HIGH FIDEL- ITY HANDBOOK for 10 days' examination on approval. In 10 days I will remit \$5.95 plus few cents for delivery costs, or return book postpaid. (We pay delivery costs if you
remit with this coupon; same return privilege.)
Name
Address
City Zone State



 $V_1$ ,  $V_2$ , and  $V_3$  constitute part of the regular amplifier.  $V_{1A}$  is a voltage amplifier,  $V_{1B}$  is the phase inverter and driver, and  $V_2$  and  $V_3$  are the push-pull output tubes. The *new* circuitry is that associated with  $V_4$  and  $V_5$ .  $V_4$  is a duodiode triode 6FM8, and  $V_5$  is a 6AU6 pentode.

The operation of the circuit is based

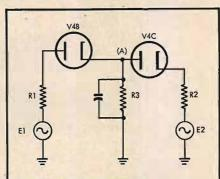


Fig. 2. Simplified comparator circuit arrangement.

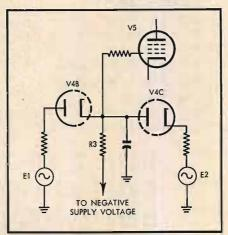


Fig. 3. Adding a fixed negative bias to the circuit of Fig. 2 provides a control voltage to the pentode shown.

I WWWWARDERIGARANACIGHISTOTYPORT OUTOI IUSES - EL34

on the balance achieved under normal operation between voltages derived from the signal voltages at points (B) and (C) in *Fig.* 1, and the fact that this balance is upset when a short occurs at (C).

An equivalent schematic is shown in Fig. 2. When  $E_1 = E_2$  and  $R_1 = R_2$ , the d.c. voltage at (A) is zero with respect to ground. If  $E_1$  is greater than  $E_2$ , the d.c. voltage at (A) is positive, and with  $E_2$  greater than  $E_1$ , the d.c. voltage at (A) is negative.

It is desirable, of course, that under trouble-free conditions,  $E_1 = E_2$  over the whole range of input signal levels to the amplifier.  $E_1$  and  $E_2$  are derived from voltages at points (B) and (C) of Fig. 1. Since these voltages are within the negative feedback loop of the amplifier, the ratio  $E_c/E_b$  remains constant over a wide variation of input signal levels, tube characteristics, line voltage variations, and the like.

The circuit of Fig. 2 is now modified by connecting the resistor  $R_s$  to a negative supply voltage, as shown in *Fig.* 3.

Now the d.c. voltage at (A) is negative for  $E_1 = E_2$  for all levels of  $E_1$  and  $E_2$ . Under conditions of a short or a heavy overload at (C),  $E_1$  is much greater than  $E_2$ , and the negative bias voltage is of such value as to make the resultant voltage at (A) either zero or slightly positive. The d.c. voltage at (A) is connected to the grid of the 6AU6 and its plate is connected to the plate of the amplifier driver  $V_{1B}$ , (Fig. 1). Under normal conditions, the negative voltage at (A) is sufficient to hold the 6AU6 well beyond cutoff so that its effect on the operation of the amplifier is nil. With the output shorted, the grid of the 6AU6 is at zero volts with respect to ground, the tube draws a relatively high plate current and

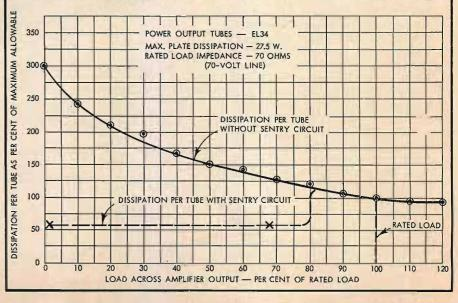


Fig. 4. Curves showing effect of sentry circuit on dissipation of output tubes. Data taken with Fanon Model 3370 amplifier and with constant input signal.

. . . . . . . . . .

MUUICOO




Fig. 5. Complete "Circuit Sentry" is housed in small plug-in unit.

due to the voltage drop in  $R_4$ , the plate voltage of  $V_{IB}$  is brought down to a very low value, limiting sharply the audio output of the tube. The dissipation of the output tubes under this condition, even with maximum signal input and the speaker line shorted to ground, is practically the same as it is with zero input signal.

Since under normal conditions the 6AU6 tube of the protective circuit is operating in the cutoff region it has no effect on the operation of the amplifier, and therefore no adjustments whatsoever are required when the protective circuit is added to the amplifier.

If a fault in the speaker line is intermittent, and if continuous signal is being fed to the amplifier, as from a phono or radio, for example, the circuit will lockin in the blocked condition (no signal on grids of output tubes), thus protecting the amplifier against recurring faults. After the fault is cleared, it is necessary to hold the volume control at zero for approximately ten seconds for the circuit to restore itself to normal.

Figure 4 is a plot showing the effect of the protective circuit for varying degrees of overloading. The data for these curves were taken with a constant input signal-the input required to drive the amplifier to maximum output under normal rated-load conditions. The curves show the dissipation in the output tubes as a percentage of maximum allowable dissipation versus the load as a percentage of rated load-with and without the protective circuitry. The curves show that when the load across the output falls to approximately 30 per cent of the rated load, there is severe danger of overdissipation. With the protective circuitry, there is no possibility of overdissipation under any conditions.

The circuit discussed above is offered in the form of an optional plug-in assembly unit for the Fanon P.A. amplifier models 3335, 3345, and 3370. Figure 5 is a photograph of this plug-in unit. As mentioned above, no adjustments are necessary. The unit is merely plugged into a socket provided for this purpose, as shown in Fig. 6.  $\mathbf{F}$ 




Fig. 6. Fanon Model 3345 amplifier with "Circuit Sentry" module plugged into socket provided.

TALKING ABOUT



# HAS INTEGRATION!

An integrated sound source, such as is produced by the unique design of the 'Monitor' Dual Concentrics, maintains the tightest possible coupling over the audio range. This ensures a close sound spectrum being reproduced of each instrument, as was the case when the sound was originally created.

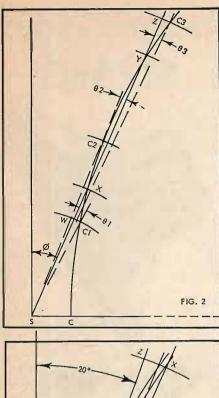
It is important to good stereo that each channel is thoroughly integrated, to avoid the 'hole in the middle' sensation. However, at the same time, the system must maintain the original location and definition of each instrument or vocal placement, and to this end the early integration of individual channels has been found to be of paramount importance.

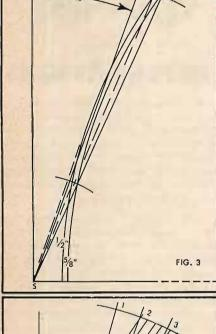
And what is the final result of all this engineering design and quality in your living room? Excellent instrument definition, smooth overall sound pattern, and a superb feeling of unparalleled presence—a desirability in good monophonic listening, but an essential for the best in stereo.


Write for details of the Tannoy 15", 12" and new 10" Monitor Dual Concentrics to:-

> Tannoy (America) Limited P.O. Box 177 East Norwich, Long Island New York

> Tannoy (Canada) Limited 36 Wellington St. East Toronto 1, Ontario Canada







## TRACKING PROBLEM

## (from page 24)

radius of  $SC_2$  which is the angle  $C_2SZ$  which is labeled  $\theta 2$ . At radial distances equal to SX and SY there is no tracking error.

In Fig. 2 it can be seen that  $\theta 1$ , the error at the minimum radius, is somewhat greater than  $\theta 3$ , the error at the maximum radius. Since the maximum permissible tracking error for a given distortion level is roughly proportional to the radius, the case illustrated is less than optimum. This brings us to the problem of optimizing the offset angle and the overhang distance. We may now apply some dimensions to the problem. The arm under discussion has a pivot to stylus distance of 91/2 inches and the desired minimum and maximum playing radii are 2 inches and 53/4 inches respectively. A number of concentric circles are drawn with P as the center. Each eircle represents a different overhang distance. For simplicity only two of these are shown in Fig. 3. These represent overhang distances of 1/2 inch and 5/8 inch. Line SX is drawn to show that 3/8-inch overhang is too great since the error at minimum radius is the same as at the maximum radius. It may be seen from inspection of the plot that the error at the minimum radius would be greatly reduced if the minimum radius were increased just slightly but since we wish to maintain low distortion in to a radius of 2 inches let us try an overhang of 1/2 inch. When we have drawn an offset line SZ and measured the resulting errors we find that  $\theta 1$  and  $\theta 2$  are about 1 deg. and  $\theta 3$  is about 3 deg. These are about one half the permissible standard of 1 deg. per inch radius suggested by Seagrave.

The actual determination of the optimum offset and overhang can be made very rapidly by drawing a number of concentric circles representing a range of values for overhang as shown in Fig. 4and selecting the correct one by swinging a straight edge around point P. Shown in Fig. 4 are three trys at an offset angle. Line 1 is at too small an angle, giving only one point of correct tracking and excessive error at other radii. Line 3 gives a choice between only one point of

Fig. 2. (Top) Graphical diagram for a phono arm with offset.

Fig. 3. (Middle) Preliminary steps in obtaining optimum offset angle by the graphical method.

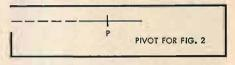
Fig. 4. (Bottom) Optimum tracking angle can usually be determined readily by inspection with this graphical construction.

wampringeradiobictory comber of

correct tracking or two points of correct tracking with excessive error at small radii. Line 2 gives a reasonably good solution to the problem.

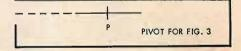
This quick selection by eye may not be as rigorously accurate as the mathematical method, however, from the practical standpoint the difficulties in knowing the actual direction of motion of the stylus and the setting of the cartridge in the arm to an accuracy greater than that which the desirable offset can be determined by the method described tend to make more accurate methods academic. The fact that the determination can be carried out with only a few drawing instruments makes it most useful.

Other information may be obtained from the graphical analysis. It can be seen that the errors in tracking are in-




dicated by the divergence of parts of an are from a straight line, therefore the error can be reduced by shortening the arc or flattening it. It can be shortened by increasing the minimum radius or by decreasing the maximum radius. If the arm is to be used only on 12-inch records it might be profitable to increase the minimum radius to 21/2 inches with the result that the tracking error over the remaining part of the record could be even further reduced. If the length of the arm is adjustable the curvature of the arc may be reduced by increasing the length of the arm to the maximum that can be accommodated.

The reader may believe that because his pickup arm does not have any adjustments that it either doesn't need any adjustment or cannot have adjustment



applied even if needed. Neither of these beliefs is necessarily so. Because there is a variation between various cartridges in the relative locations of the mounting holes and the stylus it is possible that the pivot to stylus distance will not be the same as the manufacturer had in mind when he designed the arm. If a different offset angle is needed it may be possible to "steal" a few degrees by slotting the mounting holes in the cartridge or by similar subterfuges. In any case it takes just a few minutes to investigate the situation and it may well result in greatly reduced distortion from your records. Æ



## **AUDIO ETC.**

(from page 14)

binaurally out of doors. That experiment of mine dates from March, 1953, and still hasn't got anywhere with the Audubon Society. (But then the Country Dance Society still hasn't put out an LP record, preferring the triad and true 78's L at preferring the tried-and-true 78's. I at-tempted to sell them on LP about that same era.)

So—if you want earphones with two channels, by all means take up my limbo-hobby, true binaural recording. It's terrific, almost as good as that other limbo-hobby, almost as good as that other limbo-hobby, stereo photography, which I continue to practice with much joy. And binaural is easy now, what with four-track portable recorders that'll get you two hours of hi-fi twin-channel earphone sound on a single roll of tape. My old Magnecord of 1953 did 15 minutes on the same, and weighed hundreds of pounds, in two big cases.

## Ear Strain and Eye Strain

But what of stereo itself, via earphones, But what of stereo itself, via earphones, as now being recommended so opportunely? Well, I won't deny that it is interesting. It does present an arresting and novel kind of sound. And especially when the stereo recording is of the multi-mike, multi-chan-nel original sort, as in the bigger RCA Victor jobs. You have, in such cases, a whole raft of ears on each side of your head, or rather, on extensions. Your silly sound-sensers are out on stalks (made of sound-sensers are out on stalks (made of metal) maybe a couple of hundred feet apart. Most inconvenient, as to hearing. Sometimes, too, you find your multiple ears facing in various directions all at once. One pair of ears faces East and West while another aims North and South. Some of your ears are only a few feet from a singer's nose; but then again, a few more of them are off somewhere in distant space, hovering.

hovering. This, you see, is stereo technique. It has astonishingly fine values, new ones being worked up every day. As you know, I'm all for stereo and I'm always the first to be distressed when people say, "What junk." It is not junky, stereo sound. It is a terrific thing, on every level of sound-listening from the crude to the cultural. But it is not process. It is

But it isn't meant for earphones. It is less and less earphone-prone each day. Stereo, once and for all, depends upon loudspeakers, and is intended for loudspeakers.

In the phones, most of the time you hear (if you will listen analytically) two hear (if you will listen analytically) two quite unrelated recordings of the same sound. The two blend very nicely as far as content goes—they are the same. But as to physical sound, they remain discrete and separate. The two ears are simply unable to relate the differing reverberation and delay patterns afforded by the widely separated and multipled "ears." Via earphones you do not get a stored

Via earphones, you do not get a stereo blend. You achieve a fine sense of space, but it's out of focus, like a stereo picture that won't quite register, or better, like a pair of stereo photographs of the same gen-eral scene but differing details, unassimila-ble by the eyes. Interesting sound. But for more than casual and short-term listening, very false and very disturbing to the inner-ear equilibrium. In a word, if you don't look out you'll

get seasick.

I'll admit to only one possible reservation in my mind, as far as this earphone stereo listening is concerned (aside from what follows below). A good many of the

European recordings we import today are made with the relatively mild techniques of the M-S or the cross-mike schools of of the M-S of the cross-mike schools of thinking; two mikes placed in a single physical housing or at a single spot in the recording hall, aimed directionally at heavy angles to each other. Cross-mike aims mostly diagonally; M-S has one mike bi-directionally aimed sidewise and the other, cardiaid aimed straight ahead the arcyle cardioid, aimed straight ahead, the result-

ing pair of signals being matrixed to-gether to derive right and left channels. In these techniques, where the stereo effect is, shall I say, relatively gentle, it is possible that earphone listeners will be able to relate the two reverberation patable to relate the two reverberation pat-terns well enough to achieve some ear-syn-thesis and thus a "two-cared" sense of space—though I quail at trying to think just what would be involved in literal hearing terms. Don't bother—just listen. But in all other techniques, particularly multi-channel, multi-mike recordings, ear-phone listening is just plain false—false phone listening is just plain false false to the ear mechanism itself, which tries to -false relate the sounds and cannot.

Under such circumstances, ear strain and fatigue would seem to me to be as inevitable as eye strain when the two eyes cannot function properly together.

## 3. Electrostatic Lamb

I've treasured a worn little clipping for any a moon, hoping to remember it, come AuDio deadline time, and it is now at last before me, mostly illegible—but I've fig-ured it out again. Bless me, I forgot to note what magazine it got elipped out of. But judging by the looks of the paper, it came either from *Harper's* or the *Atlantic*. I hereby and freely give credit to both magazines, and to any other that might be the original printer, in order to be on the safe side. Whoever printed it ought to have informed Audio on the spot. The

safe side. Wheever printed it ought to have informed AUDIO on the spot. The thing has to do with Mary and her lamb-kin, and it reminds me of my own days at ex-WABF, the radio station that has now physically become WBAI of the Pa-cifica Foundation, in New York. Anyhow, WABF had a "penthouse studio" which was indeed just that, a con-verted two-story dnplex apartment, with wall-to-wall carpeting and a fine inner stairway, complete with more carpeting and an ornamental curved railing of shiny brass. Now, I'm one of these electrostatic people. In winter, I need take only a couple of steps on a thick rug to generate thousands of volts. It drives me crazy. At cocktail parties I'm always shocking the kind hostess off her feet, and some of my sparks have been known to light up a dark room. dark room.

Every time I travelled up or down that WABF stairway, which was dozens of times a day between studio and offices, I got me a whale of a shock off the brass rail. I finally evolved the Canby shock-onshock treatment: if you reach boldly out and whack the approaching metal object as hard as you can, the sting of the whack is great enough to override the electrostatic shock.

So I whanged away at that railing until my fingers were black and blue. I still do the same in other places, though not to obliging hostesses on thick pile carpets.

The poem I hereby quote, with the above blanket credits, is thus of very special ap-peal to me. It was submitted to the other



VM-17 is the first product introduced in Japan as variable directional ribbon microphone, successfully developed in collaboration with the Research Laboratory of the Japan Broadcasting Corporation (NHK). Most suited for Radio and τv broad-

cast-

MODEL

VM-17

VARIABLE

ings.

aina

## DIRECTIONAL RIBBON **B** MICROPHONE

## FEATURES

- \* The difference in sensitivity as well as in frequency response characteristics in the front does not arise according to the change of the acoustical direction.
- Exceptionally excellent response characteristics.
- \* The hum induction is extremely minimized with the complete shielding.
- Low frequency attenuation choke is built-in. \* Free from small shocks or vibrations with a bumping device.

## SPECIFICATIONS

- 1. Type: Ribbon Microphone

- 1. 1996: Ruboin bilerplane 2. Frequency Response: 50-15,000 c/s  $\pm$  3 dB 3. Impedance: 600 ohms  $\pm$  20% 1,000 c/s (Switch at 0 position) 4. Output Level: -75 dB (0 dB =  $IV/\mu$  bar 1,000 c/s) at B position 5. Mounting Screw: 5/8° 27 Threads
- 6. Directional
- Characteristic: Variable Directional (non-Characteristic: Variable Directional (non-Directional, uni-Direc-tional & bi-Directional) 7. Noise Level: Below 30 dB 8. Dimensions: Dia. 23/8", Length 10 5/8", W1. 33/4 lbs. 9. Case: Satin Chrome Finish 9. Case: Satin Chrome Finish
- Complete with 9.10 feet cord and built-in low frequency attenuation choke switch.

Exceptionally excellent response enaracter-

## CONVERT TO 4 TRACK STEREO



75% of all 2 track storeo record-ers were equipped with Robins M/M (Michigan Magnetics) "B" series heads.

Canversion of these machines to 4 track stereo play can be made simply by replacing the "B" head with the 5Q17. "L" series heads (single track) can also be replaced by the 5Q17 but require the addi-tion of an amplifier.

ROBINS M/M heads are perfect for upgrading older tape recorders, converting to stereo, replacing worn heads or for building special equip-ment. There's a full line of record and erase heads to fit 80% of existing models.

Your service dealer or Robins M/M distributor can advise which head to order.

Write for latest FREE catalog of more than 300 ROBINS audio ac-cessories.

Robins Industries Corp. Flushing 54, N. Y. Please send FREE consumer catalog to: Name

Address \_\_\_\_ City ... Zone ..... State ....

Circle 78A



Circle 78B

magazine by Mr. Frederic B. Viaux of Troy, N. Y., who is, or ought to be, a reader of AUDIO, I'm willing to bet.

Mary had a little lamb Its fleece electrostatic And everywhere that Mary went The lights became erratic.

It followed her to school one day Electrons all ajingle It made the children's hair rise up Set finger tips atingle.

The teacher tried to turn it out Her body was not grounded The spark was seen for miles around And she's not yet rebounded.

What? You say that's an ancient saw what vou say that's an ancient saw that everybody must have seen a million times? Well, I withdraw my magazine credits in that case, but I still love it. I'm an old electrostatic lamb myself. *H* 

## **NEW LITERATURE**

• EICO (Electronic Instrument Co., Inc.), 33-00 Northern Blvd., Long Island City 1, New York, has just published a 28-page catalog describing its complete line of monophonic and stereophonic equipment, test instruments, ham equipment, citizen transceivers and radios in both kit and wired form. The new 4-color catalog con-tains pictures, detailed descriptions, spec-ifications and prices on every item of EICO equipment as of May, 1960. Also available from EICO is an illustrated 4-page booklet entitled, "Stereo and High Fidelity." The booklet presents a clear definition of stereophonic sound and dis-Fidelity." The booklet presents a clear definition of stereophonic sound and dis-cusses stereo program sources. One sec-tion is devoted to describing various com-binations of component set-ups. Also dis-cussed are design principles of stereo components using various EICO compo-nents to illustrate the principles. Both catalogs are free at local EICO distribu-tors or directly from the company by writing to the address given above. **J**-14

• Lafayette Radio Electronics Corp., 165-08 • Lafayette Radio Electronics Corp., 165-08 Liberty Ave., Jamaica 33, New York, will mail on request its 1961 catalog listing the latest electronic and stereo equipment. The 1961 catalog contains over 320 pages and includes Lafayette's own equipment in kit form or completely assembled, as well as the latest stereo components of all major manufacturers. In addition there is a wide selection of radio and TV compo-nents and accessories, citizen band equip-ment, tools, books, optics, cameras, public address systems, and parts. J-12 address systems, and parts.

• Bogen-Presto Company, Box 500, Para-mus, N. J., announces three new publica-tions covering much of the equipment in its broad line of high fidelity and profes-sional products. The first publication, number 520, describes stereo receivers, tuners and amplifiers. Full color photo-graphs, as well as performance data and prices, are shown for each model. The sec-ond publication, number 521, covers the complete line of Bogen-Presto turntables. The third publication, number 910, is an 8-page catalog on "Presto 800 Series Professional Tape Recorders." The tape recorders described in the catalogue in-clude models instantly convertible from ¼" to ¼" tape. J-11

• Arrow Electronics, Inc., 65 Cortland St., New York 17, N. Y., announces the avail-ability of their new 1960-61 HI-FI, Stereo and Amateur Radio Catalog. This 154-page catalog lists components and systems and gives full coverage to high fidelity and ham equipment. Requests for the catalog should be sent direct to the company.

Rates: 10¢ per word per Insertion for noncommercial advertisements; 25¢ per word for commercial adver-tisements. Rates are net, and no discounts will be allowed. Copy must be accompanied by remittance in full, and must reach the New York office by the first of the month preceding the date of issue.

WANTED: Good home by little girl with magnetic personality and nice voice. MAG-GIE, 521 East 162nd St., New York 51, N. Y.

HIGH FIDELITY SPEAKERS REPAIRED AMPRITE SPEAKER SERVICE 168 W. 23rd St., New York 11, N. Y. CH 3-4812

ENJOY PLEASANT SURPRISES? Then write us before you purchase any hi-fi. You'll be glad you did. Unusual savings. Key Elec-tronics, 120 Liberty St., New York 6, N. Y. CLoverdale 8-4288.

WRITE for confidential money-saving prices on your Hi-Fidelity amplifier, tuners, speak-ers, tape recorders. Individual quotations only; no catalogs. Classified Hi-Fi Exchange, AR, 2375 East 65th St., Brooklyn 34, N. Y.

SALE: 78 rpm recordings, 1900–1950. Free lists. Collections bought. P. O. Box 155 (AU), Verona, N. J.

Low quotes on everything. Hi Fi and Stereo tapes. Bargain list. HIFI, Roslyn 4, Pa.

Components, recorders, free wholesale cata-logue, Carston, 125-N East 88th Street, New York 28, N. Y.

Ampex, Concertone, Crown, Magnecord, Nor-elco, Presto, Bogen, Tandberg, Sherwood, Rek-O-Kut, Scott, Shure, Dynakit, others. Trades, Boynton Studio, Dept. AM, 10 Penn-sylvania Ave., Tuckahoe, N. Y.

RENT STEREO TAPES—over 1,500 different —all major labels—free catalog. Stereo-Parti, 811-H Centinela Ave., Inglewood 3, California.

WANTED: Back issues of Audio Engrg., J. SMPTE, J. Acous. Soc. Am. Electronics. Wireless World. Radio and T. V. News, Com-munications, Electronic Engineering, Tele. Tech, I. R. E. Trans on Audio, Sound Re-cording, and Reproduction, and Wireless En-gineer. Send list of issues available and prices to: R. L. Farris, 3101 Routh Street, Dallas 4, Texas. to: R. L 4, Texas.

HEWLETT-PACKARD audio oscillator, 20-20,000. E. Johnson, Montgomery Road, Middle-town, N. Y.

Altec M-11 mike system, latest D cartridge, \$175.00. Fairchild 541-A cutter, \$100.00. Bias assembly for PT6 Magnecord, \$10.00. DB meter panel with multiplier, \$20.00. Pickering 190D arm, \$15.00. 4 30/60 Daven pads, \$6.00 each. M. E. Boyd, 903 Salmon Drive, Dallas, Texas.

WANTED: Microphone: Capps CM 2001, Stephens C2-0D4, or Altec M-21; Tape Trans-port for 14 inch reels. Douglas Boyvey, P. O. Box 732, Balboa, California.

McIntosh C-S preamplifier, self-powered with mahogany cabinet, excellent condition, \$55. R. G. Stevens, 1005 Irving Street, San Fran-cisco 22, California.

MAGGIE: Come back please, can meet you at Room 518, New York Hi-Fi Show. M. S.



SEPTEMBER, 1960 AUDIO •

Industry Notes ...

AMPEREX COMPLETING NEW WING AMPEREX COMPLETING NEW WING Completion of a 13,000 square foot wing was announced by Frank Randall, presi-dent of Amperex Electronic Corp. The new wing is expected to permit marked increase in production of their successful line of frame grid tubes.

STEREO FESTIVAL AT GROSSING-ER'S. A new promotional approach for-mulated on the premise that the con-sumer would be more receptive if com-ponent stereophonic sound were brought to his native habitat made an excellent first impression at a three-day Stereo Festival at Grossinger's. Participating in the Festival were Bogen-Presto, United Audio Products, and University Loud-speakers. The Festival was such a fine success that Grossinger's is considering making it an annual affair.

**ELECTRO-VOICE PURCHASES FEATHERIDE.**" The acquisition of the "Featheride" Phono Pickup and Cartridge division of Webster Electric Company was announced by Al Kahn, Electro-Voice president. The transaction becomes effec-tive September 1, 1960. The newly acquired products will be marketed as Electro-Voice Featheride cartridges and tone arms.

Industry People ...

**Bene Snepvangers** is the new Director of Engineering for Electro-Sonic Labora-tories, Inc. He will be responsible for all technical activities in the company's high fidelity and industrial divisions. The holder of many patents, Mr. Snepvangers is per-haps best known for his development of the LP record. . . Harold A. Goldsmith has been appointed as president of the Bogen-Presto Division of the Siegler Cor-poration. He succeeds Joseph N. Benjamin who resigned. Mr. Goldsmith was the co-founder of Magnetic Amplifiers Inc. which recently merged with The Siegler Cor-poration. . . Donald F. Kehn has been appointed as advertising manager for the Commercial Products Division of Strom-berg-Carlson. Prior to joining Stromberg-Carlson Mr. Kehn spent several years with advertising agencies in New York City.



Circle 79M

New York 22, N. Y.

www.americantadiohistery.com

audio



Circle 79B



www.ameriaaaadiohistory.com



Microphone Model M-49b

# the most sensitive ear in sound

To capture the absolute truth in sound, the world of broadcasting and recording inevitably turns to Neumann.

In the United States, Neumann Microphones, Disk Recording Equipment, and Stereo Cutting Systems are distributed by Gotham Audio Corporation — and only by Gotham. With Neumann and other lines of parallel quality . . . with its imaginative and widely respected staff of

sound engineers, Gotham provides you with the one source of equipment and service to solve every problem in sound — perfectly. Next time, call Gotham — and be certain of satisfaction from start to finish!

**GOTHAM AUDIO CORPORATION,** 2 W. 46 St., N. Y. 36, N. Y., Tel: CO 5-4111 Exclusive United States Sales and Service Representatives for: NEUMANN, "the microphone standard of the world."

# NO MARGIN FOR ERROR! Each component must work.

and work with absolute cer-tainty. The reliability of these components depends on the precision transistor to insure perfect operation under every conceivable environmental

condition. Transis-Tronics, developers, designers and manufacturers of the TEC stereo amplifier, are recognized specialists in the transistor field. Transis-Tronics "know-how" in the creative use of solid state circuitry is applied, at the same level of reliability, to the manufacture of the TEC S-25, the all-tran-sistor stereo amplifier. Fre-quency response 20-20,000 cycles; power requirements quency response 20-20,000 cycles: power requirements 117 vac or 12-18 volts dc; hum inaudible: total harmonic distortion 0.7%; 16 inputs. The transistors which go into the TEC S-25 are identical with many of those used in Space Age devices... transistors which meet specifications of which meet specifications of amazing exactitude and level

amazing exactitude and level of efficiency. Write now for complete speci-fications on the TEC S-25 All-Transistor Stereo Pre-Amplifier-Amplifier...68 Watts, 34 Watts Each Channel...No Tubes, No Heat, No Hum, No Microphonics...Guaranteed for Two Years!

No Microphonics...Guaranteed for Two Years! TRANSIS-TRONICS INC. (TEC) 1650 21st Street, Santa Monica, Calif....a recognized leader in solid state electronic devices devices.

