



RCA announces a major advance in Tube Technology, assuring IMPROVED

PERFORMANCE AND LONGER LIFE IN RECEIVING TUBES...

THE "DARK HEATER"

From RCA—which in recent months has brought you the revolutionary nuvistor tube, the dramatic Novar receiving tube, new super-strength metallized ceramics, the vacuummelted cathode, and S-311 high-dissipation plate material -now comes the latest in a proud list of contributions to tube making: "DARK HEATER".

The "DARK HEATER" is a key to greatly extended life and improved performance of receiving tubes.

The "DARK HEATER" operates at greatly reduced temperatures—as much as 350°K below the 1500 to 1700°K of the "White" heater. The unique dark surface radiates heat more efficiently and improves the transfer of heat to the cathode. Thus the required cathode temperature is attained with the heater operating temperature lowered to approximately 1350°K.

For more information on what this dramatic advance in heater design can mean to you in your equipment, see your RCA Field Representative.

SPECIFIC ADVANTAGES TO YOU INCLUDE:

EXTENDED HEATER LIFE—Heater wire strength is much greater at lower operating temperatures. For example, a reduction of 350° K in operating temperature results in a 50% increase in ultimate tensile strength of the wire, and a reduction of as much as 25% in internal stresses which may occur during heater cycling.

REDUCED LIKELIHOOD OF HEATER FAILURE—The smaller thermal change during heater cycling, and the greatly reduced operating temperatures minimize the tendency toward recrystallization and burnout. **CONSTANT HEATER CURRENT**—The "DARK HEATER" exhibits an exceptionally stable current characteristic throughout its life. This feature is especially desirable in maintaining a constant cathode temperature. **REDUCED HEATER-CATHODE LEAKAGE AND HUM**—AC leakage and hum are significantly reduced through the use of the "DARK HEATER". This improvement is most startling because it eliminates "spike" or pulse leakage currents sometimes present in other heaters. In addition, the reduction of heater temperature serves to reduce both AC and DC leakage from heater to cathode, and heater emission to other tube electrodes.

IMPROVED MECHANICAL STABILITY—The cooler operation of the "DARK HEATER" minimizes changes in heater shape during life, reducing the possibility of heater damage and heater shorts.

GREATER SAFETY IN VOLTAGE RATINGS—Cooler heater operation provides a greater margin of safety in present H-K voltage ratings.



The Most Trusted Name in Electronics RADIO CORPORATION OF AMERICA RCA FIELD OFFICES: East: 744 Broad St., Newark 2, New Jersey, HUmboldt 5-3900 Midwest: Suite 1154, Merchandise Mart Plaza, Chicago 54, III., WHitehall 4-2900 West: 6801 East Washington Boulevard, Los Angeles 22, Calif., RAymond 3-8361

AUUIU

HENRY A. SCHOBER Business Manager

SANFORD L. CAHN Advertising Director

EDGAR E. NEWMAN Circulation Director

Representatives Bill Pattis & Associates, 6316 N. Lincoln Ave., Chicago 45, Ill. James C. Galloway, 6535 Wilshire Blvd. Los Angeles 48, Calif.

Contributing Editors EDWARD TATNALL CANBY JOSEPH GIOVANELLI HAROLD LAWRENCE CHARLES A. ROBERTSON CHESTER SANTON

APRIL, 1961 VOL. 45, No. 4

Editor and Publisher

Managing Editor

Production Manager

Successor to RADIO, Est. 1917 C. G. McProud

DAVID SASLAW

JANET M. DURGIN

AUDIO Articles

Charles P. Boegli

H. E. McAllister

Fred L. Mergner

L. F. Goeller

Chester Santon

William G. Dilley

AUDIO Reviews

Amplifiers with Positive and Negative Feedback 18 A Wall of Sound 24 Artificial Reverberation 28 Recording Perspective 32 Maximum Fun, Medium Fi, Minimum Cost 38

> Light Listening 8 Record Revue 55 Jazz and All That 60

AUDIO Profiles

Sherwood AM-FM Stereo Tuner 46 Marantz Stereo Console 48

Weathers 2-Speed Turntable and Pickup 50 Altec "Carmel" Speaker System 52 Altec Cabinet and Loudspeaker 52

> Audioclinic 2 Letters 6 Audio ETC 10 Audio Techniques 14 Editor's Review 16 This Month's Cover 24 About Music 64 New Products 68 New Literature 70 Industry Notes 79 Advertising Index 80



AUDIO (title registered U. S. Pat. Off.) is published monthly by Radio Maga-zines, Inc., Henry A. Schober, President; C. G. McProud, Secretary, Executive and Editorial Offices, 204 Front St., Mineola, N. Y. Subscription rates—U. S., Possessions, Canada, and Mexico, \$4.00 for one year, \$7.00 for two years; all other countries \$5.00 per year, Single copies 50¢. Printed in U.S.A. at 10 McGovern Ave., Lancaster, Pa. All rights reserved. Entire contents copyrighted 1981 by Radio Magazines, Inc. Second Class postage paid at Lancaster, Pa.

RADIO MAGAZINES, INC., P. O. Box 629, MINEOLA, N. Y. Postmaster: Send Form 3579 to AUDIO, P. O. Box 629, Mineola, N. Y.

Edward Tatnall Canby Charles A. Robertson

Model 7 Model K-834 Model 838 854 A and 605 A

5-2200

AUDIO in General

Joseph Giovanelli

Edward Tatnall Canby Joseph Giovanelli

Harold Lawrence





Introduces



only for those who want the ultimate ...

... a triumph in combined components, the S-7000 brings together in one unit the incomparable features of Sherwood's FM and AM tuner circuitry along with two 25-watt amplifiers, two pre-amplifiers and stereo controls. The S-7000 needs only the addition of speakers to complete a basic stereo system. Overall size, just 16 x 4 x 14 inches deep.

... a dramatic new furniture concept-Sherwood Correlaire Modulesstyled with a contemporary flair in hand-rubbed Walnut and Pecan woods. Sixteen interchangeable modules for truly flexible room arrangements, the perfect setting for your Sherwood components. Sherwood Electronic Laboratories, Inc., 4300 N. California Ave., Chicago 18, Illinois.

FOR COMPLETE TECHNICAL DETAILS WRITE DEPT. 3-A



STABLE ROTATION GIVES YOU REAL SATISFACTION



Specifications :

Motor:

4 pole capacitor-start hysteresis synchronous motor. Turntable : 12" diameter aluminum diecasting. Speed : 16-3, 33-1, 45, 78 r.p.m. Power consumption : 15 watts. Recommended stylus force: 15 gr. maximum S/N : 45 db minimum

Wow and flutter : 0.25% maximum

Frequency : 50 c/s.-60 c/s. Voltage : 90-117 volts.

NEAT ONKYO DENKI CO., LTD. No. 4-1 chome, Kanda Hatago-cho, Chiyoda-Ku, Tokyo, Japan



White Noise

Q. What is "white noise"? How is it produced? Is there any similarity between "white noise" and the hissing sound of an FM tuner set at a point between stations? Donald F. Sampson, Central City, Nebraska

A. The term "white noise" derives from the fact that this noise contains all the elements of the total audio spectrum plus others above and below it. This situation is analogous to white light which contains all the wavelengths of visible light, plus others.

Actually, the frequencies contained in "white noise" would, when plotted, appear as the familiar bell shaped, normal distribution curve. Because the audio spectrum represents only a small portion of the total frequency composition of "white" noise, however, the frequency response over the audio range can be considered to be flat.

The interstation hiss you hear on your FM receiver is indeed "white noise." However, the "white noise" from an FM set is actually attenuated at the high end because of the de-emphasis network in the receiver.

"White noise" is useful in audio analysis. A tape recording containing "white noise" can be used in aligning tape heads. Because the ear is sensitive to changes in the character of this sound, tape playback heads can be aligned by listening for maximum high-frequency components of the material.

Since "white noise" contains all the frequencies of the audio spectrum, it can be used as a rough check of the over-all frequency response of a home music system or the frequency response of any part of it.

The Tone Burst Test

Q. What is the "tone burst" test used for loudspeaker performance tests? How does one go about making such measurements? Do you need anything special as far as the oscilloscope is concerned? How do you get the tone bursts? Are any special instrument needed? C. K., Rochester, New York

A. You want to know something about the subject of tone bursts as related to loudspeaker evaluation. First of all, let us examine the need for such a test. In highfidelity equipment we get the best possible transient response. This is not only true for amplifiers, but for transducers as well. Good transient response allows the equipment to reproduce the starts and stops of

* 3420 Newkirk Ave., Brooklyn 3, N. Y.

the program material with a high degree of accuracy. It is something like a man rowing a boat. If he digs his oars in deeply and pulls, he wants the boat to start forward the instant he begins pulling back on the oars. Conversely, he wants the boat to stop as soon as he backs water, or pushes the oars in the opposite direction to that normally used for propulsion. Precisely this effect is needed in amplifiers, phonograph cartridges, and, more especially as concerns this letter, loudspeakers. When equipment can operate with this ideal transient response, the sound as heard by the listener will have an incisive character which leads to better definition, or a better sound picture, of the original live performance. You can see why this would be so. A drum beat is characterized electronically by a steep wavefront-a sudden and large amplitude beginning of the sound. If our equipment cannot reproduce this complicated and sudden beginning, much of the original character of the drum will be lost. The sound can be described as "mushy." It is thought by some that good transient response improves the listener's ability to detect the direction and distance of a sound source from the listener. If this idea has validity it is obvious that good transient response means better stereophonic sound reproduction, in addition to its other benefits.

I have mentioned all of this to you as a background for discussing how we measure the transient response of londspeakers. What we need to do is to determine whether a speaker cone starts to move the very instant the signal appears across the voice coil winding. Of even more importance, we want to know whether the speaker cone stops moving when the signal is removed. This latter task is the harder one for the londspeaker.

It would certainly be convenient if we could count the number of pulses transmitted to the speaker and count the number the speaker actually makes in response to this signal. The speed with which the signal changes makes it impossible to do this with unaided cyes and ears. Other means must be employed. An oscilloscope, an audio oscillator, a microphone, perhaps a preamplifier, and a tone interrupter are the devices to be used.

A good scope is needed since it must not introduce distortion of its own. Because the signal ultimately seen on the 'scope face

CONVENIENCE WITHOUT COMPROMISE


POINTING 10 YEARS AHEAD TODAY ... THE FIRST AND ONLY

AUTOMATIC TURNTABLE GARRARD'S LABORATORY TYPE A

The step beyond the turntable...the step beyond the changer...The Type A is an entirely new kind of recordplaying unit. It combines, in a single instrument, a dynamically-balanced tone arm; a full-sized 6 lb. cast turntable; a completely shielded, laboratory-balanced motor; plus the safety and convenience of the world's finest automatic record-changing mechanism (Garrard's pusher platform) to use when you wish. The Type A tone arm is unique, being the only true dynamically-balanced arm on an automatic unit. It has a sliding counterweight and a built-in calibrated scale to set and insure correct stylus tracking force. You may use any cartridge, whether designated as professional or otherwise, with assurance that this arm will track the stereo grooves perfectly at the lowest pressure recommended by the cartridge manufacturer. Only the Garrard Laboratories, unmatched in facilities and with 40 years of experience, could have developed this advanced, precision instrument. It is here today ...the keystone of tomorrow's finest component music systems. Garrard Laboratory Series Type A, \$79.50.

For Comparator Guide, Write Dept. GE-11, Garrard Sales Corp., Port Washington, N.Y.





No stereo cartridge—not even the finest magnetic in the world—outperforms the

Sonotone Ceramic "Velocitone"

Listen!... with your own magnetic... or with any magnetic you can buy today-at any price. Then replace it directly in your component system with Sonotone's new "VELOCITONE" STEREO CERAMIC CARTRIDGE ASSEMBLY. Listen again! We challenge you to tell the difference. Experts have tried... in dozens of A-B listening tests. And, in every single one, Sonotone's "VELOCITONE" performed as well as or better than the world's best magnetic.

- Listen!.. perfectly flat response in the extreme highs and lows (better than many of the largest-selling magnetics).
- Listen!.. excellent channel separation-sharp, crisp definition.
- Listen!.. highest compliance-considerably superior tracking ability.
- Listen!.. absolutely no magnetic hum-quick, easy, direct attachment to any magnetic inputs.

Listen!.. remarkable performance characteristics unexcelled anywhere. (Write Sonotone Corporation for specifications.)

Now listen to the price. Only \$23.50... about one-half the price of a good stereo magnetic cartridge. Yet Sonotone's "VELOCITONE" stereo ceramic cartridge system cannot be outperformed by any magnetic—regardless of price.

Sonotone


ELECTRONIC APPLICATIONS DIVISION, ELMSFORD, N. Y., DEPT. C26-41 IN GANADA, CONTACT ATLAS RADIO CORP., LTD., TORONTO LEADING MAKERS OF CARTRIDGES • SPEAKERS • TAPE READS • MIKES • ELECTRONIC TUBES • BATTERIES is picked up by a microphone, the signal from the output of the microphone must be amplified and fed to the plates of the scope. Therefore, it is best to have a 'scope which has most of the required amplification built into it. Such 'scope amplifiers usually do possess the necessary good transient response and are very low in other forms of distortion as well. In the event that the scope has insufficient gain, a preamplifier with excellent transient response must be used ahead of the 'scope amplifier. There are special instrumentation preamplifiers which are made for this purpose.

There are other requirements as well. To understand them better, let us see how to set up a test to measure the transient response of a loudspeaker. The test we will describe is known as the tone-burst test. Here is how the test is made.

First, the audio oscillator is fed into a power amplifier whose output terminates at the speaker under test. An interrupter turns the oscillator on and off rapidly, allowing eight sine waves to be transmitted before the next interruption. Then the signal is turned off for the duration of what would be the eight sine waves, and so on. The microphone picks up these alternating on-off signals and transmits them to the 'scope. The 'scope can be switched between the output of the microphone and the output of the amplifier or oscillator. It can, therefore, show the difference between the sine waves sent to the speaker and those produced by the speakers. If a good speaker is being tested, the two pictures will look much the same. If the speaker is not too good, the picture of the signal from the amplifier will be clean and sharp, but the picture of the signal from the speaker will be different from the one actually transmitted to it. It will contain additional sine waves whose amplitude will be less than the original. Each additional wave will have a lower amplitude than its predecessor.

It sounds quite simple but there are complications which cannot be met easily. The design of the interrupter presents perhaps the most formidable difficulties of the entire test setup. It is not easy to make an interrupter which will not introduce appreciable distortion of its own. We need an interrupter which can vary its rate of interruption in accordance with the frequency produced by the audio oscillator. If we can find an amplifier which would perform satisfactorily, we can interrupt the input circuit by means of an electronic switch.

In the event that such an amplifier is not available, the signal must be interrupted at the output of the amplifier instead. The current involved when switching signals feeding directly into loudspeakers are too much for the average electronic switching circuit to handle. Switching transistors capable of switching large amounts of current could be sub-stituted for ordinary tube circuitry. The transistor chosen must be a switching rate of at least 3000 cps and must be capable of handling frequencies of at least 20,000 cps. If you do not want to use an electronic switch, you can use a commutator attached to a variable speed motor. The speed can be set in accordance with the frequency you are using as a test frequency. The com-(Continued on page 73)



A masterpiece and the new ADC-1 Stereo Cartridge

What gives some people a special sensitivity to the world around them-to the things they see, feel and hear? What makes them respond to subtleties of sound that escape all but the most sensitive ears and feelings? Whatever the explanation, the new ADC-1 stereo cartridge was specifically designed for them.

For such people, listening to fine music reproduced with the new ADC-1 is a refreshing, even elating experience. If you are one of them, hear your favored records played with the ADC-1; you'll sense the subtle difference immediately; the experience will startle and delight you. Your records come alive, revealing brilliant highs and thunderous lows free from distortion. You'll hear subtleties of timbre and tone you never suspected were in your discs.

Play your records again and again ... Notice that the sound continues to be reproduced at the same fine level; the ADC-1's light tracking force reduces wear to the vanishing point. In addition, surface noise is greatly reduced, increasing your records' dynamic range.

The ADC-1 must be experienced to be enjoyed. Ask your dealer to demonstrate it for you today. \$49.50

COMPLIANCE: 20 x 10-6 cms/dyne-DYNAMIC MASS: .5 milligrams OUTPUT: 7 millivolts @ 5.5 cms/sec



CHANNEL SEPARATION: 30 db from 50 cps. to 7,000 cps. STYLUS TIP RADIUS: .0006"

FREQUENCY RESPONSE: Unusually flat: plus or initiated by the provided of the p

Audio Dynamics Corporation / 1677 Cody Avenue, Ridgewood 27, N.Y.



CHESTER SANTON*

The symbol () indicates the United Stereo Tapes 4-track 7 1/2 ips tape number.

Ray Conniff Singers: Young At Heart Columbia 🗘 GCB 96 (2-Track)

How long has it been since you have heard a two-track stereo tape a month or so after its a two-track stereo tape a month or so after its release? For that matter, when did you last read a review of a two-track release or en-counter one in conversation? I daresay there are tape dealers in some parts of the country who would look puzzled were you to walk up to their counters of four-track stereo reels and ask for a two-track job. Some of these fellows came into the tape field only after four-track became the choice of the industry. Xet, at moment of writing, Columbia Rec-ords is still releasing two-track reels for tape fans who either haven't converted to four

fans who either haven't converted to four track or, having a choice of playback on their machines, are willing to pay the price for the results they get with two channels taking up the width of the tape. Since the higher cost of two-track will always be a factor limiting the demistion Columbia to twing to meet the its circulation, Columbia is trying to meet the problem, in pop releases, by offering fewer se-lections on the two-track version of a given recording. In this way, they are able to keep the price on a level with the four-track reels. This approach is no help in lengthy classical selections. A portion of a symphony or a con-certo would hardly find a market no matter how terrific the sound of the tape. In the case of original-cast show albums, Columbia makes it a point to offer the entire recording in both formats at considerable difference in price. This particular Connif album happens to have nine selections. At the same price of \$6.95, the four-track version (CQ 340) carries three additional tunes. In order to facilitate the lis-tener's choice, the Columbia tape catalog lists the contents of two and four-track reels side by side. its circulation, Columbia is trying to meet the

tener's choice, the Columbia tape catalog lists the contents of two and four-track reels side by side. Coming down to the tape under discussion, Ray Conniff's "Young At Heart" does not measure up to the audio quality one expects in two-track today. Reverb is excessive even when judged by today's lenient standards. It's true that the stereo disc version of this same recording reveals some tubbiness. Yet my ar-ray of woofers had less difficulty with the disc since the relatively high modulation on pop records demands specific attenuation of the low bass. The same recording heard on a two-track tape is quite another story. If would seem that a reverberation technique you can get away with on stereo disc and four-track tape can prove bothersome when exposed to the response of two-track tape. I tried to re-duce the tubbiness in this particular reel through rolloff of bass. The sound cleared up to some extent but then I found myself with no bass foundation in the male segment of the chorus. So tong as four-track continues to outsell the two, I'm afraid recording tech-inques, in popular music at least, will con-tinue to be aimed at the larger market. In terms of musical entertainment, this tape sets forth the predictable pleasures of one of the best-selling choruses in the business. The

sets forth the predictable pleasures of one of the best-selling choruses in the business. The

* 12 Forest Ave., Hastings-on-Hudson, N.Y.

arrangements, possibly to justify the title of the album, feature considerable work on the high side of the scale. The sure fire standards includes favorites such as Foolish Things, Dancing with Tears in My Eyes, and It's Dark on Observatory Hill, Summing up, it seems to be distributed for a standard to be a seems to be that the second to distribute the track on Observatory Hill. Summing up, it seems to me that it's too early to dismiss two-track steree tape as medium for the guy with play-back facilities good enough to justify the added cost. Yet it is also reasonable to as-sume that Columbia itself would admit that a better case can be made for two-track than the one presented in GCB 96.

Sampler Series (Popular)

Sampler Series (Sounds)

UST () RQ 404

UST () RK 401

Samplers based on the output of individual labels have been around for a long time. United Stereo Tapes, with its very handy ac-cess to the releases of more than thirty rec-ord labels, is now in a position to present sampler tapes that represent almost the en-tire industry. The four reels in the first release cover the areas of classical music, jazz, pops and sounds. At a special price of \$3.95, these UIST samplers are a whooping value. The pops UST samplers are a whopping value. The pops sampler has about twenty eight minutes of music. The fen selections cover the high points of seven different labels. Side 1 of the reel consists of instrumentals that are adaptable for dancing or casual listening. The other side contains vocals with instrumental accompani-ment. RQ 404, although listed as "Sounds" should not be confused with the familiar sound effects that were featured in the familiar sound should not be confused with the familiar sound effects that were featured in the first stereo sampler tapes. Instead, if you can imagine the nerve assaulting possibilities of such a pro-cedure, UST has gathered together the most forthright episodes in ten albums given over to percussion or unusual adaptations of instru-ments. ments.

The sound quality is top notch. I compared several samples on these reels with the regular releases and the response was the same. If continued on a regular basis, this series promises to lick most of the problem of the tape stock that is kept in a sealed condition by the dealer until actual moment of purchase.

Do Re Mi (Original Cast) **RCA Victor LSOD 2002**

The built-in brashness of "Do Re Mi" is The built-in brashness of "Do Re All" is reminiscent of one of the great musicals about the wiseacres of Broadway—"Guys and Dolls." Unfortunately, the thread of comparison link-ing the two shows is not substantial enough ing the two shows is not substantial enough to fully entertain an audience in 1961. When plans for this production were first made pub-lic, the choice of Phil Silvers and Nancy Walker for the starring roles was a good sign that producer David Merrick had a fast and funny show in the works. Jule Styne, who wrote the score for an earlier Silvers show "High Button Shoes," as well as Judy Holli-day's "Bells Are Ringing" and the Ethel Mer-man hit "Gypsy," was hired to take care of the music for "Do Re Mi." The lyrics, an im-portant assignment in a show dealing with the zanier characters in the recording and jukebox business, were assigned to the well-known team of Betty Comden and Adolph Green. Yet somehow, listening to this record, I am not deeply moved.

Nancy Walker and Phil Silvers are inspired Nancy Walker and Phil Silvers are inspired clowns on stage but their songs in this show do little more than keep the plot in motion. About half of the score is given over to comedy songs written for the stars. The rest is ro-mantic interest of everyday intensity supplied by Nancy Dussault and John Reardon. The brightest patter occurs in What's New At The Zoo sung by Miss Dussault and the chorus. Phil Silvers has his best moments in The Late, Late Show and Wis Leadingte as in the latter. Late Show and It's Legitimate as, in the latter, he tries to sell a scheme to become "Number One Man" in the jukebox industry to a trio of former slot machine cronies. Perhaps the major former slot machine cromes. Perhaps the major surprise in the album is the present-day Silvers singing voice. Lehman Engel directs the or-chestra and cast with his customary eclat but the show never really comes to life in the light scame. living room.

On The Town (Members of Original Cast) Columbia OS 2028

Faced with the seasonal rolloff in the num-Faced with the seasonal rolloff in the num-ber of new musicals opening on Broadway. Columbia has hit upon an interesting solution to the theatre's springtime doldrums. They've reunited, on records, the stars of the 1944 theatrical milestone—Leonard Bernstein's first musical, "On The Town". The featured per-formers—Nancy Walker, Betty Comden, and Adolph Green—were youngsters in the theatre when they hit the big time in this jaunty story of three sailors on twenty-four hour leave in when they hit the big time in this jounty story of three sailors on twenty-four hour leave in New York City. The reunion, presided over by Leonard Bernstein on the conductor's stand, was obviously a gratifying occasion for all hands and especially so for Comden and Green because their lyrics for this show con-stituted their maiden effort on Broadway. The vitality of the war years of the Forties is the main tonic in the extended dance sequences which foreshadowed the impact of the Bern-stein score for "West Side Story."

Percussive Pineapples

Medallion ML 7516

Some listeners who don't care for ping-pong effects in their stereo have found welcome relief from nagging neck pains caused by twisting of the head from speaker to speaker. These individuals now buy the mono speaker. These individuals how buy the mono versions of recordings which, in stereo, flip the sound of a given instrument from one side of the listening room to the other through electronic selection of channels. A mono reof the insteming room to the other through electronic selection of channels. A mono re-lease of such a recording has seemed a silly idea in the past but now I'm beginning to have second thoughts on the subject. Perhaps there is some point in issuing a gimmick record without the glmmick. It's certainly the easiest way to get away from abnormal di-rectionality and still retain the ultra bright, ultra crisp sound this type of record is apt to feature. Medallion really comes through on technical grounds in this Hawalian-flavored release. The percussion arrangements, of course, are not aimed at the purist. Chimes and organ in the *Hawaiian Wedding Song* may be condoned by some listeners but the bass clarinet and saxophone heard in the course of My Little Grass Shack hardly blend with ukeleles and guitars. Recommended only to the very casual novelty seeker.

Mantovani: Operetta Memories

London () LPM 70041

Here at last is a Mantovani program that fan he played without apology while enter-taining friends of any stripe. Of the fifteen about the second stripe of the fifteen about the second stripe of the second tape. I would choose this particular reel as one slated for wide acceptance. Listeners who have been only lukewarm about some of the more flamboyant Mantovani arrangements in the past will be relieved to learn that the more glaring mannerisms have been dropped. The maximum stripe of the second stripe of the more flamboyant Mantovani arrangements in the past will be relieved to learn that the more glaring mannerisms have been dropped. The more flamboyant Mantovani arrangements for more flamboyant be seen taken in these for the second stripe of songs from operations by Lehar, Strauss, and Kalman, some of the headings in the album should not to taken too literally because part of this production is a montage of themes that have been grouped under the title of waltzes. *(Continued on page 77)* Here at last is a Mantovani program that

Here's West States with the Autor States and There is no fooling a recording head ... it knows! It can reproduce only that which your tapes are capable of recording. To thousands of profes-sional and amateur tape recordists, one tape has proven its ability to reproduce sound with a quality that is unmatched. That tape is Soundcraft with FA-4 — the exclusive frequency adjusted formulation that captures the full dynamic range of sound. It costs no more to discover how well your tape recorder can perform.

REEVES Great Pasture Rd., Danbury, Conn. Chicago: 28 E. Jackson Blvd. Los Angeles: 342 N. LaBrea 🔳 Toronto: 700 Weston Rd.

P.S. Your recording head will appreciate Soundcraft's built-in lubrication.

R-143



NO. 2: THE NEW SUPERSTITIONS

The high fidelity art has its source in the basic laws of nature. It is the application of physics to entertainment and esthetics. These laws do not change like women's fashions.

In science there are certain facts which a cultivated person will not tamper with, and these concern physical cause and effect and the assorted phenomena of natural laws.

Because hi fi has attracted thousands of lay enthusiasts eager for learning, it is necessary that writers, engineers, and all those professionals and amateurs who form the knowledgeable audio community, should know their facts and stop guessing and theorizing without foundation.

There is an appalling superstition springing up based on many fallacious assumptions, spread by hearsay, aided and abetted by manufacturers, sales people, entrepreneurs, and "Johnny-come-latelys." Sometimes the neophyte's understanding is twisted by innocent ignorance, and by self-created illustion. Egotism and love of one's own audio system may fire the imagination to immodestly create a personal new physical law! Every living room a private laboratory! The "Pro's Nest" will no doubt clash with the

Sales Department, but as stated in last month's column, I will let the chips fall where they may. In this column of personal journalism, I will attempt to explode foolish fads and fantasics.

Such fantasy or fanaticism may gather surprising momentum, especially if there is some commercial enterprise associated with it. For instance, I once overheard a salesman in a demonstration room remark to a customer that a certain brand tweeter had a "metallic" sound which he explained as being due to an aluminum diaphragm. Aside from the vagueness of the term "metallic" as applied to sound, both metallic and non-metallic diaphragms are capable of the highest attainment in the reproducer art today. The salesman in this instance was giving vent to his imagination.

One of our better known musicologists who does not hesitate to render intemperate technical judgements, described a certain brand of loudspeaker enclosure as a Helmholtz resonator, later on a slot, and then a point source. This is arrogant abuse of terms having a specified and classical meaning to workers in the acoustic field.

Or take the myth that an inductance for a speaker crossover network must contain no iron. The truth is, an iron-core coil of proper design is as satisfactory as an air-core, with advantages in size and economy.

Perhaps the prize case of mental disorder concerning speaker performance was the insistence by a sales manager to his engineering department that unless the aluminum center dome, or dust cap, was painted black, he could not sell the speaker as a woofer. There are mad efforts to reduce the size of loud-

speaker enclosures. Usually these are accompanied with claims of phenomenal bass output, associated with pseudo-technical terms and much mumbojumbo. But the day has come when it must be emphasized that few small enclosures can compare with their big brothers in the first useful octave of hearing, i.e., 30 to 60 cycles.

Demonstrations of turntables and arms operating at ridiculous angles, even upside down, is a mere advertising stunt to titillate the gullible. Where is the idiot who mounts his turntable inverted against the ceiling?

Manufacturers of Fine Loudspeakers

AUDAX, Inc. Division of Rek-O-Kut Corp. Engineering Dept., 38-19 108 St., Corona 68, N.Y.

LETTERS

Re "The Best Loudspeaker"

SIK:

Your February, 1961, editorial, "The Best Loudspeaker" should prove a money and effort saver to many people-yes, even

to those who should know better. The point you bring out about a "peak in the response of a violin," will be news and an eye-opener to many of your readers, I am sure.

The editorial takes me back to the acousthe days when one of the then "Big 3," The Sonora Company (the original one) placed a full-page ad in a leading New York newspaper. In the upper right corner of the page was a picture of a trumpet. Diagonally opposite was a picture of a Sonora phonograph—acoustic, of course. From the copy in the center of the page an arrow

pointed to the trumpet, reading: "This is why Sonora tone-arms are made of solid brass—for proper reso-nance..."

A week later, in the same newspaper, the Victor Talking Machine Company ran another full-page ad. Forming a frame around the edges of the page were pictures of the various instruments of the orchestra, as well as pictures of opera singers. This copy read:

"We take special care that the Victrola does not resonate to favor any musical instrument. The Victrola has to reproduce all the different musical

instruments and voices . . ." That was more than 35 years ago, and to this day there are still those who would make resonating loudspeakers.

MAXIMILIAN WEIL, 500 Fifth Ave., New York 36, N. Y.

More on Current Flow

SIR :

Mr. Nissen's letter in the March issue commenting on my article in the December issue (which, in turn, commented on Mr. Pruitt's article in the April, 1960, issue)

scems to deserve another comment or two. First, the Cult of the Conventional Cur-rent to which Mr. Nissen refers (with, per-haps, some contempt?) is made up of just about all the college-trained engineers and scientists in the country plus the techni-cians who work with and for them. In addition, those who need to use the professional literature must be included along with a good many others.

On the other hand, the electron-flow ad-vocates are, in general, hobbyists, radio and TV repairmen and operators, and others who have obtained their education from reading and building equipment and from institutes (both military and civilian) which specialize in technician training.

The first group is responsible for, among other things, the design and development of the electronic and electrical equipment of the electronic and electrical equipment of the future. The second group is pri-marily concerned with operating, maintain-ing, servicing, and enjoying the equipment designed in the past. To put it another way, conventional cur-put is another way, conventional cur-

rent is used by what might be called the "theoretical" group, whereas electron flow is used to a large extent by the "practical" group. This is not surprising when one con-siders the fact that the principal advantage of the electron-flow convention is the ease with which it can be taught to relatively unsophisticated students who will only re-quire limited understanding of the material on "theory" before they move on to the

much more interesting problems of equipment operation and maintenance. The importance of Mr. Nissen's letter,

however, is the vivid demonstration it offers of the lack of communication between the "theoretical" and "practical" branches of the electrical and electronic arts. The people who design circuits use the arrows on diodes and transistors as they stand but the people in the field reverse them. Teachers revise their notes every year to keep their college students up to date in solid-state physics, information theory, operational calculus, Boolean algebra, and flow by Mr. Nissen. I, too, did exactly the same thing before I went to college, so I can appreciate fully the problem. This should make clear my motivation

in writing an article on current convention in the first place. Many youngsters will acquire a taste for electricity via AUDIO, and some of them will be inspired to go on to engineering school. There they will use conventional current. If they learn to call electron flow by the name of current, they will simply have to unlearn it. This takes time and effort. I know from experience. Thus I repeat what I have said before: anyone who expects to use professional books, journals, or contacts should avoid the electron-flow convention like the plague. LEO G. GOELLER, JR.,

2 Marsha Terrace, Parsippany, N. J.

Dereverberator

SIR : Please, can you tell me where to obtain a device to remove reverberation from a device to remove reverberation from recorded music? Such a device should be recorded music? Such a device should be much more useful than the multitude of gadgets which add reverberation to the sound, since many, if not most, stereo records are afflicted with sickenly lush, overripe, blurred, faraway acoustics that bounce the listener from his traditional best-seat-in-the-house vantage point to a seat way out in the foyer of the concert hall. Such an anti-reverberation device hall. Such an anti-reverberation device would be helpful in salvaging something from an investment in stereo records which, despite rave notices by record critics, are often overly gimmicked, unnecessarily compromised, and carelessly made.

HAL M. DAVISON, 5119 Connecticut Ave. N.W.,

Washington 8, D. C. (We wish we could! The answer to that one would put its inventor on Easy Street. ED.)

SIR:

Our firm is UST distributor in Venezuela and it was with special interest that we read Mr. Santon's comments in the December issue when reviewing the Mercury STB60103 tape.

Considering the number of records which are released each month and the small quantity of new tapes available, we found quartery of the term and the set of the point. And since we have no possibility of testing new tapes before ordering them, we of course rely heavily upon reviews of yours and your colleagues' in order to keep track

Maybe even the record companies will realize in time that tape is the sound medium of the future, but it sure is a slow process.

CARLOS HAUCK, Dir. Gen. Cinefot de Venezuela C. A. Apartado 4228 Del Este, Caracas, Venezuela



THE FISHER FM-200 . UNCONDITIONALLY GUARANTEED TO OUTPERFORM ANY FM TUNER IN THE WORLD

A Milwaukee Physician Writes Us:

"I have logged stations in Chicago I had never heard before, as well as Kalamazoo, Michigan and Cleveland, Ohio-yes, Cleveland, Ohio! Furthermore, I was able to reach through and separate WFMF in Chicago (100 miles away) from WRJN-FM in Racine, 25 miles away and directly in the path of the Chicago station. I have never accomplished this before!"

WNCN, New York outlet of the Concert Network, uses a FISHER FM-200 for absolutely reliable reception of their Hartford affiliate, for rebroadcast to the New York area. They write us: "The FM-200 is very good in rejecting strong signals which overload many tuners or cause noise."

Here is dramatic proof in action of the true meaning of the FM-200's unique specifications. No FM tuner in all the world can match it, because the FM-200 is the only tuner in the world with SIX i.f. stages, with FIVE limiters, with 0.5 microvolt sensitivity, and with a capture ratio of 1.5 db-by a wide margin the finest ever achieved. Consider MICROTUNE, the FISHER invention that makes absolutely accurate tuning of this wide-band tuner child's play, as well as many other amazing specifications too numerous to mention here, and you will know why the FM-200 will never see its equal. IMPORTANT: All specifications on the FM-200 you buy are personally guaranteed to you, the owner, by Avery Fisher, President. 11 tubes, 4 diodes, bridge type selenium rectifier. 151%" wide x 1234" deep x 41%" high. WEIGHT: 17 lbs. \$229.50



FISHER 202-R, Stereophonic Tuner with FM section identical to the FM-200, plus an AM tuner with an FM-calibre tonal range. \$329.50

SPECIAL NOTICE TO ALL FM STATIONS In addition to its regular outputs, the FISHER FM-200 has a 600-ohm output impedance. It also has a 72-ohm coaxial antenna connector.

WRITE TODAY FOR THE COMPLETE SPECIFICATIONS OF THE REMARKABLE FM-200. ASK FOR BULLETIN TBT-2.

FISHER RADIO CORPORATION · 21-29 44th DRIVE · LONG ISLAND CITY 1, N.Y.

EXPORT: Fisher Export Division, 21-21 44th Drive, L. I. City 1, N.Y. . In Canada: Canadian Marconi

AUUIU ETC. Edward Tatnall Canby

Over and Out

SOMEWHAT MUSICAL ASIDE, this month, time out from audio to observe that I am unhappy about the trend in the record business these days. I don't mean the records themselves, but the stuff that is on them and the people who are in business to provide it. Never forget that, as this column used to say every two or three months, the business of audio is music. And things are changing very fast these days in the musical end of recording.

(I'm not very happy either about a certain by-product of recorded music-record eriticism. That-uh, pardon me-noble art is metamorphosing very rapidly too, and the shift seems to be towards the computer. The computer, you see, collates objective facts. It isn't at all critical. It doesn't have a point of view, nor a personality. But it processes data at an alarming rate of speed.)

The trend in records is, of course, upwards. It always is that. Right now, it's an upward spiral of costs and outlay, an upward expansion in the minimum size of the operations base. And especially, it's an upward jump in the direction of uniformity, conformity, and generally cautious duplication of safe, big-time music. There's a violent upward spurt in failures among smaller record companies, an upward jump of huge proportions in the withdrawals of listed LP items.

Stereo is on the up-and-up, numerically, and it costs so much that only the bigger companies can exploit it, in view of the odd fact that stereo doesn't sell. Mono recordings are moving upwards astronomically in the bargain-basement bins, where they do sell-but the supply is limited, and the limits are going ever higher, as the sales mount.

The trend in recording is towards virtuosity, ever more expensive, plugging performance, not music. It is towards everincreasing numbers of recordings of the famous "fifty pieces" of standard repertory that Virgil Thomson eited many years ago. In fact, except in point of numbers, we are fast returning to the days before the LP came along. But now, instead of one or two each of the fifty, we have fifty recordings each, and more every month. (If not fifty yet, then fifty in a year or so, at the present rate.)

I suppose all of this is no more than old cry, that someone has yelled every year since the dawn of recorded history. Give us back the good old days! But them days is gone forever.

True enough, those same old pieces, from

"1812" to the Schubert Unfinished, have been popping up again and again on records since electronics came in, and there have indeed been steadily mounting technical improvements, to give a good hi fi excuse. This is no fake reason. Just go back and play the hi fi spectaculars of, say, 1956, and see how they rate against today's stereo miracles. (A few will rate very high, but the general run show their age, and especially in the noisy, crackling LP sur-faces that we accepted as standard only five years ago.)

It's true, also, that we need many versions of any well known piece of music. I'm the first to say that there is no "best" version, nor ever will be, and I make much out of audible comparisons between versions in my weekly radio program-I'd be lost without them. And it's also true that stereo has given us a legitimate excuse for doing all the same old pieces once againand again and again-updated into the new medium. I would be the last to scoff at that.

It's true, though the reasoning is narrowly commercial, that every respectable company catalog must be "representative" in order to impress dealers and buyers, whether there's a need or no. What good is any symphonic catalog without a Beethoven Fifth or a "Pictures at an Exhibition"? What good is any artist roster without a fancy fiddler who'll re-play the Lalo "Symphonic Espagnol" periodically, in higher and higher fi? This catalog-itis adds volumes to the repertory expansion, and I suppose it is inevitable.

No-I can't really object to the upward trend in repertory. It's in the cards and always will be as long as there are records. Or tapes.

Pioneers, O Pioneers

But what is really wrong with the record economy now is the disappearance of the small operation, and with it that really inspiring flood of imaginative, economical, wide-ranging recording that went on for the first half dozen or so years of the LP era. The standard repertory will continue to be kept topped-up, as the British would say. But the rest of music on LP will sadly fade away, and a big loss it will be.

I don't think enough of us realize what a splendid thing it was, that brave penetration into a thousand odd nooks and erannies of the silent paper-world of musical manuscripts by the little bands of enterprising LP promoters, who took off with a hun-dred bucks of capital and maybe a typewriter to launch a Record Company, full

fledged. I am more and more reminded, as the early LP period passes into our history, of the pioneers of other ages, who similarly launched out towards adventure and the hope of gain, on a shoe string, in a Conestoga wagon, on foot or by sail, on land or by sea. There is now a universally admired aura of dash and élan to our pioneers, and to Columbus and Magellan and Sir Francis Drake of an earlier adventuresome period. They're all heroes, and so are the Forty Niners, the boys who went to Alaska for gold and, for that matter, every frontiersman who lifted an axe or blazed a trail a century ago.

And yet they mostly didn't take off to be heroes, these people, nor were they al-ways as wholesome and delicious as we now assume. Plenty of hard-headed shrewdness was involved, plenty of pig-headedness, too. The "hope of personal gain" was often something rather more crude than those pretty words. Columbus was pig-headed, and wrong; he never did find the Indies where he said they were going to be. Neither did Elaine Music Shop have any prior intention of launching the history of the hi fi LP spectacular with the famous #401, "Ionisation" by Edgard Varèse!the theme song of the 1951 Audio Fair. (I think it was #401-somebody walked off with my red plastic first edition.)

There were unpleasant things about small-company LP, and stupid things. There were bad, indifferent, mediocre performances, skimpy orchestras. (But Columbus had some pretty skimpy boats to sail with.) There were endless forays into musical aridity-for the ocean of music history is dotted with barren islands, too. There was pettiness and small-time dishonesty. (But then, after all, Magellan didn't even get home alive. And look what happened to the men of the Bounty.)

Quick-Buck Operators?

It's all very well to say that most of the little LP people were merely guys out for a quick buck, who didn't make it. Most of them, in a sense, were just that; for every promoter of a business has to have a certain gleam in his shrewdly romantic (or foolishly romantic) eye, if he's going to get started at all. Aren't the odds always against him? I suggest that, actually, the quick-buck operators were few and notorious. Small LP companies were never exactly gold mines in cash, and those that did make visible money of the sort that gets flashed around were suspect right from the beginning. Shady deals, mysteriously obscure tapes from doubtful sources, dirtcheap European orchestras, working overtime.

No, the bulk of the small companies were founded in the highest of hopes for a real musical service to the listening public. Don't laugh. People do that sort of thing, and are uplifted in the experience. Even if the music they sell is lousy, they don't think so. (Ask me-I'm a record reviewer.) They didn't used to like unfavorable reviews, and it wasn't because their sales were inhibited. It was because their pride was hurt. That's a much more poignant sort of dislike.

If our pioneers opened up the West in their own interest, so did the LP makers

4-TRACK STEREO TAPE DECK

MODEL RP-100W

Completely assembled, wired and tested. \$395.00

MODEL RP-100K

Semi-kit includes a completely assembled and tested transport, electronics in kit form. \$289.95

form. \$289.95 Perfected 4-track stereo/mono recording, 4 & 2 track playback. True high fidelily tran-sistor electronics, individual for record & playback, plus separate record & playback heads permitting off-the-tape monitor. 2 recording level meters, mixing, mic & level controls, switched sound-on-sound record-ing. Electrodynamically braked supply & take-up reel motors; hysteresis synchro-nous capstan motor, individual solenoids for pinch-roller & tape lifters. All-electric, interlocked push-button transport control & interlocked safety "record" pushbutton. Precision tape guidance & sweep loading – no pressure pads. No slurring or tape bounce problems. Digital turns counter. Vertical or horizontal mounting. Modular plug-in construction. An original, exclu-sive EICO product designed & manufac-tured in U. S. A. (patents pending).

NEW NE.



Kit \$89.95 Includes Metal Cover and FET Wired \$129.95

Storie ELEO

FM and AM stereo tuners on one com-pact chassis. Easy-to-assemble: prewired, prealigned RF and IF stages for AM and FM. Exclusive precision prewired EYE-TRONIC® tuning on both AM and FM.

FM TUNER

Switched AFC (Automatic Frequency Con-trol). Sensitivity: 1.5uv for 20db guleting. Frequency Response: 20-15,000 cps±1db.

AM TUNER Switched "wide" and "narrow" bandpass. High Q filter eliminates 10 kc whistle. Sensitivity: 3uv for 1.0V output at 20db S/N ratio. Frequency Response: 20-9,000 cps ("wide"); 20-4,500 cps ("narrow").

EICO STEREO. OF



BOTH AMPLIFIERS: Complete stereo cen-ters plus two excellent power amplifiers. Accept, control, and amplify signals from any stereo or mono source.

ST70: Cathode-coupled phase inverter cir-cuitry preceded by a direct-coupled voltage amplifier. Harmonic Distortion: less than 1% from 25-20,000 cps within 1db of 70 watts. Frequency Response: ±½db 10-50,000 cps.

ST40: Highly stable Williamson-type power amplifiers. Harmonic Distortion: less than 1% from 40-20,000 cps within 1 db of 40 watts. Frequency Response: ±½db 12-25 000 cps 25,000 cps.

Over 2 MILLION EICO instruments in use. Most EICO Dealers offer budget terms.



AUDIO . APRIL, 1961

dedicated

perfection

to



open up a new musical frontier in a hundred different directions, and the feeling, for awhile, was much the same: the burden of hard work and the satisfaction of a personal accomplishment, small, but perhaps brand new to records and to music in our day. Ask any of them-didn't it feel pretty good, back around 1953 or so, when those first shiny new advance copies came from the pressing plant, ready to ship out to a waiting world? I saw enough of this myself to have a large respect for all of those who indulged in small-company LP exploration in the days when one could still do it and keep a shirt on one's back, more or less.

I guess it was to some extent like the early days of our industry and invention, when big ideas were worked out by big brains in home workshops. The brief history of LP recording has already compressed a hundred years of that sort of thing into its short span, and already we have arrived at the expensive technological stage of high professionalism. Who could be a Ford or an Edison or a Firestone today? Not without General Motors-or Ford -to back you up. At first, "anything went" on LP. Plastic was bad, but nobody knew of any better. Distortion was all over the place, but so was playback distortion and not many listeners bothered to make the distinction. It was the new, exciting, unheard of music that got our imagination, the stuff that nobody would have believed could appear on records, and-after the 78-at such unbelievable length and at such low prices! We reveled in it, as no one who had not been a 78 collector can now very well understand. And there were more new record companies every month, distortion or no.

I played over an early Haydn Society disc just the other day—there was a noble bit of tomfoolery!—and the obviously distorted sound was of a sort that simply would not be tolerated at present, though it was not of the sort that could obscure the sense of the music.

The music was priceless, two early symphonies of Haydn that had scarcely been known for several centuries and yet are among the world's musical masterpieces. Where but on the new LP's would they have then been heard? (Not in public concertsnot even now.) But at the same time, the performance itself on this record was dismally wooden, via a poor conductor and a confused, browbeaten orchestra. Misguided enterprise, poor artistic management, punk playing, and punk engincering, and the record is still worth any ten new ones today. Perhaps there was too much money in the Haydn Society, until it was all spent. The shoestring companies often did a better job with equally valuable material.

There is no substitute for the economical, centralized, small-company operation, as we all know in the hi fi equipment field. It is our stock argument against the socalled mass-produced "hi fi." The same argument holds true—or held true—for the small LP company, with the same advantages, with luck, of knowing and skilled direction, great flexibility, low overhead, adaptability. It all figured—back then.

Boldness

Just look at an early slice of small-outfit catalogue with me for a moment—Esoteric, whole successor is Counterpoint. Be amazed at the boldness and variety of this company's musical offerings, as of 1953 or 1954. I've pulled its cards out of my back file catalogue, in numerical order, which is roughly the order of release. How often today do we get this sort of high-flying, wide-ranging, flamboyant exuberance!

#501: Schoenberg: Screnade, Opus 24, for septet and baritone, with Dmitri Mitropoulos conducting and Warren Galjour—a priceless combination that could cost a big company thousands of bucks right now, if Mitropoulos hadn't died recently, and a piece of music of historical importance and plenty of hi fi interest. (That's how they got the performers; they must have done it mostly for love, and quite rightly.)

#514: Flemish Choral Music. My eard doesn't list the performers—a typist who worked for me neglected to type out the name of the pianist in a piano concerto. But this is music of the Renaissance, of a sort that is tremendously dear to my own heart (I conduct the same sort in my own Canby Singers) and of an importance and beauty beyond compare, as well as practically without recordings at this stage in the early history of LP. There's been a good deal since.

#515. Handel: Music for Ancient Instruments and Soprano Voice. This is an antiquated title, going back to the 'teens when old instruments were really "ancient" and rarely heard; but the recording seems to be about the first of literally dozens in this musical area of later date, by many groups. This was the New York Pro Musica, as it is now known, and was surely an unusual venture for a small company.

#522-524 Harp Music. Nicanor Zabalata. All over the lot! No sooner seen, or heard, than recorded! I don't remember the harp, but to toss out three complete LP's of harp music in a series is really quite a small-label accomplishment. Reckless, even; but this is how things were done then.

#527 Greek Folk Songs and Dances. Royal Greek Festival Co. Aha! And now who puts out the various royal ballets and orchestras and the like? Huge companies. But Esoteric, 'way back, was already in the field with its recorders, ready to catch anything that came along and would consent to record. Enterprising.

#528: Handel: Concerti a quatre; Cello Sonata. Bach: Trio Sonata #1. Harpsichord Quartet. Who started the present rage for Baroque music? Well, the small LP companies, Esoteric included, had a big place in it. Now, everybody's in the act, but this record was still relatively a pioneering effort.

#530: Wolpe: Sonata, Passacaglia, Quartet. . . Wham! Right back to the ultra-ultra modern. Stefan Wolpe is a Schoenbergian follower of high repute and tough listening qualities. Here was another love-labor, with the redoubtable David Tudor on piano, Frances Magnes on violin, Samuel Baron conducting, even the well known Robert Nagel on trumpet. Amazing how a bit of enterprise could get together (Continued on page 75)



ohn Brownlee, Director of the

Manhattan School of Music, calls his Norelco "an extremely versatile teaching tool, as it is capable of out-standing, undistorted reproduction."

100 F 20

A recording studio in a suitcase-that's how Norelco '400' owners describe this most advanced (and most popular) self-contained stereo tape recorder. VERSATILITY: 4-track stereo recording and playback, as well as 4-track monophonic recording and playback, at any of its 3 speeds. FREQUENCY RESPONSE: at 71/2 ips, 50-18,000 cps; at 33/4 ips, 50-14,000 cps; at 1% ips, 60-7000 cps (yes, its response at 3% ips is actually equal to or wider than the response of most costlier machines at 71/2 ips)! PROFESSIONAL EXTRAS (at no extra cost): mixing, monitoring, sound-on-sound facilities and the Norelco stereo dynamic microphone. SIGNAL-TO-NOISE RATIO: 48 db or better. WOW AND FLUTTER: less than .15% at 71/2 ips. CROSSTALK: 55 db. HEAD GAP: .00012". AUDIO FACILITIES: completely self-contained, including dual recording and playback preamplifiers, dual power amplifiers and two Norelco wide-range, stereo-matched speakers (one in the detachable lid). For complete specifications, write to Norelco. In the meantime, see and hear the '400'. The recording studio you can carry is now available for immediate delivery.



Louis Armstrong, who uses a pair of 'Continentals' at home and on tour, says: "I've tried lots of tope machines since I got my first one in 1948, but Norelco is the one for me."



Dr. Irene Cypher, Associate Profes-sor of Education et N.Y.U., based her selection of the Norelco upon per-formance standards of high fidelity, reliability, versatility and simplicity.

For our new detailed brochure, write:

NORTH AMERICAN PHILIPS CO., INC High Fidelity Products Division 230 Dutly Avenue, Hicksville, L. L. N. Y.



Norman Singer, Dean of the Aspen School of Music, says: "A first-rate fape recorder like the rugged Norelto 'Continental' is an essential liem for an active music school such as Aspen."



NOTE. The ideas presented in this column struck me as interesting. They all appear to be workable and practical, but I have not tried them. I know that any ideas others of you may have along these lines, as well as along other lines related to sound reproduction, will be appreciated by the readers of AUDIO.

Hum Suppression Circuits

The circuits shown in (A) and (B) of Fig. 1 are almost self-explanatory. The circuitry is arranged to feed hum into either the grid or cathode of an input stage, 180 degrees out of phase with respeet to the signal of the undesired hum. Byron Noe, Fairborn, Ohio.

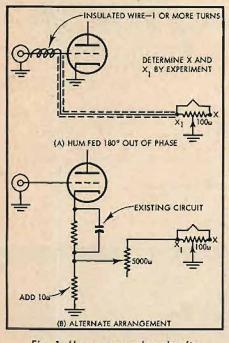


Fig. 1. Hum suppression circuits.

Feedback Cutterhead

One of the difficulties arising from the design of a feedback cutterhead is that of obtaining a good motion-sensing device. Such a device may be made from a Weathers FM pickup system. I would like to point out, however, that I have the early Weathers professional type pickup in mind. I feel that perhaps this method of operation would be more adaptable to cutterheads than the later models which I under-

* 3420 Newkirk Ave., Brooklyn 3, N. Y.

stand have the tapped grid coil inside the cartridge. The development needed will be that of adapting the cartridge.

The best procedure is to incorporate the Weathers cartridge directly into the cutterhead design. The stylus assembly is attached to the chuck of the cutter assembly by a suitable mechanical linkage. This linkage must be well damped to avoid resonances which will transmit spurious information to the feedback system.

Because the FM oscillator-detector is equalized to compensate for the RIAA characteristic, this arrangement must be modified to obtain flat response. The output of this modified detector can be fed out of phase into the amplifier in a manner determined by the design of the basic re-cording amplifier. H. Tillison, Sheffield, England.

Current Capacity of a Transformer

This is how I determine the current capacity of a power transformer, assuming there is no other way to find it-such as by looking up the information in a catalogue. This method has proved to be satisfactory to me.

Divide output voltage by winding re-

sistance. Multiply this figure by 25 if capacitor input filtering is used. Multiply by 35 if choke input is used. The result will be current capacity in milliamperes. This formula is a good approximation with transformers up to about 200 watts. It may be justified by the following reasoning:

Output voltage is proportional to the number of turns, and hence, to total length of wire in the secondary. Resistance is proportional to length of wire and inversely proportional to cross-sectional area, which determines corrent capacity. The voltage-resistance quotient is then proportional to current, with 25 or 35 as an empirically determined constant of proportionality. Any error seems to give a more conservative current rating. At least, transformers run cool using the calculated values of current. Ronald Keeney, Berkeley, California.

Author's Note

In the September, 1959 installment of Audioclinic, I described a switching circuit designed to interconnect two speakers and two amplifiers in various combinations. Somewhere between my desk and the printed page an error crept into the diagram which made the circuit worthless.

Fortunately, several readers discovered this error and were kind enough to submit revised circuits. Some of them varied from the diagram as originally presented.

Since the whole purpose of this column is to provide an outlet for the interesting ideas of the readers of AUDIO, I thought that these circuits could be appropriately included here. The information in the September, 1959, Audioclinic was in response to a question by Martin S. Lubell, Pittsburgh, Pennsylvania.

Speaker Switching Circuits

Figure 2 shows a schematic drawn according to my original intentions. It was

(Continued on page 44)

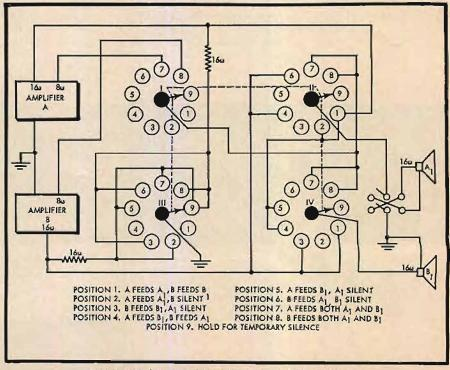


Fig. 2. Speaker switching circuits by Frank J. Dypold.

Langevin

"Between the Artist recording" and the finest

MX-111 STRAIGHT LINE MIXER CONTROL

The MX-111 Straight Line Mixer Control is a highly developed slide-wire unit using resistances in a ladder configuration to afford unusual facility in operation on control consoles. It is used to blend signals of various origin for music scoring, re-recording, high quality public address, radio and TV broadcasting. It requires only 11/2" of horizontal panel space (11/4" with alternate escutcheon) and is 61/2" long. It is the most compact unit of this type available, and extends only 21/4" below the top of the mounting surface. Several units can be operated with one hand when mounted adjacent.

FEATURES

1. Smooth, Silky Operation for Easy Control — Most important to the oper-ator is the overcoming of friction in the mixer control. In the MX-111 precision-built mixer, a nylon bearing rides along a longitudinally honed, hardened chrome-plated shaft. Smooth operation is the result of the exceed-ingly low coefficient of friction; only 2 grams of pressure is required to over-come the inertia and bearing friction of the control assembly.

2. Low Contact Noise for Clean, Clear Signal — A single contact brush fabricated of the same material as the resistance wire prevents generation of thermal voltages, contact oxidation and consequent noise. This brush is connected to the input circuit by a beryllium copper spring strip, eliminating the need for additional noise inducing brushes.

3. Exclusive Dirt and Lint Barricade for Trouble-Free Performance accessible lint and dirt trap over the windings eliminates the cleaning nuisance formerly associated with this form of control. In addition, the contact portion of the winding itself is upside down, so that the tendency of foreign matter is to fall off rather than on.

4. Plug-in Design for Easy Maintenance — Connections are made by an integral plug to the connecting cable socket. This permits rapid disassembly for inspection and cleaning.


5. Friction Adjusting Screw for Angle or Vertical Mounting — For those recording engineers who desire less freedom of movement in the control, or for the designers who wish to incorporate a steep or vertical slope to the control panel, a friction adjusting screw on the guide shaft is accessible through the front slot on the control in which the knob assembly rides.





MX-111-2 2-Gang Mixer Price Net With Escutcheon \$92.50

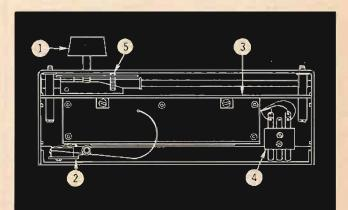
MX-111-3 3-Gang Mixer Price Net With Escutcheon \$135.50



SPECIFICATIONS

Circuit, Ladder; Frequency Response, Flat, within \pm .5 db at all settings from 0 to 20 kc; Accuracy of Resistors, \pm 2%; Input Level, Maximum: 1 watt or 25 volts rms; Slider Pressure, 20 grams; Static Friction, Within 2 grams of sliding friction; Insertion Loss, 6 db; Total Excursion, 41%; Impedance, Standard 600/600 ohms. Special impedance of 150/150 ohms may be obtained on order; Knoh, Supplied with red knob as standard; Dimensions, 61%; Iong by 15/16" wide by 21%" high. Height with knob: 31%; Excurben Plate Dimensions, 11%" or 11%" kight by 21% in the by 7% long by 3/16" thick; Panel Finish, Engraved black anodized dural; Multiple Mounting, 11%" or 11%" centers between adjacent units according to escutcheon used. ORDERING INFORMATION

Model MX-111 Straight Line Mixer Control with red knob, cable socket and plug, complete with escutcheon. Weight, net, $\frac{1}{2}$ lb., 1 lb. shpg. Price, Net Each \$44.00





MX-111-4 4-Sang Mixer Price Net With Escutcheon \$181.00

MX-111-6 6-Gang Mixer Price Net With Escutcheon \$271.50



EDITOR'S REVIEW

NO TONE CONTROLS, ANYONE?

THE HISTORY of high fidelity is full of examples of simplification, with the most obvious one being the elimination of a variety of phono equalizations in the more recent amplifiers. To be sure, some of the more elaborate models still provide some variation, but in the main, the average selector switch simply says "PHONO 1" and possibly "PHONO 2." To a large extent, we favor simplification when it comes to the sort of equipment that the industry hopes will someday be in the average home and played by the average family. To the dedicated audiofan, any compromise in the direction of eliminating flexibility is all wrong, and for his purposes he is probably right. So for him there will always be equipment of more than adequate flexibility. We do not believe that it is necessary that a maximum of more than 25 separate equalization curves be provided—and that from two switches with five steps each—and on a single switch it should be possible to cover practically any requirements with, let us say, the eleven positions which make up the usual maximum on a switch. And these eleven should also accommodate three tape speeds.

With stereo amplifiers, however, controls must be duplicated. Equalization will undoubtedly be the same in both channels (though we can easily imagine a case where the hypercritical user might want to adjust the equalization independently on the two halves of his stereo cartridge). With the same equalization in both channels, only one control is needed. When we come to tone controls, though, we encounter another problem, and the best we can do here is four controls bass and treble for each of the two channels. (Speaking parenthetically again, can anyone imagine what the control panel is going to look like if we ever go to three-channel stereo?) At best, the four controls can be combined, after a fashion, with dual-concentric controls, giving the appearance of only two knobs.

To get to the point, though, let us ask a question. How often are the tone controls actually used? In this observer's normal home listening, either FM or phono, the tone controls are never away from the flat positions. Occasionally, to be sure, some experimenting may be done for effect, possibly, or to compensate for a poor piece of tape. But in general there never seems to be any need for operating the tone controls anywhere except "flat."

Now if we grant the need for tone controls, we might first define what we mean by this device. Are tone controls to be used to correct for environment, or to correct for some one else's poor judgement in a broadcast or a recording session?

In the latter case, it is to be presumed that the person in charge of the sound quality—be it the producer of a radio program or the A & R man at a recording session—is the one who passes on the balance, microphone placement, and probably on the equalization settings, if any. The fixed equalization prescribed by the RIAA curve, of course, must be introduced somewhere, but it is usually not an operating control for use by the studio engineer. The balance, microphone placement, and any equalization is judged on the spot by some one in authority, and as reproduced by the monitor loudspeaker. Here is a first possible hitch. If the monitor speaker is deficient in bass, the man in charge will introduce more bass in the circuit so that it sounds right to him. If he happens to like a lot of highs, he may arrange a microphone placement that will make it screetch in the speaker which may have a peak at 5000 cps, but result in dullness. There are so many variables in the entire chain that it is difficult to point out the one that really makes the difference.

But if we may assume that the monitor loudspeaker is a really fine one and that the recording or the broadcast is just exactly like the man in authority wants it, we then have the ideal situation. Should we change it to something else? Should we go to a fine restaurant and doctor up the cooking to our own taste by adding, perhaps, chopped green peppers to a chocolate souffle?

This is the sort of question we cannot answer. Some listeners may actually want to alter the frequency response of a prepared selection just to make it match their own taste—and that is certainly their privilege. Perhaps we do think we can improve upon the original. Anyhow, that's why there are tone controls.

If, however, we are using the tone controls to correct for environment, it seems as though we might make the correction elsewhere. It has long been our belief that a "flat" signal presented to the input of the power amplifier should come out of the loudspeakers acoustieally "flat." Many professional amplifiers are provided with a set of response curves to fit most acoustical conditions, along with a series of built-in components which can be strapped into or out of the circuit to give any of the specified curves. Would it not seem that the logical thing to do is to make some such provision in modern power amplifiers so that we could compensate for room and speaker system in a single fixed manner? Once this is done, perhaps we could eliminate the tone controls from the front of the control unit altogether-if we must retain them, why not put them behind a door, for example, like they do the adjustment controls in some TV sets. We think that simplification of the control panels would make more people less afraid of component high fidelity.

Actually, we have no axe to grind on this entire question. We think simplification is desirable, and it would be interesting to study a dozen different examples of built-in environment equalization controls. Make for interesting reading, too, no doubt.

OMISSION

Did anybody notice that the description of last month's cover, which appeared on page 53 instead of on the Contents page, listed all the components in the system except one which was perfectly visible and identifiable in the photo itself? That one was the Dust Bug, and even though it is an inexpensive device, it does have the ability to keep records clean and staticfree. Furthermore, it isn't fair to list some of the components and not others.



Only the Stanton Fluxvalve can provide the exclusive and patented features which make it the finest pickup available.

The significance of a document ... a LETTERS PATENT conferring exclusive rights and privileges on an individual to manufacture and vend an invention both new and useful . . . further signifies a most important responsibility upon that individual.

Endowed with this responsibility, PICKERING & COMPANY pioneered through their outstanding participation in stereophonic development-the STANTON STEREO FLUXVALVE, the very first (and only) stereo cartridge incorporating the revolutionary T-GUARD stylus.

But this was only the beginning-through continued development-major advances in stereo pickup design were brought about by the use of PICKERING & COM-PANY'S long experience . . . special skills and exclusive techniques.

Thus; less than one year after the introduction of the stereo record, PICKERING & COMPANY introduced the MODEL 380 STANTON STEREO FLUXVALVE. And, in a few short months, the 380 earned its reputation from the experts as -"The finest stereo pickup ever tested".

Isn't it time you found the true answer to stereo as it was meant to be?

WE urge you to go to your dealer for a 380 FLUXVALVE DEMONSTRATIONwe know you will find its quality of performance almost beyond belief.



for more than a decade-the world's most experienced manufacturer of high fidelity pickups...supplier to the recording industry. PICKERING & CO., INC., PLAINVIEW, NEW YORK

The Stanton Fluxvalve and Storee Fluxvalve are patented (and patents are pending) in the United States, Great Britain, Canada, Japan and other countries throughout the world

TANTON Stereo FLUXVALVI

Model 380A

DE THE FENT UND

To to Past

A PART HE

CAREN

IN

ALLINGED NEW A

Walter O., Stanton

of

ese Lotters Paton

In testimony where

and und caused H

affired at the

fifteenth

he year of our_

the one hundred and

PICKERING® lon, his heirs SEVENTEEN FROM THE

KING. USING THE UNPTED STATES.

ttest

Hesting Allier.

Amplifiers with Positive and Negative Feedback

CHARLES P. BOEGLI*

Contrary to a widely held belief, this author discovered that the cathode-coupled phase inverter ("long-tailed pair") introduces a significant amount of distortion. By including this stage in the negative feedback loop he achieved an unusually low-distortion amplifier.

EVERAL YEARS AGO, the writer had two articles1 published on the design and construction of audio amplifiers utilizing over-all negative feedback with internal positive feedback. A number of readers constructed these amplifiers and satisfaction was the general result.

Those who are interested in the details of these amplifiers should refer to the original articles. Several difficulties were encountered with the circuits, primary among which were:

1. The output transformer was not designed for the manner in which it was operated.

2. The output transformer secondary was at a small d.c. potential above ground.

3. The inverter (the first stage of the amplifier) was not included in the negative feedback loop, so that the distortion introduced by this stage appeared undiminished in the output.

Both amplifiers used ordinary output transformers with the secondaries connected in unusual fashion. The speaker lines were connected to the 0- and 16ohm taps of the secondary and the 4-ohm tap was grounded (for a.e.), so that a balanced ontput was being drawn from a transformer intended for unbalanced operation. The output transformer was carefully specified, and those who were foolhardy enough to construct their amplifiers with other transformers usually paid the penalty of instability or oscillation. For some time, the reason why one transformer worked well while another did not remained a mystery, but it was thought that unbalanced capacitances between each end of the winding and ground might be responsible.

Fig. 1. Amplifier with over-all negative and internal positive feedback.

One hundred per cent negative feedback was obtained by connecting the ends of the secondary directly to the catbodes of the driver tubes. Internal positive feedback was brought from each driver plate to the grid of the other driver. Bias for the drivers was obtained by inserting a bypassed resistor between the center tap (that is, the 4-ohm tap) of the output transformer secondary and ground, so that the entire secondary was at a d.c. potential equal to the bias on the driver cathodes. If a speaker line became shorted to the chassis of the amplifier, the bias was disturbed and oscillation usually occurred. Nevertheless, speaker lines are usually not grounded, and this did not prove to be a very great shortcoming.

The inverter was not included within the negative feedback loop because of the desire to minimize the number of stages in the loop. A cathode-coupled inverter ("long-tailed pair") was used for inversion. This circuit was widely considered to be quite linear because of degeneration, so placing it outside the negative feedback loop was not expected to cause a significant increase in distortion.

Although the performance of the amplifier was quite good, distortion proved to be somewhat higher than had been anticipated. Since the only real source of distortion could be the inverter, a detailed study was made of the long-tailed pair with results that were, in some respects, surprising:

1. If the gain is defined to be the total

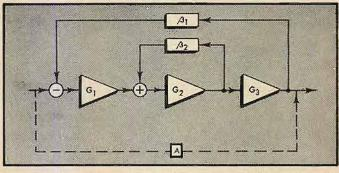


plate-to-plate output divided by the gridto-grid input, then the gain of the longtailed pair is the same as that of a single tube operated under comparable conditions.

2. Because of the large d.c. voltage at the eathodes of the tubes, the output signal is somewhat limited in magnitude before distortion becomes excessive.

3. The distortion curve for this stage has a shape typical of a circuit without degeneration, suggesting that there is no improvement in linearity because of degeneration.

It was now certain that the inverter was the principal source of distortion in the amplifier. To reduce this distortion, the inverter would have to be included in the negative feedback loop, but it was not known what effect positive feedback around one stage would have on distortion arising in earlier stages. This lack of knowledge, coupled with the desire to explain the instability experienced in the amplifier when small changes were made in certain components, indicated need for further work on amplifiers using combined positive and negative feedback.

These circuits have now been rather thoroughly investigated. This paper details the work that has been done, and describes the resulting improved amplifier.

Analysis of Negative-Positive Feedback Amplifiers

Figure 1 is a block diagram for a gen-

^{*} Product Planning Manager, Bendix Corporation, Cincinnati, Ohio.

¹Boegli, Charles, A 35-watt "Infinite-Feedback" Audio Amplifier, Radio and Television News, July 1954, p. 39. Boegli, Charles, A 13-watt All-Triode "Infinite-Feedback" Amplifier, Radio and Television News, November 1955, p. 68.

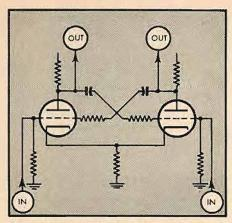


Fig. 2. Push-pull stage with positive feedback.

eral amplifier using over-all negative feedback and internal positive feedback. Each amplifier block can be assumed to consist of any number of stages, and in general the terms G and β , which designate gain and feedback factor, can be considered complex variables.

A straightforward analysis shows that the amplification of the circuit is

$$A = \frac{G_1 G_2 G_3}{1 - G_2 \beta_2 - G_1 G_2 G_3 \beta_1} \qquad (1)$$

In the present case, β_2 is positive feedback and β_1 is negative feedback; when values are substituted into Eq. (1), the appropriate sign must be used (+ for positive feedback and - for negative.)

In the customary analysis of amplifiers of this type, the positive feedback is considered to be adjusted so that $G_2\beta_2 = +1.0$, so that if the negative feedback is removed, the stage represented by G_2 just oscillates. If $G_2\beta_2 = +$ 1.0 is substituted into Eq. (1), the resulting expression is

$$A = -\frac{1}{\beta_1} \tag{2}$$

This is the result that would be obtained with an ordinary feedback amplifier if the gain were infinite.

The effect of positive feedback upon the distortion introduced by each stage can be found by assuming a disturbing voltage δ to be injected at the outputs of the various stages, and finding the voltage produced at the same point by an analysis similar to that used to obtain Eq. (1). The following results are obtained:

(1) For a disturbance δ introduced at the output of G_1 or G_3 , a voltage is produced at the same point amounting to

$$\frac{G_1G_2G_3\beta_1\delta}{1-G_2\beta_2-G_1G_2G_3\beta_1}$$

If $G_{z}\beta_{z}$ is adjusted so that it just equals +1.0, this expression simplifies to $-\delta$ showing that the distortion introduced anywhere except in the stage around which positive feedback is brought is completely canceled.

(2) For a disturbance δ introduced at the output of G_{e} , a voltage is produced at the same point of magnitude

$$\frac{(G_1G_2G_3\beta_1+G_2\beta_2)}{1-G_2\beta_2-G_1G_2G_3\beta_1}$$

If $G_2\beta_2$ is adjusted so that it just equals + 1.0, this expression becomes

$$\delta \frac{(G_1 G_2 G_3 \beta_1 + 1)}{G_1 G_2 G_3 \beta_1}$$

and when this is added to the injected disturbance δ , the sum is

$$-\delta \frac{1}{G_1 G_2 G_3 \beta_1}$$

which represents a reduction in distortion by a factor equal to the loop gain in the absence of positive feedback. The loop gain should be as high as possible even when positive feedback is used, because the distortion arising in the stage around which positive feedback is introduced is reduced in this manner.

One very interesting observation about Eq. (1) can be made immediately. Suppose the internal feedback network is actually arranged so that $G_2\beta_2 = +1.0$ at all frequencies from zero to infinity. Equation (1) then simplifies ideally into Eq. (2); that is, the over-all gain is completely independent of the individual G's (even though they might be complex quantities) and is simply the inverse of the negative-feedback characteristic. The β_1 can, however, be held constant over an exceedingly wide frequency range; certainly, if it should be desired, down to zero frequency and also up into the radio frequencies. It should then be possible to obtain a flat and level response from the entire amplifier even with internal stages and, in particular, an output transformer, of very poor characteristics. No problems of instability would enter except when β_i became zero which, as we have seen, can be at frequencies very much higher than those of interest in audio work. At such frequencies, of course, rather drastic steps could be taken to insure stability.

Unfortunately, the problem of making $G_2\beta_2 = \pm 1.0$ over a wide frequency range itself appears insoluble. No matter how great the precautions, G_2 will drop off at high frequencies because of interelectrode and stray capacities; actually, this drop sometimes occurs at frequencies considered to be of interest in audio work. At the low end, it is quite possible by means of conductive feedback to keep $G_2\beta_2 = \pm 1.0$ down to d.c. The results of the attempt are, however, rather peculiar.

Making $G_2\beta_2 = +1.0$ has the effect of causing the stage represented by G_2 to oscillate (in the absence of other factors), so this stage can be considered, for the moment, a wide-band untuned oscillator. Now, the effect of keeping $G_2\beta_2 = \pm 1.0$ down to d.c. is to extend the range of oscillation down to d.c.; that is, the stage becomes not only an a.c. but also a d.c. oscillator. A d.e. oscillator, by extension of the definition of an a.c. oscillator, is a device that will generate a d.c. voltage with no external input. Experiments have shown that this is precisely what happens with conductive positive feedback, and the d.c. voltage which then saturates the stage causes it to be ineffective in amplifying a.c. signals.

For example, a typical push-pull stage incorporating positive feedback is shown in *Fig.* 2. Its similarity to a multivibrator is at once evident. In fact, the only difference is that the positive feedback is controlled at the point where oscillation just begins, while in a multivibrator the positive feedback is very much greater than that. Now, if the positive feedback is extended down to d.c. by elimination of the blocking capacitors, the stage becomes in effect a flip-flop circuit quite incapable of passing an a.c. signal.

The inference, of course, is that in all practical cases, $G_2\beta_2$ must drop off at low and high frequencies, becoming less than +1.0. An investigation must therefore be made of the frequency response of G_2 with a.c. positive feedback, so that this response can be controlled to prevent instability in the final amplifier.

Stages with Positive Feedback

Consider an amplifier with positive feedback (Fig. 3) and let β be constant with frequency from zero to infinity while G drops off at 6 db per octave below some frequency $\omega_1 = 1/T_1$ and above another frequency $\omega_2 = 1/T_2$. Then β may be considered a real quantity while

$$G(s) = \frac{GT_{I}s}{(T_{I}s+1)(T_{2}s+1)}$$
(3)

The T's are time constants, and s is the Laplace transform argument. By ordinary feedback analysis, the closed-loop transfer function is

$$A = \frac{GT_{1}s}{(T_{1}s+1) (T_{2}s+1) - \beta G T_{1}s}$$
(4)

We now make the following substitutions: $T_2 = T$, $T_1 = aT$, and $G\beta = K$, which transform Eq. (4), after expansion of the denominator, into

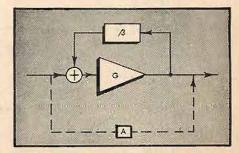


Fig. 3. Amplifier with positive feedback.

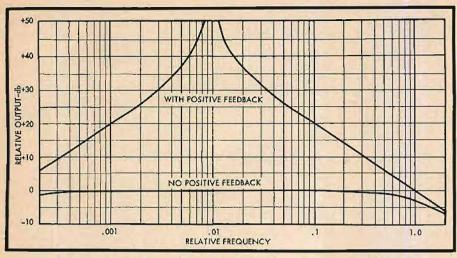


Fig. 4. Response of a single stage with and without positive feedback.

$$\frac{A}{G} = \frac{aTs}{a^2T^2s^2 + (1 + a - Ka) Ts + 1}$$

In the usual case where positive feedback is considered, K is about 1.0 and ais much larger than 1, so that as an approximation,

$$\frac{A}{G} = \frac{Ts}{T^2 s^2 + (1 - K) Ts + 1/a}$$
(5)

To find the shape of the response curve, ju is substituted for s, and the magnitude of the resulting expression is calculated. This turns out to be

$$\left|\frac{\underline{A}}{G}\right| = \frac{\mu}{\sqrt{\mu^4 + \mu^2 \left(B^2 - \frac{2}{a}\right) + \frac{1}{a^2}}} \quad (6)$$

in which B = (1-K). Since the expression for amplification, Eq. (6), contains only B^2 , it remains unchanged if -B is substituted for +B; that is, the response will be the same if K is 0.95 or 1.05. The fact that the phase shift in the two cases is different is of no consequence in the present study.

Now, when $\mu \neq 0$, the amplification, Eq. (6), approaches infinity as the denominator of the expression goes to zero. To find the value that *B* must have to make the amplification go to infinity at some frequency, we set the denominator equal to zero and obtain

$$\mu^{g} = -\frac{1}{2} \left(B^{g} - \frac{2}{a} \right) \pm \frac{B}{2} \sqrt{B^{g} - \frac{4}{a}}$$

which is real and positive only when B=0, or $\mu^{2}=1/a$.

In other words, when positive feedback is led around an amplifier and adjusted so that oscillation just begins, that oscillation occurs at a single frequency located at the geometric mean of those represented by the two time constants of the amplifier. Thus, what has ordinarily been assumed to be a wide-band untuned oscillator is in reality a tuned oscillator. Equation (2) was derived from Eq. (1) by substituting $G_{g}\beta_{g} = \pm 1.0$. It is now evident that this condition, and the conclusions drawn from it, can exist only at a single frequency in an a.c. amplifier, unless $\beta_2 = \beta_2(j\omega) = 1/G_2(j\omega)$ for more than one frequency.

The shape of the response curve for a typical amplifier with positive feedback adjusted so that K=1.0 is shown in Fig. 4. The response rises for $f < \sqrt{f_1 f_2}$ and falls for $f > \sqrt{f_1 f_2}$ at 6 db per octave except for a region at the geometric mean where the gain rises to infinity and the slope consequently increases.

It can be shown that if the amplifier transfer function has a different shape, e.g. so that the response at each end drops off 12 db per octave, the response with positive feedback remains unaffected except for regions near where the relative gain is 1.0. For this reason, it is not possible to alter the shape of the response significantly by changing the transfer function of the amplifier.

If another case is considered in which the amplifier is flat from zero to infinite frequency and the feedback factor drops off in the same manner as was assumed for the amplifier in the first example, the over-all response is unchanged except for regions above $1/T_2$ and below $1/T_1$. Once again, the important part of the curve remains unchanged.


These are valuable properties. By using them correctly, it is possible to design an amplifier with negative and positive feedback which shows greater stability and lower distortion than can possibly be attained with negative feedback alone. The logic behind the development of such an amplifier is presented in the next section.

General Amplifier Design

In a three-stage amplifier with negative feedback around the entire unit including the output transformer, oscillation is certain to occur at some frequency where the loop phase shift is 180 degrees if the loop gain at this frequency is equal to or greater than 1.0. The problem in the design of such an amplifier has always been to control the response at the extremes of frequency in such a manner that the loop gain is less than 1.0 when the phase shift is 180 degrees. This may be ac-complished in several ways. One is to introduce phase-correcting networks. Another is to stagger the time constants of the stages so that two of them are flat out to extreme frequencies and the third has a response that drops off gradually (6 db per octave) toward low and high frequencies. In this manner, the phase shift can be kept at 90 degrees until the loop gain is less than 1.0.

The first method suffers from the fact that the response of an audio amplifier is apt to depend upon the nature of the load, so a fixed phase-correction network may work satisfactorily for one load and fail to prevent oscillation for another. All loudspeakers are not identical. The second method, however, can be used to produce an amplifier completely stable with any previously assigned range of loads. Positive feedback is an ideal way to apply the second method to amplifier design.

The steps in the practical design of a completely stable audio amplifier with



AUDIO • APRIL, 1961

over-all negative and internal positive feedback are:

1. An amplifier with at least three stages (input, driver, and output) is constructed. The over-all negative feedback loop is closed, and the loop gain is adjusted (by controlling the gain of one of the stages) until the amplifier shows no trace of instability when the worst desired load is connected to the output. This load will generally consist of a resistor of the correct size shunted with a capacitor as large as is likely to be encountered in the use of the amplifier.

In stabilizing this amplifier, a small amount of network phase-correction may be used, but the amplifier should not oscillate even in its absence. Stability may be considered adequate when the high-frequency peak is no higher than 2 db.

2. The positive-feedback loop is now closed, and the time constants of the feedback network are controlled so that the high-frequency peak remains no higher than 2 db. (Remarks relative to high-frequency peaks also apply to lowfrequency peaks). Under these conditions, the amplifier is necessarily no less stable than it was with the negative feedback alone.

When the loop gain is adjusted to

prevent instability in Step 1, it will generally be found that the final loop gain is quite small. In fact, if the maximum treble drop of the open-loop amplifier is 18 db per octave, it may be shown that the loop gain can generally not exceed 1.8 before the high-frequeucy peak exceeds 2 db. A completely-stable feedback amplifier with more than two stages must often have a quite-low loop gain. This places no restriction upon the gain of the amplifier, for if G is the gain of the open-loop amplifier and β is the feedback factor, then the loop gain is $G\beta$ while the gain is

$$A = \frac{G}{1 - G\beta}$$

If $G\beta$ is fixed, therefore, any value of A may still be obtained by adjusting G. For example, if the loop gain is set at 1.8, the over-all gain will be 0.36G. If the over-all gain is to be 25, G must be set at around 70. With such a completely stable negative-feedback amplifier, the distortion introduced in the various stages will obviously be reduced only a small amount (in the example, by a factor of 2.8). By the converse of this reasoning, the conclusion is reached that negative-feedback amplifiers having high loop gains and in which distortion is brought to a low value tend to be unstable.

That the introduction of positive feedback need now cause no additional instability is evident from the typical response curve of Fig. 4. A 6 db per octave slope in response corresponds to a phase shift of 90 degrees, which is insufficient to cause oscillation. To control the positive feedback so as to prevent the entire amplifier from being unstable therefore simply means that the relative gain of the positive-feedback loop must be 1.0 at the point where the response of the negative-feedback amplifier is just beginning to rise beeause of phase shift.

The work that has so far been presented indicates that the reason for the instability difficulty with earlier amplifier circuits lay in the failure to control the high-frequency cutoff point for the positive-feedback network. This difficulty might have been remedied by various expedients, but the problem of inverter distortion would still have remained.

Practical Amplifier Design

There are many possible designs for amplifiers incorporating both negative and positive feedback. Before proceeding with a circuit, the designer must lay down ground rules which, according to his own experience and study, lead to what he believes is good performance.

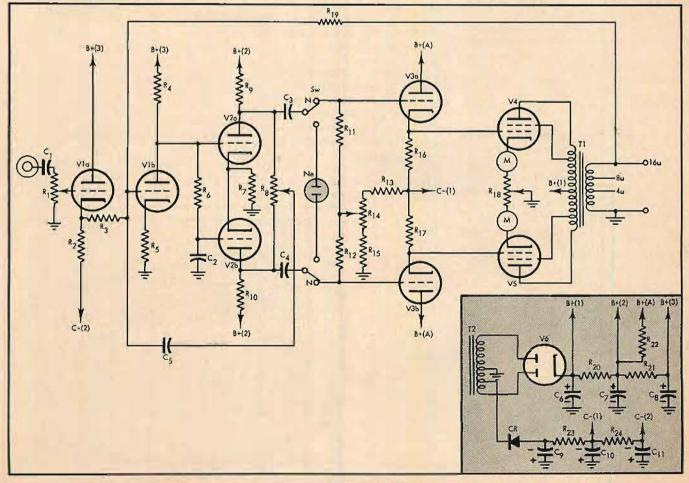



Fig. 6. 50-watt power amplifier.

v.americantadiobistory.co



For the amplifier to be described, the ground rules were:

- 1. The output stage should be push pull.
- 2. The output tubes should be driven by cathode followers.
- 3. The output transformer secondary should be operated single ended.
- 4. Feedback should be achieved entirely by means of a resistive network.
- 5. Performance of the amplifier should not be affected by reasonable variations in load or in signal-source impedance.

With the exception of Rule 4, reasons for most of these rules are obvious enough. The reason for Rule 4 is that feedback amplifiers are quite sensitive to distortion introduced in the feedback connection. Where feedback is returned from the output transformer to the eathode of the input tube, nonlinearity in the grid-cathode voltage appears as distortion in the amplifier output. It was for this reason that the present amplifier combines the feedback with the input signal in a resistive network.

Using these criteria, the writer constructed the amplifier shown in Fig. 5 according to the circuit diagram of Fig. 6. The output stage consists of push-pull fixed-bias 6CA7's in a distributed-load eircuit with a Triad HSM-189 25-watt output transformer. The grids of the 6CA7's are directly coupled to the cathodes of the 12AT7, and the fixed bias is applied to the 12AT7 grids. This connection eliminates the large coupling capacitors that would otherwise be required for the 6CA7's because of the low permissible grid resistances. It also reduces the loading on the phase inverter, permitting it to operate with minimum distortion.

The inverter, a long-tailed pair, is directly coupled to the preceding amplifier. Anode-follower feedback is brought to the grid of the amplifier from two sources: negative feedback from the ontput-transformer secondary through a 1-megohm precision resistor, and positive feedback through a .047-mfd capacitor from a 5-megohm control shunted across the phase-inverter plates. A precision 40,000-ohm resistor in series with the input grid of the amplifier completes the feedback network.

Fig. 7. Response of

amplifier.

The effects of signal-source impedance variations on the feedback are eliminated by a cathode-follower input stage, which is outside both feedback loops. The cathode resistor is returned to a well-filtered negative voltage rather than to ground, which allows use of a large cathode resistor and minimizes the distortion of this stage.

The positive feedback is initially set by breaking the negative-feedback loop and adjusting the 5-megohm control until the amplifier-phase inverter combination begins to oscillate. A pushbutton switch connects a neon bulb from one plate of the inverter to the other, and simultaneously disconnects the output tubes to prevent damage to them and the loudspeaker during adjustment of the positive feedback.

The experimental circuit uses a 50ohm control in the output-tube cathode circuits for cathode-current balancing. Balancing is facilitated by two 100-ma meters permanently inserted into the circuit. The fixed-bias control permits the 6CA7 cathode currents to be varied between about 20 to 60 milliamperes each.

With the exception of the positive feedback, no particular pains are taken to achieve high gain in any of the amplifier stages. On the contrary; the absence of a bypass capacitor across the single-ended amplifier cathode resistor insures a low gain.

The power supply is conventional, utilizing a 5V4 rectifier with minimum R-C filtering. The negative fixed-bias voltage is obtained from the 70-volt tap on the power transformer by a silicon rectifier and an R-C filter. It has been found necessary to filter the C- to minimize the hum in the amplifier output.

Amplifier Adjustment and Performance

When the positive-feedback control was centered (resulting in zero positive feedback) and the negative-feedback loop was closed, measurement of the response at low and high levels showed no evidence of a high-frequency peak. The push-button switch disconnecting the output stages and inserting the neon lamp into the circuit was depressed, and the positive-feedback control adjusted until the neon lamp indicated that the stages around which positive feedback was connected were oscillating. The push button was released, the output tubes balanced at 50 ma each, and the amplifier was placed in service for a month to insure that all stages were properly aged and stabilized. After this period. the amplifier was subjected to a series of tests to determine its quality.

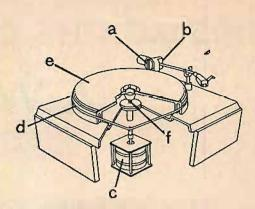
Tube interchangeability

The first three stages of the amplifier are directly coupled. One might well be anxious about the effects of tube replacement upon the performance of these stages. The first 12AT7, which comprises the cathode follower and first amplifier, is in the most sensitive position. A series of seven randomly selected 12AT7's was tried in this posi-

Fig. 8. Rms sum intermodulation distortion of amplifier (60 and 3000 cps, 4:1).

⁽Continued on page 74)

this is the empire empire troubador



the playback unit that enables you to enjoy all the quality of today's records

With the tremendous advances achieved in record quality, and in amplifier and speaker components, the playback unit assumes a role of unprecedented importance. It is the vital link between the record's promise of performance and its ultimate realization. For, if all the quality in the modern record were extracted from its grooves, and delivered—unaltered —to the amplifier, the result would be almost indistinguishable from the original live performance.

No one playback component can fulfill this requirement. It takes all three. And that is why you can depend upon the Troubador — combining the finest cartridge, arm and turntable—to deliver all the quality in your records to the rest of your music system.

empire 108 mono-stereo cartridge

Low mass and high compliance. Stylus tracks with force as low as 1 gram. Flat from 10 to 20,000 cycles on both channels, balance to $\pm \frac{1}{4}$ db. Full channel separation over entire spectrum. \$34.50

empire 98 playback arm

Dynamic balance, low inertia and high compliance make the 98 the most stable yet freely responsive arm available. Tracks 108 cartridge at 1 gram. \$37.50

ARM NOTES: (a) Calibrated knob—accurate to ± 0.1 gram—adjusts torque of clock spring for desired stylus force without disturbing arm balance—does not shift center-of-mass. (b) Vertical and lateral pivot bearings suspended in ball races.

empire 208 3-speed turntable

Only two moving parts — motor and turntable coupled by seamless belt for lowest rumble content. Vertical and horizontal rumble amplitude, less than 1 millionth of an inch. No wow or flutter. \$92.50

TURNTABLE NOTES: (c) Hysteresis motor has dynamically balanced rotor and stepped, 3-speed pulley. (d) Neoprene-impregnated seamless belt is ground to uniform thickness \pm .0005". (e) Turntable platter individually adjusted to dynamic balance. Weighs 6 lbs., and has dual rim for optimum flywheel effectiveness. (f) Lapped mainshaft rotates in micro-honed bearing-well. Tolerance is less than .0001".

See and hear the Troubador at your high fidelity dealer today and discover the wonderful difference it will make in the performance of your music system. Price is \$180, including cartridge, arm, turntable and walnut base. Price, less cartridge, is \$145.50. For descriptive literature, write to:



THIS MONTH'S COVER . . . A Wall of Sound

H. E. McALLISTER*

Putting the loudspeakers entirely out of sight greatly enhances the illusion of a "curtain of sound," and is neither difficult nor costly. A cure for the decorator's nightmare.

OUDSPEAKERS, it must be admitted, are essential to the reproduction of sound, but it must also be admitted that they have two grave faults (aside from intermodulation distortion, Doppler effect, and other engineering headaches). In the first place, even the prettiest of them usually do not blend too well into the average room arrangement, and they have a nasty way of sounding best where they look worst or of getting into locations where a big chair must be placed in front of them. And in the second place no matter how well the "hole in the middle" is filled, there is an irresistible urge to look at the speakers while listening to music and to associate the origin of the sound with them, robbing the music of some of its spatiality and depth. We are, of course, talking about stereo sound.

A "sound wall," in locations where its construction is feasible, solves both of these problems neatly. The source of the music cannot be pinpointed, and decorating problems are eliminated. In addition, you can astonish your friends (at least once) by producing music from nowhere—full, rich, and convincing.

The installation illustrated on the cover should fit a large number of situations in principle, and is capable of considerable alteration to fit circumstances. The author's requirements were for a room divider or partial partition, 8 feet high, to separate space in a room with a 16-foot ceiling. Since the width required was 12 feet, three 4×8 plywood panels were used for each side—or front and back, if you wish. A simple framework of 2×4 lumber was built, with 18 in. between front and back walls to allow room for bass reflex speaker cabinets. *Figure* 1 shows the general plan.

As shown on the cover, the "living room" side was finished with a center panel of natural grain wood. After holes had been cut for the speakers, the two side panels were covered with cloth, which was simply stretched in place and fastened in back with a staple gun. It was thought that by leaving the material

* P. O. Box 330, Santa Barbara, Calif.

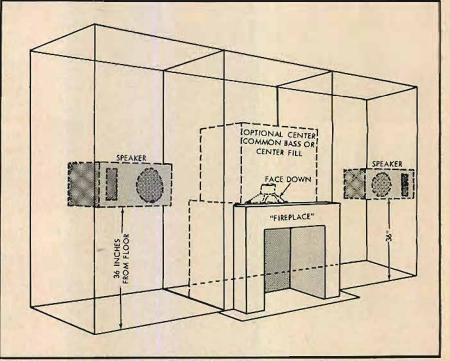


Fig. 1. Sketch of general plan of the loudspeaker housing which serves as a "sound wall."

free to move—that is, not actually cemented to the panels—there would be less muffling of sound. The grille cloth was removed from the speaker cabinets before mounting, thus eliminating an extra sound sieve.

The Grille Cloth

Forty-eight inch widths of drapery material are available in countless varieties of texture, pattern, and color, and in an open weave which will not hamper sound passage. Many of these will stretch sufficiently that they can be carried around the edges of a 4-ft. panel and stapled out of sight. Material can even be obtained to match or complement wallpaper used on other walls of the room. Also available are upholstery materials in 54-in. widths, some of which are open enough in weave to be useable. That used by the author was of the latter type-au open basket-weave material with a linen-like texture which matched

the color of the walls. No degradation of sound has been noted.

The fireplace shown is a working gas log set in a sheet copper container, enclosed in turn in an asbestos-lined wooden frame. While this is both good looking and useful, it could present venting problems in some locations. With steam, hot water, or electric heat, the fireplace could also serve as the location for a center common-bass speaker pointed toward the floor at the top of the cavity, with andirons and logs still set in place for appearance, if desired. This would permit the use of less expensive wing speakers, though the author (and his friends) like the effect of two well-separated full-range speakers. Again, a small center-fill speaker could be placed in this position instead, if it seems necessary.

Philippine mahogany plywood was used for the center panel. This is a

(Continued on page 73)

two NEW speakers from

-#+#S(() /'_ - # - # - ++ # - # # MODEL S-2

MODEL S-2 ONE OF TWO NEW SPEAKER SYSTEMS

turn page for exciting details



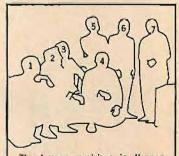
Distinguished panel of musicians from Boston's famous symphony orchestra evaluate speaker performance in home of Hermon Hosmer Scott, Lincoln, Mass.

Famous musicians and engineers first to hear remarkable new H.H. Scott speakers!


To assure perfection in his new speaker systems, Hermon Scott subjected them to home listening and technical tests.

For the listening test he invited the most critical audience available... highly skilled professional musicians from Boston's famous symphony orchestra... to hear their own performances reproduced over the new H. H. Scott speakers. Here are their enthusiastic reactions:

"The closest I have heard to the true sound of the violin. I was not even aware I was listening to a recording." Leonard Moss, Violinist. "The trumpet sound was uniform and consistent in every range, from the lowest to the highest note... a feat virtually unheard of in any other speaker." Roger Voisin, First Trumpet; Recording Artist, Kapp Records. "I have never heard any reproduction of organ which sounded so faithful to the original. I felt I was sitting in the center of Symphony Hall." Berj Zamkochian, Organist. "Every other speaker I ever heard sounded nasal and artificial. This was the first one that did not." Bernard Zighera, First Harpist and Pianist. "I was in the control room when this recording was made. Played through these new speakers, the reproduction was closer to the original performance than I've ever heard before." James Stagliano, First Horn; Recording Artist, Boston and Kapp Records. "The percussion came through with amazing clarity. The cymbals, the snare drum, the tympani and the bass drum all were equally true to the way they sound when I play." Everett Firth, First Tympanist.



The famous musicians in Hermon Scott's living room are: 1. Leonard Moss (Violin), 2. James Stagliano (Horn), 3. Berj Zamkochian (Urgan), 4. Everett Firth (Tympani), 5. Bernard Zighera (Piano), 6. Hermon Scott, 7. Roger Voisin (Trumpet).



Scientisis which while Peter Globa, Speaker Development Engineer, makes exacting measurements on the new II, II, Scott speaker in anechoic chamber

To show that the new H. H. Scott speaker systems are excellent technically as well as musically, Hermon H. Scott invited this distinguished panel of scientists to preview the performance of the new models.

As with its tuners and amplifiers, H. H. Scott uses new techniques in both construction and testing that represent a significant advance in the state of the art. New construction methods assure excellence in performance... New testing techniques and quality controls substantially reduce variations in quality from speaker to speaker, common until now.

Every H. H. Scott speaker is individually tested to assure rigid adherence to specifications. Each speaker carries a 2 year guarantee. Hear the new S-2 and S-3 at your dealer soon. We are sure you will agree that these speakers are the finest musical reproducing systems ever made.

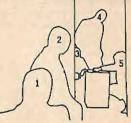


H. H. SCOTT MODEL S-2 WIDE RANGE SPEAKER SYSTEM: This four-driver, acoustic compliance system consists of a low resonance, high excursion woofer, two dual-cone midrange units, and a special wide dispersion spherical tweeter mounted in a matched cabinet, Mid-range units acoustically isolated to eliminate undesirable coupling and intermodulation. Actual impedance 16 ohms. Dimensions: 23¾" H x14½" W x12½"D. Available in mahogany (\$199.95), oil linish walnut (\$199.95), fruitwood (199.95).



H. H. SCOTT MODEL S-3 WIDE RANGE SPEAKER SYSTEM: A three-way acoustic compliance system of true book shelf size. Consists of a specially designed low resonance woofer, a mid-range unit and a wide-dispersion supertweeter, mounted in a matched enclosure. Actual impedance 16 ohms. Dimensions: 23/4" H x 1134" W x 934" D. Available in mahogany (\$129.95), oil finish walnut (\$129.95) and unfinished (114.95).°

(*Slightly higher west of Rockies)



This distinguished panel consists of; 1. Richard L. Kaye, Technical Director, WCRB, Boston; 2. Steven J. Stadler, Grason-Stadler Co., manufacturers of instruments for psychology and acoustics; 3. Peter Globa, Speaker Development Engineer, H. H. Scott; 4. Prof. Samuel J. Mason, Professor of Electrical Engineering, M.I.T.; 5. Dr. Jordan Baruch, Vice Pres. Research and Development, Bolt, Beranek and Newman Inc., world famous research, consulting and development organization in acoustics and related fields.

H.H.SCOTT

H. H. Scott Inc.	
111 Powdermill Road, Dep	ot. 035 04
Maynard, Mass.	
Please send me complete	information on
your new speakers and y	
Scott Guide to Custom St	erco.
Name	
Address	
City State	

Export: Telesco International Corp., 171 Madison Avenue, N.Y.C.

Artificial Reverberation

FRED L. MERGNER*

Many recordings are made in concert halls or studios with less than ideal acoustics. It is possible, through skillful application of artificial reverberation during playback, to achieve sound approximating the acoustics of a good concert hall. Here's how it works—

FOR SOME YEARS, radio stations and manufacturers of records and tapes have successfully demonstrated how the acoustical impression of music or the spoken word can be enhanced by the addition of artificial reverberation. Skillful application of this modern technique allows the engineer in the studio to improve considerably the quality of the final sound one hears. This is especially true when a recording session is held in a room that is acoustically unsuitable for that particular musical selection. There are a number of concert halls that are recognized as ideal for the performance of major symphonic works. Unfortunately, however, these famous auditoriums, such as the Musikverein Saal in Vienna, Symphony Hall in Boston, or the Concertgebouw in Amsterdam, to name only a few, are not readily available for recording sessions. For that reason, most recordings have to be made in studios which are acoustically inferior to these ideal halls.

Measurements have shown that an average of 25 to 50 milliseconds of delay time exists in good concert halls during a live concert. Thus, by artificially delaying the signal in this range, even ordinary rooms or studios can simulate $* Director of Engineering, Fisher Radio Corp. L.I.C., N. Y.

Fig. 1. Relation between sound level and decay time for a constant noise level.

the acoustic conditions of a good concert hall and thus greatly enhance the listener's enjoyment. This is especially true of recordings of smaller ensembles, vocal groups, and the spoken word.

Several methods have been developed to generate artificial reverberation. One of the oldest is the radiation of the original sound from loudspeakers in rooms with "live" characteristics. The reverberated sound from these loudspeakers is then picked up by microphones and added to the original signal. This method is no longer used because it is cumbersome and does not readily allow for variation of delay time. An improved technique is to guide tape recordings past several playback heads spaced at predetermined and variable distances


Fig. 2. The Fisher

Dynamic Space-

xpander, Model

K-10.

B0 60 90-1970 1 1 12 DECAY TIME (r)



from the first playback head. The mechanical distance between the heads governs the delay time. For example, with a speed of $7\frac{1}{2}$ ips and a spacing of half an inch between the heads, the time delay is 1/15th of a second, or approximately 66 milliseconds.

Another way is to create vibrations in a large metal plate, corresponding to the electrical content of the music. These vibrations are picked up by a microphone and added in variable degree to the original music.

All such installations are costly and require considerable maintenance and technical knowledge. For that reason their use is limited. The recent introduction of low cost, simply constructed, and highly effective reverberation devices is especially fortunate because of the wide variations in home listening room acoustics. Reverberation equipment is particularly useful in such environments. For example, it is well known that reproduction of music at low volumes often sounds unsatisfactory even if the sound is equalized according to the Fletcher-Munson curves. The reason for this is readily apparent, especially if one realizes that the amount of reverberation received by the ear depends on the volume level as well as the prevailing noise level. The explanation of this phenomenon follows:

Decay time is defined as the time it takes for the sound pressure to decrease exponentially from its original value to one millionth part of it. The reverberation of a particular piece of music, reproduced with an average level of 80 db, has a decay time which is pleasing




Fig. 4. Close-up of transducer showing how the coil springs are connected to the ferrite rotors.

to most ears. Reducing the volume level to 60 db will at the same time reduce the decay time of the reverberated sound portions, because it will take less time for the volume level of the reverberation to drop below the threshold level of the ear. Consequently, the music will sound more "dry" and less lively. Because of this effect, artificially reverberated sound must be added to the original music in order to recreate the same pleasing listening conditions that prevailed earlier with the higher music level of 80 db. (See Fig. 1.)

Many attempts have been made, therefore, to design equipment which would easily fit into the average home listening room and at the same time fall within the budget of most listeners.

One of the earliest such devices created artificial reverberation by means of acoustical delay lines. As mentioned earlier, "live" rooms were used to simulate acoustical conditions prevailing in concert halls. The "live" room in one instance was replaced by plastic tubes approximately 32 feet in length and 5%inch in diameter. The signal was fed to a small transducer connected to one end of the tube and picked up at the other end by a microphone after a delay of 50 milliseconds. This idea was perfected and demonstrated by Blaupunkt of Germany in cabinet models where the tubes were wound in an oval shape and mounted on the rear of the cabinet. Of course, it is quite difficult to install 32 feet of plastic tubing in an unobtrusive way. Therefore, this method is still far from being the best one possible for production of reverberation in the home.

Fisher Radio Corporation, in its solution to this problem, recently introduced a device which allows the easy addition of reverberation to practically all stereophonic and monophonic installations. This unit is called the Dynamic Spaceexpander. (See Fig. 2.) This reverberation device makes use of two metal coils to delay the sound in the following manner:

The coils are connected on both ends to small ferrite rotors, which rotate inside the field of an electromechanical transducer, similar in design to a dynamic pickup. (See *Figures* 3 and 4.) A

portion of the sound signal or, in the case of stereophonic system, the combined sum signal from both channels, is amplified and fed to the transducer. For stereo reproduction, it is entirely satisfactory to combine equal portions from both channels, to delay this A + B sum signal, and add it, after delay, to the original sound in amounts which can be controlled by the listener. This reflects the acoustical conditions prevailing in concert halls, where reverberation is practically nondirectional. The delayed sound finally reaching the listener's ear after several reflections is a composite signal from all sections of the orchestra.

The current through the transducer causes the ferrite rotors at the beginning of the delay line to rotate. This torsional movement is proportional to the current through the exciting transducer and is transmitted down the length of both coils, reaching their ends after a certain time. The magnetic rotors at the far end induce a current in the pickup transducer coil, which, because of their rotation, is proportional to the feeding current. This basically means that the signal available on the pickup transducer is an image of the feeding signal delayed in time and, because of the inherent losses in the delay line, much lower in amplitude.

The delay time, to which the signal is subjected, depends not only on the length and the diameter of the coils, but to a large degree on the mechanical properties of the wire (elasticity).

A time delay of the signal by itself is not sufficient to simulate the effects of natural reverberation. In the concert hall the reverberated sound consists of a multitude of reverberated signals, which reach the listener's ear with different delay times and amplitudes depending on the length of their path. Therefore it is also absolutely essential to simulate this acoustical property of the concert hall.

For this purpose the delay line contains two different coils which create delay times of 29 and 37 milliseconds respectively. In order to gain a series of reflections having an amplitude decreasing with time, a mismatch is utilized so





Fig. 3 (left). Transducer and coilspring delay lines. Opposite end has a second transducer of similar construction.

Fig. 5 (right). Close-up view of mechanical linkage joining the two sections of each delay line. Note the different number of turns in left and right coils.



that a part of the mechanical energy arriving at the end of the coils, is reflected back into the coils. This reflected energy travels through the coils back to the feeding transducer and after additional reflection reaches the output end again. This process is repeated several times. The final result of the repeated and overlapping reflections in both coils is a multitude of signals, of different amplitudes and delay times. In this way the natural process of reverberation occurring in the concert hall is simulated with remarkable exactness.

Examination of both coils will reveal that each consists of two sections, wound in opposite directions and linked mechanically at the center. (See Fig. 5.) This is done to prevent undesired vibraboth channels is also present at the same grids of V_3 . At the channel A output jack (J_7) , a combined signal is available containing the non-reverberated signal A plus the reverberated sum signal A + B. The same is true for channel B output jack (J_8) , but here the non-reverberated portion is derived from channel B.

A closer look at the circuit will reveal some interesting design features. The time-constants for the coupling networks (C₁, R₃, C₃, and R₇) surrounding tube V₁ were chosen to provide a rolloff for frequencies below 250 cps. This takes into consideration the fact that there is practically no reverberation in the concert hall for frequencies below 250 cps. Transformer T₂ provides a perfect match

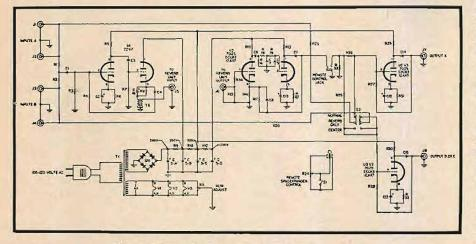


Fig. 6. Schematic diagram of electronic section.

tions which might reach the coils from disturbing their movements. Sound waves from loudspeakers or other external vibrations could easily create this condition. The two opposite windings for each coil compensate for any effects on the transducers from external and undesired sound sources.

The circuit of the electronic section is shown in *Fig.* 6.

Signals from the left and right stereo channels are combined at the grid of a 7247 tube (V_1) , connected as an anode follower. After amplification the combined signal is fed to a cathode follower, which utilizes the second section of the same tube, operating into the primary of a matching transformer (T2). Its secondary is connected to the feeding transducer at the beginning of the mechanical delay line. The transducer at the opposite end picks up the delayed and strongly attenuated signal and feeds it into the grid of V2, a dual-triode voltage amplifier. Connected to the plate of the second triode is a potentiometer (R24), which varies the amount of the reverberated signal fed to the grids of both sections of the output tube (V_3) . The nonreverberated portion of the signal from

between tube V1 and the input impedance of the delay line. Matching permits tube V₁ to drive the highest allowable current through the feeding transducer, which in turn supplies a fairly high reverberated signal to V2. This is important in order to achieve a good signal-to-noise ratio at the grid of V2, because the delay line causes a large amount of attenuation in the signal. The upper-frequency response of the delayed signal is restricted to approximately 6000 cps, following the natural properties of the concert hall, where the surfaces of the walls, drapes, and the clothes of the audience sharply attenuate the higher frequencies of the reflected sound waves. The 12-db-per-octave low-pass filter in the circuit consists of an R-C network between both sections of V2, plus feedback around the tube.

Switch S_2 permits the use of the unit in three different applications. In the Normal position the circuit works according to the arrangement, described previously, which means a combined signal is available at the output jacks. This kind of operation will be used mainly for monophonic or stereophonic installations with respectively one or two speaker systems. The amount of reverberation from zero (Min) to 70 per cent of the combined signal (Max) is adjustable. In the position marked Reverb Only, a pure reverberated signal which may be varied in amplitude, is supplied at both output jacks.

In systems including a "center channel" output, an effective method of adding reverberation is to add the reverberation unit to the center channel (with a center channel amplifier and speaker), and place the Mode Selector in the Reverb Only position. Then, by adjusting the volume of the totally reverberated center channel, one can determine the optimum reverberation level. An alternate method of using reverberation with a three-channel system is to place the Mode Selector in the Normal position. This adds a variable amount of reverberation to the "center channel" signal and has the advantage of providing a normal, unreverberated "center channel" when the control is placed in the Min position.

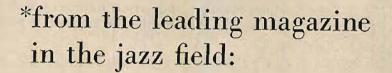
In order to convert a stereo system to three-channel operation, even though the control unit does not have a "center channel" output, a composite signal is provided in the matrixing circuits of the unit, and a variable amount of reverberation may be added to this "center channel" signal.

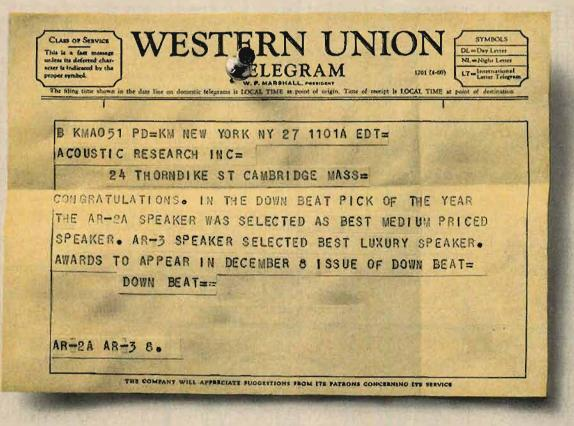
Only a single knob is required to operate the unit. In addition to the normal rotation, the control knob may also be used to remove reverberation from the circuit by pulling it outward. In this way the setting of the knob can be left permanently in the position which gives the amount of reverberation most pleasing to the listener's ear.

The circuit permits easy connection to monophonic or stereophonic installations. The unusually high permissible input voltage of five volts, the low output impedance of 2000 ohms, and unity gain make insertion into the circuit of any control amplifier completely noncritical.

One important additional application for a reverberation unit is in connection with tape recording. Very rarely will the recording hobbyist have access to a studio, nor will he likely encounter good acoustical conditions in his home. Under these conditions, a reverberation unit will enable him to make really "live" recordings, surpassing in quality the recordings he can make without it.

Thus the Fisher Spacexpander may be used for a great variety of applications and with practically every type of sound reproducing and recording equipment. It represents a really practical method of providing a new and important dimension to home listening enjoyment, and marks another advance toward the ultimate goal of completely lifelike reproduced sound.





We will be glad to send you a reprint of down beat's" "Picks of the Year" for 1960, listing the magazine's choice of components for three hi-fi systems (economy, medium-priced, and luxury).

The AR speakers referred to above may be heard at AR Music Rooms, on the west balcony of Grand Central Terminal in New York City, and at 52 Brattle Street in Cambridge, Massachusetts.

ACOUSTIC RESEARCH, INC., 24 Thorndike Street, Cambridge 41, Massachusetts

www.americaniadiohistory.com

122

Recording Perspective

WILLIAM G. DILLEY*

For the recordist who is puzzled as to what is the best possible recording, this article outlines a systematic approach which will enable him to achieve a personal standard.

HE ACCEPTANCE of high fidelity in the home, and the resulting improvement in the standards of reproduction have brought certain changes in the audio industry. Most obvious, of course, is the improved quality of available home equipment, and the trend toward component buying. This tremendous increase in home capability has been reflected by a marked improvement in the quality of source material such as records, tape, radio, and even TV. Much more obscure to the majority than those mentioned, however, is the change in recording practices as a direct result of better audio reproduction capabilities. These changes have not only influenced the quality of the recording (specifications), but also the musical compositions, arrangements, instruments selected to perform-and the treatment given each. The organ, for example, has experienced a comeback in popularity solely as a result of its magnificence in the low frequency ranges. Other completely new instruments and exotic * 577 East Avery St., San Bernardino, sounds, have appeared only because of their high-frequency characteristics. In fact, some recordings have experienced great success (in sales) as the best "to show off your equipment". These changes in recording technique, or at least approach, are of considerable interest to the would-be recordist, which make the underlying concepts worthy of discussion.

Prior to embarking upon any recording task, it is assumed the individual will attempt to obtain a perfect recording —or, at least, the best possible recording commensurate with the equipment and knowledge available. Now comes the question, "Just what is a perfect recording?" In practical terms this might be, "What is the best possible recording?"

In order to measure anything, one must have a standard, or a comparison. We can, of course, establish given technical standards for the recording equipment (distortion, signal-to-noise ratio, etc.), but this in no way assures standardization for tape recording. Different sounding recordings can be made em-

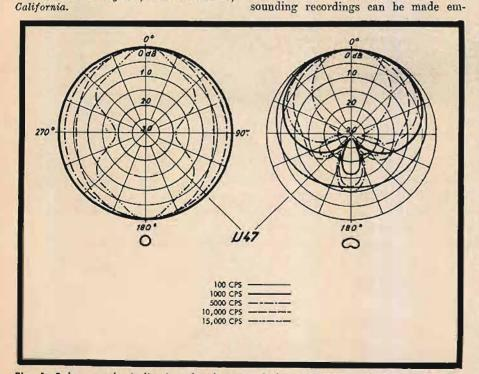


Fig. 1. Polar graphs indicating the directional characteristics, with frequency, of a high-quality microphone.

ploying one set of equipment and varying only the placement of the microphones. The results (in perspective) would be quite similar to listening to a live performance from a variety of locations, ranging from the center of the orchestra to the top left balcony. Certainly, the audible information received would differ at all locations. Further, in any direction as to the recorded perspective of a tape, the actual listening process must be included because of the additional effects and colorations introduced.

The EDITOR'S REVIEW entitled "Recording Perspective" (AUDIO, Dec. 1959), adequately defines the problem and this editorial is recommended reading for those who plan to engage in recording. It discusses mainly, however, the effects of room acoustics in the playback environment. The establishment of a recording perspective still remains to be determined.

Accurate audio reproduction has sometimes been simply defined as: faithful reproduction of the original with respect to frequency response, distortion, etc. But a definition of this kind is meaningless in the recording process unless it specifies both direction and distance from a specifically located source in a *specific* recording site—in terms of an ultimate listening impression.

It becomes obvious, that in the absence of any standard, the answer to the question, "What is a perfect recording?", is a subjective one. If no given standard exists, then what is to determine our approach in planning the recording perspective?

We must acknowledge, that, for normal listening, the playback acoustics cannot be separated from the recorded acoustics. For purposes of evaluation, and to provide a "standard" for the recorded perspective, however, it would be advantageous to divorce the playback acoustics and compare tapes on the basis of *recorded* perspective. Thus, tapes with the same *recorded* perspective would sound essentially the same when played back in a given environment—or expressed differently, your tapes will always sound right for your living room

AN AMPEX FOR EVERY PROFESSIONAL NEED

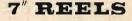
In sound quality... in features... in lasting economy... these four Ampex professional recorders maintain the highest performance standards for broadcasters, recording studios, educators and other critical users. For 7" reel requirements - the PR-10 series - newest in studio quality compact recorders, priced from \$845. For 101/2" reels-the 351/354 series -proven by more than 10,000 units in use throughout the world. Other 101/2" Recorders include the 300 series multi-channel Mastering series with up to 8 tracks. Your Ampex dealer will aid you in selecting the Ampex which best fits your needs. And ask him about the new Ampex Finance and Lease Plans.


THE PR-10-1 MONOPHONIC,

Full or half-track. Single-channel electronics include built-in mixer to mix line and mike or two mikes (with plug-in pre-omp). Portable, or fits 14" of rack space. 3³/₄ and 71/2; ar 71/2 and 15 ips speeds. Exclusive self-threading option. Alignment controls in front panel. New frictionless tope handling. All-electric push-button controls permit remote control operation. Write for Bulletin 212.


THE AMPEX 351 MONOPHONIC

Available in full or half-track models. Input switchable to mike, balanced or unbalanced line. Takes reels from 3'' to $10\frac{1}{2}''$. Speeds: $3\frac{3}{4}$ and $7\frac{1}{2}$ or $7\frac{1}{2}$ and 15 ips. Available as console, two-case portable or mounts in 22³/₄" of rack space. All-electric pushbutton controls permit remote control operation. Large 4" VU meter reads input or recorded level plus bias and erase current. For more information, write for Bulletin 203.





101/2" REELS



THE PR-10-2, STEREO/MONO Two-channel electronics fit some

rack space as PR-10-1. Portable for remote pickups as well as instudio use. Split erase permits stereo recording, half-trock mono recording, cue track, and sound-on-sound. Two line inputs convertible (with pre-amps) to two mikes - one per channel. Additional mike and line inputs possible with MX-10 mixer. Write for Bulletin 212.

THE AMPEX 354, STEREO/MONO

Twa-channel electronics. Compact and portable version as well os console. Requires only same rack space as 351. Some heavy duty tape transport as 351. Two line inputs, convertible to two mikes (one per channel) with preamps. More mike and line inputs with MX-35 mixer. Convenient balancing of stereo-channels with side-by-side VU meters. Split erase for stereo recording, holftrack mono, cue track, sound-onsound. Alignment controls in front ponel. Bulletin 208.

ACCESSORIES AND ASSOCIATED EQUIPMENT



MONITOR SYSTEM watt speaker-amplifier unit. tion, two channels, matches curves as required. Portable, rack or wall PR-10 or 351/354. mounting. Bulletin 214.



STEREO/MONO MIXER PLUG-IN EQUALIZERS SA-10, Console quality, 40 MX-10 or MX-35, Four posi- provide NAB AME or CCIR match various inputs. Bol-

PLUG-IN INPUTS anced bridging or mikes.



Complete descriptive literature also available on 300 series Mastering Recorder and High Speed Duplicators from Ampex. Write Dept. A AMPEX PROFESSIONAL PRODUCTS COMPANY . 934 Charter Street, Redwood City, Calif. . Ampex of Canada Ltd., Rexdale, Ontario once you have established the proper recording perspective for your taste.

The use of headphones to monitor the performance will isolate playback acoustics and allow the recordist to establish the same degree of perspective with each recording. The requirement for a high-quality headset, and allowance for low-frequency response is obvious. To establish *one* listening standard, it would be necessary to *standardize* (specify) the headset performance, but since the individual recordist usually uses the same headset for each recording it will establish a standard for him, at least.

Since all possible "perspectives" are included somewhere between a point within the orchestra center to a point furthermost in the recording hall, a proper understanding of the effects of mike placement will allow the recordist to make a decision with some degree of accuracy with respect to the perspective of the final recording.

The factors which determine this perspective are:

- 1. Size of the recording hall
- 2. Distance from the program source
- 3. Dynamic range of the performance

The apparent size of the recording hall is a function of the amount of reverberated sound present, in relation to the amount of direct sound, while the distance impression is, primarily, a function of the amount of high frequencies present. For example, a recording can be made with a large percentage of reverberated sound and will give the impression of being performed in a large auditorium, but it will impart the impression of being close to the performance only if a large amount of high frequencies are present. On the other hand, a recording with almost no reverberation and an absence of high frequencies will sound like a small room, but not close to the source-only dead! (For purposes of this discussion, no differentiation will be made between reverberation time and intensity). As you move away from the source, the reverberation increases, the highfrequency content diminishes, and the dynamic range compresses. The larger the building, the greater the action of all three at extreme positions. Therefore, it can be stated that the impression of the size of the recording hall is a function of the amount (and time) of reverberated sound present in relation to direct sound, that the distance from the source is primarily a function of the amount of high frequencies present (and secondarily a function of reverberation), and that dynamic range is a function of distance (and carrying power of the individual instruments).

With reference to only size, distance, and dynamic range, let us consider the characteristics of a single microphone. The amount of reverberated sound picked up by a microphone can be controlled by two factors: distance and direction; the closer it is to the source, the greater the amount of direct sound received, and also the more "on axis" it is to the source, the greater the amount of direct sound received.

Artificial reverberation can, of course, be added to increase the reverberation time and/or intensity. An abundance of the higher harmonics, to give the im-

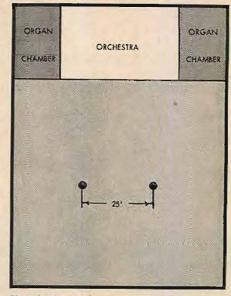


Fig. 2. Microphone placement for "far from orchestra" perspective.

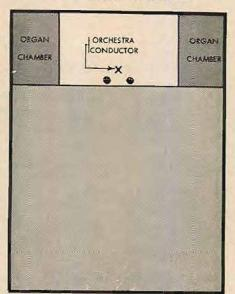


Fig. 3. Microphone placement for "midway" perspective.

pression of closeness to the source, is much more difficult to obtain, since the microphone is, in itself, a frequency discriminating device (see Fig. 1). At the higher frequencies, it becomes highly directional and is, in reality, a narrow beam receiver. In addition, the energy levels of the higher harmonics of some instruments are so low as to carry only a very short distance. In order to achieve the effect of closeness, it is clear that one mike must be close to, and pointed directly at the source, and that large orchestras require multiple miking for proper high-frequency coverage. Either increasing the mike distance, or reducing high-frequency coverage will increase the apparent distance effect. It is obvious that a mike with poor highfrequency response will net the same results.

From the standpoint of dynamic range, the problem becomes a practical compromise between the dynamic range of the source and the dynamic range of the recorder (signal-to-noise ratio). For example, considering only dynamic range, three different mike placements will show the relationship between these factors. The elosest placement possible without overloading the mike (dynamic range of source equal to dynamic range of mike), an intermediate position where the input dynamic range is equal to the dynamic range of the recorder, and a position where the dynamic range of the input is less than the dynamic range of the recorder. In the first position, it is apparent that constant control must be exercised during the recording to compress the program and prevent tape overload. The second position is an ideal range for hands-off control during the recording, while the third position calls for continual control during program to expand the source for full utilization of the available range. All other mike placements will lie somewhere between these three positions. The actual locations of these three positions will vary with the sensitivity of the individual mike used. From the foregoing it is easy to see that a constant level source presents much less of a problem to record than one with a very wide dynamic range, and that if close perspective is required, the dynamic range still must be controlled within the limits of tape capability. It should be remembered that each of these factors has been discussed individually to clarify the effects of mike placement as related to each. When recording, however, the final result may be a compromise, particularly if only one microphone is expected to produce a desired perspective. It also should he noted that this perspective must result while maintaining proper instrumental balance, lack of peaks, dips, and resonances, stereo effects (if stereo recording), and so on.

Any discussion relative to technical information is subject to criticism from the standpoint of being oversimplified or too academic, depending upon the level of the reader. It is hoped that the middle road between the two has been taken and that the following point has been stressed: no instructions can be given for microphone placement in reeording without first stating the re-



SATISFY YOURSELF! SATISFY YOUR BUDGET!

CUSTOM ALTEC TWO-WAY SPEAKER COMPONENT SYSTEMS NOW FROM \$34,50 TO \$301,00 COMPLETE ...

Make up your own distinctive two-way speaker system with world-famous ALTEC Speaker Components. It's a personally satisfying project that adds up to uncompromised quality at remarkable savings!

Wide range ALTEC Speaker Components smoothly cover the entire audible spectrum-from lowest low to highest highin a professional two-way manner. Result? Virtually distortionfree realism that is impossible to achieve with limited range speakers used in phase-distorting multi-crossover systems.

HOW TO GET STARTED? THREE EASY STEPS:

1) On chart at right, 12 ALTEC two-way Speaker Systems are shown. With ALTEC, you have a wide choice from good small systems to the finest full-size systems available today.

2) Clip out chart as a reminder and visit your nearest ALTEC Distributor where you may order the ALTEC System of your choice. Ask for your PREE copy of the informative 16-page ALTEC brochure, "Loudspeaker Enclosures—Their Design and Use."

3) Use the design plans and ideas in this brochure to build your own

AUDIO • APRIL, 1961

enclosure. Or, if you prefer, your ALTEC Distributor can have one built for you. For additional savings, consider a "built-in" installation in wall, closet, etc.

So why compromise sound to pamper a budget? You needn't, ever again! Instead, do-it-better-yourself ... with ALTEC.

ALTEC LOW FREQUENCY	ALTEC HIGH FREQUENCY	DIVIDING	SYSTEM	TOTAL
SPEAKERS	SPEAKERS	NETWORK	FREQUENCY	PRICE*
402B	2000B	Built-in	2,000 cycles	\$ 34.50
2-402B	3000B	N-3000E (\$22.50)	3,000 cycles	\$103.50
414A	3000B	N-3000E (\$22.50)	3,000 cycles	\$118.50
601C	DUPLEX	Included	3,000 cycles	\$120.00
602C	DUPLEX	Included	3,000 cycles	\$143.00
605A	DUPLEX	Included	1,600 cycles	\$177.00
414A	802D w/811B	N-800E (\$46.50)	800 cycles	\$193.50
8038	802D w/811B	N-800E (\$46.50)	800 cycles	\$209.00
803B	802D w/511B	N-500D (\$60.00)	500 cycles	\$231.50
2-414A	802D w/811B	N-800E (\$46.50)	800 cycles	\$247.50
2-803B	802D w/811B	N-800E (\$46.50)	800 cycles	\$278.50
2-803B	802D w/511B	N-500D (\$60.00)	500 cycles	\$301.00

C 1961 ALTEC LANSING CORPORATION



*Exclusive of Enclosure

ALTEC LANSING CORPORATION Dept. A-4,1515 So. Manchester Ave., Anaheim, Calif. New York + Los Angeles A Subsidiary of Ling-Temco Electronics, Inc.

cording objective in terms of final recorded perspective.

So far, we have discussed the factors in recording which control the impression of the size of the recording hall, distance from the source, and dynamic range. These impressions when divorced from playback aconstics, have been referred to as the "recorded perspective" of the tape recording. While not ideal, this approach gives us a point of common ground upon which further evaluation and discussion can be based.

Now we will review a series of recordings of the same source material with varying mike positions (in accordance with the above listed principles) and evaluate the results in terms of recorded perspective and subjective listening tests of these varied perspectives.

First, a brief mention of the recording set-up-the recording site was a rectangular university auditorium approximately 150-feet wide and 200-feet long with a ceiling height of approximately 60 feet. The program source was a 95piece symphony orchestra augmented by a Cassavant pipe organ with chambers on each side of the front of the auditorium. So as not to have the results colored by the use of different microphones, six identical (make) mikes were employed (Telefunken U-47). Mixing was accomplished by a six-position mixer with flat response from 20 to 20,000 cps. The recording was made utilizing a Concertone Series 30 stereo recorder. Mastering, where required was accomplished on a rack mounted unit constructed by the author.

Although all recordings were stereo, the discussion will be with regard only to obtaining a desired perspective, and its effect upon other factors in recording. Some of the microphone positions described would not ordinarily be considered, but were included to allow verbal description of the results and to aid the beginner in determining a starting point.

For the first series of recordings, it was decided to attempt to obtain the following perspectives employing just two microphones:

1. Large auditorium—far from orchestra

2. Large auditorium-close to orchestra

3. Large auditorium—midway between previous extremes.

To satisfy the first perspective, the microphones were positioned approximately one-half of the way back from the orchestra, elevated 15 feet and placed in the omni-directional pickup position (see Fig. 2). The first recording indicated extreme reverberation and muddiness, and was unacceptable. The mikes were then changed to cardioid (facing forward) and an improvement was noted,

but the results still indicated that we were farther away from the orchestra than desired, that the auditorium sounded larger than it actually was, and the organ completely overpowered the orchestra.

Moving the mikes forward (approximately one-third of the way back) and closer together (cardioid) improved both deficiencies; better balance was obtained between the orchestra and the organ, and an increase of direct sound to reverberated sound improved the clarity.

To obtain the third listed perspective, the mikes were placed on the stage immediately behind the conductor, approximately 10 feet apart and elevated 10 feet (see Fig. 3). The first recording used the mike in the cardioid configuration and was deficient in two major areas: the proximity effect was satisfactory, but the trumpets blared out of proportion to the orchestra (balance) and the auditorium sounded too small (not enough reverberation). The omnidirectional configuration of the mikes could improve the reverberation effects, but could not improve the balance. Therefore the mikes were repositioned back about 6 feet, raised in height to about 15 feet, and pointed down at about a 20 degree angle. The results of these changes improved both deficiencies, but the size of the auditorium was still not apparent in full. Further movement of the microphones away from the source would increase the size effect, but only at the expense of the proximity effect.

The second perspective, or "middle of the road," was easiest to obtain and verbally more difficult to describe in terms of sound because it is *somewhere* between the two. The latitude of placement is, of course, wider and positive description of differences is obtainable only after direct A-B comparisons. Let it suffice to say that this approach should be the starting point for beginners since it involves less problems from all factors and is easiest to obtain the first time.

Microphones were placed approximately 20 feet from the orchestra using the omnidirectional selection, and the results were satisfactory. As mentioned above, any further movements would entail only minute sound changes that are lost in word description.

The second series of recordings was made in an attempt to reduce the compromises between balance and perspective that resulted from the use of just two microphones. All six mikes were employed for this series to duplicate the two extreme perspectives.

The approach used was to position two mikes in terms of the perspective desired and then employ the additional mikes as "fill in" to improve reverberation, balance, or proximity as required. In the first perspective, the two main mikes were moved forward to improve clarity, two additional mikes were placed forward of these to improve the balance between the orchestra and the organ and the last two mikes were placed farther back to improve the reverberation. The levels of all three positions were, of course, determined at the mixer.

For the close-perspective recording, the two main microphones were moved closer together (omnidirectional), moved back about five feet and pointed down slightly more. Four additional mikes were placed symmetrically, two on each side, approximately one-third of the way back from the front of the orchestra, and pointed down like the first two except in the cardioid configuration. The two main microphones achieved the majority of the gain, while the remaining four provided the high-frequency coverage. Size of the recording hall suffered a little (two additional room fill-in mikes would have helped), but the author would not sacrifice the elarity and presence obtained to use any of the existing mikes for this purpose.


It was felt that the recordings utilizing multiple miking were decidedly superior to those of the first series. However, as stated previously, any evaluation is subjective and in order to evaluate this thing called perspective, the author conducted a series of listening tests.

The tapes were played back on a high quality system (AUDIO, Sept. and Oct. 1959) in the author's living room measuring 30x20x8 feet. The listening panel consisted of anyone and everyone willing to listen and offer opinions. Results of these listening tests were quite surprising, but first some general observations relative to the various listeners might be of interest. Prior to conducting these tests, I was of the opinion that my most valuable (or accurate) appraisals would come from either musicians or audio enthusiasts, but learned rapidly that such is not the case. The professional musician or engineer cannot objectively listen to a recording without subconsciously listening for that which he has been trained to consider. For example, the musician, is usually completely unaware of anything else while concentrating on hearing himself play, or paying strict attention to the composition and/or performance of the other musicians. The conductor is most aware of the performance, and, in addition, is most concerned with the balance, not particularly as it was played (and recorded), but as "it should be played." the engineer is inclined to listen with constant thought as to how "it could have been recorded," and does not listen to performance while straining to detect any distortion, resonance or other imperfection.

(Continued on page 66)

Glowing New Sound With Distortion-Free* Amplification


PILOT 264 STEREOPHONIC AMPLIFIER



If purity of sound is your goal for your music system, then the Pilot 264 was made for you. Measured using the IHFM standard, at mid-band, power output is 70 watts continuous/74 watts music power. Measured at 25-20,000 cycles, output is 60 watts continuous/64 watts music power. *Harmonic Distortion at full output using either measurement is less than 0.5%. IM distortion less than 0.3%. Frequency response 10-100,000 cycles. Has Pilot's exclusive "Stereo Plus Curtain-of-Sound" center speaker outputs delivering the sum of channel A and channel B. Complete with brass finish cover ... \$179.50.

PILOT 248 AMPLIFIER-PREAMPLIFIER

The Pilot 264 Amplifier combined with an ultra-versatile preamplifier. Maximum operational flexibility is assured with 15 controls, including scratch and rumble filters, tape monitor and 2 position loudness control. Like all Pilot components, the 264 has a special center speaker connection "Stereo Plus Curtain-of-Sound," delivering the sum of channels A and B, for 3-speaker stereo; or to provide simultaneous monophonic sound in ancther room. The Pilot 264 is ideal for those who desire a complete stereophonic preamamplifier combination. As pictured, complete with enclosure...\$249.50.



For complete specifications on the 264 and 248, write to: RADIO CORPORATION, 37-42 36th STREET, LONG ISLAND CITY 1, NEW YORK

Maximum Fun, Medium Fi, Minimum Cost

L. F. GOELLER*

For the beginner, here is a project which will go a long way towards unveiling some of the mysteries of speaker enclosures.

N AN AGE when even martinis come in kit form, the do-it-yourselfer can get first rate results with a minimum of risk. Even in a tricky field like audio, the dauntless amateur can whip up a 60-watt stereo system, plug it in, and have it work perfectly the first time.

In general, this is a good thing. But all too often those who would get a lot of pleasure from doing their own design, layout, and testing never realize what they are missing. Of course testing and adjustment sometimes require specialized equipment; this also drives the would-be explorer to the logical philosophy of "Kit Construction" rather than the frontiersmanship of "Kit Carson."

For those who would like to strike out on their own, however, there are certain experiments which are not only simple and rewarding but also require a minimum of test equipment. The bass reflex loudspeaker enclosure is a case in point. With nothing more than a screwdriver, brace and bit, hammer, and saw the woodwork can be polished off. Tuning requires only an audio signal generator, an a.c. VTVM (although I have been able to get by with a sensitive multimeter), a 100-ohm resistor, and a doublepole double-throw toggle switch. As an extra added attraction, the entire cost of a very respectable speaker and cabinet should come to less than \$10.00. The finished product may not be hi fi, but it will contain more "fi-per-buck" and "funper-hour" of assembly time than almost anything else in the badlands.

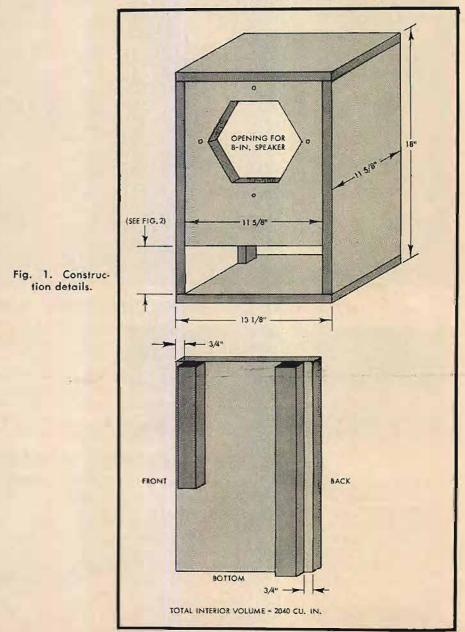
The story is short and simple. Most inexpensive eight-inch speakers (at least the several I have measured) have their free air resonance in the region of 100 eps. In a properly tuned cabinet, their useful response can be extended down to about 50 eps. The appropriate cabinet volume is on the order of 1.5 cubic feet; this suggests that ordinary wood shelving 12-in. wide¹ and ³/₄-in. thick is a suitable building material. The

* 2 Marsha Terrace, Parsippany, N. J.

¹ It should be noted that 12-in. shelving, for some mysterious reason, is 11%-in. wide. proper port area is something less than 50 square inches, or about 12 by 4 inches. Thus to tune the port a simple and straight saw-eut, removing the bottom three or four inches of the front panel, is all that is needed.


Construction

Before going into the matter of tuning, a few construction details are in order. *Table* I shows a list of materials with approximate prices. The speaker itself can be any of the 8- or



ENGINEER'S MASTERPIECE

music lover's dream



The Patrician 700 is the most effective recreator of great music that has ever been made. And, while the exciting aspects of its physical design and performance are interesting to many, they should not and need not be misunderstood by those whose backgrounds lie in the creation and appreciation of music rather than in the means of reproducing it. For, if the Patrician 700 can reproduce with distinction the more esoteric sounds of earthquake, railroad train or thunderstorm, so can it recreate the sound of the big bass drum, the mighty pipe organ and the majestic sweep of the full symphony orchestra as can no other loudspeaker. It is for this reason that every music lover will be thrilled by the effortless ease with which the Patrician 700 handles large masses of sound, and the order it reveals in complex sonic tapestries-where lesser reproducers can present only chaos.

The world's greatest loudspeaker system is a fitting companion to the world's greatest music. Ownership of the Patrician 700 is an appropriate expression of devotion to the music you love.

Designed around the tremendous new Electro-Voice thirty-inch woofer, (1) the unparalleled might of the Patrician 700 in the region of deepest bass is a thing of fascination in itself. but this is only one facet of its truly fabulous overall performance. A premium quality 12" speaker, (2) heavily damped magnetically and mounted in a separate, liberally padded subenclosure, delivers solid and precise reproduction of midbass frequencies from 100 to 700 cps. The sound of the magnificent T250, (3) recently brought to a new height of excellence through closer specialization of its design to the requirements of the treble range. is outstandingly smooth, distortionless and free from peaks or unnatural colorations. The T350 very high frequency driver (4) adds a wonderful transparency to the clarity established in the midrange, maintaining its beautiful, shimmering sound undiminished to the limits of audibility, and having significant response as high as 40 kilocycles. In both the treble and high frequency ranges, E-V diffraction horns spread brilliance evenly over

the whole listening area, illuminating the finest musical detail through perfect accuracy of reproduction.

True audiophiles need not restrict their enjoyment of owning this remarkable instrument to the purchase of the complete system-they can build the enclosure themselves, buy the individual components separately, or experiment with the development of their own original system incorporating these components. A booklet thoroughly describing the Patrician 700 is available on request.

The cost of the Patrician 700 is a modest \$795.00. The components alone are \$485.00. Electro-Voice will gladly supply blueprints for the cabinet at \$2.00 per set. Write for fuller details on individual components.

ectro Voice

Consumer Products Division ELECTRO-VOICE, INC. Dept. 414A, Buchanan, Michigan

You can see and hear the Magnificent Patrician 700 at any of these outstanding Audio Specialists.

ARIZONA

Phoenix: Bruce's World of Sound, 2711 E. Indian School Road

CALIFORNIA

- Berkeley: Robert E. Lee, 2826 Telegraph Ave, Hollywood: Hollywood Electronics, 7460 Melrose Ave, Long Beach: Scott Audio Corp., 266 Alamitos Ave, Los Angeles: Crenshaw Hi Fi Center, 107 Santa Barbara
- Plaza Los Angeles: Kierulff Sound Corp., 1015 South Figueroa Mento Park: McDaniels Hi Fi, Division of Santa Clara Properties 935 El Camino Real
- Properties 935 El Camino Real Pasadena: High Fidelity House, 536 South Fair Oaks Ave. Reseda: Delco Sound Systems, 18140 Sherman Way Riverside: Custom Music, 3890 Main Street San Diego: Wright's House of Hi Fi, 5140 Cajon Blvd. San Jose: Alco-Paramount Electronic Corp., 79 South Third St.
- Third St.
- San Francisco: Lakeshore Hi Fi, Inc., 222 W. Portal Ave. San Francisco: San Francisco Radio & Supply, 1284 Market St.
- San Francisco: Zack Radio Supply Co., 1422 Market St. Santa Ana: Lowenstein's, 1508 South Main Street Van Nuys: House of Sight and Sound, 14514 Victory
- COLORADO Denver: Electric Accessories Company, 1620 Blake St.
- DISTRICT OF COLUMBIA Washington: Electronic Wholesalers,

2345 Sherman Ave., N. W.

AUDIO • APRIL, 1961

GEORGIA

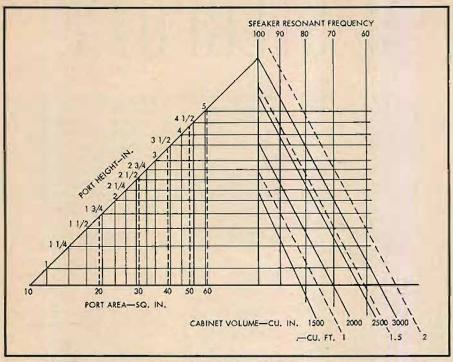
- Atlanta: High Fidelity SSS, 608 Peachtree Street, NE **ILLINOIS**
- Chicago: Allied Radio Corp., 100 North Western Ave. Chicago: Musicraft, 48 East Oak Street
- Evansville: George C. Mettle, Jr., 17 S.E. First Indianapolis: Graham Electronics, 122 South Senate South Bend: Hi-Fi House, 731 South Michigan KENTUCKY
- Louisville: Hi-Fi Trading Post, 1024 South Third Street LOUISIANA
- Baton Rouge: Ogden Park Record Shop, 618 N. Third St. MARYLAND
- Baltimore: Henry O. Berman, 12 East Lombard MASSACHUSETTS
- Boston: Radio Shack Corp., 730 Commonwealth Ave. MINNESOTA
- Minneapolis: Lew Bonn Company, 1211 LaSalle Ave. MISSOURI
- St. Louis: Van Sickles Radio Company, 1113 Pine NEBRASKA
- Omaha: House of Hi-Fi, 7001 Dodge Street NEW MEXICO
- Ibuquerque: Sound Equip. Co., 3011 Monte Vista, NE NEW YORK
- Buffalo: Buffalo Audio Center, 161 Genessee Street New York: Leonard Radio, 69 Cortlandt Street Schenectady: General Products Co., 2203 Webster Dr.


www.americaniadiobistory.com

NORTH DAKOTA

- Fargo: Wolter Electronics, 402 North "P" Avenue OHIO
- Dayton: Custom Electronics, Inc., 1918 South Brown St. Toledo: Jamieson's High Fidelity Specialists, 3417 Dorr St.
- OREGON
- Medford: Stereo Sound, 711 East Jackson Blvd. Portland: Meier & Frank Co., 621 S.W. Fifth Ave. ENNSYLVANIA
- Philadelphia: Radio Electric Company, 709 Arch St. Reading: George D. Barbey Co., Second and Penn Sts. TEXAS
- ELAAS EL Paso: Midland Specialty Co., 500 West Paisano Drive Fort Worth: Audio Associates, 4802 Camp Bowie Blvd. Houston: Houston High Fidelity, 3727 Westheimer Houston: Wrye Company, Ltd., 2410 West Alabama San Antonio: Vandergrift Audio Co., 4106 San Pedro UTAH Sall Jaho Citru Ol ana Minet Dadio San Laton Patro
- Salt Lake City: O'Loughlins' Radio Supply, 133 E. Third
- St., South

- St., South WASHINGTON Seattle: Audio Sales, 2405 Broadway WISCONSIN Milwaukee: Jax Hi-Fi House, Inc., 523 E. Silver Springs Dr. CANADA Toronto: Electro-Voice Sound Systems, 126 Dundas St., W. Montreal: Payette Radio, Ltd., 730 St. James St., W.





ng

10-in. models that sell for about \$3.00. For a first experiment, there is no need to be more elaborate.

Table I			
Materia	Is Required for Cabinet		
tity	Description		

Quan

10 ft.	12 x 3/4-in. shelving			
бft.	1 3/4 x 3/4-in. stripping			
3 ft.	Fiberglas insulation, 2-ft. wide			
2 doz.	#7 flat-head wood screws,			
	1 1/4 - in. long			
1	2-terminal terminal-strip			
	glue, putty, speaker mountin			
	bolts, etc.			

The front, back, and sides of the cabinet are all 18-in. sections cut from the shelving. If the top and bottom are cut to be 13 1/4-in. long (this allows 1/8 of an inch for error), the box can be assembled as shown in Fig. 1. The 1 3/4 by 3/4-in. strips act as supports for the back and front of the cabinet, and also provide a convenient mounting for the Fiberglas insulation. The strips should be attached to the sides first with the short ones at the front to leave room for the port. It is easy to assemble the box around the back panel; use wood screws and glue for best results. The joints where the top, bottom, and sides meet the back should be sealed with plastic wood or putty to make them air tight. At this time the front should fit snugly but care must be taken to see that it can come out easily during the tuning process.

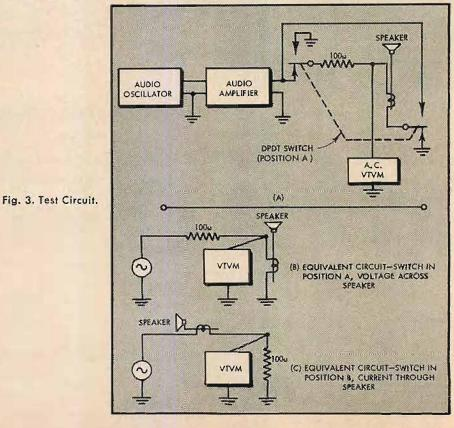
Wires are needed for the speaker. A 2-terminal terminal strip should be mounted on the back of the cabinet and a pair of wires about $2\frac{1}{2}$ -feet long connected and run through a hole in the panel. The hole should be sealed after the wires are run. It is a good idea to have the wires fairly long because a certain amount of play will be needed while the cabinet is being tuned.

The insulation goes in next. It comes in 2-foot widths, which means a 6-inch strip will have to be trimmed off the 3-feet long section intended for covering the back and sides. The insulation should be attached (I used thumb tacks) to the brace strips in such a way that it stands away from the back and sides about 3/4 inch. Insulation across the top (2 1-foot sections of the 6-inch strip will do nicely) should be mounted the same way. Front and bottom do not require insulation. The remaining piece of Fiberglas will be needed later, so don't throw it away.

At this point the speaker can be neglected no longer. An opening must be provided in the front panel, along with holes for mounting bolts. The speaker should be centered horizontally with its top edge about two inches from the top of the front panel. Mark the bolt holes using the speaker face down, as a template. A circle should be drawn about 1/2-in. inside these mounting holes to indicate the area to be removed. Personally, I like a hexagonal shape because it is easier to saw. After the opening is completed, a wood rasp can be used to make it slightly funnel shaped with the outside diameter greater than the inside diameter. This tends to eliminate resonances at the higher frequencies. The basic construction is now complete and the process of tuning can begin.

Tuning

Tuning a bass-reflex cabinet is not difficult. The speaker, all by itself, acts similarly to a series resonant circuit at some relatively low frequency—about 100 eps in the case of inexpensive speakers, and lower for better ones. To keep the speaker from overloading at this frequency, a parallel resonant circuit, in the form of a tuned cabinet, is placed in series. All one has to do is tune the cabinet to the speaker resonance.





The SONY/SUPERSCOPE commitment to perfection has led to revolutionary achievements in the audio electronics field. The STERECORDER 300, for example, is unquestionably the most versatile, perfectly performing stereo tape recorder on the market today.

The Sony-developed gold membrane in the C-37A Condenser Microphone is another example of Sony superiority.

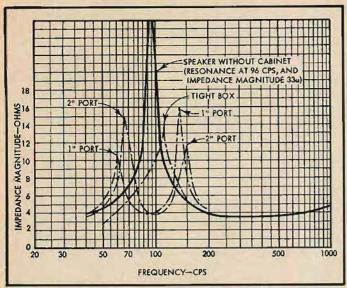
The 262-SL sound-with-sound tape recorder at \$199.50, the 262-D four track stereo recording and playback tape transport at \$89.50, the 101 transistorized dual track monophonic recorder at \$99.50, and the many other Sony/Superscope products are all remarkable achievements; the inevitable results of Sony/Superscope's commitment to engineering perfection.

www.americaranadiohistory.com

For literature, or the name of your nearest franchised dealer, write: Superscope, Inc., Dept. 2, Sun Valley, California.



SUPERSCOPE INC., SUN VALLEY, CALIFORNIA



A word of eaution is needed here. When the speaker is described as being like a series resonance, the phrase depends on a analogy where mass corresponds to inductance, cone-support springiness to capacity, and cone velocity to current. Just to confuse things, however, the actual electrical impedance looking into the speaker terminals at resonance is very high, not low as might be expected. The trick is to concentrate on the mechanical circuit for understanding the theory and then shift gears and use electrical measurements to get the tuning job done.

In any event, the important things to remember are these:

1. The cabinet is to tuned to the speaker resonant frequency (using data from Fig. 2).

2. The magnitude of the electrical impedance looking into the speaker terminals can be used to study the effects of various steps in the tuning process.

For those interested in a more complete discussion, references are provided at the end of this paper. Particular attention is called to Ref. 3.

The use of Fig. 2 can, I hope, he easily explained. The cabinet volume and speaker resonant frequency can be obtained rather simply, the first from calculations based on eabinet inside dimensions and the second as described below. If a horizontal line is followed to the left from the intersection of volume and resonant frequency, the port height will be obtained. Alternatively, if the port height (based, of course, on a port width of 11 5% inches) is known and the cabinet volume is known, the frequency to which the cabinet will resonate can be found by going horizontally to the left until the volume line is intersected and then straight up. For those interested in history Fig. 2 is based on a less explicit diagram in Ref. 3 which, in turn, is based on a formula in Ref. 1.

Since the procedure is obvious, there

will doubtless be a strong temptation to hack off the front panel, bolt down the speaker, finish things up and sit back and listen. If this temptation is resisted, however, many interesting experiments can be conducted. Tuning measurements come first, followed by damping operations. In each experiment, the magnitude of the speaker impedance is measured; at low frequencies it is necessary to make measurements every ten cps or so. and even closer together in the regions of resonance. The band of interest is only from 40 to 120 cps, however; at higher frequencies, values need be obtained only at 500, 1000, 5000, and 10,000 cps. If data are plotted on two-cycle semi-log paper as you go along, curves like those of Fig. 4 and Fig. 5 will be obtained. Actually seeing the curves tells you more than looking at a table of numbers.

Fig. 4. Experimen-

tal tuning curves.

Make the first run on the speaker all by itself. Then, put it in the cabinet (with no port yet) and try again. Then, saw off one inch from the bottom of the front panel and repeat. Remove the panel bottom a 1/2 inch at a time and watch the peaks. It is important to approach resonance slowly since effective cabinet volume may differ somewhat from the measured value and speaker resonance depends on calibration of the

signal generator. In any event, when you have two peaks of equal height spaced evenly above and below the speaker's free air resonance, you're in!

The test set-up of Fig. 3 is recommended because of the way signal generators and VTVM's are grounded. Each measurement in a given run is made in the same way:

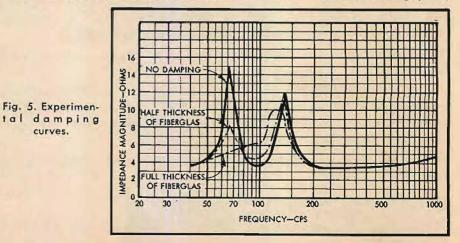
1. Set the generator to the desired frequency.

2. With the switch in the position that connects the VTVM across the speaker, as in (A) of Fig. 3, adjust the generator output until a voltage can be read. A very small voltage is necessary-something on the order of 0.01 volts rms, maximum. This shows why audio VTVM's exist. They read millivolts easily.

3. Decrease the sensitivity of the voltmeter (switch to the next higher scale) and, leaving the generator output level and frequency set, throw the double-pole double-throw switch. The meter should now be reading voltage across the 100ohm resistor. If you multiply by 10, the voltmeter reading is the current through the resistor in milliamps. The current through the resistor is, of course, the current through the speaker.

The magnitude of the speaker impedance can now be calculated easily. Simply divide volts across the speaker by the current through it, or, as will probably be more convenient, divide millivolts by milliamps. Plot ohms vs. frequency.

Once the proper double-humped curve has been obtained, the front panel can be fixed in place. The humps are still an indication that the speaker will absorb power differently at different frequencies. This can be remedied to some extent with the remaining scrap of Fiberglas. Insert it in the port and take another impedance magnitude curve. A different curve will result if you split it in half and use a thinner piece. The best damping seems to occur when the lower peak is not quite eliminated. Glue the Fiberglas into the port (Continued on page 66)



curves.

STUDIO PLAYBACK PERFECTION...

AT HOME!

THE NEUMANN DST PROFESSIONAL STEREO CARTRIDGE*

Today, the art of cutting stereo records has advanced far beyond the original scope of the process. To match this advancement, the stereo playback cartridge used on the latest cutting lathes must be as good as the cutting head itself. The DST, standard equipment on the world's finest lathe (the only cartridge that can stand up to such rigid specifications), is at last available for home music systems!

- STATUTE A

The Neumann DST is a permanent investment in your high fidelity future. Every cartridge is inspected and individually calibrated, to assure you the full measure of such design specifications as ...Frequency Response: ± 2 dB from 30-15,000 KC, Mid Range Separation: at least 30 dB and more than 12 dB at 10 KC, Channel Balance: within ½ dB. World famous for meticulous assembly methods, Neumann employs a precision-contoured Swiss diamond stylus with the finest hand-polished surface for minimum record wear. A unique stylus suspension system, with the tightest coil coupling, provides perfect tracking without spurious resonances. This exclusive feature instantly impresses every listener with the startling realism it achieves. In addition, the DST is guaranteed for a full year. Priced at \$75.00.

*Installs on ESL, SME & Neumann tone arms and is easily adapted to others.

Exclusively imported by Gotham Audio Corp. - s ee your dealer or write to sole U. S. Distributor:



NORTED AUDIO CORPORATION 72 West 45th Street, New York 36, N.Y.

AUDIO TECHNIQUES

(from page 14)

submitted by Frank J. Dypold, Park Ridge, Illinois.

The circuit of Fig. 3 was submitted independently both by David G. Hyman, Detroit, Michigan and Robert L. Cantillo, Bronx, New York.

This arrangement differs from Fig. 2in that two resistors are used whereas in Fig. 3 four resistors are used.

William M. Marts, Export, Pennsylvania and J. H. Trotman, Ottawa, Canada sent in similar schematics. Figure 4 is the cireuit of Mr. Trotman. This circuit employs a single resistor which serves as a load for either of the amplifiers when not switched to the speaker.

Figure 5, Mr. Marts's circuit, was slightly different from that of Fig. 4 in that the stereo and the inverted stereo positions are placed next to each other. He explains his reasoning thus: "... often the program source is inverted and in the process of correcting this, the switch need be moved only one position, thus saving wear on two other positions."

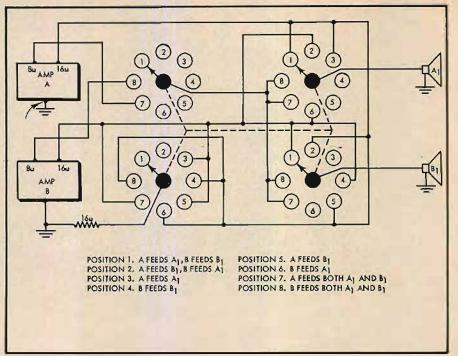
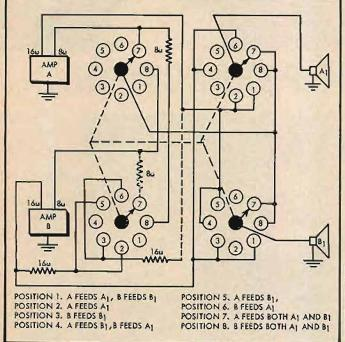


Fig. 5. Speaker switching circuit by William M. Marts.



Matching Microphones

I like to build every bit of the equipment I use—including microphones. Because of the demands of stereophonic sound recording, the microphones must have matched characteristics—especially frequency response. Obviously, a testing procedure must be devised which will determine when microphone characteristics are matched. This would be easy if I had an anechoic chamber. Well, I don't own one. My system is very unscientific, but it works.

This method consists of placing mike number 1 in a definite position with respect to a good loudspeaker. This mike is then connected through preamplifier, power amplifier, speaker, and tape recorder in the conventional manner. The speaker level is Fig. 3. Speaker switching circuit by David G. Hymon and Robert L. Cantillo. brought up until feedback just begins. This feedback will occur at a certain frequency —reasonably pure.

Mike 2 undergoes the same procedure.

The frequencies produced by the feedback from both microphones are compared. When the two tones are the same with regard to frequency and level, I find the microphones to be very closely matched.

The tape recorder is used in this process to play back the signal from mike number 1 while listening to the signal of mike number 2. The tape can only tell you whether the frequency of feedback of the two microphones is the same. It will not tell you whether the levels are the same. To do this you must mark the position of the volume control when mike number 1 just starts to oscillate and note the position of the volume control with respect to this mark when testing mike number 2. Bob Speiden, Rahway, New Jersey. **H**

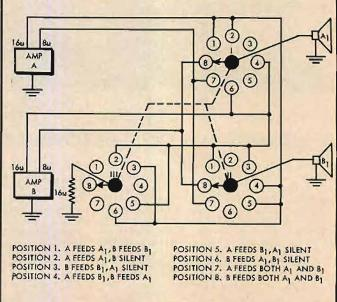


Fig. 4. Speaker

switching circuit

by J. H. Trotman.



tick! tick!

Maybe you don't remember the magic tick-tick of Dad's alarm clock . . . or the excitement you felt at the tiny sound of his key turning in the lock.

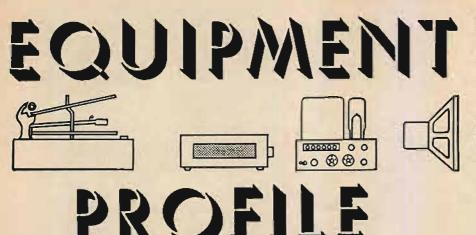
But don't despair. Grownups, too, can experience exciting moments in sound. Try Audiotape and see.

The unique quality of this tape gives you more clarity and range, less distortion and background noise. It's your silent (but knowledgeable) partner in capturing fresh, clear, memorable sound—whether it's Saturday night merriment . . . or a Sunday afternoon concert. Remember: if it's worth recording, it's worth Audiotape. There are eight types . . . one exactly suited to the next recording you make.





AUDIO DEVICES INC., 444 Madison Ave., N. Y. 22, N. Y. Hollywood: 840 N. Fairfax Ave., Chicago: 5428 N. Milwaukee Ave.



SHERWOOD MODEL S-2200 FM-AM-MX STEREO TUNER

High fidelity components, in general, have reached such a high level of performance that it becomes more and more difficult to evaluate tuners, for example, with any degree of certainty when it comes to sensitivity, selectivity, and over-all sound quality. However, there are subtle differences throughout which may make one model most suitable for one person's listening habits and another may appear to be more in keeping with the needs of someone else. From the standpoint of sensitivity, the Sherwood S-2200 need take a back seat to any others, nor does it need to with respect to ease of handling and the features offered in the instrument itself.

In the first place, the S-2200 is quite compact, measuring only 4 in. high, 14 in. wide, and 12½ in. deep. And when one considers that this space accommodates what are essentially two separate tuners— FM and AM—and in addition provides space for the future installation of a multiplex adapter on the same chassis, one begins to realize what an excellent job of designing and constructing has been done.

gins to realize what an excellent job of designing and constructing has been done. The front panel is neat and simple. It accommodates two tuning knobs, two slide switches, four push buttons and one rotating control which looks like a fifth push button, and, of course, the dial with its two scales. Within the dial opening are two tuning indicators and two light indicators which show which mode of operation is in use. When listening to AM on both channels, only the AM tuning indicator is illuminated: the same goes for FM, with its tuning indicator being illuminated solely when listening to FM on both channels. These modes are selected by simply pressing one of the four pushbuttons. For FM-AM stereo, which puts FM on the left channel and AM on the right, both AM and FM buttons are depressed simultaneously, illuminating both indicators and the word "stereo"; for FMmultiplex, both FM and multiplex." To turn the tuner off, one depresses the PWR orF button. The fifth "button" is a small knob which controls the interchannel hush effectiveness, as described later. The left tuning knob and the left slide switch are associated with the AM circuits, the switch changing the selectivity of the first i.f. transformer and giving either "wide" or "narrow" band transmission. The right tuning knob and slide switch are associated with FM, with the switch defeating AFC in one position. (It would seem that the positioning should be reversed, since FM is the left channel and AM is the right on FM-AM stereo broadcasts.) The rear panel provides for connection of an FM antenna, a switched a.c. receptacle, two holes to accommodate multiplex level and frequency controls when the MX adapter is installed, a fuse, a dual-concentric output level control, and two output jacks.

Circuit Description

This is the type of circuit one can get his teeth into when it comes to describing it. The FM section consists of an r.f. amplifier, mixer, one i.f. amplifier stage and three limiters-with the first two providing considerable gain-a Foster-Seeley discriminator, hush control amplifier, and a cathode follower for audio output. The oscillator and AFC tubes are combined in one envelope, and the tuning indicator is an EM84. The r.f. amplifier is a cascode pair, with AGC voltage applied to the input sec-tion. The mixer stage is a triode 6AB4, and the oscillator/AFC tube uses the two sec-tions of a 12AZ7A. Three 6AU6's are used in the i.f. amplifier stage and the first two limiters, with the first of these limiting in the grid circuit and providing the AGC voltage and the second limiting in both grid and plate circuits. The third limiter uses the pentode section of a 6EBS, and it is followed by the two diode sections of a 6BN8 as the discriminator. The triode section of the 6EBS is the hush control amplifier, and the triode section of the 6BNS is the cathode-follower audio output stage. The hush control tube derives its control grid voltage from the grid and plate cir-cuits of the second limiter, and its plate circuit voltage drop is used to cut off the cathode follower. The threshold control in the cathode circuit of the hush tube gives a wide range of control, and the operation of silencing occurs without any disturbing sounds.

The AM section employs a 6BA6 as an r.f. stage, a 6BE6 as converter, another 6BA6 as the i.f. stage, and the two diodes of a 6CN7 as detector and delayed AGC. The remaining triode section of the 6CN7 is the cathode follower output stage, and a 10-ke whistle filter is in circuit at all times. In addition to varying the bandwidth of the first i.f. transformer, the WIDE-MARROW band switch also introduces an additional capacitor across the output.

Operation of the pushbuttons switches the plate supply to the required section(s) and actuates the indicator lights when in either stereo or multiplex positions—both being on for multiplex stereo. When the adapter is installed, it is possible to listen to the multiplex channel by itself simply by depressing the MX button alone, so that with the proper adapter, one could listen to the any desired multiplex program.

Performance

Sherwood tuners have long been noted for their sensitivity, and this model is one of the most sensitive we have encountered. Using the usual figure of sensitivity for 20 db of quicting, for comparison purposes, the S-2200 is rated at 0.95 μ v; for 30 db, 1.8 μ v; and for a signal-to-noise ratio of 50 db, 3.6 μ v. In addition, Sherwood publishes the IHFM sensitivity figure, which is based on noise and distortion 30 db below 100 per cent FM modulation, and this figure is 1.8 μ v. These specifications are ones which we do not attempt to measure, since the equipment necessary is beyond our range of facilities. However, in comparison with others, it must be admitted that the performance and pick-up ability of the S-2200 is above reproach. Drift is sufficiently low that stations may be tuned in with the set hot and they appear at the same setting after the tuner is left to cool overnight.

is left to cool overnight. We are particularly impressed with the AM quality, and in the wide position there was very little difference in audible sound quality from WQXR, New York, (which is noted for its excellent AM quality), and its FM outlet on the same programming. AM sensitivity is more than enough for satisfactory listening, although it would not be classed as an outstanding distance getter. However, the requirements for a tuner which is ideally suited to DX listening differ radically from those for one which is to be used primarily for entertainmentquality programs.

uality programs. Not the least of good things about the Sherwood—not only this tuner, but the entire line—is the quality of the instruction book furnished. We feel that the high fidelity component user needs adequate service notes since even though he may have to call in the local radio serviceman who might normally be able to fix anything that went wrong, the serviceman would not be likely to have a schematic and alignment instructions. We do feel that a voltage and resistance measurement chart might well have been included, however.

But it's still a fine tuner for the critical listener. D-27




Fig. 1. Panel view of the Sherwood Model S-2200 stereo tuner.



the most 'able' turntable in high fidelity!

HERE ARE 3 IMPORTANT REASONS:

VISUAL STYLUS FORCE ADJUSTMENT: No guesswork here! A twist of the knob on the completely balanced, calibrated *professional* tone arm, integrated with the B60 and B61 turntables, gives positive visual assurance of correct stylus pressures, for maximum record protection and performance.

AUTOMATIC CUEING: No more accidents! With exclusive lever-switch arrangement on the turntable deck, the tone arm is lowered with a feather touch to the record, or raised at any point-of-play, *automatically!*

CONTINUOUSLY VARIABLE SPEED CONTROL: No speed restrictions! Dancing, calisthenics, language study, music instruction and accompaniment...whenever a slower or faster than usual speed is desired, it's there! The B61, 60, and 50 series provide 16, 33-1/3, 45, 78 rpm, *plus* all variations between 29 and 86 rpm.

... and there are more assurances of quality. Dynamically balanced heavy turntables up to a massive 73/4 lbs. Heavy-duty 4-pole motors life tested to insure stable driving speed under varying operating conditions. Wow, flutter, and rumble are kept to exceptionally low levels as a result of meticulous design and through the most modern testing methods. The tone arms with interchangeable lock-tight plug-in heads yield virtually resonance-free performance. Proper stylus contact angle and ball-bearing vertical and lateral suspensions of the arm provide for highest compliance tracking. All this plus the unique flexible operating facilities of these turntables add up to outstanding highfidelity value. The B60, \$49.95; the B61, \$59.95. PB6 base for these units, \$5.25

For complete specifications on the Bogen-Presto B Series and T Series TURNTABLES illustrated, write to:









MODEL 173-\$59.95



MODELS 174, 175 199.50. 1129.50



MODEL 168AH-(16") \$170.00 PAI TONE ARM-\$24.93



Prices slightly bigher in the West

AUDIO • APRIL, 1961

www.americanaladiohistory.com

1 000



Fig. 2. The Marantz Model 7 Stereo Console.

MARANTZ MODEL 7 STEREO CONSOLE

When in the course of events a new product comes out of the Marantz shop, all andiofans, including ourselves, become excited or at least very much interested. Experience with this line has taught us that anything offered under this trademark is well worth looking into. And, completely aside from the performance—about which more later—looking into is a good description, since the equipment is constructed in accordance with the most meticulous precision, and with an engineer's attention to detail throughout. While there are many fine amplifiers on the market, and while the concept and engineering on many makes may possibly equal the Marantz, there can be no question about the over-all quality of Marantz equipment from design, component, or construction standpoints.

of Marantz equipment from design, component, or construction standpoints. The Stereo Console, Model 7, is not very new—it has been on the market for about a year and a half, which is long enough to have been thoroughly proven in the field. And while almost any equipment can be made to work well on the day it leaves the factory, the real proof of the pudding is an evaluation of the performance of the same equipment a year, or two years, or ten years after the unit goes into service. In the nine years (about) since we first put an original Andio Consolette into service, not one single thing has been done to it in the nature of repairs or replacement.

pine in one single thing has been done to it in the nature of repairs or replacement. Be that as it may, each new item is just as earefully looked over as though it were a brand new product which had been introduced within the last week. To be sure, the Model 7 Stereo Console is not much more than a two-channel Audio Consolette—but why change the design radically if the original was so satisfactory in the first place? One or two things have been added, some left off, perhaps slightly less flexibility has been provided in the way of equalization. But the entire design philosophy of the Model 7 derives from the original Consolette. Since practically all records in use nowadays are LP's, wby provide for a wide variety of equalization eurves? Since contour controls are frowned upon by the purist, why provide one? And we must certainly add a mode control as well as a balance control if we are going to have stereo. And that practically completes the design of the Model 7.

Circuit Description

Ahead of the preamplifier section, four separate inputs are provided: microphone, two phonos, and tape head. After the preamplifier provision is made for four high-

level inputs: FM on one channel and AM on the other, FM on one channel and multi-plex on the other, and TV and Aux dupli-cated on both channels. Equalization is switched simultaneously with the inputs, with a rear-panel control making it possible to adjust tape-head equalization for a turnover anywhere from about 4000 eps to about 1300 eps, thus accommodating any curve from 7¹/₂ down to 1³/₄ ips. A lever switch offers three degrees of record equali-zation—RIAA, COL LP, and OLD 78—which is adequate for any record likely to be played on modern equipment. The same switch can be used with tape-head inputs to reduce the equalization below 100 cps as may be required by some machines. In the normal RIAA position of this switch, tape-head equalization follows the NARTB curve accurately, as required by most professional machines. In contrast to the original Consolette, the equalization is removed when switching to microphone; the older model required a change of both low- and highfrequency compensation in addition to switching the source.

The preamplifier section employs a 12AX7/ECCS3 with the two sections cascaded and one other triode section as a cathode follower. This provides a low source impedance for the equalizing feedback networks to the cathode of the first triode section so the feedback is applied to only a small segment of the cathode resistor. Thus most of the cathode resistor. Thus most of the cathode resistor in noise level in the first stage.

Shirt' This most of the theorem of the theorem of the selector is by-passed, resulting in a considerable decrease in noise level in the first stage. The "front end" is followed by the high-level sections of the selector switch, with the latter offering the five positions of MONO A, MONO B, A + B, STEREO, and STEREO REVERSE. These switches are followed by another 12AX7/ECC83 as a cascaded pair which drives the feedback-type tone-control networks. These are step switches with six boost and four cut positions on the bass controls and five boost and five cut positions on the black the base control networks are out of the circuit altogether, which is a desirable feature. The tone-control circuits are followed by the low-frequency filter switch which provides entoffs at 50 and 100 eps in addition to flat, and by rear-panel output-level controls which permit adjustment of the two channels separately. These controls feed two cathode followers which, in turn, feed the high-frequency filter switch with cutoff positions of 9000 and 5000 eps in addition to flat. The filters are LC networks employing toroid coils and suitable capacitors and damping resistors for smooth cutoffs.

Figure 2 shows the external appearance of the Stereo Console. The four large knobs at the left are the basic controls—SE-LECTOR, VOLUME, MODE, and BALANCE. The lever switches are, from left to right: tape monitor, phono equalization modification, low-frequency filter, and high-frequency filter. At the right are the four tone-control switches, with separate controls for each channel. The slide switch at the extreme right controls a.c. power to the built-in power supply and to five of the six a.c. receptacles—the sixth receptacle is unswitched.

Performance

Testing the Model 7 became quite a chore in the distortion department because our own IM equipment has a residual distortion of 0.2 per cent, and up to a 10-volt output no distortion was readable. Actually, the factory sets a maximum limit on IM distortion of 0.15 per cent at 10 volts out, and since it is not likely that anyone would ever use an output of more than 2 volts with typical modern amplifiers it may be said, practically, that the amplifier is distortionless. With the volume control at maximum, hum and noise measured 55 db below 1 volt on phono; at a volume control setting which resulted in a 1-volt output from a 5-mv input signal, the noise measured 73 db below 1 volt. On the high-level inputs the noise level was more than 90 db below 1 volt—a fantastically low figure for any preamp.

Frequency response was measured in every control position, and phono, and tape curves were within 1 db of the standard values throughout—and within less than 0.5 db from channel to channel. The volume control tracking was within 1.5 db down to 40 db from maximum. In short, the unit could almost be considered as suitable for use as a standard in every particular.

Construction

Figure 3 shows the rear panel, with the tubes being accessible without removing any portion of the housing. The tubes are carried on a flexibly mounted sub-chassis, and all leads to them are very flexible. To reduce microphonics of the low-level cables, caused by variations in expacitance between the internal wire and the shield, the low-level wiring is isolated from the side of the chassis with a sheet of poly foam. This is just one example of the high quality of construction throughout. Its performance is every bit in keeping with its handsome appearance. D-28

Fig. 3. Rear panel of the Model 7.



- not only the best, but the most complete line of long-excursion, infinite baffle, precision speaker systems...

LINEAR-EFFICIENCY SYSTEMS





THE OLYMPUS

infinite baffle system without peer

Sensational sight, sensational sound, remarkable bass, indetectable crossover, incredible transient response, transparent highs, smoothest wide-angle projection . . . Every superlative ever used to describe a precision transduction system has been applied to the new JBL Olympus. The system includes a new 15" Linear-Efficiency low frequency unit, the LE15; new high frequency driver, the LE85; new slant plate acoustical lens, exponentially-tapered horn, and new dividing network. All unite to reproduce sound so clean, so smooth, so intact that the Olympus is destined to establish a new standard for this type of system. The free-standing, trim, beautifully-proportioned enclosure is available in all JBL wood finishes and with choice of carved wood or fabric grille.

FINEST QUALITY COMPACT LINEAR-EFFICIENCY SYSTEMS





THE MADISON



THE DALE

THE JBL MINIGON

Aristrocrat of bookshelf-size speaker systems, the JBL Ranger-Minigon provides integrated stereo through radial refraction, the same patented method used in the fabulous JBL Ranger-Paragon. Minigons accommodate either LE8 full-range units or JBL Model S5 two-way systems. Grille may be either the unique louver assembly shown here or fabric.

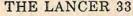
THE JBL MADISON

An exquisitely-styled minimum volume enclosure, the Madison reflects the Danish design influence and is especially popular in oiled teak or walnut finish. Finished four sides and front for vertical or horizontal placement. Takes the LE8 speaker or S5 system.

THE JBL DALE

A timeless, elegant, modern design with removable legs and hangers on back (also on Madison) for wall mounting. Finished four sides and front. All finishes and grille cloths available.

HIGH QUALITY, LOW COST COMPACT LINEAR-EFFICIENCY SYSTEMS



It is possible to offer typical JBL precision response, fine cabinet craftsmanship, and lasting-listening satisfaction at a lower price than ever before by making a simplified enclosure, longer production runs, limiting choice of finishes, using one grille, and providing somewhat less flexibility. The Lancer 33 is a ducted acoustical enclosure with an LE8 eight-inch, full range speaker, Lancer finishes are those most frequently asked for—tawny walnut, oiled walnut, dark mahogany, ebony, and pumice. Grille cloth is beige linen-weave.

THE LANCER 66


Similar in appearance to the 33, the Lancer 66 is a "buttoned-up" enclosure with a two-way, dividing network system with an LE 10 and new high frequency unit. Performance is remarkably smooth and transparent, Lancer speakers are factory installed.

and for building in... THE JBL WILTON

Unfinished, the Wilton is furnished with either the LE8 or S5 system factory installed. Offered with either a flush grille or overlapping grille for use when built into a wall or partition.

Whatever your choice ... exponentially-tapered horn, bass reflex or infinite baffle system ... you'll find your ideal speaker in the extensive JBL line. Write for complete catalogue.

JBL products are manufactured by James B. Lansing Sound, Inc., and marketed by JBL INTERNATIONAL Los Angeles 39, Calif.



WEATHERS 2-SPEED TURNTABLE AND PICKUP, MODEL K-834

The Weathers Model K-834 is a complete The Weathers Model K-834 is a complete turntable and stereo pickup system which requires no more than a power amplifier and speaker system to play both 33¹/₃- and 45-rpm records with RIAA equalization. Unusual as this sounds, the pickup system contains an RIAA equalization network plus sufficient amplification to drive most high-quality amplifiers. High-quality is specified because it would be decidedly in-congruous to associate this superb mechan-ior with least that the best m with less than the best. At this point it would be worthwhile to ism

At this point it would be worthwhile to digress momentarily and consider the mean-ing of adjectives. For example, in the pre-vious paragraph we used the adjective "superb." Obviously this means we think highly of the subject noun—but still it does not define quality as clearly as we would like Contribut there are no on the form would like. Certainly there are many first rank turntables and pickup systems avail-able nowadays, any one of which would qualify for the adjective "superb," but one need only take a brief glance at these units to realize that there are quality and other significant differences even between them. This glance would reveal, for example, that there is a "plus" factor inherent in the Weathers approach which promises long and trouble-free operation in addition to "superb" performance. Most probably, close examination of other "superb" units would reveal individual "plus" factors. The point of all this is that this Weathers system is better than a single adjective could

encompass. Well, so much for adjectives-

The Turntable

For a turntable of this quality, the Weathers is probably the least space-hun-gry unit of any we know. The primary reason for this compactness is the extremely light turntable platter and the resultant small drive motors required. Most of you are undoubtedly familiar with the new approach to turntable design indicated by these facts; the turntable is actually very light although it is relatively massive when compared with the rotor of the motor. This unit differs from others we have seen, however, in that it is a 2-speed unit. Two small, precision, clock-type motors are utilized, one each for the 33¹/₃- and 45-rpm speeds. The motors are selected, and turned on, by

a lever which rotates the selected motor puck into contact with the rim of the platter, at the same time tripping a mercury switch to supply power to the motor. In op-eration, the platter rotates on a spindle with a polished spherical bearing surface on either end. Each spherical surface rides on a thrust bearing which is housed in a brass spindle housing as shown in Fig. 5. The spindle is about $\frac{1}{2}$ in. in diameter and is centerless ground to provide a highly accurate bearing surface which is matched by the precisely bored hole in each brass spindle housing. In fact the fit is so precise that we experienced difficulty in re-

precise that we experienced difficulty in re-moving the spindle from the housing—al-though it rotated freely. An advantage of the lightweight platter is the relatively short delay required to at-tain operating speed—less than ¾ of a revolution. This, coupled with the fact that the motor will rotate backwards, makes it extremely easy to "cue" with this turntable. One need only rotate by hand until a particular location is reached, back off 54 of a turn, and release on "cue."

The Pickup System

Some years prior to the introduction of the turntable principle described above, Weathers introduced the now well-known FM pickup system. Although the present pickup system, Model PS-11, operates un-der a different principle, it nevertheless is clearly the brainchild of the same father -both are unique solutions to the pickup problem.

The PS-11 system includes a carved walnut viscous-damped arm, a capacitance-type cartridge and a polarizing power sup-ply with high-level (1 volt) RIAA equal-ized output or low-level (8 mv) unequalized The arm, because it is viscous output. output. The arm, because it is viscous damped, descends gradually to the record surface when released. This prevents dam-age to both the stylus and the record due to the pickup accidentally dropping. More important, it prevents the pickup from "skipping grooves" when the turntable is subjected to mild shocks. In addition it is great fun to amaze your friends by casually flipping the arm towards a particular sec-tion of the record and walking away as it

settles gracefully and gently. The capacitance-type cartridge is the newest addition to the system. It contains a pair of ceramic capacitor elements, coupled through a soft linkage to the stylus



Fig. 4. Weathers 2-speed turntable and pickup, Model K-834.

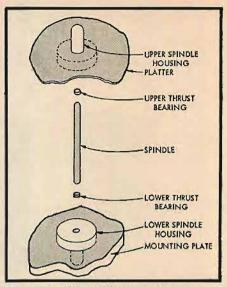


Fig. 5. Spindle and housing for Weathers turntable.

armature. Movement of the stylus stresses the elements, varying their capacitance, and hence the low-voltage d.c. charge applied to them from the polarizing supply. The varying voltage is then amplified and equalized (or fed through) in the polar-izing supply. The cartridge is extremely izing supply. The cartridge is extremely easy to remove and replace and is very small compared with most cartridges one sees about. Of course, considering the size of the required polarizing supply, the total space required is considerable, except for the saving fact that the "box" may be mounted beneath the motor board. The "amplified bridge" eircuit in the polarizing supply is responsible for taking the high source impedance of the capacitor-type pickup and reducing it to the low-impedance level required by a conventional preamplifier phono input. We must admit that we were not able to discover how this was done since the heart of this circuit is

was done since the heart of this circuit is a scaled module, and we managed to over-come our natural inclination to "open it up." Suffice to say that it does work. The stylus force of the unit we tested was 1 gram. The manufacturer claims that

was I gradi. The manufacturer chains that it can operate well at $\frac{3}{4}$ gram. The "secret" is in the extremely high compliance and low moving mass. Of course this not an unmixed blessing—the stylus must be kept scrupulously clean, even to the extent of using a special solution to clean off the normal accumulation of wax as well as dust. At one point in the test we eliminated some very puzzling distortion by simply cleaning the stylus. On the other hand, the increased record life is well worth the slight inconvenience of periodic "tip cleaning.

Performance

Now we are at the crux of the matter-how well does this system perform? First let us dispense with the obvious-the Weathers Model K-834 meets, or exceeds, its published specifications, which are quite excellent: frequency response plus or minus of the system of the s 1 db from 20 to 20,000 cps; channel separa-tion 35-40 db from 20 to 15,000 cps; dis-tortion unmeasurable using standard test records; and so on. In reality there is much more to this system than would be indi-cated by these retings and acter. Putting that another way—it faith-fully reproduces the recording without add-ing the slightest amount of coloration.

In sum then, the Weathers K-834 2-speed turntable and stereo pickup system truly is a professional instrument. D-29

a touch of Crosby...

The 680. 28-watt stereo preamp/amplifier is small in price but a giant performer. Includes advanced design and control features—pushbutton source selection, too—found only in units costing far more than its low, low \$119.95... including enclosure.






Prices Slightly Higher West of Rockies

The R80. An 80-watt stereo receiver that is simplicity to operate and beauty to behold. Filled with avant garde performance features — including front panel Multiplex dimension control to eliminate the possibility of obsolescence — yet priced at \$375.00. Optional enclosures.



The 650. Complete 28-watt stereo receiver, modestly priced but expensively featured—so handsomely compact, it's been called "stereo in a nutshell". Out-values any other receiver made — in appearance, performance and cost — just \$219.95. Optional enclosure.



Using the know-how and technology normally reserved for military electronics, Murray G. Crosby has created an outstanding line of stereophonic high fidelity components for the home music systems of the most discerning patrons of the art... and priced for enjoyment.

stereo » Crosby

Crosby Electronics, Inc. a subsidiary of Crosby-Teletronics Corporation, Syosset, Long Island, N. Y. Manufacturers and designers of stereophonic components, speakers and the Crosby Compatible Stereo FM Multiplex System.

AUDIO • APRIL, 1961

ALTEC "CARMEL" SPEAKER SYSTEM, MODEL 838A

The Altec "Carmel" speaker system shown in Fig. 6 is a two-way system containing two 12-in. (Model 414A) highcompliance woofers plus an S11B sectoral horn driven by an 804A high-frequency driver. On the surface these statistics are relatively meaningless unless one is familiar with the long line of fine products which have characterized the Altee name over the years. Not flashy or extravagant, but instead conservative, substantial, and of high quality. In our modern search for "bests" (best performance, best buy, and so on) it is both refreshing and reassuring to come upon a company which calmly and forthrightly advertises the performance characteristics of its products without resorting to attention-catching adjectives. Apparently they are willing to let the product be its own best salesman.

That brings us right back to the Carmel speaker system—a system built by a manufacturer with a reputation for fine products. Of course this is a fine system. We would, however, like to call special attention to the appearance of the system—it is an excellent example of clean modern design. In all probability it would be a handsome addition to almost any modern home with sufficient space.

Actually it is not a small unit, but of course this is inevitable when one considers the two 12-in. speakers contained within. Also it is rather difficult to achieve the fullbodied bass exhibited by this system with insufficient eabinet volume. Not necessarily impossible, but certainly difficult. This is not meant to imply criticism of bookshelfsized systems—they have distinct value and function in the small rooms so commonly found nowadays. Although most of them certainly do not reach the depths of bass that the Carmel and other larger systems do, it is really questionable whether the capabilities of the large system would be fully realized in a very small room. Of course we are talking about a room wherein the dimensions are less than the wavelengths involved.

The Speakers

For this Carmel system, Altee has brought forth several new items. First of all, the Model 414A woofer is a new entry that features a "controlled linear excursion" cone similar to the well-known Model 803B. Secondly, the 811B sectoral horn is driven by a new high-frequency driver, Model 804A, which appears to be an updated Model 802 driver. It should be noted that there is a difference in the sound produced by horns such as the 811B and other currently available high-frequency reproducers. None of these systems is inherently "better" than the others—it is really a matter of personal taste as to which type of sound is "best" in your home. We will state, however, that to date horn-type sound is our choice.

The crossover frequency is 800 cps and is accomplished by means of an Altec Model 800E dividing network. All of the speakers and components mentioned are available separately for those who already hace appropriate enclosures or like to "build in."

Performance

The Carmel speaker system achieves natural, full-bodied sound with a rich nonboomy bass region. Although most of us are more interested in the sound emanating from a speaker system than in its vital statistics, this system is guaranteed by the manufacturer to have a frequency range from 30 to 22,000 eps. Of course most of us would be hard put to disprove, or prove, the frequency range of a loudspeaker system—not many homes contain anechoic chambers.

As we all know, it is quite possible to have a system with wide frequency range which does not sound as well as the specifications might indicate. In many cases this is due to an inadequate midrange. The midrange, or "presence" region of the Carmel system is particularly fine—the overall effect is of extreme naturalness. We got the distinct "feeling" of the concert hall as we listened—which is all the more remarkable since we are constrained to lowvolume levels most of the time.

Summing up then, the Altee "Carmel" speaker system is an excellent sounding and appearing unit which is ideal for those with sufficient room and a "midrange" budget.

ALTEC ENCLOSURE MODEL 854A AND DUPLEX LOUDSPEAKER MODEL 605A

The Model 854A enclosure is shown in *Fig.* 6, it is the enclosure used in the Carnel system. As we said previously, while discussing the Carmel system, it is a very handsome box. Available in either walnut or mahogany finish, it comes with the modern round legs shown, or it may be purchased with a traditional base at a small additional cost. The dimensions of the enclosure, excluding legs, are $35 \times 24 \times 18$ inches. Although not readily apparent from the photograph, the grille cloth follows a slight curve, providing an attractive threedimensional effect. The over-all construction of the enclosure is extremely sturdy.

dimensional effect. The over-all construction of the enclosure is extremely sturdy. The Model 605A loudspeaker is the heir to the well-known Altee Model 604 in all its forms from A to C. Essentially it consists of a 15-in. low-frequency reproducer mounted on the same frame with a horntype high-frequency unit. The low-frequency speaker features the Altee "controlled linear excursion" which essentially indicates a high-compliance suspension system. Cone resonance of this speaker is 25 cps which indicates why it handles low bass notes effectively. It utilizes a copper ribbon 3-in. diameter voice coil and a 2¼lb. magnet. The high-frequency section employs a professional-type multi-cellular horn which produces a 40-degree vertical and 90-degree horizontal sound distribution. The 1¾-in. aluminum voice coil of this section is edge-wound for high efficiency. Magnet weight is ½ lb. Frequency range of the 605A is 20 to 22,000 cps; impedance is 16 ohms, including the 1600 cps crossover network; power handling capacity is 35 watts. Now that we have described the 854A and the 605A separately we will not them

Now that we have described the 854A and the 605A separately, we will put them together and see how well suited they are to each other. Without further ado we will reveal that they make a very happy marriage. In many respects it is quite close in sound to the Carmel system previously described—the main area of difference being in the midrange. This system is a little thinner in the "presence" region. Of course, it really is unfair to pit members of the same family against each other, especially big brother versus little brother. Considered by itself, as a reproducer of sound, the 605A in the 854A enclosure achieves excelleut sound. It is a good choice in its price category. D-30



Fig. 6. Altec "Carmel" speaker system, Model 838A.




Fig. 7. Altec Model 605A duplex speaker.

AUDIO • APRIL, 1961

WHAT IS THE SECRET OF MAKING A SATISFACTORY MULTI-WAY SYSTEM?

The prerequisite, of course, is that the individual loudspeakers used are of high-performance type. The woofer, squawker and the tweeter must be capable of faithfully reproducing the sound range for which they are respec-tively responsible. Another important factor is that the loudspeakers used are factor is that the loudspeakers used are well-balanced in the matter of tone quality and efficiency. Otherwise, full effect of a multi-way system can never be achieved.

PIONEER woofers, squawkers and tweeters are acclaimed highly for their efficiency and high tone quality. Moreover, their performances are well-balanced in every respect. When you are making a multi-way system, do not forget to collect a complete set of PIONEER hi-fi loudspeakers. You will be sure to obtain sound reproduction from the dynamic bass to refreshing treble that will charm you to your heart's content.

12-inch Woofer PW-30C

Voice Coil Impedance: 8 or 16 ohms Resonant Frequency : 35–50 cps Frequency Range : 30–4,000 cps Power Input Sensitivity Total Flux Flux Density

20 watts 105 db/watt 220,000 maxwell : 10,000 gauss

6½-inch Mid-Range Speaker PM-16B

oice Coil Impedance: 8 or 16 ohns csoriant Frequency : 360-420 cps requency Range : 400-6,000 cps Power Input Sensitivity Crossover Frequency

25 watts 25 warts 104 db/wart Low; 500-800 cps High; 2.000-5.000 cps 65.000 maxwell : 10,400 gauss

Total Flux Flux Density.

Horn Tweeter PT-4 Voice Coil Impedance: 8 or 16 ohms Catoff Frequency : 1,500 cps Frequency Range : 1,500-16,000 cps Power Input : 20 watts Sensitivity : 405 db/watt Crossover Frequency : over 3,000 cps Total Flux : 22,500 maxwell Plux Density : 4,000 maxwell Flux Density

: 14,400. gauss

FUKUIN ELECTRIC, LIMITED

5 Otowacho 6-chome, Bunkyoku, Tokyo, Japan

The PIONEER now offers you its crossover net-work DN-5, DN-6 or DN-7 for making a multi-way system. Any one of these is guaranteed to give you complete satisfaction.

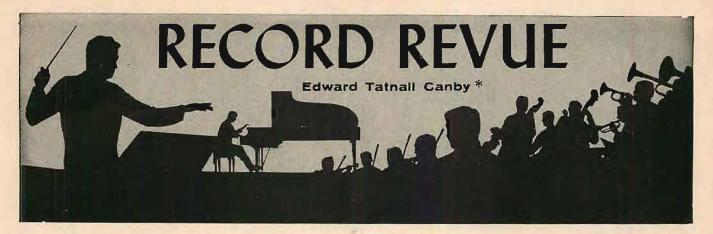
PT-4

PW-30C





SUGGESTED LIST PRICES: AFLP and DFM Series-\$4.98; AFSD and DFS Series-\$5.95 For FREE catalogues of stereophonic and monaural LP albums and 2- or 4-track tapes: Dept. A4 AUDIO FIDELITY INC. • 770 ELEVENTH AVENUE • NEW YORK 19, N.Y.



MORE WORDS AND MUSIC

Christmastide, Midnight Mass (Gregorian Chant). Monks Choir, Benedictine Abbey St. Martin, Beuron

Archive ARC 73142 stereo Christmastide, Third Mass. (Same). Archive ARC 73143 stereo

Archive ARC 73143 stereo The restoration of living Gregorian chant, the foundation of our Western music, is one of the by-products of the present return to "authenticity" in music of the past. Here are two complete sung Masses (the printed col-lection of Gregorian music runs to a thousand pages, and each page takes perhaps ten min-uites to sing), rendered by those who are most intent of such music in its proper "home" at-mosphere, a religious institution where the music is still official and part of dally wor-ship. This extra sense of urgency and truth is quickly apparent, for these monks are not "performing," in spite of mikes. They are car-rying forward their very life itself. Given technical proficiency, this is authenticity to a degree!

rying forward their very life itself. Given technical proficiency, this is authenticity to a degree! These Mouks are proficient all right, and their abbey has a lovely resonance, of stone walls, ages old. The "solo" voices sing rather on the slow side, a bit didactically (other schools of Gregorian move faster) but the texts are the clearer. Subtle differences of this sort, as between these and, say, the originat-ing Solesmes Gregorian out of France, are for close students of the chant to rejoice in—the more one knows of the details, the more fas-cinating is the music. True, for most of us Gregorian at first sounds all alike and utterly monotonous. But then, so does any music in a style that is unfamiliar. Gregorian, within its own world, offers an endless subtlety of expression, incredible ! As I say, it was the very foundation of our Western musical development, and its potency is no less now than in the dim past. Some slight pitch discrepancies between sec-tions here are doubtless due to tape editing, splicing together musical passages sung at dif-ferent times. The music is, of course, unac-companied throughout.

The Mass. Sung in Gregorian by Canon Sydney MacEwan and Choir of Church of Santa Susanna. Book included.

Columbia KL 5311

This elaborate album, a handsome illustrated book and an LP disc, was released last year. The record presents the complete con-tinuity of one Mass, for the 21st Sunday after Pentecost, with occasional spoken words, a large amount of chanting upon a single tone (psalm tone, if I am right) and segments of Gregorian music including the familiar "Orbis Factor" Kyrie. The book contains the texts, in large type, with a description of the actual procedure in red Italics set between the Latin and English, which are in parallel columns. Also, three excellent articles of explanation including one by the ubiquitous Bishop Fulton

* 780 Greenwich St., New York 14, N. Y.

J. Sheen on the meaning of the Mass. There is wonderfully interesting material on the his-tory of the Mass—including such odd items as the close relationship between the Mass and the Hebrew Passover supper and the fact that the priestly clothing is virtually the same that a Roman citizen of importance would have worn in the later Roman period, the Second or Third century, all this in the plece by Monsigner J. J. Dougherty. Edward L. Jamie-son writes of the quality of the Mass in read-able and even humorous terms, with more oddities such as the laws of the Church that

cover every known emergency, in case some-thing should go wrong during a Mass, from sudden death, flood, and enemy invasion to the situation in which a spider might fall into the chalice after the wine is blessed. (The priest has to drink anyway, if he can do it without getting sick) getting sick.) The music, I should say, is a bit on the logy

side. The priest sings very slowly, to make clear every word of the text, but takes forever in the process. (Most local priests rip along at ten times his speed.) The choir sings ac-curately but with a trace of steady beat,

DON'T MISS THIS PAIR!

Moussorgsky-Ravel: Pictures at an Exhibition. NBC Symphony, Tosca-**RCA Victor LME 2410** nini. **Electronic Stereo**

It's good. It works! With one swoop (though it took many months of prepa-ration) RCA Victor has brought Tosca-nini back yet once again for a new "run" and this time the hi fi competition really is met on an equal stereo level—though nobody would have believed it. I won't say that every stereo ear will

I won't say that every stereo ear win be fooled by these discs into thinking the Old Man must have known all about stereo ahead of time. But, with a slightly apparent artificiality of effect, the new product nevertheless falls squarely withproduct nevertheless falls squarely with-in the acceptable area of positive, con-structive stereo usefulness. It's the more astonishing to hear this smooth, clean authoritative "stereo sound" when one thinks back over the series of almost-disasters on the technical side that have marked the long history of Toscanini recording. From the wet-blanket, padded-cell Studio 8H days to the early and not very pleasant electronic "enhancements" cell Studio 8H days to the early and not very pleasant electronic "enhancements" that attempted to put life into the Tos-canini sound, they have been strictly so-so at best, these sound-manipulations. A whale of a lot has happened to elec-tronic wizardry since then, and this time it shows to top advantage. I repeat, ab-solutely top

it shows to top advantage. I repeat, ab-solutely top. For the modestly "right" sound of these discs is, you may be sure, the thoughtful and enormously intelligent result of compound electronic dickering that, given a trace of the hairbrained, given even a faint suspicion of narrow-ness in the viewpoint, could have led to unthinkably monstrous and hideous sound! It's not how much has been done, but how little, and how expertly. I keep thinking, here, of French cook-ery. The secret of culinary greatness, as with electronic treatment of music, is in an almost intuitive exactitude and complexity—a tiny pinch of this, a wee trace of that, mixed by a master (or a group of team-masters). No printed

Respighi: Fountains of Rome; Pines of Rome. NBC Symphony, Toscanini. RCA Victor LM 2409 **Electronic Stereo**

recipe can produce foolproof French eating, or the famous chefs would long since have sold out and gone to pasture. No electronic formula and especially no produce this simulated stereo. It is right-y a result of many combined approaches, a welter of equipment used with micro-scopic fuesse, by ear and variably, as the music itself progresses. A slip of the funger, a touch on a wrong pot, and the whole thing would instantly be grotesque. Wat to try? You'd better get the rec-ords quick, and for the details of engi-neering read Bob Darrell's account of the varying electronic factors in the "stereo" recipe, including dashes of phase dut of phase feed-in (my own term) all variably applied from moment to moment unit score in hand.

variably applied from moment to moment with score in hand. Ves, things come from left and right, audibly. But what is far more important is that the *whole sound* is audibly spread out between the speakers and beyond them in each direction (where the mono sound would center as a blob in the mid-dle) and, even better, the added hall reverberation—a lot of it—is "stereo" too, instead of merely mono reverb, so that the all-important stereo sense of music within a space is simulated along with the right-left spread of the actual instruments. I'm 100 per cent enthusiastic and it's

instruments. Tm 100 per cent enthusiastic and it's the first time I've felt that way about an RCA development for quite awhile. This time they've got something, and more power to them. More sales too. Nothing like modernizing the dead, for up-to-date competition with the living. P.S. Don't fail to note that a big part of the new Toscanini impact is the newly silent surfaces and the higher fi of the sound-copy, in spite of the added elec-tronic elements. These will probably rate well above the originals even when played mono. Progress marches on !

which is not to be desired. Their vocal tone color is somewhat dull. The traffic of modern Rome can be heard faintly in the background. Still, an authentic and authoritative work of its type, this disc, and good for all, not only Catholics, Excellent educational material, I'd say.

Handel: Ode for St. Cecilia's Day 1739. Addison, McCollum, Rutgers Univ. Choir, N. Y. Philharmonic, Bernstein.

Columbia MS 6206 stereo (mono: ML 5606)

This second of Handel's Odes for St. Cecilia, not to be confused with those by Hen-ry Purcell, is in that peculiar British tradition ry Purcell, is in that peculiar British tradition that celebrated the lady patron saint of music each November 22nd with an elaborate musi-cal work for solos, chorus, and orchestra, set to texts by the big poots of the day, praising assorted aspects of the art—"The soft, com-plaining flute/In dying notes discovers/The woes of hopeless lovers. . ." This sort of poetry was considered great at the time; we today can at least admire its aptness for musical purposes. This is a very New Yorkish performance,

mixed-up, thoroughly provincial, zany in style. full of incongruities, yet on the whole it adds up to a pleasantly musical experience-if you aren't too bothered by details. The performance has the big-concert feel to it, the Carnegie Hall approach, much too big for the music itself; and yet in the recording some elements of the music are, inexplicably, intimately close, as though in a living room music recital. Bad

as though in a living room music recital. Bad recorded balance—and not very happy balance of instrumental forces either, as presumably used for the actual concert performance. It is not a good thing to release these big-scale local concerts in recorded form. There's no excuse and no reason for the big-hall sound here, nor the big-audience drama (uncomfort-able at too-close range), in music that does not require it, nor for the larger forces needed to project to the concert audience of thou-sands. The recorded medium has nothing to

GRADO "Truly the world's finest..."

AN IMPORTANT MESSAGE

We take extreme pride in introducing a new series of electrodynamic, moving coil stereophonic phonograph cartridges which are destined to completely revolutionize stereo record reproduction.

From these cartridges you the audiophile will realize the softest, smoothest, most effortless sound you have ever heard.

The disastrous distortions due to overcut records, the harsh, strident, plastic resonant type stereo sounds are now a thing of the past.

These cartridges designated "THE CLASSIC SERIES" will track the most violently complex recorded passages put on records, whether they be on the inner or outer grooves. Your records will assume a clarity of sound and lack of

distortion beyond your wildest expectations. The complete lack of surface noise is almost eerie, the tremendous dynamic range and bass response will leave you breathless. The highs have an infinite quality that makes you suspect a somewhat lack of highs until they blossom forth with a smoothness that completely defies comparison. The superb transient separation is such that a dimensional quality is achieved even with solo recordings.

For a most rewarding experience, listen to the truest of all sound the . . .

GRADO CLASSIC SERIES STEREO CARTRIDGE audiophile net \$37.50 **CLASSIC LABORATORY SERIES CARTRIDGE** audiophile net \$49.50 LABORATORY SERIES TONE ARM \$39.50

For further information write: GRADO LABORATORIES, INC. 4614 Seventh Ave., Brooklyn 20, N. Y. • Export – Simontrice, 25 Warren St., N. Y. C. do with all that, which is in effect a local problem.

A performance like this is fine in New York's own Carnegie Hall but it stacks up unfortu-nately against its international recorded comnately against its international recorded com-petition in the neutrally placeless and time-less recorded medium. Stylistic standards for such music are more rigid by far on records, and rightly, than in the case of special local concertizing—even in New York. There is much to disturb and distress, then, for all who are generally familiar with this type of Eighteenth century music on fa violin

the meaningless bouncing statcato of a violin obbligato solo, the ultra-close bleat of Bruce Prince-Joseph's organ, badly balanced (Prince-Joseph can make any organ sound Baroque, Joseph can make any organ sound Baroque, or Adele Addison's unfortunate "shake" (trill), where blead gradie there a trill Violate (trill),

or Adele Addison's unfortunate "shake" (trill), more like a gargle than a trill. Handel calls for it again and again and she obliges. (But even so, she's the most musical Handel singer in New York.) You'll be annoyed by a too-distant flute (why?), the overly loud and too-close sound of plucked strings in the lute-accompanied aria (why?), by the college kids, who sing on the boisterous side, like a good college choir (they can't help it) and, again and again, by the unnaturalness of the whole recorded effect. Distractions galore, contributing to the judg-ment that this really is not a good recorded ment that this really is not a good recorded performance,

And yet the music itself is so delightful, the prevailing spirit so genial, the musical feeling so warm—style or no style—that I'm ready to take it all back and recommend the record as a fine buy. It really is, in its pecu-liar war liar way.

Orff: Carmina Burana. Petrak, Presnell, Harsanyi; Rutgers Univ. Choir, Philadelphia Orch., Ormandy.

Columbia MS 6163 stereo (mono: ML 5498)

(mono: ML 5498) Now here's a concert performance that de-served to be transferred to the recorded me-dium. This is a modern work, intended for this very type of big, concert-hall performance with large orchestra, and like many a modern plece it is as apt in its sound for recorded effect as it is for live listening. It can be transferred bodily from concert hall to discs with maximum impact and no changes at all. This is a crackerjack version of the strangely sophisticated - primitive rhythm - piece. It'll knock you over, whoever you are; it knocks everybody over, and over again. There isn't any dissonance, no development, no harmonic evolution and modulation, no twelve tones, no chromatics. It's all in one key and there are only about three chords, all the same ones over and over again. It just sits and jiggles in one place—but what a tantalizing sort of piggle! Wonderhul orchestral tricks add to the inpact. impact.

The Philadelphia under Ormandy is just the organization to promote this slick, stylized, elegantly simple music and the Rutgers students have exactly the right brassy momen-tum to keep it youthful and zesty. The solo singers are transported-they must have been amazed at their own eloquence under the Orff magic.

Bach: Cantata #12, "Weinen, Klagen, Sorgen, Zagen; Cantata #29, "Wir Dan-kin Dir, Gott." Devrath, Dermota, Rössl-Majdan, Berry, Wiener Kammerchor, Vienna State Opera Orch., Wöldike.

Vanguard BGS 5036 stereo

Here is some first-rate Bach-and if Van-Here is some first-rate Bach—and if Van-guard's popular demo recordings of war horses and chestnuts can pay for the cost of this sort of high quality recording (with its inherently limited sales), then more power to the demo, and the cornier the better ! Whatever else Vanguard puts out, whether you like it or not, you must admit that this company is still very much in business where others have de-parted, and it has kept its quality catalog in-tact, too, over these many years. The fact contatas are oddless even though

The Bach cantatas are endless, even though a good third of them were lost after perhaps only one original performance back in the 1720's. They are always dogmatic in a sense,

because they were part of a long and rigorous Sunday service (four hours) and their role was strictly business-like, to help with the Sunday message. You will always hear that aspect in them, if only in their length and complexity. But, as always with old Bach, the divine inspiration soars above the weekly chore-work, the local business-of-the-moment in Lutheran terms. One of these cantatas, for instance, has the original version of the in-effable "Crucifixus" of the B Minor Mass, here Sorgen, Zagen of the is almor aniss, here sung to a German text, the Weinen, Klagen, Sorgen, Zagen of the title; hearing it you will marvel at how much greater the very same notes are in their later impact as the expres-sion of the Crucifixion itself, followed by the Resurrection. What an opportune imagination, on such an incredibly imaginative plane! That's what makes a Bach, or a Handel, an ear for a good thing in a good place.

The performance is Vienna's best, tempered and heightened by the Danish conductor Wöldike, who seems to be able to un-leaden the Viennese, bringing out their high musical sense as they often can't do themselves. Note especially the disciplined and eloquent singing of the Vienna Chamber Choir, alias the Wiener Kammerchor.

There are more records in this series, if you enjoy this one.

Bach: Cantatas "Liebster Gott, wann werd' ich sterben" and "Es ist dir gesagt, Mench, was gut ist." Buckel, Haefliger,, Töpper, Engen, Munich Bach Chorus, Orch. of the Ansbach Bach Week, Richter. Archive ARC 73145 stereo

(mono: ARC 3145)

No doubt about it, Deutsche Grammophon's No doubt about it, Deutsche Grämmophon s stereo is the very best in the European style (probably with crossed-mike or M-S type technique), a modest but pervasive effect in this case, reproducing with startling realism the sense of the inside of a church, orchestra and solos in the foreground, choir of men and boys at the rear and sides. The Archive Series, the only open-ended survey of history on records goes on and on

The Archive Series, the only open-ended survey of history on records, goes on and on through the endless material available in its assorted "Research Periods," looking as stuffy and academic as ever on the outside (those yellow covers and blue data sheets), as full of inside life as always—and as full of ups and downs, too. This is an "up" recording, definitely, I'd call it 90 per cent perfect, which for a Bach Cantata is at least equal to 300 per cent in any ordinary music. The Cantatas, work-pieces as they were for a very specific situation on a very local scene, are extremely difficult to put into timeless and international terms. It's only in recent years with our acceptance of "authentic" restora-tions (rather than the formerly attempted "modernizations") that these superb works could make much sense to us at all in their complete form. Even now, of course, the in-tervening parts of the Sunday service that separated the cantata sections are missing, giving them a lumpier effect, like a TV play without the commercials. (The Lutheran serv-ice had an almost parallel intensity of sheer persuasion, for slightly higher ends.) No use describing a Bach work in detail ! One of these is an earlyish piece, which means, oddly, that it is full of unusual devices, things that are unexpected in Bach, high colors, much variety. Note the 24 successive peeps of a flute, again and again, denoting the passage of time towards that desired death mentioned in the title. The other work is later, i.e. more

a nuce, again and again, denoting the passage of time towards that desired death mentioned in the title. The other work is later, i.e. more in familiarly solid, dogmatic, concentrated Bach style, with big fugues in the chorus, lots of "runs" in the solo voice parts. (The alto can't go fast enough and the orchestra has to slow down for her.)

can't go fast enough and the orchestra has to slow down for her.) All is authentic and the playing is tops, except perhaps for a too-marchlike beat, com-mon enough in Bach. Only the solo voices arc, necessarily, uncomfortable approximations of what must have been wanted in vocal terms by the old man hinself. They do pretty well, even so, and the recording is unbelievably clean and realistic in fits treatment of them. See also a companion release, ARC 3144 (I have it in mono) and numerous carlier discs in the series. all rating high in successful can-

in the series, all rating high in successful cantata-projection.

NO BETTER SOURCE FOR SPECIALIZED TRANSFORMERS THAN THE EXPERTS AT EERLESS

Since 1935, Peerless has been the pioneer — designing and manufacturing transformers of the highest reliability to most-exacting specifications of the electrical and electronics industries. A policy of creative engineering, precision construction and rigid quality control has given Peerless acknowledged leadership - particularly in the design of specialized units. Pioneering in miniaturization, Peerless has also established the industry standards for reliability in sealing and ruggedness of packaging. Products range from units 1/10 cubic inch to more than 20 cubic feet, from fractional voltages to 30,000; from less than 1 cycle to almost a half megacycle; in 1, 2 and 3-phase or phase-changing configurations. Constructions cover the range from open-frame to potted, hermetically-sealed and vacuum-impregnated units. Whatever your transformer needs, Peerless can design to your specification and deliver in quantity. In addition to the units shown here, Peerless has solved these special problems:

> Miniature Inductance Unit, 4.85 henrys (±7%) at 150 ma, DC Miniature 400-cycle Filament Power Transformer for airborne operation Miniature Power Transformer, 3-phase, 400 cps to 1, 2 and 3-phase Miniature Audio Input Transformer, low-level input Miniature Hermetically-Sealed Output Transformer, 400 cps, high level

LOW VOLTAGE, HIGH CURRENT AUDIO **OUTPUT TRANSFORMER 16595**

Single-phase, oil-immersed unit rated at power level of 26KVA. Frequency response of ±.5 db from 20 cps to 5 KC. Above resonant frequency, at 28 KC, attenuation slope and phase shift are smooth and without irregularity. Suited to such applications as driving high-power shaker tables.





20-20 PLUS SHIELDED INPUT TRANSFORMER K-241-D

Small size for such superb performance. Frequency response, 1 db: 10 to 25,000 cps. Primary balanced to attenuate longitudinal currents in excess of 50 db. Secondary may be used single-ended or in push-pull, Electrostatic shield between primary and secondary has 90 db electromagnetic shielding. Maximum operating level, +8 dbm.

Whatever your transformer needs, Peerless engineers can design to any military or commercial specification and manufacture in any quantity. See REM for complete catalogue of standard units or write for information to Dept. A-4-PE.





DM-173-T

HIGH EFFICIENCY TAPE WITH IMPEDANCE SWITCH SYSTEM DYNAMIC MICROPHONE

> 28 18 0000-a- 3cB 73 all (400 ohm at 1 800 ofs) 860 ohm at 30h ohm convertible 45 dats a 135 m/m hog Directional

PRIMO COMPANY, LTD. 2043 MURE, MITAKA-SHI, TOKYO, JAPAN

DM-172

Beethoven: Ninth Symphony. Sutherland, Procter, Dermota, Van Mill; chorus, L'Orch. de la Suisse Romande, Ansermet. London CS 6143 stereo

The Ninth on one LP is now perfectly feasible, with but one necessary sacrifice, the cut-ting in two of the slow movement. There isn't a whisper of distortion on this disc from beginning to loud and boisterous ending, the surface is quiet, suggesting no surface-to-level troubles at all, and there isn't a trace of groove echo. A technological triumph and, truly, I've never heard a loveller hi-fl sound than this, for a major symphony orchestra, quite aside from the special problems of ex-treme length and dynamic range that are involved in the great Beethoven score.

The performance is another consideration. Keep in mind that the Ninth is vigorously competitive on many a label! This version is surely in the upper brackets but it must be judged by very high standards. In that scale, I find it lacking.

It's cold, somehow. It lacks expansiveness, misses that tremendous sense of violent contrast, of extreme tension and ineffable relax-ation, of startling harmonies and angelic counterpoint, that make Beethoven the greatest Romantic of them all. It is hurried, not in tempo (as might be expected in a one-LP job) but in the glorious moments, the big ones and the uncounted small ones, which simply do not get their due. Magical changes of mood are not magical, dying echoes are too soon interrupted, the instrumental recitative seems perfunctory . . . a thousand small touches add up to a less than great performance of a work that must always be superhuman in the playing.

I'll quibble mildly, too, about the close-up style of mike pickup, absolutely lovely in out-ward hi-fi effect but somehow, too personal, too detailed and intimate, for this grand canvas. This is a tonal picture that demands a heavenly distance, above all other works. The sound might be exactly right here for the Eighth Symphony—but not the Ninth.

Excellent accessories : an enthusiastic and youthfully accurate chorus (its several names too long to quote in full), a workable quartet of soloists who sing in tune and whose words are intelligible.

Johann Strauss: Die Fledermaus. Terkal, Scheyrer, Dermota, Lipp; Philharmonia Orch., Ackermann.

Angel S 3581 (2) stereo

The English have such a wonderfully com-mon-sense attitude towards nationalism in art1 If it's Austrian music, they say, let us import singers from Austria. (Ackermann, the conductor, too.) Let it be Austrian where it counts, in the styling, in the actual singing and speaking of German. But—the British say —"our own Philharmonia can produce fine Viennese sounds with proper direction, and it's the best orchestra in the Western world, at that." at that.

So this is another of many, many Britishproduced continental works combining British and native talent in optimum ways. It works, and native talent in optimum ways. It works, and heautifully, even though the name singers are here mostly not of the super-well-known sort. I found the opera just plain delightful, straight through libretto in hand. Even the German dialogue is quite deliciously Austrian, as far as a good American can tell. This one is to be compared with London's recent stereo recording, the album that in-cludes the gala interpolations into Act II that are a tradition on the Viennese stage. (See below.)

below.)

Johann Strauss: Die Fledermaus (Gala performance). Gueden, Kötti, Resnik, Zampieri, Kmentt, Berry, etc., Vienna Philharmonic, Von Karajan, plus gala quest artists.

C London LOR 90030 (disc: OSA 1319 stereo)

I was happy to get this two-tape package; London didn't get around to sending us the disc album. Release of such items on tape and

disc is now beginning to be near-simultaneous.

This is a louder, more brassy, intense "Fledermaus" than Angel's sweeter, gentler version. Von Karajan is a dynamic conductor (he did an earlier Angel version) and his cast has an international flare to it—internation-ally known, that is. The Vienna Philharmonic sounds positively enormous in London's recording and it plays with a polish that is almost super-Straussian, a virtuosity that is over-whelming. The singing is of internationally compelling calibre.

In line with all this, there is the novel gala section, a long, lavish insert, according to an old tradition, of celebrities who just "happen" to be on hand in the Act 3 grand ball at pen" to be on hand in the Act 3 grand ball at Prince Orlovsky's. Everybody is in this one, like a TV benefit show, and the stuff they sing is just about on that plane. Tebaldi, Nilsson, Sutherland, Simoniato, Bjoerling (just before he died), Welitsch, Del Monaco and so on, and the fare ranges from "Annie Get Your Gun" to "The Merry Widow" with way stops in Correliant constraints and Italian in Gershwin and assorted French and Italian corn. Only one I could stand was Leontyne Price in "Summer Time," but if you like a good vocal show you've got it in this "extra" section, whether on tape or disc.

Though I was impressed by the huge orches-tral sound (gorgeous bass) and the naturalness tral sound (gorgeous bass) and the naturalness of the stereo voices in this recording, as well as by the high-power musical tone of it all. I think I liked the Angel recording better, for its gentleness, its greater feeling of musicality as distinguished from musical drama and show. But London's is probably the better album for sheer recorded impact and it's a fine performance even if it is a bit too brassy out storwidden for quiet lowing souls like me and star-ridden for quiet-loving souls like me.

The Newport Folk Festival 1960. (Two volumes).

Vanguard VSD 2087/88 stereo (mono: VRS 9083/4)

This year it's on two records, instead of three, but the Newport Festival is higher in

three, but the Newport Festival is higher in fi than ever, and much louder. I suppose I can best give my personal reac-tion to all this hearty noise, these many gui-tars and banjos, the big sound of the big P.A. system (or so I gather), the cheery in-troductions of the three MC's. Folk music is expanding enormously and no doubt about it; but for the present—and I say that guardedly —it is growing away from music towards mass it is growing away from music towards mass showmanship.

showmanship. I am surrounded by enthusiastic folk kids these days (they want to borrow my recorder all the time) and I appreciate their already-remarkable skill, in their 'teens, My genera-tion had nothing of the sort at all to play around with. They're lucky—and they're often using good musical talent that otherwise would languish on the vine.

languish on the vine. But in our times success means bigness and bigness means the big show. As you'll hear on these records, made close-up on the stage where the singers are performing for the mul-titudes out in front, folk singing is now big-time stuff, slick, tough, hard, loud, professional and polished. It hits you, all right (at such close range), but as for me, I find a lot of the musical delicacy is gone. In its place is a new coat of TV polish, sometimes so thick it practically crackles. Yes, it is true that the genuine original folk music, a product of its own environment, could not be transplanted without either changing or dying in the process. The interest in such folk music in its pristine state is dying away, in favor of a more dynamic and undeniably alive propagation and evolution—

indeniably alive propagation and evolution— from the country to the city and back, from disc to disc and festival to festival without boundaries and without direct roots.

boundaries and without direct roots. The old original folksingers are mostly dead now, or turned pro (and do they learn fast). Today's folksingers are already second gen-eration or third away from folk roots. That's what you'll hear on these records. These are the new folk show people. It's a great movement and bound to lead somewhere. But I'm beginning to lose my own once-avid interest in the actual product. Hepped up for dramatics, watered-down in musical values, I say.

SLIGHTLY CRITICAL

Sibelius: Symphony No. 5; Finlandia. Rochester Philharmonic, Bloomfield. **Everest SDBR 3068 stereo** (mono: LPBR 6068)

<text><text><text><text><text><text><text>

and brass machinery as it snaris and plats and snorts. Technically, then, I would rate this as an outrageously, imaginatively dreadful record-ing, a grotesque and wildly exaggerated trans-ference of the Sibelius "message" into the new medium. But even grotesque experiments can add to our knowledge and to eventual progress. Unanks to the sumerh and indeed unlane Thanks to the superb and, indeed, unique, Everest sound, the stereo recording is absorb-Ing to listen to. This is Sibelius viewed from the bottom up,

the not-so-soft underbelly, the gross whiskers on the chin of a fine symphony, magnified in hi fi.

Debussy: La Mer.

Strauss: Don Juan. Chicago Symphony, Reiner.

RCA Victor LSC 2462 stereo

This can be disposed of succinctly. As noted in earlier reviews, Reiner is now RCA's lead-ing house conductor. What Reiner does well is very, very good, what doesn't go with his tem-perament fares pretty badly. Debussy's poetic sea-piece is of the latter sort. It comes out like Strauss, like some sort of mechanical ocean-maker. The sea heaves grimly, the machinery creaks. Full of dynamic energy, but in terms of poetry it doesn't get off the ground, if you see what I mean.

(Continued on page 67)

NEW1MIL ¥ - Professional Quality ACETATE TARZIAN TAPE



ENGINEERED for highest fidelity

High Output-can accept signals with dynamic range to realize the full potential of even the finest professional equipment.

Wide-Range Response-virtually flat response for all recording frequencies.

- Low Distortion-distortion is less than 21/3% at maximum record level as measured by Navy Specification W-T-0061.
- High Uniformity—uniformity within a 1200-foot reel is within plus or minus 1/4 db. A new oxide formula and special selectivity of oxides protect recording heads from wear and prevent abrasion.
- Humidity and Temperature Protection-special coating, prim-Ing, and binding techniques help keep Tarzian tape in new condition longer in ordinary good tape storage conditions.

Now there's another high quality Tarzian Tape-a 1 mil acetate base tape with all the fine qualities of the previously announced 11/2 mil acetate tape. You get half again as much tape per reel-900 feet on 5-inch reels and 1800 feet on 7-inch reels -in the attractive, functional Tarzian Tape box.

Tarzian Tape is a quality tape at a low price-developed and manufactured by Sarkes Tarzian, a leader in electronics with an established reputation for maintaining precise high quality in volume production. Consider the quality characteristics of Tarzian Tape listed at left. They assure that audio equipment will sound its best longer ... whether it is inexpensive or the most expensive. Prove this to yourself with your personal listening test. There's a written guarantee in every box, and the price is as low as many tapes of much less quality.

Ask your dealer for Tarzian Tape. If he cannot supply you, send us his name, and we will see that your needs are promptly supplied.

Note to Commercial Users : Tarzian facilities permit winding special commercial reels and hubs. Your inquiry is invited.

SARKES TARZIAN, INC.



World's Leading Manufacturers of TV and FM Tuners . Closed Circuit TV Systems . Broadcast Equipment + Air Trimmers + FM Radios + Magnetic Recording Tape + Semiconductor Devices MAGNETIC TAPE DIVISION . BLOOMINGTON, INDIANA Export: Ad Auriema, Inc., New York



CHARLES A. ROBERTSON*

STEREO

Benny Goodman Swings Again Columbia C58379

The King of Swing still reigns with enough authority to command the attention of tele-vision producers, and they accorded has new hand a brief appearance on the medium— rare privilege for a jazz group. Actually no favors were done anyone, as what transpired on screens across the nation was only a wan picture of what occurred at Manhattan's Basin Street East, and at this encore per-formance before an excited audience at Ciro's in Hollywood. The Benny Goodman name tops formance before an excited audience at Ciro's in Hollywood. The Benny Goodman name tops an all-star cast of nine, including Red Norvo, Flip Phillips, Jerry Dodgion, Murray Mc-Bachern, Jack Sheldon, and Russ Freeman. All the old charlnet magic is there to bedazzle funs once again, and his frolicsome moods even betrays him into attempting an inde-cisive vocal on *Goita Be This Or That.* Maria Marshall does much better on *Bill Bailey*. John Markham comes to the fore on a new version of *Sing Sing*, and the drums re-John Markham comes to the fore on a new version of Sing Sing Sing, and the drums re-ceive a bolsterous stereo outing. Among other favorites of former years reviewed are Air Mail Special, Slipped Disc, and I Want To Be Happy. Goodman might listen to the sound on a Capitol recording of Guy Lombardo at Harrah's, and plan to schedule his next ses-sion while playing the Lake Tahoe club.

Count Basie: Kansas City Suite

Roulette SR52056 Dakota Station: Dakota

Capitol ST1490

Dakod Sidnor: Dakod

* 732 The Parkway, Mamaroneck, N. Y.

lar accompanist, figures prominently on piano in Carter's subtle and compelling arrangements, which spread out luxuriously in stereo. Among the dozen tunes are If I Love Again. On Green Dolphin Street, and Rock Me To Sleep, a Carter original.

Al Cohn: Son Of Drum Suite

RCA Victor LSP2312

This lively youngster's father, a veteran of several years in the RCA Victor catalogue and a hardy survivor of percussive wars, is a collaboration of Manny Albam and Ernie Wilkins called "Drum Suite." Still sought out and consulted as a respected authority by all students and admirers of stored leav drumping students and admirers of good jazz drumming, the parent was the first to list various drum the parent was the first to list various drum techniques and display the lot in coherent ar-rangements, but the whole process now seems a bit too solemn for the son. Like the progeny of other famous personages, this offspring is a frisky individual, already intent on chart-ing a new course, and ahead lies the great, wide expanse of stereo to explore.

wide expanse of stereo to explore. Detailed to act as guide and mentor, Al Cohn places a total of five drummers in a big semicircle and directs listener attention to-ward the swift-moving group interplay. Be-cause of the high calibre of the drummers involved, technical brilliance is taken for granted and needs no special emphasis. Cohn is free to keep as many as five different writ-ten lines going at once, knowing they will criss-cross safely without becoming entangled. Or he can indicate basic rhythm patterns and turn everyone loose on a series of ad-lib solos. turn everyone loose on a series of ad-lib solos. Bassists Buddy Clark and George Duvlvier are posted at opposite ends to ride herd and make sure the beat is never lost. They also offer choice comments, but encouraging words on their part would only be superfluous. Don Lamond and Gus Johnson, who per-formed on the elder "Drum Suite," return and are joined by Mel Lewis, Jimmy Cobb and Charlie Persip. Louis Hayes substitutes for Johnson during three of the six sections.

Johnson during three of the six sections. Most of the outbursts are of short duration. but a response is likely to come from any number of sources and an element of sur-prise is always present. While Cohn conducts nincteen additional musicians, he avoids bignincteen additional musicians, he avoids blg-band conventions and devices for the most part, preferring instead to depend upon the variety provided by intricate drum figures, stereo placement, and a goodly array of solo-ists. Among these picked to take turns at spelling the drummers are Clark Terry, Nick Travis, Bob Brookmeyer, and Gene Quill. As before, certain sections are designed to illustrate specific examples of drumming, but

As before, certain sections are designed to illustrate specific examples of drumming, but Cohn's arrangements move quickly on after making a point. The obvious comes into play on Brushmanship, mallets on Dr. Skin And Mr. Hide, Latin effects on Drums Loco, and a blow-by-blow accounting is detailed on the liner. Everyone concerned with the project, including the engineer, worked to make a jazz set rather than just a showplece for drums. No one is really to blame if it also happens to be a steree spectacular impressive enough to turn many recent percussion albums pale by comparison. And engineer Bob Simpson does it all without resorting to channel switching or other gimmicks.

Budd Johnson and The Four Brass Giants Riverside RLP9343

The idea of pitting a lone soloist against four trumpets was apparently first conceived when Dickie Wells recorded with the Teddy Hill trumpet section for the Swing label in Hill trampet section for the Swing label in Paris. Collectors who remember the session with affection often wonder why producers have used a similar instrumentation so seldom in the intervening twenty years. It proves just as effective today, even though this date fea-tures Budd Johnson on tenor sax rather than a trombonist as before, and a cornet and fleugelhorn slip into the studio. The former pillar of Earl Hines' Grand Terrace band most recently bolstered the new bands of Gil Evans and Quincy Jones, and a whole new audience is learning to appreciate his full, warm tone and capacity to swing in any surroundings. The present company is ideal, and Clark Terry, Harry Edison, Nat Adderley and Ray Nance all hit hard in the ensembles or take turns on relaxed solos.

turns on relaxed solos. Four standards receive typical mainstream freatment, and crack section work distin-guishes Blue Lou, All My Love, Don't Blame Me, and Pl Get By. Johnson varies this formula with four blues-based originals, in-cluding a beautiful two-part tribute to Lester Young. Nance switches to violin for one of his better solos on Drifteood. Ray Fowler engineered the date at Plaza Sound Studios, and stereo catches the four trumpets on the wing. Cannonball Adderley, who is producing a series of albums for Riverside, should dis-cover more veterans like Johnson, as this sixth effort is by far the best yet.

Quincy Jones: | Dig Dancers

Mercury 60612

If radio no longer follows the big bands It radio no longer follows the big bands and the nearest ballroom is now a bowling alley, records still make it possible to travel along much of the way with Quincy Jones and his new band. Prior to appearing before the public in this country, the band was known from two LP's recorded before a Euro-pean shakedown tour began. The current re-lease transports all eighteen members to Paris where eight numbers more recorded at

pean shakedown tour began. The current re-lease transports all eighteen members to Paris, where eight numbers were recorded at Barclay Studio Hoche, and then returns to Manhattan's Bell Sound Studios, where the remaining four were recorded after several replacements in personnel. Jones now is bound overseas again, leaving stirring mementos of a live debut here in his wake, and with a packet of recorded examples still to come. Because of the two visits paid the band faithful fans will want to take this trip, make comparisons, and draw their own con-clusions. The majority will immediately put in reservations for the next, as Jones pro-vides a vehicle that is remarkably propulsive and swinging. Not the least of the attractions are originals from within the band, including planist Patti Brown's G'Waw Train, Melba Liston's Tone Poem, and the leader's Pleasing Plump, and Midnight Sun Will Never Set. Among the standards are Moonglow, and Love Is Here To Stay.

The Poll Winners: Exploring The Scene **Contemporary 57581**

Another year, another Poll Winners album —the fourth to result from what has turned into an annual event for Barney Kessel, Ray Brown, and Shelly Manne. The trio meets this time to survey jazz compositions of the last five years, and the nine selected for joint improvisation all attracted considerable at-tention when introduced. Oddly enough, the oldest is Ornette Coleman's The Blessing, which was written in 1952 and reached the public in 1955, but in this case the composer achieved more fame than his works. Not many groups are willing to attempt to make them better known either, and other tries are just about nonexistent on records. Additional lau-rels are due the trio for patience and fortitude, not to mention the one for rhythmic ingenuity already awarded. Another year, another Poll Winners album

not to mention the one for raything ingenery already awarded. As the remaining titles all turn up fre-quently, the group figures out fresh ap-proaches to such tunes as Ray Bryant's Little Suaie, Horace Silver's Doodlin', and Bobby Timmons' This Here. Manne experiments with

Read what Audio Magazine has to say about the

FORTISSIMO XK 8000 SERIES

"This special series by Riverside is the best one yet."

"The Fortissimo series anticipates playback equipment considerably better than what we have today."

"All these steps produce a stereo disc unlike any I've heard before."

"Conventional surface noise is totally absent and response is phenomenal."

"Once the word gets around, these will be the test records in the months ahead."





This special series by Riverside is the best one yet. The first feature you'll notice in these stereo discs is the fact that they play from the inside out. But that's only a very small part of the story. The tone arm starts right next to the label with a short band containing a 400-cycle test tone for channel balancing. Once the locked groove at the end of this band is hurdled, the pickup then proceeds toward the outer edge of the record.

Cutting the master disc from the inside out has long been advocated as a solution to the problem now encountered in classical recordings wherever a symphonic work closes with a loud finale at the end of a lengthy side. Unfortunately, the four initial releases in this series do not contain classical material. We won't know how the theory works until some one puts out a stereo disc with an "1812 Overture" that starts next to the label. The Fortissimo series anticipates playback equipment considerably better than what we have today. Their master tapes are recorded at 60 inches per second with the heads oriented

horizontally. Of even greater significance to the record fan are the measures that have been taken to improve the transfer from tape to disc. These include a 92,000 cps tone superimposed over the regular signal while cutting the master disc. It seems that the conventional hot stylus technique cannot do as good a job in the harder material they are using for this series. The finished pressings contain a new and harder compound called Polymax. All these steps produce a stereo disc unlike any I've heard before.

Inder compound caned rolyndy. An these steps produce a stered disc unlike any I've heard before. Of the four translucent discs released so far, these two records offer the most convincing evidence of the changes this series could make within the industry. Conventional surface noise is totally absent and response is phenomenal. The pipe organ played by Paul Renard is the second Wurlitzer located in the Radio City Music Hall building. This smaller version of the main theatre organ is located in a studio atop the building that was originally intended for radio broadcasts. Miked at extremely close quarters, the sound of the studio organ has a gleam impossible to capture in the vast auditorium. The music is sure-fire stuff by George M. Cohan. The 27-year old Paul Renard doesn't have the polish and poise of the veteran theatre organists but he sails into these show stoppers with a complete quota of enthusiasm. This record won't be studied for the performance of the music. The attraction is the sound just as it is in the companion release of jet planes and a helicopter recorded at Eglin Air Force Base in Florida. In high and low fly-by, take-off and landing, these jets have the "livel" quality formerly available only on 15 ips professional tapes. Once the word gets around, these will be the test records in the months ahead.

Stereo only — At quality record shops and audio stores everywhere . . . \$5.98



Produced by the Electronic Research And Development Division of Riverside Records • 235 W. 46th Street, New York 36, N. Y.

two unusual percussion instruments on Miles Davis' So What, introducing Bill Loughbor-ough's invention called the lujon, which pro-duces a marimba-like sound when struck with mallets. Also the mbira, or African thumb-piano, which is shaken and played at the same time, au effect even stereo is unable to separate.

The Dave Brubeck Quartet & Columbia CS8353 **Jimmy Rushing**

This meeting is significant because it would have seemed so unlikely a year or so ago, and the time when jazz artists hesitated to stray from their own particular compartment is from their own particular compariment is remoter than ever. With that part of the agenda out of the way, the remaining busi-ness consists solely of relaxation and an ex-change of amenities. Jimmy Rushing and Dave Brubeck took out a charter for a mu-tual admiration society back in the days when the chances of getting together officially were slight. They never bothered to set up rules of slight. They never bothered to set up rules of procedure, and the session is spontaneous and unrehearsed. Rushing sets the pace with toe-tapping vocals on such specialities as Blucs In The Dark, Evenin', Am I Bluc, and I Never Knew. The Quartet's accompaniments are so completely different that any comparison with Basie, or others on the singet's list of former associates, is pointless. Brubeck just tries to be an enjoyable pianist, and alto-saxist Paul Desmond soars along with Rushing, which is more than enough for one LP. Only stereo can adequately survey Rushing's five-by-five dimensions. dimensions.

Jo Jones & Milt Hinton: Percussion **Everest SDBR1110** And Bass

Lengthy conversations between drummers and bass players are not uncommon in jazz, but this appears to be the first album so worded in its entirely. For that reason, Jo Jones and Milt Hinton are careful not to tarry overlong on one subject, yet they man-age to cover each more thoroughly and with greater imagination than is usually the case.

Most such duos are required to solo within a Most such duos are required to solo within a given context and are lucky to get two or three ideas across during an equal number of choruses. Jones and Hinton create fully formed compositions as they go along, even though the idea behind the project was for them to go into the studio without prepara-tion and improvise freely. Improvisation to this pair never means, as it does in some quarters, taking twice the time to say less. Since leaving the Basie band, Jones has developed into a soloist who brings the whole range of percussion into play and handles a range of percussion into play and handles a melodic line without half trying. But Basle's economical principles and system of signals are still in force, and Jones needs only a couple of strokes or a short phrase to com-municate with both Hinton and the audience. Hinton's reputation is based on reliability and the knack of fitting in anywhere, plus the respect engineers have for the sound he plucks from a bass. This chance to give his ideas free rein was overdue, and he takes full advantage of it. Heard along with several tricky originals are Joshua Fit The Battle Of Jericho, Blue Skies, and Love Nest. Both men are surrounded by ample space, in stereo, and the sounds blossom and decay fully.

Bobby Christian: Percussive Big Audio Fidelity DRS7005 **Band Jazz**

As long as the current rage for stereo extravaganzas continues, percussionists will rule the roost and some of the more imaginative may even realize their fondest dreams. Not that every drummer wants to be a band that every drummer wants to be a band leader, but each harbors an ambition to try out arranging ideas without any restrictions imposed from above. When Bobby Christian worked for Paul Whiteman as a featured member of the rhythm section, he undoubtedly nember of the full methods, he unsolvently entertained a few unspoken theories on how he would change the scoring of such tunes as Mc and My Shadow, Wonderful One, and Pretty Baby. Later he supplied arrangements for Whiteman and other leaders, all of whom wanted drums used in the standard way and kept in their place. No wonder Christian decided the classical field was more challenging

clided the classical field with more charlenging and moved on to posts with the New York Philharmonic and the Symphony of the Air. Today the strictures on percussive sounds are reversed, leaving Christian free to record whatever he wants, just so long as his band plays for dancers and the entire battery gets a thorough stereo workout. The tunes of the al thorough stered workdar. The finite the solution old Whiteman days are brightened up in a style that would have required Ferde Grofé to write every dance set as though rescoring On The Trail, from his "Grand Canyon Suite." On The Trail, from his "Grand Canyon Suite." Christian tries out his own scale of dynamics, with an assist from Ron Steele, marching wood blocks and snares across Bolero Ameri-cano. The same treatment also is applied to recent dittics, causing tympani to resound and vibes to splash about on Till There Was You, and Everything's Coming Up Roses. The best is saved for two originals, on which Christian dares to satirize the whole trend, and the usual chimes and cymbal clichés are hammered into some marvelous bits of business. Al-though percussion runs the show. Ample space though percussion runs the show, ample space is allotted for contrasting woodwinds and brass to get into the act, and the bill is super-stereo all the way.

Glen Gray: Please, Mr. Gray

Capitol ST1506

When Glen Gray put together an album recreating hit recordings of the swing era, a whole new career opened up before him and brought dancing couples flocking back, this time before a stereo bandstand. This third intime before a stereo bandstand. This time the stallment is in answer to numerous requests for particular favorites and kicks off with Gus Bivona playing Benny Goodman on King Porter Stomp, Mannie Klein emulates Bobby Hackett on Embraceable You, Babe Russin re-Hackett on Embraceable You, Babe Russin re-members the late Herschel Evans on Topsy, Ray Sherman is Eddle Heywood on Begin The Beguine, and Shorty Sherock recreates his own solo on Jimmy Dorsey's John Silber, As before, the Casa Loma studio band tops some original performances easily or runs into trouble on puzzlers like Duke Ellington's V.I.P. Boogic, but stereo provides a great



improvement. Jan Savitt's shufile rhythm never sounded so good as it does on When Buddha Smiles. Artie Shaw, Gene Krupa, Bob Crosby, and Billy Butterfield are other leaders saluted.

Plas Johnson: Mood For The Blues

Capitol ST1503 Curtis Amy & Paul Bryant: The Blues Message Pacific Jazz PJ9


Blues organ and tenor-sax combinations are Blues organ and tenor-sax combinations are becoming increasingly profitable, possibly be-cause the blended sound appeals to numerous graduates of rock and roll, and most com-panies are looking for likely groups to record. Prestige started the trend with Shirley Scott and Eddle Davis, and now Los Angeles swells the tide by sending along two of the newest and best units. After looking over the market, Plas Johnson whips blues, jazz, and popular styles into a calculated mixture, and his thick, rich tenor-sax tone is certain to find thick, rich tenor anong the younger set. Any a ready reception among the younger set. Any leftovers from rock and roll are thoroughly absorbed in the Gerald Wilson and Rene Hall arrangements, which even allow for rhythmic arrangements, which even allow for rhythmic strings, and brother Ray Johnson knows how to make reiterated piano triplets sound musi-cal. Organist Ernie Freeman sets a fetching blues waltz tempo on Percy Mayfield's Please Send Mc Someone To Love, and drummer Earl Palmer and bassist Red Callendar fill out the firm foundation in depth. Hall and Bill Pitt-man are paired on guitar at the stereo ex-tremities. tremities.

man are parted on guntar at the stetes the tremities. Curtis Amy and Paul Bryant joined forces after meeting in the studio and took their quintet into Dynamite Jackson's Club. They please the customers by playing old-fashioned rhythm and blues, with an occasional nod at developments in modern jazz. In stereo, Bryant's organ sounds full-bodied and swing-ing in the tradition of Fats Waller. A youth-ful career as an actor in "Our Gang" comedies and other movies, which conditioned him as a performer, also gave him a sense of humor. Both Amy, who is a fluent, tenacious tenor saxist, and valve trombonist Roy Brewster are jazz aspirants of promise, and they have located the ideal way to build reputations while gainfully employed. Except for Come Rain Or Come Shine, the entire program con-sists of blues originals. sists of blues originals.

Joan Baez Vanguard VSD2077 Bud & Travis: In Concert

Liberty LDS12001

<section-header><section-header><section-header><text><text><text>



THIS DEEP-ETCHED **AMPLIFIER CIRCUIT**

helps make the 3 SPEED-4 TRACK

RETandberg SERIES 6 STEREO TAPE DECK a brilliant instrument



Here's why ...

www.americanaradiohistory.com

\$498

- Military type circuit deep etched out of thick, copper clad phonotic base board adapted for easy portability of unit.
- Special protective lacquer application permits assembly soldering only at correct connection points to avoid blistering.
- · Copper conductors have special rounded corner design, eliminating any chance for connection break-off or failure.
- · Proper board components mounted on shock absorbing 'sponge' plastic are elevated for extra safety.
- All board components fully protected against overheating through lowered board current and effective fuse controls.

All Tandberg Units feature 178 ips "The Professional's Speed of the Future"

TANDBERG 6 STEREO TAPE DECK ALSO OFFERS THESE OUTSTANDING PERFORMANCE FEATURES:

3 separate heads for record, playback, erase ... each gapped for optimum performance; fast starting Hysteresis Synchronous motor; 4 track stereo & monaural record; 4 track and 2 track stereo and monaural playback; Sound-on-sound direct monitor from signal source or active record; Silent pause control; Builf-in remote control; Digital counter; Push button operation.

> RETandberg of America, Inc. 8 Third Avenue, Pelham, N.Y.



Decorate your home with... Living Music Grommes HI-FI

The versatility and beauty of Grommes Hi-Fi Equipment makes it possible for you to place it into any mode of modern living. Whether you prefer bookshelf, built-in or cabinetry, Grommes Equipment blends into any interior decor.

Grommes gives you brilliant clarity and reproduction at its finest... superb fidelity with a realistic depth —truly music that lives.

Ask your quality Hi-Fidelity Dealer to demonstrate Grommes Equipment. You have a surprise in store for you!

STEREO AT ITS BEST Stommest DIVISION OF PRECISION ELECTRONICS, INC. 9101 King Avenue, Franklin Park, Illinois

Send coupon today for complete details on Grommes equipment.
Name
Street
CityZoneState
•



HAROLD LAWRENCE*

The Return of the "Single"

Memories stirred in the minds of record collectors when Capitol and R.C.A. Victor recently announced the release of their new 7-in., 33¹/₃-r.p.m. singles. The "classical single," once an integral part of the record business, was virtually eliminated by the microgroove disc. Many regretted its passing, for more than nostalgic reasons alone. The 78-r.p.m. single represented an approach to records and recording which the shortlived 10-in. LP failed to duplicate, and which the new "compact 33" cannot altogether revive.

It is pleasant, of course, to welcome back the short-work disc. Rampant duplication and willy-nilly coupling often has made it necessary to buy unwanted pieces in order to acquire specific works, with the result that today's LP collection contains relatively more dead wood than its shellac counterpart. The classical single should provide the answer, although its future from the business standpoint is uncertain.

For nearly a decade the 12-in. LP has ruled the classical roost. It emerged the victor in the "battle of the speeds," and then went on to vanquish the 10-in. LP. The manufacturer, distributor, and record dealer looked upon this development with satisfaction, since uniformity of record size and speed simplified the problems of processing, inventory, and sales. And the overwhelming majority of classical record buyers rojected the 10-in. LP and the 45-r.p.m. disc. The question now is: will the 12-in.-LP-oriented consumer accept the pint-sized newcomer?

Probably not. Several factors conspire against the success of the Compact 33. First, there is an inherent weakness in the record size. Compactness may be a desirable feature in automobiles but it is a definite liability in discs. The average record buyer, it seems, feels he is not getting his money's worth unless he obtains a full LP. By "full," that means as much music as can be crowded onto the sides of a 12-in. disc-and let levels and "inner diameters" take care of themselves. Second, the price difference between the Compact 33 and the large LP places the former at a decided disadvantage. Why should the consumer pay \$1.49 for some seven minutes of music when, for less than four times this price, he can obtain more than six times as much music? The principle of less music for more money is not designed to appeal to a quantity-conscious public.

Regardless of the outcome, the recording and repertoire plans of the disc companies will continue to revolve around the 12-in. LP, with the Compact 33 remaining essentially a by-product. When a recording artist steps into a studio today, he must be prepared to complete, or work toward the

* 26 W. 9th St., New York 11, N. Y.

completion of, at least one LP disc--the equivalent of half a "live" recital (or concert). At this rate, an active, successful, recording musician finds himself running out of repertoire sooner than he believed possible. To maintain his recording activities at a given pace, he must expand rapidly into other musical areas. Like the television screen, the LP disc is a materialdevouring medium. The recording career of Dietrich Fischer-Dieskau is a case in point. During the past five years, the gifted German singer has probably turned out more recordings than the total output of any 78-r.p.m. baritone. The titles of the Schubert and Schumann songs he has recorded would fill this page, and he has taped virtually all the best known works in the lieder repertoire. It is interesting to speculate on what this indefatigable artist will bring forth during the rest of the year. One thing is almost certain: Mr. Fischer-Dieskau will be singing some of these works for the first time.

For the cellist, the problem of repertoire consumption is far more acute. The list of "popular" concertos and other works with orchestra and co-soloists may be disposed of quickly. There are the Saint-Saëns, Dvořák, and Schumann concertos, Bloch's Schelomo, Brahms's Double Concerto, and Beethoven's Triple Concerto. The chamber repertoire is naturally less confined, but also less commercial; and the miscellaneous program, unless it consists of arrangements of The Swan, and None But The Lonely Heart, and similar "encore" pieces, comes at the bottom of the list.

And here lies the forgotten music of the LP era: the short composition. Paradoxically, the 12-in. LP is too long for the brief work. A recital on LP, for example, might contain eighteen songs, of which some are performed better, or have greater interest, than others. Certainly nothing prevents us from isolating a particular selection and playing only that. In practice, however, this doesn't happen often. Perhaps it's simply too much trouble to locate that elusive seventh spiral on a ten-band side. Whatever the reason, there is no question that "lump" listening has replaced "individual" hearing in the case of short pieces. Furthermore, 78-r.p.m. discs were played more frequently than are today's LP's.

To the 78-r.p.m. record producer, the problems of fitting music to a specific record size and over-all time factor were of minor importance. (This does not refer to the splitting up of complete works into sides of an album.) A 78-r.p.m. classical "hit" could be anything from a 10-in. single to a ten-record set. Recording artists therefore were not compelled to focus their attention exclusively on major works or

large collections. In fact, most of the finest shellac recordings are "singles" of brief works, or excerpts from major compositions. Under the banner, "Great Recordings of the Century," Angel Records have released on LP some of these vintage 78's, thereby restoring to active life in the catalog a valuable part of our musical and phonographic heritage. Among the artists represented in this series are Claudia Muzio, Elisabeth Schumann, Pablo Casals, Alfred Cortot, Mattia Battistini, Tito Schipa, and Feodor Chaliapin. Angel intends to make selections from these LP's available on Compact 33.

The release pattern of classical singles now begins to take shape. The Compact 33 catalog will be drawn from two principal sources: the vintage 78 and the modern LP. Largely ignored by the record companies, however, is one of the richest periods in 78-r.p.m. history, extending roughly between 1944-1949. During these years, scores of "singles" were released which merit the designation, "legendary." Some of them were brought forth in LP collections, which, with rare exceptions, are now discontinued. Let us hope that the makers of the new Compact 33 discs will see fit to rescue them from oblivion. For a start, they might consider releasing the following memorable performances:

Falla, "La Vida Breve": Vivan los que rien (Act 1); Alli esta (Act 2). Victoria de los Angeles, soprano; Philharmonia Orchestra conducted by Stanford Robin-**HMV DB 6720** son. Mozart, "Mass in C Minor (K. 427)": Et incarnatus est. Erna Berger, soprano; Philharmonia Orchestra/Josef Krips. HMV DB 6536 Debussy, "Reflets dans l'eau." Arturo Benedetti-Michelangeli, pianist.

HMV DB 6859 Bach, "Cantata No. 208": Sheep May Safely Graze. Elisabeth Schwarzkopf, so-Columbia LX 1051 prano. Poulenc, "Napoli." Artur Rubinstein, pianist. HMV DB 6614 Villa-Lobos, "Bachianas Brasileiras No. 5." Bidu Sayao, soprano.

Columbia 71670 Dowland, "Flow My Tears; Shall I Sue; Now Cease, My Wandering Eyes. Aksel HMV DB 5270 Schiotz, tenor. "Xerxes": Ombra mai fù Handel. ("Largo"). Kathleen Ferrier, contralto, with London Symphony conducted by Sir Malcolm Sargent.

Eng. Decea K 2135 Handel, "L'Allegro": Sweet Bird. Elisabeth Schwarzkopf, soprano, with Vienna Philharmonic Orchestra conducted by Joseph Krips. Eng. Columbia LX 1010 Haydn, "Sonata No. 37 in D." Solomon, pianist. HMV C 3491 Schumann, "Arabeske." Artur Rubinstein, pianist. **HMV DB 6492** Ravel, "Miroirs": Alborada del gracioso. Dinu Lipatti, pianist.

Eng. Columbia LB 70

The above are some noteworthy singles chosen at random from the output of the last half-dozen years of the 78-r.p.m. era. It would be a pity if these and many other equally irreplaceable performances cap-tured on discs during this fruitful period in recording history were overlooked. Æ



sensitive



good-looking



versatile





rugged

That's a University Modular Microphone!

... the dynamic professional microphone with dynamic performance ... dynamic features ... dynamic styling.

And there's a dramatic story behind this new line of omnidirectional, cardioid and lavalier microphones . . . the complete inside story that

every professional sound man should read. It's yours, free. Just write to Desk A-4, University Loudspeakers, Inc., 80 South Kensico Avenue, White Plains, New York.

www.ameriaanadinhistory.com



PERFECT "HEAR"-PHONES



THE BEYER DT 48 DYNAMIC HEADSET ... FOR DISTORTION FREE REPRODUCTION OF SOUND ... EVEN AT HIGH LOUDNESS LEVELS ... RESONANCE FREE THROUGHOUT THE RANGE OF HEARING FROM 20 TO 15,000 CYCLES.

THE EARPHONES TO MAKE YOU WANT EARPHONES AGAIN.

COMPLETE SPECIFICATIONS WILL BE PROMPTLY FURNISHED ON REQUEST.



460, Izumi-cho, Suginami-ku, Tokyo, Japan

Circle 66B

PERSPECTIVE

(from page 36)

These people, while appreciating the material more than others, could not divorce other factors sufficiently to allow "complete" listening.

The average person (who buys the most tapes) has no trouble, whatsoever, listening to the whole performance. In fact, he separates nothing (in the listening process) to evaluate separately, and therefore, either likes it or does not like it. This exercise, of course, consisted of just which recording he liked best.

Now, to the surprising part-all listeners to date have unanimously selected the close proximity (multimike) recording as "sounding best"-musicians included. The conductor, in fact, was most impressed with the dynamic range of the recording. At this point it must be pointed out that this observation was commercially unfair; a greater dynamic range was actually recorded than is normal practice on commercial tapes since a mediocre signal-to-noise ratio on playback would obscure very low passages. These tests, of course, do not represent a large number of people and are not indicative of a statement of any type. They have, however, convinced me that the close mike technique will enjoy some measure of increasing popularity, particularly with regard to classical music. As one individual put it quite simply, "A blast from the brass section is quite dull and colorless when stripped of its high frequencies by distance and reverberations!"

Oh yes, in all fairness, I must say that the tape reviewers who maintain that "one should attend a live performance occasionally to maintain their perspective-" were not among the listeners. Æ

MAXIMUM FUN

(from page 42)

and you're all done-that is, until you try to take the thing into the living room. Your wife will probably demand that it be sanded, painted, covered with grill cloth, etc., etc. I understand it is theoretically possible to resist such arguments, but an actual proof has never been offered. And, as as matter of fact, the 6-inch legs my wife suggested make the cabinet just about perfect as a lamp table. It sounds good, too. Æ.

Bibliography

1. F. E. Planer and I. I. Boswell, "Vented loudspeaker enclosures." AUDIO, May 1948. 2. E. J. Jordan, "Baffles unbaffled." AUDIO, August and September, 1956. 3. James Moir, "Ported loudspeaker eabinets." AUDIO, October, 1956.

RECORD REVUE

(from page 59)

"Don Juan," of course, is another story, for Reiner is a great Strauss conductor. How any man except maybe Ormandy can be expected to do a top job on both of these is more than I can imagine. More power to Reiner for not being able to. He's honest, at least.

Berlioz: Overtures. Boston Symphony, Munch.

RCA Victor LSC 2438 stereo

Here's a case of the emperor's musical clothes, A great orchestra plays virtuoso French music under a French-trained conduc-tor whose specialty is Berlioz—yet the per-formance is musically dull and even insipid.

So I hear it. The trouble isn't merely that Munch takes passages so fast that they are blurred, the harmonies muddled by the concert hall reso-nance, aided by RCA's conservatively distant mike pickup. These passages should indeed go like lightning, or faster. It isn't the dizzy tension of the virtuosic display, either. No composer was ever more high strung than Berlioz. It isn't the rush of one idea upon another, for that is also the Berlioz intention. All of these things could well be among the attributes of the greatest performance of the music on records—which this is not. I can only suggest, in some futility, that the playing is just plain unmusical. It is note-perfect but unshaped, unphrased, pounding, hurried (not waiting to hear its own impact), the melodies like high-speed exercises, the har-monies undifferentiated, treated casually where their contrasts should curl the musical hair. I's all superbly and expertly mechanical, without a chance for that inward poetry that means real music. This, I think, is the conduc-tor's fault, not that of the musicans. The criticism could be made explicit, but only in explicitly technical terms, note for note, bar for bar. And since I don't plan to try conducting the Boston Symphony, I can go no further but must fall back on general-ties. This Berlioz has musical virtuosity but little musical soul. It just isn't well played even though every note is physically where it belongs. So I hear it. The trouble isn't merely that Munch takes

even though every note is physically where it belongs.

belongs. The recording includes three overtures, "Roman Carnival," "Corsair," and "Benvenuto Cellini," plus symphonic music from "Beatrice and Benedict" and "The Trojans at Carthage,"

Beethoven: Symphony No. 5, Symphony No. 1. L'Orch. de la Suisse Romande, Ansermet.

C London LCJ 80065

This four-tracker is on one and a half stereo discs but I guess it rates as a "Twin-Pack" even so. On disc, one of these came out last spring and the other in 1958 if my cards are right; but there were mono versions as far back as 1956.

far back as 1956. Ansermet's Beethoven is forceful enough, but in both symphonies it seems to me he is coldly forceful, rather than dramatic in a mu-sical sense. Beethoven is so much in the reper-tory that, paradoxically, sometimes he isn't rehearsed enough. This Fifth seems to me lax in detail, too driving in the conducting, unduly medere in that much is classed over in favor nodern in that much is glossed over in favor of the driving continuity. The First seemed to me more plastic, more expressive, perhaps merely because I've heard it less often. Good, but not top interpretations. Sharp, close strings in London's familiar style.

Badings: Capriccio for Violin and Two Sound Tracks; Genese (Music for Five Audio-Frequency Oscillators); Evolutions -Ballet Suite.

Raaijmakers: Contrasts. Joke Vereulen, violin, plus tapes.

Epic BC 1118 stereo

Straight from Philips of Holland comes this bic disc of three Badings works and one by his assistant, Raaijmakers. If you ask me, the assistant has more to offer in his short piece than all the Badings put together.

type 59) There isn't much point any more in groan-ing, or exulting, over the mere existence of electronic music. It's here to stay, and what matters now is evaluating its different mani-festations and its composers in some sort of wider musical sense than that of mere sound-effect novelty. It isn't hard to evaluate Bad-ings; he is a musical conservative-modern, not imaginative, given to academic sorts of cliché, verbose and learned but not very profound nor very dramatic. Call him an academic mod-ern, gone electronic. His music is extensive and very complex but I find it more than bor-ing; it is obstinately narrow in concept, repet-itive of the same limited area of ideas. After five or six repeats I find it definitely irritat-ing.

In a second seco

and condemn everybody in sight, Badings in-cluded, if they dislike any of it. This is very shortsighted. Electronic music now has plenty of vocabulary to allow for in-dividual expression among composers, not say schools of composition, and its potentiality grows every day with further experiment. It's high time we began to talk of the individuals in this area and not merely the thing itself. You'll find a vast array of drooping bells, tinkling icleles, whistles and plops here, a va-riety attesting, at least, to the growing mas-tery of the tools of the electronic music trade. But the repetitiousness, the endless sequences

tery of the tools of the electronic music trade. But the repetitiousness, the endless sequences of the same sounds higher or lower, the pad-ded-out, too-long, overly complex shaping, should bother you and probably will. But try the amusing "Evolutions," which imitates natural music—waltzes, ragtime and so on— with holicance offset and terr their contents. with ludicrous effect. And try that assistant, Raaijmakers. Note in passing that the first item (1952) is an academic short sonata for "live" violin and two electronic sound tracks. It might just as well be a very academic sonata for violin and plano, for all I can hear.

Couperin: Troisième Concert Royal in A. Leclair: Sonata VIII in D.

Boismortier: Trio Op. 50, No. 6; Concerto Op. 37. Camerata Instrumentale Telemann-Gesellschaft, Hamburg

Archive ARC 73148 stereo

Two lesser Frenchmen and a major figure-Two lesser Frenchmen and a major figure— Couperin—provide another considerable dose of authentic Baroque-Rococo for that seem-ingly insatiable market, this being the fastest growing type of music today. The lesser figures come through best here, perhaps merely be-cause they are less demanding in style and content than the unique, inimitable Couperin with his perplexing wealth of elaborate orna-mentation. mentation.

I must observe again that I think D.G. makes a mild mistake in producing its foreign music in this series via German musicians. Not that they don't do a splendid job in all possible respects here. (And I would not dream of criticizing such inspired assignments as the

possible respects here. (And I would not dream of criticizing such inspired assignments as the great Bach records by the American harpsi-chordist Ralph Kirkpatrick !) It is just, that somehow, a subly Germanic element seems in-evitably to creep into music that must in all simplicity sound French. This doesn't. Can't be pinned down, at least not in a brief review. But the excellently expert and routine Leclair and Boismortier works sound for all the world like so much excellent and expert Telemann, out of Vivaldi. (Telemann was indeed a follower of French style in this very time, as well as Italian, so this is not a 100 per cent criticism by any means). And the Couperin, more problematical, sounds just faintly like German musicology hard at work, which it probably is, since every ornament is carefully correct, the unwritten double-dotted rhythms are all there, the whole is note-perfect and a bit heavy. Le. Germanic. No, I can't prove thing. But I wish these had been done in France by Frenchmen, even if the authentic details might risk being less authentic, the French tending to be a bit airy and casual in such matters. But they do go to the heart of their own music, when they feel like it

the heart of their own music, when they feel like if.

www.americanadiohistory.com

BOOKLET on the technical and performance specifications of THE NEW SCOTT stereo speaker systems*

Write today for your copy of this new booklet on SCOTT "Reflection Coupler"* Stereo Speaker Systems. It contains information on performance and installation that is not available on any other Speaker System. For example, it shows the response of the SCOTT System not only under controlled laboratory conditions, but also at 10 different points in a typical living room location.

You'll find this booklet a mine of unique and useful information. Write Dept. D-1 Patent Applied For



SCOTT RADIO LABORATORIES, INC. 241 West Street, Annapolis, Md. "The Sound of SCOTT is the Sound of Music"

NEW PRODUCTS

• Tape and Film Synchronizer. Designed to synchronize ¼-in. tape with sprocket driven film, the Magna-Tech Model 92B synchronizer is completely transistorized. Compatible with most transports, including the Ampex 350, 351, 354, 300, 400, and others, the Model 92B can correct speed deviations up to plus or minus 20 per cent

• Microphone "Flug-in" Cables. Two new cables introduced by Switcheraft make it possible for anyone to add an extra length to existing cables of public address, tape recording, or studio microphones without using tools, wiring, or solder. All that is necessary with both cables is to disconnect the present cable at the microphone,




of sync speed. It employs a 60- or 14,000ops synchronization track for control reference. Features include a built-in 14,000 cps rejection filter, automatic speed control for synchronized transfer of tape to film, and a manual speed control for varying pitch, special effects, trimming time spots, and for projector synchronization. The entire unit mounts in $12\frac{1}{3}$ -in. of rack space and weighs 38 lb. Price is \$1920.00. Magna-tech Electronic Co., 630 Ninth Ave., New York 36, N. Y. D-1

• Begulated, Variable-Voltage, Power Supply Rit. Featuring fully variable and regulated d.c. plate voltages up to 400 volts at a maximum of 150 ma, the new Paco Modei B-12 power supply kit also provides bias voltages from 0-150 volts at 2 ma. Also provided are three 3-ampere a.c. filament outputs: two at 6.3 volts and one at 12 volts. These multiple sources provide unusual versatility for the experimenter and may well eliminate the need for individual power supplies. The B-12 is highly stable and output variations are less than 0.3 per cent (or 0.3 volts, whichever is greater) from zero to full load. Line voltage variation of plus or minus 10




volts from 117-volt a.c. input will cause output variation of less than 0.4 per cent (or 0.5 volt). Ripple is less than .003 volts rms and internal impedance is less than 10 ohms from d.c. to 1 mc. Two meters are provided: one to indicate voltage in two ranges, 0-400 volts and 0-150 volts, and the other to indicate current from 0-200 ma. The B-12 is enclosed in a rugged metal case with a grey crackle finish and a topmounted carrying handle. In kit form the B-12 sells for \$69.95. Paco Electronics Co., Inc., 70-31 84th St., Glendale 27, Lt. L, N. Y. D-20



plug the extension cable in and connect the original cable to the free end of the extension. The cables are two conductor types, are shielded, and are 25 feet in length. Cable No. 93BU94 has Amphenol MC3M and MC3F plugs. Cable No. 91BU92 has Cannon XL3-11 and XL3-12 plugs. These cables can also be used as replacement for worn-out cables. Further information is available from Switchcraft, Inc., 5555 N. Elston Ave., Chicago 30, Ill. **D**-3

• "Calibration Standard" Cartridge. Produced specifically for the professional level of the recording and broadcast industry, the Pickering model 381 Stanton Calibration Standard is now available for general use. The model 381 is an ultra-linear pickup designed to make precise record measurements and is available in the standard high-impedance model (47,000-100,000 ohms) as well as low impedance



models (250 or 500-600 ohms). Response is within 1 db from 20 to 10,000 cps and within 2 db from 10,000 to 17,000 cps. Output is 5 mv per channel; channel separation is 35 db. Recommended tracking force in professional arms is 2 to 3 grams. Weight of the unit is 12 grams. Model 381A complete with an individual calibration test report and 0.7-mil diamond stylus is priced at \$48.00. Pickering and Company, Plainview, N. Y. D-4 • Tape Recorder Series. Claimed to be the first low-priced recorder created for professional and studio use, the new Concertone "Series 500" is available either as a portable recorder or for rack installation. The series consists of three basic units: the Model M-506 tape transport; the Model M-508, which is an M-506 combined with a monophonic preamplifier; and the Model M-507, which is an M-506 complete with stereo preamplifiers. Among the features are high- and low-impedance inputs and




outputs, large VU meters, and separate line and mike inputs. The units are furmished with three fully shielded heads with space for a fourth for special effects. One of the unusual features is the utilization of three hysteresis motors: two for tape reeling plus a heavy-duty hysteresissynchronous capstan motor. The Concertone "500" is two speed and available in $3\frac{34}{2}$ -7½ or 7½-15 ips combinations. Carrying case, line transformers, Cannon connectors, and 19-in. rack frame are available as accessories. Prices are: M-506, \$349.50; M-508, \$520.00; M-507, \$645.00. American Concertone, Inc., \$449 W. Jefferson Blvd., Culver City, Calif. D-5

• FM Tuner-Stereo Amplifier. Featuring a high-quality FM tuner with a built-in stereo amplifier, the Sargent-Rayment model SR-1040 is one of the first tuneramplifier combinations designed for use with all systems of multiplex stereo reception. A switched input channel accommodates AM-FM stereo, FM-FM stereo, and FM multiplex stereo. To receive present-day stereo broadcasts it operates in conjunction with another tuner; when equipped with a multiplex adapter, the SR-1040 is a complete, self-contained system,




lacking only stereo speakers. The SR-1040 also incorporates a "center channel" output jack and a stereo separation control. Power output of each amplifier channel is 10 watts, and total peak power output is 40 watts. Sargent-Rayment Co., 4926 East 12th St., Oakland 1, California. D-6 • Wireless Microphone. Designed to free performers from the restrictions of a microphone cable, this new Victoreen "wireless mike" is essentially a small microphone and a crystal controlled, 10-oz. FM transmitter. A fixed-frequency FM receiver picks up the transmission and is so constructed that it can be linked into broad-




cast or public address systems. The "heart" of the system is Victoren's patented system of operating crystal-controlled oscillators at high frequencies and directly frequency modulating them, thus requiring up to 75 per cent less components than phase modulated transmitters. Some modern transistorized phase modulation systems use about 15 transistors to multiply the frequency whereas the Victoreen system requires only three. The Victoreen Instrument Company, 5806 Hough Ave., Cleveland, Ohlo. **D-7**

• FM Tuner. Intended to round out the Karg line of FM tuners, the "Primata" CT-3 is a sensitive, stable tuner with a handsome exterior. Featuring printed r.f. coils, flywheel-action with in-line tuning, "magic eye" tuning indicator, dual function gated-beam limiter, wideband Foster-Seeley discriminator, and two audio out-



puts plus multiplex jack. Sensitivity is stated as $0.8 \ \mu v$ for 20 db of quieting with IM distortion less than 0.7 per cent at 100 per cent modulation. Frequency response is plus or minus 1 db from 20 to 20,000 cps. Price of the CT-3 is \$99.50 without a case. A brown metal case and various wood cabinets are available as accessories. Karg Laboratories, South Norwalk, Com. D-8

• Ampex Tape Players. Employing the same playback head and basic transport mechanism used in the Ampex Model 960 recorder player, the new Ampex Models 934 (shown) and 936 are two-speed (3 % and 7 ½ ips) and will play two- and fourtrack stereo and mono tapes. The Model 934 is a deck only and does not include playback preamplifiers. The signal is picked up directly from the playback head and must be fed to the high-impedance





just this!

superb sound! . . . trouble-free listening enjoyment! ... years ahead design features! . . . speed preference, 33¹/3 or 45 rpm, with just the flick of a switch!

Weathers leadership and pioneering in the component field has produced what is undoubtedly the world's finest 2-speed turntable! Compare it with all other turntables . . , then you'll appreciate the 100% perfect performance of this remarkable instrument! A minimum of parts, working with maximum efficiency, operate trouble-free year after year. All parts are matched and balanced for the ultimate in sound reproduction! Two-speed built-in convenience lets you listen to your favorite albums by merely flicking the switch. Tone arm tracks with a force of 1 gram, causes no record wear for a lifetime! Walnut or ebony wood base with gold mountings has the smart styling that fits in with any decor. Player comes completely assembled and ready to plug into any existing audio system!

	r free folde ur nearest d	r and name lealer to:
WEATHE	RS IN	DUSTRIES
A Division o	Advance In	ndustries, Inc.


66 E. Gloucester Pike, Barrington, N. J.

SP	EC	IF	ICATI	ONS	
 				70.0.	100

Tone-arm and Cartridge

Power Requirements	
60 cycles	10 walts
Rumble 70 db (NARTB meas	(contract)
Rumole /0 00 (NARID meas	urement),
with maximum energy at	10 cycles
Wow	
Flutter	
Speed Accuracy Within ±	- 0 1% ní
nomi	inal speed
Hym Radiation	Negligible
T stable shirt	ETA EA
Turntable only	\$14.00
Available in single speed 331/3	\$59.95

"Weathers Technical Magic is Sound"



LECTRONICS of CITY LINE CENTER, INC. 7644 CITY LINE AVENUE, PHILADELPHIA 51, PA.

The First Book of its Kind—No Other Like It! SOUND in the THEATRE

by Harold Burris-Meyer and Vincent Mallory

HANDBOOK

Nothing like SOUND in the THEATRE has ever been published. It is the first book to set forth in authoritative detail what you can do with sound by electronic control, and how to do it whenever the source (singer, musician, speaker, etc.) and the audience are present together. The book develops the requirements for electronic sound control from the necessities of the performance, the characteristics of the audience (hearing and psychoacoustics), and the way sound is modified by environment, hall, and scenery. Sound sources are considered for their susceptibility of control and need for it, and the many techniques for applying electronic sound control are described and illustrated in thirty-two specific problems. From these problems are derived systems and equipment specifications. Complete procedures are given for: Planning, assembling, and testing sound control installations—Articulating sound control with other elements of production—Rehearsals and performances — Operation and maintenance of sound control equipment.

THE AUTHORS

During the past thirty years, the authors have developed the techniques of sound control in opera, open-air amphitheatres, theatres on Broadway, theatres on-the-road and off-Broadway, in concert halls and night clubs, in Hollywood and in the laboratory. Some of their techniques are used in broadcast and recording as well as in performances where an audience is present. From their laboratory have come notably successful applications of sound control to psychological warfare and psychological screening.

THEATR

RADIO MAGAZINES, INC. Dept. 2

Post Office Box 629 Mineola, New York

I am enclosing my remittance for \$10.00 Send my copy of SOUND in the THEATRE postpaid.

(No C.O.D., all books sent postpaid in U.S.A and possessions, Canada, and Mexico. Add 50c for Foreign orders.)

Hame _____

City

____ Zone ____ State _

tape-head inputs of an external preamplifier. Model 936 includes playback preamplifiers, equalized and with sufficient amplifiers, equalized and with sufficient to power amplifiers. Controls include fast wind, play, stop, speed selector, and a headshift lever to enable playing either two- or four-track siereo tapes. The Model 936 also contains a listening-level control and an on-off control. Price for the Model 934 is \$199.50 and for the Model 936 is \$249.50. Ampex Audio Company, 1020 Kifer Road, Sunnyvale, California. D-9

• **PM Tuner-Amplifier Combination**. Designed as a complete home or office background music system, the Grommes FM tuner-amplifier Model 510 should be particularly valuable for professional offices. The unit is a complete FM tuner, preamplifier, and 20-watt (music power) amplifier has Phono, Tape, and Microphone



inputs; the microphone input permitting the 510 to function as a public address system at the same time it is providing background music. Also included are loudness, bass, and treble controls. The FM tuner is tuned with the aid of a "magiceye" tube. The circuit includes of two broadband i.f. stages, dual limiters, and a ratio detector. Further information is available by writing to the company. Grommes, 9101 King Ave., Franklin Park, 10. D-10

NEW LITERATURE

• Stereo Headset Desoribed. A data sheet describing the Dyna-Twin headset for stero and monophonic listening has been issued by Telex, Inc. The sheet describes features and applications of the headset which is designed specifically for use with high-fidelity equipment in the home or recording studio. The data sheet is available free by writing to Dept. KP-2, Communications Accessories Division, Telex, Inc., 1633 Eustis St., St. Paul, Minn. D-11

• Just off the press is a colorful 64-page catalog listing TV and radio chemicals, alignment tools, service aids, and hardware. Containing literally thousands of products needed by servicemen, hobbyists, and experimenters, the brochure is a complete reference of accessories. Copies of the catalog, number FR-61-G, are available without cost by writing to GC Electronics Co., 400 South Wyman St., Rockford, Ill. D-12

JAZZ

(from page 63)

Penny & Jean: Two For The Road RCA Victor LSP2244 The Kingston Trio: Make Wayl

Capitol ST1474

The woods are full of Kingston Trio initators, but success has yet to descend anywhere near as forcefully upon any contending male quartiet or trio. RCA Victor dispatches two eighteen-year-old girls from California in a sort of flanking movement, which has just enough of an element of surprise to create a pleasant diversion in the folk song lists. Penny Palmer and Jean Amos bring an abundance of girlish charm to a dozen traditional songs, arranging and adding to each according to their own notions of harmony and propriety. Jack Marshall conducts ac-companying groups to assist in filling out stereo depths and widths, but the girls might well dispense with extra vocal help after a period of seasoning on the club circuit. Their volces are especially appealing together on such songs of longing and romance as Gypsy Laddio, Johnny Has Gone For A Soldier, and Big White Gull.

The Kingstons demonstrate again why they The Kingstons demonstrate again why they remain on top of the heap, and the main question now about one of their albums is whether the best song will be picked for the hit parade. The choice this time seems to be Hangman, a number on which Peggy and Jean also mourn. Some listeners will prefer the Trio's efforts on Speckled Roan, En Et Aqua, and The River Is Wide, but all should be content with the excellent stereo.

Jimmie Driftwood: Songs Of Billy Yank And Johnny Reb **RCA Victor LSP2316** Irwin Silber: Songs Of The Civil War Folkways (mono) FH5717

Folkways (mono) FH5717 Irwin Silber claims to have seen some 10,000 songs about the Civil War, still it is doubtful that the number of Centennial re-cordings will keep up with the flow of books about the conflict. Folk singers have their say on these albums, and Jimmy Driftwood confounds the issue further by making up his own songs about incidents and legends known to all scholars and most students. The Arkan-sas school teacher must have turned out some well-informed classes, and historians young and old will take pleasure in the stor-ies related on The Giant On The Thunderhead, and Rock Of Chickamauga. As the title tune indicates, he covers quite n bit of territory on and Rock Of Chickamauga. As the title tune indicates, he covers quite a bit of territory on both sides of the battle line in just a dozen songs, introducing the raw recruit on How Do You Like The Army, and the lamenting warrior on Oh Floric. Some listeners may ob-ject to the presence of assisting choral groups, even though the farthest stereo corners are filled, but Driftwood strides along as unper-furbed as ever An appreciative pute on the turbed as ever. An appreciative note on the liner is from Sarah Gertrude Knott, director of the National Folk Festival Association.

Silber, who edits the folk song magazine Sing Out, searched through library and per-Sing Out, searched through library and per-sonal manuscript collections, old newspapers and regimental histories, before deciding on the nearly 125 examples printed in "Songs Of The Civil War," published by the Columbia University Press. Thirty-three songs selected from the book are contained on two records in the Follwarys set and a good most of the in the Folkways set, and a good part of the label's large stable of folksingers rallies around. The call to action was too hasty for some, and the group singing shows occasional signs of stress, though Pete Seeger and Cisco Houston come through with flying colors as always.

The upheaval of the Civil War affected all forms of creative expression, and the first stirring of a native American music is faintly discernible in the songs of the period. Silber discernible in the songs of the period. Silber notes the many influences at work and classi-fies the songs according to natural grouping in the pamphlet enclosed, mentioning Stephen Foster and Dan Emmett in connection with the discovery of Negro melodic and rhythmic patterns. Most of his facts are familiar to jazz researchers, but those interested in blues origins might consider the possible offset of jazz researchers, but those interested in blues origins might consider the possible effect of five sentimental songs included, especially those sung by Elizabeth Knight. While ex-pressing the yearning of the blues, she still maintains parlor decorum on Somebody's Darling, and Weeping Sad And Lonely, two songs which drifted across southern fields for years. She also contends with an accompany-ing group but emerges as the brightest star of those assembled. Both she and Driftwood would do better alone or teamed together. Perhaps next time.

Trio San Jose

Capitol ST 10243

t)

For the past few years, Capitol bas been issuing a special series of releases recorded at all points in the globe. Once the tapes arrived here from the country of their origin, they received standard domestic processing and were issued in pressings of a reasonably uni-form nature. Under such a system, it has been

possible to judge quite accurately the engineer-ing work currently going into master tapes all over the world. The latest release doesn't tackle complicated projects such as Japanese or Dutch street sounds. The Trio San Jose consists of full-blooded Spanish serenaders, two from Barcelona and one from Tarragona. If you go for close harmony, this stereo disc should rate high on your list. Trumpet, sax, plano, and extra rhythm are occasionally added to the usual guitars of the trio. Perhaps the most interesting feature of the disc is the way top-notch stereo unlocks the "trade" se-crets of harmonies in old and new songs of the Spanish-speaking world.

The Modest Jazz Trio: Good Friday Blues Pacific Jazz PJ10 The Frank Wess Quartet

Prestige/Moodsville Vol. 8

When listening to current poll winners or the newest young technical marvel palls, either of these LP's can be recommended as a recu-perative measure. The Modest Jazz Trio came into being at the behest of Dick Bock, who only asked for "a blues track or two" to fill out a blues anthology, and the informal session lasted all night. What went on the tapes is simply three professionals playing for their own enjoyment and not a performance in the simply three professionals playing for their own enjoyment and not a performance in the usual sense of the word. Many admirers of Red Mitchell's bass playing no longer remem-ber that he started out as a pianist, but few will forget his return to the keyboard on the title tune. A relaxed blues of his own devising, it sets the proper temper for thoughtful in-vestigations of Gershwin's I Was Doin' Al-right, Willow Weep For Mc, and I Remember You. Jim Hall stretches out amiably on gultar, while Red Kelly takes up the bass chores. For

You. Jim Hall stretches out amiably on gultar, while Red Kelly takes up the bass chores. For all its modesty, a thoroughly delightful album. Frank Wess performs a rare feat for a jazz flutist and negotiates a mood album without noodling or making strange sounds. Quite a few of his fellows feel that the assignment calls for extremes of one sort or another, and some end by just fluttering about. Wess sticks to the melody or develops iong lyric lines on It's So Peaceful In The Country, But Beauti-ful, and I See Your Face Before Me. By way of reward, permission is granted the Basie reedman to reclaim his tenor sax on several tunes, includnig a long ad-lib blues, Kainy tunes, including a long ad-lib blues, Rainy Afternoon, Tommy Flaunagan assists admira-bly on piano, along with bassist Eddie Jones and drummer Bobby Donaldson.

Ken McIntyre: Looking Ahead

New Jazz 8247

A new addition to the ranks of adventurous youngsters who like to think they are blazing the future trail of jazz is introduced here, and the brings along five original works that show pleasant signs of seasoning under a bright sur-face. Ken McIntyre, who holds a Master's de-gree from the Boston Conservatory of Music, is teamed in his debut with Eric Dolphy, a fellow exponent of freer means of musical ex-mand alto free

is teamed in his debut with Eric Dolpky, a follow exponent of freer means of musical ex-pression. Both alternate on flute and alto sax, but McIntyre usually can be distinguished by his gentler and less assertive toxe. In fact, new York two years ago with Chico Hamilton from the West Coast, and the contrast is just only because record companies now give new deas and talent a better reception, but they and the the set of the contrast is just offer much in the way of aural appeal. As in the case of Coleman, not all their ef-fronts are expended in plunging ahead and blues shakin', portions of which hark back to Kan-sa City in the '30's. With a spanking soft from Walter Bishop to start things off, every-one stretches out at the insistence of Sam-goran style is a total lack of inhibitions about attempts to make an instrument laugh went out of fashion with Ted Lewis, and hearty chuckles are heavd on Gershwin's *They All Laugheet*, the only number not credited to Mc-Intyre. Nor is he afraid to create a melodie waltz theme pretty enough to satisfy Eddy Duchin on *Diana*, with Dolphy switching to bass clarinet for the sort of gutty counter line never experienced in Chopin's day.



new 700 series MARK IV speakers

matchless performance, unbeatable price!

High fidelity enthusiasts "in the know" have long recognized the fact that top-notch performance does not necessarily depend on high priced equipment. Speakers, for instance, have been subjected to claims, counter-claims, and a mass of debatable statistics. The surest test of all is your own judgement. And the Britishbuilt, 700 series has passed this self-judgement test with flying colors, again and again.

Now there's a new level of R&A quality . . . at the old, familiar budget-loving prices. It's. the new MARK IV. And you'll find even higher performance quality than ever before . higher than you ever would have thought possible at such low cost. Here are just a few exciting features of the MARK IV loudspeaker.

- new double wound, multilayer voice coil
- specially treated surround
- new, 3" whizzer for brilliant highs

R&A series 700 MARK IV speakers are now available at your dealer in 8" ... from \$14.95. Other sizes include 5", 10" and 12".





proudly presents the all new dvnatuner superb companion to your DYNAKITS



EASIEST TO ASSEMBLE Dyna's traditional stream-

lined circuits and etched circuit boards enable complete construction and alignment in 6 hours,

SIMPLEST TO ALIGN

You achieve minimum distortion and maximum sensitivity—yourself— without any instruments.

UNPARALLELED PERFORMANCE

Highest effective sensitivity plus lowest distortion plus superior quieting plus precise, drift-free tuning.

Hear and compare it at your favorite dealer's showroom.

Write for complete specifications

DYNACO, INC. 3912 Powelton Ave. • Phila. 4, Pa. CABLE ADDRESS: DYNACO, PHILA.

MONO

Otis Spann Is The Blues

Candid CJM8001

Some blues planists are singularly fitted to work with singers and usually seem most com-fortable in an accompanying role. Big Bill work with singers and isually seem most com-fortable in an accompanying role. Big Bill Broonzy's favorite companion on many dates never made a solo recording, which may ex-plain why his identity was known to so few writers when he dicd in 1940. Time has brought most critics around to Big Bill's way of thinking and today they regard Joshua Al-thelmer as one of the great blues pinnists, although his name has yet to be listed in any edition of the largest jazz encyclopedia. If a dozen of his sides with Big Bill and other vocalists were reissued on LP, the new genera-tion of blues collectors might be more in-clined to forgive such oversights. Otis Spann, a planist of equal prowess, plays a similar part today in the career of Muddy Waters, who is a half-brother and also eomes from the Delta Country. They toured England together in the fall of 1955, where Francis Newton of *The New Statesman* bypassed the singer and wrote glowingly about the accompanist in his review. This album gives Spann the opportunities which Altheimer missed, and he steps out on plano

about the accompanist in his review. This album gives Spann the opportunities which Altheimer missed, and he steps out on plano solos and records his own stories in song for the first time. Reaching back to his 1930 birthdate and beyond, he sings about *Beat-Up Team*, *The Hard Way*, and *Country Boy*. Spann belongs to the same age group as Snooks Eaglin, the blind New Orleans street singer, and this youthful and capable pair may yet preserve pure blues styles from adult-eration by the likes of Ray Charles. Teamed with Spann is Robert Lockwood, Jr., a guitarist who brings the highest of references to his debut on LP, having learned the blues from the late Robert Lockwood, his step-father and the best possible source. When he puts this carly training to work singing four stories of his own, the reason why Spann served so long in a secondary capacity be-comes clear. More completely at ease playing for someone else, the planist applies the extra touches that make him a blues accompanist supreme. Except for a darkened studio during an impassioned blues, however, Spann needs no added incentive to solo unreservedly, and his performances are as fully charged as any-thing done in the idiom since Solo Art re-corded Pete Johnson, Albert Ammons, and Meade Lewis. Nat Hentoff resorts to supervisor's license in titling Gract Northern Stomp, stating in

Nat Hentoff resorts to supervisor's license in titling Great Northern Stomp, stating in the liner notes that it was named after the hotel in which George Piros engineered the session at Bob Fine's Studios, Charlle Davensession at Bob Fine's Studios, Charlle Daven-port recorded the same theme for Vocalion, Paranoount, and other labels as *Cow Cow Blues*, then sold the rights before his death for \$25 during one of the stretches of adversity which were the lot of most early blues singers. Hentoff apparently believes any royalties forthcoming should go to Spann for resening it from limbo.

Sunnyland Slim: Slim's Shout

Prestige/Bluesville 1016 Lonnie Johnson: Blues And Ballads Prestige/Bluesville 1011

Now that the dam is broken, blues singers are being rediscovered at a greater rate than even the most optimistic collectors could hope for in the recent past. Sunnyland Slim even the most optimistic collectors could hope for in the recent past. Sunnyland Slim was born Albert Luandrew in Lambert, Mis-sissippi, in 1907, and made his reputation in Chicago, but Presige is the first label to re-cord him adequately on LP. Sunnyland is a robust, uniuhabited planist and singer in the tradition of Roosevelt Sykes, who is represen-ted on two Bluesville albums. He taught him-self to play by listening to other blues planists as a boy, and his individual special-ties and stories are an experience in them-selves. King Curtis, a leading tenor saxist in the rhythm and blues field, plays compact, driving chorases that he would do well to emulate on his own LP's. Robert Banks ex-presses the true blues feeling on organ, as-sisted by Leonard Gaskin, bass, and drummer Belton Evans.

Lonnic Johnson moves on to his second album and gives in to a love for ballads.

Collectors once passed by anything not a blues, but the singer makes real period pieces of *Memorics Of You, Pll Get Along Somehow*, and I Found A Dream. They are worth trea-suring today. He also takes care of the blues with the aid of Wendell Marshall, bass, and Elmer Snowden, who returns to the studios on guitar after a long absence. The two gui-tarists exchange comments on Saroy Blues, and Elmer's Blues. and Elmer's Blues.

Eddy Duchin: Dream Along

Columbia CL 1432

Columbia CL 1432 The Eddy Duchin story takes a new twist with this release. Although he was one of the most famous planists in the pop field this country has ever produced, following his death in 1951, Duchin's enormous recorded output gradually disappeared from the catalogs. When Columbia went to the vaults for this material, his listing had shrunk to a single LP on the Harmony label. The old 78's had never revealed all the detail in his ideas. The major surprise is the range of the response in the master recordings. A high-compliance pickup can make the plano sound like a re-cording made only five years ago. A rhythm group and, occasionally, a small chorus join Duchin in perennials by Gershwin, Kern and Tchaikovsky. Tchaikovsky.

Benny Goodman: Swing, Swing, Swing **RCA Camden CAL624**

This reissue package is chock full of vin-tage Goodman and lists Hunkadola, the first number the orchestra recorded for Victor in 1935, as well as Who?, from the first session of the famous trio. The mystery item is Martha Tilton's vocal on Popcorn Man, which was taken off the market on the day it was re-leased. Goodman claims not to know what happened after he approved the playback in the studio. One rumor has it that a company executive objected to the lyrics. If so, the powers that be deny any knowledge of it today. Despite the album title, the Louis Prima opus is among the missing. Among those present are Chice, Bach Goes To Town, and Handfut Of Keys. This reissue package is chock full of vin-Of Keys.

Jimmy Palmer: Dancing at the Roosevelt Mercury MG 20423

Each side of this mono disc contains a dance medley that keeps the orchestra dog-gedly at work without a pause until the pickup gets within hailing distance of the label on the record. Palmer leads a standard hotel band in a potpourit that dips into rag-time as well as ballroom specialties unobtain-able in the general run of present-day dance records. This is harmless fare guaranteed not to during upon conversation. to intrude upon conversation.

Benny Golson: Gone With Golson Prestige/New Jazz 8235

When Benny Golson formed the Jazztet with Art Farmer, the first LP from the new group was awaited with much anticipation in jazz was awaited with much anticipation in jazz circles. Wide public acceptance is the avowed goal of both leaders and their sponsors, but the mere thought was enough to inhibit the players in the studio. Most of the impact de-livered in club performance was missing, and only skill and polish remained. Perhaps all concerned will be content with pleasing them-selves next time. Teamed in a quintet with Curtis Fuller, a former associate in the Jazz-tet, Golson gives a good indication of what will happen then. With nothing more pressing on their minds

will happen then. With nothing more pressing on their minds than working out a few ideas together, they engage in an unstilted conversation that flows naturally around three Golson originals. All are in a blues vein, and the search is for roots rather than a gospel sound on Soul Me. The great rapport that has grown up between the two men is evident on Autumn Leaves. Golson is easily the most appealing of younger tenor saxists, and Fuller has developed into an interesting as well as facile trombonist under bis guidance. The Jazztet has yet to lo-cate a planist of the caliber of Ray Bryant, who has all the blues roots needed at his fingertips. A declaive factor in the success of the session, he contributes Staccato Swing, as-sisted rhythmically by his broher Tom, on bass, and drummer Al Harewood.

Nancy Harrow: Wild Women Don't Have The Blues Candid 8008

Every record company would like to discover a new girl jazz singer, yet the search is usually conducted among pop singers in the hope that at least one will show signs of developing. The girl who wants to start out as a jazz singer and grow will find little assistance anywhere, unless it comes from a few sympathetic musicians. Most of the good ones began just that way, and Nancy Harrow is fortunate to be aided by Buck Clayton, Kenny Burrell, and others on her first session. Anyone so refreshingly noncommercial certainly needs help today. Despite liner note claims to the contrary, her style is scarcely unique and some listeners will be reminded of Nan Wynn and Lee Wiley of twenty years ago on such ballads as All Too Soon, and I've Got The World On A String. Or of Stella Brooks on the title tune, and on other blues. Her only recent competitors are Barbara Lee and Claire Austin.

Whether Miss Harrow is the next great jazz singer or not, she is undoubtedly a musician's singer. The excellent supporting nonet extends itself above and beyond the call of duty, making the LP a safe investment for all admirers of Buddy Tate, Dickie Wells, Tom Gwaltney, Danny Bank and Dick Wellstood. Bob d'Orleans recorded the singer at Noia Penthouse Studios without using a vocalist's booth, and the close rapport achieved is seldom heard in an echo-chambered world. **25**

A WALL OF SOUND

(from page 21)

marvelously accommodating material, and very inexpensive. It can be bleached almost snow white with standard twosolution peroxide and oxalic acid bleach, from which point any shade of blonde can be produced by brushing on a coat of "Rez," a pigment-bearing wood sealer available in many furniture colors. After brushing on freely, this is wiped off with a dry cloth in the direction of the grain until a wanted effect is achieved. It dries slowly, and if you make a mistake you can start over and try again until you have the color you want. A piece of mahogany selected for its attractive grain and finished this way, then lightly sanded and given a coat of wellthinned clear varnish will have a professional hand-rubbed effect that will grace any room.

One is not restricted to 12-foot width or 8-foot height. Both raw and pre-finished "V" scored plywood boards are available, and can be extended to any width without showing a joint. This is less true of cloth material. One is restricted to 54 inches at most, unless he is willing to have a seam showing.

The back of the wall can be finished as desired or as conditions dictate. Plywood can be used for economy if appearance is not important, or plaster board can be used, taped and textured, to give the appearance of a solid plaster wall. It is good sense to provide a door or a hinged panel large enough to permit easy entrance, since most audiofans will want to make changes or improvements as time goes on.

This would seem to be an ideal set-up for large arrays of small speakers—that is, 16 to 20 five-inch speakers connected in series-parallel to provide the desired impedance. Such an installation is low in cost, and high quality of sound reproduction is claimed by those who have been suggesting them during the last year or so. Such arrays can be set into existing walls by cutting out an area for them as the little speakers are shallow and the wall then could be finished to suit.

In cutting the holes for the speakers, they should be placed at about ear level of a seated person, or about 36 inches from the floor. This is the ideal location from the standpoint of sound, but is usually not possible with large-speaker set-ups. Furthermore—and wives take note—it allows the furniture to be placed at will without interference, barring tall solid cabinets, at least.

A little ingenuity may be required to apply this idea in some locations, but since it is quite flexible it would seem to be applicable to many homes. The author can vouch for its startling effect on visitors who are invited for the first time to hear a stereo record or two. In the author's set-up, the leads were carried from the speakers under the floor to controls at the back of the room, so the operator is in an ideal position when adjusting volume and balance.

AUDIOCLINIC

(from page 4)

mutator contacts are connected between the output circuit and the speaker.

The 'scope must be provided with either a manually or an electrically operated switch for comparing the oscillator's wave form with that of the speaker under test.

The design of the amplifier can also be something of a problem when you want to do your switching in the input circuit of the amplifier. Even very fine amplifiers will find it hard to reproduce this kind of pulsed information because of the size of the coupling capacitors used to provide good lowfrequency response. Just because an amplifier has difficulty in reproducing this kind of material, it does not mean that it cannot be used for fine music reproduction. The tone bursts place a heavier burden on an amplifier than does the music normally heard—heavier even than when sharp, percussive music is encountered.



Choose either the Stereodyne II (mounts in all standard arms) or the slim, trim TA-12 arm-cartridge combination for the most natural sound from both stereo and mono recordings.



DESIGNED TO THE HIGHEST DYNACO STANDARDS ★ unequalled performance ★ outstanding engineering ★ unsurpassed value

Rigorous laboratory testing of every unit assures that your cartridge will exceed every specification.

- Smoothest response: ±2 db from 30 cps to 15 KC. With standard Westrex 1A test disc.
- True stereo: More than 22 db channel separation effectively maintained throughout the audio spectrum, with accurate balance and proper phase relationship.
- Superior tracking: highest compliance, low mass, plus exclusive symmetrical push-pull design for minimum record wear and lowest distortion.
- Complete freedom from hum.

Hear and compare it at your favorite dealer's showroom.

Write for complete specifications

DYNACO, INC. 3912 Powelton Ave. • Phila. 4, Pa. CABLE ADDRESS: DYNACO, PHILA.

if you are about to buy a tape recorder-YOU CAN SAVE MONEY! if you own a tage recorder-**ENJOY BETTER PERFORMANCE!**

GETTING THE MOST OUT OF YOUR TAPE RECORDER

by Herman Burstein

Herman Burstein, noted high fidelity author-ity, provides information that is worth many times the price of the book to tape recorder owners and prospective owners. Written in non-technical language it provides the answer to these questions:

• What features are necessary or desirable in a tape recorder ?

• What can I do to get the best performance out of a given tape recorder? • How to select the best tape recorder for the money and your needs? • Special questions and problems raised by stereo, #251, \$4.25

FUNDAMENTALS OF HIGH FIDELITY by Herman Burstein. How to select the best hi-fi equip-ment for the money you have to spend—how to achieve the best performance and realize the most pleasure from your equipment. #226, \$2.95

STEREOPHONIC SOUND by Norman H. Crow-hurst. Saves you hundreds of dollars in select-ing your stereo system, #209, \$2.25

REPAIRING HI-FI SYSYEMS by David Fidelman. Save money! Deals with finding and repairing the troubles. #205, \$3.90

HI-FI LOUDSPEAKERS & ENCLOSURES by Abra-ham B. Cohem. Answers all questions on loud-speakers and enclosures, design, crossover net-works, etc., #176 Marco cover, \$4.60; #176-H cloth bound, \$5.50

GUIDE TO AUDIO REPRODUCTION by David Fidelman. Covers design, assembly and testing of sound reproduction systems and compo-nents, 3/148, \$3.50

at bookstores, or order direct: Dept. A-4 SPRICES SUBJECT TO CHANGE WITHOUT HOTICE

JOHN F. RIDER PUBLISHER, INC.

116 W. 14th St., New York 11, N.Y.



You needn't be. Today many cancers are curable. Your best insurance against cancer is a health checkup every year. And send a check to the American Cancer Society to help wipe out this dread disease. Send your contri-butions to "Cancer," in care of your local post office.



AMERICAN CANCER SOCIETY

AMPLIFIERS

(from page 22)

tion, and the inverter plate voltages were checked.

Variation in plate voltage was found to be less than ± 15 volts. The initial positive-feedback setting was correct for five of the tubes; an extremely small adjustment sufficed for the remaining two. Evidently, it is within the capability of the amplifier to accommodate a wide range of 12AT7 tubes in the sensitive input position.

The same series of tubes was tried in the cathode-follower driver position. Only slight changes in output-tube currents resulted; they were easily corrected by adjusting the bias potentiometer.

It is worth noting that the amplifier operated satisfactorily with 6L6, 5881, and 350B tubes in the output sockets. The maximum power output was, however, diminished. A considerable adjustment of the bias control was required to achieve the recommended cathode currents with these tubes,

Frenquency response

The response of the amplifier into a 16-ohm resistive load was measured at 4 and 16 watts. The resulting curves are shown in Fig. 7. They show that the effect of connecting an 0.022-µf capacitor across the output terminals is negligible.

The drop in response at about 10 cps was deliberately introduced by the input capacitor $(C_1$ in Fig. 6). Without this capacitor, the amplifier tended to maintain a flat response down to d.c. Because the output transformer was not able to handle extremely low frequencies, the amplifier tended to overload severely. Prior to the introduction of this capacitor, objectionably large variations in output-tube plate currents resulted from minor eccentricities in 331/3-rpm records.

Distortion

The rms sum intermodulation distortion (60 and 3000 cps, 4:1) was unmeasurable at low levels. It rose to one per cent at a power output of 52 rms watts, as shown in Fig. 8.

Evidently, the power output of the amplifier was limited by the output tubes rather than the output transformer. Because of the 25-watt rating of the output transformer, the frequency response of the amplifier is doubtless quite restricted at a 50-watt output.

Whether or not a wide frequency response is required at power levels which the amplifier will, in home use, he required to deliver only during unusual transients, is a question each individual

must answer for himself. At any rate, the 50-watt frequency response can be improved, if desired, by the substitution of a larger output transformer for the one specified.

Hum and noise

The hum and noise at the speaker terminals amounted to 0.01 volt (= 6×10^{-6} watts) with the input shorted. An appreciable portion of this noise was contributed by the C- supply, which probably could have been better filtered. Even with the present circuit, however, hum is inaudible two feet from a highlyefficient speaker.

Output impedance

As is usual with amplifiers of this type, the output impedance is about zero ohms over the audible range. The infinite damping factor contributes to the cleanness of response by preventing hangover and undesired speaker-cone movements.

Sensitivity

An input signal of 1.1 volts drives the amplifier to 50 watts output, with the input gain control wide open.

Listening tests

Listening tests have been conducted, to date, by about a dozen critical listeners. Although the tests were separately conducted, most of the listeners used the word "transparent" to describe the reproduction. The amplifier must be heard to appreciate the relief with which the various instruments stand out in reproduced orchestral sound. Æ

PARTS LIST

R,	250,000-ohm potentiometer
R.	22,000 ohms, 1/2 watt
R,	40,000 ohms, 5 watt, wire
103	wound
R,	
	220,000 ohms, 1/2 watt
R_s	6800 ohms, 1/2 wait
R.	1 megohm, 1/2 watt
R,	150,000 ohms, 1/2 watt
R_{s}	5-megohm potentiometer
Ry, R 10	330,000 ohms, 1/2 watt
R_{11}, R_{11}	1 megohm, 1/2 watt
R_{13}	12,000 ohms, 1/2 watt
R ₁₁	25,000-ohm potentiometer
R ₁₅	47,000 ohms, 1/2 watt
R16, R17	15,000 ohms, 1/2 watt
R 18	50-ohm potentiometer
RIA	1 megohin, 1 watt, deposited
· · ·	film
R 20, R 21, R 22	27,000 ohms, 2 watt
Ris	1000 ohms, 1 watt
R	4700 ohms, 1/2 watt
C,	.047 µf, 400 v
Ċ,	0.33 µf, 400 v
C_s, C_s	0.1 µf, 600 v
C,	.047 µf, 400 v
C., C, C,	40/30/30 µf, 475 wv
C_{9}, C_{10}, C_{11}	20 µf, 150 wv
V_1, V_2, V_3	12AT7
17 2) 3	101111

V_{i}, V_{i} V_{i}	6CA7	T.
Ve	$5\nabla 4$	-
CR	diode, 200 PIV min., 1/2 amp	
	(Sarkes-Tarzian F-2 or equiv.)	M
Τ,	output transformer, 6600 ohms	SW
	to voice coil, Triad HSM-186	NE

power transformer, 700 v ct, 150 ma 70 v tap, Triad HSM-241 0-100 ma meter d.p.d.t. switch, spring return NE-10 neon bulb

AUDIO ETC (from page 12)

the topmost performers for these LP innovations.

#532: Jazz Immortal, 1946; Jam Session. Sonny Berman.—And wham! again, right into historie jazz. I'd thought that Columbia had pioneered the historical jazz reissue on LP with its famed "Benny Goodman Concert" at Carnegie Hall, but here's a small-company bid in the same direction. You'll see the like everywhere now (when they aren't already withdrawn), but again, this must have been a saucy, fresh, new idea back in December of 1954. So I'd guess, anyhow.

#536: Les Bords du Saint-Laurent. French Canadian Folk Songs. Pierette Champoux. No stone unturned by the roving Esoteric tape recorder. Enter folk music.

#545: Smoky Mountain Ballads. Harry and Jeanie West. And more folk song, this time looking pretty authentic. I'm going to have to look this record up and listen to it.

#546: Renaissance Molets, Renaissance Chorus (N.Y.).

#2002: Music of the Arab People.... Going to have to stop here, with Esoteric's wild leap into Arabia, straight from upper Manhattan. The details aren't important and my historical attribution of Esoteric "firsts" may not always hold water; perhaps some other label got there first, instead of Esoteric. But the principle is upheld, namely that until the middle fifties, the small LP operator could and did attain a really remarkable freedom of enterprise, to the limit of bis imagination and with a minimum of high finance.

Where do we go from here?

What has happened? Well, in a sad sort of way, recording has grown up, put on weight, raised its technical standards. We're used to LP and we are used to innovations. We had them until they came out of our ears. Now, a novelty must be really unusual, or really superb in musical value, or particularly well played, if it is to eatch the roving collector's jaundiced ear. Good, in a way. But it does discourage the kind of free-wheeling recklessness that led to the whole development of LP repertoire.

On the technical side, stereo has added painfully to the cost of marginal recording, and the smaller the business the more agonizing the cost. The plain fact is that very few small companies can afford stereo at all, what with that beastly necessity for stereo and mono duplication. The big companies alone can swing stereo and the stereo-mono joint release. (I hate to suggest it, but I suspect they are well aware of this convenient strangle-hold on small business. Dreadful thought—maybe they don't want to convert to all-stereo and the single release, and thus let in the competition from below.) There has been good stereo on small labels, but the promoters' bravery is almost painful to watch.

Finally, there has been a relatively large rise in processing costs, notably for those who must farm their processing out-the smaller labels. I am very conscious of this because of a side-effect, the impact of the price boost on private and independent recordings. My chorus, the Dessoff Choirs, used to make itself a good little income (a) by selling its music to assorted small commercial companies and (b) by making membership recordings, for private sale. Now, most of our small companies are dead, and our records with them; those which are alive aren't taking on much business of our sort. And the processing costs to make a private recording are now so startlingly high that we can scarcely afford to make our own records any more. Our heyday is definitely over as far as LP is concerned.

Yes, a good deal of this cost goes back to the rise in technical standards, and to stereo. Things are no longer done in the old slap-happy way. Recorders have to be good, now, and associated equipment is always tops, too. Engineers charge plenty, and editing costs a whale of a lot. (I used to do our editing, in the old days.) Altogethor, making a good record now is a slick, polished, professional job and as an audio man of sorts I can't say I object.

Perhaps it is just as well that standards are now high and worth it, that everything costs more (including music) and is better.

But music, the recorded musical library, suffers, and will suffer a lot more as the happy days of LP pioneering move further from us.

P.S. Perhaps you'll be surprised to find that most of the Esoteric recordings of 1953 and 1954 are still listed in the Schwann catalogue, under the same nambers. Here's one small company that has managed to keep going, even under its new name, and to keep the best of its past records in stock.

Double P.S. It's another subject—but now the middle-sized companies are folding their tents, too. Westminster, paragon of musical hi fi, went out and is back, barely. Unicorn, a would-be mid-sized outfit, died very thoroughly. Others are reportedly on the rocks, though I mention no names out of concern for them. Even the new middle-graders of recent launching seem to flounder these days. The big problem for them is just the one we have been studying—shall they ape the biggies, plug standard repertory (at huge expense) for wishfully big sales; or shall they push the out-of-the-way stuff, for more prestige and less expense?

And with that, I must return to my Deccas, RCA Victors, Columbias and Capitols, my Mercuries, Angels, Everests, Londons. Where are the half-a-hundred labels of yesteryear? **E**



to protect his record collection against stylus wear...new ROBINS model SG-33 SYL-A-SCOPE

Nothing impairs the clarity of a record like a worn stylus... yet nothing is more difficult to recognize. By the time stylus wear becomes audibly or visibly detectable—several of your prize records may already be damaged.

The new SG-33 SYL-A-SCOPE is a remarkably reliable instrument for detecting stylus wear. The magnified, illuminated image cast upon its screen reveals excessive wear... and damage with remarkable clarity. What's more, you can use the SYL-A-SCOPE with most record players without removing the stylus from the cartridge, or the cartridge from the tone arm. The SG-33 uses standard penlight batteries.

With detection so fast, so accurate, the SG-33 is the ideal way to protect your record collection from stylus wear. See the new SG-33 SYL-A-SCOPE and the SG-66, the Professional model at dealers everywhere, write for literature.



ROBINS INDUSTRIES CORP. Flushing 54, N. Y.



No. 120 THE 4th AUDIO ANTHOLOGY \$2.95 Postpaid

This is the biggest Audio Anthology ever! Contains a wealth of essential high fidelity know-how in 144 pages of complete articles by world-famous authors.



"the best of AUDIO" No. 124

A new compendium of AUDIO knowledge. Here is a collection of the best of AUDIO-The AUDIOclinic by Joseph Giovanelli...noted audio engineer and the original high fidelity answer-man-EQUIPMENT PROFILES edited by C. G. McProud...Editor of AUDIO. Here is a wealth of hi-fi and audio information. Answers to the most important issues in high fidelity and a valuable reference on the performance of leading makes of high fidelity components. Volume I \$2.00

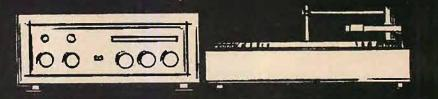






bookshelf

A convenient service to AUDIO readers. Order your books leisurely by mail-save time and travel, we pay the postage.



NEW! Greatest Reference Work on Audio & Hi Fi No. 123 "The AUDIO Cyclopedia" by Howard M. Tremaine Up to the minute, including stereo ! • 1280 pages • 3400 topics

1600 illustrations

Here is one single volume with the most comprehensive coverage of every phase of audio. Concise, accurate explanations of all audio and hi fi subjects. More than 7 years in prepara-tion—the most authoritative encyclopedic work with a unique quick reference system for instant answers to any question. A vital complete reference book for every audio engineer, technician, and serious audiophile. \$19.95

No. 115

by Edgar M. Villehur

McPROUD HIGH FIDELITY OMNIBOOK MCROUD HIGH FIDELITY COMNBOOK Prepared and edited by C. G. McProud, publisher of Audio and noted authority and pioneer in the field of high fidelity. Contains a wealth of ideas, how to's, what to's and when to's, written so plainly that both engineer and layman can appreciate its valuable context. Covers planning, problems with decora-tion, cabinets and building hi-fi furni-ture. A perfect guide. \$2.50 Postpaid.



No. 110

HANDBOOK

NOLISICON

No. 112 TAPE RECORDERS AND TAPE RECORDING by Harold D. Weiler

A complete book on home recording by the author of *High Fidelity Simplified*. Easy to read and learn the techniques required for professional results with home recorders. Covers room acoustics, microphone techniques, sound effects, editing and splicing, etc. Invaluable to re-cording enthusiasts. *Paper Cover \$2.95 Postpaid*.








SPECIAL! You pay only \$2.75 for this book when you order it with any other book on this page.

HANDBOOK OF SOUND REPRODUCTION

Right up to date, a complete course on sound reproduction. Covers everything from the basic elements to individual chapters of each of the important com-ponents of a high fidelity system. \$3.75 *Postpaid*.



SPECIAL! SAVE \$5.40

Save over 50% with this collection of AUDIO books. Ath Audio Anthology (\$2.95) McProud High Fidelity Omnibook (\$2.50) best of AUDIO (\$2.00) Tape Recorders & Tape Recording (\$2.95)

TOTAL VALUE OF ALL FOUR BOOKS \$10.40 Your cost ONLY \$5.00 POSTPAID

This offer expires April 30, 1961 Good only on direct order to Publisher CIRCLE OS104

AUDIO B RADIO MA P.O. Box 6	GAZINE	S, INC., D					
Please send	me the bo	oks I have	e circled b			g the	
full remitta All U.S.A. (sent at buy	and CAN.					0¢ for F	oreign orders
BOOKS:	110	112	115	120	123	124	OS104
NAME			ADD	RESS			
CITY	and the			ZONE	STA	TE	and the second

mericantadiobistory.com

APRIL

LIGHT LISTENING

(from page 8)

Mingled with the more obvious choices— Merry Widow Waltz and My Hero from "The Chocolate Soldier," and the Overture to "Die Fledermaus"—are the less assertive Screnade from Lehar's "Frasquita" and the seldom-encountered Oh Maiden, My Maiden from the same composer's "Frederica". London's sound on this latest Mantovani tape doesn't have quite the boost in the highs of the strings that I objected to in this earli-est tapes. Apparently, some effort is being made to tame the excesses of the past. This reel should ride nicely with any bump-free set of tweeters.

Machito With Flute To Boot

Roulette () RTC 514

If you don't object too strenuously to the exaggerated separation encountered in this sterco reel, you'll find some novel listening fare in the experiments conceived for Machito's Airo-Cuban ensemble by the noted jazz flutist, Afro-Cuban ensemble by the noted jazz flutist, Herbie Mann. All the material in this album was written and arranged by Mann to spot-light the battery of flutes he has at his dis-posal. An African flute, piquantly approximate in pitch, supplies the "atmosphere" for the rhythms of that continent. Alto flute, E Flat flute, and Herbie Mann's regular instrument take turns in setting forth inprovisions of take turns in setting forth impressions of Brazil, Jamaica, and Haiti. The tenor saxo-phone of Johnny Griffin and the trombone of Curtis Fuller are the other attractions in this rather studied attempt to go "Far Out." I personally find the gaping hole in the center of the stereo area disconcerting but flute fanciers may be able to find it easier to overlook the deficiences in stereo miking.

Nelson Eddy: A Starry Night

Everest SDBR 8004

Two recent recordings on the Everest label have given a new twist to the exercer of Nelson Eddy. One of the top Hollywood stars in the Thirties and early Forties, Eddy's baritone voice gained widest fame as partner of Jeannette MacDonald during a period when the great operettas were being brought to the screen. Although active in radio and to the screen. Although active in radio and night clubs since that time, Nelson Eddy had only a few records on the major label's active lists until Everest decided to give him star billing on up-to-date pressings. His first sterco album for this label also starred Gale Sher-wood, the distaff member of his night club act, and leaned heavily on the famous songs of Broadway and Hollywood musicals. In this release, Skitch Henderson's urbane and soft-spoken orchestra accompanies Nelson Eddw release. Skitch Henderson's urbane and soft-spoken orchestra accompanies Nelson Eddy in a collection of tunes that have ignored the passage of time—familiar adaptations of classical themes such as My Reverie, The Lamp is Low, and Full Moon and Empty Arms. It's a distinct surprise and pleasure to hear these songs in a thoroughly masculine register that Everest has brought to discs with ex-ceptional success. ceptional success.

New Shows in Town-1961 Medallion MS 7515

Remember the days when a single idea or format was enough to sustain a pop record release? Before competition among pop re-cordings reached its present proportions, the producer was able to meet expenses with straightforward releases. Now, although more people are buying music in recorded form, the entrance of many new labels has made the job more complicated. Take this stereo disc from Medallion. Not too long ago, it would have been possible to sell this item on the basis of any one of its three ingredients. It seems to be essential at the present time to combine all three and put out a recording that seems to be essential at the present time to combine all three and put out a recording that contains show tunes, played on percussion instruments, in tempos suitable for dancing. If you dont, object to the idda of taking liberties with show material, you'll enjoy this

quick tour of seven productions of the current Broadway season wrapped up in Al Caiola's carefree arrangements.

Frederick Fennell Conducts Victor Herbert Mercury PPS 6007

Mercury is currently offering a new series Mercury is currently offering a new series which they call "Perfect Presence Sound". The foldover, white-background jacket of the album follows the packaging trend of the past year. The recording facilities used are a significant departure from the setup employed for some time in Mercury's Chicago sessions. The locale of this Victor Herbert undertaking is the histoplace of menu, recent betselling is the birthplace of many recent best-selling albums—Fine Recording Studios in New York, A sensible formula has been worked out in

A sensible formula has been worked out in this series in order to meet present-day com-petition in the matter of stereo separation. Directionality is a shade more pronounced than that of the regular Mercury stereo pop discs we've known in the past. The change seems to lie more in the angle at which the instruments of the orchestra face the mikes than in the actual spacing of the players. than in the actual spacing of the players. The effect, on the whole, is more natural than the one they got when up to a dozen mikes were used in the Chicago sessions. Signal level is healthy without any signs of breakup. This record finds Fred Fennell cast in a role quite removed from his usual one at the head of the Eastman Wind Ensemble. Here he

leads a straight orchestra in a potpourri of Herbert's greatest tunes. The Richard Hay-man arrangements are at their best in re-laxed, schmaltzy items such as Thine Alone laxed, schmaltzy items such as Thine Alone and I'm Falling in Love with Someone. The weakest portions of the album, oddly enough, are the more exotic ditties—Romany Life, Habanera, and Italian Street Song. There, I miss the fire and authority found in the Kostelanetz and Percy Faith versions of the same music. One exception, however, is the clever treatment of the March of the Toys. A toy drum sets a military cadence beat. Three flutes are used in the first fanfare in-stend of the usual trumpets, establishing a mood that combines lightness and fantasy. mood that combines lightness and fantasy. Although this album fails to supersede all previous Herbert stereo recordings, it does indicate that the latest Mercury series is definitely headed in the right direction.

Raoul Poliakin: Irving Berlin Everest () T 43058

This is a new and ambitious treatment of songs that form the bed rock of American popular music. Finding an approach that is novel and fresh isn't the easiest job in the world when the material has the familiarity of most of these Irving Berlin tunes. Poliakin handles the chorus and orchestra with aplomb. I would have preferred a bit more activity on the part of the chorus. Not counting its word-less accompaniment in I'm Putting All My Eggs in One Basket, the chorus is heard in less than one fifth of the musical lineup. For-

tunately, one of the two items sung is the rela-tively unknown With You from the 1930 Harry Richman film "Putting on the Ritz." On the debit side of the ledger, this reel serves as a reminder that tape is still looked upon as a stepchild. The problem is not confined to this particular reel. Discrepancies are still cropping up in the listing of the selections on the box containing the reel. Most tape re-leases carry the liner notes that first appeared on the jacket of the disc recording. The trouon the jacket of the disc recording. The trou-ble is that some tapes do not carry all the selections found in the disc version but the box does not spell this out. I make it a point to consult the listing on the label of the reel itself. This, of course, is scant comfort to the customer who has to purchase a reel before he can discover how many selections he has acquired. Tape recordings of classical music seldom present this problem but listings of popular or jazz collections often contain fewer items on the reel label than they do on the items on the recl label than they do on the box. My copy of this Irving Berlin collection strikes out on both lists. It mentions the tune They Say It's Wonderful on both the box and the inner label yet the selection is nowhere to be found on either side of this reel. I'm to be found on either side of this ree. In sure most of us know our Berlin well enough to recognize what emerges from the speakers but, after all, there are all those uncommitted countries to consider.



REK-O-KUT N-34H STEREOTABLE

COMBINES INTEGRITY OF DESIGN WITH CLASSIC **BEAUTY OF APPEARANCE**

Once in a decade, a manufacturing firm designs a machine which offers matchless specifications at a price which seems impossibly low. Wordof-mouth spreads the story to dealer and custo-mer alike and suddenly, the new machine be-comes the runaway best-seller in its class. This is now happening to the new REK-O-KUT N-34H Stereotable. Here are the reasons why-

THE N-34H IS SUPERBLY QUIET ..

The marriage of the precision-built hysteresis synchronous motor and new revolutionary Reko-thane Belt is an engineering break-through which results in the unprecedented low rumble level of -59 db.-beyond a doubt the best ever achieved in a two-speed machine.

THE N-34H MAKES RECORDS COME ALIVE ... The hysteresis synchronous motor provides locked in accuracy of rotational speed at all times, regardless of power line fluctuation and load. Wow and flutter become insignificant at 0.15%. Stereo and mono records, old and new, sound like the original live performance!

N-34H QUALITY IS HERE TO STAY ...

The N-34H is so carefully made it will measure up to the same high specifications, year in, year out. Examine the parts-the turntable shaft machined to aircraft tolerances, permanently lubricated motor bearings, the heavy steel deck-plate which can never warp, the deceptively soft Rekothane Belt which absorbs shock like a cushion and is especially compounded for a lifetime of use.

N-34H-does not include base and arm \$79.95 net S-320 Stereo Tonearm with Omni-Balance Designed for 1-hole mounting on N-34H \$32.95 net

Model BN Tapered Base in Oiled Walnut

.....\$14.95 net Designed for N-34H Acousti-Mounts Recommended for all





THE <u>SMALLEST</u> LOUDSPEAKER HAV-ING VALID CLAIM TO FULL RANGE

The 16 cubic feet of bass horn in the KLIPSCHORN is the least size capable of full range with minimum distortion. Eight times that size would be required if room corners were not utilized. Any smaller speaker, of any design whatever, must necessarily sacrifice quality.

Paul W. Klipsch's stubborn refusal to compromise with size in his design of the KLIPSCHORN is one of the many reasons why it remains the reference standard for genuinely independent testing laboratories. As a group of acoustic scientists at Bell Telephone Laboratories reported recently, "It is the best sound and best stereo we have ever heard."

Write for literature on Klipsch speaker systems and a list of published technical papers by Paul W. Klipsch.

KLIPSCH AND ASSOCIATES, INC Post Office Box 96 • Hope, Arkansas Circle 78A



DIG (INTO) THIS CRAZY RECORD PLAYER



While it may not produce sweet music, the latest innovation in record players is likely to be the sweetest one in existence. This was the birthday cake presented by Jack Entratter of the Sands Hotel in Las Vegas to Leonard Carduner, president of British Industries Corporation, who import the Garrard record changers and turntables, on the occasion of Mr. Carduner's xxth* birthday.

We assume that the accompanying chants by the guests at the party was "Cut Yourself a Piece of Player." (* These ax's were intentional. ED.)

Opportunity with excellent future prospects awaits the man we're seeking. He is young (25-35) has a deep interest and preferably some formal background in electro acoustics; he enjoys dealing with technical materials and can interpret on paper in clear concise English. He is capable of developing into an audio acoustic sales specialist with a recognized 34-year-old leader in this fast moving field. His initial responsibility will consist of helping with heavy load of correspondence. Write giving details of past experience and other qualifications to Lawrence Le Kashman, Vice President Marketing, Electro-Voice, Buchanan, Mich.

MORE CLASSIFIED

EARN BIG COMMISSIONS demonstrating and selling special sleep teaching recordings. Represent manufacturer. For details write: Stanford Institute, Box 4344L, Cleveland 32, Ohio.

SELL: EICO HFT-90 FM tuner, Heath W-5M 25 watt power amplifier, Fisher 80-C mixer/preamplifier. All excellent condition. Best offer. D. Cummings, Kinderhook Road, Chittenango, N. Y.

WRITE for confidential money saving prices on your Hi-Fidelity amplifiers, tuners, speakers, tape recorders. Individual quotations only; no catalogues. Classified Hi-Fi Exchange, AR, 2375 East 65th St., Brooklyn 34, N. Y.

-CLASSIFIED

Rates: 10° per word per insertion for noncommercial advertisements: 25° per word for commercial advertisements. Rates are net, and no discounts will be allowed. Copy must be accompanied by remittance in full, and must reach the New York office by the first of the month preceding the date of issue.

HIGH FIDELITY SPEAKERS REPAIRED AMPRITE SPEAKER SERVICE 168 W. 23rd St., New York 11, N. Y. CH 3-4812

ENJOY PLEASANT SURPRISES? Then write us before you purchase any hi-fi. You'll be glad you did. Unusual savings. Key Electronics, 120 Liberty St., New York 6, N. Y. CLoverdale 8-4288.

LOW, LOW quotes: stereo tapes, components, recorders, HIFI, Roslyn 4, Pa.

Components, recorders, free wholesale catalogue, Carston, 125-N East 88th Street, New York 28, N. Y.

Ampex, Concertone, Crown, Magnecord, Norelco, Presto, Bogen, Tandberg, Sherwood, Rek-O-Kut, Scott, Shure, Dynnkit, others. Trades, Boynton Studio, Dept. AM, 10 Pennsylvania Ave., Tuckahoe, N. Y.

PROMPT DELIVERY, we will not be undersold. Amplifiers, tape recorders, tuners, etc. No catalogues. Air Mail quotes. Compare. L. M. Brown Sales Corp., Dept. A. 239 E. 26 St., New York 10, N. Y.

SPEAKERS—best quotations—sale items. Bayla Co., Box 131-0, Wantagh, N. Y.

INDUCTORS for crossover networks. 118 types in stock. Send for brochure. C & M Colls, 3016 Holmes Ave., N. W., Huntsville, Ala.

SALES: 78-rpm recordings. 1900-1950. Free lists. Collections bought. P. O. Box 155 (AU), Verona, N. J.

HI-FI FROM JAPAN. Finest imported tuners, amplifiers, recorders, etc. Free catalogue. KPJ Sales, Box 1252-L, Studio City, California.

NEW. Operate your Ampex 600, 601, 601-2 at 7.5 and 15 ips with our E-Z-ON kit. \$25.00 mono, \$27.50 stereo. Components Corp., Denville, N. J.

FREE STEREO OFFER: 30-minute stereo tapes frec. Major labels featuring Benuy Goodman, David Rose, Bobby Darin, Eydie Gorme, etc. Write for details, or send \$1.00 for sample stereo tape. Money refunded with first order, STEREO TAPE CLUB, P. O. Box 652, Santa Barbara, California.

FOR SALE: Cook BN preamplifier, Livingston Special Arm with two General Electric diamond stylus reluctance cartridges, few twin track records. \$100.00 complete, postpaid. Al Densou, Box #122, Rockville, Conn.

WISH TO COPY YOUR TAPES. Will return unharmed plus Australian tape. Greg Wilson, Box 7, Wollongong, NSW, Australia.

WANTED: AM 80 Fisher tuner, United Audio Dual 1006 turntable changer. Must be in good condition. Advise best price. T. A. Mc-Intire, 501 Wright, Wilmington, N. C.

A-S GRAPHIC SERVICE. Printers for the Electronic Industry. Catalogues, brochures, direct mail, complete art and copy service. New York City—TUlip 2-8050.

ELECTRONIC KITS CONSTRUCTED, WIRED AND TESTED. Satisfaction guaranteed. Send inquiries to J. R. Simpson, 46A Cedar St., Waltham 54, Mass.

PAIR of Electro-Voice 666 microphones, as new condition, with factory response curves on each, free. \$85.00 each or \$160.00 for pair. H. White, 2123 Kenmore Avc., Bethlehem, Pa.

HEATH mono-stereo FM/AM tuner PT-1, preamplifier (matching) SP-1, both cost \$146.90 in kit form. Professionally wired, guaranteed, only \$100.00. Steven Kocik, 11271 Riveredge Drive, Parma 30, Ohio.

WANT portable carrying cases for Concertone series 33 stereo recorder. Must be as new, SELL Allied FM/AM stereo tuner. Precision assembled, perfect condition. Cost \$87,50 as kit. Will Sell \$65.00. Major James Li Calzi, Box 63, Detachment "C". Aberdeen Proving Ground, Maryland.



Industry Notes ... • GIANNINI CONTROLS ACQUIRES CONRAC. Conrac, Inc. of Glendora, Cali-fornia has been acquired by Giannini Controls Corp. following approval by Conrac shareholders on Feb. 27, 1961. Former Con-rac president, William J. Moreland, will continue to direct operations of the new Giannini division as General Manager. All other Conrac personnel have been retained. • RADIO SHACK ENTEES HIT FIELD. Jumping in with both feet, Radio Shack has released several kits and hired a group of high-level people to prove its serious intentions in the mail-order kit field. First of all Gaylord Russell, formerly of Heath, has been appointed to the newly created post of Director of Engineering. At the same time Gordon A. Martin and Dick Rudel, both formerly with Allied Radio, have been hired to backstop the increasing mail-order operations. Mr. Martin was named Order Processing Manager and Mr. Rudel was named Warehouse Production Manager. Manager. • AMPEX SHIFTS DIVISIONS. In a move • AMPEX SHIFTS DIVISIONS. In a move to provide separate manufacturing, re-search, and marketing organizations for both audio and video products, the audio division of Ampex Professional Products Co. has been consolidated with Ampex Audio Co., and similarly the video prod-ucts segment has been formed into a new organization to be called Ampex Video Products Co. As a result of the move, Ampex Audio Co., will now market the full Ampex line of professional tape re-corders and duplicating systems plus the existing range of home tape equipment and existing range of home tape equipment and recorded tapes. • PACO ADDS PRODUCTION SPACE. As a direct result of their fast-paced develop-ment program, **Paco** has found it necesto add 20,000 square feet of production space. • AMPEREN UPS PLANT MANAGER. Mr. Peter van den Berg, Chairman of the Board of North American Philips Com-pany, has announced the appointment of Mr. Jan Blecksma as Vice President in charge of manufacturing of Amperex Elec-turate Carp. Mr. Bleckeum formarky was tronic Corp. Mr. Bleeksma formerly was plant manager. \$2.50 SAVE YOUR each COPIES OF Each file holds a Attractive and full year's copies. practical for your home or office Jesse Jones Volume Files for every 3 for \$7.00 publication. 6 for \$13.00 Covered in durable ORDER NOW - send leather like Kivar, check or money order title embossed in 16 MAGAZINE FILE CO. 520 FIFTH AVENUE Kt gold. NEW YORK 36, N. Y. Satisfaction guaranteed REE DESCRIPTIVE FOLDER



79





A CARTRIDGE DESIGNED ESPECIALLY FOR <u>AUTOMATIC TURNTABLES</u>

A NEW KIND OF CARTRIDGE FOR A TOTALLY NEW REQUIREMENT!

GARRARD MODEL

GARRARD MODEL ATA

MIRACORD ICH

DUAL-1006 CUSTON

The Pickering Model U38/AT is a cartridge designed especially for the new generation of <u>automatic</u> <u>turntables</u>. A true STANTON Stereo Fluxvalve, it combines excellent hum shielding with high output for unequalled signal-to-noise ratio.

High compliance is provided for the special turntable features while preserving the ruggedness demanded by automatic operation. Improved frequency response and lower inductance make the new Pickering U38/AT a truly universal cartridge to match the universal features of the automatic turntable.

> TECHNICANA: PICKERING Model U38/AT is a STANTON Stereo Fluxvalve with a white body and black V-GUARD stylus assembly. Weight is 14 grams; Mounting centers: 7/16" to 1/2". Supplied with universal mounting hardware. \$46.50 AUDIOPHILE NET

> > RESPONSE: ± 2 db from 20 to 20,000 cycles.

CHANNEL SEPARATION: 35 db OUTPUT: 10 mv each channei TRACKING FORCE: 2 to 5 grams IMPEDANCE: 47,000 to 100,000 ohms SHIELDING: Complete mu-metal

... AND ANY OTHER AUTOMATIC TURNTABLE EVER TO BE MADE!

"FOR THOSE WHO CAN HEAR THE DIFFERENCE" PICKERING & COMPANY, INC., Plainview, N.Y.

The hermetically sealed STANTON Stereo Fluxvalve is warranted for a lifetime and is covered under the following patents: U.S. Patent No. 2,917,590; Great Britain No. 783,372; Commonwealth of Canada No. 605,673; Japan No. 261,203; and other patents are pending throughout the world.

CIRCLE NO. 56 ON READER SERVICE CARD

IF YOU USE

THIS

OR

OR







THIS

A MAJOR IMPROVEMENT

MAKE

IN YOUR

AT MINIMUM COST

WITH THE NEW

ADC-3 UNIVERSAL STEREOPHONIC CARTRIDGE!



For owners of turntables, automatic turntables, or record changers, we believe that the new ADC-3 universal stereophonic phonograph cartridge, at \$29.50, is the best buy on the market.

ADC-3 SPECIFICATIONS

TYPE: Miniature moving magnet • SENSITIVITY: 10 millivolts per channel ± 2 db at 1,000 cps (5.5 cm/sec recorded velocity) • FREQUENCY RESPONSE: 10 to 20,000 cps ± 3 db • CHANNEL SEPARATION: 30 db 50 to 7,000 cycles • STYLUS TIP RADIUS: .0007" (accurately maintained) • STYLUS TIP MASS: .8 milligrams • LATERAL AND VERTICAL COMPLIANCE: 15 x 10 -• cms/dyne minimum • RECOMMENDED LOAD IMPEDANCE: 47K ohms • TRACKING FORCE: 2 to 5 grams • MOUNTING CENTERS: Standard $\frac{1}{2}$ " and 7/16" centers. Unit adapts to virtually all tone arms

We urge you to listen to the ADC-3 cartridge at your high fidelity dealer and then make a major improvement in your system at a minimum cost with the new ADC-3 cartridge at \$29.50—the best buy in the market.

- 0



AUDIO DYNAMICS CORPORATION

Pickett District Road, New Milford, Connecticut CIRCLE NO. 13 ON READER SERVICE CARD

moo.vnataidailaanasamas.www