

WWW. americanalia finalistory. col

# <text>

World's Most Perfect Mono/Stereo Cartridge

ENGINEERED TO OUTPERFORM, OUTLAST AND OUT-PLAY ANY CARTRIDGE ON THE MARKET TODAY. A RESEARCH TRIUMPH – THE AMAZING DYNA-LIFE\* STYLUS Its ultra-sophisticated hand-polished diamond stylus is the world's lightest. Coupled with a new magnetic element of lowest dynamic moss, this assures the longest possible life of the Empire 830P.

DYNAMIC MASS less than .5x10<sup>-1</sup> gms

{ Lower dynamic mass and higher compliance than any other cartridge made...eliminates distortion and makes possible a lighter stylus, better frequency response, greater channel separation, and the remarkable new standard for...

TRACKING FORCE—AS LOW AS 1/4 GRAM At such low tracking force, the Empire 880P not only eliminates record wear, but also eliminates distortion. To achieve the benefits of low force tracking with the 880P cartridge, a tone arm capable of tracking at such low levels must be used. We track every cartridge with the Empire 980 orm at less than a holf gram before releasing it.

PERFORMANCE RANGE 6 to 30,000 cps This is well beyond the range of human hearing Greater separation than any other cartridge means greater enjoyment of stereophonic sound COMPLIANCE 30 x 10<sup>-6</sup> cm/dyne

CHANNEL SEPARATION more than 30 db

empire 880<sup>p</sup>Audiophile Net \$4250

\*Partent Panding EMPIRE SCIENTIFIC CORP., GARDEN CITY, N.Y.-WRITE FOR LITERATURE CREATORS OF THE EMPIRE TROUBADOR... WORLD'S MOST PERFECT RECORD PLAYBACK SYSTEM

- www.americanterlightstorv.com



HENRY A. SCHOBER Business Manager

SANFORD L. CAHN Advertising Director

EDGAR E. NEWMAN Circulation Director Bill Pattis & Associates, 4761 West Touby Ave., Lincolnwood 46, 111. James C. Galloway, 6535 Wilshire Blud, Los Angeles 48, Calif.

Representatives

How to Align Multiplex Adapters 18 H. Heinz Professional Tape Reversing Mechanism 23 Power Supply with Protection 27 Inner-Groove Distortion 32 Setting the Stage for Opera 43

> Light Listening - 8 Record Revue 40 Jazz and All That 44

Leak "Sandwich" Speaker 36 Pickering Stereo Cartridge 38 Knight-kit Automatic A.C. VTVM 38

- Audioclinic 2 Letters 6 This Month's Cover Audio ETC 12 Editor's Review 16 About Music 48 New Products 52 Audio Teasers 54 Tape Guide 61
  - Advertising Index 64

JUNE, 1962 Vot. 45, No. 6 Stressor In RADIO Est 1917 C. G. McPROUD . Publisher

DAVID SASLAW . Editor

JANET M. DURGIN Production Manager

**Contributing Editors** EDWARD TATNALL CANBY JOSEPH GIOVANELLI HAROLD LAWRENCE CHARLES A. ROBERTSON CHESTER SANTON HERMAN BURSTEIN

# AUDIO Articles

North C. Ham George Fletcher Cooper R. S. Oakley, Jr. R. Katz

# AUDIO Reviews

Chester Secton Edward Tatnall Canby Charles A. Robertson

# AUDIO Profiles

Model U38-AT Model 83YU608

# AUDIO in General

Joseph Grovanelli

- 6

- New Literature 62
- Industry News 63

Edward Tatuall Cauby

Harold Lawrence

Norman H. Crowburst Herman Burstein




16%" x 4%" x 14" deep. Combines Sherwood's brilliant FM stores barier design, two 32 walt amplifiers, two phono/tape pre-amplifiers, and all circuitry incessary to monive FM stereocasts.

RAVINIA Model SR3 3-way speaker system \$129,50. Walnut Catinot 2614 \* x 15\* x 1314 \* deep. 12\* high-compliance wonfer, 8\* midrange, and 215\* ring-radiator twinter. Features low informodulation distortion. Bat brequency response [±2%DB] to 17 KC.



\$200002 FM/MX Steres Tuner \$160.00. 14" a 435" x 1015" deep, identical famet dasigs to S-8600, Other tubers: S-9100 FM Steren/AM Tuner \$199.50. S-2000 [] FW/AM Tuner \$150.50. (Same but without FM stores feature)

FM Storee Multiplex Adapters may be used to convert Sherwood and other FM tuners for stereocast reception. \$49.50 to \$89.50.



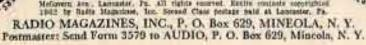
S-5500 II 54-watt Stereo Preamplifier-Amplifier \$154.50, 14" x 455" x 1255" deep, identical to amplifier used in \$-8000. Other amplifiers; S-5000 II 80-watt Stereo Amplifier Preamplifier \$109.50

This typical mom setting includes.Sherwood's "Su-perb Stereo Stariers,"one S-E000 Receiver and two SRI Loudspeakers. Sherwood Electronic Lab oratories, Inc., 4300 N. California Ave., Chitage 18, Illisois, Write for com piste technical dotaits.





AUG16 (title regiment G. S. Pat. 07.) is publicate monthly by Radio Maga-stree. Inc., Barry A. Scholm, Provident C. G. McEtton, Sterritzy, Executive and Educated Office, 204 Front St., Minicla, N. Y. Schweitpiller rates—E. S. Presentiers, Chuck, and Mettio, 54.00 for one year, 47.00 for ter prover, all other cannottice SS DB per year, Single onlysis 564, Frister in U.S. at 1.0 McGovern and Language, Jrc. All rights sourced Ratios contains reportable 1962 by Badie Magazines, Inc. Second Class pointing and Language, Fa-



# GRADO



"Fantastic sound, equal to the finest tape I have ever heard."

The new GRADO STEREO CAR-TRIDGES represent a major step forward in bass depth and solidity, in mid range detail and in high frequency sweetness and smoothness. The complete lack of shrillness and stridency is most refreshing.

All GRADO cartridges are extremely rugged and not magnetically attractive. They are ideal for record changers.

Gentleness to records and the diamond stylus is proven by the following fact:

ONLY GRADO GUARANTEES ITS DIAMOND STYLUS AGAINST NORMAL WEAR FOR A PERIOD OF 5 YEARSII

\$24,95
\$37.50
\$49.50
\$39.50

For further stetails write to:

GRADO LABORATORIES, INC.

4614 7th Avenue Brocklyn 20, New York Export-Simontrice, 25 Warren St., N.Y.C

# AUDIO CLINIC

Joseph Giovanelli

Send questions to : Jaseph Giovanulli 3420 Nowkirk Ave. Brooklyn S. N. Y. Include stamped, self-addressed envelope.

### **Electrolytic Capacitors**

Q. In amplifier power supplies (conventional EC type—no choke), is there any objection to using much larger capacitors (upproximately 200-400 µl) than the 20- to 50-µl capacitors usually indicated for 20to 50-watt amplifiers? Wouldn't they proride much better voltage regulation when peak power is required momentarily for low-frequency transients.

Similarly, why not use larger decoupling capacitors (50-150 µf) to improve the low frequency response of the voltage amplifier and phase-splitter stages?

The eathode resistor bypass capacitor of a self-biased output stage should be of such a value as to have a reactance at low froquencies that is "small" relative to the value of the bias resistor. What ratio of capacitor reactance to resistance is "small" and what frequency is usually used as a basis? Edger H. Berg, Parsippany, New Jersey.

A. There is no objection to the use of larger filter capacitors in a power supply, provided the rectifier can take the current surges which such capacitors will cause to flow. A small resistor placed in series with the suthede of the rectifier and the input filter is assally sufficient to hold down the effect of such surges to safe levels. Values for this surge-limiting resistor range from 5 to 50 ohms. Ten watt ratings are often required.

You would not find such large amounts of filtering used in the moderately-priced commercially-made amplifiers because of the need for economy and the need for a small package.

There is no need to increase the size of the decoupling capacitors over their present levels in most instances because they provide a very low-reactance path to ground for the low frequencies. You only need a reactance of 4000 ohms when the value of docoupling resistor is 20,000 ohms in order for decoupling to be effective. The rule number of the that the reactance of the decoupling element is an amplifier should be 1/5 the value of the decoupling resistor, which, in turn, should have a resistance of at least 1/5 that of the plate resistor. Thus, for a plate-load resistor of 100k ohms, the decoupling resistor would have a resistance of 20k, and the cupacitor associated with this network would have a reactance of 4k ohms at the lowest frequency in which we



are interested, or, in other words, at which the circuit is to be used.

This ratio is also the one which should be used with cathode resistors. Again, it should be chosen so that the renotance of the capacitor has the proper reactance at the lowest frequency at which the circuit is to be used.

However, when an output stage is under consideration, there is really no need for a capacitor because of the cancellation which is produced by the push-pull action of the stage. I referred to output stages because they are the most commonly ercountered push-pull stage, but what holds for this stage regarding cathode bypass capacitors also holds for any push-pull audio stage.

The frequency upon which reactance calculations of this type are based is usually 20 or 30 cps.

### Standing Wayes

Q. Why are standing waves in either the listening room or in the speaker enclosure harmful to faithful reproduction of music? If they are standing, how can we hear them? Are they harmful even if we could not hear them? Suppose they were of very low frequency so as to be out of the range of andibility. Don't standing waves exist in the original concert hall or recording studio? Cyril M. Guydos, Philadelphia, Peansylvania.

A. Standing waves are oothing in themselves. I say that because you said they might be of such a low frequency that they could not be heard. In other words, if there is no sound present in the room, there can he no standing waves.

Let's start from the beginning. You know that sound is transmitted in the form of waves which impart motion to air moleculus. These, in turn, impart motion to other adjacent particles of air, and the waves radiate in all directions from the sound source. This is what happens out-of-doors or in rooms which are specially designed, where there is nothing to reflect the waves back to the sound source. Indoors in recording studies the walls are so padded with sound absorbent material that sound cannot he reflected back to the source of that sound to any appreciable degree. (By arranging the amount of such sound-absorbent material in the right proportions and composition, it is possible to achieve a particular acoustic quality which might be required for a particular kind of recording characteristic.) Let's take the ordinary living room. The four walls are parallel to each other and are of hard material, often with not even a curtain to act as a sound absorber. (Recording studios are some-

# LOWIER THE COST OF FUN VERSATILE TARZIAN TAPE



# **Talk Long Distance** for Only 10¢ per Hour

You can record a 24 minute conversation (at 3¼ i.p.s.) on a 225-foot reel of Tarzian Tape and mail it anywhere in the U.S. for 4d postage. No one worries about the telephone bill...and the same reel can be used again and again with no decrease in sound reproduction quality. That's a lot of friendly communication-the easy Tarzian Tape way. And you get a handy mailing carton as well!



# **Make a Priceless Family** Heirloom-The Easy Tarzian Way

Next time the family gets together for a special occasion .... and everytime a high point comes along in the lives of the children and grandchildren... be sure to record the events on long-lasting Mylar\*-base Tarzian Tape. The tape will last indefinitely-and so will your pleasure-with a priceless heritage of voices and events unique to your family. Such moments can seldom be repeated, but thanks to Tarzian Tape they can always be remembered.

**Turn Free Sound Waves** into a Complete Music Library

Have you an AM or FM radio, or a TV set? If so, you can tape music and variety programs being broadcast every dayor, for that matter, borrow your friend's records and put them on tape. You'll pay for your tape recorder with the money you save on records-one inexpensive 1200 foot reel of high fidelity Tarzian Tape holds a full hour of music recorded at 71/2 i.p.s.



# **Buy, Borrow or Beg**

Buy, borrow, or beg a reel of Tarzian Tape -either Mylar or acetate base, on a 3, 5, or 7-inch reel, and compare its sound reproduction to that of any other tape on the market. Your own ears will tell you why Tarzian is the best buy for modern tape recording. While you're at it, send for our free 32-page booklet, "The Care and Feeding of Tape Recorders".

SARKES TARZIAN

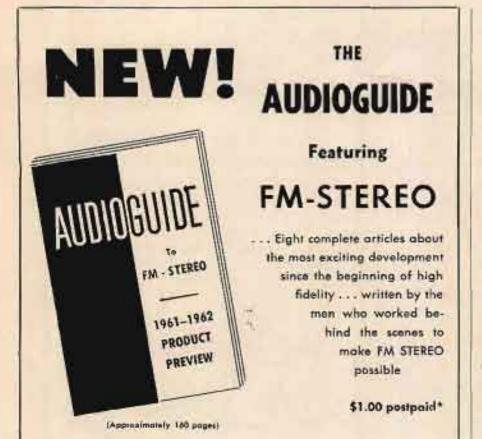


World's Leeding Manufacturers of TV and FM Turners + Clased Group TV Systems + Broadcast Equipment + Air Trimmers + FM Railins + Megnetic Recording Tape + Semicondactor Devices MAGNETIC TAPE DIVISION . BLOOMINGTON, INDIANA Erports Ad Aurisma, Ioc., N.Y. + In Campila, Cross Canada Electronics, Waterlay, Ont.

AUDIO • JUNE, 1962

\*DuPont trademark for polyester film

SARKES TARZIAN, INC.



# HERE'S WHAT YOU GET FOR ONLY \$1.00

PART I—Eight articles with complete schematics and descriptive data by such authorities as Antal Calcaatka and Robert M. Linz of General Electric Co., Daniel R. von Recklinghausen of H. H. Scott, Inc., Fred Mergner of Fisher Radio Corporation, Leanard Feldman of Crosby Electronics, Inc., Carl G. Eilers of Zenith Radio Corporation, Norman H. Crowhurst, and AUDIO's own Dave Saslaw and Edward Totnall Canby—a complete compilation of the FM-Stereo articles in the June, July, and August issues.

PART II—A complete "Buyers Guide" to all of the newest high fidelity products, some yet to be unveiled at the 1961 New York High Fidelity Music Show. Truly the most complete directory of FM-Stereo and components, with all specifications and prices.

AUDIO, 1 P. O. Box 629, Mineola, New	egenerative en	**** <sup>* 2*</sup>
Enclosed is \$		copies of the new AUDIOGUIDE.
Neme		
1	Zone	State
BA	Adda a	

times constructed so that no two walls are parallel.) Further, the floor and ceiling are parallel. The floor, of course, is usually padded by virtue of the carpeting and its underlying protector. (Onite earpet pro-tectors are very fine sound absorbers, and are sometimes used as the lining inside loudspeaker enclosures.) Let us my that sound is transmitted from one wall and travels to the opposite wall. This sound is a regular sinewave, perhaps generated by an audio oscillator, so the waves just keep coming along one on top of the other. The sound flually reaches the other wall and bounces back as though the wall was a mirror. However, the sound is still coming forward from the sound source. What happeas when the two waves collide is the effect we call standing waves. If the phase of the reflected wave is correct, it will minforce the original wave and the apparent signal is louder than it would be had there been no reflected signal added. At some other frequency transmitted by the generator or at another part of the room, the phase may be reversed so as to cuncel the sound almost completely. The phase may be somewhere in between these extremes. Not only will the effect depend upon the frequency of the waves, but it will depend upon the position in which the listener is located in the listening room. The exact relationship between the two nets of waves (these transmitted and those reflected) will vary in different parts of the room. This is obvious when you stop to think of it. This, then, is what is meant by standing waves and their affects. They are of such magnitude in the average listening room that it is impossible to take a meaningful frequency response of a speaker or of a microphone. Music may sound becay or it may seem to lack lows or may seem too shrill. (This is one good reason tone controls have been incorporated into virtually every home music system. Use them to help compenante for poor acoustical conditions within the listening room.) The sound from the speaker will very as has been snid, depending upon the position occupied by the listener in the room.

The explanation of standing waves presented here was over-simplified. Remember that we said that sound travels in all directions from the sound source; a threedimensional wave. Some of the sound will strike the ceiling or floor and reflection from these sources will also take place.

Much the same action as has been described for a listening room can exist in a londspeaker enclosure. Sound leaving the rear of the cone and striking the rear panel of the enclosure can be reflected back to the cone in such a manner that some of the signal will be cancelled (or reinforced).

If the listening room or speaker calinet is such that the effects of standing waves are only present at frequencies below the range of hearing, their effects would not be noticed aurally.

This is not to say that standing waves are the only factors which play a part in degrading the sound in the listening room or in the speaker endoscre. Air resonances in the room or pauel resonances will set up strong sound wave transmitters at certain frequencies. These will also he reflected as has been described, lending their voices to the general confusion.

# THE WORLD'S MOST FUNCTIONAL PACKAGE

# UNTIL NOW



# THE REMARKABLE NEW AWARD KITS BY HARMAN-KARDON

The perfect blend of form and content. This is the unique achievement of the Award Kit Series.


There's sheer pleasure in just looking at the kit: in seeing how each component is packed precisely in the sequence in which it

each component is packed precisely in the sequence in which it will be used; how the unique tool-box packaging, with pull-out trays, makes handling and identification easy. An extraordinary instruction book lends a dimension never before available in a high fidelity kit. It contains simple, interest-ing explenations of how each section of the instrument works. For the first time the kit builder understands just what he is doing—as he is doing it. The handsome book is easeled, spiral-band and an other provider understands in the section of the spiralbound and provides complete integration of diagrams and text.

No detail has been overlooked in the creation of this exciting product group. Here is the electronic perfection and incomparable performance of the famed Award Series; the total integration of the most advanced instruction material, packaging and con-struction techniques. From the moment you open the kit, until the final moment when the completed instrument is turned on.

yours will be a totally gratifying experience. The Award Kits include: Model A30K—handsome 30 watt inte-grated stereo amplifier kit—\$79.95. Model A50K—powerful 50 watt integrated stereo amplifier kit—\$119.95. Model F50XK— professional FM Stereo (Multiplex) tuner kit—\$129.95. All prices slightly higher in the West.

For more information write Dept. A-& Harman-Kardon, Inc., Plainview, New York.



# LETTERS

# SAVE 25%

# This is our

# GROUP SUBSCRIPTION PLAN

Now you, your friends and co-workers can save \$1.00 on each subscription to AUDIO. If you send 6 or more subscriptions for the U.S., Possessions and Canada, they will cost each subscriber \$3.00 each, 1/4 less than the regular one year subscription price. Present subscriptions may be renewed or extended as part of a group. Remittance to accompany orders.

(Pie	ase print)
Pour and a second second	
and the second s	
New	- Renewal
Name	
New	Renewal
Name	
*******	
• New	· Benewal
Name	
	*******************
• New	- Ronewat
Name	
New	- Renewal
Name	
	- CRunewal
U. S., Possesilo	ns, and Canada only
RADIO MAG	GAZINES, INC.
	9, Mineala, N. Y.

# Hi Fi is Older than AUDIO

SHR:

You may be horrified to know that nearly twice 15 years ago, hi fi was already in being in England, and the course then started would inexorably have led to great advances had not Hitler walked into Poland in 1939 and provided Britain with a more important task than leading the world in hi fi for the home.

As my business is no longer operating, literature we issued pre-war no longer counts as commercial publicity. Instead it has become historic. The particular folder enclosed herewith was issued in September, 1937. However, even then it was a reprint of earlier editions. The actual instrument illustrated on the front cover was the one which, in the summer of 1935 was specially "dressed up" for our demonstrations near Radiolympia (the annual radio show) and that was 261/2 years agot

At that time, the internal structure was similar to that reviewed in the December 28, 1934 issue of the Wireless World.

P. G. A. H. VOIGHT

# **Additional Piancers**

SIR: The high-fidelity industry owes you a vote of thanks for your splendid article, Audio Pioncevs. I realize that you could not include all of the great names from years past and present in your article, but my hat is off to three pioneers that I feel should have been mentioned. Saul Marantz, Stewart Hegeman, and Herbert Keroes. They are all great in my book.

LEON KUNY Sales Manager,

Harman-Kardon

(They are great in our book tool Actually we asked more people than finally appeared-some were unable to get photas and such to us in time. Ep.)

# THIS MONTH'S COVER

The system shown on the cover is comprised of a Fisher 101R storeo tuner; a Marantz stereo preamp; two Dynakit Mark III, 60-watt amplifiers, driving four AR II speaker systems. The turn-table is a Thorens TD 124 with an Audio Empire tone arm and cartridge. The tape recorder is a Concertone, Model 505, and the cabinets were made to the owner's specifications by Handloser Custom Cabinets of Burbank, California.

The setup also consists of a few extras such as a patch panel and a balance meter located helow the preamp, Located below the tape recorder is another panel with two VU meters used for recording. The system has a modified Fisher reverb unit which is not seen. An electric clock is located below the turntable.

The proud owner is Greg Venable of Burbank, California.

One High-Fidelity Technical Society? SIR :

In reading the qualifications of many of the industry leaders in your Audio Pioneers section of the May issue, I note that they are members of the IRE, AES, IHFM, Accustical Society of America, AIEE, MRIA, SMPTE, and others, not to mention European organizations. While these organizations deal with many problems related only to their particular field, the technical work in the highfidelity field is widely scattered. Would it not be possible to consolidate all technical groups working on high fidelity under one roof?

I am looking forward to the 30th Anniversary Issue of Aupto, although I am not sure whether it is going to be received as a magazine, or as a roll of tape! JOSEPH N. BENJAMIN, President

Benjamin Electronic Sound Corp. (We agree, it would be valuable to have one society concentrating on the technical problems of high fidelity. How about the IHFM or AES? ED.)

### He's for Audio Clubs

SIR :

Your editorial comment on "Audio Clubs" interested me immensely. I believe in this principle of unity among true audiofans not only, as you have stated, for "comparing, sharing and learning," but most importantly, to edueate members and future participants in the true concept of high fidelity.

I am sure audio clubs will benefit not only the members, but also the manufacturers who honestly produce and distribute reliable high-fidelity components.

I will be very happy to act as a central point for the Westehester County and upper Bronx area.

PATRIZIO ROSSI, 39 State Street, New Rochelle, N. Y.

# LAST MONTH'S COVER

In the hustle and bustle of putting together our May issue, we neglected to give some vital information about the cover: the photographer and the how.

For those who require photographs of lyres, our photographer was C. G. Me-Proud.

As explained to us, the crystal lyre was photographed against a background of green velvet which required soveral hours of browning to select. (The velvet want't hard to find, but he likes to browse.)

The lyre was placed on a cardboard base which had a hole out just below the lyre, and then the velvet-also with a hole in it-was suffully draped around it. The light from a Sylvania Sun Gun was then directed up through the hole in the base, thus creating the internal reflections which make the photograph so interesting. Another Sun Gun provided fill lighting.




The corporate charter of Acoustic Research, filed in the Massachusetts State House, states the purpose for which AR was founded:

"To engage in research, development and manufacture ... in the field of acoustical, electronic, electrical, and mechanleal engineering and devices...."

AR now introduces its first product outside of the loudspeaker field. The AR turntable cannot be used for records other than 33% rpm, and its starting time is not short enough for cueing applications. Apart from these qualifications, its performance should be judged by professional standards and on an absolute basis, without consideration of price.



STABLE performance. The suspension design makes it possible to deal a moderate hammer blow directly to the top plate without making the needle jump grooves. This is not a recommended procedure, but it does serve to demonstrate the turntable's insensitivity to floor atomps or to acoustic feedback.



PROFESSIONAL quality. The AR turntable is guaranteed, as a condition of sale, to meet NAB specifications for broad cast equipment on wow, flutter, numble, and speed accuracy. The 3.3 lb. machined, individually balanced aluminum platter is belt-driven from synchronous motors.



FOR BUTTERFINGERS. This is a picture of the fone arm a second after if has been "accidentally" dropped. If floats down to the record, yet as soon as the needle touches the groove the damping is released and the arm is freed of restraint. Needles and records are protected against predators.




COMPLETE loxcept for cartridgel including arm, cables, oiled walnut base, transparent dust cover, and even needle force gauge and overhang adjustment device. Overall dimensions with the dust cover are 12% x 16% x 5%. The AR turntable is sold under a one-year guarantee that in cludes parts, labor, and reimbursoment of any freight to and from the factory. It is on demonstration at dealers' showrooms and at AR Music Rooms, on the west balcony of Grand Central Terminal in New York City, and at 52 Brattle Street, Cambridge, Massachusetts. No sales are made or initiated at these showrooms.



ACOUSTIC RESEARCH, INC., 24 Thorndike Street, Cambridge 41, Massachusetts

AUDIO . JUNE, 1962



### Sounds in the Round-Echoes of the Storm Concertapes 4T-3023

The material on this tape has enjoyed a dis tinguished career annoying the wives and swasthearts of mono and steres component swastheasts of mone and storee component fans. When they first appeared on the Audio-phile label in the late '00's, this thunderstorm and sounds of the ''Crany Quilt' collection mone became part of the standard procedure wherever good sound systems were subjected to evaluation. It's difficult to say how many times this recording has been used in the past as one of the main arhiters in contests of almost-eventy-matched cartridges or hund-meakers. Certainly in its disc version, "Echaes of simost events matched carridges of inde-speakers. Certainly in its disc version, "Echoses of the Storm" helped to settle a lot of argu-ments about the degree of compliance nerce-sary in a good pickup. Many cartridges of the Sary in a good pickup. Many cartridges of the '50's that tracked adequately on conventional records were tossed out of the grooves on Side One of this release. The combined impact of cracking lightning and hoosing thunder, en-graved with far best that normal attanuation, was just too much for their rigid mass. Any-one familiar with the original disc may find was just too much for their rigid mass. Any-one familiar with the original disc may find the four-track ispe version a somewhat less exciting experience during the thunderstorm. After all, the tape playback connot possibly qualicate the suspense that would creep in would track the groovs. While so one will deny that a recording much as this could relate the suspense that would creep in would track the groovs. While so one will deny that a recording much as this could relate the wider dynamic range of the old two-track steres inpes, the sound quality of this four-track neel still places is head and absoulders above the average tape being released today. A good deal of the namer lies in the fact that Concernase, is taking over distribution of the Audiophile is held's catalog, labetted some of the cleanest masters to the business. This shows up even on aounds of narrower dynamic range. What-er your opinion of the espatialities of quarter track, this reel should have some attratage for you. Even if you happen to share my opinion is four-track the s record groove. The inner on Track the solitor highs that a four track this particular tape has lows you couldn't crewed has as better highs that a four that this particular tape has lows you or admit that this particular tape has lows you or admit that this particular tape has lows you require on Track the solitor and will create activity in low-efficiency wooters that acideso adequate for the singlege of the roury saw the subtle differences in the high of a suce is the high on and the truly victuos performance of the part is non-efficiency wooters that acideso is reading with your more inclused and oronies. Anything following if will seen averales with your more inclused and oronies. Anything following if will seen

# No Strings (Original Broodway Cast) Capitol SO 1695

Capital SO 1895 Biobard Rodgers, whe gave us the scores to "Oklahoma," "South Pacific," "The King and 1," and other Brondway claster, has written the first set of bries for his own music is "No Strings," During the past forzy years. Redgers composed music for some thirty-seven musicals, most of them is partnership with briefsts Lorens Hart and Ocche Hammersish cod. Raving outlived both of his fumous cel-hoberstora. Dick Redgers elected to try some-thing different in a show that would have his novel shough to register on means, not as easy thing to do when yod's working with sound alone. This show spent two nature weeks

on the road during its pre-Broadway toyout tour, visiting Detroit, Cleveland and Toronio in addition to the usual New Haven stop. The production that finally came before Capitol's microphones is an undiluted joy to the ear. Part of the pleasure in listening to this score stams from the fact that Rodgers employed veral unconventional ideas in the treatment of the music. No strings can be found in the probestra. The theatre patron frozes more sur-prises than the hame listener because most of the innovations invoive the disposition of the prehestra.

orchestra. Listening to this dolightfully fresh score at home, it is quite easy to insight the orchestra up on ainge with the performers—as it is in the thentre. Without the usual cuttain of atring sound, the other instruments of the orchestra take on new importance and aro tranted by Rodgers almest as members of the cust. In the hands of a lesser composer, a stringtem orchestra could easily rob the sing-ers of sepport in handling a melodic line or, works yet, availand the songs with braser worse yet, availand the songs with bransy sound. Rodgers actually turns such an orchestra into an asset. Colors normally hidden by atrings are used to point up stage action. The carefree atmosphere of the Parisian fusicion world is established with the opening notes of the show as a solitary flute inditates the pipes of Pan

No Strings presents Diakann Carroll in her first starring role on Brondway. She hrings rare distinction and fire to the part she plays rare distinction and fire to the part she plays as a top fashion model in have with a delifting American witter. In the male lead, Richard Elley turns in his most sensitive job on records to date. The finest dusts by the stars are the showstopping Scentest Sounds ful-lowed by Nobody Teld Me, Look No Parther, and the title song. The cleverest brites cop up in the action-minded Enger Beauer and the hilf-French La La La handled by supporting members of the cost. Separation in many of the songs is held to the maximum permitted by the width of the truly fine shows of the present season and more than ample assur-ance that Bichard Bedgers and a last. ance that Richard Redgers can go it alone.

# Jo Bosile: Mexico with Love

Audio Fidelity AFSD 5946 This is not the first time that Audie Fidel-This is not the first time that Audie Fide-ity's traveling accordinated has restured tooth of the border. Two other centers of Latin song have been visited is separate albums. Ris with Love saw Basils in the largest market place of South American melody : Arguntine Tangos covered the origin firsthines of that dance form in the fifth stored places on the AF label. In the alghteenth rolease on the AF label. In the eighteenth rolesse on the AF inhel, the predictable close-up miking takes as in-side the harmanise of Mexico's SI Bosche Grussie, Cislito Lindo, Chiepomeres and all the other highly-sensoned staples of that country's musical dist. More than a majority of the tunes are brink in tempo-La Golos-drive affecting the only slaw workout for the Basile steptiling's low register.

### Frank Chacksfield; My Gypsy Love **Richmond Tope RPE 45030**

Anymore boasting a varied collection of tapes ins proinbly arounded upon this listening rip many means age. Whenever I set back to refax with spent Invered old tapes or compare a batch of new ones. I try to follow the same procedure. If I start with the less improvery roels and work up to the better sounding stuff, the suffre session in bound to be more sujoywhile them a sequence of tapes running in de-sciending order at merit. The theory econs to work every time. Deficiencies in a recording are twice as noticeable if the preceding ison didn't have similar deficiencies. While the same principle applies to a mixed hench of records, it is easier to spot in the case of tape releases. Forgetting the considerable dif-ference between into track and four, considerable tape releases. Forgetting the considerable di-ference between two track and four, quarter-track tape releases today still show greater variance from label is label than I find on present-day stores records. In large part, this stems from the said fact (and for tape, that is) that it is easier to get full high-end re-sponse onto the disc than the four-track tape. Without the extreme high oud that all good there cutters can put into a groovs these days, four-track tapes show up even elight differences in response from lakel to label.

This Richmond taping of gypsy melodies by Frank Chacksfield would occupy middle ground in a Estoning season attempting to ran the than Chacksfield's early Richmond reels with good presence in all sections of the early separated orchestra. The true nature of the reel's frequency replace becomes apparent only when you follow it with the smoothly extended bigbs and richer bass of a Charks-field tape on the parent London label.

# All American (Original Broadway Cast) Columbia KOS 2160

The songwriting team of Charles Strouse and Lee Adama is blessed with better star material in All American than it had in its carlier show, Bye Bye Birdis, Ray Bolgar's losse-limbed assets have been an agile fixture on Broadway for many decades. Familiar to recent endowner is cardinated in the start on Broadway for many decades. Familiar to recent and/enter in scattered television ap-plearances and a movie or two, Bolger is a dance and song man of the old school that held its first classes back in the days of Gus Edwards. Broadway hasn't seen all since the 840 performances of Frank Loesser's hit show "Where's Charley ?" a little over ten years ago. The role that lured Bolger back to the footlights neems an unlikely one at first glasses but he obviously reliables every moment of his but he abviously reliance every moment of his partrayal of a super-square Viennese profesar newly arrived in this constry. The action of this fast moving musical, and there is a lot of it, takes place on the campus of an ultra-typical American college. The plot offers no profound insights into our academic way of life nor is it burdened by a paint of view that could be described as extremely witty. It's just fonny enough to keep the customers immeed while Bolger is strutting his stoff. His main assistance in carrying the show comes from Glasgow-born Ellern Harlie, who conna from sizingow-born filtern Harlie, who first caught the attention of show second buy-ers in her leading role as Jackie Gleann's romantic interest in "Take Me Along," Her volce not quite as tremulous as it was in that earlier album, she's the ideal foil for Bolger's humbling manner as she combines efficiency and romance in her portrayal of the school's dean. The outstanding rough include Melt Us and What a Country sung by Bolger and the chorns of arriving humbgranis, Physical Fil-ness propounded by the foothall team and Bolger's J'm Faccination with his built-in dance steps.

## Eric Johnson: Ivor Novello's Music Hall Westminster WST 14134

# Waltzing in Vienna

# Westminster WST 17010

These two releases are cousins in a family that has seen more flourishing days. West-minater's allows devoted to the old-fashioard tunes of fumous lvor Novelle shows points up the influenza of Vienaces operatis in the Brit-ish theatre of the '30's and '40's. During a period of some twenty-five years. Novallo opperiod of some twenty-five years. Notello op-pratiel a unique comman production line that turneri out a steady stream of rammitic thows in the Continumial tradition. He was play-wright, composer, hyrisist, actor and theatre-manager in vehicles that clahmed non-major virtus-nearly total scrape from a humdrom world. One of his shows, "The Dancing Years" and a Viennese setting and featured Novrilo versions of the waitres that destined the diy finneous. Whatever their locals, the times of Novrilo shows have never lost their popu-

# How to test a stereo kit for top performance:



# Simply look for this name.

You don't even have to open the box. If it's a Fisher StrataKit, you already have better proof of performance than if you had built any other manufacturer's kit and tested it in one of the world's most elaborately equipped audio laboratories.

How can Fisher make this claim? Very logically. Fisher has one of the world's most elaborately equipped audio laboratories. Fisher did build and test everyone else's kits before the StrataKit engineering program was finalized. The task then set for Fisher engineers was to outclass in every way what they had found in other designs. Which they did, They drew on all the knowledge accumulated in the course of 24 years in high fidelity and the results are in the box. StrataKits are easier to build than others, the StrataKit instruction manuals are clearer than others, the completed StrataKits have more advanced features and perform better than others. And we have yet to hear of some one who could not complete his StrataKit successfully and with the greatest of ease.

The Fisher StrataKits now at your dealer are the KX-200 B0-walt stereo controlamplifier and the KM-60 FM Stereo Multiplex wide-band tuner. Both sell for \$169.50. Both are the world's finest in their class. The proof is simply in their name.

USE THIS COUPON FOR FURTHER INFORMA Fisher Radio Corporation 21-29 44th Drive	TION FISHE
Long Island City I, N. Y. Please send me without complete Fisher StrateKi Neme.	
Address.	*
CITY	ZoneStateA60

# THEORY BECOMES REALITY the first loudspeaker ever with true PISTON ACTION the new,

# dynamic **"SANDWICH SPEAKER"**

Historically, the moving-coil loudspeaker was invented in 1925. Ever since then, engineers throughout the world have feverishly sought for a loudspeaker which can operate in the manner of a TRUE PISTON.

After a decade of intensive research by the undaunted British engineering

After a decade of intensive research by the undaunted British engineering team of H. J. LEAK & CO. LTD. the first really new invention in loudspeakers since 1925 is now a reality. The LEAK PISTON-ACTION SANDWICH SPEAKER SYSTEM is a revolutionary milestone in sound history. Its unique 'sandwich' cone, constructed accord ing to aerodynamic principles, operates in TRUE PISTON-ACTION without the slightest buckling or flexing — resulting for the first time in the abso-lute of transient response — NO PEAKS, NO TROUGHS, NO 'BREAKUP DISTORTIONU DISTORTION

Though, the LEAK SANDWICH SPEAKER SYSTEM has won with "flying colors" all laboratory tests ... you should listen to it under room con-ditions ... it was designed for the nome. Hear it demonstrated in "the listening room" of your LEAK franchised audio specialist.

For Technical Specifications, Performance Reports and the nems of your LEAK franchised specialist, enguine

HEAR! HEAR Arres EAA SILPEC AMPLIPLER — DOWN EQ watts per otan 120 dEA — create the H. J. LECK trad tion — 99,0475, erstol Sion the (total sampairs) distortion, max 0,255, to 25 works this existing or channel (15.045, a) 147.51 Ask former the amplifuer that "state" the british Audio State!



THE ADDRESS OF TAXABLE PERSONNELS IN MANUFACTURE

HEARI HILARI The new ITal MERI UNEE adorsticity who in its reproduction of breadcasts – with mu-types adortating to FM Stares – highly consi-tive genetics turing upe, callede follower vertates APC, and all in a stumming blegant dac-oration design cabinet.

Exclusive U.S. Representative ERCONA CORPORATION, 16 West 46th St., New York 17, N.Y. In Canada: ELDON INDUSTRIES of CANADA LTD., Don Mills, Ontario

larity in England. They offer American lis-teners a change of sace that many may find welcome after a assidan with some of our recent Broadway composers. The Eric Johnweiceme arter a section with some of our recent Broadway composers, The Eric John-son archestra turns in a smooth job to this batch of turnes. Johnson's recent album of Frits Kreisler melodics, recorded for the same lahel, did not prepare me for the treat-ment he gives this numic. The femiliar Kreis-ler items were almost smothered under very fancy arrangoments. Novello gets a much better break in an approach thint is commend-ably straightforward. Kosping alive the Vienness tradition in Westminster's companion release is no prob-tem for the members of the Vienna State Opers orchestra heard here under the direc-tion of Josef Leo Gruber. Unlike the average release of this type, there is offered here a total of twonty wallows in one album-many of them familiar only on their mitiw self. Interestingly smough, the Strauss name doesn't

Interestingly enough, the Straum name doesn't erop up anywhere in the lineap of composers represented on this record, proving that the local scene over there has never been starved for creative talant. Same of the writers who for creative talent. Some of the writers who have sover been overchadowed by the mean-bers of the Strauss dynasty are gradually guining posthumous fame through composi-tions that are only being discovered. Lehar and Kalman are the best-known names in a group that includes Komzak, Ziehrer, Patt, Fuelk and Lanner. Since no selection is longer than four minutes in duration, this allom is an muusual and diverting may to make the acquaintance of the other Vienness units composers. composers.

# The Coldstream Guards Go West **Riverside 7523**

There have been rumors that the Western music of our movies and television shows has been catching on in England but I never ex-pected to hone it played by the band of the Coldstream Guards. Tossing aske its small dignified march tempon, the musical arm of Britain's againer Guards regiment is the source of one of the more unusual records in recent of one of the more unusual records in recent months as it swings into a varied program of Western origin. The band here closest to its traditional sound in The Yellow Rose of Tessa. The mood music of our leading TV borse-opera (Wagon Train, Cheyenne, and Wynit Earp) gains much is statute in full treatment for band while the Disteland over-tones of a swing version of Red River Folley break down the last remnant of military treatere. reserve.

# Eddia Cantor: Carnegie Hall Concert Audio Fidelity AFLP 702

Audio Fidelity AFLP 702 With the aid of two planos and a phe-homenal memory, Eddle Cantor brings to life sease during this appearance recorded on the stage of Carnegie Hall. Never one to pay at-contain of samps he made famous as he reministers about his carly years in the basi-huminaries such as Jimmy Durante, Ed Wynu, W. C. Fields, and Al Jolson. His imitations may not be the most realistic you've ever beard tui his decily personal insight-com-bined with the stories he tells-will take any-ope over the age of forty right back into the pollacions of the American theatre. In these hays when group thinking has penetrated as a tonic reminder that the old stars net and a tonic reminder that the old stars net only priced their individuality-they ware's atrail to exercise it. utraid to exercise it.

# Sing-A-Round with Arthur Godfrey Capitol SKAO 1683 Join Bing in a Gang Sing

# Warner Bros, Tape WSTC 1422

The sing-along albums are getting pretty fancy. There used to be a time when all that was beeded to stimulate singing on the part of a record audience was an echo chamber hollow amough in nound and a robust chorus of mile voices that dich't run ils words te-gether. Subsequent refinements in sing-along releases included mixed voices, songs in for-nigh languages and the use of celebrities at (Continued on page \$1)


# another REK·O·KUT exclusive! NEW RONDINE 2

# the only <u>single play</u> turntable with fully automatic operation

REK-O-KUT, maker of the world's finest turntables, combines the superior quality of single play turntable with Auto-Poise — the first motor-actuated tonearm. To achieve this unique record playback system, REK-O-KUT designed this unit with two motors, each of which performs separate functions. ■ One motor drives the turntable quietly at a constant, accurate speed. ■ The second motor actuates an electromechanical device which, at the press of a button, places the tonearm on the record at one gram force, removes it automatically at the conclusion of the recording, returns it to the arm rest, and shuts off the turntable. ■ From the first groove to the last groove of your record, Auto-Poise is disengaged and the tonearm is completely free-floating and independent. If you want turntable perfection, distinctive styling, unequaled engineering and workmanship in a single compact factory-assembled unit (14½5° x 14½°) that will fit any cabinet, then the RONDINE 2 is for you. Ask your dealer for a demonstration or write for free descriptive literature.

- Model R-320A 33½ rpm Turntable with Auto-Poise motor actuated tonearm \$169.95
- Model R-320 with S-320 Tonearm \$129.95
- Model R Turntable only \$79.95
- Model R Base \$14.95





# More Background on Phones

# 1. MULTIPLE LISTENING

I left a note on my desk for my assistant a few weeks ago that expressed the thought which stimulates this month's subject. "Ear-phones are still hot," I wrote as I put him back to work on more earphone connecting plugs and four-wire cables.

They definitely are still hot and getting hotter. In the months since my last venture into the area I have learned a good deal into the area 1 have learned a good deal mote about them, collectively and individ-ually, thanks to the manufacturers, who have increasingly had me by the cars both in mono and stereo. Indeed, one evening a few weeks ago I nearly strangled myself; I had three sets of phones on my head at once, for an abortive A.B.C. comparison, and one of them with a particularly vigorous set of strange slipped down over my nose and springs slipped down over my nose and took a death grip on my adam's apple. I have, on other occasions, been so entangled in phone cords that it took me a good five minutes to stand up for a mere trip across the room.

No, multiple solo phone listening is not a very practical hobby. On the other hand, phones for two or three persons, or even five (with a bit of route-planning for the cables) is most sociable and indeed loss of fun, in a curious new way. I do sincerely recommend it.

One person in one set of phones lives in a curious world of his own, the more curious when the source is stereo and the phones are leak-proof. This has been the phones are leak-proof. This has been the phone maker's big plug. Listen to hi fi while your wife sleeps peacefully. Sample the Beethoven Ninth in the middle of the kids' daily Disney. Excellent idea. But what really is a new sensation is the shared world -two people, or maybe three (three's a crowd?), all fed from the same sound-source, sharing the same thrills and shocks, the same aural misfortunes.

# Glubqlubblurp

The oddest thing about this shared phone listening is that though the two (or more) people are wholly at one in a delightful way, they cannot communicate with each way, they cannot communicate with each other. By smiles, shudders, raised eyebrows, knowing looks—yes. But not by words. Strange sensation, "Boy, listen to those pic-colos," you say involuntarily to your co-listener; but all he gets is glubglubglub-blurn. blurp.

I spent several quite lengthy sessions listening in this fashion, just to see what it was like for real, minus A-B tests and with only one thought-the music I was hearing. I came out from under the phones with a very positive feeling that here was some-

thing pretty good. Took me back to the year 1927. In that Ta Clairière, in Arveyes, Vasid The pro-prietor M. André Clerc, who still lives in Arveyes, was an early radio enthusiast and

had a fine system installed in the study-hallparlot where we used to sit in the evenings. Earphones, of course. This was a school, remember, even if it did look like a large private house and act like a private family. So during our evening "quiet period" we had the privilege of listening to Radio Paris ("Rahddyo Paree") or Radio Milano, which broadcast classical music, 'way back in those days, just as our FM good music stations do now. I won't ever forget those communal listening sessions, through the old hard-rubber mono phones. The idea was good then and it is far better now. Tends towards peace and quiet on the outside, and utter absorption inside.

For the man on the outside of a shared phone system, the oddest sensation is to watch the silent listeners, in utter stillness, concentrating inwards with an almost crosseved intensity, like a man testing out his ulcars, or savoring a recently injested beefsteak. Then suddenly, all the listeners burst into raucous laughter for a fleeting instant, or groan unexpectedly in consorr. Quite up-setting, this, and the outsider soon wants in. The silliest thing of all is the inevitable attempted conversation. The man inside the phones invariably shouts in a voice loud enough to be heard halfway down the block, yet when you answer him he thinks you're whispering. "WHAT WAS THAT?" he hellows. Glubglubglubblurp.

# 2. THE NINETY PER CENT BLEND

All of which is an atmospharic prelude to more atmospheric business-stereo via phones. As can be sleduced from the above (I did not listen mono), I'm all for phone stereo, at last-with modifications of essential importance. There are only two ways in do the modifying, unless you go out and

make your own true-binaural recordings. One way is already familiar, via the Bauer circuit. That is surely the best way. But, pending a hoped-for consumercialization of that circuit, you must build your own Bauer and, unluckily, the choke values as published in this magaine last October are both fairly critical, not subject to much both fairly critical, not subject to mich tolerance off the stated quantities, and at present non-commercial. You have to wind your own. I asked Mr. Baster a few weeks back whether maybe he could look into this very practical difficulty but being a pure-scientist engineer I'm not safe when he'll our avenued to it. Chall you get around to it. Shall see,

The other method of producing a listen-able signal in phones from stereo record-ings is ultra-simple, though relatively few people have applied it systematically and intentionally, with understanding. Blending Mix the two channels partly together.

Don't think it is a simple thing, this blending. The actual operation of the blending process upon the ears via phones has had me so hemused that I tore up a 12-page predecessor to this article, delayed the mag-azine almost two weeks, and am still fascinated and confused by the implications of what I've been observing in the blend process. For the very fundamentals of heating and of binaural perception, and of the complex phenomenon of stereo sound, are here involved to an astonishing degree.

### Loudspeaker Blend

The stereo blend control (or separation control, if you think of it the other way 'round' merely adds channel A and channel B together, not all at once but in graduated proportions, or in a continuously increased overlapping. (Both types of control are common.) If I'm right, these controls genchannel into the fixed volume of the other, rather than going in for a more involved blend that would actually overlap each channel with the other in both directions. Whatever the system, the *itered* result— that is, with loudspeakers—is to decrease the spatial separation, progressively or by steps, to compress the heard image towards the central point between speakers, adding more mono effect, decreasing the stereo spread, until full blend is achieved with the channels in full parallel. Given proper phas-ing (we take that for granted-but wait until you hear my report next month on individual phone systems . . .), we then have a mono signal, emerging from the halfway point between your two stereo speakers.

# Phone Blending

Now the tricky part begins when you con-sider the earphone situation from the point of view of the blending. Let me say, at once, that the effect is remarkably different from

that the effect is remarkably different from that with loudspeakers. The vital distinction is the one we always are forgening. Stereo for speakers is in-tended to be heard so that both ears receive bath channels. That's where the loudspeaker placement comes in. Speaker A is heard off or the lafe with both ears seeder B. placement comes in. Speaker A is heard off to the left, via both your ears. Speaker B is located to the right, via both ears. The modern miracle is that from these two points of spatial information we derive the part-physical, part imaginative "stereo cur-tain of sound," spread out from side to side. Via phones, it must be said once more, surroo channel A goes only to one sar, the left ear. Channel A by itself, then, cannot be located in sures at all. Some with Chan-

be located in space at all. Same with Channel B, which is exclusive in the right ear.

Play your two channels alone one after the other in two speakers and each has its spatial location, via two ears. Play the same two, one after the other in phones, and each one is "inside" its own ear, seemingly at a point on the eardrum itself.

Moreover-and here is a crucial pointthese sounds that are heard in one ear alone have a peculiarly distorted effect, even though in actuality they may be clean as a whistle. One-ear sound apparently is repugnant to the human nerve system, which seems to want two-eared fusion of its sound --all of it. You can test this for yourself easily enough. Play a good signal into a pair of phones and fade out one channel. With both channels sudible (mono or stereo) the sound is pure and natural, as good as the "h" of the system allows. But when one ear goes silent, instantly the re-maining ear hears a loud, jangling, semi-unintelligible noise, horribly distorted. Fade back the second car and instantly hoth cars hear good sound,

Note a further crucial point. Though balsince in level between channels is pleasing, you will find that the earphone sound re-mains undistorted even with an unbalance between the channel levels—so long as the two ears have at least a shred of sound to



### A great tape recorder made greater:

 New professional studio recording hysteresis-synchronous capstan motor: 24 stator slots for ultra-smooth drive, ultra-quiet and vibrationless professional bearing system.

Two new take-up and rewind reel motors, both extra-powered for effortless operation.
 New cored-out steel capstan flywheel with all the mass concentrated at the rim for improved flutter filtering.

4. New optimally designed capstan drive belt brings wow down to negligibility.

5. New relay provides instantaneous extra power to the take-up real motor at start to minimize tape bounce. Provides near-perfect stop-and-go operation and eliminates any risk of tape spillage when starting with a nearly full take-up reef.

6. New automatic end-of-tape stop switch cuts off take-up reel motor power. Also permits professional editing techniques, whereby tape being edited out runs off the machine while you are fistening to it.

7. Playback preamps remain on during stop-standby mode to permit cueing.

8. Recording level adjustment during stop-standby.

Shock-absorbent helical spring tape lifters practically eliminate tape bounce at start of fast winding.

# And All These Well-known RP-100 Features:

Separate stereo 1/4 track record and playback heads permitting off-the-tape monitor and true sound-on-sound recording; separate transistor stereo record and stereo playback amplifiers meeting true high fidelity standards; monaural recording on 4 tracks; digital turns counter; electrodynamic braking (no mechanical brakes to wear out or lossen); all-electric pushbutton transport control (separate solinoids actuate pinch-roller and tape lifters); unequalled electronic control facilities such as mixing mic and line controls, two recording level meters, sound-on-sound recording selected on panel, playback mode selector, etc. Modular plug-in construction.

Wow and flutter: under 0.15% RMS at 7% IPS; under 0.2% RMS at 1% IPS. Timing Accuracy: ± 0.15% [1:3 seconds in 30 minutes]. Frequency Response: ± 24b 30-15,000 cps at 7% IPS, 55db signal-to-noise ratio; ± 2db 30-10,000 cps at 3% IPS, 50db signal-to-noise ratio. Line Inputs Sensitivity: 100mv, Mike Inputs Sensitivity: 0.5mv.



FM-AM Stores Tuner STD8 Kit \$69.95 Wired \$129.85 Includes Metal Cover and FET



70-Watt Integrated Storee Amplifier ST70 Kit \$94.85 Wired \$149.95 Includes Metal Cover 40-Watt Integrated Storee Amplifier 5140 Kit \$79.95 Wired \$159.95 Includes Metal Cover FM MULTIPLEX AUTODAPTOR MX59 (Patent Pending) Kit \$30.95 Wired \$84.95 Cover Optional \$2.95

As original EICD contribution to the ort of FM-Multiplax reception

The MX-80 employs the EICO-originated method of zero phase-shift filteriees detection of FM Stores signals (estent perding) described in the January 1962 issue of AUDIO Magazine (reprints available). This method prevents loss of channel separation due to phase shift of the L-R sub-channel hefere detection and matrixing with the L+R channel signal. In addition, the oscillator synchronizing circuit is abase-locked at all amplitudes of incoming 1980 pint carrier, as well as extremely sensitive for frage-area reception. This circuit also operates a neon hampindicator, whenever pilot carrier is present, to indicate that a storeo program. Is in progress. The type of detection employed interently prevents 50A beckground music interforence or any significant amount of 38kp carrier from appearing is the output. However, very share L-R was filters are provided in the cathode-foilower audio output circuit to reduce to practical extinction any 1980 pilot carrier, any slight amounts of 38kp sub-carrier or harmonics thereof, and any ordesized detection products. This can prove very imdortant when laps recording stereo treadeasts. The MX-98 is ast/powered and is completely factory pre-slighted. A very high subject to assure above using the pilot carrier, any with anounts of a site sub-carrier of the assure laboratory performance from every kit. The MX-98 is designed for all ECO FM equipment (STD6, HFTD0, HFTD0, end comparent quality, wide-band FM equipment.

9 New Features Now In The New 1962 EICO RP100 Transistorized Stereo/Mono 4-Track Tape Deck

Semikit: Tape transport assembled and tested; electronics in kit form \$299.95 Factory-assembled: Handwired throughout by skilled American craftsmen \$399.85

An original, exclusive EICO product designed and manufactured in the U.S.A. (Patents Pending) Carrying Case \$29.95 Rack Mount \$9.95



81362 EICO Electronia Instrument Cs. Ins. 3300 Harthure Realevertd, L. I. C., I. N. Y.

Send 1 dealer's	N. Bird, L.I.G. 1, N.Y. A-6 ires 32-page catalog & i name ow 36-page Guidebook to or which I enclose 256 age & handling.
Name	
Address	
city	State

Over 2 MILLIGN EICO Indrustette in see Must EICO Dasiers elfer budget terre. Add 5% in West.

Litten to the BECO lites, WADC-FM, N. V. SL5 MC, Mon.-FeL, 1:15-8 P.M. Expert Dept., Roburn Agentics Inc., 451 Greenwich St., New York 13

# FOR FULL QUALITY STEREO-MULTIPLEX OR MONOPHONIC FM RECEPTION


FINCO

(R)

World's most Complete Line of Hi Fi Phased FM Antennas...

The "Top-Rated" "Best Buy" FM ANTENNA LINE

 No matter how well your FM unit is performing, you'll hear the difference a FINCO makes. Rich, luxurious distortion-free sound is yours when you pick just the right FM antenna from FINCO's complete line.



34 W. Interstate Road Bedford, Ohio

grasp at in common. It is only when one phone goes entirely dead that the hideous, jangling one-car distortion-effect begins.

jangling one-ear distortion-effect begins. And a final point, Swing your halance control back and forth. On stereo speakers, of course, your sound-source (either stereo or mono) will seem to move towards one side or the other in proportion to the volume halance. Without question, a major aspect of stereo location (though not the only one) is volume halance, as between related signals on the two sides. Now try swinging the halance control

Now try swinging the balance control with your stereo phones. You'll find to your astonishment, if you listen critically, that the location searcely moves at all, if at all. Not until the last hit of extreme unbalance, when one phone is about to go silent altogether, does your sound suddenly migrate from out in space into the jangling confines of one inner ear.

The two eats, in other words, cling desperately to their joint fusion of the incoming sounds. They cling in two ways. First, they cling to a natural, two-ear sound even when one phone is enormoosly louder than the other, until the association is finally broken by silence in one ear. Second, similarly, they cling to their joint perception of directionality, wherever it may locate the sounds, similarly until the last joint soundclue is removed via one silent phone.

The demonstration of these things is best in mono. You'll nose that the mono sound, which is located (if rightly phased) squarely in the middle of your head, simply will not budge sidewise with decreasing volume on one side. Instead, you merely feel a sort of "deafness" in the ear that has a weaker signal, an increasingly unpleasant feeling as of cotton hatting being stuffed into that ear. But no change of *location*,

### The Unfused Mixture

There you have the observable background for the special phenomenon of earphone or binaural steren listening. It is fundamentally different from loudspeaker listening. In straight, unblended form it is generally unsatisfactory, because it is variably and distressingly false to the intentions of the stereo recording, where bath ears always hear bath channels.

The worss part of straight stareo via earphones—except in those comparatively tew M-S or cross-miked stereo recordings where the two mikes (only two) are placed close together—is the relatively large proportion of ane-ear sound, mixed in with sounds which are two-eared, which can be grasped by both ears and fused together, like the pairs of pictures we fuse with our two eyes.

One-ear sounds, as we've already seen, are unacceptable to our hearing system and produce unpleasant-seeming distartion and ear-fatigue. Note, now, that they are just as unpleasant, just as fatiguing, when heard mixed together with two-eated, fisible sounds. That's what most stereo recording gives us via phones. A mixture, many sounds that are easily fused for a common perception, but many more, in various unbtle ways, which are impossible to hear and fuse via both the ears. They appear in one channel only; or their "opposite number" in the other channel, due to extreme microphone differences, is so out of whack, so different, as to be unfusible.

# Stereo Blend

And so, finally, we come to the phenomenon of earphone listening to storeo and the second practical solution, in lieu of the ingenious Bauer circuit—that of simple channel blending.

The Canby Formula for practical phone listening is simple. The Ninety Per cent Blend. Its explanation isn't so simple; but the fact that it works is not beyond understanding. For the best possible stereo earphone listening, blend the two channels *almost* all the way. No less. On step-type blend controls, use the po-

On step-type blend controls, use the position nearest to straight mono. On continuous-blend controls, turn all the way around to mono, where the sound suddenly shrinks down and locates itself inside the confines of your cranium, then back off just a bit--you'll discover immediately (as per the above) that a very small proportion of difference between the sounds reaching each ear is enough for the ears to work on effectively as a team. Here, again, the ears grasp toscards their normal junction, cling to the tiniest traces of what they want, make much out of little, So-a minimum amount of "unblending."

The maximum observed "size" in the sound seems to be a super-logarithmic here. Almost the entire sense of space inherent in the recording is achieved in the first small increment of unblending. The rest merely adds more spatial exaggeration. Plus, a vital distortion—those one-cared sounds.

### **Two-Enred**

Blending, you see, removes all the onecared sounds. With partial blending of the channels, every sound that is uniquely in one channel of the recording is given a mate in the other ear, at a lower level, with which it may fuse. Thus the highlytiting one-car distortion is removed, completely.


pletely. And since the phase differences that create the sound-space are easily perceived by the ear even with a large amount of blending, you can have your cake and eat it too.

Enough. It works, Just use the Canby Ninety Per cent blend and you can listen to excellent simulated "stereo" space inside your phones for hours, with no strain and a realistic, if unreal, sense of space. After all, no recording of any sort is ever literally real. All good recordings are hasically a natural and ear-satisfying (mind-satisfying) illution. If this phone-blend gives us one more type of hearable sound that pleases the ears and satisfies the musical sense, then we have something good. Even without a Bauer circuit.

(The Bauer circuit, in this relationship, not only cross-blends the two channels as here described but does so with artificial phase changes—hence the necessary chokes —that serve to place the two channels acnually in perceived space, at approximately the location of the ideal succe loudspeaker. You think you "hear speakers," virtualimage sound sources, Both ears hear both of them, as in loudspeaker stereo.)

. . .

It was at this point that I tore up my first article. Because if you begin to examine the actual phase celationships presented to the pair of ears by blended stereo signals via phones, you'll find yourself in a mess of aural complexity. Suppose a lady belts out a tune in Channel One (a faint echo of her in Channel Two) and you blend her 90 per cent into the other channel. Via speakers, she simply moves out into the middle, mainly due to the shift in volume-balance. Via phones, the situation is much more complex. It is not at all easy to "visualize" how the strong signal in Channel One and the weaker and out-of-phase echo in Channel Two work out when cross-blended into (Continued on page 50)



# The small, light RM-6

Though it weighs only 1.7 lbs., is only 12" long complete with its high performance dynamic microphone, and can easily be handled with one hand, the RM-6's performance matches much larger megaphones. Your voice will carry as far as 375 yds. clearly, pleasantly, without howl.

The outer casing and horn are made of a light, strong synthetic resin. Thus there is no danger of breakage, rusting or corrosion. Priced reasonably, this model RM-6 marks another outstanding contribution to the world of sound by PIONEER.

# DIONEER ELECTRONIC C

5 Otowacho 6-chome, Bunkyo-ku, Tokye, Japan

Distributors U.S.A.: Petely Enterprises, Inc., 300 Park Ave, So., New York IC, N.Y. Canada: Importhouse of Canada, 2939 Eglinton Ave, E., Scarboro, Ont. Bingapore & Malaya: Hwee Seng & Co., 259 Beach Road, Singapore 7

# The versatile RM-5

With 4 transistors and a 5-watt output, the RM-5 is light enough to be carried by a shoulder strap and fine enough for mounting in a meeting hall. It can be connected to a record player or a radio tuner and operated on an outside power supply such as a 12V battery. Its clear, rich sound comes from such features as its attached dynamic type microphone and its OTL (output transformerless) system. A truly versatile megaphone.

TRANSISTOR MEGAPHONE A TRULY CONVENIENT

# EDITOR'S REVIEW

# ONE YEAR LATER

t was precisely one year ago that AUDIO presented the first crop of articles about the newly-accepted form of stereo broadcasting, multiplexed FM. At that time there was both enthusiasm and apprehension voiced—enthusiasm for the music potential of airhorne stereo, and apprehension lest haste in bringing products to market make waste.

Well the fears have been laid to rest by now and FM-stereo broadcasts are being enjoyed by ever-increasing audiences. The heroes in this tale are most assuredly the equipment manufacturers for solving so many sophisticated technical problems so rapidly, and with nary a false start. The feat is really remarkable when one considers that the changeover took less than a year, and that in that year existing equipment was adapted and that sets with built-in multiplex have been available in profusion for a good many months.

What is even more remarkable was the lack of confusion and turmoil in the transition. Thinking back about the introduction of the stereo record, and the absolute chaos that resulted, one can only marvel at the matter-of-fact way that the advent of FM stereo was handled. Of course we mean matter-of-fact as compared with the introduction of the stereo record. For which we say, "Thank goodness!"

Here we are then, a little over a year later, concerning ourselves about second-level problems. For example, in this issue of Au010 we present a rather comprehensive article on how to align and service multiplex equipment (see page 18). At the same time there is an increasing amount of conversation and literature concerning the need for an outdoor antenna to help solve one of the problems inherent in the new broadcasting technique: the effective range of FMstereo transmission is not as great as mono transmission.

As vexing as problems of adequate service and signal level may be, they are not truly first-order problems. Clearly we have progressed beyond the "how do we do it" stage and are in the "how do we improve it" stage.

Perhaps one of the clearest indications of the technical sufficiency of present multiplex receiving equipment is that some 95 FM stations are, or shortly will be, broadcasting in stereo. Considering the relatively small number of "good music" stations, this number most likely represents a large percentage of the stations which could use stereo transmission to good advantage. Obviously these stations must believe that stereo broadcasts would be well received (in a variety of ways) or they wouldn't invest money in the special equipment required.

As we reflect about the exciting year just past, several thoughts and conclusions come to mind :

1. The audiofan enjoys stereo.

2. The audiofan will support new techniques and ideas if they are presented to him clearly.

 High-fidelity manufacturers can act quickly to solve technical problems, and then quickly produce equipment based on the solution.

4. AM radio has been eliminated as a source for good music listening.

# INSTRUCTION BOOKS

Several months ago we presented a few thoughts concerning the desirability of improved instruction books for kits. At that time we made clear our feeling that these books should encompass instruction as well as construction. But that isn't all we said; it was our feeling that the instruction should be integrated with the construction and that the terminology be understood by a wide range of constructors.

Recently we had the opportunity of previewing an instruction book which is the closest yet to our concept of the ideal; the book accompanying the new Award line kits by Harman-Kardon.

Of course we must make one fact clear: we have absolutely no knowledge about the kit itself (yet) since all that we have seen to date is the instruction manual.

Perhaps it would also be worthwhile to point out one obvious fact: an excellent instruction manual with a fair kit is not equal in value to an excellent kit with a poor instruction manual. The instruction manual makes a difference only when selecting between two kits of equal quality.

In any case, we believe that a step in the right direction should be recognized. Brave H-K.

# AUDIO CLUBS AGAIN

Last month, in our offer to aid in the formation of audio clubs we neglected to mention that there are several strong clubs already in existence. We were reminded that these existing clubs could be of great aid to beginning groups about the technicalities of organization. We were also reminded that these existing clubs might like to participate in our offer of aid.

Of course our offer includes existing groups. Just write and let us know how.



A CARTRIDGE DESIGNED ESPECIALLY FOR AUTOMATIC TURNTABLES!

A NEW KIND OF CARTRIDGE FOR A TOTALLY NEW REQUIREMENTI

The Pickering Model U38/AT is a cartridge designed especially for the new generation of <u>automatic</u> <u>turntables</u>. A true STANTON Stereo Fluxvalve, it combines excellent hum shielding with high output for unequalled signal-to-noise ratio.

High compliance is provided for the special turntable features while preserving the ruggedness demanded by automatic operation. Improved frequency response and lower inductance make the new Pickering U38/AT a truly universal cartridge to match the universal features of the automatic turntable.

> TECHNICANA: PICKERING Model U38/AT is a STANTON Stereo Fluxvolve with a white body and black V-GUARD stylus assembly. Weight is 14 grams; Mounting centers: 7/16" to 1/2". Supplied with universal mounting hardware. \$46,50 AUDIOPHILE NET

> > RESPONSE: ± 2 db from 20 to 20,000 cycles.

CHANNEL SEPARATION: 35 db OUTPUT: 10 my each channel TRACKING FORCE: 2 to 5 grams IMPEDANCE: 47,000 to 100,000 shms SHIELDING: Complete mu-metal

... AND ANY OTHER AUTOMATIC TURNTABLE EVER TO BE MADE!

"FOR THOSE WHO CAN HEAR THE DIFFERENCE"

# PICKERING & COMPANY, INC., Plainview, N.Y.

The hermetically sealed STANTON Starse Flowable is warranted for a Histime and is covered under the following patents: U.S. Patent No. 2,017,590; Great Britain No. 783,372; Commonwealth of Canada No. 605,673; Japan No. 263,203; and other patents are pending Dirologhout the world.

# **How to Align Multiplex Adapters**

# H, HEINZ\*

Simple but lengthy step-by-step procedure for aligning multiplex adapters is given. With practice and understanding of the principles involved, a much abbreviated method can be used that still allows complete and accurate alignment of adapters. An instrument for performing these procedures is described.

ments have to be performed during the alignment of multiplex adapters:

 Adjustment of filters or traps that suppress interference from the background music channel (SCA) with the stereo reception.

 Alignment of the 38-ke reinserted entrier for proper synchronization with the 19-ke pilot tone in the composite sterce signal.

 Adjustment of storeo separation controls, if any, for maximum storeo separation.

Since the characteristics of timers have a pronounced effect on stereo separation, this last adjustment should be made through the timer with which the stereo adapter is to be used, wherever possible. When the timer is not available, at least the output voltage from the detector cir-

 Project Engineer, Fisher Radia Corp., L. I. C., N. Y.

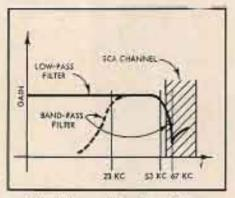


Fig. 1. Low- and band-pass filters.

cuit for a specified percentage of modulation should be known, so that the final adjustment can be made with the proper input voltage level.

The following test equipment is required : multiplex signal generator, audio signal generator, audio VTVM, oscilloscope with low-capacitance probe.



Step 1. If there are provisions for adjusting the SCA subchannel filter in the adapter, then this adjustment should always be done first, since the setting of this filter normally effects the operation of the adapter.

Two different types of filters are most widely used, the low-pass or hand-pass types, depending on the circuitry of the adapter. The frequency characteristics of these filters are shown in Fig. 1. Both types of filters are adjusted for maximum attenuation at a given frequency. The procedure is as follows:

a. The audio generator is connected to the input of the adapter and the audio VTVM to the output of the filter.

b. Adjust for minimum output at frequency specified by the manufacturer of the storso adapter. (Use minimum input voltage, consistent with good indication on meter to avoid overloading the adapter amplifier circuits.)

The frequency of maximum attenuation is most often 67 kc, the carrier frequency of the SCA subchannel. However, since the SCA information is distributed over the range of frequencies from 55 to 75 kc, many other logical choices for this frequency are possible depending upon the characteristics of the particular filter and the type of interference to be expected from the stereo detection system. (Fisher specifics 80 kc as the frequency of maximum attenuation for their low-pass filter.)

Step 3. Every adapter has provisions for generating a 38-ke signal synchronized in frequency and phase with the 19-kc pilot tone in the stereo signal. Toward this end, the pilot is filtered out from the composite stereo signal, then amplified and transformed into a 38-ke signal. This latter step can be achieved by a variety of methods involving either frequency-doubler circuits or synchronized oscillators and frequency doublers. Regardless of the method used, there are 19- and 38-ke tuned circuits employed that have to be adjusted properly. Some adapters have stereo indicators or stereomono switching circuits that should also he tested at this stage, since they work usually in conjunction with the presence of the pilot that distinguishes stereo broadcasts from mono broadcasts.

a. A voltage-variable and accurate 19ka signal is required for these adjustments. This signal is connected to the input of the adapter. It is best to use an oscilloscope to monitor stability of synchronization and peak tuning of the tuned circuits. The test setup is shown in Fig. 2.

b. Connect the probe of the oscilloscope to the synchronized 38-kc signal in the adapter and connect the horizontal amplifier of the oscilloscope to the 19-kc input signal.

c. Observe the resultant patterns (one of those illustrated in Fig. 3 may be observed). The pattern indicates the amount of phase shift between the two signals.

d. For the 19-kc circuit adjustments, switch the oscilloscope to internal sweep and connect the low-capacitance input probe to the 19-kc circuits. Adjust them for maximum output voltage at 19-kc. The 19-kc input voltage to the adapter should be at a level that is to be expected from the tamer (e.g. if a tamer is specified to give 1-volt rms output voltage for a ± 75-kc deviation signal, then the 19-kc voltage should be 10 per cent of this voltage, or 100 mv).

cont of this voltage, or 100 mv). e. The probe is then connected to the 38-ke circuits and the oscilloscope is switched to internal sweep input. The 38-ke circuits are now aligned for maximum amplitude and steady pattern as shown in *Fig.* 3.

f. The phase relationship is important, but it is not practical to try at this point for proper phasing of the synchronization since the correct pattern depends on the oscilloscope and also differs from adapter to adapter. However, whatever the pattern looks like it abould not change appreciably when the 19-ke input voltage is varied from 0.5 to 1.5 times the expected pilot-carrier voltage. It will be seen that in most stereo adapters the phase of the synchronization is somewhat dependent upon the 19-ke input voltage, which is the reason why the final separation adjustments should be made with the correct input voltage to the adapter. The operation of the storeo indicator, if there is one, can be observed while varying the 19-ke input voltage for the synchronization test.

Step 3. Optimum stereo separation in adapters is a function of proper 38-ke phasing and correct matrixing. It is also a function of the harmonic, amplitude, and phase distortions introduced by the adapter and tuner. The amplitude and phase distortion of the tuner can be partially compensated for by stereo separation controls. A proven alignment procedure for this step is as follows:

a. Connect the signal generator to the input of adapter and adjust the signal for a 1000 cps, left only, composite output signal of proper level.

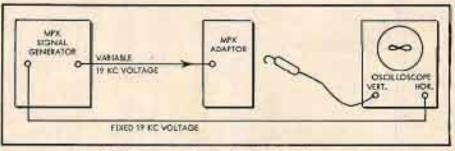


Fig. 2. Test setup for synchronization alignment.

b. Connect VTVM and oscilloscope to left output of adapter. Adjust 19-ke eireuits and/or 35-ke circuits for maximum output indication on VTVM. This insures proper phasing. Care should be taken when adjusting synchronized oscillators at this stage to stay well within the range of synchronization. (The cselloscope will show spikes superimposed on the 1000-eps output signal if the oscillator falls out of synchronization.)

c. Connect VTVM to right output and adjust stereo separation control to minimum indication. The difference between the readings obtained under b. and c. is the stereo separation.

d. Check stored separation over the audio frequency range by varying the modulating frequencies from 50 to 15,000 eps.

e. Repeat b. and c. for right-only signals. Adjust balance controls. If possible, modulate left and right channels of the signal generator simultaneously with different tones and check left and right output for clean separation. If the tuner is available, or for tuners with integrated adapters this adjustment should always be made through the tuner by feeding the same type of stereo signal in the frequency-modulated form to the antenna terminals.

Depending on the available equipment and on personal preference many other ways of adjusting adapters can of course be devised, and it is not claimed that the adjustment procedure given is the "ne plus ultra." However, it is a proven method, that subjects the adapter to a very thorough test.

### The Shortcut Method

For service and repair work a much faster method is feasible. In this procedure the signal generator is set to just one type of output signal, preferably employing different modulation frequencies of equal amplitude on each channel, say 60 eps right and 2000 eps left, and all synchronization and separation adjustments are made with this signal connected to the adapter input. The SCA filters, however, have to be adjusted first as explained previously.

For the following procedure it will be assumed, for the sake of clarity, that a 1000-cps left and 60-cps right tone is used for the storeo signal:

 a. Connect oscilloscope to 19-ke cirenits and tune for maximum indication on oscilloscope.

b. Connect oscilloscope to right output and adjust 38-ke circuits and/or 19-ke circuits for maximum 60-cps output on left channel. (With synchronized oscillators always check to make sure that the oscillator is set to the center of the synchronization range. This can be seen easily from the spikes appearing on the signal when the oscillator falls out of synchronization at either end of the range.)

c. Adjust separation control for the best stereo separation (minimum 1000cps signal on 60-cps signal). Repeat b. and c. for best results.

 Connect oscilloscope to left channel and check for clean 1990-eps tone on left channel.

This shortcut method requires some practice and it does not produce figures on separation, but it is adequate for service work and, of course, it saves time.

# A MULTIPLEX GENERATOR

The Fisher Model 300 is a multiplex signal generator suitable for restarch and design in the laboratory as well as service and alignment in the field. It is self-contained, requires a minimum of additional test equipment, and it is compact and easily portable.

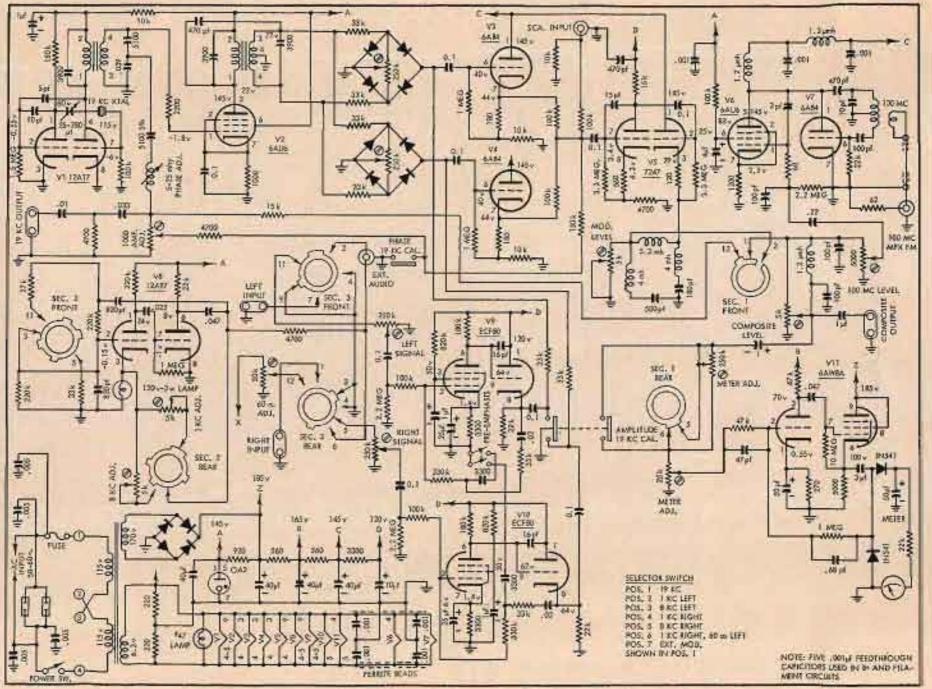
As shown in Fig. 4, the 19-ke crystalcontrolled oscillator is used to generate the necessary "pilot carrier" and across



Fig. 3. Lissajous patterns for observing synchronization of 38-kc signal (vertical) with 19-kc signal (horizontal).







20

as the basic timing mechanism for the signal generator. This oscillator is accurate in frequency to within 2 cps of 19-kc and is virtually free of drift. The 38-kc modulation frequency of the system is derived from this 19-kc signal by means of a frequency doubler. The 38ke signal is then fed to the modulation unit as shown.

The audio generator provides either a 1000- or 3000-ops (sinnsoidal) signal. In addition, a 60-ops signal (derived from the power line) is also made available for test purposes. This selection of test frequencies has been proven to be most useful in alignment, troubleshooting, and quick evaluation of multiplex adapters. In addition, it eliminates the expense and added complication of an external audio generator for modulation. The 1000- and 3000-ops signals are available at an output jack on the rear of the unit for external synchronization of an oscilloscope.

The left and right modulation signals then pass through individual level controls to the input amplifiers. These amplifiers can be switched from a flat frequency response to a standard 75-as pre-emphasis response. This provides a quick test of the proper de-emphasis response in tuners and adapters without calculation. Moreover, this pre-emphasis permits playing of storeo program material through the built-in FM generator. The entire FM-storeo system (tuner and adapter) can thus be subjected to a listoning test.

The audio signals from the input amplifters are fed to the "modulation unit" where they are combined with the 19-ke pilot carrier and, if desired, with an additional SCA signal, to form the total composite multiplex signal. Through a cathode-follower output, a low-pass filter, and the main output-voltage control, the signals then proceed to the "composite signal" output jack.

As shown, the composite output signal is also connected to a built-in FM generator. The FM carrier frequency is factory adjusted to 100 mc but cau easily be changed at the rear of the signal generator should it interfere with a local FM station. The FM generator not only permits the aforementioned listening tests of the FM-stereo system, but also is a valuable tool during design and alignment procedures. Without it, it is not possible to take into account any detrimental effects a tuner may have on the multiplex signal (which can be quite pronounced). A multiplex adapter aligned with a "near-perfect" multiplex signal will in many cases be partially out of alignment when viewed through the particular tuner to which it is connected.

The output meter, connected directly to the multiplex output jack, is used to indicate: the output voltage, the modulation percentage of the FM generator,

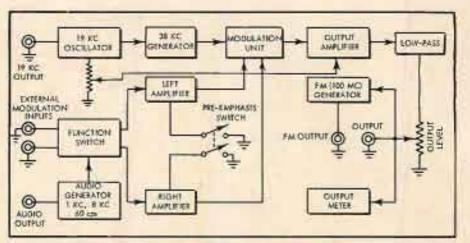


Fig. 4(8) Block diagram.

and the amplitude of the 19-kc pilot carrier. Separate scales are provided for each indication calibrated in rms values and ±kc of deviation. For the "rms" value of the complex composite signal it is understood that a 1-volt indication on the meter means = 2.8-volt peak-to-peak amplitude. This type of indication is only possible with a true peak-to-peak meter if the reading is to be independent of the inputs used.

The meter can also be used for a quick check of the 19-kc carrier amplitude regardless of the type of modulation used. A pushbutton located underneath the meter shorts out the modulation and automatically changes the meter sensitivity so that the pilot-carrier amplitude can be read directly on the pilotcarrier scale. Adjustment of the pilotcarrier amplitude can then be made from the front panel. In the 19-kc position of the Function Selector, the meter sensitivity is also automatically changed so that the amplitude of the 10-kc voltage can easily be read on the meter,

Special attention was given in the design of the unit to provide a simple method for monitoring and adjusting the phase of the pilot carrier relative to the composite output voltage. Normally this is quite a cumhersome procedure requiring a high-quality wideband oscilloscope and special filters as well as experienced personal judgment. The Model 300 uses a nulling method of phase adjustment that works well even with an inexpensive oscilloscope and allows discrimination between left and right input signals. To monitor the pilotcarrier phase, connect the signal generator to an oscilloscope and press the phase-calibrate pushbutton (under the meter). Adjustments can then be made from the front panel.

The power supply is of conventional design, providing a regulated B+ voltage to the voltage-sensitive sections of the multiplex signal generator. It can be connected to either a 117-volt 00-eps line or a 220-volt 50-eps line.

# **The Modulation Unit**

The following method is used to generate the stereo multiplex signal. If a switch connected between the left and right modulation inputs, as shown in (A) of Fig. 5, were to sample between the left and right signals at a rate of 38 ke, then the resultant signal would look like the one shown in (B) of Fig. 5. For one half-cycle (of 38 kc), the output signal follows the left input signal, then the switch flips over to the right input. Since there is no right signal the output voltage will be zero for the next half-cycle of the 38-ke driving signal. Then the switch flips back to the left input and the output voltage again. follows the left signal, and so on.

It is of interest to note that we have derived the signal by simply connecting a 38-ke switch between the left and right inputs—no complicated suppressed-carrier modulator, no matrixing, no filters, no phase shift, and no carrier suppression to worry about. To make an FCCacceptable stereo signal out of the signal shown in Fig. 5, it is only necessary to pass it through a low-pass filter.

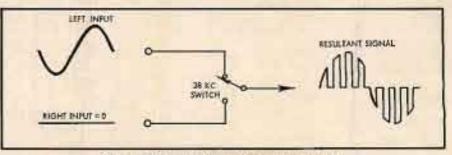
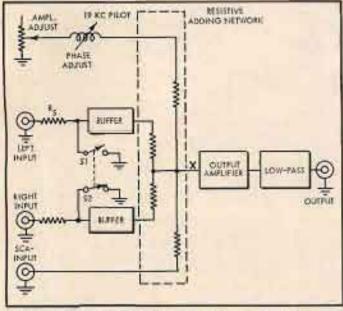


Fig. 5. A 38-kc switch and the resultant signal.



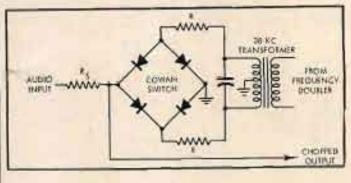


Fig. 6. (left). Black diagram of the MPX modulation unit. Fig. 7, (above). Cowan-type diade switch.

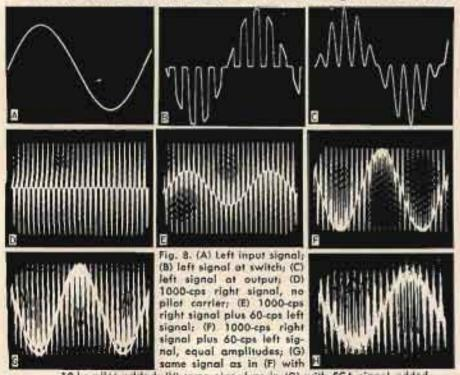
As shown in Fig. 6, the left and right signals are alternatively shorted to ground by switches  $S_1$  and  $S_2$ , at a switching rate of 38 kc. (Two switches to ground instead of one switch in series are used for purely practical reasons.)

The individual shopped signals are passed through buffer stages and then combined in a resistive adding network. The pilot carrier (in correct phase and amplitude) and the SCA channels are added to the same networks. At point X, the total composite signal still contains all the harmonics that were generated in the switching process. As already explained, a low-pass filter hetween the output amplifier and the output jack will remove all these undesired frequencies.

The actual switches used in the circuit

are Cowan-type diode switches, as shown in Fig. 7.

The diodes in this circuit are counceted in such a manner that they are forward biased and conduct during one half-cycle of the 38-kc driving signal and are reverse biased and open during the other half-cycle. During their conduction periad they present a low-impedance path to ground (approx. 300 chus), while the resistance to ground during the open time interval is in the order of several megohms. Thus, they form an effective switch with the added advantage of anppressing the switching voltage at the audio take-off point because of the balanced-bridge arrangement. Diffused silicon diodes are used due to their high stability over a wide range of temperatures and their high ratio of forward



19-ke pilot added: (H) same signal as in (G) with SCA signal added.

to backward resistance. Figure 8 shows actual photographs of the stereo multiplex signals at various stages of the signal generator.

# The Crystal Oscillator and the Frequency Doubler

A 12AT7 double triode is used for the oscillator circuit. This tube provides ample gain for substained oscillation even when the 19-ke crystal changes as it ages. A capacitive trimmer allows fine adjustment of the oscillator frequency. The output circuit of the oscillator is a double-tuned 19-ke transformer, the secondary of which is capacitively tapped to provide a low-distortion low-impedance source for the fixed 19-ke output voltage and the pilot carrier. Note that hoth 19-ke voltages are taken from the anme point, which is important for the plane-adjustment procedure. The plate circuit of the frequency-doubler pentode is tuned to 38 kc. It drives the diode switches in the modulator as explained earlier.

# Phase Adjustment

The particular phase relationship of the pilot carrier to the stereo signal, as prescribed by the FCC standards, evades a nulling method of adjusting the phase relations, and makes it difficult to discriminate between left and right stereo signals. Had the FCC decided on a phase relationship of 45 deg., leading or lagging, then it would have been comparatively easy to adjust the phase and to discriminate between left and right signals. Any number of unambiguous procedures would then be available.

Making use of this fact, the Model 300 signal generator provides a 19-ko vultage on the front panel that is 45 deg. out of phase with the pilot carrier in the composite signal. Since it is desirable to have a fixed 19-ke voltage available for the alignment of adapters (Continued on page 55)

# Professional Tape Reversing Mechanism

# NORTH C. HAM"

Playing a tape in the reverse direction involves more than just changing directions; the difference in torque between the take-up and supply-reel motors must be compensated for.

O ADDRESS OF REACTMONIC EQUIP-MENT is always a vexing problem. A particular case in point is my acquisition of a Berlant Concertone approximately five years ago: a 20/20 TWR custom recorder adapted for 2track stereo record-playback. The vexing decision was how best to "appreciate" the investment so that it could accommodate my backlog of favorite 2track recorded tapes and also adapt to the presently available 4-track tapes.

The eventual decision made, considering the many possible combinations, was to modify the original tape deck to provide the following features:

1. Notain the original 2-track steres record and playback features at speeds of 71/2 and 15 ips.

2. Retain the use of 7 and 10½ in, reels, 3. Accommodate the new 4-track prerecorded tapes.

 Include an automatic tape direction reverse for full continuous playback-rewind without jeopardizing wass and futtor.

5. Include a form of d.c. dynamic braking for real stopping.

1116 N. 29th Place, Phoeniz, Arizona.

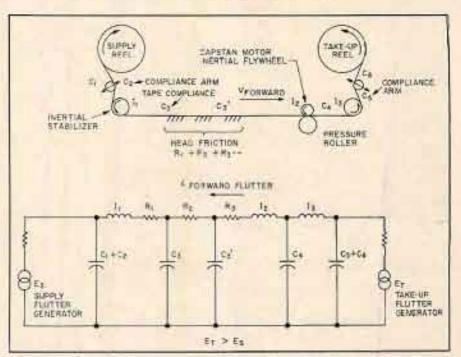


Fig. 2. Mechanical arrangement and electrical analogue for forward direction.




Fig. 1. Top view of tape deck with head covers removed.

The first two mentioned features were easily accomplished by retaining the original mechanical structure and head placement composed of two ½-track erase heads, one 2-track record head, and one 2-track playback head. This total of four heads in a linear array is the original Concertone design.

The third and fourth features were accomplished by using two 4-track playback type heads displaced vertically and at right angles to the tape travel, and separated from each other on each side of the capstan drive-motor assembly. The 4-track heads are automatically switched dependent upon the tape direction. Tape head No. 1 matches track 1 and 3 for the forward direction and head No. 2 matches track 2 and 4 for the reverse or rewind mode. The pickup coils of head No. 2 are actually inverted relative to the matching coils on head No. 1 since the tape reels are not flipped for part two. This is necessary to maintain the proper left and right microphone placement between the part one and part two tape programs. Automatic reversing is accomplished by a lightbeam sensing circuit together with a latching relay used as a memory device.

The scheme is basically an inertialess and non-pressure method and will operate reliably regardless of the real size.

The last feature was obtained by switching 30 v. d.c. through the reel motor fields during the stopping period. A time-delay relay removes this current after a definite braking time. The original felt pressure-braking pads are retained and are useful as a backup and in maintaining a taut tape to reduce spillage during editing.

The result of these changes and additions is a tape recorder-playback mechanism with the following specifications:

	16-Track	2-Track	4-Track
Record	yes	yes	ло
Playback	A start	14.	32225
(Forward) Playback	yes	Aca	3,08
(Reverse)	yes	22	yes
Tape Speed 714 and			
15 ips	yea	yes	yes.
Reel Sizes	1.594.00	10000	
up to 10½ in.	760	yes	¥08
Wow and	1.422.1	4.77	4.75
Finiters			

- Less than .15% rms .15% rms .15% rms
- Dynamic electrical braking plus mochanical brake.
- B. Automatic shutdown after tape completion or breakage.
- pletion or breakage. C. Selection of either 2-track or 4-track playback.
- D. Fast reel spooling, forward and rewind.
- E. Automatic reverse mode indication and disable.
- F. Automatic forward play resat.

An important feature of the mechanical design, concerning head placement, was of great value in achieving the reversing feature. The Concertone TWR tape transport configuration utilizes the arrangement shown in Fig. 1. A supply reel pays off the tape which passes over a combination alignment guide, spring loaded compliance arm, and tape stabilizer inertial roller, then passes over the head assemblies. Then the tape is pulled by passing between a capstan with a constant tangential velocity and a rubber pressure roller. Following the capstan, the tape is again fed over another tape guide, compliance arm, and roller prior to being wound upon the take-up reel. Both the supply and take-up reel motors are energized during operation, but rotate in opposite directions, with the take-up motor having greater torque than the supply motor.

The simplified mechanical arrangement and the electrical analogue are shown in Fig. 2. The two inertial stabilizers located at both sides of the head assemblies, and the capstan flywheel, form a filter system which reduces the amount of flutter induced into the tape by the mechanical system. Because of the multiple-head arrangement used on this particular mechanism, the total tape friction is the sum of all the head and pressure-pad hearing frictions upon the tape. The total friction was reduced by replacing the original pressure pads with Teflon material risers interspersed between the heads. The risers, being above the head gap surface, provide adequate tape wrap. Also, the low coefficient of friction of Teflon results in reduced tape friction. This reduced friction allows the mechanical filter to have a sharper cutoff and greater attenuation near the filter entoff frequency.

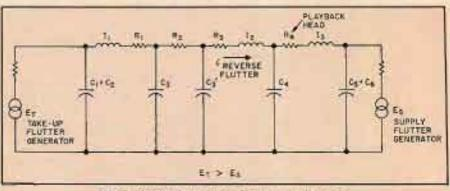
The resultant combination thus effectively filters out the flutter components of the 60 eps and its harmonics. The expression for the resonant frequency near cutoff is :


$$f_r = \frac{I}{\frac{1}{2\pi\sqrt{10}}}$$

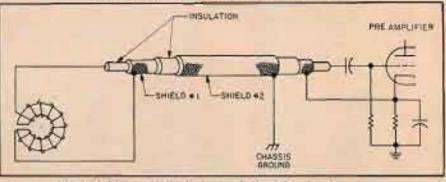
where I = total inertia elements C = equivalent compliance.


This frequency is generally very low and approaches 1/4 eps. The effective flutter-generator source is the difference in torque produced by the take-up and supply motors. The take-up motor has the greater torque because of the shunting impedance around the supply motor (see schematic, Fig. 6). Since the takeup motor is located at the right, during forward tape truvel, the resultant is that the effective flutter current (a.c. component) in the electrical annlogue, flows away from the higher potential towards the supply motor or against the steady d.c. current (constant tape travel). (See Fig. 2.) The heads, during this tape direction, are located as the head frictions R,, R,, R,, and so forth. It is apparent that the flutter current at this point is low due to the two series filter components,  $I_sC_s$  and  $I_sC_s$ , located between this point and the flutter driving generator

In the case of the reverse tape direction, see Fig. 3, the reverse exists in that the motor at the left is now the take-up motor and its greater torque designates it as the driving flutter generator. Hence,









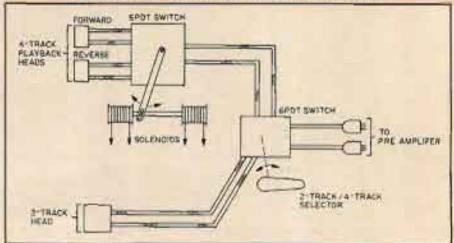


Fig. 5. Switching arrangement between the playback heads.

to reduce the flutter current, the ideal place for locating the reverse playback head would be at the point  $R_B$  to benefit from the series components,  $I_1C_s$  and  $I_2C_t$ . This fact was proven quite dramatically when the head was placed at this location (as against the initially tried location near  $R_s$ )—the reduction in flutter was considerable!

The original control circuitry needed only minor changes to accommodate the reverse-direction mode. Essentially the forward-play circuit remains unchanged, retaining the feature of a transient hoost of current through the take-up motor for the first four seconds to overcome the starting inertin. This is achieved by the action of relay  $K_i$ , and the discharge of the 80- $\mu$ C capacitor. Also, the cutoff switch (for end of tape or breakage) and the fast and slow capstan motorspeed switches remain the same. The heavier lines in the schematic diagram indicate the original wiring.

One major change to the original eirenit concerns the modification of the capstan motor. The motor was disassembled and an extra connection made to the starting windings of the capacitor induction motor so that the polarity of this field may be reversed relative to the starting capacitor. This results in six separate cables cmanating from the motor frame. The remaining circuitry can be subdivided into the following main sections:

1. The memory device, latching rolay  $K_{sr}$  which remembers whether the mode is forward or reverse play.

forward or reverse play. 2. The sensing circuit for reversing the tape direction composed of the photocell, lamp, and relay amplifier.

3. The reverse transient surge-current circuit for momentarily increasing the torque of the reverse mode take-up motor composed of thermal relay  $K_3$  and 100ohm resistor,  $R_{\pi}$ 

4. The power supply for the transistor circuit and d.e. braking circuit which is automatically removed by the time relay K<sub>0</sub>.

 $K_{\nu}$ 5. The solennids,  $K_{\nu}$  and  $K_{\nu}$ , for selecting the proper playback head by the associated 6PDT rotary water switch.

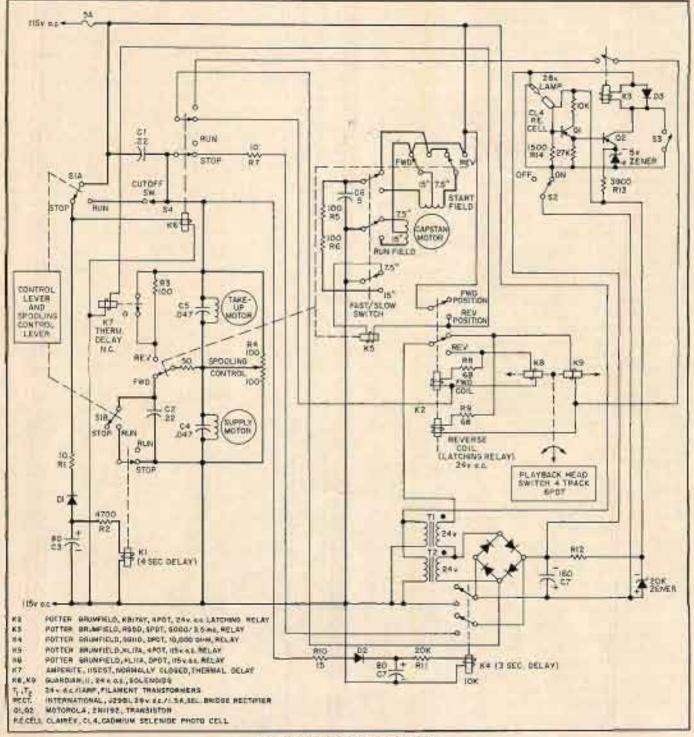


Fig. 6. Schematic of control circuit.




Fig. 7. Bottom view of the deck with chassis cover removed.

When the line voltage is first applied, the latching relay, Ks, will be in the forward (tape direction) mode either initially or automatically by the action of relay K, which applies current to the proper latch coil through the crossed connection of the latch relay pole and coils. The latching relay, because of its memory latch, maintains all forward relays and solenoids in the correct forward direction mode. When the tapedrive control lever is placed into the RUN position, normal forward mode operation results. This mode is also automatically achieved whenever the lever is returned to the stor position; hence, the forward direction is reset by simply stopping the tape mechanism regardless of the particular direction of play at that time.

The sensing device for reversing is mounted at the left end of the tape pressure mounting rack so that, as the tape travels from left to right in the forward direction, the last program selection will be properly completed before reversing. (See Fig. 1.) Various methods can be used which trigger the sensing device by allowing the lamp to impinge upon the photocell mounted on the opposite side of the normally opaque tape-methods such as a small punched-out hole, or a clear portion of taps (either spliced in or removed oxide).

Switch  $S_j$  is used to energize the transister relay,  $K_g$  thus permitting manual tape direction reversal at any time desired for the purpose of either program selection or the application of the reversing trigger spot.

An additional switch, S<sub>s</sub> allows the reversing light and transistor eirenitry to be switched over whenever the reverse mode is not desired, such as during 2track playback and recording. The lamp provides an automatic indication of this mode by allowing the light to pass through a colored plastic bezel.

After the tape has finished its last selection in the forward direction, and the (photocell) scusing circuit has been triggered, the sequence of operation is as follows: 1) The transistor relay,  $K_{s}$ , closes which immediately places the latching relay,  $K_{s}$ , into the "Reverso" memory position; 2) Simultaneously the reverse solenoid,  $K_{ss}$  receives an impulse that rotates the head selection switch to connect the proper pickup head to the preamplifler; and 3) The capstan motor is reversed and a current surge, for 4 seconds, is applied to the supply-reel motor which now becomes the take-up motor. The impulse-operated solenoid and latching relay scheme was used to eliminate the need for continuous energizing current. This accounts for the 4S-v. a.c. being applied to the 24-v. solenoids and the 6S-ohm dropping resistors,  $R_s$  and  $R_s$ , for the 24-v. latching relays.

After the final selection has been completed, and the tape completely rewound, tope tension no longer causes the eutoff switch,  $S_{i}$ , to remain closed; and hence the reel motors are automatically deenergized and the tape motion stops. Placing the control lever into the store position permits the completed tape reel to be changed and automatically resets the tape mechanism for the forward playback of the new tape reel.

The stop mode, either actuated by the control lever or the tape spooling control lever, automatically removes the 115-v. a.e. potential from the reel motors by switch, S<sub>IA</sub>, and simultaneously applies 35 v. d.c. to these motors by the energizing of relay No. 115 v. a.c. also is removed from the normally energized relay, KA, and, after a 3-second delay, espacitor C, discharges below the relay threshold removing the d.e. from the reel motors. The time constant comprised of C, and R11 determines the delay time. The series resistor R, determines the magnitude of the braking current and is selected as a compromise for fast braking of small reels, without causing tape stretch, and braking of the

1012-in. reels without causing loops.

The supply voltage for the transistor driver circuitry is regulated to 20 v. d.e. by employing a 20-v. zener diade and dropping resistor  $R_{28}$  to limit the diade emrent. The  $Q_1$  has resistor,  $R_{14}$ , is adjusted for holding the relay open under ambient light conditions and proper relay closing dependent upon the lamp intensity. The diade,  $D_2$ , across relay  $K_2$ , is a surge-current protector for  $Q_3$ .

The SPDT switching of the 48-v. a.c. potential by relay  $K_d$  insures proper mode operation and eliminates oscillation in the relay loop.

The various playback heads are connected to wafer switches for 2-track, 4-track, and 4-track forward-reverse selection. The original preamplifier playhack-head cable was a triple coaxial arrangement to reduce circulating hum loop currents. (See Fig. 4.) This scheme was retained for reducing hum currents and, as a consequence, required a 6PDT wafer type switch. Figure 5 illustrates the over-all switching scheme for selecting between either 2-track or 4-track playback and the automatic switching for the 4-track forward-reverse modes (spring detent on wafer switch removed). The switches are enclosed within shielded boxes to reduce capacitance coupling of hum currents to the highimpedance cables.

Mechanically, the various relays, transformer, power supply, solenoids, and so forth were mounted on sheetmetal plates dispersed around the tape deck structure. (See Fig. 7.) The upper left plate comprises the time-delay relay circuitry-K<sub>1</sub> and associated rectifier and capacitor-resistor time constant. The (Continued on page 57)




Fig. 8. Detail near capston motor.

# **Power Supply with Protection**

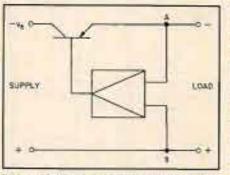
# GEORGE FLETCHER COOPER

Design of a power supply capable of handling the current required by a highpowered transistor output stage-with built-in protection against thermal runaway.

W HEN I WROTE the article on a transistor protector which appeared in the December, 1961, issue of Aupto I concluded with a promise to describe the design of a big supply unit. The Editor failed to delete this and the promise became a threat to my peace of mind: possibly the Editor really wanted an article about a power unit. (He did! ED.)

Some little time ago I was faced by the very simple problem that transistors capable of carrying 15 amps were avail-able and that 25-amp transistors were on their way: they were available, too, if one had that sort of money but at the prices then ruling they were strictly for applications using taxpayer's money. In order to use transistors of this size you need to have a supply of something rather more than 25 amps. For various reasons it was decided to standardize on a 12-volt supply which is about as high as one can go without moving up into a new price dass: it corresponds to the practical limit of a 40-volt transistor used in a push-pull circuit with limiting conditions and some switching spikes.

I thus came to the conclusion that a power unit capable of giving about 14 volts at 30 amps was what was needed. The basic problem in a device of this kind is filtering. The load resistance can he down to roughly half an ohm and a cheek of the inductance and capacitance needed soon shows that you cannot get a practical answer by this method : both inductance and capacitance are out of this world and are strictly for the physicists. There are several ways of attacking the problem: they can be classified as shunt regulators, series regulators, and amplifier techniques. In all three we would start off with a moderately filtered supply having about one volt of ripple. This is fairly easy to produce. In a shunt regulator we think of the supply as a current supply and connect across the load, across the supply outles, that is, a transistor which is driven in such a way that it takes all the ripple alternating current and leaves only the direct current for the load. Long, long ago this method was used for keying telegraph transmitters and called absorber keying. Using a tube, it is part of the filtering of one fairly recent communications receiver. The only trouble is that a shunt





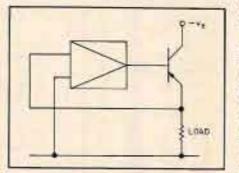


Fig. 2. The circuit redrawn as an amplifier with grounded-collector output and the full negative voltage feedback.

regulator needs a source impedance to work against, something which will prevent variations due to the current drawn by the regulator. Unfortunately this is certain to give peor regulation if we alter our useful lond. Shunt regulators are of special value for use inside a piece of equipment where the current demand is fixed. We do not want a big power unit which we cannot use for small loads.

The amplifier type of filtering system makes use of a transformer with its secondary connected in series with the output. The primary of the transformer is connected to the output of a transistor amplifier which takes the ripple at the power unit output, amplifies it and feeds it back in series with the load but 180 deg, out of phase. If we have, say, 1 volt of ripple before the transformer, and the voltage gain of the amplifier is 100 times, we shall just balance the ripple when we have 10 my ripple at the output (this sum amounts to dropping the unit term in  $(1-\mu\beta)$ ). The trouble here is that the transformer secondary must carry 30 amps and we cannot afford much phase shift at 100 or 120 cps so that the transformer turns out to be a pretty bulky unit.

The series regulator is an amplifier unit, too, but we do not think of it in this way, at least not all the time. The great advantage of the series regulator is that it can be directly coupled all the way through. Thus it can stabilize the output voltage against the rapid changes corresponding to ripple, it can stabilize against slow changes of input voltage, and also against changes due to changes of load. This looks ideal but there are some drawbacks which we must examine.

The basic idea of the series regulators can be seen from Fig. 1. The series transistor has its hase fed by an amplifler with its input connected across the load. Suppose that for any reason the point A tends to go more negative. The current driven into the base by the amplifier will be reduced and the emitter voltage will tend to go positive and thus hold A constant. We can redraw the circuit in the form shown in Fig. 2 which shows the system as an amplifier with a groundedcollector output stage and full negative feedback. Without the preamplifier the output impedance of the grounded collector stage would be 1/Gm and with an amplifier giving a voltage gain A the output impedance is 1/AGm. A typical value for m is 10A/v (a round figure on the low side for the sort of transistor we use) and we might make A = 100 times, so that the source impedance could be 1/1000 ohm. At the collector the impedance might be 10,000 ohms if the slope of the collector characteristic corresponds to an r, value of 100 chus. The ripple voltage of 1 volt at the col-lector will then produce only 0.1 mA ripple encent through the transistor and we should only get 50-av ripple across a 1/2-ohm load. On the other hand the change of output voltage from no load to full load should be only 0.2 per cent.

The major problem is that the full 30 amps must flow through the seriesregulater transistor. In the circuit T shall describe, the current is actually carried by three transistors in parallel so that they must take 10 amps each, a safe current for a 15 amp transistor. We can probably get a locat sink to give us

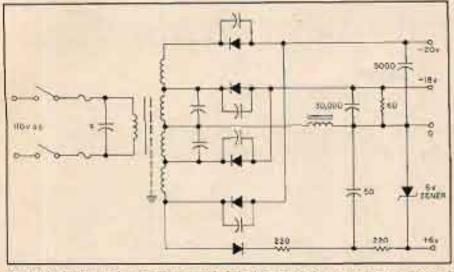


Fig. 3. The basic supply unit. The grounded shield and the diade capacitors, all 0.5 µf, are for protection of the rectifier against supply surges.

a thermal resistance of 1-deg. C/W and the transistor may be the same. Let us say we will stop work if the ambient temperature reaches 40 deg. C (104 deg. F) and that the limiting junction temperature is 90 deg. C. We can then have 25 watts dissipation in each transistor and so we must limit the voltage across the transistors to 2.5 volts at 10 amps. This is just not good enough. We note that the 1-deg, C/W was a limit figure for the transistor and that 0.7 deg. C/W is a typical figure: we find that if we use a small blower we can get the heat sink down to 0.3 deg. C/W. These two terms will let us use 5 volts across the transistors.

How many volts do we need? We must always leave a minimum of 1 volt, hecause the transistor itself requires that to keep above the diode line. We have allowed for 1 volt peak-to-peak of ripple and so we are left with about 3 volts for regulation and control. Input supply variations will take up another volt, leaving only 2 volts for control. In my part of the world we think 30 deg. C is pretty hot but if I worked in a warmer climate I think I should use four control transistors and keep an eye on the temperature. With four transistors we should have 3 volts left for control, just enough to carry us from 11 volts to 14 volts which is the range we may expect from a battery in service.

The first step is to produce d.c. at about 18 volts. We need to provide some filtering of this and the rectifier must be a full-wave system. There seems to be little to choose between a bridge rectifier and a push-pull system: one is slightly cheaper than the other but with the price changes which take place so frequently in the semiconductor world the prices leap-frog. With a push-pull rectifier the transformer must deliver about 21 volts rms across each half of the secondary, while with a bridge, of course, you only have a single 21-volt winding. I do not propose to give details of this transformer because a 30 amp secondary wound with copper strip 1/4-in. × 1/8-in. is not something which can be treated as a home workshop job.

We are, of course, using a choke input filter. At lower current levels it is fashionable to build chokeless systems but the calculations we have carried out show that we shall then have trouble with transistor dissipation and I do not think that for general applications it is worth-while using the same ten transistors in parallel that would be required. The initial charging current would be rather high for most rectifiers, too. The minimum inductance is 0.5 mh and to have a good margin we designed for 1 mh. A point here is that the inductor might just as well be the same physical size as the transformer. The inductor air gap is adjusted to give maximum inductance when 30 amps is flowing, an adjustment easily made by running the rectifier and inductance-capacitance system as a simple power unit and setting the gap for minimum ripple. The ripple factor will be 0.83/LC10\*; with L=1 mh we get a ripple of 8 per cent with 10,000 uf and about 3 per cent with 30,000 µf. A 3-per cent ripple on a 20-voit supply is 1.7 volts peak to peak, or rather more than we allowed above but in fact we get a little more than 1 mh and there is some help to be got from the regulation : maybe we should find space for another 10,000 µf. At lower currents all is well, because the inductance rises to something above 50 mh.

So far we have a supply giving -18 volts at 30 amps. We need a couple of auxiliary supplies. One of these must he able to supply about half an amp at - 20 volts while the other is a +6 volt supply providing only milliamps. This second supply can be picked off the main transformer winding with a half-wave rectifier feeding a resistance-capacitance filter and a 6-volt zener diode: an additional secondary is provided for the - 20volt supply and in the circuit shown it shares the main inductor. This supply could do with a little more filtering. However, having got this far we might take Fig. 3 as the circuit of the basic power unit. It is rather heavily loaded with paper capacitors round the rectifiers to protect against power-line spikes.

The circuit of the amplifier is shown in Fig. 4. A fraction of the input is obtained by means of the 8-volt zener diode,  $Z_{s}$ , and the potentiometer which acts as the voltage setting control. The zener diode gives an increase of about 3 times in sensitivity. This input is, of course, the voltage appearing across the

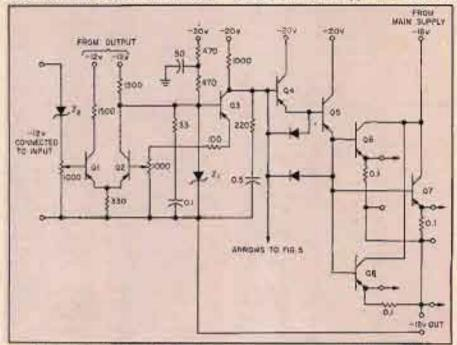


Fig. 4. The control amplifier including the two response-control RC networks.

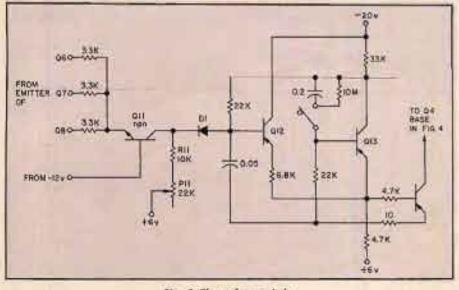


Fig. 5. The safety switch.

final load and a pair of terminals is provided so that the input connection can be taken out to the actual load if the leads are at all long or links can be used if we want to keep the supply unit terminals at the regulated voltage.

The input signal is applied to one base of a long-tail transistor pair, Q1 and  $Q_s$ . The other base, that of  $Q_s$ , is fed from a fraction of the constant voltage across the 6.8-volt zener diode Z<sub>j</sub>. The long-tail pair is a differential amplifier and provides, at the collector of Q<sub>s</sub>, an amplified voltage in phase with the input and proportional to the difference between the two base settings. At the design center of -12.5 volts, the transistors should each take 3 ma. In the preliminary setting up of the system, the two potentiometers are adjusted to give this condition, which corresponds to a little over -2 volts at each base. These two transistors are small general purpose transistors with a nominal gain of 40 and cannot be called on to withstand more than 20 volts or to pass more than 10 ma: every manufacturer produces a small transistor of this kind. Transistor Q, is coupled directly to Q. A 100-ohm emitter resistance provides local negative feedback to stabilize the behavior of this transistor and with the collector load of 1000 ohms the stage voltage gain is just 10. Since the collector of Q, will be about -8 volts we return the bottom end of the emitter resistance of Q, to the zener diode, Z,, which gives us a constant potential. Q, can pass up to about 15 ma and is thus rather larger than Q, and Q,, although there is no reason why one should not use this larger type throughout : with some manufacturers it is possible to make a small saving here by using two types,

From the collector of Q, we go into a cascade of emitter followers, a triple compound system which finishes up in three or four power transistors. In this way we are enabled to control the final current of up to 30 amps with the few available milliamps at the collector of Q. Two features of interest are the diodes at the bases of Q2 and Qs, r, s, which are put in to provide a path for the collector leakage current when the bases are driven towards cut-off, and the use of resistances of 0.1 ohms in each of the final power transistor emitters to improve the current sharing. These resistors must be fairly closely matched although their value is not so critical: as they can dissipate 10 watts each they must be made of resistance alloy strip.

It will not come as a surprise to readers of this journal to learn that when the feedback loop is closed we are likely to get instability at high frequencies. Two RC step networks were used to give a response running down fairly gently from a few hundred cycles and these gave the necessary shaping to provide stability. The doministing terms in the response are probably the cutoff characteristics of the power transistors and the driver stage. The trouble is that to operate the amplifier under proper test conditions one requires another power unit of the same kind.

Having reached the point where we have a basic power unit and a regulator system we can examine the behaviour of the whole equipment. A variable load which will take up to 30 amps is needed and we begin at some convenient low current, perhaps 10 amps. We check here that we can vary the voltage over the range from 11 volts to 14 volts by means of the voltage control and we examine the ripple. At this current level we should have no difficulties. As we continue the tests at higher currents we may find that at one end of the voltage range or the other the ripple starts to rise very rapidly. This means that an amplifter transistor is overloading and, as it either bottoms or is ent off the gain drops and the feedback becomes ineffective. It is then necessary to trim the setting of the potentiometer in the base of  $Q_i$  and to restore the voltage by the potentiometer in the base of  $Q_i$ . Several of the low-level sections have been made and no further changes have been found necessary: if any trouble should be experienced it is clear that a small amount of sine-wave ripple, say 10 mv, can be injected at the base of  $Q_i$  and can be traced through the amplifier to see where the overloading is taking place.


With a supply unit of this kind the need for protection, both for the supply unit itself and for the equipment it is operating, becomes very important. Fuses are not really fast enough although the new high-speed fuses can do a lot of good. However we may be running at 10 amps when the equipment under test heads toward thermal runaway. If we can catch it at 15 amps we shall probably save the equipment. One way of doing this is to use what is called a crowbar circuit in which a silicon controlled rectifier is placed across the supply before the control transistors, and is switched on if the current rises too high. This puts a short-circuit on the supply unit and blows the fuse. My own feeling about this is that although it might be used for industrial equipment it would soon be disconnected by the average experimenter. We need something a little less drastic. We can get the result we want by cutting off the regulator transistors Q., r. .. We must have some way in which this can be done firmly and quickly.

The first problem is to measure the current. For this we make use of the voltage drop across the emitter resistors of the regulator transistors. At 30 amps total current we shall have a drop of 1 volt across each emitter resistance and we use this to drive a current into the emitter of transistor  $Q_{11}$ , an n-p-n tran-sistor. (See Fig. 5.) This is a 2N35 or some other similar small n-p-n unit and as we have a low impedance at the emitter it acts as an adder to give an emitter current of 1 ma for a load current of 30 amps. We can work in terms of a grounded-base current gain of unity and we can then see that the collector current of Q1, will also rise at the rate of 1 mn/30 amps. The potential at the cathode of  $D_{ii}$  will be +6 volts if no current is flowing in Q11 and will go negative from + 6 volts by the IR drop in Ra and Par-

The pair of transistors,  $Q_{12,1}$ , form a bi-stable switch. When  $Q_{12}$  is conducting, the drop in the collector resistance brings the base feed to  $Q_{12}$ , down to a very small value, while  $Q_{12}$  is forced into bottoming by the regenerative action.

(Continued on page 59)

4310 Wide-Band FM Multiplex Broadcast Monitor Tuner



**New 350 FM Multiplex Tuner** – Incorporates the latest advances in multiplex circuitry. Sensitivity 2.5  $\mu$ v, 3 FM IF stages. Precision tuning meter. Silver-plated front end. Sharp filtering circuits permit flawless stereo tape recording. Stereo separation can match exacting FCC transmission specifications. \$199.95, East of Rockies.



**New 333 AM/FM Multiplex Tuner**— Combines the features and performance of the 350 FM Multiplex tuner with a famous Scott Wide-Range AM tuner all on one compact chassis. You can receive Monophonic AM or FM, AM/FM stereo or new FM Multiplex Stereo. FM sensitivity 2.2  $\mu$ v. Two AM bandwidth positions. Loopstick antenna for AM.



6

1

Con IT HOMEN

LT-110 Wide-Band FM Multiplex Tuner Kit — Build your own fabulous Scott Tuner. The LT-110 includes the same superb multiplex circuitry as the 350. Pre-wired multiplex section and front end. Full color instruction book. You can build the LT-110 in less than 12 hours. Sensitivity 2.2  $\mu$ v. \$159.95, East of Rockies.

# NEW FROM SCOTT FINEST FM MULTIPLEX TUNER IN THE WORLD WITH AMAZING ELECTRONIC BRAIN THAT ACTUALLY THINKS FOR YOU!

This Wide-Band FM multiplex tuner is designed for the most critical stereo listener and for the most exacting applications imaginable. Its many features and stringent standards of performance make it the prudent choice for broadcast station monitoring. The famed advanced engineering group at H.H. Scott believes the sophisticated circuitry of the 4310 to represent the highest possible achievement in tuner engineering at this state of the art. This circuitry results in IHFM sensitivity of 1.9 microvolts. Scott's revolutionary Time-Switching multiplex section gives you practically noise-free reception of even weakest stereo signals, with separation of 30 db or better... truly an outstanding design achievement.

This superb tuner incorporates an amazing new "electronic brain" which is invaluable for serious tape recordists and discriminating listeners. As you tune across the FM dial, the 4310 AUTOMATICALLY switches to multiplex when a stereo broadcast is reached. If serious interference occurs, however, the tuner will switch back instantly and automatically to the monophonic FM mode, which is less susceptible to back-ground noise. You completely disable this feature if you so desire, or you can set it so that switching occurs at that level of interference which you consider objectionable. Using this automatic feature, you hear practically flawless reception, with the tuner instantly picking the optimum mode for existing signal conditions.

This feature is essential for the tape recordist who wishes his recordings of prized material to be undisturbed by sudden interference, as often happens on very weak signals. The exceptional design and advanced features of the new H. H. Scott 4310 have already established new standards of achievement in the FM Field.

**IMPORTANT TECHNICAL INFORMATION:** IHFM sensitivity 1.9  $\mu$ v; Capture ratio 2.2 db; Signal to noise ratio 60 db; Harmonic distortion 0.5%; Frequency response 30-15,000 cps  $\pm$  1db; Selectivity 50 db; 4 FM IF stages; Cascade RF stage; Size in accessory case 15½ W x 5¼ H x 13¼ D. Rack mounted model available for broadcast station use.

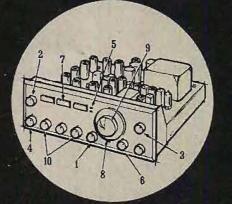
Write today for technical details on these new tuners:




H. H. Scott, Inc., 111 Powdermill Rd., Maynard, Mass. Dept. 65



Separate VU meter for each channel. You can actually measure stereo separation between channels with these accurate meters enabling you to tune and orient your antenna for maximum stereo separation. Separate controls allow adjustment for broadcasts having unequal channel levels. Precision step-type master attenuator.



**Professional front panel controls:** 1. Stereo Threshold. 2 Multiple Diversity. 3. Precision Step-Type Level. 4. Stereo Selector. 5. Automatic Stereo Indicator. 6. Interstation Noise Suppressor. 7. Precision Signal Strength and Tuning Meter. 8. Logging Scale. 9. Main Tuning Dial. 10. Separate Level Controls for each channel.



**Unique circuit features:** Diversity facilities for monitor and rebroadcast installations; Special tape recording filters; Automatic Stereo Threshold; Heavily silver-plated cascade front end; Provision for 72 ohm or 300 ohm balanced or unbalanced antenna inputs; 600 ohm output available. Automatic switching from monophonic to multiplex.

# **Inner-Groove** Distortion

# R. S. OAKLEY, JR.

# In which modern tonearm design trends are examined, and some thoughts about the tracking error problem are offered

HERE HAVE BEEN many new developments in tonearm design in the last year to cope with the over-improving stereo cartridge.1 As cartridges requiring lower tracking forces have become available, the need for better tonearms has become evident. "Dynamic balance" and "anti-skating force" have become passwords in tonearm design. Integration of arms and cartridges has reduced the number of variables the designer has to contend with. And yet, "inner groove distortion" continues to be a part of the audiofan's vocabulary. Before going into that, however, let us first look at the status of playback geometry.

Important improvements in cartridges have been made in two areas. First, whereas the compliance of early stereo cartridges rarely exceeded 3 × 10-\* centimeters/dyne, cartridges with a compliince of  $10 \times 10^{-6}$  and higher are oot uncommon today. Just as important, the moving mass of the stylus assembly has been considerably reduced. Moving masses of less than 1 milligram are now available. Both of these improvements have resulted in smoother response, lower distortion, and reduced record wear due to decreased tracking forces. But decreased tracking forces have made the job of the tonearm-that of keeping the cartridge in the correct celationship to the groove without exerting external influences on it-more difficult.

The correct relationship between the cartridge and the groove is governed by the way stereo records are cut. In the cutting process a heated, chisel-like stylus travels across the record in a straight line. toward the center. The record turns at a constant 33 1/3 rpm, forming a continuous groove spiraling in toward the center. For convenience, however, a single revolution is referred to as a groove-an outside groove being longer than one at the inside. The groove is modulated by both horizontal and vertical motions of the stylus. To play back a groove properly, the stylus of a cartridge must be perpendicular to the record surface, and the longitudinal axis of the cartridge must be parallel to the section of the groove being reproduced.

Finally, a tracking force perpendicular to the record must be kept constant so that the stylus neither loses contact with the groove, nor deforms it with excessive pressure.

The smaller diameter, and thus smaller surface area, of the stereo stylus requires that stylus force be reduced. Since the original LP stylus was 1 mil in diameter and the first commercial stereo stylus was 0.7 mil, the effect was that of doubling stylus forces. To keep record wear at a minimum, tracking forces about one-half those required with monophonic records were called for. Now the 0.5-mil stylus has caused a similar decrease in tracking force. Thus, whereas tracking forces of 3 to 8 grams were common before stereo and 2 grams was an absolute minimum, now 3 grams is considered a maximum for the safety of records and tracking forces lower than 1 gram are possible. Tracking forces in

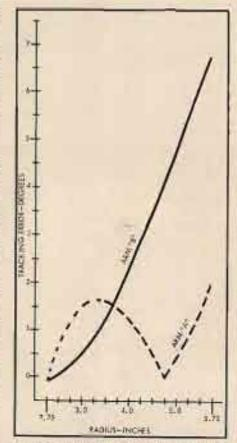


Fig. T. Comparison of tracking errors between arms of newer type, "A", and older, "B."

excess of 3 grams tend to erase high frequencies and distort transient peaks in the groove modulations.

To make possible lower tracking forces, tonearm designers have had to reexamine old problems, and evaluate previously unimportant forces which now tend to upset the correct relationship between the stylus and the groove. Initially, stereo tonearms were rewired monophonic tonearms. Next, small modifications to the old arms were made, and some new ideas tested. Now old designs have been rejected, and new ones are taking their place. New shapes, new adjustments, and new refinements characterize recent designs. The most notice-able advance has been concerned with attention to the dynamic aspects of arm design-having to do with forces eocountered as the tonearm moves across the record surface.

"Dynamic balance" helps to solve the old problem of turntable leveling, while also improving tracking under such adverse conditions as acoustic feedback or external vibrations and shock. Some of the first "dynamically balanced" arms were units in which the counterweight completely balanced out the weight of the cartridge, and then tracking force was applied by a spring which was unaffected by the position of the turntable with respect to the earth. This reduced the need for turntable leveling, and also reduced skipping and repeating due to external shocks. A variation of the "dynamically balanced" tonearm is the arm balanced in the lateral plane, but un-balanced in the vertical plane to produce the desired tracking force. This does away with the spring while still producing the balanced effect, and is accomplished through the use of pivots offset along the longitudinal axis of the arm. Since the arm is laterally balanced at only one tracking force, and with only one cartridge weight, however, the use of this method is essentially limited to integrated tonearms.

"Anti-skating force" is the name given to a compensation for two unrelated forces which tend to upset the correct relationship between the stylus and the groove. The first force is that of arm inertia as the tonearm moves across the record. This is a constant force, reducing the pressure on the outer groove walls and increasing the pressure on the inner groove walls. The second force is a re-


 <sup>62</sup> Buxios Road, Bedfurd Hills, New York.

<sup>&</sup>lt;sup>1</sup> Joseph Marshall, "New Pickup Arms for Stereo," *Radio Electronics*, November, 1961.



# THE SMOOTHEST, CLEANEST SOUND THIS SIDE OF LIVE PERFORMANCE

James B. Lansing Sound, Inc., makes the most efficient loudspeakers in the world. At high levels and low, response is smooth, clean, complete. Definition is impeccable. They are without equal when it comes to reproducing transients. They clear the steepest wave front with room to spare, carry plenty in reserve for instantaneous peaks even when reproducing a full orchestra at realistic listening levels. And they don't need public address power to do it. JBL full-range speakers have earned an unchallenged reputation for possessing "presence," the elusive quality that spells the difference between total musical re-creation and mechanicalsounding reproduction. JBL transducers remain alone in their field, the only units made with voice coils at least one-fourth the diameter of their cones, with rigid cast-aluminum frames, with advanced magnetic circuitry free of wasteful stray fields. Big voice coils stiffen the cone for precision bass response. Big voice coils are attached directly to high frequency radiators for brilliant high-end reproduction. Big voice coils formed of aluminum ribbon wound on its narrow edge submit a large amount of conductor to the numerous lines of force in the long-circumference magnet gap. This is essential to high efficiency. It also takes precision construction to create the tight electrical and mechanical coupling that is directly related to efficiency. These JBL speakers are made with the precision usually reserved for the manufacture of scientific instruments. You can hear the difference. It's the difference that makes the eyes light up, that fires the old enthusiasm of the most sophisticated audiophile. Turn one on. Turn it up full. Treat your ears to the original magic of high fidelity.



THE JDL D130 The classic 15" full-tange precision transducer, 4" voice call, durnl dome, 16 churs.

THE JBL D131 Never helore to since has so much engineering and care here havished on a 12" unit. 4" voice coll, 10 ohms. THE JBL D123 The original compact 12\* loudspeaker, only 3%\* damp, 3\* voice coll, 16 class.

THE 101, D208 and D216 8" transducers wade with the same precision worknamely that goes into larger 181, speakers, 3" voice entit, D508 is an 8 obes unit; D216, 16 about

These high efficiency precision transducers are designed for use in exponentially-topered horn or bass-reflex acoustical enclosures.

PRODUCTS OF JAMES B. LANSING SOUND, INC., ARE MARKETED BY JBL INTERNATIONAL, LOS ANGELES 39, CALIE

AUDIO . JUNE, 1962

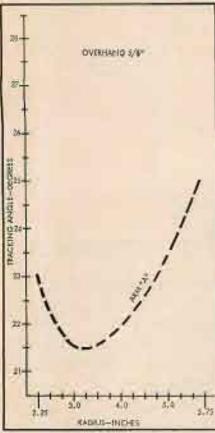


Fig. 2. Tracking angle graph for arm "A" of Fig. 1. With offset angle of 23.1 deg., error is never more than 2 deg., and a minimum in the center grooves.

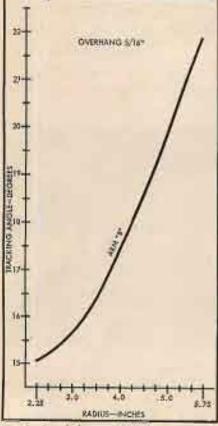


Fig. 3. Graph for ann "B" shows a maximum error of 6.8 deg when used with an offset angle of 15.1 deg.

amount of distortion at any radius of

arms

<sup>8</sup> See Appendix I. <sup>6</sup> Nial Malan, "Determination of Track-ing Angle in Pickup-Arm Design," AUnto, February, 1960.

sult of the fact that the stylus is gen-

erally overhung a small distance from the record center to reduce tracking

error. As the arm moves toward the

center, it tends to accelerate inward due to the changing angle between the

groove axis and the longitudinal axis of

the tonearm. Since a force to compensate

for these two effects depends on arm

mass, overhang distance, and tracking force, it also is essentially limited to use

Even with integrated tonearms, "dynamically balanced," and compensated for arm inertia and stylus friction with "anti-skating force," "inner groove dis-

tortion" still exists. The reason for this

distortion must lie, then, in the geometric conditions under which the tonearm op-

erates. Further reason for this belief is

provided by the observation that arms

of increased length tend to minimize the

distortion noticeably. A tonearm of infinite length would allow the stylus to

travel in a straight line across the record

and pick up groove modulations exactly

the longitudinal axis of the cartridge

and the groove axis-is a result of the

difference between the paths of the cutter

stylus and the playback stylus across the

record. It is possible to determine mathematically what angle the longitudinal axis of the cartridge should be offset from that of the tonearm to give zero

tracking error.ª Since the offset angle is generally a fixed value, the problem is

to orient the stylus with respect to the record so as to hold to a minimum the

difference between the chosen offset

angle and the tracking angle at any given

radius of the record. Since tracking error can be reduced by overhanging the stylus a small distance from the record center,

given an arm of fixed length, the two

variables are overhang distance and off-

set angle. Both variables are quite criti-

cal, especially overhang distance-a 1/16-in, change affects tracking angle by more than I degree for most tonearm

lengths, and more for extremely short

Compare the tracking error of arm "A" with that of arm "B" as shown in

Fig. 1. Arm "A" is typical of recent

stereo tonearms. It has a maximum error

of only 2.1 deg., and has less than 1.5deg, over most of the record. Arm "B,"

on the other hand, has a maximum error

of 6.8 deg., and has more than 1.5-deg.

error over most of the record. Assum-

ing that tracking error causes the same

Toncarms of finite length, however, carry the stylus across the record in an arc governed by the length of the arm. Tracking error-the difference between

in integrated tonearms.

as they were cut.

the record, arm "A" is obviously the better of the two. These figures on tracking error apply to a 12-in. LP record cut from a maximum radius of 5.75 in. to a minimum radius of 2.25 in., and played back with an arm which measures 9.0 in. from stylus to pivot-which is to say an average 12-in. arm. The tracking error curves are essentially replotted tracking angle curves for two values of overhang,

A graph of tracking angle for arm "A," Fig. 2, shows that it has an over-hang of 3% in. and that the tracking angle curve is parabolic in shape with a maximum tracking angle 25.2 deg. at 5.75 in., a minimum tracking angle of slightly over 21.4 deg. at between 3.25 in. and 3.5 in., and a second high angle of 23.1 deg. at 2.25 in. The chosen offset angle is 23.1 degrees which means that the section of the curve between 2.25 in. and 4.75 in. produces "negative" tracking error and the section of the curve between 4.75 in. and 5.75 in. produce "positive" error. A graph of track-

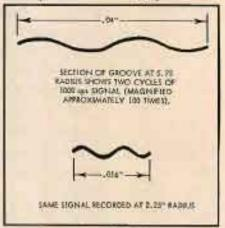


Fig. 4. Comparison of 1000-cps proove at different diameters.

ing angle for arm "B," Fig. 3, shows that it has an overhang of 5/16 in. The curve is again parabolic, but has only one maximum value, which is 21.9 deg. Since the chosen offset angle is 15.1 deg., the maximum error is 6.8 deg. Here the error is always positive, and decreases at a constant rate approaching the inner grooves.

Both arm "A" and arm "B" have zero tracking error at the 2.25 in. radius of the record. On many records the inside groove is as far out as the 3.5-in. radius. Both arms, then, are designed to play the innermost groove encountered on a 12-in. LP. Both arms could have been designed with zero error at some radius other than 2.25 in., but it can easily be seen that this would seriously compromise reproduction of records which were recorded in as far as 2.25 in. while reducing over-all tracking error by only a small amount. The important question is which of the two arms represents the better choice of overhang dis-(Continued on page 58)



#### THE MOST COMPLETE LINE OF QUALITY TAPE RECORDING EQUIPMENT IN THE WORLD

Sonv Stereo Tape Deck 262-D-4 & 2 track stereo recording and playback tape transport to add tape to your existing hi fi system. \$89.50. (Also available, not pictured, the new SRA-2

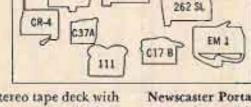
stereo recording amplifier for the 262 D. \$89.50.) \* Sony Sterecorder 777-S-All transistorized professional 2 or 4 track stereo recorder featuring the exclusive Sony Electro Bi Lateral playback Head. World's finest tape recorder. \$595. . Sonv Sterecorder 300-A complete professionalquality hi fi stereo tape system with 4 & 2 track recording and playback in one portable unit. \$399.50, \* Sony Portable 101 -2 speed, dual-track, hi-fidelity recorder with 7" reel capacity. \$99.50. Sonv Stere-

corder 464-D-Dual performance 4 track stereo tape deck with built-in recording & playback pre-amps for custom installations and portable use. \$199.50. . Sony Wireless Microphone CR-4

-Pocket size mike and transmitter providing complete freedom from entangling microphone cables. \$250. . SONY Condenser Microphone C-37 A-For purity of sound reproduction,

> the unqualified choice of professional studios throughout the world. \$295. . Sony Sound on Sound Recorder 262 SL-The perfect recorder for language, music and drama students. With 4 track stereo playback. \$199.50. Sony Tapecorder 111-A popularly priced, high quality bantam recorder for everyday family fun. \$79.50. Sony Condenser Microphone C-17 B-Miniature size (3% "x %" diameter) and exceptional background isolation unidirectional cardioid pattern. \$550. . Sony

Newscaster Portable EM-I-A professional on-the-spot battery powered portable recorder with precision spring wind constant speed motor, \$495. All Sony Starscordars are Multiples ready! For additional literature and name of nearest tranchised dealer write Superscope, Inc., Dept. 2, Sun Valley, California



777-S

464 D

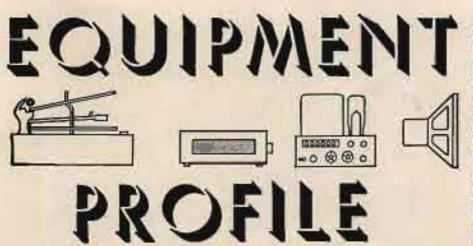
300

The Tapeway to Stereo

262 D

101

SUPERSCOPE



#### LEAK "SANDWICH" LOUDSPEAKER

We first became aware of this new Lesk product through reports in several British publications. Natural enough since Leak is a British firm. The nature of the reports and the known high quality of other Leak equipment made us rather impatient to hear for ourselves. Finally after having waited for sometime, we finally got an opportunity to listen to a unit. We must report that the hearing of our British consins is similar to ours—in this case; the new Leak speaker system is an excellent sounding unit, and should go extremely well in the modern American home with its searcity of high-frequency absorbing materials. It is also very handsome in appearance as shown in Fig. 1.

#### Description

The Leak speaker system contains a 13-in, wooffer and a 3-in, tweeter in a completely scaled enclosure. The walls of the enclosure although only  $\frac{5}{2}$ -in, thick are stiffened internally by a coating of thick bituminous material (see Fig. 2)




Fig. 1. Look "Sandwich" loudspeaker system.

which is supposed to give the effect of a 1-in, thick panel. The woofer is mounted from the front of the baffle and the tweeter is attached to the removable front grill, as shown in Fig. 2. The front panel is fastened to the main hody by means of four spring-dip fasteners.

The tweeter is completely isolated from the rest of the enclosure to avoid harmful interactions and is a special unit with a molded-paper cone, a plasticized cloth surround, and a 1-in. voice coil. We can see from Fig. 3 that it has an unusually heavy magnet system.

The woofer utilizes an unusually ruggod and massive aluminum frame-casting and a heavy magnet structure. The really unusual feature of the woofer is the construction of the cone. It consists of an expanded polystyrene molded disphragm <sup>3</sup>/<sub>8</sub>-in. thick with a hemispherical section at the apox. Both front and rear surfaces are covered with thin aluminum foil to give an extremely high stiffnessto-mass ratio. It also gives rise to the title "sandwich." The surround is made from a treated cloth material which is designed to isolate the front of the cone from the rear. About ½-in, cone travel is achieved. Free air resonance of the unhafted woofer is 20 eps.

A half-section crossover network is used which utilizes air-core inductors and electrolytic capacitors, and has a crossover frequency of 1200 cps. As shown in Fig. 2 the network components are mounted on a heavy wood block which in turn is mounted to the rear of the enclosure. In essence then, the network and the wooden block make up a wedge between the rear of the speaker magnet structure and the rear wall of the enclosure. This makes for a rigid rear wall whose remonance may be controlled somewhat.

#### The Rigid Cone

The "sandwich" cone is made of %-in, thick foamed plastic with thin aluminum "skins" applied to both the front and rear surfaces. The reason for this unusual structure is to increase the stiffness of the cone without increasing its mass Ideally a cone would act like a piston. That is, when force (signal) is applied in a particular direction, the entire cone goes in that direction at the same time and with the same amount of force at all points. Unfortunately, with paper-coned speakers, especially the larger ones, it is possible for the cone to be traveling in opposite directions at various points and at the same time. This is due to the inertia of the cone, its ability to flex, and the fact that soft paper will absorb a certain amount of energy. Thus, the outward movement at the portion of the cone near the voice coil may be "cancelled" by a backward movement further out. Obviously then if the cone is made more rigid, and lighter at the same time, the tendency of the cone to "break-np" would be materially reduced. That is what this foam sandwich on aluminum is supposed to do; the effective improvement in stiffbess over a paper cone of the same mass is estimated at 200 times. The point of



Fig. 2. Cutaway view of Leak speaker system.

all this is that many of the dipe and peaks that we normally experience in the mid-range have been eliminated.

#### Performance

Those of us who have listened to londspeakers manufactured in England, and indeed from Europe in general, have noted that the Continental and British gear favors a tight bass much less florid and rich than the low end of Americanbuilt systems. In addition they seem to prefer a very smooth high end which is underplayed in relation to the mid-range. In essence their speaker aystems seem to reflect the stereotype of the Englishman : solid, natural, and definitely understated. In reality, this is a clean sound, perhaps more so than in many of our speaker systems.

Within this context, the Leak "Sandwich" Speaker is a superior unit. It is especially fine and smooth in the midrange and upper mid-range. It is definitely worth listening to if you are in the market for a speaker system. F-28

#### PICKERING STEREO CART-RIDGE, MODEL U38/AT

The Pickering Model U3S/AT is a Stanton Stereo Fluxvalve with a white body and black stylus assembly. In common with the other well-known Stanton Fluxvalves, the Model U38/AT features an easily interchangeable stylus assembly plus that familiar but well proved body

## Only these FM Stereo Receivers have Pilot's unique signal-sampling multiplex circuit

You get the best possible FM Stereo reception because Pilor's unique signal-sampling multiplex circuit gives you maximum separation (30 db or better) across the entire audio spectrum. It is the simplest, most effective, most trouble-free circuit presently being manufactured for stereo demodulation. There are no troublesome frequency separation filters and matrices or extra controls as are required by other multiplex circuits. This is just one of the many features that make Pilor Stereo Receivers the perfect electronic "heart" for your high-fidelity system. "Patent Pending



PILOT 602M...30 watts music power...frequency response 20-20,000 cycles, ±1db...harmonic distortion 1% at full power...12-control flexibility...FM sensitivity 3 uv IHFM...wide band RF and IF circuits for undistorted reception at full modulation...6 inputs...5%" high x 14%" wide x 10%" deep. With cover... (Also available with added AM as Model 6025. Complete, 299.50) 24950



PILOT 654M...60 watts music power (IHFM mid-band rating)...frequency response 10-50,000 cycles plus 0.5 db or minus 1 db...hum and noise: completely inaudible (80 db below full output)...intermodulation distortion: less than 0.3% ...14 controls, including rumble and scratch filters...6 inputs...plus a fully automatic stereo indicator that lights on stations broadcasting FM stereo...5% high x 14% wide x 12% deep. Black and brass styling. With cover... 20050



PILOT RADIO CORPORATION, 37-46 36TH STREET, LONG ISLAND CITY 1, NEW YORK



Fig. 3. Pickering storeo cartridge, Model U38/AT.

design that many audiofans know so well.

This cartridge was designed to fill a very special slot created by the introduction of high-quality automatic recordplaying equipment in recent years; units such as the Dual 1006 Custom, the Garrard Model A, the Miracord Model 10-H. to mention just a few, really require far better cartridges than their predecessors. To put it another way, they will take full advantage of a better cartridge.

The major area of difference is in compliance. In the past, in order to meet the rigors of automatic operation, a curtridge had to be quite rugged and non-compliant. This was necessitated hecause the minimum tracking force acceptable for good performance (by the record-playing equipment) was 6 grams.

With the newer equipment it is passible to have tracking forces in the 2-5 gram range. Naturally this permits the use of a more compliant cartridge. In essence then, the cartridge has to be intermediate in compliance between the stiff older cartridges (tracking forces from 6 grams up) and the very compliant cartridges intended for non-sutomatic equipment (2 grams to less than 1 gram).

#### Performance

The results of our tests show that the Pickering Model U3S/AT meets its design goal and is worthy of taking its place beside the other Stanton Fluxvalves. In listening tests it revealed an unusually smooth response with a tight solid bottom end and a top end which drops slightly (its response is plus or minus 2 db from 20 eps to 15,000 eps which was the range of our measurements). Channel separation at 1000 eps was 34 db and the output per channel was 10 my (2 my/cm of recorded level). One of the outstanding features of this sartridge, if it is true to its line, is unusual ruggedness-a real work herse. In our estimation this cartridge is just what our estimation and cartain record player. is needed by the automatic record player. F-29

# KNIGHT-KIT A.C. V-T VOLT-METER WITH AUTOMATIC RANGE SELECTION

Measuring the characteristic of mudio equipment requires the use of a variety of equipment requires the two of a variaty at instruments, depending upon the parameter to be measured, but without question the most important is the a.c. vacuum-tube voltmeter. To measure frequency response one needs a signal generator and a volt-meter; to measure distortion one needs a signal generator, some form of filtering, and a voltmeter; to measure hum and noise, one needs a voltmeter; to measure power output one needs a voirmeter; to measure power output one needs a load resistor and a voltmeter. The andio signal generator comes a close second to the roltmeter, but in starting a home lab-or a professional one-the first instrument required is an audio-frequency voltmeter. And one of the first instrument of the first requirements of this important instru-ment is that it be accurate, consistent, and repeatable; while I db does not seen to be a great variation, it still represents approximately 10 per cent. The simplest a.e. voltmeter consists of

a do, meter movement, a rectifier, and a calibrating resistor—which is just what a VU moter is. But full-scale deflection of a standard VU meter is approximately 1.74 volts (such meters are calibrated so that without a multiplier, the 0-VU point in 4 db above 1 milliwrit arress 600 ohns, which is 1.228 volts, and the full scale in-dication is 3 db above the zero on the scale). Many measurements require much greater sensitivity than this—for example, the output from a phono cartridge, which is likely to be anywhere from 5 to 20 milli-valts maximum. Furthermore, the impedance of the standard VU meter is 7500 about, which is too low to permit measurements in grid circuits.

Consequently, some form of amplification is needed, together with switching facilities is needed, together with switching facilities so that a range of voltages from around 1 millivalt to, perhaps, 300 volts can be accommodated readily. Obviously, the essi-est way to obtain adequate amplification which will remain constant over changes of line voltage and the aging of takes, considerable negative feedback must be used, not only for these reasons, but also to provide accurate indications over a very wide frequency range. wide frequency range,

Heretofore, instruments with all of these characteristics were available only in labocharacteristics were available only in labo-ratory grades and at prices far too high for the average experimentor—no matter how scrious—to fit into his budget. The Knight-kit 83YU608 vivin, from Allied Radio Corp., fulfills all of these require-ments at a reasonable price—a hit over \$100—and in addition automatically sc-bets the proper range and indicates what lects the proper range and indicates what range it is set on. Figure 4 shows the external appearance.

#### **Circuit Details**

The Knight-kit vive consists primarily of a three-stage smplifier (with 30 db of feedback) which feeds a bridge rectifier



Fig. 4. Knight kit a.c. vivm, Model BOSUYER.

circuit which in turn actuates the indicator, which is a d.c. meter calibrated in a.c. volts and in db. The output of the rectifier is also applied to a sensing or trigger am-plifier which actuates a small d.c. motor to turn the range switch to the next step higher in sansitivity whenever the voltage goes below about 20 per cent of full scale, and to the next step lower in sensitivity whenever the voltage goes above about 97 per cent of full-scale deflection. An indiper cent of tuli-senie deflection. An indi-cator light shows just which stop the switch is on. Protoding the three-stage amplifier is a cathode follower to provide a high input impedance (10 megohus on all ranges). The ranges extend from 3 milli-volts to 300 volts full scale in 10-db steps. One other feature is the prevision of an amplifier output for feeding other equip-ment with a signal of 0.15 volts at fullscale deflection of the meter on any range. The volumeter section is flat  $\pm 0$  db from 50 eps to 500 kc, or  $\pm 1$  db from 20 ops




Fig. 5. Chassis view of Knight-kit automatic voltmeter.

to 2.5 me, while the amplifier output is within  $\pm 1$  db from 20 sps to 1.5 me at an output impedance of 4000 ohms. The instrument is enlibrated to indicate the rms value of a sine wave and the average value of any other wave form. Size is 10%-in, high, 7 in, wide, and 11%-in, deep, and weight is 13% lbs. Another form of the instrument employs

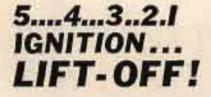
the same motoring circuitry but is manually operated in the conventional manner. This model is 83YU978, and costs \$30 less.

#### Construction

The instrument is constructed in two separate parts, as shown in Fig. 5, with the amplifier and metering section at the front and the power and sousing socions at the back, ensuring sufficient vontilation. Direct current is used on the heaters of the cathode follower input stage and on the first two stages of the amplifier, and the plate voltage is well regulated with a two-stage amplifier controlling two trindes as series type regulators Plato sapply roltage varies type regulators Plato sapply roltage varies less thas 3 rolts over a 20-per cent change in line voltage. Construction is simplified by the use of three printed-circuit boards—ane for the amplifier, one for the motor and rectifier invities and motor the television.

circults, and one for the trigger or sensing circuits

One calibrating control is provided for the amplifier, and once ant should not need to be changed unless a tube horns out. We have been essing this instrument for over a year and since we consider it our stand-ard we have had it checked three times ugainst laboratory standards with no (Continued on page 56)



## ...and UNIVERSITY LOUDSPEAKERS were there, chosen for the Lt. Col. Glenn countdown because of their high reliability as well as their ability to reproduce sound with absolute intelligibility over extremely high ambient noise levels.

Actually, University P.A. Loudspeakers may be found in virtually every major public address installation requiring optimum sound penetration, intelligibility and dependability—from Cape Canaveral (where they have been used in hazardous environments for all the astronaut and unmanned missile countdowns) and all the armed services for the most rugged military requirements ... to manufacturing plants, stadiums, emergency vehicles, concert halls and schools. Prices? No higher than ordinary brands1

Interested in high fidelity? Here, too, the quality of University products may be gauged by the knowledgeable professionals and discerning music lovers who own them—from concert violinist Mischa Elman, opera star Patrice Munsel,

the U.S. Navy (they chose University to design a high fidelity system to serve as their laboratory standard test instrument for loudspeakers) .... to



Cab drivers and company presidents! May we serve you? To discover how, MAIL THIS COUPON FOR UNIVERSITY'S NEW "SOUND PLANNING GUIDES!"

UNIVERSITY LO A Division of Lin 80 South Kensico White Plaim, Ne	ig-Tenco-Vought, Inc. I Avenue	8-5
	te new sound planning guide,	or guides, checked
Public Addre	es Catalog	
A POST OF REAL	de to Component Stereo High	Fidefilty
	E-page P.A. minual)-price, \$	
D Microphone i	Catalog	
NAME		
OCCUPATION_		-
ADDRESS	_	
CITY	ZONE STAT	F

AUDIO • JUNE, 1962

**RECORD REVUE** Edward Tatnall Canby state a freek

Bravo Torol Banda de Corrida de Codiz, Voldez.

#### Quarante-Cing 45002 stereo (45 rpm)

Darm it! It took me weeks to get to this isnovation because I don't have a 40 tpm player hanging sround any more. I finally played it via the inpet to my Ampex broadcast records—th 45 mone. Only one channel available. But anyone who has a standard record changer will be able to produce the proper sounds without any trachin. Twelve-loch, small center hole.

without any frauhie. Twelve-lock, small center hole. The new company ("Quarante-Chaq", prepagament Karnt Sonk, means 45 in French) has a brace of valid points. I guess. Sure, the quality can be superior with a groove cut at 45, at loart in the inner groove cut at 45, at loart in the inner groove cut at 45, at loart in the inner groove areas of the standard hig files. Yes, most LPs at 33 are now quite short (who sits with a stopwatch to time thees?) and thus the "limited" playing time of the twelve-lock 45 in practice isn't so different front the musi LP. (By the same taken, I most point out, the short LPs generally produce very little treathe in their inner grooves —and the long once won't fit on 45. anybow.)

Here's a 40 sample, an authentic bull-fight orchestra from Spain, minus bull and minus crowds. Quality seems jay fine, but I found the music by itself protty duil. The trampot keeps blowing elinkers.

#### EN AVANT, VANGUARD!

(Note: The Vanguard Recording Society, Inc. is one of our few all-purpose swall com-penses to remain successfully independent. Here is a heartfelt, though unpremeditated salute to the best-and the worst-on a nersotile label. S.T.C.)

#### Mochaut: Notre Dame Mass.

Perotin: Viderunt Omnes; Sederunt Princlpes. The Deller Consort, instr. ensemble. Vanguard BGS 5045 stereo

This is a splendid and important recording. This is a splendid and important recording though not the first for either Machaul, of the 14th entury, nor Perotin, the great man-ter of the "old art" of music at the turn of the 12th century. What distinguishes these exciting performances of the oldest church music in parts that we have—out of the Gobie period—the not so much style, which is always problematical is such anciently ob-scure relies, as the dedicated musical vigor-and accuracy with which the four men and their instrumental cohorts produce this quasiharbaric yet immensely complex and suphisticated art.

extend art. From beginning to end, this is no historical exceeds out a full-fladged performance of living music, though it is of a sort most listeners will not have imagined to have extended. existed.

The earlier Perotin is at the dawn of poly-voted music; the tones of a chant are enor-mousily stratched out, each held for minutes

(organum), while a powerfully dissonant web of vigorous, shart phrases is weven around and about in rapid motion. The Machaut Mass, the first individually composed work of the sort, is more sophisticated, the counter-point already elaborate in the independent resces, but the intervals are still inresty discontant, the votal progressions, often is outares and fifths, at first astenishingly "room,", until the sinewy same of these con-structions begins to tell on the ear. Both works breaths the Gothic spirit ; both are part and parcel of the Gothic cathedral instit, that considuation of humensity and infite detail, of saming strength and grinno-ing agliness (as in the gargooles, or the droadfully residuate senthings of helidire). Through recordings as convincingly musical as this, we can begin to see that mutte was, indeed, as alive in the Gothic time as was stonewark, svin though its traces were far isse enduring in the preservation. of the mort, is more sophisticated, the counter

#### Schönberg: Pierrot Lunaire (1912). Ilona Steingruber: Chamber Ensemble, Gosschmann.

#### Vanguard VDS 2108 storeo

A noble and worthwhile effort, this, to

A noble and worthwhile effort, this, to recard one of the landmark works of Town-thath Creatury music with the controversial and almost impossibly tricky "Sprechatimme", a vocal pari half-speken, helf-wang. It was an important experiment and, identity performed, it remains a most effective piece for sourane sole and a colorful group of sparcely disconant sole instruments. The Surrealistic text, exploring a weird clower world subconacious of the French, is of a sourt that is deliciously familiar to all of us, though in 1913 it must really have seemed a nightmare.

though in 1912 if must really have seemed a nightmare. There is lively dissonant counterpoint throughout, somewhat Impressionlette to be sure and brightly colored everywhere. Tech-nical powerhouse devices—rugues, inwons, passagaglin, the ineritable Schönberg wolts, is no way thicken up the lightly transparent technical powerhouse that is the new Schönberg work that can be needpied whole-beartedly for its musical expression without the heavy burden of "message". Hone Steingraber sings the sole part more than she speaks it. The old version with Stike Stiedry-Wagner on ancient Colombia was, I think, in better style.

#### The Virtuese Harpsichard, Vol. 2. Francois Couperin "la Grand." Anton Heiller, horpsichordist.

#### Vanguard BG 619 mono

At first thought it might seem nuwles to pick an outstanding Austrian harpstchoedlat to pick an outstanding Austrian harpstchoedlat to pick an outstanding Austrian harpstchoedlat harpstchoedlats are a tight class with rigorous standards of style and scholasship among themselves, the requirements of their instru-ment aven superceding the denands of na-tionality. The music itself, centering upon the 15th century, is an aid to much se attitude for the element nationalisms of that period wate precisely superimposed upon an inter-nationalism that embraced most of the Euro-pann art. pass art.

So-like every good harpsicherdiet (and very few planists), Hollier knows the Cou-

rin literature and is expert in the elaborare ritual of keybaard ornamentation it requires. The high-style music, so gentle and stuple in its tunes, so incredibly ornamental in de-tall (films the costumes and the art of the period) is no problem at all for him in the technical sense.

Only, perhaps, a certain conscientiousness of approach, an accuracy that is almost-but not quite-methodical, betrays a mind that is not French itself. It's a pleasure to listen to Couperin via Heilier.

#### The Silver Swan. (Gibbons, Byrd, Pilkington, Ward.) The Deller Consort. Vanguard BG 624 mono

<text><text><text><text><text>

Moreover, the Interpretations, motably of the slower works, seem newly occupite and out of the sense of the music. The famed "Silver Swan" of Gibbons, a piece of the most Impid bounty, in taken at an exaggeratisity slow craw), so vitrato-ridden that the marvel-ness (ithere because on one of the set ous Gibbons harmonics are scarcely under-standable. Why?

Lot me keip this criticism on a proper level-Deller remains a flas musician and his

invel—Dollar romains a flue innelician and his singers do nothing an gross as to sing in a flat or out-of-tune measure. The treable is not with their ears, but in the vocal sound likelt, plus the Dollar penchant for well-in-tended over-Romantifeiting. I should add that the microphone rateo its questionnable head here. A close-up record-ing of such a group can, as I know to my own cost, product an effect of poor ensamble that is exaggerated beyond the actual sound. Perhaps the Dollar Concort suffers from ill-advised microphoning. advised microphoning.

Boch: Cantatas No. 31 "Der Himmel Jachtl," No. 70 "Wachet, Betet," Felbermayor, Kmentt, Mayer-Welfing, Wien, Berry, Foster) Akademie Choir, Vlenna State Opera Orch. Prohoska.

#### Vanguard BG 615 mono

Two lovely cantatas done up in full-blown Anstrian style with top Austrian talent in the load parts and the sobly wabbly Akademia

Choir in the choral portions—you can't gas wrong here, though us in all contains per-formances there are moments of less than ideal realization of the now-fifficuli music. Somebow, the Akademie's multiple vibrato dees not aften seem to annoy' the fine non-dicinable and carnect sincerity behind the singing (plus the solid istrumental support in this mort of music) makes the sense clear, the somewhat heavy Austrian approach seems appropriate in the listening (one is grateful for the absence of the driving dynamics beard in U. S. performances. in U. S. performances.

#### Purcelly Four Suites for String Orchestra. Chamber Orch. of the Hartford Symphony, Fritz Mahler.

#### Vanguard BGS 5032 storeo

Vanguard's recordings generally are on work a high layed that I hate to report to criticism, but here it mems necessary--net everyone can be perfect all the time. Outwardly, this is a fine project and worthy. The Purcell Bulkes are polynamity superb music, namatched in the entire musi-ral literature of the period. The chamber orchestra is of the right size for their pro-jection, the acoustics are lovely and the re-cording is superb. cording is superh.

Section, the scatter light case for their pro-section, the scatter light case for their pro-cording is super.
Only the performance is wrang—very wrong. Here is the sold, pre-"nuthentic" style of playing, dating back to the turn of the century and apparently handed down to Mr. Mahler and his municians unchanged, the municitish blinders—as if actiling bad hap-pened in the hast fifty-odd years i Outra-grouply wrong "French" dotted figures, played is foklowski. That aid-fashioned conviction that all sech "uncient" music, when rapid, should be played with a pounding, marcetie bent, minus played with a manneced "ush", out of the Eighteen Ninetics.
Let's any quickly that those who aren't preducisely conversant with "old" music ton a hundred thousand or as records) will peaked be wide open to the sternally levely blandisting and for a manneced "ush".
The fugiting style had better stay away. They'll hall, or simmer, or metely be an-noved, at Mr. Mahler'e musical blinders.
The four Suites, All derived are from Pra-cel's stage works "Abdelaver," "The Married Bast, "The Gordian Knot United" and "The birth themes for Benjamin Britters's "Yaung Ferson's Guide to the Orchents".

Italian Music of the Renaissance. Choir and Soloists of the Polifonica Ambrosiana, Mona, Gluseppe Biella.

#### Vanguard BG 623 mone

This is perhaps the worst blooper of a disc of its type since the Iralian monstroalties of early music that Vox brought out years

of sarly music that Vox bronght out years ngo-mail recently released. It is not mercely that these Italians, like so many of their colleagues in the insinces sing the aid music in super-Caraon style, like a drinken chorus from "It Trovatars", cut of a very previating opera house I They have a right to their own conception of "Renal-ance" style, even if it is indistinguishable from salami-opera. What really contains in that these performers sing outrageously out of inde, as well as with a slifesting, vibrato ridden lark of cursenble.

inno, as well as with a slithering, vibrato ridden lack of ensemble. Skylo is one thing, plain samioni scenary is another. The first short unaccompanied item on this report flats virtually a whole tame in a couple of minutes. The succeeding numbers continue to sag dismaily, as though the singers had never so much as heard a chord in proper tame. Two of their harmonies or are.

Since my own charal group of American manateurs one sieg this same sort of music for a half hour or an without pitch deviation, rm in a position to smort with horror. I 10 001

#### True Religion and Other Blues, Bollads and Folk Songs. Erik Darling.

Vanguard VRS 9099 mona Vunguard's unique folk music program has en enormously supcossful, and on both Been |

sides of a very narrow line, that which di-vides "authentic" folk music from "popular." Indeed, the special Vanguard virtue is to walk this line straight down the middle-though some critics will push the company offside, according to their points of view. The outstanding Vanguard break through in this fushion was with the fabelous Weavers, who midde big-time all over the place. But others have followed along, including the now-famous Jean Bacs (who leaves me cold as far as siviling is concerned). far an styling is concerned)

Throws Joan back (who leaves the cold as far as styling is concerned). Durling is nearer the pure side of the line than some, but hall go far. No double base on this disc, which is these days is an indication of purity like the drives snow. But the peculiarly name, eccounting, housing Darling drive, right sat of the monotains vin the big city, will carry anybedy on to realms of pleasure, pepular or otherwise. Banjo and Twelve-atring guitar, too. What is most pleasant about a Darling ses-sion like this is the gently scenaric eastre that emerges, within the bighty individual Darling style. He doesn't actually take off his famous colleagnes, from Lead Belly to Woody Guitarie and Blind Sonny Terry. They seen to peop requisity over his shasher as he sings, dendpen. A real master of style this

be sings, deadpen. A real master of style this

#### The Greenbrier Boys.

#### Vanguard VRS 9104 mono

Here is Vanguard niming ever so discretely towards the big-time, on the heels of the Weavers. This one features a modest but un-ministakeble double bass. 'way down on the bottom. On juke heres it'll boom predictably. On home hi-fi systems it gets out of the way very nicely.

very nicely. These three wry-faced city bays are mimin' for fame, but they stick fairly well to the authentic school of thought. One of them does the solon, in a suitably hill dillyish tone of voice; the others harmonize now and then and all of them play-hanjo, unmedolin, guitar --with axtreme experise. Au old-fashioned fidder joins in once in awhile. Probably an-other college bid

Dudner joins in once in awais. Preensly an-other college kid. Anthentic or na, the main trathle with this disc (and its best juke box appeal) is a certain sameness and duliness. Most of the tunks are preify sapp, though well deceased out in the playing and singing.

#### Shoshana Damari, Orch. conducted Elyakum Shapira.

#### Vanguard VSD 2103 storeo

Vanguard's Israeli department is a lively Vanguard's Israell department is a lively one. This fetching contraits sings a cross-section of current Israell production with one of those new-style Israell voices, combining the timelees Orient with remnants of the West, that have already endeared Israell pope and fais music (the same thing, more or less) is world-wide listeners. She sings londly and through her nost, a thin, brillingt tone color without vibrate, utterly unlike the sufficient Western-trained voice, whether night club or opera style. opera style.

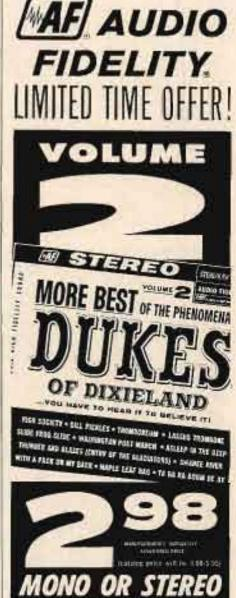
opera style. The music, attil anty half consolidated, al-rendy has a distinctive Israeli flavor as mort listeners hnow, whether it is sheer oriental (ro drama ar life sounds), ar muchaiscent of a central European cafe, vaguely Hupcarian or Vienness or Bussian, or even the most sur-prising Israeli style, a type of tune-and-har-mony that distinctly sounds like the best Efizabethus English, ever so pars, All these varieties are here represented, in the some rhat reacondir suprester Hebrew of Damart. what raiscously aspressive flebrew of Damari, Guitar, circinets, familions, a heterogéneous collection, ara her accompaniment.

#### ODDITIES

The Definitive Plano-Famous Composers Play Their Own Music; Famous Planists of the Past.

#### Telefunken TH 97009, 97013

Here is the famed Wette-Mignon player pinno again, and some of the anne pinno "robs" that Columbia transcribed on early LP more than ten years aga. Different modern piano, different recording, and the direct comparison of the numerous resilications that overlap in those secondings-Debusy played



MORE BEST OF THE DUKES OF DIXIELAND, VOL. 2 Tremendous public demand for AUDIO FIDELITY's special 2.98 offer of The Best of the Dukes of Disiefand (now a collector's item) has stimulated this new release at the same low price! But the offer is limited! BUY NOW AND SAVE UP TO \$3.00.

Mono-AFLP 1964 . Storeo-AFSE 5964



Audia Fidelity Records are produced with true Stereophonic Curtain of Sound recording technique and the highest standard in high fidelity! AVAILABLE AT YOUR RECORD SHOP, DR WRITE TO:

AUDIO FIDELITY, INC., Dept. AS, 770 Eleventh Ave., New York 15, N.Y.

by Debnese, for example—will make an al-fording study for these who still own the old out the same. The differences help is to under-while Mignon system as perfected back in bot and put to work taking down the grant on each each of World Worl. The withe Mignon was a more recording that to be in the state of the same of the perfected state of the same of the same of a perfected state of the same of the same of a perfected state of the same of the same of a perfected state of the same of the same of a perfected state of the same of the same of a perfected state of the same of the same of a perfected state of the same of the same of a perfected state of the same of the same of a perfected state of the same of the same of a perfected state of the same of the same of a perfected state of the same of the same of a perfected state of the same of the same of a perfected state of the same of the same of a perfected state of the same of the same of the perfected state of the same of the same of the perfected state of the same of the same of the perfected state of the same of the same of the perfected state of the same of the same of the perfected state of the same of the same of the perfected state of the same of the same of the perfected state of the same of the same of the perfected state of the same of the same of the perfected state of the same of the same of the perfected state of the same of the same of the same of the perfected state of the same of the same of the same of the perfected state of the same of the same of the same of the perfected state of the same of the same of the same of the perfected state of the same of the same of the same of the perfected state of the same of the same of the same of the perfected state of the same of the same of the same of the perfected state of the same of the same of the same of the perfected state of the same of the same of the same of the same of the perfected state of the same of the same of the same of the same of the perfected state of the same of the same of the sam

<text><text><text><text><text><text>



### WHAT GOES ON UNDER THIS COVER IS YOUR BUSINESS!

The view above, of the disassembled Neumann U-67 condenser microphone, is one of the rare occasions you'll have to inspect its inner assembly... (unless you can't resist the temptation) because the U-67 operates virtually service-free. Reasons why? Design innovations perfected after 30 years of extensive research. Here are a few:

TWO MYLAR® DIAPHRAGMS/Polyester foil with evaporation deposited gold, forms each of the two disphragms. Its effective resistance to heat, moisture, and aging, gives it longevity far beyond the limitations of commonly used materials.

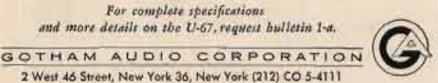
PRINTED CIRCUITS/Shock damage and in-stability are not for the U-67. Printed circuits are used where advantageous.

**GRID CIRCUIT COMPONENT PROTECTION/As** a safeguard against humidity, all input components are encapsulated in high resistance silicon compound.

EF 86 TUBE/"Garden-Variety" plug-in EF 86 tube, replaceable by user, achieves outstanding low-noise performance without microphonics, Tube socket is of Tellon.

To such developments add the most versatile operating facilities ever built into one microphone ... switch controlled directional characteristics (all three patterns), voice-music bass cut-off switch, and overload protection switch for extreme close-up miking. These separate compensation possibilities and its foolproof construction, make the U-67 the most functional and the most desirable studio microphone available. Professional net: \$435, at your franchised professional equipment dealer.

For complete specifications and more details on the U-67, request bulletin 1-a.



2 West 46 Street, New York 36, New York (212) CO 5-4111 In Canade: J. W. Wasds & Co., Box 158, Dan Mills, Ontaria

Chono: MLS/10/ This is a repeat performance, if I remember well, a batch of old writzes done up in an annawal fashion by a staall zole ensemble of atrings, in place of the usual large orchestra. Alexander Schneider is the impression for the occasion and the main worker, too. He place all the man. In fact, I can't flutre how the other dis-tinguished modelant managed to svoid atter borednes—Felix Gallmir, Walter Trampler, Paul Walte, and Julius Levine on the double hass (no citla). For hundreds of measures all may of them get to do is the last two thirds of the waltz cose-pah-poh. Just pah-pah, pah-pah, ad infinitum, over and over again, while the heiling Mr. Schneider plays the waltweeproper. waltzes-proper.

Except for the two Johann Stranss wallzes ending each side, the music is unfamiliar, the Lanner pieces sounding rather Schubertian, though he was called the "Mosart of dance music" according to Columbia's notes.

#### The Magic of the Bells.

#### Mercury SR 90189 storeo

I grabbed this one experity, knowing Mer-enty's perchant for extraordinary sound ef-fecta-T expected a battery of ringing-of the-changes, etc., maybe Bussian, maybe British, maybe out of an Indian tomple or something. I dim't look closely enough at the label. All you get have in a lat of rather sanctimonious hymns, honneed out at ultra-close range-you can see the whiles of the bell-ringer's eye-balls-on the Laura Spellman Rockefeller Memorial Carillon of the Biverside Church in New York.

The fi and the steres are terrific. But the normal sound of these hymns is received from afar, down helow, and so intended; this closup is a tonal distortion equivalent to closetup is a tonal distortion equivalent to standing inside a brace of organ pipes during a full-organ perovation. Maybe the thing to do is to jack up your loudspeaker suto the read and play byzans for the molghbors. The more distant they are, the better. (Come to think of H, there's a stready coss-mercial demand for bell records, to be played became large bundersakers installed in little

through large loudspeakers installed in little pipequeak church stoopics. Mercury may well elena up on this one t

#### **BIG COMPOSERS**

Stravinsky Conducts Stravinsky-The Firebird (orig. version, complete ballet).

Columbia MS 6328 sterea (mono: ML 5728)

Stravinsky Conducts Stravinsky-Petrouchka (1947 revision, complete ballet).

Columbia MS 6332 stereo (mono: ML 5732)

Igor Stravinsky Conducts, 1961. (Move-ments for Piana and Orch., Double Canan; Epitaphium for Flute, Clarinet and Harp; Octet for Winds; L'Histoire du Soldat.)

Columbia MS 6272 storeo (mono: ML 5672)

(All above with Columbia

Symphony Orch.)

Columbia is conny-hos been for a long time Back in the Thirles the company izonal 75's with Stravinsky conducting his own works -1 sull have some, including the free "Histaire du Soldad". Briefly animanessered by BCA, Columbia biled in time and grabbed the composer back, though presumably BCA didn't appreciate his lark of soles on his first Statistic and has part former 80. These three are only a few out of the prise resentary the Columbia habit can sport of this over-predict composer, who now makes (Continued on yang 56) Columbta is conny-hos been for a long

(Continued on page 58)

## Setting the Stage for Grand Opera

#### Reported by: R. KATZ\*

Recreating the stage settings and effects enhances performances for this opera lover

The "Teatro Internacional de Horwitz," presents performances of the world's greatest operas by the world's most renowned artists. It represents the enlmination of a lifetime devotion to opera by Robert Horwitz, who ereated an "opera house" in the basement of his Philadelphia home.

The only "live" performer in the Teatro is Robert Horwitz who narrates the libreito. All of the 10,000 performances in the repertoire are recorded. The unique feature is that stage settings, lighting, and effects are meticulously reproduced to simulate the realism of the original performance (see Fig. 1).

Included in the repertoire are nearly all of the recordings of Enrice Caruso, Jussi Bjoerling, John McCormack, Nelhe Melba, Alma Gluck, Titta Ruffo, Maria Noneth—in fact, many of the great opera recordings made in the past 50 years. Some are so rare that no more then twelve cuts are in existence.

The audience arrives to receive a warm welcome by the Horwitz family. They are escorted through a pine-panelled door bearing a plaque inscribed "Teatro Internacional de Horwitz." Descending a staircase along a velvet rope, they enter the Teatro itself. They are presented with specially prepared and printed programmes, and shown to red plush theatre seats, heneath walls sindded with photos of opera "greats."

As the audience settles back, the orchestra is heard tuning up. Suddenly there is silence. The lights dim, and recorded applause announces that the conductor has stepped up to the pedium, and the performance is about to begin.

Robert Horwitz steps into a spotlight in front of the stage. He welcomes the andience, gives a brief history of the evening's opera, and outlines the action of the entire plot. The spotlight fades. There is a rustle of anticipation in the audience.

As the first bars of music swell through the Teatro, the gold-braided, red-velvet surtain rises on a miniature stage. The stage lights come up on a precise replica of the stage of New York's Metropolitan Opera House, The scenery is changed during intermissions. All of the light enes, set enes, curtain enes, and so on are listed with detailed accuracy on a stage-manager's cue-sheet. Every performance is timed so that lighting and other effects occur at the proper moment. Horwitz, with an assistant, operates these effects from a control board.

The range of effects is unusually varied: the net can be made to appear wreathed in flames; fog blows across the barren heath where three witches await Macbeth; snow falls on Mimi and Rudolpho's Paris in "La Boheme"; rain, thunder, lightning, night and day enhance the realism.

The scenery is built to scale in meticulous detail. Photographs of sets in the world's major opera honses are used as models. Nothing is omlited. If antique furniture is called for, careful replican of each piece are painstakingly carved, painted, and upholstered by hand. A magnificent chundelier has been assembled.

The stage was completed in 1951. Since preparation time is so great, the number of performances is limited to four each season. Also, an operatic "surprise party" is given annually. The "surprise party" is a potpourri of the rarest selections from the Testro library. This season's "surprise party" included a performance of Act II, Scene 2 of "Manon Lescaut" by Puccini, for which the chandolier was made.

The Tentro's 30 seats are always reserved long in advance. There are long waiting lists of persons who wish to attend performances. Requests arrive as much as nine months in advance of a performance. Many offers of payment are received and politely refused, since the Tentro does not charge admission.

Horowitz's equipment includes: two Electro-Voice Aristocrat corner encloances each housing 12TRXB speakers, a pair of H.H. Scott 222C amplifiers, and the new Empire 980 arm and cartridge. Naturally the performances are "sterce."



Fig. 1. Closeup of the stage.



Fig. 2. Robert Horwitz (R) confers with the Teatro's Musical Consultant, Bob Mayer (L), and Ben Cohen (center), who co-ordinates the theatrical fabrics. Note printed programme.

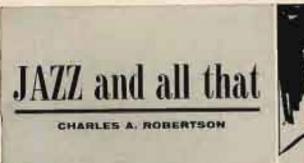


Fig. 3. Bob Horwitz Introduces a selection for the operatic "Surprise Party."



Fig. 4. Now the performance! To the left of the stage is a life-sized photo of Arture Toscannini, who appears to be listening intently, and directing the opera in progress. Note the glass-enclosed turntable.

<sup>\*</sup> Another opera lover.



#### Sonny Rollins: The Bridge

#### RCA Victor LSP2527

Bridging the river of ink which started to flow when Sonny Bollins went into voluntary flow when Sonny Bollins went into voluntary sectnsion is a lengthy task, so there should be no regrets over leaving the printed page to become immersed in the waves of sound inspired by his watching changing tides on the East River. In colderation of the tenor-man's entry into the BCA Victor fold and return to performing in public, George Ava-kian sounds up the whole story in the liner notes, with suitable references to the sym-bolic choice of the Williamshurg Bridge as a place to practice in complete freedom. While place to practice in complete freedom. While bouquets are tossed to the jazz reporters for covering the event accurately, no mention is made of those skeptics who expressed doubt that the announced subinities would be deven a year. Rollins surprised quite a few absorvers of the jaxs scene by keeping an un-broken silence for more than iwe years, in spite of spirited bidding from record com-pandes and numerous invitations to appear in connect.

spite of spitted highling from record com-panies and numerous invitations to appear in concert. Also considered unworthy of notice are allegations that Railins simply became miffed because of all the publicity bestowed on John Coltrame. Ornette Coleman. Eric Dolphy and the rest of the newer jaxs abstractionists. As its efforts helped found this school of im-provising, it seemed sufe to assume some re-sentment on his part at the amount of at tention being gives late concers. He would emerge from biding, according to an per-sistent rumor, as soon as he worked out something advanced enough to have nearest rivals stranging in his wake. This theory extincted momentum after his pligrinances to the pointrian walkway on the bridge near bis first return engagement at a New York jurns club drew the curious in drovas. Railina gain upset all the guesswork by proving conclusively that his reasons for inking a rest were exactly as claimed. Instead of plot-ing strated in accound. Instead of plotconclusively that his reasons for faking in rest were exactly as claimed. Instead of plot-ting startling instructions, Rollins used the interval to consolidate his forces, reexamine earlier work, and is striving to attain stylistic perfaction.

The big news about the quartal's first studie trip is the new mark Rellins sets as a player rather then may claim the group might make to being more "far act" than the ockt one. Not that anyone can say originality and an adventurous spirit are lacking, as guitarist Jim Hall and hassist lieb Cranshaw

guitarist Jim Hall and hassist Mob Cranshaw turn up fresh ideas almost constantly. Noth-ing is done simply for shack effect though, and creating fits into the over-all design. Only Rollins knows how nurrow a victory the bridze's filessic symmetry won over the more contamporary shape of Wall Street's skyscrations, but the title piece clearly indi-entes where the decision went. Long grace-ful cheruses of 24 hars, plus street that the imagination along, will enable even that instruers whose constitutions are not quite an hardy to ascend to the same vantage solar, looking downstream at the Brookirs Bridge. looking downstream at the Brooking Bridge, For from being the first creative artist to maccumb to the powerful attraction of a bridge, Bollins is one of a notable list which includes the port Hart Crane, who viewed the same panorama from Brooking Heights, Sach structures never figural prominently as sources of jazz inspiration until now, but Bollins sources to have learned a lasson about form that will be studied and copied extenstively.

That Rolling always held form in healthy respect is apparent in his earlier recordings,



stage of development should not be placed in secondary position, Improved breath control accordary position. Improved breath control was pursued through regular exercise all during the vacifical period, resulting in ac-commined dividends which pay off in this re-carding. Because of increased facility and greater command of his horn, complex blass become incid and are more easily necessible to the llatener. Along with Miles Davis and numerous ofher modernism, Rollins emulates Lonis Armstrong's passion for physical fit-ness, and the popular image of dissolute jars musicians is no longer valid. The majority to be the sent condition throughout the year thas more basched players do out of Sanaon. than many baseball players do out of season. Although Rollins does his thinking in the

Although Rollins does his thinking in the post-Farker idiom, he bridges the gap in tonal raises to resurn to the standards set by much fully resunded masters as Coleman Hawkins and Dos Byss. Just because Parker's ideas and techniques were smaxing enough to be given priority is no reason for his followers to believe their own efforts con survive the handless of unpleasant tons. Bollins is before equipped than ever to get a measure across equipped than ever to get a message across, and does so without straining his voice in the rule enteries and atrident sounds con-stantly being practiced today. Periarge the most remarkable example yet of his baumase tomal range is set forth on a song Billy Holiday introduced. God Bless The Child, in which phrases are driven home with rivering-gun force or caressed with the tendermose of an Initial Contraction of the second second

Do Semething To Ife. Even though the quarter is admirably fitted to bridge any of the various jazz atreams a match continues for the right drummer, as the two heard alternately on this recording are no longer members. If Bollins over visits Los Angeles, he would do well to give Frank Butler a trial. And if BCA Victor wants to be adventurous, engineers might he detaffued over the second down of the second the to set up steres equipment and record the group after midnight on the bridge itself, before sepiring tenor players stake out chains to all the reheareal space.

#### Oliver Nelson: Afro/American Sketches **Prestige Steres 7225**

Although the charge of fuddhmi is often leveled against juzz fass, they are nowhere near as avid in purmit of Intest fushions as the record comparies. A fass label unable to offer an album with Africa in the title is out of the running these days, and so are some of the burried productions already on the shelves. This latest arrival is admittedly destined to match the transit in the lessin the shelves. This latest arrival is admittedly designed to match the tzend, but the lessin in groupraphy paver interferes with juzz con-tent. A little more than a year ago, Prestige approached Oliver Nelson with the idea and avercame some relactance to accept the as-cignment by presenting him with shout fifty LPs of tribal ceremoples and other ethnic matthes of study, Nelson reached its same conclusion as just musicians who have trav-eled and worked recently in Africe. It was crident that European influences had pene-trated into the most remote activeries, afreident that European influences had pene-trated linte dan most remote settlements, af-feeting needly every musical activity except the traditional nutive drumming. Even the link between the rhything of Africa and American jazz is more tenuous than meat historics of fake try to make out, which may explain the failure of some attempts on com-bine the two. By splitting the suite into seven

episodes, Nelson lets each country carry the burden in turn, calling on his African sources mainly for contrast and to extend the usual

burdan in turn, calling on his African controls mainly for contrast and to extend the usual lig band framework. One story going the rounds has Nelson hinding up an exits man on each key instru-ment to make certain the archestra would be fully staffed. Instead of waiting to be called, asveral sparse appeared at the first session and were put to work with sverynas-cise, swelling the ranks to twenty-one. The debit on Prestigo's ledger is a big goin for purchancers of the storeo version, even theogh only seventeen men were bited for the two remaining sessions. Whether accidental ar net, among the antral assets are a full action of french horns, and cellists and flatists is pairs. Only the two opening parts are devated to Africa proper, but Ed Shaughnessy ous Ray Barrette continue their dram, conversations whenever necessary, with a rhythmic axist from hanalist Art Davis. The infinence of durincy Jones turns up both in the writing and the choice of several regulars from his band, including Patti Even, Molbs Listen and Julius Watkins. Shering nois honors with Joa Newman and Jerry Dodgien, the leader alise-neates and the parts are develop in the seven and and the parts is prove the Julius Watkina. Shering note honors with Jod Newman and Jerry Dodgian, the lander alter-nates on alto and tenor sax to prove once again that America can be proud of the blace. If everyone who likes a touch of early Ellington, big bands, or musual risythm pat-terns buys the record. Nelson may get another change to here twenty musicians. He certainly descent to ship ables is a real steam. deserves it, as this alhum is a real steree frequire.

#### Eddie Condon: Chicago And All That Jazzi Verve VSTC266 (4-track UST tape)

They islevision shows over had a happier sound than this remains of Chicago stalwarts last winter, and the historic event is well worth preserving slongside Biverside's return to the city in the "Living Legonds" sortes. As a good thirty-five years have good by sluce the famed Oreh assistant, even the enra of the famed Orch messions, even the enra of television reviewers are attended to the music and no one bothered to point out that Mc Kouste-Condon Chicagoans were the anger young men of the day. If Eddle Condan now becomes enraged at the mederitate, it is usu-ally because they are too gented or overly intellectual. As for the angey young mae of today, he has only bimself to blame for first showing the way by meaning attacks on the drawing of the time time and the bustions of dreariness of pop innes and the bartlons of Tin Pan Alley.

dreatiness of pop times and the bartious of Tin Pau Alley. Jack Teagarden and Pes Wee Euseell missed the Chicago accelent, only joining the gang after it moved to New York, which may explain why neither is known to get sud at anything or anylacity. Teagarden's transhene playing would rase the Walls of Jerizho without a drop of blood heing shed, and his vocals are world-wary enough to queff all sounds of untile. Ressell's most visient action is to trust the Ghinness of thread on which a clarinet phrase can have and uss plange to diaster. Together they have samed the right to be use the Ghinness of thread on which a clarinet phrase can have and uss plange to diaster. Together they have samed the right to be neutanted for a joint award of the Nobel Prize for Pence. The recording session tools place way past mininght, after rehearsals but prior is the show, and everyone concerned enjoyed re-laxing and et sight of the probing ennous eye. The chorness are a little longer, spiritz lighter, and the sound a whole lot batter. The four-truck stereo tape gives a good blue of when the print of 107.

lighter, and the sound a whole lot hatter. The four-frack steres taps gives a good like of what reliavision nudio should be like by 1977, but why wait! Four or five minutes of unused tape at red and can be filled by copying No-body's Sweethand Now, China Boy, or another original version to complete the prostam. Bud Freeman, Bob Haggart, Homer McFart-land, Gene Kruga, Jee Suffern, Lil Arms-strong and Blomann Seeley also put is an appearance, and Bay Hall is credited with handling the date.

#### Cannonball Adderley: In New York Riverside Stores RLP9404

Riverside Storac RLP9404 Becent changes to Camoskall Addestey's personnel brought in two new messbers, evol-ing the ranks to sextet also and adding a distinct international flavor to the old quiu-tet's sound. Always one to go direct to the source, the lender stops into the role of cos-mopolite by placing the waits division in the hands of Joe Zawinul, a planist horn thirty years ago in Vienna, where he begins studies at the Connervatory at the age of seven. As

<text>

acts as a benevolent bost, introducing each number in this location recording at the Village Vanguard, and engineering bonors go to Ray Fowler.

#### Kay Starr: | Cry By Night

#### Capital Stereo ST1681 Gerry Wiggins: Relax And Enjoy It **Contemporary Stares 57595**

Contemporary Stores 57595 The singer who refuses to heed her planist's advice had better beware, as no keeper criti-cism can be gained from any source. Gerald Wiggins has worked as Kay Starr's accom-panist for more than a decade, taking time out to assist other alagors on records and to cosci. Marilyn Monroe for vocalist roles in films. When they worry about success or mak-ing the top forty, he undoubtedly urges each one to "relax and enjoy it." And like many of Miss Starr's regular fans, he quite possibly suggested a change of pace of the sort ac-compliance an her latest offering. Instead of the broasy style and careful arrangements used before large audiences in clubs, the stoger the brussy style and careful arrangements wed before large audiences in clubs, the stager works with a skilled jass neurot and directs her sentiments at the select listoners grouped in any living room. The songs all deal with unreguited love or errant lovers, and Mine Starr calls on persuasive reserves to make believable such themes as More Than Tee Know, My Kieda Love, and Pm Alone Because I Love Yok. Manny Klein plays subdued, nuted trunspet is the background, and Ben Webster's tenor aix unfolds a lyric plaint of Lover Man. But Mine Starr's first concerns soons to he pleasing the actual art of her planiet, and the result is a highly remarkable album. album.

alhum. Wiggins transports his talents as accompa-nise over to trio dates, showing a knack for an unexpected turn of phrase and never allow-ing passages to become too florid. The group beand here gets together at add intervals, when Nelson Riddle frees Joe Comfort from playing bass on studio jobs, and drummer Jackie Mills vacations after towing with Harry James. Wiggins carries with him a vocalist's preference for tasteful ballads, and the unexpected aleo turns up again in the choice of tunos. General lenghter would be bound at any jaxz club following a request for Ethelbert Newin's Noroises, but Wiggins indulges in this favorite of cell-approxing indulges in this favorite of self-approving amateur pianists without waiting to be asked. Nobody is likely to laugh either, as a swinging corrective quickly streightons out the popular impressions that the piece was meant to limp



Somewhere Norse of the 60th parallel a hearty breed of men reign supreme. A good part of their fame was built upon their devotion to duty and their ability to tell the farce from the treet. America's Audio Desiers, another hardy breed, are continually searching far and wide to find the best buys on earth for their stereo high I'delity oustomers. Such is the case with the MAGNEFON stored tape recordar manufactured by LUXOR in Motala, Sweden. This is truly one of the finest values ever presented. Realistically designed to perform all of the important functions without unnecessary frills the Luxon-MAGNEPON is carefully coaffed to stringent engineering standards. In many respects, the LUXOR matches the performance of machines literally costing twice as much. It is available for \$279,00 in every good Hi-Fi-Teepee in town.

	@ 1962 AMELUX ELECTRONICS COM.
THE MAGNEFON BY	And Please write for illustrated descriptive brachure Amelux Electronics Corporation 60 East 42 Street + New York 17, N.Y. Please send your free brachure to
MOTALA, SWEDEN	NAME
Sole U.S. Distributors	ADDRESS
AmeLux ELECTRONICS CORPORATION 60 East 42 Street, New York 17, N. Y.	CITYSTATE

along. Crediting Tatum as reigning influence, Wiggins keeps technical sisplays from ob-scuring the melody on The Lady Is 4 Tromp, and My Reavi Stood Still. Blue Wig, the lane original included, manages to sover territory from Monde Lus Lowis to Theilonious Mank, loy Du Nana's fine recording makes relaxing to enjoy the trip no trouble at all.

#### Sound Effects, Volume 3 Audio Fidelity Stereo DF\$7011

A sound offects library can never in too large, Just because the catalogue lists a cer-trin item is no gunzantee that the recorded effect will slip undetected into a given dra-matic sequence. As sound in its purcest form rarely fits human situations, this third vol-ume of selections from Andre Fidelity's li-brary consists mainly of sounds beard appinst a natural or realistic background. The sitem of a passing police car mingles with other traffic noises and the close up click of pedes-trian node. A hattery of idelatype mechanise rattles away among all the other activity of

a hasy newspaper office. The squal of cortured metal enterges from an artial machine shop, and the various clock interfudes include a visit to a enckos clock shep. The biss of a welder's forch is proceeded by the bisst of an air hose and the heavy cranch of an acctrisme cylinder being moled across a tonacceptione exhibite being molied access a con-rrete floor. Bainfall comes accompanied by thunder, atty traffic, or the onlot rustle of treas and underbrack. The Aberdeen Proving Ground is the satting for pistol, rifle, machine and artiflery fire, right down to the final impact of buildets striking the tragets. New York provides several strett scenes, not the heast of which is a solwary journey. Amount the focuration effects are a

least of which is a subway journey. Among the forty-five different effects are a dosin or so examples of objects recorded with out conflicting noise from other sources. But even these relatively pure sounds are subject to such acoustic variables is room condition, microphene placement, and the nature of the equipment used in presenting and plachack. It is easy in see why the work of a sound effects man never suds. If complete accuracy was the rule, just keeping track of all the



the furntable and the "locked in speed" of the synchronous motor. The low, low rumble

characteristics of the 412 can be understood by referring to the electrical guivalent diagram of the

412 shown here. This diagram illustrates how the double belt drive system actually provides a series of low pass filters rumble filters. These built-in mechanical rumble filters eliminate the need to use rumble filters in your amplifier with their resultant restriction of the low frequencies in playback

100.00 Fue

STATISTICS.

Dist.

And, the double belt drive allows more

flutter characteristics of the 412.

Complementing these two features is a robust, sturdy overall design en-hanced with an 8 lb. aluminum-filled turntable. The entire belt system of

the 412 is hidden from view, coupling professional performance with appearance acceptable to the most discriminating. The 412 exceeds all professional stand-ards by at least 100%. Each 412 is indi-vidually tested and a graph of turntable performance is included with each unit. No wonder the 412 is the most sought after turntable. Priced at \$95.00

TRUMP.

Column .

- mar

Carlos II

Available in Kir Form (412-1K), 574.95



BURGER CONTRACTOR

assorted timepieces would be a careet in R-wiff. Not even Sidney Fray is spit to carry antianticity gaite that far, but the choice of antidet matter he presents here is wide enough for any practical purpose. At least, the artificial devices used as eften on malle are vasily improved upon. Outstanding are the changing of blackemich's hammer on savil, a Model "T" Ford is action, a freight eleva-tor and Navy alarm burrer. The stores effort is some cases is quite tricky, turning up as a trings benefit from the hathground while the central scend reinding astimute. the central sound remains stationary.

#### Franz Jackson: Jass, Jass, Jass Philips Stereo PHS600-013 Franz Jackson: No Saints

#### Pinnocle PLP102

Piencic PLP102 The personal activity of Franz Jackson as recarding engineer in behalf of his Original Jack All Stars is finally paying off on other had behalf of his Original fact All Stars is finally paying off on other had behalf of his Original fact All Stars is finally paying off on other had behalf of his Original fact and the Initial Hat of Philips releases in his country, the band will be represented and the Initial Hat of Philips releases in his country, the band will be represented and the Initial Hat of Philips label over here, and Mercary will recoive wider dis-ribution all over the world in turners. Mercenty recorded the All Stars set about three years age, but apparently only a full-scale morger wild (car it loose. Playing in a smallo path the hand on its best behavior, and the pee-ral exuberance is belew the level reached an Action's recording at the Hed Arrew had behavior's Dou't Forget A's flave, a tribute backson's recording at fine Hed Arrew had behavior's Dou't Forget A's flave, a tribute backson's recording the andied the on Carwer had Lee Swing. Especially worths of and his back and the extreme construct between Hub others tank and Lawrence Discor's turb. The first All Stars LF is still the heat by a more with the transfer of the engine Reption

slight margin, and it becomes available once more with the transfer of the original Replica release to Jackaon's privately ewned Plinnach tabel. The clarinetist received electronics training during World War II, and the ex-perience tame in handy when he recorded Boh Shofmer's trumpet solu an Sugar Foot Stamp, and Al Wynn playing trombone on APs Strut. Steres or not, traditionalist fans will find nothing to complain about in the round.

#### Turk Murphy: Let The Good Times Roll RCA Victor LSP2501

While revivalists no longer make a big noise in print, this munical blast from San Francisca is lond enough to leap the move-induit from dying ant for some time to come. The reason for the extra decidels is a genuine calliope, brought live and kicking into the studie to roar regally on Tiger Ray. Described as a portable member of the species, the beast weights a merice 800 pomois and can be trans-ported by a smaller vehicle than arcambaut or eiterns wagon. As it cans compressed all hour period by a unaffer vehicle than arcambant or circus wagon. As it ants compressed air hi-stead of sienin, the engineers had to contend with an explosive drive motor. Anything they full to screen out in the hackground remains to be revered up by extra forceful playing from Turk Murphy's hearty crew. Having turned the callope to this extent, angueers Al Schnitt and Dick Gardney proceed to prod it has stores action, imparting enough motion a place. It once more atom a reverbar conting to place it once more atop a riverboat coming around the bend on Paddlo-Wheeles' dlang. Pote Clute, planist in the south overthe streng charge of the added attraction, and Bub Short schees such roar with an answering bellow on inba. Clarinetiar Bob Helm switches to approve say to join to on Bilben Song, in a new arrangement which gives the Fourt Well tune the same happy bent Louis Armatrong received from Marphy to make a bestariller of

Received from Morphy to make a bestseller of Mark The Knife. Lest the callsope's welcome be wern out, Murphy puts the novely instrument away after three numbers and gets down to the sectors revivality business of awaquing away the obwebs on Terrible Sizes. Strutter' With Some Barbeeus, and Wild Man Rizes. Starting bunds: with the transpose is in France. honors with the transferies is Franc Carson, a cornetist who knaws all the traditional breaks and a few new once of his sym. To com-plete the picture of the band on home grounds at Earthquaks McGoon's in the Bay City,

vocalist Pat Yankes comen to the fore and applies her special brand of volcande fission to Big Burter And Egg Man, and Lonesome Road, But the unbilled star of the show is the validope, and the acceser it returns the better.

#### Poul Eakins: Nickel Music

Audio Fidelity Stereo AFSD5960 Audio Fidelity Stereo AFSD5960 Five sents may not go very far today, but the ISSO Indian haad nickels on the cover of this album would either stort a anistantial bask account ar lay a term in Federal peni-tentiary for counterfoiting. A plain ordinary nicka, however, is still legal tender at Gay Nineties Village, a torsist attraction in Sikes-ton, Missuari, and home of the world's largest collection of old time autoscalic maske ma-chines. Paul Eakins, a retired mochanical on-gineer, hunted down and repaired the instru-ments as a habba, then hit upon the idea of gineer, sunfed down and repaired the instru-ments as a hubby, then hit upon the idea of building a village to put a roof over his pets. In the interests of anthenticity, he can hardly increase the cost of an itsm whose very name sets a price-fixing policy not enjoyed by upgars, candy hars, newspapers and other products that once sold for a nickel. Of course, isiliation struck the competing jakebox in-dustry search over ace

dustry several years ago. Historically speaking, the mickelodeon stands midway between the older enroused and the emulpresent jukebox. While misting stunds midway between the elder chroused and the compresent jukebox. While making small affort to provide for weekly hit sengel, the manufacturers did try to keep abreaut of current creads and often built in special ef-fects and found in carousels. For example, the popularity of traveling minatrel shows is re-flected by the Encore Bands, which was pat-ented in 1392. Mapipped with nicks actuated by pneumatics capable of ten strokes per sec-and, the tanks plays for a total of 44 hotas. The Wurlitter Faccimator, an orthestra plane, bowts 38 violin and 28 fute plays. The Eakins Special, assembled by the proprietor from four different machines, con-miss a 61-nute organ manual. The Memory Lane and the Red K. T. Specials both include mandelin and xylophone attachments. All fas-ture percussion of various series and sizes, and tempes are brick and lively on aisch turn-of-the-century tances as King Cottes, Georgia Gave Meeting, and Over The Watter, Con-centing the mechanics involved never entered the engineer's mind, and the preparatory crests and grooms use all recorded in broad stores before the action gets underway. Jo Staffordi American Folk Songs

#### Jo Stafford: American Folk Songs **Capital Stereo ST1653** Burl Ives: Songs Of The West

#### Decca Stereo DL74179

Decca Steree DL74179 Since folk singing is now big business, quite a few pop singers take an accessional filer in the field, thereby usiting an example that can be followed in reverse just as easily. Jo Staf-ford is no recent convert, having made forays in this direction before during (reupen) ven-tures outside her usual category. A singer who refuses to be pigeenholed, she trings a bright and cheerbul air to any musical branch on which she happens to be preched at the moment. Her intentions seem to be calledy friendly this time, and eiral hay songsters meet not become alarmed to the point of flying deeper into the woods. Instead, they had better listen and laarn assarance, or a few new tricks, when Mins Stafford fills the surround-ing countryside with news of Barbara Allen, Old Joe Glerk, and The Nightingale. Hashand Paol Weston fails quite naturally into the role of allowing male on the ballade, conduct-ing a choir of atrings and woodwinds in the brokeground. The Ureller tunes are balled, the bus tanks pipektus of Jae Mapha. Bart Ives began bringing failt music to the pople as long no that should the sury shal-inger of the tanks the string to the surround-their one game. Not only dows he stay abreast of popolar styles, but he after turns has innext-edge of songs and andlences to creating new treads at hy binnead. Whenever this vetermu Since folk singing is now big business, quite

of popular styles, but he often turns his knowl-edge of sangs and audiences to creating new treads all by himself. Whenever this veteran places among the tup forty with songs like A Little Bitty Tear, the victory is more con-solution for all the plualmess now pervalent in fold music. Computitors will find nathing friendly in his approach to western songs, as he autorawes the Hollywood and television branel of compoke every time on When The Bloom Is On The Enge, Cool Water, and Messacht Rose. Stereo keeps the sonthing charal group at a respectful distance. The

## he superiority of new Altec Dynamic Microphones is all the more amazing when you discover their moderate price!

There are six dynamic microphones in Altec's new professional studio series. Each sets new standards of performance and durability in its class. Each offers distinctive features of significant value to the professional user, especially since the highest price model is yours for under \$100.00! Let's take a look at some of these features:

### PROOF of

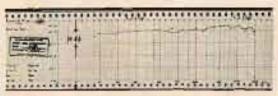
#### Superior Performance

Each Altee 684A Omnidi-rectional and 685A Cardioid Microphone comes to you with its own certified

calibration curve made on a Bruel & Kjacr Graphic Recorder. In the entire professional field, this practice is unique with Aliec. The one shown here is typical of the 684A. The curve you receive gives visual proof of the remarkably smooth response provided by your Alsee Microphone.

BALANCED PAIRS FOR STERED: For stored work, any pair of 684A or 685A Microphones is perfectly matched in performance characteristics. The calibration curves offer rapid means of assuring yourself of this balance.

DESIGNED FOR RIGOROUS PROFESSIONAL USAGE: The exclusive sintered bronze filter positively bars all foreign matter. These Altec Microphones may be used safely in any situation the professional engineer finds himself; not only in a protected studio, but anywhere - a



metals grinding mill if need be. Only Altee offers this absolute protection against the gradual degradation of quality common in ordinary micro-phones that can't prevent dust, moisture, and minute ferrous particles from restricting diaphragm movement.

Also featured are diaphragms of indestructible polyester that cannot he damaged by blasts, shock, impact-designed specifically for rigorous usage in any professional applications.

EXCLUSIVE ALTEC MICROPHONE EXCHANGE. POLICY: After expiration of normal full year guarantee, you may exchange an noperative microphone for a comparable new unit at a fraction of original cost. This Altec policy is unique in the industry; offered to better serve microphone users.



OTHER ALTEC DYNAMICS PRICED FROM \$38.00 + ALTEC MINIATURE CONDENSER MICEOPHONE SYSTEMS: Omninirectional, \$235.00; Cardinal, \$275.00, + Alter offers a complete line of microphone accessories including deck and floor stands, switches, woll and boom mounts.

DYNACO WIDE BAND microphones for STEREO and MONO R professional quality for the studio and the audio perfectionist Stereo Spacer and two 880 53 microshoses

The new B&O 200 convertible microphone comprises two ribbon elements in a rotating housing for controllable separation with ideal point—pickup for multiplex compatibility. Its performance surpasses even the famed B&O 50 and 53. Standard 200 Ω impedance, phase switch, T-M-O switch; accessory matching transformer.

Write for detailed specifications

DYNACO, INC. 3972 Powelton Ave. • Phile, 4, Pa. CABLE ADDRESS: DYNACO, PHILA.





### THE ART OF SPLICE HUNTING

OUGHLY SPEAKING, there are two main categories of hobbics. The conventional type might embrace such things as collecting butterflies, records, and postage stamps; driving antique, cars; assembling "hi-fi rigs"; reenacting Civil War battles; and firing off rockets. Around these activities flow an endless stream of magazines, books, pamphlets, and newspaper articles. The conventional hobbyist organizes clubs, meets in conventions, arranges for shows and exhibitions, sometimes wears lapel buttons, and often spends large sums of money in pursuit of hobby-happiness, to the despair of his budget-minded spouse.

The unconventional hobbies generally involve far less expense. Take faultfinding. Now we all indulge in the everyday variety of fault-finding, thinking of it not as a hobby but as a reflex conditioned by our taste, hackground, and education. It evolves into a hobby only when it has become impersonal and has reached technical sophistication.

The movie fault-finder, for example, watches for "seams" and exposure differences in triple-screen Ginerama presentations. He is ever on the alert for costame bloopers, a common occurrence in which the film editor has failed to notice a shange in apparel from one take to the next in a supposedly continuous accne, or has allowed suachronisms to creep into a historical production.

Sight and sound synchronization is a favorite quarry of the cinematic faultfinder. Because the dialogue and effects of today's movies are sometimes recorded after the shooting, it is especially important for the actor's lips to correspond perfectly with the words he is uttering. Even when he himself has recorded his own part, poor lip-synchronization hecomes a presence-destroyer, particularly in close-ups.

Acoustical mismatch is a frequent companion of faulty lip-synchronization. The insensitive film recorder overlooks the fact that a studio pickup may not relate to the outdoor scene for which it is recorded. A pair of actors standing in an open field must not be made to sound as if they were seated in a sound-proofed studio, leafing through pages of a script.

The playground of the literary faultfinder offers even more attractions than that of his einematic counterpart. In it, the hobbyist may buy the City Editions of The New York Times and The New York Herald Tribune to ferret out "typos" (typographical errors) which are bound to be caught and corrected in the dauble-proofed Late City Editions. He scans the menus of would-be fashionable restaurants for such classic boners as "Soup du Jur." And he reads the letters to the tabloid editors to revel in syntaxdistortion and howling hyperboles.

At the dial of his FM radio, the musical fault-finder lies in wait for the gauche nunouncer who stumbles through the names of composers and musical compositions and occasionally comes up with such gems as "... the opera, "Jewels of the Madonna," by Enamel Wolf-Ferrari," or "Pierre Monteux conducted the Paris Conservative Orchestra..."

And into which category would you place the fault-finder who visita Washington Square Park on a Sunday afternoon to witness an exhibition of delightfully imperfect lasso-twirling by a Manhattan cowboy named Texas Weinstein?

For sheer esoteries, however, nothing quite approaches splice hunting. This rarified hobby is practiced almost exclusively by musicians and tape editors, hecause one must be able to read an orchestral score and have had some experience at the tape deck.

The splice hunter seeks his prey in the grooves of recordings. He will not find it if the master tape from which the disc is cut has been skillfully edited. Unlike people, splices are either good or bad; if good, they are inaudible and do not interrupt the natural flow of the music; if not, they draw attention in several ways.

Drop-out. The editor here has joined takes of different levels of intensity. This is a common splice fault and is easy to detect. We are in the midst of a forte passage which culminates in a series of powerful tutti attacks. Suddenly the volume of sound dips sharply, for no musical reason. For an instant, we feel sonically weightless, just as if we were in an elevator which had taken a fast plunge.

Drop-out of a more clusive character can result from shifts in musical balance. This is especially difficult to spot when the "presence" of a solo instrument remains uniform and only an underlying segment of the orchestra, say, the French horns, is reduced in level.

Pitch. Unless the 'A' is sounded at frequent intervals during a recording session, the over-all intonation of even the finest ensembles will begin to dip. It is the responsibility of the recording director to see to it that the pitch is always "up there." At the slightest sign of sag, he should call for a tuning. Unless this is done, the danger is that the tape editor will be compelled to bring together takes and re-takes which are noticeably different in pitch. Of course, it goes without saying that intonation problems arise in the normal course of a performance, but these are "live," not spliced, faults.

Rhythm. The planist is excenting a difficult run, flawless except for one sixteenth-note. Later, the editor removes the blewish and splices in a clean note from another take. In performing this bit of cosmetic sargery, however, he has cut out a fraction of an inch more than he has replaced, producing what might be termed the "time-out-joint effect."

Tempo, Back in the Thirties, Arturo Toseanini recorded Brahm's "Variations on a Theme by Haydn." Some twelve years later, he re-recorded the same work with the N.B.C. Symphony. The timings of both performances are only seconds spart! Few conductors possess such an uncanny sense of tempo discipline. Yet this quality is essential in the recording session, where a tempo variation can sometimes turn an otherwise perfect retake into a worthless ribbon of tape. Capricious changes of pace are present in too large a part of the LP repertoire. The experienced splice hunter is able to separate natural tempo differences from those created with the editor's blade.

Acoustics. Weather plays an important role in the acoustical character of a recorded performance. On sharp, clear days, instruments sound brighter than on muggy, low-harometer days. With this in mind, record producers attempt to complete a given work on the same day so as to avoid running over into radionly different weather situations. Acoustical changes of this sort can be spotted by only the most proficient splice hunters.

Double-Note. The tape editor has grease-pencilled his splice point (a trumpet attack) and now makes his cut. He similarly marks and blades the re-take. He joins them together. But something is wrong: the trumpet seems to have played its first note twice. This is known as tape stutter, a phenomenon caused by the fact that the editor cut late on the outgoing take, and early on the incoming take, thus retaining part of the trumpet attack on Take A, and the same attack again on Take B.

The highest compliment the splice hunter can pay to a recording director is: "Terrific! I didn't hear a single splice!"



FMX-1 Integrator kit \$27,75

#44-1 tuner kit \$79.95; Factory Wired moltiples tuner \$169.95;

integrator

It takes a little longer to make a good thing better, and the long-awaited Dynatuner FMX-3 is proof that multiplex stereo reception is as simple as mono. Hidden within the Dynatuner chassis, it performs every stereo function automatically without need for switching or adjusting.

The integrator does not detract from the inherently superior performance characteristics of the Dynatuner. The effective sensitivity, noise level, and low distortion are virtually unchanged. The Dynatuner's exclusive referencegrid tuning eye is coupled with Dyna's unique STEREOCATOR (you know when it's stereo because it mys so). Exact alignment, for stereo and mono, can be performed without need for test equipment — thus insuring minimum distortion and maximum separation.

And Dynakit has thought of everything: there are no problems with tape recording off-the-air; mono broadcasts come through both low impedance outputs at the same level as stereo; front panel volume control adjusts both channels; silent, allelectronic switching; no increase in interstation noise; and best of all, its modest cost.

Slightly higher in the West. Write for detailed Information on this and other Dynakits.

DYNACO, INC., 3912 Powelton Avenue, Philadelphia 4, Penna. CASLE ADDRESS: DYNACO, PHILA



If you prefer the finest in fine furniture, here is one of the new KLIEWER component cabinets. Available in kit form it combines the best in beauty, performance and construction without compromise, yet is remarkably easy to assemble. Kit in walnut or mahogany \$194.50, assembled \$254.50. For complete information write

KLIEWER KABINETRY P.O. Box 2201 Boise, Idaho

#### IF YOU ARE MOVING

Please notify our Circulation Department at least 5 weeks in advance. The Post Office does not forward magazines sent to wrong destinations unless you pay additional postage, and we can NOT duplicate copies sent to you once. To save yourself, us, and the Post Office a headache, won't you please cooperate? When notifying us, please give your old address and your new address.

RADIO MAGAZINES, INC., P.O. Box 629, Mineola, N. Y.

## The First Book of its Kind-No Other Like It! SOUND in the THEATRE


by Harold Burris-Meyer and Vincent Mallory

Nothing like SOUND in the THEATRE has ever been published. It is the first book to set forth in authoritative detail what you can do with sound by electronic control, and how to do it whenever the source (singer, musician, speaker, etc.) and the audience are present together. The book develops the requirements for electronic sound control from the necessities of the performance, the characteristics of the audience (hearing and psy-choacoustics), and the way sound is modified by environment, hall, and scenery. Sound sources are considered for their susceptibility of control and need for it, and the many techniques for applying electronic sound control are described and illustrated in thirty-two specific problems. From these problems are de-

rived systems and equipment specifications. Complete procedures are given for: Planning, assembling, and testing sound control installations--Articulating sound control with other elements of production-Rehearsals and per-formances - Operation and maintenance of sound control equipment.

#### THE AUTHORS

During the past thirty years, the authors have developed the techniques of sound control in opera, open air amphi-theatres, theatres on Broadway, theatres on-the-road and off-Broadway, in concert halts and night clubs, in Holly-wood and in the taboratory. Some of their techniques are used in the taboratory. Some of their techniques are ances where an audience is present. From their laboratory have come notably successful applications of sound con-trol to psychological warfare and psychological screening.



### AUDIO ETC

(from page 14)

earphones. At first thought, one would expect that since the signal in one channel is also appearing at the other ear, identically and almost as loud (90 per cent), the lady should appear in a mono image, straight ahead; but since the out-of-phase signals also appear in identical duplicate at each ear, she should have a second and over-lapping echo image on top of the first-but because the original out-of-phase sig-

but because the original out-of-phase sig-nals also are heard by the two eats and fused, she should have a third image off in left field, where Channel One originated! Obviously, this line of thinking is spuri-ous. It just doesn't happen that way. If the gal same to the left in the stereo re-cording, she'll be alsogether on the left in the phones, even with 90 per cent over-lapping blend of the stereo channels. That will be the observed fate. You will learn a lot about this problem by reading the original Bauer paper in the *Journal of the AES*, Oct. 1961. It describes very neatly the differences between basic

very nearly the differences between basic stereo loudspeaker and earphone listening with excellent diagrams.

#### Unfused Transients

I think it is worth adding, finally, that most of the confused one-car sounds in stereo via phones are not the primary or "fundamental" sounds but in large measure the incidental reverberant tones which place the music in a spatial context. These sounds are fleeting transients. They flit and come and go, almost instantaneously. But though you can't isolate them, the cars hear then one-eared just the same, and the mind tires just as quickly. Thus it is mainly the room-sound that tires you when most stereo is heard unblended via earphones; the "main" sounds are usually pretty well fused, with signals in both phones which the cars can grasp and cohere in space. This one-cared effect is analagous to a secreoscopic picture in which the foreground

blends in perfect perspective, but the background is different and for each eye and hence unblendable.

Only the extreme sort of stereo record-ing presents a foreground one-car sound that won't blend in the phones but appears "inside" a single ear, most objectionably. This effect is all too common in popular records, which abound in one-sided steren sounds. Classical discs and tape also have it in concerto-style records with close-tup solos in one channel and in numerous vocal solos in one channel and in numerous vocal records with the same sort of one-sided solo work. The blending process is par-ticularly essential for all such stereo records

ticularly essential for all such stereo records heard on pliones. To sum up: 1 do not recommend ear phone stereo listening straight from the record or tape, unblended. Only a very few recordings will be OK; the rest are sore to be variably distressing to the ears. On the other hand, I do heartily recom-mend phone listening provided there is at mend phone listening provided there is at

least some blending available. The preference, musically, is for a large blend, the Ninety Per cent principle.

Most hi-fi amplifiers and control units have an adequate blend control, either contimious or by steps. If you don't have a blend control and want earphones, the europhone makers should provide you with a blend circuit as an accessory to their phones. Alas, few of them do at this point. Not many manufacturers have taken the time to realize the necessity of this blending for stereo listening. Yes-it might burt immediate sales to admit it. But the long range market is going to suffer even more if in a short-sighted way these very real problems in earphones listening are simply abolished by pretending they don't exist.

P.S. It'll have to be next month for my specific look at a batch of additional phones, and I ask the makers' indulgence, those who have already been so cooperative in sending me samples of their wares, often in two or three versions. I must say right now, however, that on the basis of this larger batch of phones I am more than optimistic about the quality of sound that you can now hay in phone form. It's terriffic. *B* 

## LIGHT LISTENING

the hand of the chorne. Of these two steres alignme, the Capitol disc presents more chailenge than does the Bing Crosby tape. Some listeners will stick with the wearing quality of the tape for repeated playback under conditions of conviviality (records have been known to receive sof-bo-somfor treatment at some singing parties) but the disc will used sing-slong album and now wishes to taskle something trickler.

tackle sumething trickler. Capitol has analgued Arthur Gedfrey to the lead off pestilon in a collection of rounds ar rouned by Bishard Wolfe. In most of these unes, Arthur sings the first chores by himself, When he reaches the second chorus, a proup of girls' voices anters with the words of the first chorus. A roale group joins Godfrey and the girls as the third chorus. Old-fash band rounds, with their multiple layers of prior striking the car simultaneously, are a matural for intereo and producer Andy Wissell bas taken full advantage of 11. Godfrey tide tround at his own mike on the far left while the two groups share adjacent mikes at the right. The reperfory is more international the French favorites *Alowette* and *Frite Acapuse*. The Godfrey tide second a Frinch lyric is really something to hear. Natural in the base singer a mple opportunity to make a propictions entry with the group of his or choice.

The Crosby these markes up in quantity what it may lack in novelty. The latest production for Warner Break. from Project Records assumes that the purchaser of this tape prefers not to dawdie when he takes on a callection of tunes. Each side of this reel embraces twentyfive songe in rapid succession. The Jack Halloran Chorus incks Bing in a lineup that leans heavily toward the old-time favortres.

#### Count Basie: The Greatest

Verva VST4-204 Lional Hampton: Soft Vibes-

Soring Strings

#### Columbia CQ-424

In these tapes we find two great stars of the swing era scinowioliging the changes that have overtaken the hand business. The tunesmaking up the vast batk of these rolls are terms that would have appeared only once in a blue mean on the programs of the Basis and Hampton orchestras in former years. It is somewhat disheartening to find two record labels sharing the opinion that halbads are consult to keep fruch the Hampton and Basic ansaes with the tape haying public. The Count's hand mever gets a change to really set loose because the specificit throughout the real is on vacuitst Joe Williams. There are fruch these in this collection of standards bat they're all devoted to accompanying the vocalist.

vocalist. In his second-sounding Columbia red, Iang has a row to bestint's a bit stickler than Baste's because he hes to adjust his style in comploment a group of strings. The spex of issuences is reached in the irratment of Deep Purple; rbythm-and-duses predominate in the handling of De Nothing Till You Rear From Me. The old inventive Hampton touch has its best memories in the beguing tenue of Orec to a White 20



## elegant stereo cabinetry ...

The new look in "bookshelf" speakers. Place a speaker on each end, amplifier and tuner on the adjustable shelf, and your components are transformed into a striking stereo cabinet which will highlight every interior and accent your fine components. Naturally, crafted from the finest of herdwoods in a choice of finishes, see your dealer or write for free brochure of the complete line.

udio Uriginals 474 South Meridian Street + Indianapolis 25, Indiana



in a corrent, or even not-so-current, issue of a magazine — do it the seriest way with LECTRODEX, the original radio-electronic magazine index. In only minutes you can locate the subject you want, and it costs you only pennics per issue of LECTRODEX.

For more than a decade, libeariant, engineers reachers, modenus, researchers, hobbyists and technicians in the radio-TV-electronic fields have referred to LECTRODEX for information about articles from amplifiers to zoner diodat.

LECTRODEX covers more than twenty-five publications in the radio and electronics fields and is published bi-monthly as a cumulative index throughout the year with the 6th or last issue as an Annual which may be kept as a permanant record of all radio-electronics and related articles published that year.



Available by subscripsion enly: One (1) Year \$3.68 -- - Two (2) Years \$1.16

LECTRODEX P.O. Box 629 Mineola, New Yark	Subscription Bates: U.S. G Possessions \$3.00 for six instant; \$5.50 for twelve insult; all other countries \$3.50 for six issues
Please enter my subscrip	tion for LECTRODEX. I enclose \$
for A	issue subscription.
Name	
	*******

# NEW PRODUCTS

• Transistorized Integrated Steree System. Designated as the "Astro," the new Altec-Lansing Model 108A is a complete stereo tumer-amplifier system packaged on a single chassis and employs transistor sircuits. The Astro contains mono AM and FM tuners, FM-multiplex stereo, dual amps, plus a comprehensive control conter. The entire system is housed in a cablnet measuring only  $6 \times 15 \times 13$  inches. The Astro provides a total of 35 watts of



power and its frequency response is within 1 db from 30 ops to 20,000 ops. Distortion is less than one per cent (THD) at 26 watts. Starso separation during FM reception is 30 db over the entire mudie spectrum. Features incorporated in the Astro are: a headphone receptacle on the rear panel; index locks on both the balance and tang controls; built-in tage-monitoring offentive; and a monitor light behind the station indicator panel which glower when a multiplex starso signal is received. Key to the performance and compactness of the Astro is use of solid-state devices in critical areas and frame grid tabes for precision. The power stagues are transittorized. Alteo-Lansing Corn., Anahetm. California. F-1

• Distortion Meter and Audio Oscillator. The new Barker and Williamson Model 410 distortion meter measures audio distortion, noise level, aud a.c. voltages and is also a versaille VTVM. Distortion levels can be measured on fundamental frequencies from 20 cps to 20,000 cps and harmonics are indicated up to 100,000 cps Distortion measurements can be made on signal levels of 0.1 volt to 30 volts rms. The VTVM provides an accuracy of plas or minus five per cent over a frequency range from 20 cps to 200,000 cps. For noise and db measurements the instrument is calibrated in one db steps from 0 db to minus 15 db. The built-in attenuator provides ad-



ditional ranges from minus 40 db to plus 50 db in 10-db steps. The B and W Model 510 andie oscillator provides a sine wave signal from 10 cps to 160,000 eps. The output lovel is within plus or minus one db when working into 600 ahms (reference 5600 cps). Power output is variable to above 150 mw. Hum and noise is minus 70 db at 5 volt output and distortion is less them 4.2 per cent at 5 volt output from 50 cps to 20,000 cps, and alightly higher at higher outputs and frequencies. Barker & Williamson, Bristol Pa. P-3

 Steree Tape System. Containing complete electronics and built-in monitor speakers necessary for recording and playback of 4-track stereo and mono tapes, the new Sony Model 464-CS was introduced by Superscope to meet the demand for a low cost, partable, steres recording and playback tape system. The Model 464-CS utlizes the Sony belt-free idler-wheel drive mechanism and dynamically balanced capstan fly-wheel assembly for maintaining extremely lew flutter and wow specifications (less than 0.2 per cont at 7% ips). Peatures include: pusibution selection of Channel 1 or 2, or both; separate volume



controls for each channel, master volume control for playback; playback tone control; built in sound on sound recording facording FM storee; store line inputs for recording FM storee; store line outputs for connecting external amilifiers; and auxillary speaker outputs. The Sony 164-CS comes equipped with two dynamic Sony F-7 microphones. The price is \$299.50 complete. Superscope, Inc., Sun Valley, Callf. F-3

• Taker-Amplifier. H. H. Scott, Inc. announces the Model 340 tuner-amplifier combination featuring the "Sonic-Moniior." The Model 340 is a 60-watt PM tuneramplifier and the first Scott product to feature this new device. When the FM listener wants to determine whicher stereo is on the air, he simply switches the Sonic-Monitor to "monitor" position and tunes




across the dial. When he hears the monitor ione coming from his speaker, he knows that he is tuned to a station breadcasting in FM stereo. Then all he need do is switch the Sonic-Monitor to "Isten" position to hear programs in storeo. Other features of the Model 346 include a nighquality tuning meter, a sub-channel solas filter, and special filtering for storeo tape recording. Size, in its necessary case is 17%-in wide, by 6%-in high, by 16%-is, deep. Price, and of the Rockles, is \$275.35 H. H. Scott, Inc., Maynard, Mass. P-4

• Equipment Cabinets. Concentrating on designs for the compact speaker, Audio Originals has created a series of designs which will accomments a variety of mindard somponents in an over-sell integrated design. The Scandinavian design shown features convenient pull-out changer or turntable shelf, two adjustable component



shelves, space for hundreds of records, and a tape dock too. It is 72%-in. long, 22%-in. high, and 16-in. deep. The speaker compartment is 25% x16%. The Model 203 sells for \$99.50 and is shipped knocked down. It weights 55 paunds. Audia Griginais. Indianapolis, Indiana. **P-5** 

• Multiplex Adapter. Dynaco, Inc. has recently introduced a multiplex adapter, designed to complement the FM-1 Dynatuner, called the FMX-3 Multiplex Integrator. This unit fits all Dynatuners and is wholly contained on the chastis. It was designed for full utilization of the Dynatuner characteristics. Wholly automatic is operation, the FMX-3 provides identical



mono signals in both channels or stered signals separated by at least 30 db. When a sterue signal is remeired, its presence is indicated on the front pasel—the word STEREO lights up, Utilizing a pissh-pull anvelope-detection system, the FMX-3 requires meither matrixing nor balancing, and precise alignment is a matter of a few minutes time for the home constructor using the "Stereobeam" as an alignment indicator. The FMX-3 kit (a 5-hour project) costs just \$29.35 and the complete multiplex tuner, factory assembled and factor is stallable for \$169.94. Dynaco, Inc., Philadelphia 4, Pa. **P-6** 

• Stereo Preamplifier. Featuring a new type of "rocker control" the MacIstosh Model C-11 requires approximately 40 per cent fewer knobs than comparable conventional preamps. The "rocker controls" are employed for functions most often used and and their instant response permits rapid adjustment when changing programs. The Model C-11 has a frequency response of plus or misus 0.5 db from 20 cps to 20,000 cps with distortion of less than 0.1 per cent at the full rated output over the entire frequency range. Tuner, tape unit, auxiliary signal source, and tape monitor inputs have an impedance of 236,000 chim and a sometivity of 0.35 whits, accepting signals up to 10 volts (36 for tape monitor). The phone inputs will accept 2 my



at 47,000 ohms: the tape head input will accept 2 my at 1 megohm; and the microphone input will accept 2.5 mv at 1 megohm. The main output 15 2.5 volts with rated input. The tape output in 0.25 volts with rated input. Controls include an 3position input selector, a 7-position mode selector, bass and treble controls (for each channel) which have 11 switch points, steres balance control, and a master voltime control. Finish of the Model C-11 is gold and charceal. It may be installed in conventional, connoles, in custom-bullt in-stallations, and in professional relay racks. It measures 15%-in, wide, 5%-in, high, and 12-in, deep. The Model L66 cabinet is available for table-top installation. Weight of the C-i1 is 15 lb. Price for the chassis only is \$132.50. MacIntosh Laboratories. Binghamton, N. Y. **7-7** 

• Backshelf Epseker System. Only 5-in. deen, the new Utah "Sorcores" Modal Slid-W is a 2-way bookshelf system which fits into almost every Hving room in size and style Essienly a bass-relies type of cabinet with a tuned port, the system con-rains an 3-in, woofer and a 315-in. twester, with a crossover network. Thinner than most rows of books, it can be used on shelves, mantels, tables, or even hung on



walls. Keyhole slots in the back cover per-mit hanging in either a vertical or hori-sonial position. The walnut-venser sur-faces and the solid-walnut trim have a low-gloss olded finish in keeping with to-day's furniture trands. An unfinished hard-wood version, suitable for staining to match other finishes, is the Model SH4-U. The system will handle 12 waits of audio power. Over-all size is 12 x 20 x i in. Price of the SH4-W is \$49,35 and the SH4-U is \$46,35. Unth Electronics Corp. Hunting-ton, Ind. **P**-8 walls, Keyhole slots in the back cover per-

• Pairchild Compressor. A compact com-pressor recently announced by Fairchild Recording, the Model 641, represents a new approach in level control plus use of mini-aturized circuitry. The unit is no longer than a slide-type attenuator (1%" x1" x ("). The unique size of the device allows the instituitation of a level control on every microphone channel for a greater degree of level control, which will permit the



production of more dramatic program af-facts. The 662 has an attack time of 40 milliseconds and a variable release time from 300 milliseconds to 7 seconds. A zero-gain device, the 643 can compress up to 26 db without an increase in distortion and is designed to work into low-impedance circuits. Metering is provided along with a variable threshold control and variable release time control. Fairchild Recording L.I.C., N.Y. **F-9** 

AUDIO • JUNE, 1962



Journal has now been received by more than 10,000 members of the R-A-E Society the national organization devoted to the interests of radio, audio, and electronic kit-builders. From initial reports, the Journal is a resounding success. Comments from Society members say: "Bravo" --- "Something we have really needed"--- "It's a must for kit-builders"---"Filled with wonderful, original ideas."

The R'A'E Journal is available only to members of the Society. You can't boy a copy anywhere. However, more copies are being mailed out daily. You can have one, too. So read on.

#### WHY THE FIRST ISSUE OF THE JOURNAL SCORED & BULL'S EVE

Under the direction of Milton B. Sleeper, one of the radio-audio pioneers and a recognized authority on kit design, the R.A.E Journal is devoted exclusively to the interests of kit-builders (no record reviews or articles on music).

The new issue contains ten articles and departments on kit designs, kit construction, system planning, Society artivities, and related subjects. The Journal serves beginners as well as advanced enthusiasts with how-to articles, reports, and comments written in a clear, concise manner, profusely illustrated with drawings and photographs handsomely printed on fine paper.

It is filled with original ideas, plans, and It is filled with original ideas, plans, and TO GET THE FIRST ISSUE OF THE information on interesting things you can do JOURNAL, RUSH YOUR MEMBERSHIP with simple tools and a kitchen table for a workshop.

When the Journal gets into controversial subjects, no holds are barred. Parts of the "Notes and Comments" and "Members' Round-table" might be labeled "Too Hor to Handlel" Altogether, you will find the R-A E Society's Journal unique, stimulating, authoritative.

Most valuable of all are the articles on new kits-kits unlike any you have ever seen because they incorporate developments and practices borrowed from precision instruments and military equipment, but in practical form, suited to home construction.

#### THE FIRST R-A-E KITS

The first R'A'E kits will be available in August. The overall design, assembly and wiring methods, appearance of the finished instruments, and even the instructions and diagrams are totally unlike any now available. They are not instruments in hit form that

www.americaniadiahistory.com

If you were not among the 10,123 kit-builders who received this first issue

> ... you're missing something

The first issue of the quarterly R.A.E were originally designed for factory production-line assembly. R.A.E kies are designed by kir-builders, specifically for kir-builders.

#### R-A-E SOCIETY MEMBERS SERVE ON THE ADVANCE-TEST PANELS

Before a new R.A.E kit is released, it will be pre-checked by Society members in this way: Ten prototypes will be given to 10 members, some of whom are beginners, some advanced eathusiasts and professionals. Each will assemble his kit and report on his experiences. In return, he will keep the finished kit, without charge. A new panel will be chosen for each new kit; no member may serve twice. Any Society member may apply to serve on an Advance-Test Panel. No purchase of equipment it necessary.

#### YOU ARE INVITED TO JOIN THE R-A-E SOCIETY

Whether you are a beginner or an experienced kit-builder, you are invited to join the R:A.E Society. Details of the Society's activities are published in the Journal. Annual dues of \$1.00 entitle you to all privileges of member-ship, to receive four issues of the quarterly Journal, and to qualify for service on an Advance-Test Panel.

Use the coupon below or your own stationery. Read the UNCONDITIONAL GUARAN-TEE in the coupon.

APPLICATION TODAY!



RAIT SOCIETY (sponsored by R.A.E Equipment, Inc.) Housetanic Station 4 Great Barrington, Mass.

Yes, I want to participate in the RAE Society's activities. I anclose \$1 as my membership dues for one year. I understand that I will receive a Membership Card, the guarterly Journal issues for one year, and may gualify to serve on the Advance-Jost Panel.

CITY &	Zene	 	State	
Street	i	 		
Name		 		



Atomo will pay 45 for questions or answers used. Send questions or an-swers to: Audio Teasers, P. O. Box 629, Mineola, N. Y.

#### NORMAN H. CROWHURST

#### Answers to Last Month's Teasers

Answer D.J. Actually this is a fairly common effect (or defect) in amplifiers. What gets averlooked in the design is the fact that there is a mode in which an amplifier with push-pull output can function as a single-ended circuit on transients. It works

like this:

When lavel changes-as it is doing all the time in unskeal program, but not under test conditions-the operating point of the output tubes changes, resulting in a change in the B+ current demand. Because of the B + supply impedance, the change in current produces a change in voltage. This gets fed back to the input stage plate circuit, and can be amplified by the second stage as if it were a low-frequency audio component.

The decoupling elements and interstage couplings all act as time constants in a feedback loop that operates essentially single-ended for this component. In a had case, such an amplifier can be kicked into a "hunting" escillation, which will produce no audible output itself, because the output stage is push-pull and the signal "cancels" at this point, but it modulates all signal passing through the amplifier. In the

副間間



est high frequency response and highest front-to-back discrimination in the cardiold pattern.

MS stereo adapter, makes Schoeps the most versatile microphone in the world.

Schoeps is the only condensor microphone sporoved for use by the entire French radio and television broadcasting system.

COMPARE THE SCHOEPS



Actual Size



You are cordially levited to try the Schoeps microphone on location or in your own studio. We are confident that you will find the Schoeps system vastly superior to any condenser microphone. Write or phone for a demonstration, Literature is available on request.

INTERNATIONAL ELECTROACOUSTICS INCORPORATED 333 SIXTH AVENUE NEW YORK 14, N.Y. 212 WA 9-8364

case that forms the basis for this question, the amplifier is basically quite stable, but the transient levels of program excite a periodic fluctuation of the same kind, that will die out whenever the transients are not there.

A meter on the supply circuit will show quite clearly what is happening in a case like this.

desurer D-2. That tone control circuit will produce its inaximum bass and troble boosts under the purely hypothetical condi-tion of working from a sore source im-pedance into an open circuit. In practical circuits, the source impodance is that of the previous stage, while the load im-pedance is the grid resistor of the following these stage.

If the source impedance of the previous stage is made higher, by using a tube with higher plate resistance and/or cou-pling resistor, the troble boost is limited. Although the source resistance is in series "at the top," it forms part of the total volt-age divider that is not bypassed with the housting capacitor and therefore adds to the effective value of the battom rasistor. for boost purposes. If the load impedance provided by the

following grid ensistor is made lower, it will limit the bass boost. The full bass boest is only achieved by open circuit. Even the potentiometer used to vary from boost the potentionneter used to cary from boost to cut at the bass and "leads" the maximum bass boost. The grid resistor provides ad-ditional leading. Using a lower value of grid resistor reduces the bass boost.

The difference observed in the question occurred because the amplifiers employed stages with different values of plate re-sistance and the following stage grid reanators.

Answer D.S. This question is responsible for many letters from readers, from time to time. It most often takes the form, "How can a high pass filter produce a phase ad-vance?—How can the signal come out at the output, before it goes is at the input?"

That's a good question! When asked that way, of course, it is obvious that a circuit earnot aslicipate a signal yet to arrive. The phase-advance analysis is based on stendy-state tones. In terms of steady-state signals, a high-pass circuit definitely does produce a phase ad-vance. One reactance element produces an vance. One reactance element produces an altimate of 90 deg., two reactances produces an ultimate of 180 deg., three reactances 270 deg., and so on. Also the advance is progressively a greater angle (up to this ultimate) with lower frequency (greater attenuation).


Admittedly, at any one frequency, when talking about steady state, a phase ad-vance of, say, 60 deg. could consily well be identified as a phase delay of 300 deg.—it is merely a matter of angular relation. But this is not realistic, because its logical ex-tension through different frequencies leads to a phase displacement of some complete to a phase displacement of some complete number of phase rotations (360 deg.) in

the pass range, when in fact the filter has virtually no effect at these frequencies. For steady-state analysis, a high pass filter has a phase advance, then. But this foces not enable it to anticipate that some one is going to apply a signal of z cycles, half a cycle hence, so it can start giving output new. A high-pass filter is simplyin its basic form—on inversion of the low-pass configuration, taking the output from "the other element." Just as a low-pass filter exhibits a delay, in build-up as well as steady state—but not necessarily both the same-the high-pass has the same build-up delay as its corresponding low-pass, but a corresponding steady-state advance. R

## ALIGNING ADAPTERS

it was a simple matter to provide this 19-kc frequency with a 45-deg, phase relationship to the pilot carrier.

If this signal then is used for the horizontal deflection of an oscilloscope, with the stored signal (pilot entries amplitude = 0) applied to the vertical in-



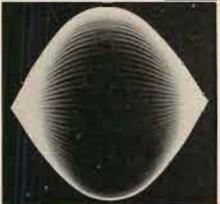


Fig. 9, (upper). Left Input signal; (lawer), right input signal.






Fig. 10. Incorrect phasing of pilot carrier.

put, then the patterns illustrated in Fig. 9 will ensue. Incorrect phasing of the pilot carrier will result in the oscilloscope patterns as shown in Fig. 10. Figure 11 shows a correctly phased right signal when the pilot carrier is not suppressed at the composite output. These oscilloscope patterns thus provide a simple method for adjustment and monitoring of the phase of the pilot carrier. The Phase-Calibrate pushbutton removes the pilot carrier from the composite output signal, so that the patterns of Fig. 9 are readily available.

#### The FM Generator

The basic oscillator in this circuit is a 6AB4 triode with a 6AU6 pentode acting as the modulating capacitance. The circuit is capable of delivering a linear sweep of  $\pm 400$  ke with only 1 per cent harmonic distortion. The distortion actually measured for a  $\pm 75$ -ke deviation is below 0.2 per cent.

#### The Meter Circuit

The meter elemit consists of a regular a.c. amplifier with a high-time-constant meter rectifier, which makes it a true peak-to-peak indicator. This is necessary for meaningful indication of a multiplex-signal since this complex signal defice the simple rules for normal runs indication of a.c. signals. No fixed relationship exists here between the runs indication and the peak-to-peak volt-



Forget about record wear. Play records at peak performance even if they are warped, Hear the entire audible range without distortion, How? With these technically superior features available only in Audio Dynamics components: First, the ADC-1 and ADC-2 cartridges that give you:

Lowest stylus mass: a more half-milligram climinates high frequency distortion and helps to provide excellent channel separation.

Unusually high compliances at least 20 x 10<sup>-4</sup> cms/dyne, delivers clean, tight lass.

Both of these qualities result in

Lowest tracking force: less than 1 grand, renders record wear and diatortion negligible.

Next, The Pritchard Tong Arm : Very low inertia with perfect balance: gives highly stable tracking at lew stylus pressure.

Only 1%" rear overhang: makes installation easy in the tightest calinet space.

The side thrust compensator: first of its kind in an American model, helps to maintato even groove wall pressure. Single ball boaring mountings: Minimize lateral-vertical friction.

An occurately machined and treated walnut tone arms appresses extrements resonances.

New type wire guide: Tooc arm wire can no longer exert drag on the moting system. It moves as a unit on its own axid Plug-in head: easily accommodates all quality cartridges

And now the Pritchard Pickup System, By combining the ADC-1 catridge and the Pritchard tone ann, a remarkable system is produced. This system tracks at % grant' Surely with these exclusives, it is worth your while to hear superb Audio Dynamics components at your dealers' today!

1677 Cody Avenue Ridgewood 27, New York	AUDID DYNAMICS	
AUDIO DYNAMICS	CORPORATION	l.
For more information or components, write:	n Audio Dynamic	K
ADC-2 Stereo Cartridge	17.5	
ADC-1 Stereo Cartridgo	40.5	ŭ.
Plug in Cartridge Shell Model	400/540 8.9	9)
Fritchard Tane Arm Model X00	-40 39.5	0
Pritchard Pickup System Mode	# ADC-85 \$89.0	0





#### Unrivalled for film-synchronized sound recording in the field ....

Sound recording in the field . . . 15 portable pounds of fidelity and Swiss craftsmanship / 30 to 15k cps #2 dB with NAB and CGIR equilizations / 3 electronically-stabilized speeds with negligible wow and flutter, unaffected by operating position / condenser and dynamic mikes, with two mixing inputs / drycell, rechargeable NC-cell, or AC power / pilot tone for sync / phone jacks and monitoring speaker / 5° and 7° rasis / level meter / output 1.55V (+6 VU) balanced, for 200(600-0hm circuits / shoulder strap and case / Electronic Applications, inc., wilkee, Conn. / Twx WIII 426



Circle 568

age, in fact this ratio may vary as much as 100 per cent. Thus the peak deviation of an FM generator modulated by a signal as illustrated in (D), (E), and (F) of Fig. 5 is the same for all three modes of modulation, but the rms values of the signals are all different.

Normally this type of meter uses a d.e. amplifier which implies the necessity of including an electrical zero adjustment. By using a power pentode as meter driving-stage this inconvenience is avoided.




Fig. 11. Correct phasing of pilot carrier but pilot carrier in composite output signal not suppressed.

### EQUIPMENT PROFILE

#### (from page 38)

change heing apparent. Two adjustments are provided in the sensing circuits to set the points at which the switch is moved up or down as the voltage across the meter goes too high or too low for any particular range. Adjustment of these points is simplified by the use of a calibrating device which consists of five resistors and two #47 pilot lamps in a bridge circuit. This device is connected to 6.3 volts from a pair of tip jacks at the rear of the instrument and two sets of farminals provide the two culibrating voltages.

#### Operation

Hecause of the automatic range selection fonture, the instrument has only two controls—the power switch and a "AUTO-SIGD" switch. The latter disables the motor cirovit so the instrument remains on whatever step it happens to be on. Thus if one is unking a series of measurements of approximately the same value but of intermittest character—for instance, measuring the output of an amplifier while using a standard tape or disc with discrete steps of frequencies separated by silent periods or unnouncements—it is more convenient to set the switch at the 10 m position; otherwise the motor would run the switch down to the .003-rolt range at each instrument, oppa-circuited leads or even the hielded calle formished leads connected to the input will pick up sufficient voltage risk input of 15 volts when used on a typical test bench. Clip the loads together, and the motor immediately runs the switch down to the .003-volt position and stops. If one is measuring a number of voltages on the same range with the switch in the HOLD position and then desires to switch to another range, the switch is simply turned to AUTO until the desired range is indicated.

It is a definite convenionse to have the sutomatic feature, but even more important is the consistent accuracy of the instrument. With a scale almost four inches in length, the divisions representing 100 microvolts on the 3-my range are about 3/32 in apart, which makes for easy readbility. The input and output terminals are of the standard laboratory type with %-in spacing, and a 4-ft, contral cable with clips is supplied as the test load.

The total time required for the range switch to run through its slower positions from one extreme to the other is less than three seconds, so the user has no delays because of the sutomatic feature. And while any properly designed table voltmeter should not be susceptible to damage from applying, say, 300 volts when it is set on the 3-mv range, it is comforting to know that this instrument selects its own range so it une never be left on a low setting with a high voltage applied for any length of time—which might damage the meter.

One of the first things a new user will want to do with this instrument is to conmeet it to a program line and watch it drive itself enzy chasing program levels up and down. But once this entertainment feature has been observed, the instrument will then be put to work as a superb device for everyday use-with excellent accuracy and at a reasonable price. **P-25** 

### INNER-GROOVE DISTORTION

#### (from page 34)

tance and offset angle. Returning to Fig. 1 it can be seen that between 3.5 in. and 3.75 in. the tracking error of arm "A" becomes higher than that of arm "B." This means that the error of arm "A" is higher for approximately the last 2/5 of the record. In addition, using 3.14 as pi, the circumference at the 5.75-in. radius is 36.1 in. and the circumference at the 2.25-in. radius is 14.1 in. Thus the outside groove is 2.56 times as long as the inside groove. Conversely, a given length of groove at the 2.25-in. radius contains 2.56 times as much information as the same length of groove at the 5.75in. radius. This situation is aggravated by the fact that many musical selections end more loudly than they begin. These more heavily modulated inner grooves are naturally more prone to tracking error distortion. Furthermore, the importance of "skating force" diminishes considerably when overhang distance and offset angle are reduced. In fact, possibly only the constant force of arm inertia remains a factor when these two values are made sufficiently small. In the light of the above, the author submits that "inner groove distortion" is unavoidable, but with optimum values of overhang distance and offset angle can be minimized; and that arm "B" is the better choice for the reproduction of modern stereo records.

#### APPENDIX 1

#### Tonearm Resonance

The resonant frequency of a tonearm is determined by the total mass of the arm versus the combined compliance of the cartridge and the vinyl record material. Since compliance of the record material is fairly constant, and that of the cartridge is normally not controlled by the arm designer, arm mass essentially determines resonance. Undamped resonance in the audio range will increase apparent bass, but will also increase rumble response and upset good tracking. Therefore, one approach has been to place arm resonance one or two octaves below 20 cps. This avoids the two rumble frequencies, 15 cps for the small 3600 rpm synchronous "clock" motors, and 30 cps for the heavy 1800

rmp motors. But placing resonance in the subsonic frequencies without damping it is possibly harmful in that "q" is greater at lower frequencies and any subsonic vibrations introduced into the system may overload amplifiers and cause distoction there. An early method of combatting this problem was damping of the tonearm pivots with a silicon derivative. This had the advantage that the arm could he literally dropped on the record without doing any harm, but it also caused overly high pivot friction, particularly in the lateral plane. The most recent approach has been to place resonance at a higher frequency and then damp it by allowing the counterweight to resonate at the same frequency. This works on the same principle as the bass reflex loudspeaker enclosure, substituting two smaller resonant humps half an octave on either side of the original resonant frequency. If the chosen frequency is 15 cps instead of 5 cps, then the undamped "q" is lower to begin with, and when the counterweight is isolated from the arm with damping material, the peaks appear at approxi-mately 11 cps and 22 cps, Dips in response will appear at both fundamental rumble frequencies, making 15 cps an extremely logical choice of damped resonant frequency. 死

### TAPE REVERSING MECHANISM

(from page 26)


transformers and the power supply are mounted on the control chassis below the delay relay. The upper right plate contains the latching relay and thermaldelay relay. On the right, below the realing motor, are mounted the transistor relay,  $K_s$ , and relay  $K_s$ . At the bottom, near the center, are the two switching solenoids and head-selection switch for the 4-track heads. The box at the lower left contains the 2-track or 4-track selector switch. Reversing relay,  $K_{ss}$  is mounted within the main chassis just below the d.c. power supply.

Power and connections to the transistor circuit and relay are made through feedthrough terminals at the lower portion of the deck. (See Fig. 1.) The manunl reversing switch is mounted on a bracket adjacent to these terminals. Flexible leads transfer the power to the transistor circuitry terminal board mounted upon the tape tension rack ansembly, which moves up and down by the action of the tape-drive control lever. At the opposite end of this rack, near the capstan, there is an "L" shaped metal pull-down hook that automatically pulls the tape away from the heads during fast realing. The oxide-confacting surface of the hook utilizes a glass rod. (See Fig. 8.)

The additions, mounted on the front of the tape dock, are enclosed during normal operation. An additional tape guide was placed to the right of the reverse playback head to help align the tape travel during reverse play mode.

The Nortronies TLB-2 4-track stereo heads are used on a specially fabricated hracket. The bracket was constructed to allow adjustment in three planes. These particular heads require a magnetic shield to reduce induced hum flux. A metal magnetic shunt plate was positioned to distort the hum flux to the minimum value for each head. These were mounted on the pressure rack and pressure roller arm to allow automatic retraction during reeling and threading operation.

Another variation would be to install a second photocell sotup at the right side of the mechanism, or logic circuitry with the present device, to automatically place the playback mode back into the forward direction for repeat of the complete tape program. Thus, if 10½-inreels were used with 4-track information on ½-mil Mylar tape, it would require over four hours of playing time before the program material would repoat itself when played at the speed of 7½ ips. All that is required for this feature is



World's

ortable

ecordi

A recording studio in a suitease-that's how NORELCO '400' owners describe this most advanced (and most popular) self-contained storeo tape recorder. VERSATILITY: 4-track stereo recording and playback, as well as 4-track monophonic recording and playback, at any of its 3 speeds. PROFES-SIONAL EXTRAS (at no extra cost): mixing, monitoring and sound-onsound facilities. AUDIO FACILITIES: completely self-contained, including dual recording and playback preamplifiers, dual power amplifiers, two NORELCO wide-range, stereomatched speakers (one in the detachable lid) and stereo dynamic microphone. For complete specifications, write to NORELCO. In the meantime, see and hear the Continental '400' at any leading Sound or Photo Dealer.

NORTH AMERICAN PHILIPS COMPANY, INC. 210 Durty Avenue, Hickseille, L. L. N. Y.



#### Announcement .

RADIO MAGAZINES, Inc. is pleased to announce the acquisition of Communication Engineering and of the Communication Engineering Book Company, both formerly of Monterey, Massachusetts, and beginning with the January, 1962, issue will continue the publication of the

## **Communication** Registries

which have been published continuously since 1944 by Milton B. Sleeper. These Registries are published as a service to engineers, consultants, company and public officials, operators, and equipment manufacturers in the communication field. Communication Engineering Registries are published quarterly, each one covering a specific group of services. The information is provided in two sections, as follows:

#### Part I. Listing by names of licenses showing:

1.	Name	and ad	dress	of lices	nsee.
		1000 Contraction (1990)			

- ocation of each fixed transmitter.
- Number of mobile and portable units authorized.
   Operating frequencies of fixed, mobile, and portable transmitters, including relay, operational, and control transmitters.
- 5. Call letters.
- 6. Make of equipment used.

#### Part II. Listing by operating frequencies shows:

- Operating frequency.
- Location of transmitters.

Service for which operation is authorized. Additional information on each transmitter and its location can be found by referring to the listing by names of licensees.

1962 RECISTRY OF IND Revised annually and issued			loir san bints
Special Industrial	Power Unility	VHE	Maritane
Forest Products	Petroleum & Gas		Press & Motion Picture
1962 REGISTRY OF TRA Revised annually and issued			
Railroad Taxi	Auto Emergency	Highway Trucks	Mater Califier
1962 REGISTRY OF BUS Revised annually and issued	the state of the s		and the second se
Business Service Manufacturer's Service		vg (Radia Paging) wrier Mobile	Misc. Common Carrier Tel. Maintenance STL for Radio Bostg.
1962 REGISTRY OF PUB Revised annually and issued			ing servicest
Police (State, County, Municipa Fire (County, Municipal) Local Government	III Highway Mainter Perestry Conserve	ition zation	Emergency (Relief organi- a, Doctors, Veterinarians, lances, School Buses)
COMMUNICATION		Mincola N Y	
ENGINEERING			
My remittance of \$	is enclosed for the	following Registries:	
IMMEDIATE SH	IPMENT	AVAILABLE	AS ABOVE
Camplete set, 196		Complete art	, 1962, \$20.00
[] 1961 Industrial, St [] 1961 Transportation	CONT PERSON AND AND AND AND AND AND AND AND AND AN	1962 Industr	and the second sec
1961 Busimess & M			s & Misc., \$7.00
1961 Public Safety	\$4.00	1942 Public :	Safety, \$6.00
Name			
Address			
City	z	one 5	late

to effectively place the intching relay hack into the forward mode. Momentarily switching SIA to the stor position and back to the BUS position would accomplish this. The operation, when switching to the opposite mode, requires a gradual slowing down and change in direction so that no loops or tape stretch would result to even 1/2-mil tape.

### **RECORD REVUE**

(from page 48)

<text><text><text><text><text>

" part of its style. The 1961 "omnitass" record isn't as com-The 1961 "omnitus" record built as com-plex as it looks in print; a number of the works are very short. The jaunty "Histoire its Soldai" sails takes up one whole side; the similarly jazzy Octet, a favorite of mise, is one major work on the reverse, the other being the revent "Movemants" with pinns, first heard in 1960, applying serial thinking to variens aspects of musical structure.

Bartok: Three Village Scenes (1917); Music for Strings, Percussion and Celesta (1935). Budapast Radio Orch., Choir, Lahel.

#### Westminster WST 17004 storeo

<text><text><text><text><text>

58

### TRANSISTOR POWER SUPPLY

(from page 29)

When the system is first switched on it will go to this position because the enpacitor connected to the base of  $Q_{10}$  will delay the flow of base current until  $Q_{20}$ has run off and seized control.

Now we start to move the cathode potential of the diode D<sub>11</sub> negative. The anode is at about +2 volts and once we go negative beyond this point we start to drive current into the base of Q12. The emitters of both Q12 and Q14 start to move negative so that the current through Q11 begins to drop. This is enough to produce regenerative action through the resistance coupling the collector of Q1, to the base of Q11, and the circuit switches to a state in which Q<sub>10</sub> is on and Q12 is off. The current when  $Q_{11}$  is bottomed can be some  $2^{1/2}$  ma. compared with about 0.6 ma when Que is bottomed. The result is that the emitter of Q11 goes negative and drives Q14 hard.

When Q<sub>14</sub> bottoms it clamps the base of Q<sub>s</sub> in the regulator circuit down to the zero voltage line and, just to be sure, pulls the bases of  $Q_{s,s,\tau,s}$  down to zero voltage through the diodes. In consequence all these transistors are cut off and only a small leakage current. can flow through to the load. This is quite a safe condition, for the transistor dissipation is low. The energy stored in the filter choke can cause a voltage rise of about 5 volts at the collectors of the regulator transistors and this must be remembered when choosing the type to he used. It would be imprudent in equipment of this kind to go to the lowest possible working voltage and I should think twice before using, for example, the CTP1552 which has a V ces (SUS) of 20 volts at I3 = o, Ie=1.5 amp instead of the CTP1544, which stands 30 valts under the same conditions for only a small increase in price. The 2N1147 which is netually used is rated at 25 volts under these conditions and this means that there is a safety margin of at least 5 volts. It will be obvious that by altering the resistance of  $P_{II}$  we can alter the current at which this switching action takes place, R<sub>11</sub> is chosen to make the system switch at about 35 amps when Pro is set to zero: this is to protect the power unit, We then set P ... to switch the system at just a little more than the equipment which we are supplying should take and we will automatically protect this. The switching time is of the order of a millisecond so that it can catch thermal runaway almost before it takes off.

An important point in the use of any protective system is the resetting. We must be able to get the system operating again after a shut-down, but we must not be able to hold it on if we still have overload conditions. The capacitor connected from collector to hase of Q ... through a pushbuiton acts as a reset control. When we press the button we can consider the capacitor as an instantaneous short circuit, lifting the base up to the collector. This makes Q12 conduct and thus, by regenerative action, cuts Q12 right down and holds Q13 in bottoming. The resistance in parallel with this capacitance is too high to hold Q., on but is there just to leak sway the charge on the capacitor so that if  $Q_{12}$ is being held on by excessive current, the circuit takes a quick look at this and shuts off again. We must wait a few seconds before we can try to restart the system.

My impression is that this system is completely safe. It was set up with an automatic short-circuit system which put on a complete short-circuit at the terminals, removed it, re-set the system and started again. I have now forgotten how many tens of thousands of times the system was operated but really after the first few hundred times the only point in going on is to provide material for an advertising department. The control system is easily adapted for use at other voltages and at lower currents. If you expect to use a unit of this kind at full current and maximum voltage for prolonged periods on really hot days I should be tempted to mount simple bimetallie thermostats set to, say 60-deg. C on the heat sinks right next to the power transistors and use the contacts of these to switch the base of Q<sub>1</sub> down to zero level if the system overheats.

This is not a constructional article, at least not one of those detailed descriptions of exactly where to drill every hole and mount every component. When I was ten years old I learned to get along building circuits with the components I had, not the ones in the book -the economic child in a non-affluent society. Now I believe that if you propose to build a system like this, which may cost several weeks of a teacher's pay for components and a good many hours to assemble and test, you ought to spend a couple of hours making sure you really know what you are doing. Failing that, earn some money doing something you do understand and, after you have paid your taxes, buy a power Æ unit.





acoustical take equalizing music system

ISOTONE'S superior performance is Equational — as in the live concert hall ; no ricaclusting bass bombardment suppressing the "voice" of the orchestra. Yet, a massive self-containnest is apparent, restful, completely sutfaving. Insist on hearing an isotone. The Calles, 1 on ft., 2 speakers. Sin. The Equant, 3 on, ft., 2 speakers. Sin. The Equant, 3 on, ft., 2 speakers, 810. (Both Bluetrated). The Erales, 6 on ft., 3 speakers. \$260. Send for brochure. Representatives invited to inquire.

ISOTONE ASSOCIATES 3402 Third Avenue New York 56

Circle 598

AUDIO . JUNE, 1962

59



**Maintaining Hi-Fi Equipment** 

taining Hi-Fi Equipment Joseph Marshall A valuable reference for anyone whote Eving or hobby is servicing hi-fi equipment. Outlines the professional approach fai-terricing all types of hi-fi components. Covere trauble-shaping of elec-tranic, mechanical and accounts problems. 224

No. 58 Poperhack \$2.90\*



Understanding Hi-Fi Circuits Norman H. Crowhurst One of the best known and highly popular tech-sical hi-fi authors an-alyzes all the important circuits of a hi-fi system in this important back. Fully covers all types of audio circuits inverter, driver, output stopes, feetback, demping—plus much more. A walvahle reference for the souther, hobbyist and techniciun, 224 pages. No. 64 Paperbound \$2.90\* Normon H. Crowburst

NOOSCIL

NOLDARD OWNOL \*

"the best of AUDIO" -



Hundbook of

Sound Reproduction

Right up to date, a com-plete course on sound to production. Covers avery-thing from the basic elements to individual chapters of sech of the important components of a high fidulity system.

No. 110 \$3.75\*

Edger M. Villchur

Order your books leitu mail — save time and we pay the postage ŧу

A convenient service to AUDIG readers

**Basic Audia Course** Basic Audia Course Desold C. Hoefler This book is written for the hi-fi enchosiast who wants to venture into the interesting technical side of hi-fi components. Cov-ers the fundamentals of pudio and high fidelity systems from precurp to inudisecker — the nature of sound — unolyses of components — recording techniques, 224 pages. No. 66 Paperback \$2.75\*



Designing and Building Hi-Fi Furniture

Juff Markel

Juff Markel Written by a professional bi-II furniture designer who has tough furniture design of leading col-leges, this back is an ap-thantic reference of value to the H. f. fan and pro-fessional custom builder. Carore averything fram types of woods to furni-ture finishing for the machanically addep; de-sign principles, styles and arrangements for the decor minded. 224 pages. arrangements for the decor minded, 224 pages No. 79 Paperback \$2.90\*





Staros....How II Works Starss... How II Works Herman Burstein A well known outharity works on the exciting technology of starse. Its theory and operating techniques including re-carding, playhack, broad-costing, simulcasting, multiplexing. Covers starse disc and topins with a unique and spac-ticul approach. 224 pages.

#### Introduction to Hi-Fi

Introduction to Hi-H Clement Brown An eriginal, refreshing approach to bi-H theory and preside—a typically British theorughness in the discussion of pick-ups, preamps, emploies, typeskers, neoutics, etc. with an interesting progressis of hi-fi in the twust. The outhor is a renowned British author-ity, this style contributes His style contributes resh new look or hi-fi. o fresh row 192 pogés. No. 88 Paperback \$3.20\*



"The AUDIO Cyclopedia" Howard M. Tramaine

Neward M. Tramaine Here is one single volume with the most compre-hensive coverage of every phose of outine. Concise, securate explanations of all outine and hifs sub-issis, Mare than 7 years in proportion—the most outharitative encyclope-die work with a anique quick reference system far instant answers to any question. A vital com-plese reference back for worky outine angineer, technician, and serious outlight.




No. 123 \$19.95\*





No. 80 Peperback 52.90\*

ity;





Frepored and edited by C. G. McProud, publisher of Audio and noted au-thatity and pioneet in of Audio and pioneer in the field of high fidelity. Contains a wealth of ideas, how to's, what to's, and when to's, wil-ten so plainly that both engineer and layman con appreciate its valuable context. Covers planning, problems with decention, cebinate and building hicebinets and building hi-fi farmiture. A perfect guide. No. 115 \$3.50\*

Tops Recorders and Tape Recording Harold D. Weiler



A complete book on home recording by the outbor of High Fidelity Simpli-fied. Easy to road and born the techniques re-quired for professional results with home re-orders. Covers roam results with home re-corders. Covers roam acoustics, microphone techniques, sound effects, editing and splicing, etc. Invaluable to recording enthusizets.

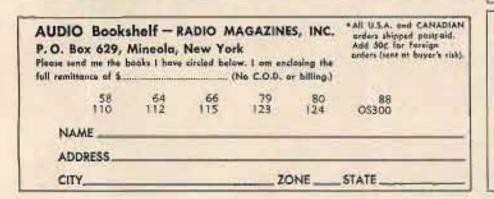
No. 112 Paper Cover \$2.95\*

#### MONTHLY SPECIAL! SAVE \$5.25 Save over 45% with this collection of AUDIO Books.

Handbook of Sound Reproduction (\$3.75) best of AUDIO (\$2.00) McProud High Fidelity Omnibook (\$2.50) Tape Recorders & Tape Recording (\$2.95)

TOTAL VALUE OF ALL FOUR BOOKS \$11.20 Your cost ONLY \$5.95 POSTPAID

This offer expires June 30, 1962. Good only an direct order to Publisher CIRCLE OS300



edited by C. G. McProud McProvid A new sampandium of AUDIO knowledge. Here is a cellection of the best of AUDIO - The AUDIO Clinic by Jaseph Olavanelli moted audio engineer and the original high fidelity an-swer-man - EGUPMENT PROFILES edited by C. O AUDIO. Here is a wealth of hi-fi and audia infor-mation. Answers to the most important issues to high fidelity and a vulu-oble reference. la infaceriza. No. 124 Volume I \$2.00\*



#### HERMAN BURSTEIN

#### **Recording Level**

Q. In copying a stored tape I have been taid of different methods of sotting the record levels. Should I set both record levels at the same number I have been told that I should set each level meter so that the needle of the VU meter just goes up to the red. In other words, I might be setting the left channel at No. 2 and the right channel level at No. 4. It seems to me that parts of the soft music might be amplified too much.

A. In recording—whether espying a tape, disc, or radio program—you don't go by the numbers as a rule but by the indication of the record level indicator; in your ease, by the VU meter. Otherwise you may get substantially different recorded level on each channel. The pointer should go up to, but not into, the red region ou signal peaks; at average levels it should be 10 db or more below the red region.

or more below the red region. In a rare case, it may be intended that the level should be different on each channei. If you know this to be true, you might then go by the numbers; whichever channel is loader should cause the matter for that channel to go up to the red region on signal peaks, and you would then see to it that both gain controls are set to the same numher. But in the absence of specific knowledge that one channel should be appreciably loader than the other, your aim should be to set the recording gain control on each channel so that the maximum level is the same on the two channels. Should rou subquently fied out that you have made a mistake in doing so, this mistake can be corrected in playback by reducing the volume of the appropriate channel. Such a mistake has an advantage: it maximizes the signal tomoise ratio on the channel that you have recorded at too high a level.

The foregoing statements all assume that the record-level meters for the two channels are properly calibrated so that they give the same indication for the same recording level.

#### Location of Topks

Q. Would it be harmful to tapes to place them near an amplifier, tunst, or preamplifier because of the transformers in these components?

A. It is taking an unnecessary chance to place recorded tapes near any body which produces a magnetic field, such as the power transformer of an audio component. The magnetic field tends to erase the tape, especially the higher frequencies. In the once of an unrecorded tape, the transformer might leave some hind of hum imprint when it is shut off. It would then be necessary to make sure the tape is adequately erased before recording on it, especially if you had left the tape near a transformer as powerful as that in a steree power amplifier. Conceivably, although not too likely, the hum imprint might be so strong that the erase head could not erase it completely, requiring a bulk craser instead. Tapes have a certain amount of memory, and it is possible that something which you think has been adequately erased by the crase head may return with just enough strength to become barely audible.

#### **Monitor Phones Impedance**

Q. I own a \*\*\*\* preamplifier, \*\*\*\* power amplifier, and \*\*\*\* tape recorder, as well as a timer and turntable. I wish to use carphones so that I can listen to music from any of the signal sources. The manufacturer of the tape recorder states that 8-ohm phones should be used. I have been told by someone else that I should use phones having several thousand ohms impedance. What should I do?

A. The impedance of the headphones depends upon the point at which you plan to pick up the signal. If you are going to pick up the signal at the output of the power amplifier, then phones with an impedance in the vicinity of 8 ohms would be correct. If you plan to pick up the signal at some point prior to the power amplifier output, then an impedance of several thousand ohms is imperative to present loading down the circuit and causing excessive distortion and signal loss. Thus if you wish to obtain the signal at the point in your preamp which feeds the taps recorder, as impedance of several thousand ohms is necessary 1 he same holds true if you plan to get the signal at a monitoring point in the taps recorder. On the other hand, 8-ohm phones might be used at the latter points if these are fed by a suitable impedancematching transformer.

#### Finding Old Tapes

Q. Is it possible to obtain a stereophonia tape of "Toccatas for Organ," Somotaye SWB20047 This tape was released in 1956 or even carlier. I have been unable to find a copy in Chicago and I wonder if you could suggest any sources of supply or information on the content and artists on the tape. I believe this was a two-track tape and I am hoping that it was reisened on form-tracks.

A. I am hopeful that a reader of this colman may come to your aid by sending me the information you desire; if so, I shall immediately forward this information to yon. In the meantime, following are a couple of suggestions. Dubbings Sales Corp. may have had a hand in the production of the two-track version of the tape you are seeking. Dubbings now goes under the name of Scott Instrument Labs, and you might query them. The address is 226 Franklin Avenue, Hewlitt, N. Y. You might also query United Storeo Tapes, 88 Llewellyn Arenne, Bloomfield, New Jersey. Ze

## Chief Fidelitone ingredient:



## QUALITY

We don't use just diamonds—we use gem stone quality diamonds.

And it's the same with each component of each Fidelitone diamond needle. The finest materials, engineering talent, and workmanship — all combine to assure you of quality needles for quality sound reproduction equipment.

When you need a needle, get quality — specify Fidelitone on top since 1929.

> "Best buy on records" Chicago 26, Illinois Ercis 614



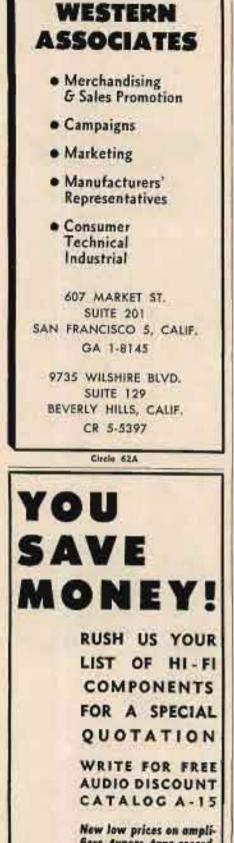
#### When KLIPSCH speaks even PAGLIACCI listens!

For he knows original sound when he hears it... he's made it!

If you have ears like Pagliacci's, you'll appreciate the Klipsch CORNWALL, a speaker you can place against a wall as wall as in a corner. Yet its performance is second only to the KLIPSCHORN corner horn speaker. Ideat for storeo.

horn speaker. Ideal for storeo. Ask your dealer to challenge your Pagliacci ears with a Klipsch speaker system. Or write for information.

KLIPSCH & ASSOCIATES, INC. POST OFFICE BOX S6A MOPE, ARKANSAS Circle 618



new low prices on amplifiers, tuners, tape recorders, speakers, etc.

ELECTRONICS CO. 120 LIBERTY ST. NEW YORK 6, N.Y.

Circle 628

## NEW LITERATURE

• B-FI 5 PA Catalogues. University Loudspeakars has just announced the availability of two new catalogues: one covering the company's high-fidelity products interaction of the high fidelity products intalogue entitled "Your Guide to Component Steree High Fidelity" is a 20-page brochure dascribien all of University's high-fidelity components and includes a complete guide to component steree high fidelity in general. The guide tells the prospective hi-fi purchasar how to choose and appraise components, compares components to consoles and includes complete and appraise components, compares who wish to design and build their own appeaker system. The public address catalogue is 12 pages and includes, besides detailed product descriptions, much helpful application information on using frivers, trumpet, paging-taikback speaktrs, sound columns, and hi-fi speakers for PA use, Either catalogue is available freeof-charge University Loudspeakers, White Plaina, N. P.

Plaina, N. V. P-11 • Storso-HL Fi Brochure, A 1-color brochure which allows assist reading because of its hold open format, Altas's 1962-63 storso high-fidelity brochure, AL-1302-3, dotaths its high-fidelity products ranging fram microphones, tuners, amplifiers, speakers, and speaker Systems, Fastured in the brochure is the new TOSA "Astion" AM -FM multiplics tuner-amplifier. Also included is an illustrated section covering romnamended sizeso component arrangements. Alter Lansing Corp., Anahelim, Calif. P-12

• Confermed Tube Catalogue. Antherex Electronic Corp. antounces a new Sz-page conducted tube intalogue intended to surve as a quick reference guide for designers of new equipment as well as for replacement tubes. This new Amperex catalogue contains a numerical index, descriptions and basic specifications on the full line of Amperex tubes. Free copies may be obtained by writing on company stationery to Amperex Electronic Corp., Adv. Dept., 250 Duffy Ave., Hicksville, L. L. N. Y.

L. L. N. T. Anditorium Sound Systems. Model sincifications for 14 types of sound systems suitable for auditoriums and other meeting places with capacitles ranging from 300 to 2000 seats is made available in a brochurs estilled "Structured Sound" by the Radio Corporation of America Audio-Visual Products Marketing Group. The systems provides a choice of highor low-level sound distribution in schools, churches, and other public places and can be installed in most cases by independent contractors and radio-TV servicemen. Radie Corporation of America, Meadow Lands, Pa. • Electronics Data Handbook A revised

Linns, Pa. Prist Bierbrowics Data Handbook. A revised and enlarged edition of the Allied "Electronics Data Handbook" oontaining an upto-date listing of most commonly used lables, formulas and other reference matorial has just been sublished. It is edited by L4 Cdr. Nelson M. Cooke, UBN (Ref.). New data and the revised edition indudes: Usale transistor formulas and symbola: common-smilter and semplifier circuit figurations, and uncause tube createrparts; a transistor radio and mercury bettery interchangeability pude: charts showing diract interchangesbility between American and British tubes; the latest Greek alphabet British tubes; the latest on db gain and loss and altenuator network formulas. All reference saterial of earlier editions has been retained including log and trig tables; E1A and military color codes: fundamental algebraic formulas. The handbook contains 84 pages and is priced at 356 postpaid in the USA and is available from Allied Radio Corp. 100 N. Western Avs., Chienge 80, Hilmais, Aak for the Electronic Stata Handbook (Catalogue #25K308).

## -CLASSIFIED-

Rates: 104 per word for insertion for nonenumerical advectionments: 254 per word for commercial advectionments. Rates are set, and an insertial advectionment. Rates are set, and an insertial by restitutes in fail, and must reach the Anne Yard edits by the topi of the month presenting the data of issue.

#### HIGH FIDELITT SPEAKERS BEPAIRED AMPBITE SPEAKER SERVICE 168 W. 23rd St., New York 11, N.Y. CH 3-4812

ENJOY PLEASANT SURPRISES! Then write us before you purchase may hi-ft Yon'll be glad you did. Uungnal anvings. Key Elictronics, 120 Liberty St., New York C. N. T. CLoverdale S-4285.

GLOBAL TAPE RECORDING EXCITANGE HOBBY CLUB most sewarding habby known for all ages, music, educational knowledge, or small talk, Write Mollway Co. 216 W. Jackson Bivd, Chicago S, DL, or S1 W. 35th St., New York L. N. Y.

FOR SALE: REL "Precedent" FM taxes 646-C including service manual, perfect couldtion \$185. Baling, 4484 S0th Mt., San Diege 16, California.

HIGH FIDELITY DEALERS AND SERV-ICE MEN: Earn big profits from a professional approach to sound reproduction. A card or latter bring, full information. No obligation. WILLIAM N. GREEN ASSOCIATES, Consulting Engineers. El Impavelal Building, San Juan, Puerto Rico.

WE RENT STERIOD TAPES; both 2- and 4-track; all labels. Over 2500 different. Furn BROCHURN, Steree-Parti, 311R Centinels Ave., Underwood, California.

PhOPESSIONAL RECONDITIONING all nullo and recording equipment. Low prices on components with service. Best trade in deal in the country. Dick Simms, Audio Vrading Post, Inc., 58 W, 48 St., New York 34, N. Y JUdsen 2-2856, 2nd Soor.

SALE ITEMS -- bulk tapes -- component quotes, Bayia, Box 131-0, Wantaga, N. Y.

PROFESSIONAL PRESTO 6N console disc recorder, amplifiers, cutting beads, automatic squalizer. Good condition. Trade for Amper 354 or 351, 93 2-track stereo Concertese, or Presso tape recorder. John Price, 11819 Lippitt, Dallas, Texas.

WANTED : Olion enterheads, 2 Presto 8D or 8DG disc recorders, Sound Studies, 230 N. Michigan, Chicago, IIL

MAN, LONG EXPERIENCED ht fi installations and administration loaking for appropriate position. New York City area. Box CF-1, Audio, P. O. Box 529, Mincola, N. Y.

SELL : Two Alter Lansing condenser microphone systems (21B), now condition 3100 each. Matched pair, excellent for stores recording, V. R. Bein, 418 Gregory, Bockford, III.

WANTED: Fisher AM-80 AM tuner or 89-B AM-FM tuner, Harry Pearson, 202 Jamesville Road, Dewlit 14, N. Y.

MARANTZ 1C andio consolutie with calinet \$168 value, perfect condition \$40. Fairchild \$11 3-speed helt-driven turntable, hysteresis motor, mahogany base \$169 value, perfect condition \$25. John Bieb, \$118 Lincoln Place Drive, Des Moines, Iowa.

MUST SELL MY ENTIRE AUDIO SYS-TEM Klipsch type 3 way horn 5225 ; levingly made Patrichanitype ham hern 5225 ; Exectro-Voice MZ-30 mid-mage horns 525 anach, 4 4401 tweeterns 511 cmch, factory assomhled EUCO HF-35 preasuration for the second second EUCO HF-35 preasuration of the second mode second second second second second second and second second second second second second AM HFT-34 S37. John Ingram, 2551 Charing Baad Columbus 21, Ohio, HU 6-5784.

SELL : two Dynakit preamalifiers and stored adapter, perfect condition, hardly used \$60, Disk Lorezand, 86 Locust Road, Winnetko, III,

WANTED: Marantz electronic crossover. any condition. Otto Fightman, 400 Timpson Fines. Brons 55, New York.



### Industry Notes ...

• Temmer Acquires Control of Gotham Audio. Stephne F. Temmer formerly a 50 per cent stockholder in Gotham Audio Corn has acquired all of the outstanding stock interest formerly held by Hal Michael as of February 33, 1362. Mr. Michael, who resides in Hellywood, California, represents Gotham's imported products in the greater Los Angeles area under an agreement between the parties. Gotham Audio handles the products of Neumann, Beyer, Lyree, Bogen-Germany, Vierling and many others. S. Allen Selby III has joined the Gotham Audio staff in a sales onpacify to assume the duties vacated by Mr. Michael Mr. Selby was previously associated with Radio Shack Int. of Boston and Lang Electronics Inc. of N. X.

• Fickering Team Realigned. The sales and product-planning team at Pickering & Ca. Inc. is undergoing a realignment of functions, according to Walter O. Stanton, President. The move coincides with the introduction of a new product line at the May Parts Shaw. Two unjor personnal changes have occurred: C. R. "Bay" Bennett has moved into the sales lineon post as Dealer-Merchandlsing Manager, and J. E. Pox has become Flanning and Product Manager. The new Weitt Ceast regional office will be run by R. H. "Matt" Matthews. The job of Sales Manager held by George Peterin who recently moved to a sales spot with Reeves-Soundcraft in Danbury, Conn. no longer exists. The present realignment includes the functions novered by Peterin.

• Norman Sanders Joins University. University Loudspeakers announced the appointment of Norman Sanders as regional sales manager for the commany. Charles Ray, general sales and merchandising manager said Mr. Sanders area of responsibility would include the Central United States supervising the sale of University high fidelity and public address speakers and murophones. Mr. Sanders is a veteran in this field having Laiped to start the hi-fi department at Leonard Radio in 1946. Since that time he has served as Assistant Sales Manager for Pilot Radio Corporation. Sales Promotion Manager for Harman-Kardon, High Pidelity Manager for Liberty Music Shona, and mitical sales manager of Crosby Electronics.

Mactronics.
A package design program that has been in progress for over a year recently was culminated with the aclection of the Electro-Volog 'new look' cartan. The microsoftal packaging format submitted by Rarger Box Co., Mishawaka, Ind. was selected on the basis of its high visibility, olean lines, fexibility, and ability to provide the best vehicle for the E-V corporate image. Don Kirkensdall, 3-V Adv. Manager explained that the changes error would be done as quickly as possible. He said 'we want to make it clear to our constoners that because a product might onincate that the product has been on our shelves for any length of time. This situation would only imply that at the time that.

HI-FI RECORDING TAPE
Solize Free (except 2400') Frog. Bein; ;
20, 50.000 eps. 15 das usses-back gentanter
3-11 12-23 24+
IN A CONTRACT OF A
1200' 7" Antala \$1.29 \$1.17 \$.99 1200' 7" Antala 1.70 1.59 1.45
C WINN OF THE REPORT OF THE PARTY OF THE PAR
The comments while were started
this Be Asserted, Add 15c Postage Per Rarl
10g for 114 + Lot Orders
HI-FI COMPONENTS, TAPE RECORDERS
At winimals prizes shipped within 24-48 hours.
We'll alread low quotes an other pockaged MI-VI
inquiries. Send for free wholesafe catalogue.
125-N EAST B& ST. NEW YORK 2R. N. Y.
0.00
CARSTON SAL
The set of
Circle 69C

### NEW FAIRCHILD CONAX ELIMINATES PRE-EMPHASIS PROBLEMS AUTOMATICALLY!



- CONAX will produce increased signal levels in recording and FM broadcast
- CONAX will reduce distortion in tape recording and tape duplication
   CONAX will minimize tracing distortion

CONAX has been engineered by FAIRCHILD to cope with the problem of distortion produced in recording and broadcasting by excessive, instantaneous high frequency peaks. The CONAX "previews" program material in emphasized form for efficient high frequency control. The device is based on the integrating properties of the human ear. The CONAX sction is inaudible and instantaneous – 1/40,000ths of a second. CONAX efficiently eliminates problems of overload from loud cymbals, multed frumpets, bells, and the everpresentsibilant singers without quality degradation. Madel 602 – Steree \$495. 600 – Mane \$330.





Circle dall



AUDIO • JUNE, 1962



# how to keep the ZING in tape recording

Sure, you can make tapes with a package recorder. You can do it far better with a Viking 86 Stereo-Compact.

But., ... Viking recognizes that there are still rugged individualists who like to "roll their own!"

They like the flexibility that comes only with component tape equipment. They like the performance that is obtained only with the precise adjustments possible on Viking tape components.

And they especially like the feeling of satisfaction that comes with building their own system from components ... knowing that it works at peak efficiency.

For these, our very special friends, Viking builds extremely dependable tape transports with flexibility not found in other decks. High performance Viking recording amplifiers make possible stereo and monaural, 2 and 4-track systems unexcelled in performance and versatility.

Full technical literature is now available on Viking 86 and 76 series decks and amplifiers. We invite you to send for this data. It will be mailed to you without obligation.



# Now is the time to come to the aid of your party!

The more you enjoy outdoor living, the more you'll enjoy the Electro-Voice Musicaster-world's finest weather-proof loudspeaker system.

A Musicaster will add to your fun wherever you are. Whether you're dancing under the stars, swimming in the pool, or relaxing around the barbecue in the backyard, music from a Musicaster adds the pleasure of outdoor high-fidelity music from your present Hi-Fi system, radio, phonograph or TV set.

It's easy to connect for permanent use outside, or you can simply move your Musicaster into the recreation room for year-'round pleasure.

Designed for indoor-outdoor use, the E-V Musicaster obtains high-fidelity response from a heavy-duty weatherproofed speaker mounted in a rugged aluminum die-cast enclosure. This combination insures long-lasting satisfaction under all conditions.

Now is the time to come to the aid of your outdoor party . . . with an Electro-Voice Musicaster, It's easy to install ... send for full information and the name of your nearest E-V sound specialist.

State



ELECTRO-VOICE High-Fidelity Speaker System ... it's Weather-proofed!

ELECTRO-VOICE, INC., Consumer Products Division, Buchanan, Michigan