CDC ®

AUGUST/1965

60¢

...the original magazine about high fidelity!

CARTRIDGES

AMPLIFIERS

LOUDSPEAKERS

HEADPHONES

PREAMPLIFIERS

TUNERS

TURNTABLES/CHANGERS
TAPE RECORDERS

RECEIVERS

MICROPHONES

ANNUAL PRODUCT PREVIEW ISSUE







At last! A powerful solid state receiver designed expressly for knowledgeable audiophiles

Scott's new 348 tuner/amplifier is not designed for the Mrs. . . . or for the kids. It's not a simplified combination unit. This compact receiver is designed expressly for the man who wants a top-end high fidelity tuner, a powerhouse amplifier, and a preamp with a really complete set of controls . yet still wants all this in one compact unit.

The 348 is a unique piece of high fidelity gear. Scott engineers have loaded it with every feature and control in the book . . . and in hi fi engineering, Scott wrote the book. It packs a powerful 100-watt punch yet it fits in a standard 12" bookcase!

You won't find any output or driver transformers in the 348. Scott's advanced design has done away with these bulky distortion-inducing power-wasters.

New 348 has everything, even a sink!

The direct-coupled output circuitry of the 348 utilizes silicon transistors mounted on military-type heat sinks . . . more costly, but resulting in dramatically improved tran-

sient response, more instantaneous power for music peaks and cooler, trouble-free

Every control feature you'll ever need is included in the 348: adjustable Dynaural interstation muting control; five-position input switch; seven-position stereo selector switch: dual bass control; dual treble control; balance control; loudness control; compensation switch; main/remote speaker selector; three-level phono sensitivity switch; flywheel tuning control; rumble filter; scratch filter; and tape monitor.

In addition, the 348 gives you a wider range of inputs and outputs than you'll find on most separate units: a switched front panel stereo headphone output; tape head, phono, and extra inputs for both left and right channels, two Tape In jacks; two Tape Out jacks; and two AC outlets, one of which is switched.

The new Scott 348 is not inexpensive. Yet at 479.95 it represents one of the best high fidelity bargains ever produced. It is superior in performance and features to the most expensive separate preamps, power amplifiers and FM stereo tuners on the market . . . and if you've added prices lately, you know you can't come anywhere near the performance of the 348 unless you spend more than \$800 on separate units.

SPECIFICATIONS: Usable sensitivity (IHF), 1.9 μv; Harmonic distortion, 0.8%; Capture ratio, 2 db; Selectivity, 45 db; Cross modulation rejection, 80 db; Separation, 40 db; Music power per channel (at 4 ohms load), 50 watts; Steady state power per channel (at 4 ohms), 37.5 watts; Frequency response (1.0 db), 15-30,000; Hum and noise, -80 db.

Dimensions: In accessory case: front panel, 51/2" x 171/2"; from front foot to back of heat sink, 101/2".





H. H. SCOTT, INC., 111 POWDERMILL ROAD, MAYNARD, MASS.

Export: Scott International, Maynard, Mass. Cable HIFI. Prices slightly higher west of Rockies. Price and specifications subject to change without notice.

AUDIO

C. G. McProud

Publisher

Sanford L. Cahn Advertising Director

EDGAR E. NEWMAN Circulation Director Representatives

Bill Pattis & Associates, 4761 West Touhy Ave., Lincolnwood, Ill. 60646

James C. Galloway, 6535 Wilshire Blvd., Los Angeles, Calif. 90048

Warren Birkenhead, Inc., No. 25, 2-chome, Shiba Hamamatsu-cho, Minato-ku, Tokyo, Japan DAVID SASLAW • Editor

Janet M. Durgin

Production Manager

August, 1965 Vol. 49, No. 8

Successor to RADIO, Est. 1917

Contributing Editors
EDWARD TATNALL CANBY
JOSEPH GIOVANELLI
HAROLD LAWRENCE
CHESTER SANTON
HERMAN BURSTEIN
BERTRAM STANLEIGH
LARRY ZIDE

AUDIO Articles

Charles P. Fisher Donald R. Hicke

Fred D. Clapp

A "New" Ribbon Microphone
Putting Junkbox Meters to Work
Simple Transistor Driver for Stereo

Headphones 26

AUDIO Reviews

Chester Santon

Edward Tatnall Canby

Light Listening 8
Record Revue 30

AUDIO in General

Joseph Giovanelli

Edward Tatnall Canby Harold Lawrence

Harold Weiler Herman Burstein

Audioclinic Letters 6 Audio Erc 10 About Music 14 Editor's Review 16

Editor's Review 16 Sound and Sight 28

Tape Guide 73
Advertising Index 104

ANNUAL PRODUCT PREVIEW SECTION

Amphifiers, Basic and Integrated	32	Speaker Mechanisms	40
Preamplifiers	40	Record Changers	43
Tuners	42	Loudspeakers in Enclosures	64
Receivers	46	Tape Recorders	74
Tables and Arms	53	Microphones	22
Cartridges	56	Headphones	QE
Miscellaneous		87	03



AUDIO (title registered U. S. Pat. Off.) is published monthly by Radio Magazines. Inc., C. G. McProud, President; Henry A. Schober, Secretary. Executive and Editorial Offices, 204 Front St. Mineola, N. Y. Subscription rates—U. S., Possessions, Canada, and Mexico, \$5.00 for one year, \$9.00 for two years; all other countries \$6.00 per year. Single copies 60¢. Printed in U.S.A. at Bianchard Press Inc., Garden City, N. Y. All rights reserved. Entire contents copyrighted 1965 by Radio Magazines, Inc. Second Class postage paid at Mineola, N. Y. and additional mailing offices.



RADIO MAGAZINES, INC., P. O. Box 629, MINEOLA, N. Y. Postmaster: Send Form 3579 to AUDIO, P. O. Box 629, Mineola, N. Y.



Number 24 in a series of discussions by Electro-Voice engineers



THE ENORMOUS ROOM

HAROLD MAWBY Senior Microphone Engineer

A major part of the recent remodeling of engineering facilities at Electro-Voice was the construction of new anechoic test facilities to supplement the present four anechoic chambers in use in Engineering, Quality Control, and Production testing.

The new chamber is, by far, the largest and most versatile at the Buchanan plant, and may well be one of the largest anywhere devoted exclusively to audio transducer testing. It is designed as a cube 35' long, 26' wide, and 26' high, with a volume of 23,660 cubic feet.

All wall, floor, and ceiling surfaces (even including the door) are covered by 5' deep Fiberglas wedges protected by hardware cloth. Their extraordinary length is designed to absorb 99% of the acoustic energy that approaches the walls above 60 cps, so that measurements above 60 cps are essentially identical with "free space" conditions.

The floor, woven of 1½ miles of ¾" aircraft cables strung on 2" centers, is supported by massive 1-beams to take the extreme stresses involved. This grid is acoustically transparent, as is the nylon sub-floor below it, designed to stop any object dropped from entering the wedges at the bottom of the chamber. The grid is placed 4' below the center of the chamber so that comfortable working height is at the exact center of the room.

Two smaller chambers adjoin the main chamber. One houses the "standard" speaker used to test microphones. This speaker is calibrated from 20 to 20,000 cps with the National Bureau of Standards. A larger booth, in an adjacent corner accepts any standard size speaker to be tested, up to 30" in diameter. A standard exponential horn is also mounted for testing PA and high frequency drivers. This booth is, in effect, an infinite baffle of 250 cubic feet, padded with 4" thick Fiberglas on all surfaces, and with its face common to the larger anechoic chamber. This room may be entered without entering the anechoic chamber, thus reducing traffic and possible acoustic interference in the main chamber.

Ventilation of the main room is through hollow wedges to further reduce possible reflections. These wedges are located at three widely separated points. Twenty instrument hangers are spaced for a variety of test locations.

There are 22 electrically isolated, shielded channels available for connection to every type of signal source and test equipment. Automatic curve tracing, and servo-operated automatic polar pattern equipment speed routine measurement of microphone and speaker characteristics. The entire facility sits on its own foundation, completely isolated from the main building.

For technical data on any E-V product, write: ELECTRO-VOICE, INC., Dept. 853A 602 Cecil St., Buchanan, Michigan 49107



Circle 104 on Reader Service Card

COMING

.....

ARTICLES

· Development of a Pulse Modulated Audio Amplifier. Norman H. Crowhurst. A four-part article describing the development of a high - powered amplifier which is an improvement of the Class-D type described in previous articles. This step-by-step analysis should be easily understood by the experimenter and audiofan and provide a thoughtful stimulus for fresh thinking about pulse modulated audio amplifiers.

In addition there is a wealth of material useful to those who would engage in the process of circuit design with transistors: how circuit constants are selected; how to select transistors in spite of variable parameters; and some tricks in transistor applications.

PROFILES

- Sherwood Solid-State Amplifier, Model S-9900
- Shure "Solo-Phone", Model SA-1, a headphone amplifier which permits headphone listening from turntable or tuner without need for an amplifier
- Neumann Condenser Microphone System, Model U-64

On the newsstands, at your favorite audio dealer's, or in your own mailbox

......

AUDIO CLINIC

Joseph Giovanelli



Send questions to:

Joseph Giovanelli
2819 Newkirk Ave.
Brooklyn, N. Y.
Include stamped, self-addressed
envelope.

Wireless Phono Oscillators

Q. I wish to construct a phono oscillator that will be suitable for high fidelity use. What determines the frequency response that an oscillator of this type can transmit?

I would like to use this oscillator to transmit sound from my high fidelity system, pick it up via a crystal detector feeding a miniature high fidelity amplifier, and listen to the music through high fidelity headphones. I conclude that if this works on monophonic program sources, I should also be able to make it work for stereo. F. E. Pierce, APO, New York, New York.

A. The ordinary wireless phonograph should possess excellent frequency response because there are no transformers to limit the highs. The problem with these devices is not one of frequency response but of other types of distortion. These units use a single tube which acts as both modulator and oscillator. This direct kind of electrode modulation must result in frequency modulation in addition to amplitude modulation. In order to detect this kind of modulation, the receiver must be set on the slope of the signal if the selectivity of the receiver is reasonably sharp. Of course, with the crystal detector you plan to use, this is not a problem.

The frequency response of the transmitter may be reasonably wide, but the average receiver does possess sufficient selectivity so that sidebands are not fully detected, leading to a loss of high frequencies in the reproduction. Again, with a crystal detector this is not a problem.

Another problem with the transmitter is that it cannot be fully modulated because of incomplete control of the circuit by the grid on which modulation is impressed. Overdriving the transmitter will cause erratic oscillation and clipping of the amplitude modulation, further increasing distortion.

Low-power oscillators could be devised to work with low-power buffer amplifiers, with the buffer amplifier modulated by way of a transformer or by way of a series connected tube which acts as a variable resistance. This latter type of modulation again cannot produce 100 per cent modulation.

Assuming that you have produced a clean signal from the transmitter, you then must receive the signal. The signal must by law be of very low power. Therefore, if the receiver is to be placed some distance from the transmitter, the receiver must have some gain ahead of the detector. THIS AUTOMATICALLY RULES OUT THE USE OF THE ORDINARY CRYSTAL DETECTOR.

The problem gets more involved than this if you wish to transmit stereophonically because each channel will have to be fed into a separate transmitter. Each transmitter must be set to a different frequency so that heterodynes will not result and so that the channels can be separated from one another.

Another difficulty lies in the problem of finding a spot on the dial which is not occupied by even a weak signal. This weak signal will beat with the signal created by your little transmitter and will cause heterodynes which will detract from the quality of the music you wish to hear.

Assuming that you wish to construct a special receiver for this transmitter. you could consider operating this equipment outside the broadcast band. In that case you must design your equipment to operate at frequencies lower than the broadcast band because of the laws governing this kind of transmitter. If the equipment is to be operated on frequenies between 510-1600 kc the field strength in microvolts per meter at a distance of 100 feet from the transmitter shall not be more than 2400 divided by the frequency in kilocycles. If the equipment is operated at frequencies between 10-490 kc the signal strength in microvolts per meter of receiver antenna length at 1000 feet shall not be more than 2400 divided by the frequency in kilocycles. In any event, the signal of such a station cannot interfere with other services.

To summarize all of this, a system of

The same great Garrard plant that builds the LAB 80...



also builds three other fine new Garrards



TYPE A70 Ultimate expression of the Automatic Turntable concept which Garrard launched with the original Type A, the most successful record playing instrument the high fidelity field has ever known. Four speeds. Features low mass, dynamically balanced tone arm with, 4 gram click settings; adjustable anti-skating control; pusher platform; heavy, cast and balanced non-magnetic turntable; Laboratory Series® motor. \$84.50

Exclusive Garrard pusher platform





AT60 An automatic turntable with intermix capabilitys Meets all the critical performance standards required of a Garrard Automatic Turntable, plus compact versatility. Four speeds. Festures tubular tone arm, dynamically balanced and counterweight adjusted; built-in stylus pressure gauges heavy, oversized, diecast, non-magnetic turntable; Laboratory Series® motor. \$59.50






MODEL 50 An exceptionally compact, handsomely styled, manual/intermix an tomatic turntable, at the price of an ordinary record changer. designed to introduce new standards of performance and versatility to systems where space must be considered. Four speeds. Features cast aluminum counterweighted tone arm lightweight cut-away shell; full-sizenturntable; 4 pole Induction Surge motor. \$44.50

Cast_aluminum counterweighted tone arm

IMPORTANT READING: Garrard's 32 page Comparator Guide. For complimentary copy, write Garrard, Dept. GK-15, Westbury, New York 11591.

Canadian Inquiries to Chas. W. Pointon, Ltd., 66 Racine Rd., Rexdale, Ontario. Territories, other than U.S. Amand Canada to Garrard Engineering Ltd., Swindon, Wilts., England.





the best seat in the house...


... and it's right in your living room if your FM is equipped with a

FINCO AWARD WINNING FM ANTENNA

Broadcasting authorities agree that an outdoor antenna is absolutely essential for the reception of full quality monaural and multiplex FM sound.

A FINCO FM antenna will deliver a clean undistorted signal and bring in more stations, regardless of location.

Guarantee yourself the best seat in the house for tonight's FM concert ... install a fidelity-phased FINCO FM antenna.



Circle 103 on Reader Service Cord

this type can be made to work. If you are interested in this project from the point of view of an experimenter, go ahead and enjoy yourself.

The easiest way to make the transmitter is to use a tube such as a 6AN8. The triode section can be the oscillator and the pentode section can be a tuned buffer. A 6AQ5 can be triode connected and placed in series with the plate and screen supplies of the pentode half of the 6AN8. Audio is then fed to the grid of the 6AQ5. When triode-connecting the 6AQ5, the screen should be connected to the plate rather than to the control grid. This gives you more carrier. If the screen is connected to the control grid, the carrier amplitude will be reduced, but you are likely to obtain a higher modulation percentage. Because the buffer and the modulator are in series, you will need up to 300 volts to operate this portion of the circuit while 150 volts or less will be needed to operate the oscillator section of this portion of the circuit.

The limitation on low frequency performance of the equipment is the selectivity of the receiver. The lower the receiving frequency, the more selective the receiver is likely to be with a given tuned-circuit Q. You may have to trade Q and circuit gain for bandwidth by swamping the circuit with a resistor. Little more can be said here about receiver design because there are many ways of going about such a project.

Hum in Phonographs

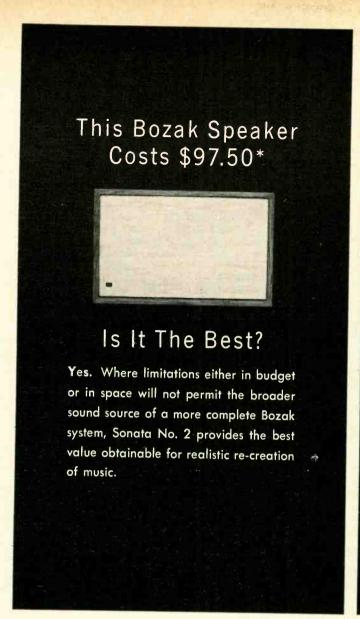
Q. I get hum either from the turntable or the cartridge. When I am playing a record, the hum cannot be heard except during extremely quiet passages and only when the loudness control is past the 12 o'clock position. When the turntable is switched off, however, the hum becomes about three times as loud and is accompanied by crackling noises. I have tried grounding the turntable to the preamplifier to no avail. Frank Proto, Brooklyn, New York.


A. Sometimes merely reversing the polarity of the wall plug of the preamplifier or the turntable can solve a

hum problem.

Sometimes hum can be eliminated by grounding the preamplifier to a waterpipe or radiator. However, this often aggravates the case instead of curing it.

If the tonearm you are using is mounted on a wooden base, this means that it is not grounded even though the turntable is grounded to the preamplifier. Run a wire from one of the mounting screws of the tonearm to some point on the turntable assembly. Then ground the table to the preamplifier. I have often found, however, that it is better to ground the arm to the preamp and not to ground the turntable. Æ





ARE ALL BOZAK SPEAKERS "BEST"?

Yes.

All Bozak speaker systems are built from the same basic components. And all Bozak components are built to the same electrical, acoustical and tonal standards — the highest.

To achieve the broader, more realistic sound sources of its larger systems, Bozak simply combines the same component speakers used in more modest systems.

Because Bozak maintains but one quality standard, your speaker system can grow with you — without obsolescence or loss of original investment. You simply add components as your musical taste, space or income grow.

Start today to enjoy Bozak for the best of your life. Our free catalog will show you how.



*Prices shown are subject to change. All prices slightly higher in the Far West and Deep South.

Export: Elpa Marketing Industries New Hyde Park, New York

Circle 106 on Reader Service Card

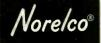


Echo chambers and long hallways notwithstanding, Norelco now provides reverberation effects through a single selfcontained unit—the DX-11. This entirely new development provides a variable reverb time down to cut-out at which point the microphone (range: 50 to 15,000 cycles, ±3.5db.) will perform as a normal dynamic microphone with excellent front-to-back discrimination.

The needs fulfilled by this new development are many because it enlarges the sound by adding reverberation to simulate "concert hall" sound. Voice and instrumental decaying effects add a wonderful dimension to combos, chamber music, churches, theatrical, advertising, spatial, and other sound reinforcing requirements and techniques.



Send for specifications, data sheets and prices today!



AUDIO VIDEO PRODUCTS

NORTH AMERICAN PHILIPS COMPANY, INC. Professional Products Division, 100 East 42nd St., New York, N.Y. 10017

Circle 107 on Reader Service Card

LETTERS

More Bass Repercussions

AR welcomes articles on the products of fellow manufacturers. The article "Bass Transfusion for Little Speakers" describes Altec's "Bass Energizer" designed by my colleague Alex Badmaieff.

I am sure Alex knew what he was doing, but I am afraid that authors Yeager and Hull present the case poorly, regardless of the merits of the device. As a former teacher in the field of audio, I would like to point out certain fallacies that their article promotes. I believe that the first three listed here are non-controversial.

1. Compensation for the Fletcher-Munson effect can only be based on the difference between the equal loudness curve at the original, live level and the curve at the reproduced level, where such a difference exists. It is meaningless to provide "compensation" which straightens out to a flat line the curve at any particular intensity level, as the authors do for the 80-db

2. If the Energizer did compensate for the Fletcher-Munson effect, it would be suitable for all speakers, large or small, unless the bass response of a particular speaker were already 6 to 10 db above flat.

3. The mechanical position of the amplifier volume control for a given volume of sound in the room cannot be taken as even an approximate index of speaker efficiency or of how much of the amplifier's power is being used. The number of degrees that one must turn the volume control to achieve a given sound intensity depends on: (A) the voltage output of the cartridge, tuner, or tape machine; (B) the voltage gain of the preamplifier; (C) the sensitivity of the power amplifier, that is, the signal voltage input required for a given power output; (D) maximum power output of the amplifier; (E) the efficiency of the speaker; (F) the size of the room; and (G) the amount of absorption in the room furnishings. Speaker efficiency is not even predominent in this complex of factors, and its effect in determining the position of the volume control may easily be swamped by the other elements.

4. The article states that the Energizer will allow one to connect a 16-ohm, 35-watt rated speaker to a 70-watt amplifier with safety, and that twice as much protection is provided

with an 8-ohm speaker.

Above 150 cps their graph shows a 10-db loss for 8-ohm speakers, which means that a 70-watt amplifier becomes a 7-watt amplifier. At 60 cps and below the Energizer allows all the amplifier power to go through, and provides no speaker protection. A single organ pedal tone below 60 cps, or tuner 'pops," may drive the amplifier to as much power as (and produce far more speaker excursion than) a complex orchestral

The article's lack of scientific rigor on the above points may help the reader put into perspective the author's opening statement: "Loudspeaker authorities agree that it is the inherent lack of bass which prevents a small speaker enclosure from producing that full rich sound."

EDGAR VILLCHUR Acoustic Research, Inc. 24 Thorndike Street Cambridge, Mass.

Bass Transfusion

I was interested in your June article on "Bass Transfusion for Little Speakers." I have been experimenting in this area of "bottom" bass for a long time.

However, I do not feel that the authors have compared their curves with a good hi-fi bass boost tone control, certainly not with the Baxandall type, nor do I feel that a six decibel boost with a drop of only 2 decibels at 100 cycles will be earth shaking.

I have experimented with bass boost, but my method was to add a separate amplifier and horn-loaded woofer to comple-

(Continued on page 70)

A cool 100 watts

(with low-heat Fisher transistor-amplifier design)



The new Fisher TX-300 solid-state stereo control-amplifier.

Size: 151/8" x 413/16" x 117/8" deep. Weight: 24 lbs. Price: \$329.50. Cabinet: \$24.95,

A total IHF music power output of 100 watts is no mean accomplishment in a single-chassis stereo control-amplifier—but it is not unique. High power at low distortion can also be obtained with vacuum tubes. A really cool chassis can not. That takes transistors. So does lightweight, space-saving design without compromise. (The TX-300 weighs only 24 pounds and is less than 12 inches deep, despite its rugged, conservatively rated parts.) And the virtual certainty of unlimited life without the slightest service problems takes not only transistors; it takes Fisher solid-state circuitry, engineered for Fisher reliability.

One reason for the light weight of the Fisher TX-300 is the absence of output transformers. This has the even more important benefit of removing all limitations of bass performance and of transient re-

sponse ordinarily imposed by transformer characteristics.

Another remarkable feature is that each channel has four output transistors for conservative operation at high power, instead of the conventional two. The rated power of 100 watts is obtained at 8 ohms, but nearly as much power is available at either 4 or 16 ohms, via the special impedance selector switch. The IHF power bandwidth (half power at low distortion) extends from 12 to 50,000 cps!

As for preamplifier and control features, the TV 200 provides 16 inputs and 10 out-

As for preamplifier and control features, the TX-300 provides 16 inputs and 10 outputs to accommodate every type of program source, recording instrument, loudspeaker or headphone—plus 21 controls and switches for total control of the sound by the listener.

Next time you are near a Fisher dealer,

make a point of auditioning the TX-300. Even if you are not ready to buy it, you are entitled to hear what you are missing.

FREE! \$2.00 VALUE! Send for your free copy of The New Fisher Handbook. This entirely new, revised and enlarged edition of the famous Fisher high fidelity reference guide is a magnificent 76-page book. Detailed information on all Fisher stereo components is included. Fisher Radio Corporation 21-40 44th Drive Long Island City, N. Y. 11101

01 038

RNATIONAL, INC., LONG ISLAND CITY, N. V. 11101. CANADIAN RESIDENTS WRITE TO TRI-TEL ASSOCIATES, LTD., WILLOWDALE, ONT.

Name_

Address

The Fisher

Circle 109 on Reader Service Card

Who Says Great Stereo Components Aren't Decorator Designed?

Meet the new Empire Royal Grenadier... first speaker system des gned and engineered in sight and sound for stereophoric reproduction. Lets you sit anywhere —hear everything. Its regal shape projects a majestic sound unl ke any you've ever heard before. A 15" mass load∈d woofer, world's largest ceramic magnet structure and diecast full dispersion acoustic lens allow you to enjoy the highest fidelity of music plus ph€nomenal stereo separation frcm anywhere in the room. Speaker placement non-cr tical. For a sound demonstration go 'round to your dealer or write for complete color brochure.



Empire Scientific Corp. • 843 Stewart Ava., Garden City, L. L. N. W.,

Circle 108 on Reader Service Card



LIGHT LISTENING

Chester Santon

Boston Pops: Tenderly RCA Victor LSC 2798

By accident or design, this latest album by the Boston Pops under Arthur Fiedler gives the audiophile a great deal of insight into the current state of affairs in the RCA Dynagroove process. Perhaps even more revealing than the sound on the disc itself is the photograph of the recording session to be found on the reverse side of the record jacket. To the best of my knowledge, this is one of the rare occasions when a fairly explicit photo of a Dynagroove mike set up for big orchestra has been made available to the public. When this particular recording system was first bruited to the industry, RCA's staff stressed new techniques in miking along with a long array of complicated devices designed to alter the sound in its transfer from master tape to finished disc. Dynagroove mike set up for big orchestra has and since that time many modifications have been made in the original system to bring it back in line with conventional industry practice. The photograph displayed on this album reveals very little that could be considered a departure from current miking procedures in recording popular music of a relaxed nature. What we have in this release is mood music on a rather lavish scale and the six mikes visible in the photo have been set up to accord with the dreamy arrangements. Scattered throughout the orchestra, the average height of the mikes is only a yard or two above the heads of the players. This placement works out well in the carefully modulated arrangements of Jack Mason and Richard Hayman as Arthur Fiedler leads the Boston Pops in an exceptionally attractive group of perennial favorites by Lehar, Coward, Weill and Youmans.

Flora, The Red Menace (Original Broadway Cast) RCA Victor LSO 1111

Appearing toward the close of the current Broadway season, this musical offers two reasons for rejoicing, one considerably more important than the other. Most record buyers will find this show album noteworthy simply on the basis of its star because Judy Garland's little girl, Liza Minelli, gets her first big break on Broadway in "Flora." Readers of this column, while hardly immune to some of the broader aspects of show business human interest, will find their attention straying from the musical efforts of the cast to the technical handiwork that RCA's engineering staff has brought to the production of this album. Here is a Dynagroove release

of an original cast recording that actually succeeds in breaking away from the limitations that system has imposed on RCA Victor Broadway albums in recent years. It's a real pleasure to join other show fans in celebrating RCA's return to accepted standards of the day in giving full-range sound to original cast recordings. For the first time in many months, one can listen once again to the actual acoustics of New York's Webster Hall, scene of so many fine show albums on this label, and feel oneself part of an event. The show itself is hardly an exciting event in theatrical annals but the improved sound glosses over the fact. There is little dramatic meat in a rambling tale of a young fashion illustrator's involvement with the New York chapter of the Communist Party back in the Thirties. Liza Minelli, although only nineteen when the show opened, has a style far more sophisticated than that of many singers twice her age. Her inherited show business savvy, easily overriding any vocal resemblance to her famous mother, puts her solidly on the road to Bigger

Magic Moods of Ronnie Aldrich London Tape LPL 74062

Tape fans with a memory going back six or seven years will know what is meant when I say that two-track releases of those days were easier to play than many fourtrackers of the moment. It's hard to hold back nostalgia for the old days (especially since a reviewer didn't have to pay the double price of two-track reels) as one considers the four-track stereo of this latest reel in London's long-established Phase 4 Series. Whatever his opinion of the sound of two-track tapes, anyone could play them with his preamp settings pretty much where they were for phono or FM tuner and get darn good results 99 per cent of the time. It is possible to get fairly good results with today's four-track reels provided I make the following changes in my preamp settings before playing them. If a reel such as this follows a disc, the steep filter cutoff is flicked to the 10,000 cycle position. Whenever I forget to do this with a tape of this kind, I'm soon reminded by the increase in upper-frequency hash many four trackers exhibit above 10 thousand. It's a form of hash I just don't find on the average stereo disc. With proper compensation on the orchestra surrounding them, the two pianos played by Ronnie Aldrich have a better chance to shine in multiple-track arrangements of American favorites delivered with a slightly British accent.



HARVEY RADIO CO., INC.


103 West 43rd Street/New York, N.Y. 10036/(212) JUdson 2-1500 Even if you're in V call cellect today.

One call to Harvey covers every need for professional microphones. Shotguns, wireless mikes, boom mikes, lavaliers. We cover the spectrum from ultra-directional cardioids to bidirectional cosines to non-directional pressure types. Whether it's dynamic, condenser or ribbon, we're stocked in depth with all major brands and types.

As America's oldest distributor of professional broadcast and studio recording equipment, Harvey is also stocked in depth with everything from studio tape decks, image orthicons and cables, to the smallest replacement parts.

The three major networks rely on Harvey as their dependable source of supply. They save time, eliminate hunting around. Even if you're in Wichita Falls, you will too. To order, write or call collect today.

ALWAYS ON HAND: ALTEC . A K G . ELECTRO-VOICE . NEUMANN . R C A . SENNHEISER . SHURE . VEGA .





FFFFFFFF

Early last spring I began to work on a report on stereo broadcast listening from the layman's viewpoint which was to sum up my reactions to this form of hi-fi after a considerable absence, ever since the first splurge of interest and the earliest stereo receiving equipment of some years ago. I had deliberately avoided stereo broadcasting since then (there was plenty else to keep my ears busy) because I wanted to wait awhile until things could jell, until the shakedowns were over and the new system should reach an even keel and a basis for an evaluation of some permanence.

Well, I got me a brace of brand new tuners, on loan from their obliging makers, and went to work listening. And now I feel a bit silly. For the whole of my listening, over many months, has boiled down to one continual pre-occupation-with a fringe effect which most engineers would consider very minor in view of the enormous technical problems I know they have been faced with in this period of stereo beginnings I hear about these difficulties all the time. Multipath distortion, phasing cancellations, stereo records which won't broadcast at all, SCA problems, modulation levels, wandering stereo images and a host more. I've read all about them. But I didn't hear them. None of these problems plagued me as they were supposed to. I only heard one thing (aside from assorted interference and such) that really bothered me. Steady background noise on stereo. A gentle, unobstrusive fffffffffffff, heard on all stations, no matter how powerful. A kind of "surface noise," and I couldn't get rid of it, except by switching to silent mono. Everything else was fine, allowing for the vagaries of various stereo broadcasters and the on-again-off-again stereo hours (but that is another subject). Stereo came in loud and strong from many stations. Always with background noise.

These same stations, and many more, come in on mono with absolute silence in the background-that utterly restful, velvety silence which for so many years

has been FM's pride and joy. Full limiting! Down goes the hiss, down and OUT. No background sound whatsoever. Nothing can match that effect.

On stereo I just couldn't get it. Instead, there was always the persistent, irritating residue of noise, like the surface noise on the old 78-rpm records. It isn't a loud noise, nor is it violent. It doesn't obscure the music, except in the faintest passages. (But how wonderful they sound against sheer silence!) It doesn't hurt. It isn't a true distortion. It is just there.

And because it is there, and especially because you can kill it instantly by switching to mono, this mild soundresidue seemed fairly to scream its defiance at me. I grew to hate it. I wanted to swat it, like a mosquito in the night, for sudden silence. I wanted to turn it off like the ventilation system in a large hall-with silence flooding in, like a balm for the soul! But I couldn't turn it off. It wouldn't go away. Except on mono.

21/2 to 91/2

Now this little residue of background noise got me interested in the technicalities. It shows some rather peculiar characteristics. They seemed odd to me, at any rate, until I'd studied them for

For instance, at my country listening post, 100 miles from New York, I can pick up most of the city FM stations with a strong signal. On the meter of one of the tuners, calibrated from 1 to 10, a number of stations hit up to 9 or 9½ and many of them swing the needle up to 6 or 7. On this same tuner, a reading as low as 2½ gives full limiting on mono. It would seem, then, that the stereo signal should be strong enough to banish that background noise. It doesn't.

In fact, the oddest thing is that the residue of "surface noise" sound seems almost constant all the way from a reading of about 4 on that meter up to the maximum of 91/2. Virtually no reduction. Thus over the entire practical range of fully-limited mono FM, I recieved stereo background noise of the same uniform quality. Couldn't get rid of it,

even at 9½. Over this entire range, in station after station, mono is 100 per cent silent (not counting those passing planes) and stereo is always equipped with a background.

I got so worried about this that I went and tried several tuners-I thought that it might be a fault in one of them. No such thing. I haven't tried all the tuners available. There may be a tuner, or several of them, which can pass my fringe-area background-noise A-B testquick switching from mono to stereo and back again. That is, no audible difference in the silent background between the mono and stereo modes. I haven't heard one yet. I found the same "surface noise" coming through in the same way on several different makes, at this 40-100 mile location. And I've heard it elsewhere, too, as I've snooped into various friends' living rooms. (Some of them hadn't noticed it at all. Lucky them. I heard it only too easily.)

My conclusion is that for fringe-area listening, stereo background noise is more or less of a fact of life. You can take it (stereo) or leave it (switch to

Now, I'm the most ardent stereo lover around. I love stereo, understand it, crave it, and genuinely dislike having to listen to mono sound. Yet, sad to relate, I find that in the country I mostly switch over to mono after a few minutes. Stereo is fine, but I like total silence in the background even better. After all, that's what first sold me on FM, back as long ago as 1943. That's what I get, too, on stereo tape. I get very nearly total silence on stereo discs. So must I go back to the 78-rpm era of background noise, in order to listen to stereo on the air? That's what it amounts

I see an apoplectic flush rising up in some of our readers, notably those who make or promote broadcast stereo equipment. And so I hasten to make a big qualification. A huge, enormous, whopping, splendid qualification. My report, as anybody can see, is strictly a minority report. From the outer fringe. Stereo in town is OK.

Big City

For of course, I had to try stereo in the Big City, too. What was it like there? I hauled all my equipment to my New York apartment just to find out. Aha! Silence! In the Big City, stereo is just wonderful. Not a hiss to be found, except maybe a legitimate bit of noise on a particularly weak station. Full "limiting"! Switch from mono to stereo and back to mono and there is NO change in the background noise level on most of the major stereo stations. And this,

(Continued on page 99)

Why are these

DYNAKIS

the most popular of all high fidelity components?







The superior quality of separate components (tuner, preamplifier, power amplifier) is universally accepted. Only with separate components can you achieve the "state of the art" in music reproduction.* Integrated components, receivers, or packages are compromises which deny the perfectionist his goal of the highest possible fidelity.

Why are components so much better?
UNCOMPROMISING ENGINEERING

lower hum ■ lower noise ■ lower distortion

GREATER CONVENIENCE

more flexibility I logical control groups
easier installation I freedom of choice
SUPERIOR RELIABILITY

higher quality parts better ventilation conservative operation

isolation of sensitive parts from heat sources
Quality is never cheap. Most components are very expensive. But not Dynakits. The universal recognition that Dynakits offer "the very best for the money" does not satisfy us.

Never has a Dynakit been introduced which could not meet or exceed the listening quality of the most expensive alternatives. We urge you to evaluate every Dynakit on performance standards without regard to cost.

The overwhelming acceptance and subsequent word-ofmouth advertising by Dynakit owners has made the 3 Dynakits shown above the most popular of all such components. No other stereo tuner has ever matched the phenomenal popularity of the FM-3. More Dynakit stereo preamps and Stereo 70's are being sold than all other such components combined.

Modest initial cost (even lower if you build-it-yourself!) is a powerful incentive, but this acceptance would not have been maintained year after year in ever increasing numbers were it not for Dynakit's proven reliability and the recognition that every new Dynakit design is so far ahead of its time that it stays on top for years. This partly explains why critical audiophiles have been known to "trade up to Dynakit" from far more expensive models.

In the face of the extraordinary publicity given transistorized equipment in recent months, it is significant that these pace-setting Dynakits are well established tube designs. When transistors have matured so that they can provide comparable quality and value with tubes, Dynakit too will offer solid state circuitry. Dynakit does not believe in riding the promotional bandwagon at the consumer's expense through inauspicious introduction of premature products. We will continue our established practice of introducing new products only when they represent improved quality or value.

Rarely is quality as inexpensive as Dynakits.

*Live vs recorded concerts, performed on several occasions using Dynakits and AR speakers, best demonstrate the "state of the art" in music reproduction.

DYNACO INC. 3912 POWELTON AVENUE, PHILADELPHIA 4, PA.

Circle 111 on Reader Service Cord

NEWEST CONCEPT IN SPEAKER DESIGN



PACKS MORE SOUND IN SMALLER SPACE THAN ANY OTHER SPEAKER SYSTEM!

How big should a fine speaker system be? Some people still believe the bigger the box the better the sound. It's no longer true.

There's a new concept in speaker design that has revolutionized all the old ideas about speaker size. It's a new breakthrough in electromagnetics called Cushioned Air Pneumatic Suspension (CAPS). For the first time... it makes possible superb high fidelity performance in an ultra-compact size.

The MAXIMUS Systems (CAPS)® create all the "big speaker sound" you want.

The CAPS® principle may be imitated by other speaker companies, but you can only get the true CAPS® principle in the MAXIMUS line, by UTC Sound. There's nothing else like it on the market—at any price.

In any side-by-side (A-B) test between

two speakers, loudness alone is not a criterion of quality. In fact, loudness represents efficiency only and has no bearing on the quality of sound. Judge speakers by hearing them at the same sound level, adjusting the amplifier volume control if necessary. Remember, too, that any fine speaker system will sound better in your home than in a store. Try MAXIMUS in your home, and you'll see why it is universally acclaimed.

How do the experts feel about MAXI-MUS? Here are just a few of the comments:**

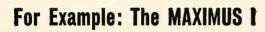
AUDIO: "We had not imagined that a box that small could produce such musical sound, unaided by special circuits."

HI-FI NEWS: "I just don't believe it. In fact, I still switch it on periodically to see whether I'm dreaming." ELECTRONICS WORLD: "The sound of the system is decidedly musical, balanced, and free from distortion or coloration. It has an open, airy quality which is difficult to associate with such a small box."

RADIO & TV EXPERIMENTER: "All in all, where space or decor requirements call for midget speakers we feel the MAXIMUS I is the only model (so far) which can deliver Hi-Fi performance."


We invite you to judge for yourself. See the MAXIMUS line at your high fidelity dealer. Compare it at the same sound level with any other speaker — loud, medium or soft — and see how much fuller and richer it sounds. MAXIMUS — first in the new trend to miniature high fidelity speaker systems. The only speaker line with the CAPS® principle.

Once you hear it, you'll never settle for less.



sounds so "alive"
you won't believe
your ears...





**Complete articles available upon request.

-yet it's so small you can hide it on a shelf and hardly know it's there.

AUDIO • AUGUST, 1965

The Only Speaker Systems to feature CAPS (Cushioned Air Pneumatic Suspension)

ULTRA COMPACT The MAXIMUS 1



Mid-Treble Linear Response Direct Radiator

Custom Acoustic Decorator Styled Grill Cloth

First of a new generation of Speaker Systems designed for modern living. Full, rich, solid performance in a compact enclosure. Delivers depth and brilliance never before possible in a speaker system this size. Designed specifically for the new high powered Solid-State Receivers and Amplifiers as well as present tube

components.

Only 10½" x 5½" x 7½" . . . fits everywhere . . . book shelf . . end table . . . wall! Takes no more space than a few books, a small lamp, or a modest picture frame. True bass from the specifically designed MAXI-MUS woofer. Exceptionally large 3½ lb. magnet structure provides high acoustic efficiency and power capability. Uniquely designed L-C crossover network transfers power at 1900 CPS to a newly developed backloaded mid-range/high frequency unit. Ideal for wide range mono . . . two for stereo. 45-20,000 CPS. Designed for 8 to 16 ohms.

Net Price \$59.50



Another **UTC-MAXIMUS** FIRST!

The MAXIMUS TWIN-PACK ... a portable take-home carton.
Contains all the speaker
equipment you need for full,
rich stereo sound.

the MAXIMUS 2 — This middle-size brother to the compact MAXIMUS I handles twice the power, extends the bass range down to 35 CPS. It measures only 14½" x 11" x 8". MAXIMUS II uses two of the new MAXIMUS Woofers, and the unique mid-range/high frequency driver to provide an uncanny audio mirror of life-like projection of mono or stereo sound. 35-20,000 CPS. 8 to 16 ohms. Net Price \$109.00

the MAXIMUS 3 — Biggest brother . . . but still only 18" x 1234" x 10" . . . the MAXIMUS III employs 4 MAXIMUS I woofers to give extraordinary precise critical damping for perfect transient response. Ideally suited for use with the newest high-powered Transistorized High Fidelity amplifiers, At 1900 cycles a Deluxe LC crossover network transfers the electrical drive from the 4 woofers to 2 MAXIMUS mid-range and high frequency units. 30-20,000 CPS. 8 to 16 ohms impedance.





the MAXIMUS 4 — 2-Way Speaker System

The MAXIMUS 4 — 2-Way Speaker System

The MAXIMUS 4 features the newest 8" version in the family of CAPS woofers. The total inter-modulation distortion from 100 to 20,000 cycles is less than ½%. The distortion at 40 cycles is less than 3%. The pneumatic suspension woofer has an ultra efficient 3½ lb. double duty ring magnet structure with a total flux of 17,000 gauss. At 1800 cycles the audio drive is transferred to a shielded back-loaded midtreble lens speaker. A continuously variable KON-TOURED ACOUSTIC control is supplied to provide acoustic room tailoring to suit individual taste. The frequency response is virtually flat from 35 to 20,000 cycles. Oiled walnut enclosure finished on 6 sides. Removable grill cloth. 40 watts IHFM. Impedance: 8 to 16 ohms. Size: 21¾" x 11¾" x 11¾". Net Price \$97.50

ULTRA LOW DISTORTION SPACE-SAVERS

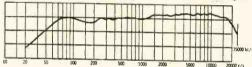
Less than 34% distortion from 50 CPS to 35,000 CPS

Less than 3% distortion

at 30 CPS

The MAXIMUS 7 - Bookshelf 3-way Speaker System

The new UTC cushioned air pneumatic suspension design used in the MAXIMUS 7 speaker system brings the hitherto unattainable ideal right to your unbelieving ears. Extended bass response with swings of 3 to 75 watts at a distortion level that is less than three-quarters of one per cent. This has never been attained up to now, even in speaker systems five times the price of the MAXIMUS 7. speaker systems five times the price of the MAXIMUS 7, and all within a cabinet that is one-third to one-fifth the size of comparable fine speaker systems. The array of laboratory checked components comprising this system includes a heavy duty 12" pneumatic suspension woofer with a 9½ lb. ceramic magnet structure; two shielded backloaded bi-polar mid-treble wide dispersion lens radiators and a dome lens compression type multicellular ultra high treble horn. To complete this deluxe system, 3-way LC crossovers are provided at 1800 and 8000-cycles coupled to continuously variable mid and treble KONTOURED continuously variable mid and treble KONTOURED ACOUSTIC controls to satisfy individual listening require-



ments. Uniform response from 25 to 35,000 cycles. Total distortion less than 3/6/6 from 50 to 35,000 cycles. Distortion at 30 cycles less than 3/6/6 Impedance: 8 to 16 ohms. Size: $24'' \times 14'' \times 12''$. Finished on all 6 sides, oiled walnut cabinet with air-tight sealed enclosure and custom designed removable decorator style grill. Net Price \$189.00




Acoustic Insulation Mid-Treble Unit With Bi-polar Lens



Cycle I C









the MAXIMUS 6 — 3-Way Speaker System — The MAXIMUS 6 boasts tremendous. vital, uncanny bass, precise transient control, and virtually flat response from 25 to 22,000 cycles. The CAPS woofer will handle 75 watts of IHFM music power and responds to high power excursions at less than 3/4% distortion. The MAXIMUS 6 requires only 3 watts of audio driving power to fill a large listening area with superb sound. The MAXIMUS 6 utilizes a pneumatic suspension woofer having a 91/2 lb. double duty ceramic magnet structure, two shielded back-loaded wide dispersion bipolar mid-treble lens speakers, and 3-way LC crossovers at 1800 and 8000 cycles with continuously variable mid-treble KONTOURED ACOUSTIC controls for individual acoustic listening requirements. Handsome oiled walnut enclosure with removable grill cloth. Impedance: 8 to 16 ohms. Size: 24" x 14" x 12".

Net Price \$169.50

the MAXIMUS 5 — 2-Way Speaker System — The MAXIMUS 5 exceeds all extant laboratory standards for a low distortion popular priced space-saving speaker system. It has high power capability, superb transient control, and exceptionally clean bass response in the critical region of 30 to 50 cycles. It will handle 50 watts IHFM of audio music, and requires only 3 watts of input audio drive to fill a large listening area with exciting sound. Features a CAPS woofer with a 5 lb. double duty ceramic magnet structure. The electrical crossover point is at 1800 cycles through an LC continuously variable KONTOURED ACQUSTIC control to a shielded closedback mid-high frequency lens speaker. Response virtually flat from 30 to 20,000 cycles. Finished on all 6 sides with a removable decorator type front grill. Impedance: 8 to 16 ohms. Sizea: 24" x 14" x 12".

Net Price \$129.00

For complete literature and name of dealer nearest you write Dept. A8

UTC SOUND DIVISION

809 Stewart Ave., Garden City, New York

Creative Engineering for the Sound of Tomorrow

Circle 112 on Reader Service Cord





ABOUT MUSIC

Harold Lawrence

Composition-A Life Or A Living?

The photograph of Johannes Brahms gazing at the trees from his veranda window is to many the epitome of the nineteenth-century composer-a man permitted to devote his full time and self to composition. Money and patrons somehow protected him from those wordly cares which, as the early Italian composer, Palestrina, put it, "are adverse to the Muses." Even when financial security was missing, the composer persevered, never allowing himself to be deflected from his chosen path. Rich or poor, celebrated or ignored, he could be found at his work desk or piano, pen in hand, stopping only to take in a gifted pupil, conduct a performance of his own music, or write his memoirs.

An oversimplification, of course. But the life of the composer in the Romantic Era differs radically from that of his Twentieth-century counterpart. Less than a dozen serious-music composers in the United States make a living entirely at their craft. Other composers support themselves in a wide variety of ways, some wholly unrelated to music

In 1961, the American Music Center mailed a questionnaire on income to I,171 composers. 430 replied. Of these, only 16 reported earnings of \$5,000 or more from their music. The top earner took in \$103,824 in a single year; the second chalked up \$26,000; then there was a drop to \$12,000 (six in this category), and the last group of seven brought in between \$5,000 and \$10,000. Seventy composers reported incomes of between \$1,000 and \$5,000; 106 made between \$100 and \$1,000; 77 earned less than \$100, and 145 earned zero.

Even in the Great Society, man cannot live by composing alone. To round out his income, the composer is a motion picture animator or a lobster fisherman; he sells television sets and wholesale jewelry, he is a rate analyst in a traffic department, a coffeehouse owner, a radio announcer, a real estate agent and a psychiatric social worker. According to the American Music Center survey, however, a majority (343) of the composers listed teaching as the



Fig. 1. Brahms on the veranda of his home, March 26, 1894. (from "Brahms" by Walter Niemann, Alfred A. Knopf, 1929.)

"mainstay" of their income; 92 earned significant income from performing, and a lucky 44 had independent means. "Only occasionally does he hold down a job that is not connected with music," writes Virgil Thompson in *The State of Music*. "He plays in cafes and concerts. He conducts. He writes criticisms. He sings in church choirs. He reads manuscripts for music publishers. He acts as music librarian to institutions. He becomes a professor. He writes books. He lectures on the Appreciation of Music."

Beethoven would have hurled his ink pot at such a "busy" composer. "It must be the aim and aspiration of every true artist to place himself in a position in which, undisturbed by other duties or by economic considerations. . . he can devote himself to the composition of larger works and present these to the public upon their completion."

Not many composers have managed to live out this Romantic conception of the artist-creator. Schumann was a musical journalist; Mahler was an im-(Continued on page 102)

Straight Line Tracking

A Revolutionary Development from Marantz

Finally, the art of tracking a record precisely duplicates the art of cutting a record The new Marantz SLT-12 Straight Line Tracking system exactly conforms to the angle, the posture and the tracking used in the cutting of original master stereo records. This perfect compatibility eliminates the inherent deficiencies of conventional 'swing arm' record player systems and gives incredibly perfect reproduction. Gone forever: tracking pressure, tracking noise, excessive torque influence, stereo imbalance, stereo misphasing, record scarring, skipping and groove skating. \$295 complete.

'The sound of Marantz is the sound of music at its very best. Ultimately you will want Marantz.



MARANTZ, INC. SUBSIDIARY OF SUPERSCOPE . INC.



Circle 114 on Reader Service Card

EDITOR'S REVIEW

ANNUAL PRODUCT PREVIEW ISSUE

N THIS ISSUE WE present our Annual Product Preview. Regrettably, as a well-known radio comedian always said at the end of his show, "We're a little late, folks . . ." As in the past, we provide specifications and descriptions of a large variety of products-actually some 719 separate products from 130 manufacturers -but this time in an entirely new format. Instead of column after column of type, we have resorted to a chart form of listing, with more products of each manufacturer given space than ever before. Furthermore, we believe that the chart form provides more information in a given amount of space than the type descriptions ever could. In any case, we did learn that the preparation of thirty-four of these charts was a massive job-which accounts for the lateness. The Product Preview Section begins on page 32.

If the information in this section is of value to our readers, we have accomplished our mission. Not as many pictures are given, it is true, but it must be admitted that one receiver (amplifier, tuner, bookshelf speaker, tape recorder) looks quite a bit like any other receiver (amplifier, tuner, bookshelf speaker, tape recorder). The manufacturers' advertisements will show

you the appearance of their products.

One word of explanation, as always: Not every manufacturer is represented, usually because the missing ones failed to return our detailed questionnaire. Not all of their products are listed, because we had to restrict each one to five of each category. Not always did we have enough space for "notes," but in most instances where an asterisk appears in the charts it refers

to the Notes at the right side.

One thing that will be apparent from the chart form is that for many of the columns, every listing seems to be about the same. Everything is flat from 20 to 20k cps; distortion is uniformly low; sensitivity is always high (represented by a low numerical value). If we use this format next year, we shall certainly simplify it -if only to reduce the total number of pages.

All in all, we are proud of this impressive accumulation of figures, in spite of all the work it entailed. We can only hope that you, the reader, will find the

information useful.

It is suggested that after thoroughly digesting these specifications, the reader remember the fallibility of any set of specifications. The fact is that specifications per se are not sufficient to pinpoint the performance characteristics of a product at present, especially transducers such as phono pickups and loudspeakers. The difficulty here is not so much that specifications are not potentially very revealing, but rather that no standards exist to define the meaning of each specification. Thus we may have two different products with apparently different performance according to the specifications supplied by the manufacturer, but which have almost identical performance when measured to the same standard. Or a product which appears to be inferior may actually be superior.

We raise this point for a simple reason; we recommend that you listen to a product with appropriate and familiar source material in a proper environment before arriving at a conclusion as to the merits of a product. Of course, if you have a friend or dealer whose judgment you trust, draw upon his knowledge. In either case, use specifications as a rough guide rather than a definitive answer.

WHAT WOULD YOU LIKE?

The Institute of High Fidelity has decided to continue the Seminars in Sound series which was so successful at the New York High Fidelity Show last year. For those who didn't get a chance to attend, the seminars provided discussions of a variety of audio topics by some of the most qualified people available. The Institute wants to gear the Seminars at future shows to the interests of the audience. For this reason they have asked us, and in turn we ask you, what you, the show attender, would like in the way of Seminars. If you would like a particular topic discussed, write to the Institute of High Fidelity, 516 Fifth Avenue, New York, N. Y. They will try to respond to your desires if they can. They cannot respond unless you write.

"FAST-MOTION" MOVIES

Coincident with the first appearance of the new feature column, "Sound and Sight," it is incumbent upon us to remark on some of the "Sights" encountered on TV presentations of pre-sound movies. If the motion picture industry ever approached art in its product, it was in the later days of silent pictures, which, as everyone but those in the present-day TV industry knows, were shot at 16 frames per second. When they are shown at the sound speed of 24 frames per second, they appear ludicrous, making a farce of the most dramatic scenes. We will concede this type of presentation in commercials intended to be funny, but certainly not in "historical" presentations of the old movie classics. We realize, of course, that current film equipment all operates at 24 frames, but haven't these TV producers ever heard of optical printing to overcome this problem?

Well, it's like this-you take an old 16-frame movie and dub it onto another film, printing one frame once, then the next frame twice, the next once, and so on. Then when it runs at 24 frames, it appears

to run at the proper speed.

Actually, it is a simple and automatic process on the proper equipment. And it would make the fine old silent movies so much more real-and really enjoyable.



Nine out of ten musical people prefer the sound of Pickering.

Nearly all musical people prefer natural sound. And natural sound begins with Pickering. Right where the stylus meets the groove.

Any of the new Pickering V-15 stereo cartridges will reproduce the groove, the whole groove and nothing but the groove. That's why a Pickering can't help sounding natural if the record and the rest of the reproducing equipment are of equally high quality.

To assure compatability with your stereo equipment, there are four different Pickering V-15 pickups, each designed for a specific application. The V-15AC-1 is for conventional record changers, where high output and heavier tracking forces are

required. The V-15AT-1 is for lighter tracking in the newer automatic turntables. The even more compliant V-15AM-1 is ideal for professional-type manual turntables. And the V-15AME-1 with elliptical stylus is the choice of the technical sophisticate who demands the last word in tracking ability.

No other pickup design is quite like the Pickering V-15. The cartridge weighs next to nothing (5 grams) in order to take full advantage of low-mass tone arm systems. Pickering's exclusive Floating Stylus and patented replaceable V-Guard stylus assembly protect both the record and the diamond.

But the real payoff is in the sound. At least for those who can hear the difference.



Pickering Plainview, L. L. N. Y.

For those who can hear the difference.

WIN a \$1000 stereo system or any of 125 other prizes! To become eligible, simply identify the musical people pictured above. See your hi-fi dealer for entry blanks and full details.

Circle 118 on Reader Service Card

Compare these Sherwood S-9000 specs! Power output for both channels is 150 watts at %% I.M. distortion. Continuous sine-wave power output (two channels) is 100 watts at %% distortion. Power band width: 12-25,000 cps. at 1% distortion. Hum and noise: Phono—70db, Tuner—80db. Sensitivity: Phono 2.5 mv, Tuner 0.35v. Other Sherwood ALL-SILICON Solid-State amplifiers are the S-9900, occasional special special

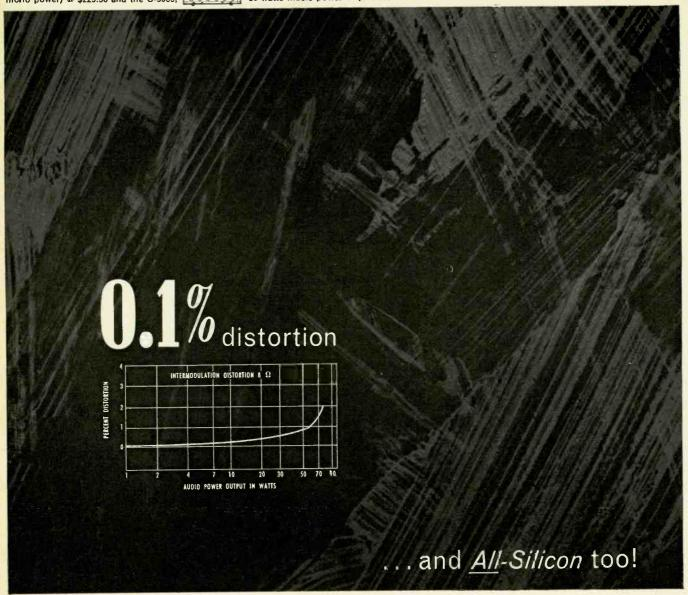



Chart reprinted from test lab report, May, 1965, High Fidelity.

Are you ready to step up to a Sherwood? You are, if what you seek is the "transparent", "life-like" reproduction resulting from 0.1% distortion previously obtainable only in bulkier, more-expensive basic amplifiers. And, did you know that only Sherwood features ALL-SILICON solid-state circuitry in every amplifier to earn the industry's most enviable reliability record? This is why experts confirm again-and-again...



A "New"



Ribbon Microphone

CHARLES P. FISHER*

ALTHOUGH condenser microphones appear to monopolize recording work these days, here and there older ribbon models are still in use. The technical paragraphs in record liner notes which tabulate batteries of assorted microphones often include an RCA 44BX "for rich bass." Some superior records are currently made entirely with ribbon microphones, often much modified by their die-hard champions.

This ancient and wonderfully simple device, which goes back to the early days of radio, has many theoretical virtues. It is capable of very good bass response, and extremely linear performance over a considerable bandwidth. High-frequency response is free of the peaks which characterize many condenser microphones.

The usual ribbon microphone is a passive element; it contains no amplifiers and uses no external power. It has no "mind of its own." Its sensitive element is a loosely suspended strip of aluminum from 25 to 100 millionths of

an inch thick. Because most of its resonant properties lie below the useful *President and Chief Engineer, Cambridge Records, 473 Washington St., Wel-

lesley, Mass. 02181

spectrum, it presents mass only to acoustical energy, and thus responds most predictably. Its mechanical resonance can be kept well below 20 cps, and in an efficient magnetic circuit this can be damped electrically to any desired degree.

Another virtue of the ribbon microphone is its response pattern, which changes less with frequency than in condenser types. The diaphragms of these, even when the mechanical resonance is critically damped, show a rise in on-axis response when the wavelength approaches the capsule diameter (diffraction effect). At these same frequencies there is a disproportionate loss at angles approaching 90 degrees, because the "near" and "far" portions of the diaphragm respond to opposing phases of the signal. Such microphones become increasingly narrow-angle devices with increasing frequency.

A ribbon suffers the same loss of output to high-frequency sources off axis in the plane of its length, but not in the plane at right-angles, because the ribbon is much narrower than even the shortest useful wavelengths. Musicians are usually disposed in a horizontal plane, and ribbons in a vertical; sounds are therefore "picked up" strictly in

proportion to position, not frequency.

Unfortunately, most ribbon microphones lack flat response up to 15 kc (which is certainly necessary by today's standards) except when assisted by electrical or acoustical networks. To the extent that these resemble resonant circuits, they require a cycle or two to "get going," and thus fail where needed most, in transient response. When the intrinsic high-frequency response is adequate, it is usually at the expense of signal-to-noise ratio, for reasons to be explained.

Finally, the potential of the ribbon principle is often obscured by the necessary use of two transformers between it and its amplifier. The first is required to raise the signal level to a voltage suitable for long cables, and the second for matching to grid impedance. The pair is seldom under the control of one designer and fails to do justice to the transducer. An effort to improve this situation in the course of using ribbon microphones was in fact the starting point of this project.

An appeal for help from a transformer specialist received a most provocative reply: why not dismiss the line-togrid transformer and design a system around a solid-state operational amplifier the size of a matchbox, combining straight-edge flat frequency response, enormous input impedance and low-impedance high-level output? As a result, it was presently found that an RCA 44BX could indeed drive such an amplifier via a (rather special) transformer, and in turn, an Ampex 351 with no line-to-grid transformer. The signalto-noise ratio was at least as good as in the conventional situation, and the microphone's true performance was delivered to the tape.

At about this stage Mr. David Hancock, a long-established independent recording engineer, very kindly provid-



Fig. 1. A new professional - grade ribbon microphone with selfcontained solidstate output system. Note batteries and switch.




Fig. 2. Skeletons of various ribbon microphones. Left to right: RCA 44BX; RCA 44A; the author's first design; the author's "calibration" model.

ed the author with a pair of his "improved" RCA 44A microphones. Hancock long ago decided in favor of ribbons for his own use, on the theoretical grounds already mentioned, and concluded that the 44A's were potentially the best models ever made. He acquired some that were being scrapped by a radio station and worked out extensive modifications. These included the removal of various inner screens, fitting high-energy Alnico magnets, improved transformers, and very thin ribbons. He has made a considerable number of excellent commercial records with these microphones, as has the author.

In due course, the transistor amplifier output system was tried on the 44A's and the results were most impressive, except that the signal-to-noise ratio was inferior to that of the 44BX's, partly due to the extended high-end response. It also developed that there were two significant dips in the upper part of the response curve; this was the point at which a fresh design effort was undertaken.

The objectives were simple: starting from 44A performance, smooth out the curve, improve the signal-to-noise ratio 6-10 db, at the same time shortening the ribbon to improve off-axis high-frequency response, and incorporate the solid-state output system. For studio and location recording work, several commercial considerations could be foregone. A bulky package costing in the neighborhood of \$500 emitting strong external fields could be tolerated, as well as the hazards of drafts and shock. (The shock hazard has been much exaggerated; ribbon damage results from strong air streams, not accelerations due to gravity.)

As in most design problems, two or more laws of nature are in conflict here. The parameters which improve signal-

to-noise degrade bandwidth. More precisely:

High S/N = large iron parts, strong field, narrow bandwidth Wide bandwidth = small iron parts, weak field, low S/N


The flux-carrying members which deliver flux to a ribbon are called baffles because they establish the pressure differential to which it responds. At some high frequency the acoustical path around the baffles approaches a wave length, the pressure differential approaches zero, and so does the output. The effect is the reciprocal of that in infinite speaker bafflles; they work at frequencies above those where the front-to-back path is a wave length, ribbon microphones, below

The transducer efficiency is limited by the field strength (or the capacity of the iron parts to supply a field) as well as by the conductivity of the ribbon. Aluminum cannot be improved upon for ribbons, nor iron for carrying flux, but there are many configuration possibilities. The problem is like that of the automobile radiator; the freest passage of both water and air, at right angles, is required. Various designs exist (and some new ones tried in the course of this

project) which attempt to deliver maximum flux through spidery iron structures to very slender baffles (see Fig. 2). Such designs do give extended highfrequency response at good signal-tonoise ratios, but the spidery structures act as partial baffles to larger wavelengths, determined by their over-all dimensions. The resulting response curve consists (typically) of two plateaus, a high one up to some point in the mid-range, and another, several db lower, from there on. The conclusion is that any structure approaching the ideal must completely combine the functions of baffles and flux-carrying members, with a minimum of appendages and plumbing. Slender baffles providing very strong fields can be achieved with very narrow gaps, but it can be shown that the resulting ribbon resistance, and consequent thermal noise, has increased more than the signal voltage.

The present design combines a ribbon of adequate dimensions for conductivity with magnetically saturated baffles as large in section as the necessary bandwidth will permit. Figure 3 shows the construction. The generous supply of Alnico is located as remotely as is practical from conical baffles of 50-50 cobalt-

Fig. 3. Construction details of the new ribbon microphone; dimension across magnet is 3-in.



AUDIO • AUGUST, 1965




Fig. 4. Self-contained output system, showing the emitter-follower, and behind it, the transformer. The amplifier adjoins the magnet.

iron alloy. This high-saturation density alloy passes 25 per cent more flux than is possible with ordinary iron, or, permits an 11 per cent increase in "cut-off" frequency for a given field strength. The novel feature of the design is the converging baffles in conjunction with the tapered ribbon (Pat. applied for). This arrangement yields a higher product of field density and ribbon area than would be possible with a conventional configuration using a "maximized" equivalent baffle design. In terms of performance, the result is an improvement in the ratio of bandwidth to noise. With the dimensions used, the response is substantially flat and the pattern quite uniform to 15 kc, deteriorating only gradually through another octave. The signal-to-noise ratio is of the same order as that of a good condenser microphone.

The development work was carried out without access to an anechoic chamber, calibrated microphone, or level recorder, and thus required improvised test methods to yield facts, plus or minus a db or two, and to correlate reasonably with subjective judgment. The facilities consisted of a live room 22 x 30 x 11 ft., high-quality amplifiers and speakers, an assortment of reputable condenser and ribbon microphones, a pair of Ampex 351 tape recorders, a scope, an audio signal generator, a Blonder-Tongue Audio Baton, and an antique harpsichord. The last item is a superior research tool; besides a rich and extended harmonic structure, it possesses fundamental pitches down to 44 cps, and is impossible to record and reproduce with deceptive "A-B" fidelity.

Response curves were run by plotting scope readings of the first few cycles of oscillator tone bursts, the size of the room providing a short interval before the development of standing waves. With practice in reading the scope and careful attention to standardized microphone and speaker positions, it was possible to obtain repeatable results within plus or minus 1 db down to 60 or 80 cps.

General judgements were made by attempting to identify the short-comings of harpsichord tapes. These were veri-

fied to a useful extent by correcting the playback system with the Audio Baton (a black box with which any octave in the spectrum can be individually cut or boosted). It eventually became possible to treat the playback system as a constant and to distinguish just the microphone idiosyncrasies. The high-end peaks of the condenser microphones converted the silky "top edge" of the harpsicord sound to metallic sizzles and breaking-glass effects. Inferior ribbon models gave the effect of a bad piano. The best results were obtained with the present design, although it must be admitted that the rear response tended to emphasize the small-room effect, which is often unattractive.

This brings up a general observation on the figure-eight pattern which is inherent in a simple ribbon microphone. Because most hall reverberation is at low frequencies, and because most ribbon microphones are weak in the highs, the combined front and rear response adds up to the "rich bass" effect associated with ribbons. When, on the other hand, a ribbon microphone has good high-frequency response, and its naturally narrower response pattern is used intelligently, superb results can be achieved except in very live halls. Ex-

tensive work with the new design in various locations has confirmed this. The exclusion of early reflections from the sides of the hall in return for a smooth response to those from the rear, which are typically later and of lower intensity, yields a very pleasant combination of definition and natural hall sound.

The linearity of the final design was verified (except in the bass) by building and testing a "calibration" 2/3-scale model (see Fig. 2). Its response curve tracked very closely with that of its parent up to 20 kc, confirming that the various kinks in the curves were due entirely to the test speaker and not to dimensional effects in the microphones. (Had any irregularities been duplicated at a 3-to-2 frequency ratio, the opposite would have been proved.)

The self-contained output system (shown in Fig. 4 and 5) is basic to the good performance of the new design in guaranteeing delivery of the signal through any amount of cable to associated equipment, without the use of a second transformer. The heart of the scheme is a Philbrick Operational Amplifier type P65 AU; it is driven by a special transformer with four primary sections interleaved with six secondaries, wound on 0.006 in. Supermalloy laminations. The very high input impedance does not effectively load the transformer secondary, whose 15,000-ohm impedance is near optimum for the best noise figure of the amplifier (about 1 db). The turns ratio is 180:1 or about half that in the conventional two-transformer situation. The open primary impedance is approximately 4 ohms at 60 cps, rising with frequency to over 15 ohms before leveling off due to distributed capacitance and leakage reactance. The primary impedance is substantially higher than that of the ribbon except (Continued on page 97)

R4 R1 R2 R3 R1 R2 R3 R3 R3

Fig. 5. Block diagram. A₁ is Philbrick P65 AU amplifier; A₂ is Philbrick PP66 emitter follower; R₁ and R₂ is the principal feedback circuit; C₁ is r. f. degeneration; R₃ and R₄ bypassed by C₂, is bass rolloff, switched by S₁; T₁ is a special transformer, described in text.

Putting Junkbox Meters To Work

DONALD R. HICKE*

Simple design equations are included to convert a junkbox meter movement into a useful voltmeter or ammeter. An ohmmeter can also be constructed if the meter scale is marked in ohms.

MENT, it is often desirable to include an ammeter or voltmeter right on the front panel. A variable-voltage power supply, for example, is practically useless without a built-in voltmeter. In many cases, however, the cost of purchasing a meter especially for that equipment would be prohibitive, and it is often built without the meters.

This need not be the case if there are a few discarded meters of any type in the junkbox. Within certain limits, which will be discussed later, it does not matter if the scale is marked milliamperes, kilovolts or good/bad; it is the basic meter movement inside which is important. This article will show how to determine the characteristics of the meter movement, and how to design the calibrating circuits to use it as a voltmeter or ammeter. The design of an ohmmeter will also be explained, for those who may have need for this special circuit.

*5016 Lori Circle, N.W., Huntsville, Ala-

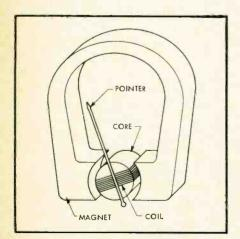


Fig. 1. The meter core is almost completely surrounded by the uniform field of a permanent magnet. The deflection of the pointer is proportional to the current in the coil.

The Basic Meter Movement

The ordinary moving-coil meter, sometimes referred to as a d'Arsonval meter, is shown in Fig. 1. A soft-iron core is fixed between the poles of a horseshoe-shaped permanent magnet. A coil of fine wire wound on a very light form is mounted on jewelled pivots so as to be free to rotate in the air gap between the core and the magnet. The poles almost completely surround the core to produce a radial magnetic field which is at right angles to the sides of the coil throughout its useful rotation. When there is a current in the coil, there are equal and opposite forces developed at each side, causing it to try to rotate. These forces, which together are referred to as a torque, are proportional to the magnetic strength of the magnet, the size of the coil, and the amount of current in the coil. If the coil is

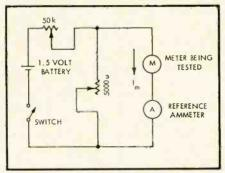


Fig. 2. Full-scale meter current l_m is measured directly with another ammeter. The reference meter must be reasonably accurate.

restrained with a spring and a rigid pointer attached to the coil, the deflection of the pointer will be directly proportional to the current in the coil. Thus, whether the scale is marked in terms of kilovolts, ohms, or per cent quality, the meter movement inside will measure current. It is this feature of a meter that is used when designing the circuits for a complete instrument.

In order to use the meter movement in an instrument, it must be adapted to give the correct full-scale reading for the quantity being measured. This is accomplished by adding resistance in series with the meter when measuring voltage, and in parallel with it when measuring current. Resistance itself can be measured by including a battery in the instrument and measuring the resulting current flow through the un-

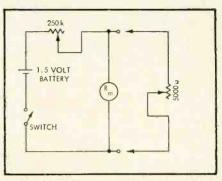


Fig. 3. The meter resistance R_m is equal to the resistance of the 5k pot when the meter deflection is reduced to one half full scale.

known resistance. The calibrating resistors required to convert the meter movement into these useful instruments can be calculated after the meter characteristics are determined.

Meter Characteristics

The two meter movement characteristics which are of interest are the full-scale deflection current, I_m , and the internal resistance of the coil, R_m . A third characteristic, the voltage V_m across the coil at full scale deflection, can be determined from the other two with Ohm's law:

$$V_m = I_m R_m$$

One or two of these values may be printed on the meter face; if not, they can all be determined experimentally.

The full-scale meter current I_m is found with the use of another ammeter, connected as shown in Fig. 2. The 50kohm pot is set to maximum and the 5kohm pot to zero before closing the switch. Next the 5k-ohm pot is slowly adjusted until the meter being tested reads full scale. The meter current, Im. is then read on the reference meter. The 50k-ohm pot is adjusted only if full scale deflection cannot be obtained on the meter being tested when the 5k-ohm pot is at maximum resistance. Values for Im of 50 µA, 200 µA or 1 mA are typical. An unusual value or a very large value may indicate that the meter has an internal shunt for some special application. Open the meter case and remove the shunt to obtain the greatest sensitivity. For sample calculations later in this article, assume that I_m measured 50 μ A.

The other meter characteristic which must be determined is the internal resistance R_m . One way of measuring this is shown in Fig. 3. The 250k-ohm

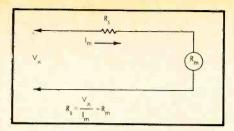


Fig. 4. The voltmeter indicates voltage by measuring the current through a series resistor, R_s .

pot is set to maximum before the switch is closed. It is then adjusted until the meter indicates full scale deflection. Next the 5k-ohm pot is connected in parallel with the meter and adjusted until the meter indicates exactly half scale. The resistance of the 5k-ohm pot now equals the value of the meter resistance, R_m , and may be measured on an ohmmeter or Wheatstone bridge, if one is available. Assume that a value of 1700 ohms is measured.

Having determined the two basic characteristics, I_m and R_m , of the meter movement, it is now possible to design the circuits to convert the meter into a usable instrument.

The Voltmeter

The basic circuit for a voltmeter is shown in Fig. 4, where a resistor R_s is connected in series with the meter and the unknown voltage V_s . The meter indicates voltage by measuring the current in the series circuit. Since this current is directly proportional to the applied voltage in accordance with Ohm's law, the meter face can be calibrated directly in volts. To measure 50 volts full scale, using the 50 μ A meter as an example, the value of of R_s is found to be:

 $R_* = (V_x/I_m) - R_m$ = (50/0.00005) - 1700= 1,000,000 - 1,700= 998,300 ohms.

This value resistor can be made up of two common ten percent tolerance resistors in series, such as 820k and 180k, carefully selected on a Wheatstone bridge.

There are some limitations to this method of measuring voltage which should be considered. First, the lowest voltage which will give full scale deflection is equal to V_m , the voltage across the coil when there is full-scale current, I_m . Again using the 50 μ A meter as an example:

$$V_m = I_m R_m$$

= 0.00005 X 1700
= 0.085 volts,

or 85 mv. Secondly, the voltmeter described here will draw the same amount of current from the unknown voltage to obtain full scale deflection on any range. The 50 μA meter movement will

work perfectly when measuring an automobile battery, for example, but may give completely erroneous results if connected to the base lead in a transistor circuit.

Two ways to avoid loading the circuit being measured are to switch to a higher voltage scale, or to use a more sensitive meter movement. The more sensitive the meter is, the less current it will draw from the source for the same amount of deflection. This sensitivity is commonly expressed in "ohms-per-volt," and is equal to R_m/V_m . Using the same meter as an example:

Sensitivity = R_m/V_m = 1700/0.085= 20,000 ohms/volt.

Notice that the sensitivity is independent of the series resistance, R_* , but depends only upon the characteristics of the basic meter movement.

When designing a voltmeter for a specific application, a workable proce-

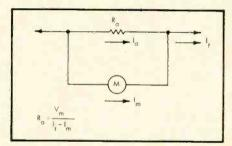


Fig. 5. The ammeter is a current divider which passes I_m through the meter and shunts all the rest of the total current, I_t , through resistor R_t .

dure is to decide first how much sensitivity is desired, search for a meter from the junkbox which has the required characteristics, select a full scale voltage range, calculate the value of the series resistor R, for that range and finally, redraw the face of the meter if necessary to show the new range.

The Ammeter

The second instrument which can be constructed with a basic meter movement is the ammeter, the circuit for which is shown in Fig. 5. The shunt resistor, R_i , is selected to bypass almost all of the current, leaving only I_m to flow through the meter. Another way to look at an ammeter is to consider R_i developing a voltage drop equal to V_m at full scale deflection. In either case, the deflection of the meter will be proportional to the total current I_t .

The minimum current which can give full-scale deflection is of course equal to I_m . Thus the current sensitivity of an ammeter is dependent only upon a basic characteristic of the meter movement, and not on the external circuit. The maximum current that can be measured with this simple circuit de-

pends only upon the construction of the test leads and of the shunt resistor R_s.

A problem arises, however, when trying to measure currents much above one ampere because of the small value of R_s required. To measure five amperes, for example, R_s is made equal to:

$$R_z = V_m / (I_t - I_m)$$

= 0.085/ (5 - 0.00005)
= 0.085/5 (approximately)
= 0.017 ohm.

For home construction this resistor could possibly be made out of Nichrome wire from a discarded electric toaster or iron, but the length of the wire would be critical and its resistance would change appreciably as it was heated by the high current. Some improvement can be gained by using the circuit of Fig. 6, where another resistor, R_b , is connected in series with the meter. If R_b is made equal to the meter resistance, R_m , for example, the value of the shunt resistance, Ra can be doubled. There is a limit to the usefulness of this method, however, because the voltage drop of the completed instrument may become too high for some applications.

When designing an ammeter to measure high currents, it is important to use very large wire for connections to the shunt resistor. It is also better to avoid multiple-range instruments unless a special high-current selector switch is available or unless separate jacks are provided for each range. In addition, it is best to select the basic meter movement with the largest I_m , since this increases R_a to more practical values.

The Ohmmeter

Designing and building an ohmmeter from scratch is more involved than making a simple voltmeter or ammeter, because of the difficulty of marking the meter face for the non-linear resistance scale. If a meter already marked with an ohms scale is available, however, it is a relatively simple task to design a circuit for it.

Figure 7 shows the standard ohumeter circuit, which is basically the ammeter circuit of Fig. 5 in series with a battery E and a calibrating resistor R_t. The meter indicates resistance by meas-

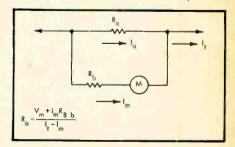


Fig. 6. Modified ammeter allows larger value of R_a by increasing total voltage drop across instrument for full scale deflection.

uring the current flowing in the unknown resistor, R_x .

The key to understanding the operation of an ohmmeter is R_h , the value of R_s which gives half-scale deflection. Consider the circuit of Fig. 7 when all components are adjusted to give full-scale deflection with the test terminals shorted together. Now if the terminals are connected to an unknown resistance and the meter indicates half scale, the unknown resistance must equal the internal resistance of the instrument. This consists of R_s plus the parallel combination of R_s and R_m . The meter face can be marked to indicate this value of resistance at the half scale point.

Conversely, if the meter face is already marked with an ohms scale, the value of R_h can be read directly and the ohmmeter circuit designed around it. Assume for example that the mid-scale marking is 15 ohms and that it is desired to calculate R_t and R_k for a resistance range of Rx100, using a 1.5 volt battery for E:

$$R_{s} = \frac{R_{m}}{(E/I_{m}R_{h}) - 1}$$

$$= \frac{1700}{(1.5/0.00005 \times 15 \times 100) - 1}$$

$$= \frac{1700}{20 - 1}$$

$$= 1700/19$$

$$= 89.5 \text{ ohms}$$

$$R_{s} = \frac{R_{h} - \frac{R_{m}R_{s}}{R_{m} + R_{s}}}{\frac{1500}{1700 \times 89.5}}$$

$$= \frac{1500 - \frac{152150}{1789.5}}{1700 - 85}$$

Values of R_i , and R_k for other ranges are calculated in the same way.

= 1415 ohms

There are a couple of pitfalls to avoid in this circuit, and it is well to mention them here. Trying to measure very low resistances will cause a heavy current drain from the battery. Using a scale $R \times 0.1$, for example, results in a battery current of:

$$I_h = E/R_h$$

= 1.5/ (15 X 0.1)
= 1 ampere,

which is too much to expect of a small flashlight battery, even for short periods of time. In addition, the resistance of the test leads, the selector switch contacts, and even the internal resistance of the battery become significant and must be included as a part of R_i .

At the other extreme, it may be impossible to measure very large resistances with this circuit. The battery current for a range of $R \times 10$ k, for example, is:

$$I_b = E/R_b$$

= 1.5/ (15 X 10,000)
= 0.00001 ampere,

or 10 μA, which is not enough to give full scale deflection of the meter with

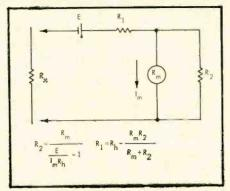


Fig. 7. The ohmmeter indicates resistance by measuring the current through the unknown resistor, R_x .

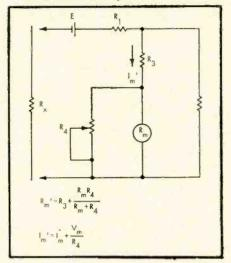


Fig. 8. An improved ohmeter circuit which compensates for aging batteries with a minimum effect upon R_h . Use R_m' and I_m' in place of R_m and I_m in the equations of Fig. 7.

the test leads shorted. In this case, it will be necessary to use a higher voltage battery, such as a 9-volt transistor radio battery.

There is one serious deficiency with the basic ohmmeter circuit of Fig. 7: the correct meter deflection will be obtained only if the battery voltage is exactly equal to the value of E used in the calculations of R, and R. As the battery gradually ages and its voltage decreases, the ohmmeter circuit will tend to indicate more resistance than there actually is. One way to correct for this would be to momentarily short the test probes together and adjust R. and R, until the meter again reads full scale. In doing this, however, the value of R, is changed, thus destroying the scale calibration.

A better method is shown in Fig. 8. Here a potentiometer R4 is connected in parallel with the meter to provide adjustment for aging batteries, and a relatively large resistor R3 is connected in series with the meter to minimize the effect of R, upon Rh. If Rs is at least ten times R_m , and R_4 is approximately 20 times Rm when set to "zero ohms" or mid position, widely varying battery voltages can be tolerated without greatly affecting the calibration. The same ohmmeter equations are used as before, except that R_{m} of Fig. 8 replaces the R_m in Fig. 7. The potentiometer R_i should be adjusted to give full scale deflection on each range with the test probes shorted together.

Temperature Effects

The use of parallel and series resistors to obtain a special range with a junkbox meter is not without its disadvantages. One of the most serious is that the resulting instrument is likely to be very temperature sensitive. The

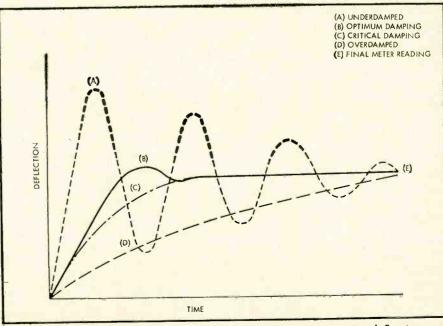


Fig. 9. The effects of various amounts of damping upon meter deflection.

meter coil is made of copper wire, which has a temperature coefficient of 0.0039; that is, its resistance changes approximately 4 per cent for every 10 degrees (Centrigrade) temperature change. As long as the instrument is calibrated and used at the same temperature (the accepted standard is 25 deg. C, or 77 deg. F), the reading will be accurate.

If the instrument is calibrated at room temperature and then used outdoors in below-freezing weather, however, serious inaccuracies could result. Meter manufacturers counter this problem by including shunt or series resistors made from a material such as Manganin, an alloy of copper, manganese and nickel which has a temperature coefficient of only 0.000015 per degree Centrigrade. In this way the effects of resistance change of the meter coil due to temperature is "swamped," or overshadowed, by the much smaller change of a larger series resistor or a smaller parallel resistor. The home experimenter can only try to calibrate and use the meters at the same temperature, or to use the meter in an application as close as possible to that for which it was designed to take maximum advantage of any built-in temperature compensating resistors.

Damping

The discussion thus far has been restricted to steady-state deflection of a d.c. meter. There are times, however, when the dynamic characteristics of a meter movement become important. Examples would include using the meter in a tachometer where fluctuations of engine speed must be detected, in audio circuits where peaks of signal level must be monitored, or in repetitive measurements where oscillations of the needle seem to take forever to subside.

There are three factors which influence the dynamics, or motion, of a meter movement. They are the moment of inertia, I, the stiffness of suspension, S, and the damping factor DF.

The moment of inertia is a measure of the mass of the moving portion of the meter and its distribution about the axis of rotation. Except for possibly cutting off a portion of the pointer, which is not recommended because it would defeat the purpose of the counterweights built into the suspension, there is usually nothing that can be done to change the moment of inertia of the meter.

The stiffness of suspension is determined by the constants of the restraining spring. This is normally a very delicate device and should not be tampered with. Any attempts to stretch,

bend or shorten the spring usually result in a ruined meter. Don't do it!

The damping of a meter, which is expressed as a number called the damping factor, DF, is a measure of how rapidly the pointer settles to a steady reading after the sudden application of current. The higher the damping factor, the more slowly the pointer moves and the less likely it is to overshoot and oscillate.

The effects of various amounts of damping are shown in Fig. 9. The underdamped condition results in oscillations about the steady state value. The overdamped condition causes the pointer to approach the final reading very slowly. The condition wherein the needle arrives at the steady-state position in the shortest time without overshoot is known as critical damping. Although this is theoretically the optimum damping for a d.c. meter, it has been found in practice more desirable to have a small amount of overshoot, in the order of a few per cent, to give

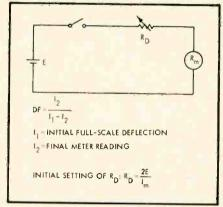


Fig. 10. The damping factor of a meter is the ratio of the final reading to the amount of overshoot.

assurance to the operator that the needle is not sticking in some intermediate position.

Damping is usually provided by the resistance of the air to motion of the meter coil and pointer, and by electromagnetically-induced torques acting upon the coil. In some meters air damping may be augmented by attaching a small metal vane to the coil and enclosing it in a tight-fitting chamber, to act somewhat like the shock absorber on an automobile.

One form of electromagnetic damping is obtained by winding the meter coil upon a lightweight aluminum frame. Eddy currents induced in the frame as it moves through the magnetic field of the meter develop an opposing torque which is proportional to velocity. Neither of these forms of damping is adjustable once the meter is built and they are best left undisturbed.

There is another form of electromagnetic damping, however, which may be varied by the meter user. It is produced when a resistor is connected across the meter terminals to provide a path for currents induced in the coil by its movement in the magnetic field of the meter. The amount of this resistive damping, D_R , is given by:

$$D_R = \frac{K^*}{R_D + R_m},$$

 $D_{\scriptscriptstyle R}=rac{K^{\!\!\! *}}{R_{\scriptscriptstyle D}\,+\,R_{\scriptscriptstyle m}},$ where K=A constant, proportional to the magnetic field and to the size of the coil,

 $R_m = \text{Resistance of the meter}$ coil, and

 R_{p} = External damping resistor.

The damping factor, DF, is the sum of air damping, eddy current damping and resistive damping. From this relation it is seen that the damping factor may be varied over a limited range by changing the value of R_p , the resistance external to the meter coil.

Since the constant K, and the air and eddy current damping components are not usually known for a surplus meter movement, the damping factor must be determined experimentally. One way of doing this is to measure the overshoot, because it is simply the inverse of the damping factor. A useful circuit for determining percentage overshoot is shown in Fig. 10. The series damping resistor, R_p , is a calibrated potentiometer or resistance substitution box. It is initially set to some high value, such as

$$R_{D} = \frac{2E}{I_{m}}$$

which will limit deflection to approximately half scale.

When the switch is closed, the initial needle displacement will be somewhat greater than the final steady-state reading (assuming that the meter is slightly underdamped). The resistor R_{D} is reduced in steps and the test repeated until the initial displacement is exactly full scale. Then the percentage of overshoot is calculated as the ratio of the difference between the initial and steady-state deflections to the steady-state reading, and the damping factor is found as the inverse of the percentage of overshoot. For example, one meter tested had a final reading of 11.9 mA after an initial full scale deflection of 15 mA. The percentage overshoot is found to be:

Overshoot =
$$\frac{15.0 - 11.9}{11.9} \times 100\%$$

= $\frac{3.1}{11.9} \times 100\%$
= 26%,
(Continued on page 102)

Simple Transistor Driver for Stereo Headphones Fred D. Clapp*

This amplifier makes possible stereo headphone listening directly from a preamp or the outputs of a tape recorder.

NUMBER OF RELATIVELY inexpensive makes of high fidelity stereo headphones now on the market hold forth the promise of a new experience in stereo listening.

Most available stereo headphones are of the dynamic type, actually miniature loudspeakers, and are of correspondingly low impedance. While these are easily driven from the speaker circuits of any hi-fi system, one might question the economics of operating expensive highpowered amplifiers to furnish a milliwatt or so to headphones. Also, many power stages have considerable distortion and hum when operating at the low levels required here so that the result may not be all that is desired. In addition, it would be very convenient to be able to operate directly from the monitor output of high-quality tape recorders or from low-level phono preamplifiers which cannot normally drive such low-impedance circuits. A typical application arises in monitoring a stereo tape machine during recording. The unit described here was designed to fill these requirements.

Output transformers were avoided in the design due to their weight, possible distortion, and cost. Measurements indicated a required current swing of 70 peak-to-peak through phones for maximum tolerable volume. This swing is easily handled by small transistors if the voltage drop is kept low enough to prevent exceeding allowable collector power dissipation. Using a three-volt battery, a quiescent current of 35 mA gives a total power dissipation of about 100 mw, a value easily handled by a 2N214 with its collector rating of 180 mw. Almost any junction type of similar or larger ratings could be used.

A direct-coupled amplifier using another 2N214 was used ahead of the output stage to provide sufficient gain and input impedance to operate from an Ampex 960 monitor jack output. Individual gain controls are provided at

°5610 Castle Dr., Oakland, California 94611

each input to accommodate various sources and for balancing purposes. An input of 100 mv will overdrive the output stage with the gain full on.

The components are assembled on a small terminal board mounted in an aluminum chassis about 4 x 6 x 2 inches. complete with two size "D" flashlight cells for power. The total current of about 70 mA for both channels is too high for penlite cells if reasonable life is to be expected.

Since the circuit is direct-coupled, bias on the input stage is critical for maximum undistorted output to be obtained. Due to normal tolerances of resistors and transistors, it is best to set the value of R, for best operation using an oscilloscope. Using any convenient sine wave source of a few volts, such as a filament transformer, connect the oscilloscope across the headphone connections of the circuit to be measured, increase the gain control of that circuit from zero until the waveform seen in the scope begins to clip. R* can then be trimmed slightly so that the clipping is symmetrical on both sides of the wave as the gain is advanced. If desired, a small potentiometer, 150k or so, could be used in place of R_s and locked in place permanently as described above. However little difficulty was experienced in adjusting R_s with suitable series or shunt resistors to the correct value.

The unit described will operate several pairs of headphones if the units are placed in series on each channel. The output is crisp and clean with all the volume one can stand before distortion becomes noticeable. Frequency response is mainly determined by the output coupling capacitor and the 500 μf unit specified falls off appreciably at 60 cycles with 4-ohm phones. It could be increased to 1000 µf or more if greater low-frequency response is desired. Since the phones are usually good to about 40 or 50 cycles a 1000 µf unit would be best. The value given is adequate for phones of 8 ohms or more.

The addition of one more a.c.-coupled stage at the input would provide sufficient gain to operate directly from a low-level phono pickup. This would provide almost the ultimate in economy for stereo listening.

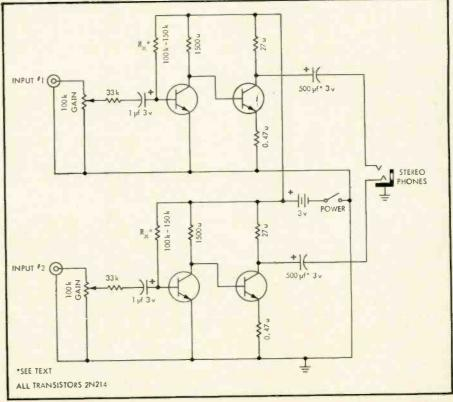


Fig. 1. Schematic of headphone amplifier.

AUDIO • AUGUST, 1965



Consistency of sound track quality on an endless variety of locations and sets can be dramatically improved with the remarkable Shure SM5 Boom Microphone. It "hears" the dialogue rather than the everchanging character of the surroundings.

Because its cardioid directional pattern is uniquely uniform with frequency and symmetrical about its axis, the SM5 is singularly independent of the effects of environment. Even in extreme shooting situations (such as with tight sets, low ceilings, hard walls, low microphone angles, traffic or air conditioner noise and rumble, and changing distance) the SM5 minimizes sound coloration and ambient noise pickup. Equalization

changes — on the set or in transfer — are seldom, if ever, necessary.

The highly effective attached windscreen completely encloses the two-stage mechanical filter, so that there are no external "rubber bands" for the wind to "strum." The absence of response-correcting inductors or impedance transformers assures freedom from hum.

Call on the Shure SM5 to solve your most annoying


boom problems!

For additional information, write directly to Mr. Robert Carr, Manager of Professional Products Division, Shure Brothers, Inc., 222 Hartrey Ave., Evanston, Illinois.



UNIDIRECTIONAL DYNAMIC BOOM MICROPHONE

SHURE STATION-TESTED AUDIO CIRCUITRY EQUIPMENT



Shure stereo equalizer and preamplifiers are praised as MAJOR contributions to upgrading station quality by broadcasters.

SE-1 Stereo Transcription Preamplifier

Provides precise RIAA equalization from magnetic phono reproducers at line levels. Separate high and low frequency response trimmers. Lowest distortion, noise level, susceptibility to stray RF fields.

M66 Broadcast Stereo Equalizer

Passive equalizer compensates recorded frequency to three playback characteristics: RIAA, flat, roll-off. Provides precise equalization from magnetic pickup at microphone input level.



Circle 115 on Reader Service Card

SOUND and **SIGHT**

HAROLD D. WEILER

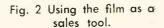
The imminent arrival on the home entertainment scene of the video tape recorder, together with increased interest in 8-mm sound movies resulting from the improved picture quality of Super-8 makes it incumbent on AUDIO to acknowledge these fields. Another area of audio activity that has been slighted is the Audio-Visual. But in SOUND and SIGHT, we will cover all these, with full recognition of the order of importance indicated by the title.

Home motion pictures are only a small segment of a comparatively new and blossoming industry which we feel will be of interest to our readers since "sound" and magnetic recording are to a large degree responsible for its rapid growth. Far from being merely an entertainment medium, motion pictures are employed in many different fields. The combination of sound, motion, and color is today recognized by business, science, education, government, industry, and religion as the most effective means of transmitting information. The medium's effectiveness in any of the varied tasks assigned to it has been proven. It is used to analyze, to report, to educate, to persuade, and to sell.

Selling a physically large system such as the Barry Hyman Company's "Hy-Clip" selective paper conveyor presented problems which were almost insurmountable. Highly trained sales engineers were required to provide detailed, complicated descriptions and explanations, and to show photographs. How would you present this product?

A simple and effective method was devised by Barry Hyman, the president of the company. He used a color sound movie which he made himself. The movie covered the subject thoroughly, with no omissions of important sales points regardless of the capability of the individual salesman making the call. The same complete presentation is made each time in its most effective form.

Barry Hyman says, "This Kodak projector has helped me make sales directly and indirectly. Our paper handling system could not possibly be described properly through any other medium than a sound movie. (The equipment is compact and easy to operate, maintenance is nil, and it



travels ruggedly in an automobile trunk.) It is a very effective sales tool." This is only one of the many and varied applications of low-cost sound movies in industry and business.

Most of our readers are no doubt aware that three sizes of motion picture film are in general use today. The 35-mm size is usually employed only for entertainment and commercial showings to large audiences, since both the film and the necessary equipment, cameras, projectors and so on are extremely expensive. The optical sound track generally used provides excellent reproduction.

The second size, 16-mm, was considered the amateur film until World War II and the new techniques and improvements it created. Due to these advances and the fact that 16-mm equipment is considerably less expensive, less bulky, and much less complicated than 35-mm equipment, it became the standard for Audio-Visual presentations and in its more advanced forms was found acceptable for TV reproduction. The 16-mm size provides excellent pictures for smaller audiences and for TV use.

One of the greatest problems besetting the early users of 16-mm for educational and industrial purposes was that many of the techniques commonly used with the larger format were not available to the 16-mm filmer, since the necessary accessories were not manufactured. However, the accelerated use of 16-mm film in the Audio-Visual field made further improvements economically feasible. Finally a point was reached where any task which could be accomplished with 35-mm film

The third size is the conventional 8-mm film generally employed for home movies. It has become extremely popular since it provides excellent results for small home audiences who view the film in darkened rooms. The magnetic sound was adequate for narration and simple background music, and most important, the cost of filming was approximately one third that of 16-mm movies.


As the hobby of making home movies grows (there are over seven million 8-mm cameras in use today) the hobbyists increase their skills and seek more sophisticated equipment. The industry met the demand with many refinements and today 8-mm cameras and sound projectors incorporate every feature found in 16-mm equipment, and the large demand caused new and better color film to be introduced.

History then repeated itself! These technical advances combined with the fact that the 8-mm equipment is, in turn, much lighter, less bulky, less complicated, and much less costly than 16-mm equipment resulted in a tremendous interest in this size by educators, industry, science, business, and TV. However, due to the small physical size of the images on the film, its applications were limited.

The recent introduction of Kodak's Instamatic Super 8 Movie System has radically altered this situation. It removes the limitations which precluded the use of 8-mm motion pictures by its many prospective buyers. The new system provides larger, brighter, sharper, steadier pictures. Most important, it allows prints of acceptable sharpness, an absolute necessity for most commercial and educational applications. This combination of advances allows the use of sound and color motion pictures in many applications where the budget would not accept 16-mm, and the quality considerations would not accept 8-mm. In addition, the cost of Super 8 equipment is little higher than conventional 8, well within the budgets of even the smallest organizations.

Economy, reduced size and weight, and increased efficiency are not the only reasons we feel this system will revolutionize the Audio-Visual field. Complete automation in filming, recording, and projection make it possible for anyone to produce motion

(Continued on page 98)






Fig. 1. Mr. Hyman "shooting" the picture.



It is not inexpensive—perfection never is. It is, however, worth every

penny to the audiophile who wants a pick-up arm capable of realizing the full potential of cartridge and record.

SHURE SM

SME DESIGN FEATURES

F. "Anti-skating" bias adjuster counteracts tendency of the arm to move toward record center and "favor" inner

G. Hydraulic lever-operated set-down for "slow-motion" feather-light lowering onto any part of the recording.

H. Nylon-jaw arm rest with stainless

I. International standard 4-pin socket. Cartridge shells fitted with detachable

pillars and mounting screws at stand-

J. Output socket and plug provides a

rigid junction eliminating influence on free tone-arm movement. Plug-in Cable

Assembly included for quick, solderless

steel locking link.

ard 1/2 inch spacing.

A. Virtually frictionless knife-edge bearings. Pivot friction is less than 20 milligrams, horizontal and vertical!

B. Wood-lined stainless steel tube arm. Resonances are outside recorded range, of small amplitude, and damped.

C. Unique weight system statically balances arm longitudinally AND laterally.
D. Rider weight adjusts tracking force

D. Rider weight adjusts tracking force from ¼ to 5 grams, adjustable for ¼ or ½ gm. increments, as accurate as a fine stylus pressure gauge.


E. Sliding base offers alignment adjustment through 1 inch. Height is adjustable through 3/4 inch. Fulfalls optimum requirements of length, offset, overhang when adjusted with alignment protractor included.

tor included.

hook-up.

PRICES: Includes one shell, arm, template, alignment protractor, hardware, cable and plug assembly.

cable and plug assembly.
MODEL 3009 for 12" recordings\$100.50
MODEL 3012 for 16" recordings
ADDITIONAL STANDARD SHELL Model A30H\$5.50
MODEL S2W/12 Ultra-lightweight shell for Shure-SME 3012 Arm.
With counterweight
MODEL S2W/9 Ultra-lightweight shell for Shure-SME 3009 Arm.
With counterweight\$8.75
MODEL S2 Separate extra ultra-lightweight shell.
(Companion counterweight not furnished)\$6.00
Pre-Cut Mounting Boards for installation on Thorens TD-124 & TD-121 Turntables
Model A30M for Mounting Model 3012 \$15.00
Model A39M for Mounting Model 3009



perfect companions!

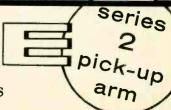
The Shure V-15 Cartridge in ultra-light shell used with the Shure-SME Tone Arm! Exclusive Bi-Radial elliptical stylus and 15° vertical tracking angle give the V-15 unparalleled performance. Ultra-light shell for Shure-SME permits most effective tracking at minimum forces. Super-light, rugged alloy head has 120 perforations — weighs just 6 grams. Shipped with companion balance weight to match both Shure-SME Pick-Up Arms.

Model V-15.....\$62.50


SHURE







SHURE BROTHERS, INC., 222 HARTREY AVE., EVANSTON, ILLINOIS



Midsummer Browse

Schumann: Symphony No. 2 Genoveva Overture. Berlin Philharmonic, Kubelik

Deutsche Grammophon 138955

This is a splendid Schumann recording both technically and in the performance. Kubelik, the Czech conductor, did not do too well in his stay hereabouts (he had the Chicago Symphony for awhile)—more fool us; for he is one of the few really natural Romantic conductors of a middle generation, who can make an orchestra "emote" in the old Nineteenth century manner without either pushing too hard or pounding. This long, utterly Romantic symphony flows as easily as so much breath, vividly alive everywhere and entirely unselfconscious.

The stereo sound is a fine example of the best European-style stereo, probably made via the M-S technique, or crossed-mike, all from a single point. From our American view it is a little old-fashioned, somewhat distant, and the details are placed back a good ways into the echo—but after awhile one gets used to the effect, and a transparency of texture comes through which becomes increasingly fascinating in musical terms. There's some particularly nice pianissimo very low bass, from the string bass section, at the beginning, and a solid bass "feel" throughout, both loud and soft.

The rarely heard overture to Schumann's opera "Genoveva" (who's ever heard that?) is a happy addition to the symphony, just right for Kubelik's easy Romantic treatment.

See also several other DGG discs of Schumann in this same series.

Grieg: Cello Sonata in A Minor, Op. 36. Schubert: Cello Sonata in A Minor ("Arpeggione"). Paul Olefsky, cello; Walter Hauzig, pf.

Vox STPL 512.890 stereo

This one ought to be much better than it is in effect, what with two enterprising young soloists, a big piece by Grieg and a sure-fire Schubert to go along with it. Much of the lack of impact is in the recording.

Its sound is curiously lack-lustre, like

music through blankets. Don't know whether this is its very first release but, stereo or no, the impact is mostly minus. The stereo effect is barely distinguishable from mono, where stereo could do so much for piano breadth and for cello realism.

As for the music, the big Grieg is that same showy, rather outdated piece that Grieg wrote over and over again, the best of them being the famous Piano Concerto. This one gets pretty corny, if with the most serious of intentions. The Schubert is a gem, but not his most profound stuff. The two performers are full of energy (through the sonic blankets), but routine on a high level, the cellist playing typical cellist's out-of-tune high notes, the pianist lusty and gusty but not very subtle. As I say—it ought to be much a better disc than it actually is. Don't ask me why.

Twentieth Century Wind Music. (French). Vienna Symphony Woodwinds.

Westminster WST-17097 stereo

Brash Westminster, tossing four French pieces, of the utmost Frenchiness, to an Austrian woodwind group! But it works fine and one would hardly know, most of the time.

Poulenc, Roussel, Françaix and Ibert are here represented and only in the noisier parts of the Poulenc-typically contrasted with schmaltzy sentimental tune-stuff-do the Viennese musicians seem a bit confused by it all. The rest is really excellent. Poulenc's Sextuor is that raggy mixture of moonish sentiment and raffish dissonance that he loved so much, and which concealed all manner of subleties and tricks of fine repute. Roussel's little Divertissement, Opus 6, is earlier, and impressionist with a touch of acid. Françaix' Quintet is even sassier than Poulenc, and the three little "Pièces Brèves" of Ibert are a frothy dessert. A fine woodwind disc, full of nicely chortling sound effects.

Prokofieff and Rachmaninoff—Their Stories and Their Music. Narr. Arthur Hannes.

Vox MM 3690 mono

Just about the first records on the Vox. label years ago in the 78 rpm era were the "Story and Music" albums, education-

al discs nominally for children. These present versions are, of course, much longer in the play and more leisurely, as befits the far more useful LP format. The series must be a gas (a success, to you)—26 composers have so far been accommodated in the present catalogue of LPs.

These discussions are pleasant, innocuous, uncontroversial and they don't do the music any great harm—which is important. (There are similar recordings today which virtually destroy the effect of the very music they are supposedly extolling, by arbitrary fade-outs, clippings, haphazard selection of samples "by the yard" without regard to musical sense.) Vox uses the music conventionally, if carefully, mainly as background and bridge music for the life history, with only an occasional direct reference to the work that is playing. Still—at least the kids hear it, and maybe absorb a few themes and such while listening to the story. No harm done.


Two Twentieth Century Masterpieces — Barber/Hindemith Violin Concerto. Isaac Stern; N.Y. Philharmonic, Bernstein.

Columbia MS 6713 stereo

Well, one of 'em is, at any rate. I found Mr. Barber's concerto rather a chore in the listening, for it is one of those difficult pieces which really want to be old-fashioned Romantic and are—yet must try ever so hard to be a bit modern now and then. If the music had a more positive and outgoing quality, it might carry this off; but as it is, the thing seems oddly apologetic, as though to say I know I'm old fashioned but I can't help it and I'll try not to be. All of which is merely superficial analysis—I still didn't much enjoy the thing. And Stern keeps playing it slightly out of tune. Which is rare for him, all right.

Hindemith was an enormous relief afterwards. His concerto, too, is post-Romantic in style, a big piece for a fancy fiddler and a big orchestra. But his style is so outgoing and positive, so positively bustling with confidence and so utterly consistent in every aspect, that you are bowled over by it. Even the typical Hindemith effects—all his music has them—don't detract. And Stern, after a somewhat tenative opening, gets carried along by this piece. He plays superbly and in tune too.

AUDIO • AUGUST, 1965



www.americantadiohistory.com

AMPLIFIERS, Basic and Integrated-1









ACOUSTECH V

FISHER TX200

BOGEN AT400

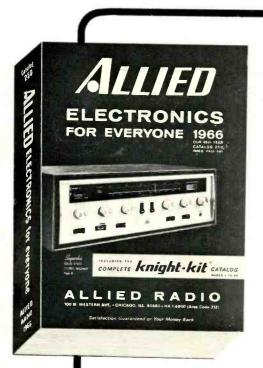
DYNAKIT 70

																,			, ,	
MANUFACTURER	Model	s. /	L'o'L		112 1 100 1 1 1 1 1 1 1	Power K Wall	Free Fee	W 30 1 1 W	Selection of the second of the	The same of the sa	1 m/	nsttlvity	S June Cos	Heading Factor	Wich, Jack	1	7	ns io	75/	/
		III	1			20-20k		85	-	12/2/2	H, 94,	4-16	35		153/4				395.00	NOTES Basic pwr amp
ACOUSTECH	IA		+	0.25	0.15	20-20k	1 3-100k	-		-	-	4-16	35	-	15	8	5		199.00 274.00	Kit) Basic pwr Wired) amp, s/s
	V		30	0.25	0.15 0.45 0.15	20-20k	3-100k	85	2,0		0,35	4-16	35	yes 8	15¾	12	5	25	349.00	Integ. amp, s/s
ALTEC	360B	35	25	0.5		13-30k	20-22k		4.0	1.9		4,8,16	10	yes	15	111/4	51/2	24		Integ stereo amp
	3518	50	40	1.5		25-10k	20-20k	90	-	-	0.45	4,8,16 70 v.	7.5	no	93/	91/4	5	15		Basic mono amp s/s
BOGEN	AP35	17.5	15		0.6	30-18k	20-30k	70	3.5 35	3.5	0.25	8,16	20	yes 816		10%	43/4	16		
	AT400	15	20	1.0	0.8	20-15k	15-45k 3	75	3.0	3.0	0.2	4,8,16	35	yes	15	91/2	3%			Integ amp, s/s
	AT600	30	25	0.6	0.5	20-20k	10-40k	80	2.5	2.0	0.2	4,8,16	40	yes	15	10	4%	15		Integ amp, s/s
CROWN International	SA 20	30	20		0.3	10-50k	10-50k	67	-		0.6	4,8,16	over 200	110	19	8	13/4	71/4	145.00	Basic mono amp
	SA20-20	30	20		0.3	10-50	10-50%	67	-		0.6	4,8,16	over 200	fro	19	8	13/4	7 3/4	199.00	Basic stereo amp
DYNACO	Mark 3		60	1.0	1.0	20-20k	6- 6 0k 0.5	75			1.6	4,8,16	15	-	9	9 .	7	28	79.9 5 99.95	Kit Pwr amp,
	Mark 4		40	1.0	1.0	20-20k	10-40k 0.5	76	-	-	1.35	4,8,16	15		14	5	7	20	59.95 79.95	Kit' Pwr amp,
	Stereo 70	45	35	1.0	1.0	20-20k	10-40k 0,5	75	*	*	1.3	4,8,16	15		13	91/2		32	129.95	Kit Pwr amp, Wired stereo
	Stereo 35	-	17.5	0.1	1.0	20-20	10-40			0.5	1.0	3,16	10		131/2	51/2	10	16	59.95 79.95	Kit Stereo Kit Stereo
	SCA-35	23	17.5	1.0	1.0	20-20	0.25	72	4.0	2,3	1.0	8,16	10		1.0%			-	139.95	Wired Stereo
EICO	ST 70	40		1.0	1.0		10-50	k					L	no	15%	15	51/	44	79.95 129.95	Wired
ELECTRO-VOICE	EV1144	25	17.	1.0	1.5		20-50	k 70	3.5 50		.06	4-16	35	yes 4-1		10	3%	9	124.50	Integ amp, s/s
ERIC	S40P	10													104	7	29	fa .	89.00	s/s. Guar. for life
FISHER	X-100-C	25	24	0.5	0.5	25-40	20-20	k 80	3.5	2.0	0.32	4,8,16	10	уе 4-1	154	611%	413/	23	169.50	Ctr. chan, spkr out; 2-pos spkr switch
	X-202-C	42	2 35	0.5	0.4	22-45	20-20	ik 30	3.5		0.265	4,8,16	10	ye 4-1	s 16 1 51	1 1%	413	30	249.50	Imp. sel. switch; mi input; level sets
	TX-200	45	35	0.5	0.5	12-50k	20-22	k 80	4.0	2,6	0.28	4,8,16	20	1-16	_			1		2-pos.mon.spkr.sv Sp-Exp jack; tape
	TX-300	50	36	0.5	0.5	12-50k	20-25	k 86	2.8	1,8	0.2	4,8,16	+	4-1	6	-	-	+	329,50	4 -pos spkr switch
	SA-1000	7	5 65	0.25	0.4	12-45	5-100)k 90	0,5			4,8,16	17	110	15	/s 12	7	71	329.50	Freq-comp, input at

PAY LESS FOR THE BEST IN STEREO HI-FI & TAPE RECORDING

at **ALLIED**

... where more people buy their stereo hi-fi than anywhere else in the world



FREE



send today for your money-saving 508-page

1966 catalog

ENJOY THE WORLD'S LARGEST SELECTION CHOOSE FROM THE NEWEST AND FINEST

See the world's largest selection of famous-make components and systems—buy at the lowest prices anywhere. See latest solid-state stereo hi-fi. Get our lowest price on a complete hi-fi system. Build your own KNIGHT-KIT® hi-fi—and save even more. See famous KNIGHT® components, equal to the very best in performance, yet far lower in cost. Enjoy the largest selection of tape recorders, tape decks, preamplifiers, and recording tape. Get the most for your money in beautiful hi-fi cabinetry. For everything in Hi-Fi, for everything in Electronics, SEE THE 1966 ALLIED CATALOG—SEND CARD TODAY.

satisfaction guaranteed or your money back!

EASY TERMS: Use the convenient Allied Credit Fund Plan—over 24 months to pay

SEND CARD TODAY!


For your FREE 1966 Allied Catalog, fill in card, detach and mail now. (Please give other card to an interested friend.)



Name	
PLEASE PRINT	
Address	
City	
State	Zip
11-H	

send today for your **FREE**

ALLIED
1966
CATALOG



SAVE MORE ON STEREO HI-FI AND TAPE RECORDING

MAIL CARD TODAY

Name	
PLEASE PRINT	
Address	
City	
State	Zip
11-H	

甲ではあたい まぶ もののま まとくがで まいけつ でまいはい かま かいよる もいっきゅうしゅ ある。かかる あんしょ

send today for your **FREE**

ALLIED 1966 CATALOG



MORE OF EVERYTHING IN HI-FI FOR EVERYONE

MAIL CARD TODAY

ALLIED RADIO
P. O. Box 4398
CHICAGO, ILLINOIS 60680

PLACE STAMP HERE

ALLIED RADIO
P. O. Box 4398
CHICAGO, ILLINOIS 60680

PLACE STAMP HERE



send today for your money-saving

ALLIED

508-PAGE 1966
HI-FI-ELECTRONICS CATALOG

BIGGEST SELECTION, BIGGEST SAVINGS EVER

STEREO HI-FI more of everything




See 56 amplifiers, 32 tuners, 24 receivers, 21 turntables, 176 speakers and enclosures. All famous makes: Knight, Knight-Kit, Fisher, Scott, Bogen, Harman-Kardon, Eico, E-V, Sherwood, McIntosh, Dyna, Garrard, Jensen, AR and many more.

knight® STEREO for greater savings



Foremost value name in stereo hi-fi. KNIGHT components and systems are equal to the very best in quality and performance, yet they're far lower in cost, give you most for your money in every way.

send card now



knight-kits®

Best in Build-Your-Own Hi-Fi





Enjoy large savings. See latest solid-state receivers, amplifiers, tuners. Also many other kits: hobby, CB, Amateur, automotive, test instrument, intercom—all wonderfully easy to build.

FREE



Send card today for your 1966 Allied Catalog—and give one card to an interested friend. TAPE RECORDING

unbeatable values



See 40 recorders, 14 tape decks, largest selection of tapes. All famous makes: Knight, Knight-Kit, Ampex, Wollensak, Sony, Concord, Tandberg, Viking, RCA, Scotch, Audiotape and many others.

PLUS EVERYTHING IN ELECTRONICS

FM-AM & AM Radios
Phonographs • Portable TV
Citizens Band Radios
Amateur & Short Wave Equipment
TV Tubes & Antennas
Test & Lab Instruments
Intercoms & P. A. Systems
Electronic Parts, Tubes, Transistors

EASY TERMS: Use the convenient Allied Credit
Fund Plan—over 24 months to pay

satisfaction guaranteed or your money back


ALLIED RADIO

100 N. Western Ave., Chicago, III. 60680

www.americannadiobistory.com

PRODUCT PREVIEW SECTION -


AMPLIFIERS—Basic and Integrated - 2



EICO ST70



ELECTRO-VOICE 1144



HEATH AA21




HARMAN-KARDON SAZOOO

			-	77		7	7	7		,	/.		,		,		,			,
MANUSTACTUSES		NO.	/	10 m	To Money	Tien	John off,	1000	1/05/0	10 mg/	Input S	Sensitivity	5	/	1000	Junck imp	/ Di	mens	ions	
MANUFACTURER	1 Salar	/.	IME DOWN	M. S. O. O. S. O. O. S. O.	E A	Till and and	Fred Fred How ides	1 /x	100 m 100 00 00 00 00 00 00 00 00 00 00 00 00	Jue la	Hich Perior	In Cur	" Contro	H Hong C	W. Clon Clor	0,000	Cout, in	The Sale	Price Price	NOTES
GEL0S0	G237	15	10	0.5	0.8	15-30k	10-60			-	0.14	4,5,8,16	30	-	17	9	7	16	249.95	s/s; wood cabinet integ amp
	G253-HF	10	8	1.0	1.3	20-20k	15-33	60	3.5	-	0.15	6,8	35	-	12	9	4	7 .	164.50	s/s; wood cabinet integ amp
	G247	30	25	0.5	0.7	15-30k	10-60	80	3.5	-	0.14	4,5,8,16	35	-	17	12	7	20	389.50	s/s; wood cabinet integ amp
	G248-HF	12	8	1.0	0.8	20-20k	15-30k	70	-	-	0.15	6,8	35	-	3	4	9	3	.87.95	Basic mono amp
	G251-HF	12	8	1.0	0.8	20-20k	15-30k	70	-	-	0.15	6,8	35	-	31/2	5	6	6	127.50	Basic stereo amp
GROMMES PRECIS!ON	C 41	25	20	0.3	0.5	30-20k	20-20k 0.5	70	2.0	1.0	0.15	4,8,16	30	yes 8-600	14%	11	4%	14	179.95	s/s
	3000	60	50	0.25	0.5	20-20k	20-20k	70	-	1.0	0.2	4,8,16	35	yes 8-600	15	13	61/3	20	299.95	All silicon s/s
HARMAN-KARDON	Stratophonic SA+2000	18	16	1.0	1.0	10-23k		90	2.9	-	0.25	4,8,16	25	yes	131/4	83/4	43/8	9	159.00	Integ. stereo amp,
HARVARD	Futternan H-3	55	50	0.2	0.05	20-20k	5-90k	100	-	-	-		200		17	101/4	7½	29	288.00	Basic OTL stereo amp 70 W/ch at 30-ohms
НЕАТН	AA-21 D	50	35	0.5	1.0	13-25k		45	3.0	2.0	0.25	4,8,16		-	15½	14	51/4	25		Integ stereo amp kit
	AA-22	33	20	0.3	1.0	15-30k		53	6.0	-	0.25	4,8,16	20	, -	15	11%	3%	14	99.95	s/s Integ stereo amp kit
	AA-100	30	25	0.5	1.0	30-15k		55	1.5	1.0	0.2	4,8,16	15	-	1 51/4	1 31/2	5	29	84.95	Integ stereo amp kit
	AA-32	8	10	0.7	3.0	30-30k		55	6.0	-	0.25	4,8,16	9	-	131/2	91/4	411/1	13	39.95	Integ stereo amp kil
IMF-RADFORD	ISTA30	45	30	0.1	0.2	20-20k	10-50k	90	-	-	-	4,8,16	60	-	17	17	9	42	280.00	Basic stereo amp
	ISTA60	80	60	0.1	0.2	20-20k	10-50k	90	-	-	-	4,8,16	60	-	17	17	9	50	350.00	Basic stereo amp
	SC4-10	30	15	0.1	0.2	20-20k	10-50k	100	4.0 150	-	0.25/ 0.5	8,16	60	-	101/2	12%	33/4	16.5	300.00	Integ stereo amp
KENWOOD	KW-220	50	40	1.0	1.5	30-20k	20-20k	82	1.5	1.5	0.1	4,8,16	8	yes 8	151/4	121/4	53/4	33		Integ stereo amp Ctr. chan, output
	TK-400	40	32	1.0	1.0	20-20k	20-20k	36	1.5	1.5	0.1	4-16	20	yes 8	15¼	121/4	5¾	27		Integ stereo amp
КІН	16	50	35	1.0	2.0	20-20k	15-45k 1.5	75	2.5	-	0.5	4-16		yes .	1134	101/2	41/2		219.95	Case, 19.95 add1.
KNIGHT	KN999A	60	35	1.0		20-30k		65	-	4.5	0.25	4,8,16	40		1 3%	12	41/2	20	199.95	Made in U.S.A.
	KN966	33	20	1.0		30-20		65		4.5	0.25	4,8,16	30		1 3%	12	41/2	15	119.95	Made in U.S.A.
	KN940A	22	13		1.9	30-13k		62	4.5	6.5	0.2	4,8,16	26		1 31/2	111/2	41/2	20	90.95	Made in U.S.A.
	KN928	14	12	2.0		50-16k	40 ·1 7k	60	5.0	-	0.6	4,8,16	26		131/2	11	41/2	14	59.95	

AMPLIFIERS—Basic and Integrated - 3









KNIGHT KG895


KENWOOD TK 400

KLH MODEL 16

LAFAYETTE LA-248

				, ,	,		,	,		,					,	, ,	D:			
MANUFACTURER	Model	INC.	P. Power	15 m 5 m 5 m 5 m 5 m 5 m 5 m 5 m 5 m 5 m	The Low of the State of the Sta	Power I wait for	The less of the last of the la	Hum of I'm	10 10 10 10 10 10 10 10 10 10 10 10 10 1	Table of the state	nput Ser		Daine Oam	Head facto	Wich, Jack	Ocou. 11.	7	ens ion	75/	NOTES
KNIGHT-KIT	KG-895		40	0.5 0.3	1.0	20-20k	18-30k	75	2.5	2.0	0.25	4,8,16	6			15		_		s/s kit
	KG-870	35	28	0.5	1.0	25-18k	20-25k	80	3.0	2.0	1.0	8,16	12.5 17.5	yes low	13	11	23/4	15	99.95	s/s kit
	KG-320	16	10	1.0	1.5		25-18k	75	3.0	2.5	0.4	8,16		_	10	81/2	23/4	9	59. 9 5	s/s kit
	KG-400	19.5	16	1.0	1. 5 0.35	35-15k	30-16k 1	75	2.0	2.0	0.2	4,8,16		-	1 3%	1134	41/8	18	59.95	Tube type kit; ctr. cl output for 8,16 ohm
	KG-240	10	8	1.5			35-15k	60	cer 500	no	0.5	8,16			10	7	5	11	27.95	Upright tube type kit
LAFAYETTE	LA-248	25	20	0.7		50-25k	20-20k	70	1.4	2.7	0.85	4,8,16		yes 8	13%	9%16	43/ _B	18	119.50	s/s; spkr phase sw; 2 AC outlets
	LA-350	35	28	1.0		50-27k	15-30k	65	6.0	1.5	0.1/ 0.75	8-16	53	yes 8	143/4	101/8	51/8	30	99.50	Spkr phase sw; tape monitor
	LA-224A	18	15	1.25		60-27k	40-25k	75	5.5 130	-	0.6	8-16	20	yes 8	141/8	10%	4%	20	59.95	Spkr phase sw; ramble filter
	LA-340	20	12	1.0		70-27k	30-20k	56	2.0	2.5	0.25	4,8,16		yes	1 1%	811/16	3%	10	79,95	Tape rec output; 2 AC outlets
LANSING (JBL)	SE400		40	0.25	1.0	10-30k	3-60k	79	-	-	3.0	4 to 16	var	1	151/4	6%	4%	22	261.00	Plug-in board match amp, to specific spk
	5A600		40	+	1.0	10-30k	3-60k	.79	5.0	5.0	0.25	4 to 16		yes	161/6	131/2	51/4	27	300.00	s/s stereo integ amu
LEAK	Stereo 20	20	11	0.1			20-20k 0.5	80	-	1-	0.125	4,8,16	25		101/2	121/4	67/8	221/2	149.00	Basic stereo amp
	Stereo 60	60	30	0.1			20-20k 0.5	80	-	-	0.125/	4,8,16	25		10%	131/8	6%	291/4	219.00	Basic stereo amp
	TL/50 Plus	100	50	0.1			20-20k 0.5	85	-	-	0.125/	4,8,16	15		1 11/2	9	63/8	28	159.50	Basic mono amp
	TL/25 Plus	60	30	0.1			20-20k 0.5	85	-	-	0.125/	4,8,16	25		10	7%	63/4	17	119.50	Basic mono amp
	Stereo 30	15	10	0.1			20-20k 0.5	80	-	-	0.125/	4,8,16	60		.13	41/4	9	14	249.50	Integ stereo amp s/s
LUX	SQ-38D	16	12	0.5	1.2	7-20k	5-24k	62	2.0	1.2	0.5/	4,8,16		no	181/2	1 11/4	65/8	30		Integ stereo amp Triode output stage
	SQ-63	16	10	0.9	1.6	20-18k	20-22k	60	4.0	2.0	0.2	8,16	var	011	15%	1 11/4	61/8	22.3		Integ stereo amp motional feedback
	SQ-77 ·	17	11	1.0	2.0	18-20k	15-22k	62	4.0	2.0	0.2	8,16		yes 8	13%	81/2	51/4	3		Integ stereo amp
	SQ-5B	20	14	1.0	2.0	15-20k	13-22k	62	4.0	2.0	0.2	4,8,16,32		no	15%	1 11/4	61/8	22.5		Integ stereo amp style as SQ-63
	MB-8A	100	70	0.3	1.0	10-20k	7-22k	90		-	0.8	4,8,16,32		no	17%					Basic amp, mono
MARANTZ	8B		35	.06	0.5	15-40	2-40k	100	-	-	1.25	4,8,16	20		134	2 1 01/2	75	4 55	285.00	Basic stereo amp
	9		70	.06	0.5	12-40	2-40k	100	0+ -	-	1.25	1,4,8,16	17	no					384.00	Basic mono amp Triode sw. for 40 v

Of the Finest Three Power Amplifiers, Only One Is Solid-State: The Mattes SSP/200



MODEL SSP/200 AS SHOWN, \$375. SLIGHTLY HIGHER IN FLORIDA AND THE WEST. OPTIONAL RACK MOUNTING AVAILABLE.

200 Watts RMS Total Power at 0.1% Distortion

Three high-fidelity power amplifiers are demonstrably superior to all others in design and performance. Of the three, two are vacuum-tube amplifiers: while they are similar, each has its partisans. The third amplifier—the Mattes SSP/200—utilizes a new circuit which transistors alone make possible. Because it is remarkably different in design from earlier solid-state amplifiers, the SSP/200 delivers more power at lower distortion than either of the tube amplifiers in the premium class, yet it costs less than either of them.

Readers familiar with older transistor amplifier circuits will readily recognize that conventional solid-state designs do not approach the level of performance of the SSP/200, even when the costliest silicon transistors are employed. Instead, the radically new Sharma Circuit*, developed at Mattes, is used in the SSP/200; rather than depending upon unusual transistors, the Sharma Circuit applies ordinary transistors in a surprising new way. Reprints of the technical articles describing the Sharma Circuit are available from Mattes Electronics; the salient features of the SSP/200 amplifier are as follows:

Power output is 100 watts per channel (rms) to 8-ohm or 4-ohm loads, delivered at any frequency between 20 and 20,000 cycles within 1 dB and with less than 0.5% total harmonic distortion. For those for whom it is meaningful, the "IHF Music Power" is 160 watts per

channel. Intermodulation distortion is well under 0.1% at full output, whether the test frequencies are the standard 60 and 7,000 cps or 20 and 20,000 cps. Accidental short-circuit of the output terminals does not disable the SSP/200. Its stability is unaffected by opencircuit operation or by playing each channel into a 0.5-microfarad capacitor—it is unexcelled as a signal source for electrostatic loudspeakers. The damping factor is greater than 200.

These unusual characteristics permit the SSP/200 to reproduce musical performances at their original acoustic level, even with inefficient loudspeaker systems. It can do this at extremely high levels with insignificant distortion.

All of this is accomplished in a small (V_3 cu. ft.), light (27 lbs.), cool unit incorporating such functional refinements as parallel inputs on front and rear panels, and binding-post output terminals spaced for General Radio plugs. A comprehensive description of the SSP/200 can be obtained by visiting a franchised Mattes dealer in your area, or by writing to Mattes Electronics.

Other Mattes advanced solid-state components are to be released shortly.

*U.S. and foreign patents pending. The Sharma Circuit is described in *Journal of the A.E.S.*, Vol. XIII, No. 3, July, 1965, and, in less detail, in *Electronics World*, Vol. 73, No. 3, March, 1965.



MATTES ELECTRONICS INC. 4937 WEST FULLERTON AVE., CHICAGO, ILLINOIS 60639

MANUFACTURING ENGINEERS/SOLID STATE CIRCUITRY

Circle 121 on Reader Service Card

AMPLIFIERS—Basic and Integrated - 4









MATTES SSP200



MANUFACTURER MC25 39 25 0.5 0.5 0.5 14-100k 20-20k 76 0.5 4.8.16.125 10 no 1744 104 8 56 288.00 Stereo pwr amp 80-w mono pwr	o or r amp o or r amp o or np
MC215 39 25 0.5 0.5 0.5 0.5 0.1 0.10 0.1 76 - 0.5 48,16,150 10 no 14½ 9 7 34 198.00 Stereo pwr amp 80-w mono pwr MC240 64 40 0.5 0.1 0.1 0.1 0.1 0.1 0.1 0.1 0.1 0.1 0.1	o or r amp o or r amp o or np
MC240 64 40 0.5 0.5 0.5 10-100k 20-20k 76 0.5 4,8,16,150 10 no 14½ 9 7 34 198.00 Stereo pwr amp 80-w mono pwr MC275 107 75 0.5 0.5 10-100k 20-20k 74 0.5 4,8,16,150 10 no 17¼ 10¾ 8 56 288.00 Stereo pwr amp 80-w mono pwr MC275 107 75 0.5 0.5 10-100k 20-20k 72 0.5 4,8,16,67 10 no 17¼ 12¼ 8 67½ 444.00 Stereo pwr amp 80-w mono pwr MC275 107 75 0.5 0.5 10-100k 20-20k 76 1.5 1.5 0.25 4,8,16,67 10 no 17¼ 12¼ 8 67½ 444.00 Stereo pwr amp 150-w mono a	o or r amp o or r amp o or np
MC275 39 25 0.5 0.5 0.5 14-100k 20-20k 76 0.5 48,16,150 10 no 14½ 9 7 34 198.00 Stereo pwr amp 80-w mono pwr MC275 107 75 0.5 0.5 10-100k 20-20k 74 0.5 48,16,150 10 no 17¼ 10¾ 8 56 288.00 Stereo pwr amp 80-w mono pwr MC275 107 75 0.5 0.5 10-100k 20-20k 72 0.5 48,16,67 10 no 17¼ 12¼ 8 67½ 444.00 Stereo pwr amp 80-w mono pwr MA230 44 30 0.5 0.5 12-40k 20-20k 76 1.5 1.5 1.5 0.25 4,8,16,67 10 no 17¼ 12¼ 8 67½ 444.00 Stereo pwr amp 150-w mono am	r amp o or r amp o or np np; s/s
MC275 107 75 0.5 0.5 10-100k 20-20k 72 0.5 4,8,16,67, 10 no 17½ 12½ 8 67½ 444.00 Stereo pwr amp 150-w mono amy 150-w mono	ramp or np np; s/s
MA230 44 30 0.5 0.5 12-40k 20-20k 76 1.5 1.5 0.25 4,8,16 10 yes 16 14½ 5½ 43 349.00 Integ stereo ampinput stgs; tube. MI-200 288 200 1.0 1.0 1.0 15-60k 20-20k 60 - 0.5 4,8,16,25, 10 no 19 10¼ 17½ 40 640.00 Hvy duty pwr and *Also 25-v and 70.7-v line; **Also 25-v and 70.7-v and 115-v and 230-v line; ***Also 32, 64, 100, and 600 ohms and 25-, 70.7-, 120-, and 141-v line MATTES SSP/200 160 100 0.5 0.1 20-20k 15-30k 1 1 10-70k 55 2.5 1.5 0.25 8,16 yes 15 13 5 28 Integ stereo ampinput stgs; tube. PIONEER SMT-84 45 40 1.0 0.3 15-100k 60 3.0 2.0 0.2 8,16 13 yes 15 13 5 28 Integ stereo ampinput stgs; tube. PURE-SONICS 410-C 55 45 .01 .03 30-15k 6-60k 20 0.2 2.5 4,8,16 200 17 11 5 35 319.00 Stereo power, and the stereo ampinput stgs; tube.	np; s/s e output
MI-200 288 200 1.0 1.0 1.0 15-60k 20-20k 60 0.5 4,8,16,25, 10 no 19 10¼ 17½140 640.00 Hvy duty pwr and **Also 25-v and 70.7-v line; ***Also 25-v and 70.7-v and 115-v and 230-v line; ***Also 32, 64, 100, and 600 ohms and 25-, 70.7-, 120-, and 141-v line MATTES SSP/200 160 100 0.5 0.1 0.3 20-20k 15-30k 73 1.0 4,8/16 250 no 14¼ 9 5½ 27 375.00 s/s PIONEER SMT-84 45 40 1.0 0.3 10-70k 55 2.5 1.5 0.25 8,16 yes 15 13 5 28 integ stereo and s/s s/s SMT-83 40 28 1.0 0.3 15-100k 60 3.0 2.0 0.2 8,16 13 yes 15 13 5 28 integ stereo and s/s s/s PURE-SONICS 410-C 55 45 .01 .03 30-15k 6-60k 20 90 2.5 4,8,16 200 17 11 5 35 319.00 Stereo power, and single stereo power.	output
*** Also 25-v and 70.7-v line; *** Also 25-v and 70.7-v and 115-v and 230-v line; *** Also 32, 64, 100, and 600 ohms and 25-, 70.7-, 120-, and 141-v line MATTES SSP/200 160 100 0.5 0.1 0.3 20-20k 15-30k 73 1.0 4,8/16 250 no 14¼ 9 5½ 27 375.00 s/s PIONEER SMT-84 45 40 1.0 0.3 10-70k 55 2.5 1.5 0.25 8,16 yes 15 13 5 28 integ stereo ample	mp
MATTES SSP/200 160 100 0.5 0.1 20-20k 15-30k 73 1.0 4,8/16 250 no 14¼ 9 5½ 27 375.00 s/s PIONEER SMT-84 45 40 1.0 0.3 10-70k 55 2.5 1.5 0.25 8,16 yes 15 13 5 28 integ stereo annumber of the stereo annu	
PIONEER SMT-84 45 40 1.0 0.3 10-70k 55 2.5 1.5 0.25 8,16 yes 15 13 5 28 integ stereo amp SMT-83 40 28 1.0 0.3 15-100k 60 3.0 2.0 0.2 8,16 13 yes 4-16 15 13 5 28 Integ stereo amp PURE-SONICS 410-C 55 45 .01 .03 30-15k 6-60k 2 90 2.5 4,8,16 200 17 11 5 35 319.00 Stereo power, and	-
SMT-83 40 28 1.0 0.3 15-100k 60 3.0 2.0 0.2 8,16 13 yes 15 13 5 28 Integ stereo amplementation of the s	
PURE-SONICS 410-C 55 45 .01 .03 30-15k 6-60k 20 2.5 4,8,16 200 17 11 5 35 319.00 Stereo power, and	ıp
100 33 43 .005 .01 2 3 43 .005 .005 .005 .005 .005 .005 .005 .00	ip
	ម្សេង
250 40 30 .02 .06 .01 .02 30-15k 10-50k 80 3.0 3.0 0.5 4,8,16 160 yes 16 11 5 36 345.00 litteg stereo am	
QUAD (Acoustical Mfg. Co.) QUAD II 15 0.1 20-20k 10-50k 80 1.4 7,15 10 no 13 43/4 61/2 181/4 100.00 Basic mono amp	þ
SCOTT 260 50 37 0.8 2.0 20-20k 15-30k 80 3,5,9 2.0 0.5 4,8,16 20 yes 15½ 13½ 5½ 21 259.95 Integ stereo am s/s Si; ctr. cha	
233 35 28 0.8 0.25 2.0 25-20k 20-20k 80 3,7,220 4.5 0.5 4,8,16 10 yes 15½ 13½ 5½ 31 189.95 Integ stereo ampowered ctr. ch.	
SCHOBER ORGAN TR-2 50 40 1.4 20-20k 9-40k 67 0.9 0.055 4-16 no 5½ 11½ 7½ 13 69.95 Basic mono amplifrom infigr only.	
SHERWOOD S-9000 75 50 0.25 0.75 0.1 12-25k 10-100k 75 1.8 1.0 0.25 4-16 50 yes 4-16 12½ 4 24 299.50 Integ stereo and powered ctr. ch	
S-9900 45 36 0.33 0.75 12-35k 10-100k 75 1.4 1.0 0.25 4-16 50 yes 4-16 10½ 4 22 229.50 Integ stereo am powered ctr. ch	
S-9500 25 18 0.33 0.75 0.1 12-35k 10-100k 75 1.4 1.0 0.25 4-16 50 yes 4-16 14 10½ 4 20 179.50 Integ stereo am powered ctr. ch	
S-55001V 40 30 0.5 1.0 0.2 5-15k 20-20k 70 1.5 250 1.8 0.25 4,8,16 15 yes 4-16 14 12½ 4 23 179.50 Integ stereo and Ctr chan output	

"Until just recently, I have been somewhat skeptical about low priced transistor amplifiers. However, after testing and listening to the Heath AA-22, I feel it is time to revise my opinion. This remarkable amplifier can easily hold its own against any amplifier—tube or transistor—anywhere near its price range."

JULIAN D. HIRSCH, Hi Fi/Stereo Review, Nov. '64



Heathkit[®] 40-Watt Transistor Stereo Amplifier \$99⁹⁵!

Mr. Hirsch Went On To Say: "It is the embodiment of the so-called 'transistor sound'— clean, sharply defined and transparent. It has the unstrained effortless quality that is sometimes found in very powerful tube amplifiers, or in certain expensive transistor amplifiers." "The AA-22 is almost unique among amplifiers at or near its price, since it delivers more than its rated power over the entire range from 20 to 20,000 cps"... "The power response curve of this amplifier is one of the flattest I have ever measured"... "Intermodulation distortion was about 0.5% up to 10 watts, and only 1% at 38 watts per channel, with both channels driven"... "The hum and noise of the amplifier were inaudible"... "Hi Fi/Stereo Review's kit builder reports that the AA-22 kit was above average in "buildability"... "In testing the AA-22, I most appreciated not having to handle it with kid

gloves. I operated it at full power for long periods, and frequently overdrove it mercilessly, without damage to the transistors, and with no change in its performance measurements"..."One of the best things about the Heath AA-22 is its price, \$99.95 in kit form, complete with cabinet."

Let's Look Closer! The AA-22 provides 40 watts continuous, 66 watts 1HF music power at ± 1 db from 15 to 30,000 cps. Features 5 stereo inputs to handle mag. phono, stereomono tuners, tape recorders, & 2 auxiliary sources. There are 4, 8 & 16 ohm speaker outputs plus tape recorder outputs; a 5-position selector switch; 3 position mode switch; dual-tandem control; bass & treble controls.

Get Full Details Free! Simply use coupon below. Or better yet, order both the AA-22 Amplifier & its matching AJ-33 tuner now! Kit AA-22, Amplifier, 23 lbs.........\$99.95

"WILL GET ANY STATION THAT CAN POSSIBLY BE PULLED IN"



Matching AM /FM /FM Stereo Tuner The above quote comes from July '64 issue of Radio-Electronics,

The matching AJ-33 tuner features a built-in stereo themodulator; AGC for steady volume; AFC for drift-free reception; stereo indicator light; stereo phase control for maximum separation, minimum distortion; filtered stereo outputs; tuning meter; flywheel tuning; voltage regulated power supply; illuminated slide-rule dial; and pre-built, prealigned FM "frontend" tuner and AM-FM I.F. circuit board for fast, easy assembly.

Kit A.J.-33A, Tuner, 17 lbs. Now Only \$94.50

FREE CATALOG!

See these and over 250 other exciting Heathkits available in easy-to-build kit form. Save 50% or more by doing the easy assembly yourself! Send for your free catalog today!

	THEIT
Benton Harbor, Michigan 49023 In Canada: Daystrom, Ltd., Cooksville, Ontario	
Enclosed is \$, plus shipping. Please send Kit(s)
Please send Free Heathkit Catalog.	
Name	
(Please Print)	
Address	
CityState	Zip
Prices & specifications subject to change without r	notice. HF-179

PRODUCT PREVIEW SECTION - PREAMPLIFIERS









ACOUSTEC	H IV			HEAT	H AA14	1		2"				LEA	K VAI	RISLO	PE 2	2		-		MAR	ANTZ 7
	1		7	1	/maj	/	× /8	1 m/		Phono	7	-	7	tead/T	uner	/_/	17	Din	nens io	ns /	
MANUFACTURER	MODELA	1 2 / 1 / 1 / 1 / 1 / 1 / 1 / 1 / 1 / 1	Railed	THO. THO.	1Mp. Faled Output	Hum John	10 35 M 10 36 M	Senc inputs	Equal In	Over l'ation	Sen ladd my	Equal my	Selion	Othe Chinity, v	Tar inputs	Wieth monitor?	Dept. in	He, 'in	Wei in	Price Bs	NOTES
ACOUSTECH	IV		2.0	0.1	0.09	75		2.5	RIAA	20 90	-	1	.35			154	8			149.00	s/s kit
	VI	3-300k	2.0	0.1	,09	75	2	2.5	RIAA	20 90	-	-	.35	aux	yes	15¾	8	5	12	249.00	s/s
DYNACO	PAM-1	10-40k 0.5	2.0		0.05		lomag Hi mag	3.0	RIAA 78	200	3	NAB see	0.2	Hi- phono tape amp TV special	yes	12	6	3	7	34.95k 59.95w	Special input is wired for tape head
	PAS-2	10-40k 0.5	2.0		0.05		Lo mag	2.0	RIAA	125	2	NAB		Spare special tape amp	yes	1 31/2	41/4	8	11	59.95k 99.95w	Special input is wired for tape head
	PAS-3	10-40k	2.0		0.05		Lo maç	2.0	RIAA	125	2	NAB	0.2	Spare special tape amp	yes	1 31/2	41/4	8	11	69.95k 109.95w	Special input is wired for tape head
FISHER RADIO CORPORATION	400-CX	20-25k 1	2.5	0.04	0.2	75	2 mag 1 cer	1.5	COL EVR	200	3	NAB 7 3	0.2	aux (2) tape mic	yes	151/8	10%	4 13/16		199.50	Controlled center- channel output; Space expander and remote- control jacks.
НЕАТН	AA-141A	20-20k 1	2.5	0.1	0.1	60	mag cer	6.0 200	RIAA			-	200 mv	aux 1 aux 2	yes	15¾	7 ¹³ ⁄16	5 1/4	81/2	34.95	
LEAK	Varislope 2 stereo	20-20k 0.5 db	125mv	0.1		78	1 mag	3.5	RIAA		3	NAB/ CCIR	. 05	aux, mike, tape, amp.	yes	10½	6½	3/4	61/2	129.50	Takes power from any Leak Amplifier
LUX CORPORATION	PZ-21	7-22k	10	0.1	0.8	-60	mag mag tape aux	0.3	RIAA RIAA	30 3 15	1			aux	no	151/4	1 11/4	6 1/2	20		Sharp low and high cut off filters
	PZ-12	10-25k	2.0	0.3	1.0	-60	mag	3.5	RIAA	10	no	no		aux 1 aux 2	по	85%	5 %	2 1/4	2.4		AC or DC use
MARANTZ	7	20-20k ½	10v		0.15	94	mag 2	0.6	RIAA COL LP OLO 78	200	1	NAB 7½	. 075	TV tape aux	yes	14% 15%	81/2	5%	15 Pa	285.00 nel size	
MCINTOSH LABORATORY INC.	C22	20-20k 0.5	2.5	0.1	0.1	85	mag 2	2	RIAA LP	200	2	NAB adjust- able	0.25	aux tape amp	yes	16	13	5 %16	16	279.00	Step tone control front panel input for tape dubbing
	C24	20-20k 0.5	2.5	0.1	0.1	85	mag 2	2	RIAA LP	200	2	NAB	0.20	aux tape	yes	16	11	5 % 6	17	249.00	s/s
	MX110	20-2Gk 0.5	3.0	0.2	0.2	85	mag 2	3	RIAA	200	3	NAB		aux	yes	16	13	5 %16	271/	399.00	Tuner-preamp see H-3 listing
PURE-SONICS INC.	112	5-60k 1	3	.01	.02	80	4 mag	3 400	RIAA	100	2	NAB	.5	aux tape record	yes	14	8	5	13	279.00	
OUAD	QUAD 22	20-20k 0.5	1.4	.02	•	70	3	400			4	NAB CCIR	0.07		no	10½	6	31/2	63/4	107.00	Uses plug-in adaptor for tape
RADFORD	SC22	5-100k	2			60	mag	2	RIAA	450			0.1 0.2 0.3	aux	yes	101/2	12%	33/4	11 lb.	180.00	

WE TOOK ALL THE COMPONENTS OF OUR FAMOUS A-7 "VOICE OF THE THEATRE"®

AND DESIGNED THIS WIFE-PLEASINGLY-BEAUTIFUL ENCLOSURE FOR THEM.

(Now everyone can have a full-size speaker system!)



We call our new PLAYBACK speaker system the "Valencia." That's because its unique fretwork grille design is adapted from a 16th-Century Spanish palace ornamentation. The "Valencia" is so beautiful your wife will want to rearrange the room to show it off!

We call our new "Valencia" fantastic. That's because it measures 29¾" x 27½" x 19"—yet it has all the components of our gigantic, 54" x 30" x 24", A-7! The 15" 416A bass speaker, 811B sectoral properties of the toral horn driven by an 806A high-frequency driver, and 800-cycle dividing network are components of the "Valencia." The same components that have made the huge A-7 standard equipment for broadcast and recording studios and motion picture theatres everywhere. Frequency response of the "Valencia": 30-22,000 cps. Power rating: 30 watts.

COMPARE THE SOUND OF A SPINET PIANO TO THAT OF CONCERT GRAND!

Spinets can be pretty, and they can "fill in" where there's no room for a grand. But the big sounds, the power and majesty, the dynamic range of a Beethoven sonata - these require the long strings and big sounding board of a grand!

THE SAME THING WITH SPEAKERS.

For big sound, you need full-size speakers. It's a matter of physics. The ability of a low-frequency speaker to reproduce low bass is limited by its resonant frequency. When a low-resonantfrequency speaker operates in a small enclosure, the stiffness of the air behind the speaker cone causes a rise in resonance a whole octave or more. Below this resonant point, the response falls off at a rapid rate, 12 db per octave!

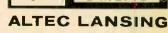
WHAT ABOUT ALL THE PUBLISHED 'TESTS' WITH LITTLE SPEAKERS?

Just this—they were all compared with little speakers—NOT ONE TEST was matched with a full-size speaker system!!

Reason: - read the full facts from the Great Debate—"Is a Good Big Speaker Better Than a Good Little Speaker?" A copy will be forwarded to you along with information on the new "Valencia."

'VALENCIA' BRINGS YOU SOUND WITHOUT COMPROMISE.

Even if your wife thinks a speaker's beauty is just skin deep! Even if you have just an average-size room! Now you can get the sound that only a full-size speaker system can offer: a meaty, nodistortion sound without compromise!

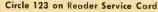



HEAR THE "VALENCIA" AT YOUR

ALTEC DEALER'S NOW!

Make a real test—A-B it against any other speaker! You won't believe that anything as beautiful as the "Valencia" could sound so impressive! Consumer net, \$333. Write Dept. A-8 for literature.

A Division of GTTV Ling ARec. Inc. ANAHEIM, CALIFORNIA





PRODUCT PREVIEW SECTION - TUNERS-1









EICO ST97

FISHER TFM-200

HARMAN-KARDON ST-2000

r i	7	_	7	7		۶.	,	77	7		7	1 10	7 =				,	,	7 0			, , , ,
		.o.	usable sens	T Jume sens pur	1000	000/	8	1 8		/	//	Sion	-	M Stere	9	1 ypo more	Swilch.	count	/ Din	nensi	-//	
MANUFACTURER	Model	1	9/9/2/	" Sen	100	Sapture S. Mo	1 40	1/2/	of 650	/	AM Suppre	500	40 40 Sep	1	Seconos	150 may	Swill	1 1	1 1 1	The In	1-1	
	1 20	IME	13	1 / X	To all	3/	Onia, A	18 18 ×	1/.	2.	Mr.	140	0/	10 /L	100/2	/	Mary Mary	O July	" (nos	W. 1991.	The same	NOTES
ALTEC LANSING	314A.	1.8	1.2					20-20k	yes		30			eye		yes	15	10	51/2	121/4	359.00	
BOGEN	FT60	2.5	0.7	0.5	3	10	50	20-20k	yes	55	38	20	0.7	Meter	Lamp	yes	15	10	4%	1 1½		s/s
	TP35	3.0	1.0	0.5	3.5	15	40	30-15k	yes	50	38	20	0.7	eye	Neon	no	15	115/8	43/4	18		
DYNACO	FM-1	4.0	2.5	0.5	5	30	54	10-40k	no	63				eye			13	4	8	12	79.95k 119.95w	mono FM only
	FM-3	4.0	2.5	0.5	5	30	54	10-15k	no	63	30	14	1	eye	eye	yes	131/2	41/4	8	13	109.95k	
		6.0 ster.																			169.95w	
EICO	ST97	3.0						25-15k 1	yes		30			Neon	Neon	no	15 %	11%	51/8	17	89.95k 129.95w	
ELECTRO-VOICE	EV1155	3.0		1.5	2.5	20	60	10-15k 2	yes	40	30	20	2,0	Meter	Lamp	yes	81/4	10	3%	6	160.00	s/s
	EV1156	3.0		1.5	2.5	20	60	10-15k 2	yes	40	30	20	2.0	Meter	Lamp	yes	81/4	10	33/8	6	180.00	s/s, AM also
ERIC	*ST100													Meter	Lamp	yes	101/2	7	25/8		109.00	s/s, guaranteed for life
FISHER RADIO CORPORATION	FM-90-8	2.0	Below noise level	0.5	2.5	10	55	20-15k 1.5	no	60	35	25	0.7	Meter	Neon	no	151/8	1 1%	43/16	12	169.50	Golden synchrode front end; front- panel tape jack
	FM-100-C	1.8	Below noise level	0.5	2.2	10	60	20-15k 1.5	110	60	40	30	0.5	Meter	Lamp	yes	151/6	11%	4%	13	229.50	Nuvistor golden synchrode front end; front-panel tape jack
	FM-200-C	1.8	Below noise level	0.4	2.0	10	65	20-15k 1.5	yes	60	40	30	0.5	Meter	Lamp	yes	151/6	11%	43/10	13	279.50	Similar to FM- 100-C and adjust- able AFC
	TFM-200	1.8	Below noise level	0.5	2.2	10	55	20-15k 1.5	130	60	40	30	0.5	Meter	Lamp	yes	151/8	11%	43/10	9	229.50	Nuvistor Golden synchrode front end; rest is sold-state; front-panel tape jack
	TFM-300	1.8	Below noise level		2.0	10	55	20-15k 1.5	110	60	40	30	0.5	Meter	Lamp	yes	151/8	11%	43/10	9	279.50	Nuvistor Golden synchrode front end; rest is solid-state; front-panel tape jack
GELOSO	6538	2.5	1.0	0.5	2.0	20	62	10-16k 2	yes	50	32	25	1.0	2 Meters	Lamp	yes	17	9	7	12		s/s; has AM. wood cabinet
GROMMES	C107	2.0		0.5	4	10	40	20-20k 0.5	110	.55	35	25	0.5	Meter	Lamp	yes	14/2	11	47/8	10	179.95	s/s; has AM. silent-tuning FM
	2000	2.0		0.5	4	10	50	20-20k 0.5	110	60	35	25	0.5	Meter	Lamp	yes	15	13	61/2	12	289.95	s/s; has AM silent-tuning FM



MARANTZ 10-B TUNER: "... rather spectacular results."

Q. Mr. Marantz, your new 10B stereo FM tuner has caused quite a stir in the hi-fi industry. Now that a large number are in the field, what reactions have you received?

Mr. Marantz: The overwhelming reaction has been one of surprise from owners who found our claims were not exaggerated. One user wrote he had "...taken with a grain of salt your statement that reception was as good as playback of the original tape or disc. However, after using the tuner for several days I felt I owed an apology for doubting the statement." This is typical.

Q. What success have users had with fringe area reception?

Mr. Marantz: Letters from owners disclose some rather spectacular results. From the California coast, which is normally a very difficult area, we have had many letters reporting clean reception from stations never reached before. An owner in Urbana, Illinois told us he receives Chicago stations 150 air miles away with a simple "rabbit ears" TV antenna. Another in Arlington, Virginia consistently receives fine signals from Lancaster, Pennsylvania, 125 miles away; Philadelphia, 200 miles away, and three stations in Richmond 100 miles over mountains, which he said "come in as good as local stations."

Q. For the benefit of these readers interested in the technical aspects, what



are the reasons for this improved fringe area performance?

Mr. Marantz: Technical people will find it self-evident that the rare four-way combination of high sensitivity—better than 2 µv, IHF—both phase linearity and ultra-sharp selectivity in our new advanced IF circuit, and a unique ability to reach full quieting with very weak signals—50 db @ 3 µv, 70 db @ 24 µv—virtually spells out the 10B's superior reception capabilities. Engineers will also appreciate the additional fact that our circuitry exhibits very high rejection of "ENSI," or equivalent-noise-sideband-interference.

Q. Considering the 10B's excellent fringe area performance, shouldn't one pick up more stations across the dial?

Mr. Marantz: Yes. The report published in the April edition of Audio Magazine claimed to have logged 53 stations with an ordinary folded dipole used in the reviewer's apartment, which was "more than ever before on any tuner!"

Q. I appreciate, Mr. Marantz, that the 10B's built-in oscilloscope tuning and multipath indicator is very valuable in achieving perfect reception. How big a factor is this device in the total cost of the 10B?

Mr. Marantz: Well, first we should note the fact that no manufacturer would offer a quality tuner without tuning and signal strength meters. Therefore, what we should really consider is the difference in price between ordinary tuning meters, and our infinitely more useful and versatile Tuning/Multipath Indicator, which is only about \$30! While our scope tube and a pair of moderately priced d'Arsonval meters costs about the same—slightly under \$25—the \$30 price differential covers the slight additional power supply complexity, plus two more dual triode tubes with scope

adjustments and a switch. The rest of the necessary associated circuitry would be basically similar for both types of indicator. The price of the 10B tuner is easily justified by its sophisticated precision circuitry and extremely highquality parts.

Q. With the 10B's exceptionally high performance, does it have any commercial or professional application?

Mr. Marantz: Yes, very much so. In fact, a growing number of FM stations are already using 10B's for monitoring their own broadcast quality. One station wrote that they discovered their 10B outperformed their expensive broadcast monitoring equipment, and were now using it for their multiplexing setup adjustments and tests.

Q. Just how good is the general quality of FM stereo broadcast signals?

Mr. Marantz: As I have remarked on previous occasions, the quality of FM broadcasting is far better than most people realize. The Model 10B tuner has proven this. What appeared to be poor broadcast quality was, in most instances, the inability of ordinary FM receiving circuits to do the job properly. The Model 10B, of course, is based on a number of entirely new circuit concepts designed to overcome these faults.

Q. In other words, the man who uses a MARANTZ 10B FM tuner can now have true high fidelity reception?

Mr. Marantz: Yes, very definitely—even under many conditions where reception may not have been possible before. This, of course, opens up a tremendous source of material for the man who wants to tape off the air, and who needs really good fidelity. He can, as many of the 10B owners are now doing, build a superb library of master-quality tapes, especially from live broadcasts

New price: \$600-no excise tax.

marantz

MARANTZ, INC. SUBSIDIARY OF SUPERSCOPE * INC. 25-14 BROADWAY, LONG ISLAND CITY, NEW YORK

Circle 124 on Reader Service Card

PRODUCT PREVIEW SECTION - TUNERS-2









ш	EΑ	TH	IV I	т	۸ ۱	-1	3
п	ĽΑ	1.0	IN I	1	ΑJ		_

KENWOOD TK5000

LAFAYETTE LT-325

McINTOSH MR67

MANUFACTURER HARMAN-KARDON ST-2000 2.9 0 HEATH AJ-43D 2.0 : AJ-33A 3.0 : AJ-41 3.0 : KLH 18 4.0 0	1 1 1 1 1 1 1 1 1 1 1 1 1 1 1 1 1 1 1 1	3.0	5	55	15-53k 1 20-15k 3 20-15k	yes yes	40	35	25	0.7	Meter 2	Neon y	/es	N. W.	Ocom, in	Ho. 10	9	189.00	NOTES AM also All solid-state,
HEATH AJ-43D 2.0 : AJ-43D 2.0 : AJ-41 3.0 : KLH 18 4.0 0	1 1 1 1 1 1 1 1 1 1 1 1 1 1 1 1 1 1 1 1	3 4	5	55	15-53k 1 20-15k 3 20-15k	yes	40	35	25	0.7	Meter 2	Neon y	yes yes	13/4	10 1/2	4 3/8	9	Price Price	AM also
HEATH AJ-43D 2.0 : AJ-43D 2.0 : AJ-41 3.0 : KLH 18 4.0 0	1 1 1 1 1 1 1 1 1 1 1 1 1 1 1 1 1 1 1 1	3 4	5	55	15-53k 1 20-15k 3 20-15k	yes	40	35	25	0.7	Meter 2	Neon	/es	13	10 1/2	4 3/8	9		
AJ-33A 3.0 3 AJ-41 3.0 5 AJ-41 3.0 0	1 1).5 4	4			3 20-15k 3		-	35	30			Lamp	es	15	14	5]	. 5		All solid-state
AJ-41 3.0 S	1				3	yes	3 F				Meters			74	- 7				AM also
KLH 18 4.0 0	0.5 4	4.5			00 55:		35	30	25	1	1 Meter	Lamp	no	15	11 1/2	3/4	.2		All solid-state, AM also
N. 550 200 5		1.5			20-20k	yes	25	30	25	1	2 Meters	Neon	no	15	14	5 1/4	19		All solid-state, AM adso
KENWOOD KW-550 1.8 0.5	1 2		20	35	20-15k 1.0	110	54	35	20	8.0	Meter	Neon	по	9	5¾s	41/4	5	116.95	
	1 2	2.5	10	50	20-20k	yes	45	35	22	1	Meter	Lamp	yes	1 51/4	121/4	5¾	14		
TK-500 1.8 0.5	1	2	10	56	20-20k 1	yes	45	35	26	1	Meter	Lamp	yes	151/4	1 21/4	5¾	14		s/s
KNIGHT KN-245A 5 3 1	1.0	4	25	45	20-20k	yes	37	30	23	1.0	Eye	Neon	no	131/2	11/4	41/2	12	99.95	AM also
KN-265A 3 1	.5	3	25	45	20-25k 0.5	yes	48	30	25	0.5	Meter	Neon	yes	13%	.2	41/2	14	149.95	AM also
KNIGHT-KIT KG-765 2.5 1	1.0 9	9.0			20-20k	yes	30	30	20	less than 1.0	Meter	Lamp	no	13	11	23/4	13	94.95	AM also s/s
KG-50 3.0 1	1.5				50-15k	yes		30	20	1.5	Eye	Neon	no	1 3%	73/4	41/8	12	64.95	AM also
KG-65 4.0					20-20k	yes					no	no	no	1 3%	8	41/8	10	49.95	Mono - AM also
LAFAYETTE LT-325 2	. 35				15-15k 1	yes		36	28	0.5	Eye	Tone and Lamp	no	14%	91/2	4%	1 71/2		AM also
LT-250 2	.35				15-15k 1	yes		36	28	0.5	Eye	Tone -and Lamp	no	1 2%	91/2	43/8	13		AM also
LEAK TROUGH 1.5					20-20k 0.5 db	yes					E ye			1 11/2	81/4	41/4	13	159.00	Mono FM
MCINTOSH MR67 2.5	0.5	1.7	25	61	20-20k 0.5	110	50	30	17	0.8	Meter	Lamp	no	16	13	5 %6		299.00	Multipath Indicator
MR71 2.5	0.5	1.5	25	77	20-20k 0.5	yes	50	30	15	0.8	2 Meters	Lamp	yes	16	13	5 %16	271/	399.00	Multipath Indicator
MX110 2.5	0.5	1.7	25	61	20-20k 1.0	no	50	30	17	0.8	Eye	Lamp	110	16	13	5 %16	27	399.00	Phono pre-amp and tuner; see tune section
MARANTZ 10B 2 0.8	0.2	1.5	15 max	1 50	20-15k db	no	70 db	50	33	0.2	CRT	Neon	yes	143/6	15		438 4 P	600.00 anel	
PIONEER TX-5 1.5				35		yes					Eye	Neon	no	15	13	5	18		AM also

Some plain talk from Kodak about tape:

Slitting accuracy and skew angle

Tape is made in wide rolls which are slit to width—1/4" for most audio tapes. There are three main considerations in this process: cleanliness, dimensional accuracy and trueness of cut. Cleanliness cannot be given too much consideration. When the tape is slit, particles of the oxide and the base can flake off. This condition arises from poor oxide adhesion and poor qualitycontrol standards on slitters. Slitting dirt is virtually nonexistent in Kodak tapes because of our "R-type" binder and our unique slitting techniques.

Tape dirt clogs the recording gap and prevents the tape from making intimate contact with the head, thus causing dropouts and high-frequency losses. Oxide dirt can also cause a phenomenon known as re-deposit. During a normal tape transport operation, gummy oxide dirt can actually re-deposit on the magnetic layer and fuse in position. Just imagine Main Street strewn with giant boulders. Well, that's the way re-deposits appear to your recorder heads. Pleasant thought, isn't it?

To get some idea about how Kodak tape slitting compares to ordinary slitting, take a look at these two photomicrographs. The dirt you see between the turns on the left is oxide dirt. Compare it to the virtually spotless edges of KODAK Sound Recording Tape on the right.

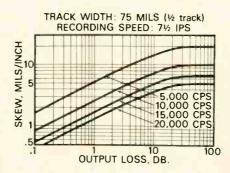


It's like splitting hairs, only more critical

From our 42-inch-wide master web, we have to cut 160 quarter-inch ribbons of

tape - each almost two miles long. That's a lot of total mileage, especially when you think how straight and true those edges must be to assure optimum tracking on your recorder. In terms of slitting accuracy, the standard specs call for a tolerance on width of $\pm .0020$ inches. We decided that that was just about double what it really should be, so we hold ours to $\pm .0010$ inches.

But the really critical part of slitting is a bad guy known as weave. When a tape weaves, it passes the head at a continuously changing skew angle. Look at the graph.



Note how losses pile up as skew angle increases. And as you would guess, the losses are in proportion to the frequency. Higher frequencies, higher losses. Same principle, really, as an azimuth loss.

The patterns of tension set up within the roll when the tape is wound are quite interesting. Normally, the tension at the outside of the roll will decrease until it reaches a point of zero tension about 1/3 of the way from the core. Beyoud this point the tension increases, but the direction of that force is reversed. Near the core the tape is in a state of compression. It's just the opposite with the outer layers. They're clockspringed.

Proper tape tension is also important if you want to prevent "stepping." Stepping usually takes place at the point of zero tension. You can visualize

it as a lateral shearing of a roadway during an earthquake. Shades of old San Francisco. This sets up stresses which cause fluted edges and prevent proper head contact. From winding billions of feet of motion picture film, Kodak has developed some pretty specialized tension-control techniques. The end result, of course, is that when you get Kodak tape on a roll, you know it's wound properly: not too loose, not too tight. Just right. Our Thread-Easy Reel is part of the story, too. Because it is dynamically balanced, we get a good wind right off the bat, and you get a good rewind, too, when you run it on your tape deck.



KODAK Sound Recording Tape in a complete variety of lengths and types is available at most tape outlets: electronic supply stores, specialty shops, department stores, camera stores . . everywhere.

FREE! New comprehensive booklet covers the entire field of tape technology. Entitled "Some Plain Talk from Kodak about Sound Recording Tape," it's yours on request when you write Department 8, Eastman Kodak Company, Rochester, N.Y. 14650.

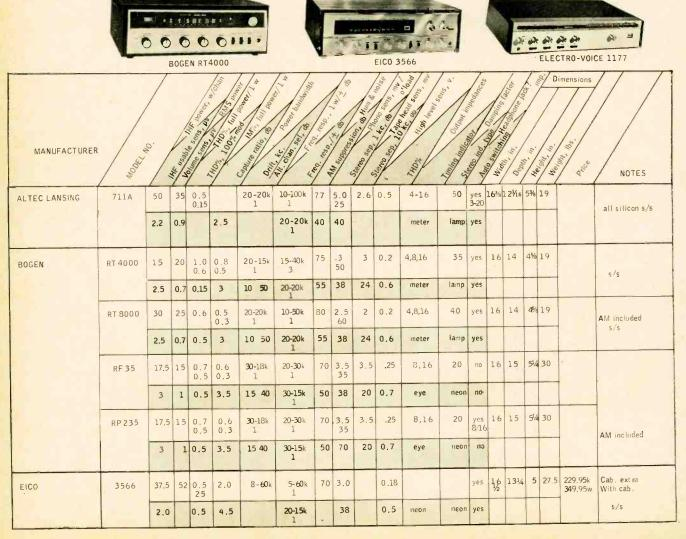
©Eastman Kodak Company, MCMLXI


EASTMAN KODAK COMPANY, Rochester, N.Y.

PRODUCT PREVIEW SECTION - TUNERS-3

1				15	1	1	Poul	18	1/8/	/		7	18	1	A Stereo	7	3100	/	î /	Dim	ens io	-/ /	7
	MANUFACTURER	Model	THE	Vo. Sable Sens	T. Sens	100, 100%	" Ashine ray.	Orine, Ko	All chain sel	9 /	(5)/	" Suppre	140,300	81		Slere	1 Spendicator	W. Switchin	Dom'iii	H III	W. W. III	Price Bs	NOTES
	QUAD	QUAD-FM	2		0.5		20	40	50-15k 1	yes	42				Twin Neon	Mono	110	10	6	3 1/2	6	94.00	Mono FM Multiplex Decoder Avail.
		QUAD-AM II							50-12k						Eye			10	6	3 1/2	6	104.00	
	RADFORD	FMT-1M	4.0		0.5	4	20		10-19k 1	no	60	40	18	0.75	Lamp	Neon	yes	10 1/2	12	3/4	12	250.00	
Ì	H.H. SCOTT	312-В	1.9	0.8	0.8	4	20	45	30-15k	no	55	40	30	1.0	Meter	Lamp	yes	151/2	1,31/4	51/2	13	259.95	s/s
		350-D	2.2	0.8	0.8	6	20	35	30-15k	no	55	35	30	1.0	Eye	Neon	yes	15/2	1 31/4	51/2	14	224.95	Multipath Indicator
	SHERWOOD	S-2100 II	1.8	1.8	0.33	2.4	10		20-20k 0.5	110		40	40	0.33	Meter	Neon	no	14	10	4	19	209.50	AM also
		S-3000 V	1.8	1.8	0.33	2.4	10		20-20k 0.5	110		40	40	0.33	Meter	Neon	110	14	10	4	15	165.00	MX provision
		S-3000 III	1.8	1.8	0.33	2.4	10		20-20k 0.5	110					Meter			14	10	4	15	120.50	Mono FM MX provision
		s-2000 IV	1.8	1.8	0.33	2.4	10		20-20k 0.5	no					Meter			14	10	4	15	170.50	Mono FM, AM also

PRODUCT PREVIEW SECTION - RECEIVERS-1





This is a survey (available for the asking) of the hi-fi equipment recommendations of four magazines.

These four lists of equipment choices, from stereo cartridge to speakers, were compiled independently by each of four national magazines — Gentlemen's Quarterly, a men's clothing magazine for the carriage trade; Bravo!, a concert program "wrapper" with a circulation of almost a million; Popular Science, the leading high-circulation science magazine; and Hi-Fi/Tape Systems, a hi-fi annual.

AR-3 speakers were the top choice of three of the four.

The fourth magazine, **Gentlemen's Quarterly**, chose speakers costing \$770 each for its most expensive stereo system; AR-3's were relegated to the "middle-range" (\$1,273) system.

The AR turntable was the top choice of all four.

The AR turntable is \$78 including arm, oiled walnut base, and transparent dust cover. The AR-3 is 203 - 225, depending on finish (other speaker models from \$51). AR's catalog is available on request.

ACOUSTIC RESEARCH, INC., 24 Thorndike Street, Cambridge, Massachusetts 02141

PRODUCT PREVIEW SECTION - RECEIVERS-2









HARMAN-KARDON SR600

GRON	IME

KNIG	HT KNI-333					FISHER	600					IWAN-KAK							GRUW	
MANUFACTUREF	NODEL NO	III.	141 Solumon	THOU THE THE WAY WELL	2/8	The same of the sa	Tree Come Dander of the Company of t	AM 1850 4 18 18 18 18 18 18 18 18 18 18 18 18 18	See Significant of the second	See 1 1 100 1 1 100 100 100 100 100 100 1	100 May 100 Ma		The state of the s	Au line Le De l'action Ces	Wich William Carl India	Ocom, in mone lack	Heigh,	Weight, II.	ensions	NOTES
ELECTRO~ VOICE	EV 1177	25 1		.0			20-50k 7		3.5 50		.06	4,16	4	-16	3/4	0 3	14			\$/s FM only
		3.0	1	.5 2	.5 2	0 60	10-15k 4	40	30	20	.2	meter	lamp		+			-		FINI ONLY
	EV 1178	25 1	7 1 0	.0			20-50k 1.5	70 3	50		.06	4,16	4		3/4	0 3	% 14			s/s FM only
		3.0	1	.5 2	2.5	20 60	10-15k	40	30	20	.2	meter	lamp	yes						P IVI ONTY
ERIC	225AF	25												yes			1	2	79,00	s/s AM also
	22301	25										meter	lamp	yes				2	49.00	
	225													yes						s/s
	Dictionary	10										meter	lamp	yes	10/2	7	51/2	-	267.00	s/s With 2 matching
	Music																+	+	-	speakers
FISHER	400	32.5	3.0		0.8	25- 30 k	25-25k 1	80	4.4	2.8	0.28	4,8,16	10	4-16	17	1 31/2	5% 3	03/4	279.50	
		1.8		0.5	2.5	20 60	20-15k 1.5	60	35	25	0.5	eye	eye	no		2.004	m3/ c	216	349,50	
	500-C	37.5			0.7	24-35k 1	25-25k 1.5	80	3.3		0.23	4,8,16	10	yes 4-16	17	1 31/2	5/4 3	967/2	349.50	
		1.8		0.5	2.5	20 60	20-15k 1.5	60		25	0.5	meter	lamp 10	yes	17	1 31/2	53/4	3.7	399,50	
	800-C	37.5	33	0.7	0.7	24-35k	25-25k 1.5	80	200		0.23	4,8,16	iamp	4-16 yes		12/1				Same as 500-C
		1.8		0.5	2.5	20 60	20-15k 1.5	80		1.8		4,8,16		yes	1.6	11%	5½	29	459.50	Nuvistor Golden
	600-T	60	45	0.5 not avail.	0.5 not avail.	12-35k	20-25k 1		150					4-16	3/4	1				synchrode front end; solid-state
		1.8		0.4	2.0	20 55	20-15k 1.5	60	40	30	0.5	meter	lamp	yes						
GROMMES	C-500	35	30	0.5	1.0	30 -15k 0.5	20-20k 0.5	65	3.0	2.5	0.25	4,8,16	10	yes 8- 600		141/2	61/2	37	329.95	
		3		0.5	5	15 40	20-20k	58	5 30	20	0.5	eye	neon	no	•					
	C-502	15	1:	2 0.5		30-15k	0.5 20-20k	6:	5 3.0	3,	5 0.2	4,8,1	6 4.	5 no	1	5 1 31/2	61/2	24	239.95	
		4		0.3		15 35	20-20k 0.5	50	30	2	0 0.	5 eye	nec	n n	0					
HARMAN-	Stratophoni	c 37.5	5 3	3 0.2	0.5	5-60k	2-100	9	5 2.5		.0 .2	50 4,8,	16 4	0 ye	5 16	/4 1 13/	5	26	429.00	
KARDON	SR-900	1.8		0.15	0.3	5 65	2-53k	5	5 40	+	0 0.	5 mete	r ne	on ye	es .					s/s
	Stratephoni	С	-			0.40	1 5.604	0	0 2.5	2	.0 .2	50 4,8,1	1.6	30 ye	s 16	1 13	4 5	26	349.00	
	SR-600			3 1.0	0.5		1	+	12	5	8 0			on y			-			s/s
		1.9	5	0.7	2.0	5 60	1	T,						Ĺ					<u></u>	

PRODUCT PREVIEW SECTION - RECEIVERS-3










HEATH AR	-13			district the second		WOOD KW	-44					ŀ	NIGHT				_			ERIC 225 AF
MANUFACTURE	R John State of the State of th	000	1 1 1 1 1 1 1 1 1 1 1 1 1 1 1 1 1 1 1	John Series Cong	1000 1 1 1 1 1 1 1 1 1 1 1 1 1 1 1 1 1	10-23k	11 1 1 1 1 1 1 1 1 1 1 1 1 1 1 1 1 1 1	(1) (1) (1) (1) (1) (1) (1) (1) (1) (1)	1 the state of the	See Son William	1 1 600 0 1 1 1 1 1 1 1 1 1 1 1 1 1 1 1	4,8,10	Tomber Course	The Market Marke	Som the Comp.	2 111/2	1 1 1 1 1 1 1 1 1 1 1 1 1 1 1 1 1 1 1	() () () () () () () () () ()	Dimension	
HARMAN-KARDON Cont'd	Stratophonic SR-400	1	16	1.0	1.0		8-25k + 1	90	2.9	5/	.250	4,8,10	2	5 110	144	2 111/2	4 1/2	16	289.00	NOTES
COIL O		2.9		1.0	2.5	-	2-53k	50	30	25	1.0	meter		n yes			1			
	Stratophonic SR-30	18	16	1.0	1.0	10-23k + 1	8-25k + 1	90	2.9		,250	4,8,16	2 !	5 no	141/	93/	4 4 1/2	14	259.00	s/s - no AM
	F	2.9		1.0	2.5	10 60	2-53k	50	30	25	1.0	meter	neo	yes						
HEATH	AR-13A	33	20	0.3	1.0	15-30k		53	6.0		0.25	4,8,16	20	no	17	143/4	5 1/2	24	195,00	
		2		1.0	3		20-15k 3	35	30	25		meter	lam	yes						s/s - AM als
KENWOOD	KW-44	14	11	1.5	1.5	30- 20k	20-20k + 1	82	1.5	1.5	0.1	8,16	3	ye s	16	14	5 13/16	29		
		2.5	0.5	1.5	2.5	30 30	30-20k + 2	40	31	20	1.5	meter	tone							
	KW-55A	20	17	1 0.2	1 0.5	30- 20k	20-20k 1	82	1.5	1.5	0.1	4,8,16	5	yes 8	17	14	5 13/16	30		3
		1.8	0.5	1.0	2.5	30 36	30-20k	40	35	22	1	meter	lamp	yes					1.	Nuvistor front end
	TK-80	40	32	0.2	0.3	30-20 k	20-60k	86	1.5	1.5	0.1	4,16	20	yes	17	14	5 13/16	28		š/s·
		1.8	0.5	1.0	2	10 61	30-20k 2	45	35	26	1.5	meter	lamp	yes						3/3
KNIGIHT	KN-376	35	20	1 . 25	1.6 .7	30 -20k	20- 30 k	65	4.0	4.5	0.25	4,8,16	30	yes 4-25	16	13	5	21	279.95	
		3	1	,5	3	25 45	20-20k	48	30	25	.5	meter	neon	yes						
	KNI-333	16	12	.3	2.4	20 -50 k 2	20- 50 k	56	3.5 50		0.4	8, 16	27	yes 4-16	15 %	13 %	5 3⁄8	26	149.95	Tape Monitor
		5	35	1	4	30 45	20-20k	45	30	.24	1.0	eye	neon	no		Ŀ.				
KŃIGHT-KIT	KG-964	32	18	1	1.5	20-20k	20-50k 1	65	3.0	2.5	0.5	4,8,16	10 17	yes fow	16	15	5	26	189. 9 5	
		2.5	N/A	1	8	AFC NA	20-20k 1	30	35	25	1	meter	пеоп	yes						s/s - AM also
	KU-45A	19	16	1	1,5		30-16k 1	75	2.0		0.2	4,8,16		no	16 1/2	13	3/4	25	129.95	
		2.5	N/A	1	N/S	AFC 'N/A	30-16k 1	4	30	20	1.0	eye	neon	no						
LAFAYETTE RADIO	LR-800	35	28	. 135		25-28k	20-20 l	65	1.3	1.3	80	8,16	53	yes 8	18	14	5 %16	40	199.50	
		1,5	1.3				50-15k		38	20	. 5	eye	tone	no						Nuvistor front end
	LR-400	15	12	1.4		30-36k 2	30 20k 1.5	63	1.7 47k		100	8, 16	51	,es 8-16	17 5/8	1 23/8	5/8	36	169.50	Nuvistor front and
_	I P. 200	3		1.05		10.60	20.20k 2		25	14	1.2	eye	tone	no						Total Total
	LR-300	3		1.45		40-40k 2	30-20k	61	3.5	2.4	230	8, 16		8	16	1 11/4	5 %16	29	129.95	
							20-20k 2		25	14	1.25	eye	lone	no						

PRODUCT PREVIEW SECTION - RECEIVERS-4



LR-800





1000	724-7			R-800			SCOTT	348		111		# . P.							SHERWOO	DD S-800IV
. MANUFACTUR	ER NO STATE OF THE	/	1 1 2 de 1 1 1 1 1 1 1 1 1 1 1 1 1 1 1 1 1 1	THE SOUND TOWER IN	1000 Sept 11 1 1000 Sept 11 100	18-33k	AL CONTROL ON THE PROPERTY OF	1 1 1 1 1 1 1 1 1 1 1 1 1 1 1 1 1 1 1	September 5 10 1 1 1 1 1 1 1 1 1 1 1 1 1 1 1 1 1	1 0 0 0 0 0 0 0 0 0 0 0 0 0 0 0 0 0 0 0	1 1 1 1 1 1 1 1 1 1 1 1 1 1 1 1 1 1 1		The state of the s	The line of the state of the st	Mestal Samo	18/	L'in July	7	imensions	NOTES
McINTOSH	MAC-1500	42	30	0.5	0,5	18-33k	20-20k	76	2.8 56		400	4,3,16				13	5		499.00	, , , , , , , , , , , , , , , , , , , ,
MICHNEUSH	WAG-1300	2.5		0.1		25 61	0.5 20-20k		45 9 0 30	17	0.8	meter	lamp	l yes			1/2			20 transistors, 15 tubes
						15.00	0.5	70	2.7	2.7	.3	4,8,16	4	yes	15	12	8	42		
NLS	1	50	40	. 3	1.2	15-20k	3	55	40	25	1	meter		8 yes						Plug in epoxy boards . Individual for preamp, audio, i
		2.5	1.0	1.0	4	25 55	20-20k	22	20	25		illetel	licon	,,,						MPX and power supp
PILOT RADIO	R-300	20		1.0 0.25	2.0 0.5	15-70k 2	15-50) 1		3.0 80.0	1.7	0.2	4,8,16	10	yes 8	17 1/16	12	5 %		Approx, 300,00	
		3.0		0.5	5	30 30	20-20k	40	30	25	0.5	meter	lamp	yes						
	RA-300	20		1.0 0. 2 5	2.0	15-70k 2	15-50k 1	70	3.0 80.0	1.7	0.2	4,8,16	10	yes 8	17	12	5 %		Approx. 330.00	Has AM
		3.0		0.5	5	30 30	20-20k	40	30	25	0.5	meter	lamp	yes						
	R-700	35	25	0.5	1.0	7-45k 2	15-55k 1	70	2.5 90.0	1.7	0.2	4,8,16	10	yes 8	17 ½6	12	5 %		Approx. 400,00	Center channel
		2.8		0.5	3.5	30 40	20-20k	45	30	25	0.5	meter	lamp	yes						speaker output
	R-1100	55	40	0.35	1.0	5-55k 2	10 -60 k	70	2.5 90.0	1.7	0.2	4,8,16	10	8	17	14 %	5 %		Approx. 450.00	Center channel
		1.8		0.5	1.9	30 45	20-20k 1	50	50	25	0.5	meter	lamp	yes						speaker output
PIONEER	ER-810	35	30			30-15 k			3.0	2.0	0.15	3,16		yes 8-16	17	16	5	35		
		2.0				100	20-20k					meter	lamp	yes						
	ER-420	20	15			35-30k 1			2.7	1.8	0.2	8,16		yes 8-16	1	17	6	35		
		2.0				100	20-20k					meter	neon	no						
H.H. SCOTT	344-B	30	22.5	0.8	2	25-20 k	15-30k	80	3,5,9	3	0.5	4,8,16	20	yes	1.5	13	5 1/2	25	429.95	
		2.2	1.3	8.08	4	20 45	15-30k	55	35	30	Les 1	meter	lam	yes						s/s.
	348	50	-	5 0.8	2 0.5	20-20k	15-30k	80	3,5,9	2	0.5	4,8,16	20	yes	18	11 1/4	61/4	25	499,95	s/is
		1.9	0.1	8 0 .8	2	20 45	15-30k	55	35	30	Les		lam	p yes						3703
	340-B	35	30	0.8	2 0.3	20- 2 0 k	20 -20 k	80	3,9	3	0.4	4,8,16	1	yes	17	7 16			399,95	
		2.2	0.8	8.0.8	6	20 35	15-30k	55	35	30	Les 1	s meter	lam	p yes						
SHERWOOD ELECTRONIC	S-8000 IV	40	36	6 0.5 0.25	1.0	20-20 k	10-25k + . 5	70	1,5	1.5	,2	5 4,8,16	5 1	5 yes 4-1		6 1	4 4		329.50	Powered center
		1.8	1.	8	2.4	+10 65	10-25k + . 5	75	40	3.	5 .5	meter	neo	n no						channel
	S-7700 I	11 40	3	6 0.5		20-20 k	10-25k + ,5	70	1,5		5 .2	5 4,8,1	6 1	5 ye 4-1	6	16 1	4 1	42	374.50	Powered center
		1.8	3 1.	.8	2.4	+10 65	10-25k + .5	75	40	3	5 .!	5 meter	nec	no	0					channel



Carry-Corder '150' shown 80% of actual size

Norelco® Cordless Tape Recorders



Norelco Carry-Corder® '150'

Tiny tape cartridge loads in seconds, records for an hour

Revolutionary tape recorder, features reusable snap-in cartridges, one button control to start, stop, wind-/rewind tape. Separate volume controls for record and playback. Weighs only 3 lbs. with 5 flashlight batteries. 1% ips constant speed capstan drive. Has dynamic microphone with detachable remote switch. Superior sound quality with frequency response of 100 to 7000 cps. Con-

nections for recording and playback directly with radio, phono, TV or another tape recorder. $7^3/4'' \times 4^4/2'' \times 2^4/4''$. Prepacked in Deluxe Case with 4 cartridges (each in a dust proof container with index card), microphone, fitted carrying case, mike pouch, patchcord and tape mailer. CIRCLE 51 ON READER-SERVICE CARD



Norelco Continental '101'

100% transistorized for on the spot record/playback...up to 2 hours on a single reel. 2 track 1% ips constant speed machine weighs 8 lbs. with 6 flashlight batteries. Features dynamic microphone, tone control, record/level/battery condition indicator. Includes direct recording patch-cord. Frequency response 80 to 8000 cps. 11" x 33/4" x 8".

CIRCLE 52 ON READER-SERVICE CARD

Norelco Continental Tape Recorders

Norelco Continental '401'

The recording studio in a suitcase

Fully self contained 4 track stereo record/playback.

4 speeds, 7½, 3¾, 1½, ½, ips – up to 32 hours on a 7 inch reel.

Has dual preamps, power amplifiers, stereo matched speakers.

(2nd speaker in lid). Ganged stereo controls eliminate need

for dual knobs and microphones. Special facilities

include monitoring, mixing, sound on sound, portable P.A.

Frequency response 50 to 18,000 cps; wow and flutter less than

0.14% at 7½ ips. Signal to noise ratio better than —48 db.

Weighs 39 lbs. 18¼" x 15" x 10".

CIRCLE 53 ON READER-SERVICE CARD




Norelco Continental '201'

New marvel of tape recording versatility

Multi-purpose 4 track tape recorder has every built-in feature for quality recording and playback; 2 speeds, 7½ or 3¾ ips provide up to 8 hours playing time on a single 7 inch reel. Fully self contained. Has dual preamps for stereo playback with external hi-fi system. Special facilities include parallel operation, mixing, pause control, tone control, portable P.A. Frequency response 60 to 16,000 cps.

Weighs 18 lbs. 15¾ x 13¾ x 6¾ 6 14 CIRCLE 54 ON READER-SERVICE CARD




Norelco Continental '95'

Quality engineered, budget priced tape recorder

Compact 334 ips speed machine provides up to 3 hours playing time. New automatic record control electronically sets correct recording volume. Make a perfect tape everytime. Has simple pushbuttons to record, playback, wind, rewind, tape pause and stop; adjustable controls for on/off, volume and tone. Frequency response 80 to 12,000 cps.

Weighs 12 lbs. 141/4" x 10" x 5".
CIRCLE 55 ON READER-SERVICE CARD



All specifications subject to change without notification.

Norelco Tape Recorder Accessories

FOR MODEL	DESCRIPTION	FOR MODEL	DESCRIPTION
'101'	DL 86 Leather Carrying Case	'95', '101', '1 5 0'	TP 86 Telephone Pickup Coil
'101'	CC 86 Texon Carrying Case	'150'	TC 2 x 30 Tape Cartridge
101	BE 86 AC Adapter	'201'	EL 3775/21 Monitoring Headset
101	RS 86 Remote Mike Switch	'201', '401'	EL 3984/15 Foot Control
'150'	BE 50 AC Adapter	'201', '401'	TP 34/49 Telephone Pickup Coil
'101', '150'	FP 86 Foot Pedal	'401'	EL 3775/37 Stereo Headset
'101', '150'	HP 86 EL 3775/85 Listening Headset	'401'	2A1048 Mike Adapter
'101', '150'	CTM 86 Close Talking Mike		


CIRCLE 56 ON READER-SERVICE CARD

NORTH AMERICAN PHILIPS COMPANY, INC.

High Fidelity Products Department 100 East 42nd Street, New York, N. Y. 10017

PRODUCT PREVIEW SECTION - TURNTABLES and ARMS-1







BOGEN B62

CASTAGNA

MARANTZ SLT-12

		,		TUR	NTAE	BLES															ARN	1S		/ .
MANUFACTURE	R SOM	000 /3	2 1 4 Sec. 05 1 1 1 1 1 1 1 1 1 1 1 1 1 1 1 1 1 1	10	(\\ \\ \\ \\ \\ \\ \\ \\ \\ \\ \\ \\ \\	/ 3./à	(aller 0): D. (dis	Jatter Weigh		Proviounting W. Sonting		\\\\\\\\\\\\\\\\\\\\\\\\\\\\\\\\\\\\\\	Dimer	7	7	11 116 11 16 16 16 16 16 16 16 16 16 16	1 1 2 5 8 A	10, 6eaning 1119.	Max faing	Car. My Coros	Am ('Amge) %	1	NOTES
ACOUSTIC RESEARCH	XA	33-45		1	1	T	11	3.:	T			123	ĺ		12			w Nyloi			- 1 -	0-0.		
	TA	33	0.10	0.05	18-p	Belt	11	3.3	3 alui	n inte- gral	163/	123	51/4	13	12	9	Scre	w Nylo		,5 3-2		0- 0 5 8	75.00	Integrated ta
AUDIO DYNAMICS	ADC 40														105	/8 9	Plug in She	Ball	e Single Ball	4-	6	-	44.50	
	ADC 84/E														10%	8 9	Plug in Shel	Ball		4-	6 cp		89.50	Includes point Four/E cartr.
BOGEN	₿62	78,45, 33 16 cont.	0.12	.03	4-p	Rim	12		zinc alloy	inte- gral	15	13	31/4	17 %	12	9	Shel	Ball	Ball .	5 8-1	4	3 1		Speed contingly adjustable 29-86 RPM auto, cueing integrated tale
	B51-S	78,45, 33 16 infinite	.20	.10	4 _p	Rim	12	31/4	steel	inte- with turn- table	15	12	3 1/2	11	12	9	Plug in Shell	Ball	Ball	1 8-14	1 1	0 1 5		integrated ta
CASTAGNA.										Lagre							Plate	Jewel	Mag. a	adj.	+	0 5	125.00]
ERA	"ERA"	33-34	0.05		24-p s yn .	Belt	12	5		pre- nount	16	15	6	15	12	9	Plug Shell	Uni- pivot	SI. 2	2-30	10	0.5	90.00	Overhand adj
EMPIRE SCIENTIFIC	980 Tone Ann														123/8	9	Plate		2 0.5 Ball	2-25	6	0.8	49.95	Adjustable overhang
	208 Turntable	33 ,45 78 0.3	:03		Hyst. Syndh.	Belt	12	6 2		Base Plate cut out							Plate							
	398 Turntable System	33 ,45 .78 0.3	.03		Hyst. Synch.	8eIt	12	6 8		980 mtd.	17.	15	8 3/4	2 61/2	12%	9	Plate		2 0.5 Ball -	2-25	6	0.8	1.85.00	Integrated Table
	. 498 Tumtable System	33·,45 78 0.3	.03		H <i>j</i> st. iynch,	Belt	12	6 a	ılum		16	13	7/2	25	12	9		2 Balf	2 0.5 Sall	2-25	6	0.8	170.00	Integrated Table
	488	33 ,45 78 0.3	.03	.02	lyst. Syndi.	Belt ∣	12	6 a	a lum		17	13		22	12	9	Plate	2 Ball	2 0.05 Ball	2-25	6	8.0	1 55.00	Integrated Table less bas
UPHONICS	TK-15-ĹS														12		Plug in cart.	Knife Edge	Ba∥1.75	5-3.0	12	0.5	87.50	Has cartridge and power supply
	TK-15-P														12	3/4	Plug in cart.	Knile Edge	Ball 1.75	5-3.0		.75 3.0	71.50	Has cartridge
	TA-15														11	7/4	Plug II in E	Onife odge	Ball 1.75	5-3.0		.75 3.0	32.50	Arm only
RAD O	LAB														1 11/4	8	Plate F	Point	SI. +	1-30	11	5,8	45,00	Wood


PRODUCT PREVIEW SECTION - TURNTABLES and ARMS-2





			Т	URN	TABL	ES										_					AR	MS			
MAŅUFACTURER	, John John	0, /3,	Wow at 3	Flum 33	WOLOW 2 2 2 3		Delan Melan	Plan dia	Plan eight	A MI (10) (10) (10) (10) (10) (10) (10) (10)	Wich, Con ng	O	_	imens i	/		i sils so sils so	Ven (34, 11).	Hor, Learing	Max Jeaning	Cam (racking ex.	ATT. 191. 191. 18	50 ms 30 ms.	1. 1. 1. 1. 1. 1. 1. 1. 1. 1. 1. 1. 1. 1	NOTES
MARANTZ		33-45			Hys/			10		- 1	18	14	- 1	27					Gear					295.00	Straight-line tracking - has cart.
ORTOFON A/S	RMG 212														1,2	9	Plug in Shell	Ball .	Ball	1.2	5-17	8	0.7	55.00	
	SMG 212														12	9	Plug in Shell	Ball	Ball	1.2	5-17	8	0.12	30.00	
	SKG 212														12	9	Plug in Sheli	Ball	Balt	1.2	5-17	8	2 .12	20.00	
	RMG 309		1												16	12	Plug in Shell	Ball	Ball	8,0	5-17	7	0.7	60,00	
PERPETUUM- ESNER,	PE34	4 + 3	0.2	0.15	4р	belt plus idler	10 %16	4	zinc		13	3 ²⁵ ⁄ ₃₂	2 ²⁹ /32	11	11	3	Slide	Knife Edge	Ball	1.5	1-19	10	1.6	72,00	Integrated Table
PIONEER	PL-7U	33-45 78 3	0.15	0,1	4p I HS	dler	12	3.5	alum	Die cast panel	17	13.6	7.5	18.5	12	9.5	Fric Siell		Ball	2	5-20	9	0.4		Integrated Table
REK-O-KUT	R-34	33-45	.08	.08	Hys syn.	Belt	12	4	alum		15	15	5 1/2	20	12	9	Shell	Ball	Ball	1	3-30		0.2	89.95	Integrated Table
	В-12Н	33-45 78	.085	:08:	Hys, syn,	/ Uler	12	5	alum	Hole in Deck	18	16	10	19										1 65.00	
	B-12GH	33-45 78	.09	.09	Hys/ syn.	Idler	12	5	alum	Hole in Deck	18	16	8	17										109.95 .	
	В-16Н	33-45 78	.085	.085	Hys, s yn,		16	9	alum	Hole in Deck	20	.19	8	34										275.00	
SHURE/SME	3009															9	std	knife edge	ball	adj			5	100.50	British-made anti-skating
	3012															12	."	n	"	11			5	110.50	If
STANTON	800B		-	+-							12%	12	61/2			T		р	oint				0-3		
31/11/01	2008	1		+	+-	 							\vdash												ann only
THORENS	TD124/ 22	4 ±3	0.15	.05	4р	belt &	12	8	alum & zn	board		12%											-	125.00	
	TD150	33-45	0.15	.05	s yn	belt	12	71/	zinc			128	4 5	15	12	4 9 1/1	plug shl			2.5 @12		10	0.5- 4.5		adj. vert. trkg. angle
	TD121	33 +3	0.15	0.1	4р	belt 8	12	71/	4 "	"	157	2123	441/2	161/2	2	T								85.00	
	ŤP-12	-													12	2 8	shl	ball	ball	30 @10	5- 19	10	0.5	49,50	adj. vert. trkg. angle

WE AREN'T AFRAID TO PUT A FIVE YEAR WARRANTY ON THE REK-O-KUT R-34 TURNTABLE



SO WE DID!

You don't find many 5 year warranties in the audio business. It's a shame, isn't it? Well, we're not afraid of it. The Rek-O-Kut R-34 is made to last . . . and our five year warranty proves it.

The quality to support it is built into the R-34. Hysteresis synchronous by Papst is normally found only in more expensive units. Exclusive Rekothane belt is ground to precision tolerances to reduce noise and rumble minus 6 d b lower than any other belt. One-piece cast aluminum table is dynamically balanced with weighted rim for perfect rotation at constant speed. And more, too. \$89.95 with tonearm and base.



also manufacturers of famous Koss Stereophones

KOSS

REK-O-KUT

2227 NORTH 31ST STREET MILWAUKEE, WISCONSIN 53208

Circle 128 on Reader Service Card

PRODUCT PREVIEW SECTION - PHONO CARTRIDGES-1





DYNACO SD-II



EMPIRE 888 P

ADC POINT FOUR

ABBREVIATIONS: MM = moving magnet; MI = moving iron; MC = moving coil; cer = ceramic Stylus: E = elliptical; R = round; D = diamond; S = sapphire. Replacement: F = factory; U = user; I = interchangeable.

						Sty	lus: E	= ellipti	cal; R		nd; D=	diamo	ond; S	= sappr	rire.	/ replac	7	7 /	7	iser; I= interchangeable.
	/				/	/	/ /.		, s /	sindo/	'. /	/ ~ /	/ /	/ _o /						/ /
			1/2/				8 (3)	130			3/5	,	\$/.5	ś /		\$/	/ à	" sion	/ /	
	MODE (NO	1		/	·% /	10-4 Separation	Output Separation	Peconi, 3.54 &	rack:	200	Sell 55 11 15 15 15 15 15 15 15 15 15 15 15	6ii / 1 iduo / 10 / 10 / 10 / 10 / 10 / 10 / 10 / 1	6 Comp. + 10.6	1 2 1 1 1 1 1 1 1 1 1 1 1 1 1 1 1 1 1 1		The mont	shim C.	Weight, officersions	Silfs /	/.
MANUFACTURER		1		14 of C.	;`_{2}						**/** **		°/.3	2/3/		Te Market			/ qico /	NOTES
		/ %	14/1/	1/2/	/ ~´/	/ ~ /	/ 02/		/ ~	<u>/ ₩</u>			/ "/							
AUDIO DYNAMICS CORPORATION	ADC POINT FOUR/E	S	10-20k 2	1	30	20	4	47	34 -1½		30	30		.2/7.	U	400	std	6.5	60.00	Induced magnet
	ADC 660/E	s	10-20k 3	1	30	20	4	47	1-3		20	20	ED	.2/.7	U	400	std	6.5	39.50	Induced magnet
	ADC 770	s	10-20k 3	1			7	47	2-6		15	15	RD	.7	U -	400	std	6.5	29.50	Induced magnet
	ADC 809/E	s	10-20k 3	1	30	20	4	47	1-3		20	20	ED	.2/.7	U	400	std .	7.5		Induced magnet
DECCA (ENG.)	MK.IV	MI S	10-22k	2.0	30	18	3.8	47k	1.5	.8	5 26	10	ED	.3/.6	F	300	std	12	70.00	
	MK.III	MI S	10-16k 1 db	2	30	18	4.0	47k	2.0	1.0	15	4	ED	.3/.8	F	300	spe- cial	14	70,60	Fits IMF or SME arms only
	MK.II	MI S	15-16k 1 db	2	20	15	5.0	47k	3.5	1.2	10	2	RD	0.56	F	300	spe- cial	14	60.00	Fits IMF or SME arms only
	78 RPM	MI M	20-12k 1 db	3			6.0	47k	3.5	1.4	3	2 .	RD	.2/.8	F	300	spe-	14	40.00	Fits IMF or SME arms only
DYNACO	SD-II.	мі	30-15k 2		22	22		47k	1.4	3	5	5	RD	.7 .5 3.0	U		std	10	17.95	
	SD-III	МІ	20-20k 2.5		20	20		47k	1.3	1,5	14	14	RD	.7	U		std	10	19.95	
ELAC	222	MM S	20-20k 2 db	2	24		10	33-51 k	2.0		7	5	RD	0.70	U		std	9	39.50	
EMPIRE.	888P	М	10-28k	1.0	30	20	8.0	47k	1½	.5	15	15	RD	.6	U	350	std	7	21.95	
CIMIT IIVE	888PE	M	8-30k	0.8	30	20	8.0	47k	1	.5	20	20	ED	.2/.9	U	350	std	7	32.95	
	880	M	12-24k	1.4	30	20	8.0	47k	2	. ,7	10	10	RD	.7	U	350	std	10	17.95	15 degree vertical tracking angle
	880P	M	10-28k	1.4	30	20	8.0	47k	1 1/2	.7	15	15	RD	.6	Ū	350	std	10	19.95	Gacking andic
	880PE	M	8-30k	1.2	30	20	8.0	47k	1	.7	20	20	ED	.2/.9	U	350	std	10	29.95	
EUPHONICS	CK-15-LS	S	20-20k 2	1.0	25	15	8.0 mag. .4 cer.	47k	.75	.6	25	25	ED	.2/.9	U		std	2.0	55,00	Lab. std. kit, in- cluding U-15-LS cart, and power source - silicon semiconductor
	CK-1:5-P	S	20-20k 2	1.0	25	15	Same	47k	1.3	.7	15	15	RD	.5	U		sţd	2.0	30.00	Silicon semiconductor- Professional series kit including U-15-P cart and power source
GRADO		MC S	.10-50k	0.5	30	25	3.2	47k	1,2	0.3	3 35	30	ED	.3/.9	F		std	61/2	49.50	Twin-tip stylus



Model 635A Dynamic Microphone \$82.00 List. (Nermal trade discounts apply,)

How can a microphone as good as the E-V Model 635 be made obsolete? By making it better! It wasn't easy. After all, professional sound engineers have depended on the 635 since 1947.

During this time, the 635 earned a reputation for toughness and dependability that was unrivalled by other omnidirectional dynamics. And internal changes through the years have kept the 635 well in the forefront of microphone design.

But now the time has come for an all new 635: the Electro-Voice Model 635A. It's slimmer, for easier hand-held use. Lighter, too. With a slip-in mount (or accessory snap-on Model 311 mount) for maximum versatility on desk or floor stands. The new, stronger steel case re-

duces hum pickup, and offers a matte, satin chromium finish perfect for films or TV.

The new 635A is totally new inside, too—and all for the best. A new four-stage filter keeps "pops" and wind noise out of the sound track, while guarding against dirt and moisture in the microphone, completely eliminating any need for external wind protection. Of course you still get high output (—55db) and smooth, crisp response. And you can still depend on the exclusive E-V Acoustalloy® diaphragm that is guaranteed against failure for life* (it's that tough)!

We expect to see plenty of the "old" 635's in daily use for years. But more and more, the new 635A will take over as the new standard. It's easy to find out

why: just ask your E-V Professional Microphone distributor for a free demonstration in your studio. Or write us today for complete data. We'll be proud to tell you how much better the new Model 635A really is!

*The E-V Professional Microphone Guarantee: All E-V professional microphones are guaranteed UNCONDITIONALLY against mallunction for two years from date of purchase. Within this period, Electro-Voice will repair or replace, at no charge, any microphone exhibiting any malfunction, regadless of cause, including accidental abuse. In addition, all E-V microphones are GUARANTEED FOR LIFE against defects in the original workmanship and materials.

ELECTRO-VOICE, INC. Dept. 851A 602 Cecil Street, Buchanan, Michigan 49107



PRODUCT PREVIEW SECTION - PHONO CARTRIDGES-2










SONOTONE 25TLE

MANUFACTURER	ou Joon	. /				10.4 Supartion		Recon. 354) Jack 1, Jack 1, Jack 1	19 (ore, 9)	\$1. Style 8. 14. 15. 14. 15. 14. 14. 14. 14. 14. 14. 14. 14. 14. 14	Very (* 1.7. 1.9.	9.0.7 x ideas in 10.5 10.5 10.5 10.5 10.5 10.5 10.5 10.5	8,0,0 and 8,0,0	Pen los	Sim Manager XeM	Morning C. De	Weight, Chinesions	in or	NOTES
PICKERING	380C	MM S	20-20k	2	35	25	18.0	47k	4.7				RD	.7	UI	250	std	14	11.76	
	V15AMEI	M M S	20-20k	2	35	25	5.5	47k	34-11/2				ED	25/. 85	UI	275	std	5	29.95	
	V15AM-1	M M S	20-20k	2	35	25	5.5	47k	³ ⁄4-3				RD	.7	UI	275	std	5	21.95	
	V15AT-2	MM S	20-20k	2	35	25	7.5	47k	2.5				RD	.7	UI	275	std	5	19.95	
	V15-AC2	MM S	20-20k	2	35	25	7.5	47k	3.7				RD	.7	UI	275	std	5	17.95	
SHURE	V-15	MM S	20-20k		25	20	5.05	47k	3/4- 11/2		25	25	ED	.2/.7	U		std	11	62.50	15 degree tracking
	. M~55E	MM S	20-20k		25	20	5.05	47k	3/4 - 11/2	1.1	25	25	ED	.2/.7	U		std	7	35,50	15 degree tracking
:	M-80E	MM S	20-20k		25	20	5.05	47k	11/4		25	25	ED	.2/.7	U		shell	23.5	38.00	Mounted in shell for use in Garrard Lab 80 on model M70. Spring suspension for bounce proof per formance
	M-44C	MM S	20-20k		25		6.6	47k	3-5		7	7	R	.7	U		std	7	17.95	15 degree tracking
	M7/N21D	MM S	20-20k		20		3.45	47k	2½ max.		9	9	R	.7	U		std	7.9	17.95	
SONOTONE	Velocitone Mark IV	S	20-20k 3	3	27	5	9	47k	2	3	15	15	RSD	.7/3	U	850	std	3.0	23.15	Turnover type
	9TAF-HC-SD	S	50-16k 3	3	27	5	200	1 m.eg 100 pf	2	3	15	15	RSD	.7/3	U	850	std	3.0	15.15	Tumover type
	16TAF-SD	S	80-12k 3	3	25	5	630	2 meg 100 pf	6	5 ·	2.5	2.5	RSD	.7/3	U	600	std	2.5	11.65	Turno ver type
	24T-SD	S	20-10k 3	, 3	25	5	260	0.5 mes 100 pf	6	6.	3.5	3.5	RSD	.7/3	U	5000	std	3.0	13.95	Tumover typę
	25TMB-SD	S	50-20k 3	3	25	10	200	2 meg 100 pf	2	3	15	15	RSD	.7/3	U	1200	std	3.0	14.70	Tumover type
STANTON	581-EL	MM S	20-20k 2		35		3.5	47k	0.5- 1.5				ED		U	250	std	5	49,50	1 and 2.7 mil stylus avail.
	581-AA	MM S	20-20k 2		35		3.5	47k	0.5- 1.5				RD	0.5	Ų	250	std	5	49.50	1 and 2.7 mil stylus avail.



You are looking at the world's only true longhair



cartridge.

In this unretouched photograph, the long, black hair of the brush built into the new Stanton 581 is shown in action on a rather dusty record. Note that all the loose lint, fuzz and dust are kept out of the groove and away from the stylus. That's why the Longhair is the ideal stereo cartridge for your Gesualdo madrigals and Frescobaldi toccatas. Its protective action is completely automatic, every time you play the record, without extra gadgets or accessories.

The stem of the brush is ingeniously hinged on an off-center pivot, so that, regardless of the stylus force, the bristles never exert a pressure greater than 1 gram and always stay the right number of grooves ahead of the stylus point. The bristles provide just the right amount

of resistance to skating, too.

But even without the brush, the Stanton 581 Longhair is today's most desirable stereo cartridge. Like its predecessors in the Stanton Calibration Standard series, it is built to the uniquely stringent tolerances of Stanton professional audio products. Its amazingly small size and light weight (only 5 grams!) make it possible to take full advantage of the new low-mass tone arms. And its frequency response is factory calibrated within 1 db from 20 to 10,000 cps and within 2 db from 10,000 to 20,000 cps. Available with 0.5-mil diamond (581AA) or elliptical diamond (581EL); price \$49.50.

For free literature, write to Stanton Magnetics, Inc., Plainview, L.I., N.Y.

Stanton

Circle 130 on Reader Service Card





EMPIRE 9000/15

EMPIRE 9000/1	5	3) }
LECTRO-VOICE SP12B		

		o. /	,	1 / 5	2/	\ \\ \\ \\ \\ \\ \\ \\ \\ \\ \\ \\ \\ \	le l'ai	100 0	(i) /	Jan Jan	Weight,	Mater	118	111	in filt was	. / 3/	\\\\\\\\\\\\\\\\\\\\\\\\\\\\\\\\\\\\\\	
MANUFACTURER	MODELM	\\ ZZ	100		8/2	Congrance	Suspen	To on the low	/ 4	M Smert Spo	2016 Weight, 165	Voice Maleria	0.	3	M. J.	1 (1) (1) (1) (1) (1) (1) (1) (1) (1) (1	13 / Sold Sold Sold Sold Sold Sold Sold Sold	NOTES
ALTEC	604E	full range coax	15	20-22k	25	cloth			Al. V	LF 4.4	copper rib	Lf 3 Hf 13	35		34		199.00	
	755C	thin full range	8%	40-15k	52	paper			indox V	3		2	15	21/4	3.75		32.25	
	415C	full range	15	25-14k	27	paper			AI.V	2.4	Al , rib	.3	25	7	171/2	54	67.50	
	416A	woofer	15	20-16k	25	fibre		cloth with mechanical resistance	Al V	2.4	copper rib	3	30	7	171/2	52	63.00	
	601C	full range	12	30-22k	39				AI.V	LF 1.8 HF .188	Al.rib	Lf3	20 30 peal		15	52	119.00	
BOZAK	B-199A	woofer	12	30-5k 4	35	paper	medium	cloth	AI.V	11/2	cu.wire	1½	40	5 %	9		54,50	Des for infinite baffle
	B-209B	mid range	6	200-5k 3	80	metal	medium	rubber	A1.V	1½	cu.wire	1	25	3 1/2	7		52.50	
	B-800	full range	8	60-15k 5	65	metal	medium	cloth	Al.V	11/2	cu.wire	1	25	3 3/4	7		47.50	All purpose weatherproof
	B-200Y	tweeter	dua1	2-16k		metal :		metal	AI.V	1	cu.wire		10	2 1/2	21/2		33.50	
	B-207A	coax		30-16k 5	35	paper & metal	medium	cloth & metal	AI.V	21/2	cu.wire	1½8 ¾	40	7	15			For infinite baffle
ELECTRO-	SP-12	full range coax	12	30-15k	45	paper	medium	cloth	AI.V	3	AI.	21/2	80 peal		19	53	65.00	
	15TRX	full-range 3-way	15	25-20k	25	phen	medium low	cloth	Indox cer Al. V	4 % 6.8 oz	AI.	2½ 1	80 peal		27	55	130,00	
	SP8B	full range coax	8	35-15k	60	paper	medium	cloth	Indox cer	13/8	Al.	2	40 peak	43/4	7	47	31.00	
	T350	Comp. tweeter	7½ x2%	3500/ 23k		phen	low	phen	AI. V	1	AI,	1	100 peak	4 15/16	7	60	66.00	
	30W	woofer	30	15/300	15	plas foam	medium	cloth	Indox cer	91/4	Cu. ribbon	2	200 peak	13 13/32	34	54	250.00	100 cps rec, crossover
EMPIRE SCIENTIFIC	8000/ 12W	woofer	12	25/450	25	paper	high	cloth	Indox cer	6	Cu. wire	4	60	4	21	50	₩.95	des. for inf. ba or reflex as low as 1.5 cu ft
	9000/ 15W	woofer	15	20/450	20	paper	medium	cloth	Indox cer	6	Cu. wire	4	60	4	23	50	84.95	As above for 3 to 8 cu ft .
	9000/ MXH	mid + tweeter	10%h x <i>6</i> /4w			phen domes	medium	phen	AI. V	4	Cu. wire		60	7	12	50	89.95	Dir.rad. mid + dome tweeter + x-over network
GELOSO .	TW109	tweeter	4	2k-18k									Г				9.95	
	SP201	wide range	8	50-10k													20.95	
	SP303	full range coax	12	40-18k													49.95	
HARTLEY	218MS	Woofer	18	16-3k 3	17	poly~	med.	mag & cloth	A1 VII	14	Cu. wire	11/2	40	8	16		195.00	alum v.c. form
	220MS	full range coax	10	16-20k 3	21	poly- mer	med.	mag & cloth	AI V	6.1	Al & cu wire	1	25	5	71/2		135.00	Des for infinite baffle
	312	full range coax	12	25-20k 5	38	paper	med.	c loth phen	AI V	6.1	Cuwire	1	20	6	8		99.95	Best in inf. baffle; Al v.c.
	310	full range coax	10	30-20k	28	paper	med.	cloth phen	AI V	6,1	Cuwire	1	20	5	71/2		85,00	Best in inf. baffle











A				V	7	JORDAN WATTS DHE 652	-			KNIG	HT 615	нс		1		L	ANSING LE17	5 DLH
JENSEN G-610	1 3			Diameter, in	\$\\\\\\\\\\\\\\\\\\\\\\\\\\\\\\\\\\\\\	Pesonance, Co.	See Marie 1. See See See See See See See See See Se	Completions of the Solid	10,150,00	Magnet ,	Magnet yee	Selling 1	oice coil	Owe Ola	Ospill Charles	1 1 1 1 1 1 1 1 1 1 1 1 1 1 1 1 1 1 1	FIGURE ELA	NOTE
HEATH	AS-183	coax	12	20-15			High		cer	1.7	5		2 30				49.95	
	AS-173	3-way coax	12	35-15k	40		high		cer	1.7	5	11/2	25	4	12		39.95	
	AS-163	3-way	12	40-15k	60				cer	0.8		11/2	20	4	10		29.95	
JENSEN	SG-300	full range 3-way	12	20-20k 5	20	paper plas.	high	imp, cloth	cer		Cu. Cu. Alum	11/2		8 %16	16		99.50	
	G-610B	full range 3-way	15	25-20k	35	paper plas, plas.	med.	paper	AI V	61/2	+	3 2 1	40	10	46		296,50	
	G-600	full range 3-way	15	30-20k 5	50	paper plas, plas.	med.	paper	AI V	31/2		2 11/2 1	35	1.0	33		157.50	
	SG-222	full range -	12	30-15k	50	paper plas.	med.	paper	cer	1.	Cu.	+	25	71/8	12		69.50	
	SG-220	full range coax	12	20-15k	40	paper plas,	high	imp. cloth	cer	1 1	Cu. ·	11/2	20	5 1/8	11		52.00	***
JORDAN- WATTS		modular unit	4	35-20k 3	40	Alum,	high	BeCu struts	Fer- oba	6	Alum rib'n	11/4	12	4	12		60.00	Stack for hi
KELLY		Tweeter	4 x 8	2k-22k	1000	Alum rib'n	med.	visc- aloid	Fer-	6	Alum	1/8 W	20	8	12		75.00	incl. x-pver
		Woofer	12	30-5k 2	25	phen paper	high	imp. cloth	Fer- oba	12	Alum	2	35	8	25	,	75.00	for lab'th, re or inf. baffle
KNIGHT	KN-822HC	2-way	12	25-13k	30	paper	high	paper	cer	13 oz.	Cu.	11/4	20/	6%	71/2	45	12.95	
	KN-839	3-way	8	45-18k	65	paper	med.	paper	cer	10 oz.	Cu, wire	2	20/	3%	63/4	45	19.95	
	KN-809A	2-way	8	50-13k	60	paper	med,	paper	cer	10 oz.	Cu, wire	1	15/	3%1e	33/4	40	8.95	
	KN-615HC	3-way	15	20-20k	25	paper	high	cloth	cer-	4	Cu. Alum	2 1/2	-	81/4	3	53	69.95	
	KN-8308HC	3-way	12	25-18k	30	paper	high	paper	cer	13 oz.		-	-	6%	11	47.2	22.50	
LANSING (JBL)	LE14A	Woofer	14		25	paper plas.	high	moldd plas.	AI V		Cu,	4	30	51/4	21	43	105,00	for small encl or inf, baffle
	LE175/ DLH	Tweeter hom/lens	53/8	500 แต		Alum,			AI V		Alum rib'n	13/4	25	11	12	58	96.00	lens gives 90 unif. dispers'r
	LE10-7	Passive radiator	10	below 150		paper	high	moldd plas.						21/2	3		9.00	drone radiator replaces port
XFORD	HCT-12	full range coax	12	25-17k	30		high		cer	10 oz			15		i		18.32	-
	HCW-12	full range coax	12 .	25-13k	30		high		cer	10 oz			13				15.64	
	C121408	full range coax	12	45-15k			low		AI V	6.8 oz			20	H			15.00	
	нст8	full range coax	8	30-17k			high		cer	10 oz			12	\forall			12.45	
	HCW-8	full range coax	8	30-17k			high		cer	10 oz			11	\forall			7.50	





MANUFACTURER	MODEL	ō. \	/	11 E] } }	Con Cos Cos	S. See J. S.	105 Jan 105 Ja	uo /	24, jourge #	Voice Weight, 16.	inderis.	; in 1100 %	, i.	[zi]		Pico Kita	/ .
	100	1 2 3	0				1 1 1 5	a Sa	/_3			70,	* <u>/</u>					NOTES
R & A	DUAL 1262	full range coax	12	35-18k	45	paper paper	high rigid	chem. treated	Alco- max 3		Cu. wire	13/4	30	6	43/4		39.93	Incl x-over
	9120DEL	full range coax	12	40-16k	60	paper paper	medium	chem. treated	Alco- max 3		Cu. wire	1.	25	51/2	3½		13.95	any type encl.
	980DEL	full range coax	8	60-14k	65	paper paper	medium	chem. treated	Alco- max 3		Cu. wire	1	15	4	21/4		9.95	any type encl.
	880DEL	full range coax	8	60-14k	70	paper paper	medium	chem. treated	Alco- max 3		Cu. wire	1	10	3¾	1½		7.95	any type encl.
	750 Mark IV	mid range + tweeter	5	3k-18k		paper paper	stiff		Alco- max 3		Cu. wire	3/4	10	21/2	<i>7</i> /8		9.95	
STENTORIAN	DUPLEX 15	full range coax	15	20-20k 3	35	fabric paper/ alum	med. high	cloth	Al .	16 total	Al. wire	2	25	91/4	31½	high	159.50	
	HF1214	full range	12	25-14k	35	fab+ paper	high	phen	AI V	5	Cu. wire	11/2	15	-6	13	high	52.50	
	HF1012U	full range	10	30-14k	35	fab+ paper	high	cloth	AI V	2	Cu. wire	1	10	41/2	6½	high	18,95	v.c. 4, 8, and 16 ohins
	HF812U	full range	8	50-12k 3	65	fab+ paper	high	cloth	AI V	2	Cu, · wire	1	10	3%	4½	high 	14.95	.v.c. 4, 8, and 16 ohms
	т359	lweeter	31/2	3k-17k		paper	low	paper/ phen.	Al V	8 oz.	Cu. wire	5/a	15		1	high	14.95	
TANNOY	Monitor Dual Concentric	full range coax	15	23-20k 3	32	paper dural	med, low	paper dural	Tic ·	13	Cu. Alum.	2	50	9	21	high	179.00	for inf.baffle, reflex, or horn
	Monitor Dual Concentric	full range coax	12	25-20k 3	35	paper dural	med. low	paper dural	Tic. G	7	Cu. Alum.	2 2	30	7½	10	high	138,00	for inf.baffle, or bass reflex
	Monitor Dual Concentric	full range coax	10	27-20k 3	27	paper dural	med. low	paper dural	Tic G	6	Cu. Alum.	2	20	61/2	9	high	112.75	for inf.baffle, reflex, or horn
LTY UNIVERSITY	MUSTANG M-8	full range sgl. cone	8	70-10k	65	stiff paper	med.	imp. paper	cer	20 oz.	Cu. wire	2	30	21/2	5	54.6	19,00	die-cast frame 5-yr warranty
	MUSTANG. M-8D	full range dual cone	8	70-12k	55	stiff paper	med,	imp. paper	. cer	20 oz.	Cu. wire	2	30	2½	5	54.6	18.50	die-cast frame 5-yr warranty
	MUSTANG M-12	full range sgl, cone	12	35-10k	45	stiff paper	med.	imp. paper	cer	20 oz.	Cu. wire	2	30	3%	7	55.2	20,50	die-cast frame 5-yr warranty
	MUSTANG M-12T	full range 3-way	12	35-40k	40	stiff paper phen,	med	împ. paper	cer AIV	20 oz. 6 oz	Cu. wire Al.	.78	30			54.1.	32,00	die-cast frame 5-yr warranty
	MUSTANG M S	super tweeter	3 1/8	3k-40k		phen.		phen	ALV		Alum wire	.78	30	3½e	1/2	55.2	16,95	5-yr warranty
utan•	C8JC-2	full range 2-way	8	35-19k	65	paper paper	med. low	cone paper	BF	10	Cu. wire	1	30	3%ie	4¾	high	12,95	
	C8JC-3	full range 3-way	8	35-20k	50	paper · paper paper	high med. low	cloth	BF Al 8	10 1.47	Cu. wire	1 %6	30	3%	51/2	high	17.95	
	C12JC-1	full range	12	30-14k	50	paper	med.	cone paper	BF	10	Cu.· wire	1	35	5,	93/4	high	19.95	
	C12PC-2	full range 2-way	12	25-19k	50	paper paper	med. low	cone paper	BF	20	Cu. wire	1½	45	5	10%	high	24,00	
	C12PC-3		12	25-20k	25	paper paper paper	high med. low	cloth	BF Al 8	20 1.47	Cu. wire	1½ %6	45	5 1½1	113/4	high	29.95	

MANUFACTURER	Model II	0, VIV.	/3	.i. 5 4		Con Con Co	Levolens, Co. St. Sep. (2)	10, 100 A A A A A A A A A A A A A A A A A A	ug /	Major Company	/	'SO / NO. / 1	/oje (oj.)	Omo O) (100 / 100		Price FIA	NOTES
VITAVOX	K15/40	Woofer	15	30-5k	30	mold d paper	high	chem trtd.	Tic G	41/4	Cu. wire	21/4		81/4			135,00	avarlable in full range at \$10 less
	DU121	full range coax	12	30-16k	30	paper plas.	high low	chem trtd.	Fer- oha 2	3	Cu.	13/4	30	6	16		95,00	compat. to lg. or small encis.
	AK124	full range coax	12	30-13k	35	paper	med.	chem trtd.	Fer- oba 2	3	Cu.	13/4	30	6	15		85,00	compat. to lg. or small encis.
	\$2	driver		200-16k		alum alloy			aniso- tropic			1%	10	51/4	13½		160.00	requires horn & 500-cps x-over
WOLVERINE	1.58	full range coax	8	45-14k	75	paper	med.	cone paper	AI · V	6.8 oz.	Al. wire	2	40 pk	31/2	4½	43	20.00	
	LS12	full range coax	12	40-14k	65	paper	med.	cone paper	cer	13 oz.	Al. wire	2	40 pk	31/2	5½	45	21.00	
	LS15	full range coax	15	35-14k	50	paper	med.	cone paper	cer	13 oz.	AI. wire	2	40 pk	6	9	47	28,00	
	MC8	full range coax	8	50-13k	75	paper	med.	cone paper	cer	6 oz.	Al. wire	1	24 pk	3¾6	4	42	14.00	
	LT12	full range 3-way	12	40-18k	60	paper phen.	med. low	paper phen.	cer A V	13 1.47 oz.	AI, wire	2	40 pk	51/4	8	47	36.00	

PRODUCT PREVIEW SECTION - RECORD CHANGERS









GARRA

BENJAMIN MIRACORD PW-40

THORENS TD-224

		7		//		<u> </u>	1/2		14	or or		// /ži .	\mathcal{T}	/ 4	~ / % /	sa's	340	رن /		Motor board Irnc		/		
MANUFACTURER	W DOGE W	s' /		1 die 1 die 1	Wow of the solid		Ami 6/2 33		And Section	John Wale	Carried of the Carrie	1 1 1 1 1 1 1 1 1 1 1 1 1 1 1 1 1 1 1	36 0 0 0 0 0 0 0 0 0 0 0 0 0 0 0 0 0 0 0	4m / 119.	May Esman	\$ \$ \$ \$ \$ \$ \$ \$ \$ \$ \$ \$ \$ \$ \$ \$ \$ \$ \$	195 John		121			Wei- Ineigh	10 10 10 10 10 10 10 10 10 10 10 10 10 1	NOTES
DUAL	1009	4	10%	$\overline{}$.03	8	1.5	A	С	2-16		Lock in Shell	8	10	_	6 1/2	3	123/4				99,50	Automatic and manual start
	1010	4	10%	31/8	.04	.03	8	1.8 4.5	Α	S	7-14	2-7	Shell	12	10	13	6 1/2	3	123/4	111/2	9½	10½	69.50	Automatic and manual start
GARRARD	Lab 80	.2	12	6	.10	.02	9.0		А	С	4-18	1/4-5	Plug in Shell	10	8	10	5,1/2	3,4	17	1434	9	161/2	99,50.	
	Type A70	4	10½	6	.12	,05	8.5		А	С	4-18	1/4-5	Plug in Shell	15	8	10	6	2%	16%	14%	8%	16	,84.50	
	AT60	4	10%	4	.14	.05	7,5		A	С	4-22	½ -5	Plug in Shell	15	7	10	4	2%	15%	13%	73/4	10	59.50	
	Model 50	4 -	10½	21/4	.14	.05	7.5		A	s	4-18	½ -8	Plug in Shell	20	7	10	4	2%	14%	12½	7½	9	44.50	
.MIRACORD	*PW-40	4	12	6	0.1	0.1	8		Α	С		0-6	Plug in Shell		io	10	5 %	2,%	141/2	121/2	7¾	16	89.50	
	PW-10H	4	12	6	0,1	0.1	81/4		s	G		0-10	Plug in Shell		10	10	5	3	14%	12½	7¾	11	99.50	Hysteresis Synch., motor
THORENS	TD 224	4 3	12	7¼	0.15	0 .05	8 %32	3,05 12	Α	С	5-19	1-8	Plug in Shell	.8	8	20	5 ½	3 ½	26	16¼	9	241/2	250,00	

LOUDSPEAKERS in Enclosures-1

			<u> </u>		oofer	154	id-rang	/2/	weet	+	Dime	osure		si/s: / s	/ /	, 50. 10.	14	\\\\\\\\\\\\\\\\\\\\\\\\\\\\\\\\\\\\\\	/	5/3	s si si	
MANUFACTURER	MODE! NO		Les Sall		Diamero ia		/ in line of the least of the l		I'Ne M		Heigh, 17	osure ensions			1/1/2 Jan 1/2	*/	\\\\\\\\\\\\\\\\\\\\\\\\\\\\\\\\\\\\\\	K / 30.65 / 30	Imeno:			NOTES
ACOUSTECH	Х	12 ft ²	ĺ	ES			ES		26	4		ES	wal	boucle neutral				1300		225	1690.00	full range electrostatic 12 sq. ft. woofer
ACOUSTICA	100	6	41	stiff paper	_		15" cyl	plas	-	-		ES 360°	wht wal	boucle oys whit	60-30k		LC	300	8	15	229.50	360° dispersion
	300	6	41	stiff paper	-		18" cyl	plas	-	-	19	ES		houcle oys wht	35-30k		LC	300	8	24	199.50	360° dispersion
	400	6	41	stiff paper	-		13" cyl	plas	-	-	19	ES		boucle oys wht	50-30k		LC	300	8	16	169.50	360° dispersion
	510	12	16	stiff paper	-		15" cyl	plas	-	-	25	ES	wai	bamboo brn wve	30-30k		LC	300	8	60	239.50	360° dispersion
	520	.12	16	stiff paper	_	-	15" cyl	plas	_	-	25	ES		bamboo brn wve	30-30k		LC	300	8	70	289.50	360° dispersion
ACOUSTIC RESEARCH	AR-3	12	44	fitd paper		phen	13/8 dome	phen	25	11%	14		wal mah bir;	saran off wt	on req.		LC	1000 7500	4	50	203.00 to 225.00	acous susp woofer
	AR-2a ^X	10	57	fltd paper	3 cone	paper	1 3/8 dome	phen	24	11½	13½		etc. for all	burlap beige	on req.		LC	1750 7500	8	36	109.00 to 128.00	acous susp woofer
	AR-2 ^X	10	57	fltd paper	-	-	3½ cone	paper	24	111/2	13½		mods	burlap beige	on req.		LC	1750	8	32	89.00 to 102.00	acous susp woofer
	AR-4	8	68	fltd paper	_	-	3½ cone	paper	19	9	10			burlap beige	on req.		LC	1750	8	17	51.00 to 57.00	acous susp woofer
AUDIO DYNAMICS	ADC18	rect drvr					1½ dome	Mylar	17	12½	40		oil wal		20-20k 3		LC	1000 t 4000	0 8/ 16		250.00	
	ADC - 303A	rect					1½ dome	Mylar	13	1 13/4	223/4		oil wal		35-20k			1000 to			95.00	
	ADC- 325	rect drvr					2 cone	paper	19	8	101/2		oil wal		45-20k 4		LC		8	19	49.50	
ALTEC-LANSING	896A Valencia	15	25	mldd fibre		E &	s			-		90° x 40°	wal	wood fretwork walnut	30 -2 2k	109	2 sec	800	8/ 16	115		
	A7W Voice of the theatre	15	25	mIdd fibre		Sectoral alum horn 10 h x 25 w x 18 d	hese mode						wal	wood f	35-22k	109	2 sec	800	8/ 16		372.00	
	838B Carnel	2x 12	30	m1dd fibre		Sectors 0 h x 2	in all t		35	173/4	25¾		wal	boucle beige	30-22k	109	2 sect	800	8/ 16		396.50	
	843A Malibu	2x 12	30	mIdd fibre		-			25	18	40	90° x 40°	wal	boucle beige	30 -2 2k	109	2 sec	800	8/		365.00	
	845A Verde	8	55	mIdd fibre			5 cone		23	111/4	1111/4		wal	plas brown	45-18k	90	2 sec	2000	8/		96.00	
AMPEX	813				6x9				9	5	7			cloth dk bm	70-13k				8	3	29.95pr	spkrs fasten & lock to mod. 800 transport de
	2010	8	70	stiff pape			3 1/2	paper				90	wal	cane & chrcl	50 -1 5k		RC	2000	8		79.95	5
	3010	10	60	_			2 * 3 ½	paper	28	111/2	181/2	90	wal	cane	30-15k		RC	2000	8		159.95	5
	815	6	70	stiff	r		31/2	paper	91/2	13 ½	71/2	90	wal	brn or gray	50 - 1 5k		RC	2000	8		64.95 pr	
	1110	5		stiff pape ploth susp	r	раре	2½	paper	19	7	13	90		yl clad vood	70-15		RC	4000	8		149.95p	r stereo spkrs fasten together as suitcase
BENJAMIN	208	8	70	pape			3 cone	paper	213	9	12	cone	wal	brn	30-20	(LC	2500	8	25	49.50	


AUDIO • AUGUST, 1965

W90 shown on optional mounting base

W90 6-speaker system (two 121/2" bass,

two 51/2" mid-range, two Super 3 treble), superbly matched and integrated with a magnificent sand-filled enclosure.

The impact of the great Wharfedale systems used in G. A. Briggs' notable live vs. recorded demonstrations, now in a new format-neither compact nor large, to sound well and look well in any living room. Maximum performance through advanced acoustical techniquesspeakers with polystyrene facing-enclosures with tuned and distributed ports. Now restyled with decorator bouclé fabric grille and handsomely finished table top. Oiled or Polished Walnut, \$272.50; Utility model, \$256.50.



W70 Full-range 3-speaker system (121/2" bass; 101/4" mid-range; Super 3 treble) in exclusive sand-filled enclosure.

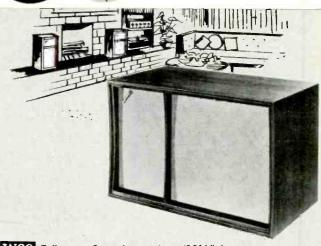
An unusually versatile system providing excellent bass, transparent highs and the fullness of a superb mid-range. Recent technical advances make it compatible with the latest electronic equipment, including solid state. Now restyled with champagne bouclé grille and decorative table top and base ... an attractive addition to any listening room. Oiled or Polished Walnut, \$172.50; Utility model, \$153.50.

WHARFEDALE COMPONENT LOUDSPEAKERS




\$26,50

Whartedale



W60 Full-range 2-speaker system (121/2" bass; 5" mid-range tweeter) in exclusive sand-filled enclosure.

The original Achromatic system, W60 continues to be the most popular Wharfedale model. Its high standing was established by comparative tests against speaker systems of every calibre. New magnetic materials, a more compliant cone surround, and other developments have now added luster to its recognized acoustical qualities. Fine furniture detailing, including new decorator-selected champagne bouclé grille fabric. Oiled or Polished Walnut, \$122.50; Utility model, \$106.50.



W40 Full-range 2-speaker system (101/2" low frequency; 5" mid-range tweeter) in exclusive sand-filled enclosure.

Now, W40 incorporates a highly advanced 101/2" bass speaker with extremely high flux density magnet, providing excellent low end. Highs are reproduced without stridency through the same cone-type 5" tweeter as in the W60. Restyled with distinctive champagne bouclé grille and decorative molding, it is admirably suited to any music system where space must be carefully utilized, but quality is required. Oiled or Polished Walnut, \$83.50; Utility model, \$72.50.

Color Comparator Guide and list of dealers

Mail this coupon to Wharfedale, Dept. WK-15,

Div. British Industries Corp., Westbury, New York 1159

Name Address

www americ

LOUDSPEAKERS in Enclosures-2

			Z		ofer	+-	id-ran	/	weet	er /		osure nsions	a fé	;//		ō.	14	[3]		6	5	
MANUFACTURER	MODELNO		Res / in	one of the second	Diamere la		Diamers		'ne		Heid., 15	is ions			1 1 1 1 1 1 1 1 1 1 1 1 1 1 1 1 1 1 1			7 / 30 / 30 / 30 / 30 / 30 / 30 / 30 / 3		Weight State	Pri Pri	NOTES
		/ ö			/3º/ 	\$\\\\\\\\\\\\\\\\\\\\\\\\\\\\\\\\\\\\\			/ ½ ·		*/ **/	/ ~ks	3) <u>x</u>	/ 6/	/					- 1		NOTES
BOZAK	В-312	12	35	paper	-	-	2 cone	alum	24/2	12½	171/4	120°	wal mah	wht Tinen	45-16k	_	RC 2	500	8 (60	147.50	
	B-313	12	35	paper	6	mel'l	2 cone	alum	24	12	171/4	cone 120°	wal mah	wht Imen	45-16k		ГC	800 2500	8	60	197.50	
	Urban B-300	12	35	paper	-	-	2 cone	alum	24	20	30½	cone 120°	wal mah	wht lines	40-16k 6		RC	2500	8	90	179.50	
	Urban B-302A	12	35	paper	E	met¹1	2 cone	alun	24	20	301/4	cone 120°	wai mah	wht	40-16k		RC	800 2500	3	100	261.50	
	B-4000	12	35	paper	8	met'l	2 cone	alum	28	16	44	line 150°	wal	wht linen	35-1 6k 4		L.C	200 1500	8	150	495.00	
ELECTRO-VOICE	E-V SEVEN	8		paper			3½ cone	paper	19	9	10	cone 90°	oil wal	cane nat'l	50 - 1 5k		RLC	2000	3	19	65.00	acous, susp. woofer
	E-V FIVE	10		paper	_		3½ cone	paper	25	12	14	cone 900	oil wal	cane nat'l	30 -1 5k		RLC	1000	8	38	103.00	acous, susp. woofer
	E-V SIX	18	_	plas foam	8 cone	lexa	n hom	phen	32	171/2	30	horn 120°	wai mah	cane nat'l	30-20k		RLO	300	8	107	333.00	acous, susp. woofer
		30		-	12	MR-	horn	phen	33	273/4	51	iiom	frtw wal	cane	30-23k	_	LC	3500 100	16	270	995.00) 4-way sys. cont.&
	Patrician 800	30		plas foam	cone	horn	nom	рисп				1200	mah frtw	nat¹i				800 3500				traditional styling
	Sonocaster I	8		trtd paper					17	5%	16¾		stee yray	l met'l blk	70 -1 3k				8	6	25.00	molded housing; w 'proo outdoor spkr
EMPIRE	8000	12	25	midd	41/2	phen	1	phen	15	dia.	29	donie 1200	wal		30-20k		rc *	450 5000	8	65	185.00	lam, polyester surface 2-sect + acous
	800 0 P	12	25	paper	cone	lam		lam	-	dia.	29	"	0		25-20k	52	"	-	8	70	235.00	п
		\vdash	-	11	-		"	"	-	-	 -	В		beige	30-20k	52	11	11	8	65	185.00	"
	8200	12	├	-	1 15	,,	n	"		12 ¹ /8	133/4		.,		25-20k	-	15	11	8	70	205.00	"
	. 8400	12	-	"		ļ		-	25	-	-	<u> </u>	ļ .			_	-	-	<u> </u>	-	285.00	" imp, marble
	9000M	15	20	"	"	"	"	"	22	dia.	29	"	"		20-20k	52			°	120	283.00	top; w/wal top, 9000
FISHER	XP-5	8	25	paper			2 cone	lib+ ·	20	9	10	cone 90°	bir wal	cane wal	38-18.5k		LC	2000	8	15	54.50 59.50	
	XP-6	10	20/	paper	5 cone	раре	1	cloth	23	101/2	13	dome 120°	wal	plas wal	35-20k		FC	300 2500		35	99.50	mounting base avail.
	XP-7	12	+	paper	-	рар	<u> </u>	cloth	24	12	14	dome 120°		plas wal	30-20k		LC	300 2500		45	139.50	mounting base avail.
	XP-9	12	+	paper	+	pape	11/	cloth	+	12	14	dome 120°		plas wal	28-22k		LC	300 2500		55	199.50	mounting base avail.
	XP-10	15	+-	pape:	\vdash	рар	+	cloth	+-	14 3/4	30 1/	dome 120°	wa	1	28-28		LC	200 2500	_	80	249.50	sep. cutrls for mid - and tweeter
FRAZIER	F-707-	io	+	-	\vdash	-	woo	alum	22	153/4	261/		uti		35-18	11	6 LC	800	8	66	260.00	
Super Dixielande	r 1037 F-12-2-51	1 12	32	T	r 51/4	-	hori	T.	\top	12	261	90°	uti	1 cane	30 -1 71	(LC	200		6 54		5
	Mark V F8-3B	8	38,	/ pape	cone	-	drvr 3		23		233	90° 4 360°		l cane	40-15	k	fltr	 -	+	40	+	
	Del Mar F8-3M-B	8	42	-	-	-	cone 3		23	+	233	% 360°	wa	+	40-15	k	fltr	330	3 0	3 45	+	
	Manhattan F5-2 Supe		42		-	-	COIN	-	15	-	71/4	-	wa			k	+	+	8	3 11	29.95	
HADTIEV	Midget Concert-	-	3 17	1	- 10	pol	y - 3	poly	+	9 16	38	180		bskt	16-20	k	L	350	1	.6 15	26.95 0 495.00	0 Modem
HARTLEY	Master	-	0 2	mer	COII			1	+	4 14	34	180		cane		k	v,c	. 200	0 8	8 8	525.00	+
	Holton Jr.	1	\downarrow	mer		+	coa		\perp	5 13	30	- "	wa	a1	40-20	ık	"	-	1	8 45	5 195.0	0 with 220MS spkr
		-		-	-		-	,,	-	4 12	12	, ,	-	11	50-20)k	,,	,,	+	8 3	135.0	0 with 310 spkr(seesp 0 with 220MS spkr
	Capri	"	"	"			"		12	4 13	12				3		\perp	\perp	1		130.0	

LOUDSPEAKERS in Enclosures












LEAK Mark II





JENSEN 600-XL



B0ZAK B-4000







AUDIO • AUGUST, 1965

LOUDSPEAKERS in Enclosures-3

			1,1		oofer		lid-ran	12:1	wee	$-\!$	Enc Dime	losure	 e/s	ë/		6.8 6.8	14		/	. /	2 2 2	
MANUFACTURER	ON 7300M		Rec'ii	Some Constitution	Diame, material		Ojamer		1,100 /1	in in the second	Heis, In.	ensions		5/45/11/5 11/5/5	1 1 1 1 1 1 1 1 1 1 1 1 1 1 1 1 1 1 1	\$ \\ \\ \\ \\ \\ \\ \\ \\ \\ \\ \\ \\ \\		1. 20 Vet 1. Ve				NOTES
НЕАТН	AS-21	2 x			7 7	$\overline{}$	1 drvr	-	32	. 1	321/2	- 	wal		30-22k	-			16	\neg	239.95	-
	AS-10	10	58				2-34/ ₂		24	11½	13½		unf/ wal		30-15k		LC	2250	16	28	59.95	acous. susp.
	AS-2A	10	58	2-5"			1¾ doine		24	113/8	131/2		unf/ wal		40-20k			2000 7500	8	36	89.95	acous. susp.
JENSEN	PR-200	12	20	paper	2 dome	plas	1 dome	plas	25	11	14	120°	wal	rattan	25-20k			1000	8		179.50	full elec. x-overs
	PR-300	12	20	paper	2 dome	plas	1 dome	plas	25	14	18	120°	wal	rattan	25-20k			1000	8		225.50	full elec. x-overs
	600XL	12	15	paper	horn	plas	hom	pļas	25	11	16	1200	wal	rattan	25-20k		*	600 4000 10k	8		269.50	full elec. x-overs
	TF-4	10	30	paper	8	paper	2-31/2	paper plas	25	9	16	120°	wal	rattan orwvn	25-20k		*	600 4000 9000	8	12	129.50	full elec . x-overs
	PR-400	15	15	paper	2 dome	plas	1 dome	plas	34	14	29	120°	wal	tex cloth	20-20k			1000	8	76	297.50	full elec. x-overs
JORDAN-WATTS		4	40	alum	 	_	-	_	13	71/2	30	30°	wai mah		40-18k				16	40	180.00	
KLH	9	ES					ES		70	21/8	231/2		wal oilw mah	boucle wht			_	-	16	155	1140.00 ster pr.	full-range electrostatio
	14-B	2-3		stiff	full range	-	_	-	14	81/4	8		oil wal	boucle wht			-	-	8	15	49.50	fin. 4 sides full-range spkrs
	17	10		stiff			1¾ cone	paper	23 1/8	9	113/4		oil wal	boucle wht			RC	1500	8	28	69.95	fin. 4 sides acous. susp. spkr
	4	12		stiff	-	-	2-13/4		25	12	131/2		wal oilw mah				RC	1 50 0	16	42	231.00	fin. 4 sides; acous sus also in unf. birch
	6	12		stiff	_	-	1¾ cone	paper	23 1/:		12 %		wal oilw mah				RC	1500	8	36	134.00	fin. 4 sides; acous sus also in unf. birch
KSC SYSTEMS	1	10	35		31/2 cone	stif pape		stiff paper	12	121/2	20	900	oil w wal		50-20k 3	med high	LC	750 3500	8	28	89.95 to 105.00	shelf mtg, type also unf, birch or fir
	2	10	36	stiff pape		-	3½ cone	stiff paper		121/2	20	900	oilw	boucle snd≷		med high		1500	4	27	79.50	shelf intg. type
	3	10	34	stiff	_	stif	3½ r cone			131/2	30	360°	oilw	boucle sand	35-20k 2	med high	LC	700 3000	8	43	195.00	floor type; 360° diff 8 reflecting system
KARLSON	X-15	15	16 mtd	pape	ri –	-	3 K cplo		20	141/4	28	Krlsn 160°	wal bir		12-20k 4		RC	1500	8	95	249.50	footings furnished
KELLY	Labyrinth	12	25	imp pape		-	ribbo	alum	24	12	36	rib'n 300	wal	bm	25-22k 2		<u> </u>	<u> </u>			375.00	
	Parva	12	25	ımp			2 ribbo	alum	18	3 12	30	rib¹n 30°	wa	bm	40-22k 2		RC	2500	16	100	250.00	home use
LAFAYETTE	Criterion 20	4	54	rub z		-	4 cone		11	71/8	5%	cone	wal	wht gold	45-20k		LC	2800	8	6	24.95	filled w/ acous mat'l
	Criterion 50	8	50	stif		sti pap	f 4 er cone		1	8%	10%	cone	wal	wht gold	30-18	(LC	3000	8	9	29,95	
	Criterion 100	10	45	stif		sti pap	ff 4 er cone	:	1	9 8%	103/	cone	wa	l wht	25-19		1_	2800	1_	1_		
	Criterion	12	2 40	foar trtd	Con	sti pap	ff 3 er dom	a lum	2	1 12	14	dome	wa		25-25	k	LC	700 5000		30	69.95	

GUARANTEED

5 years or 50,000 miles*

no breakin period—
no oil
changes—
no grease
jobs—
no thousand mile
check ups



A new guarantee for an outstanding new compact loudspeaker. The 1965 Jensen Model PR-200 is an engineering triumph. The "power plant" within the beautifully crafted oiled walnut cabinet is a skillfully engineered 3-speaker, 3-way system with a 12-inch woofer.

Three famous, exclusive Jensen loudspeakers faithfully reproduce every sound in the 25 to 20,000 cycle frequency range. Contemporary wrap-around fabric of textured rattan compliments the beauty and sophistication of fine Jensen craftsmanship.

For the analytically minded write to the Technical Service Department for a full explanation of the 50,000 mile guarantee.

*whichever comes first

Suggested resale price \$179.50 See your Jensen hi-fi dealer.

JENSEN

TOUDSPLAKES: JENSEN MANUFACTURING DIVISION/THE MUTER COMPANY/6601 SOUTH LARAMIE AVENUE, CHICAGO, ILLINOIS 60638 Canada: Radio Speakers of Canada, Ltd., Toronto • Argentina: Ucoa Radio, S.A., Buenos Aires • Mexico: Fapartel, S.A., Naucaipan, Mex.

LOUDSPEAKERS in Enclosures-4

<u> </u>			_/		oofer	/	lid-ran	ge/ T	wee	ter /	Enc	losure ensions	7.	/	7	7		Z /å	7		/z/ /	
MANUFACTURER	WODEL WO	/%	Rec / II	Cone	Diameria /		Diamete		"Jah"	ii ii ii ii ii ii ii i	# (i)	ensions	0 10 1 1 1 1 1 1 1 1 1 1 1 1 1 1 1 1 1	5 45 11 15 15 15 15 15 1	1/6 00 00 00 00 00 00 00 00 00 00 00 00 00	* * * \ \ \ \ \ \ \ \ \ \ \ \ \ \ \ \ \ \	Town of the second of the seco	4 30 % S	to Tollow			NOTES
LANSING (JBL)	D56\$12	14	25	paper Lans a-pla		_	2 dir. rad	paper	17 1⁄2	12 1/4	24	dir. rad. 900	oil wal	beige or blk		43	LC	1000	8	70	231.00	marble top
LEAK	Mark II Sandwich	13	19	*	-	-	31/2	*	15	12-	26	600	wal	gldn bm	30-18k 3	55	LC	900	15	49	199.00	* sandwich const. pol styrene foam betw. ali skins. Fin. all sides
PIONEER	CS-A50	12	15	paper	5 cone	paper	2½ drvr	alum	15 ¾ 8	121/9	26	100°	oil wal	gold c loth	30-20k 6		LC	700 3500	8	45		*horn and cone; 60- input; 3 tweeters
	CS-A31	12	50	paper	5 cone	paper	2 drvr	Mylar	15	12%	26	100°	oil wal	gold cloth	40-20k 6		LC	800 6000	16	34		*horn and cone; 40-w input
	CS-51•	5	60	paper	-	1	2½ cone	paper	5 %	61/2	9%	cone 100°	oi l wal	perf met'l	50-20k		LC	4500	16	9		perf met'l in gold or b 20-w input
QUAD	QUAD Electrostatio	ES		plas	-	-	ES		34 ½	101/4	31	-	beed	h bmz	45-18k		-	-		35	260.00	full-range electrostati
RADFORD	Monitor	12	25	poly	4	papeı	2 pres		15	11%	25	30°	wal	brn	40-22k		RC	600 3000	16	38	270.00	
SCHOBER ORGAN	LSS-10	12	32	hvy	-		8 cone	hvy paper	24	19	36		wal	cloth beige	32-13k	49	LC	250	8/ 16	80	150.00 69.50	
	LSS-100	15	32	hvy paper	8 cone	hvy paper	1,2 horms	phen	29 1/2	22	47	horns 1800 ea	wat	cloth beige	32-20k 4	54	LC	250 1000 3500	16	140	300.00	available dir. from mfgr only
	RV-3C	12	32	hvy paper	-	-	-	_	24	12	34		wal	cloth beige	32-13k 6	49	-	-	16	85	555.00	reverb. tone cab; incls Schober Reverbatape = 40-w s/s ampl. Avail only through dealers
SCOTT	S-2.	12	25	stiff paper	2-5 cones	paper	1 dome	phen	14	121/2	23¾	dome 100°	mah wal	boucle beige	40-20k 6	46	LC *	700 8000	8	45	199.95	* x-over slope 18 db/ octave
	S-5	6	42	stiff paper	-	-	3 cone	paper	16	613/1,6	10		oil wal	vinyl beige	45-15k 6	46	LC *	2000	8	15	59.95	* x-over slope 12 db/ octave
SHERW00D	SR4 Tanglewood	2- 10	17	paper felt	8 cone	paper	2-3½ rings	paper	24	13	21	ring 180°	wal bir	cane beige	29-17.5k 2,5		RC	200 600 3500	8	73	219.50	rear-loaded woofers
	SR3 Ravinia	12	21	paper felt	8 cone	paper	3½ ring	paper	25	13	15	ring 160°	wal bir	cane beige	48-17.5k 2.5		RC	600 3500	8	55	139.50	base available
	SR2 Berkshire	10	23	paper felt	8 cone	paper	3½ ring	paper	24	91/2	13	ring 160°	wal bir	cane beige	53-17.5k 2.5		RC	600 3500	8	36	99.50	base available
	SR1 Newport	10	23	paper felt	-	-	4 cone	paper	24	91/4	13	cone 140°	wal bir	cane beige	53-17.5k 2.5		RC	1800	8	30	84.50	base available
SONOTONE	RM-0.5	4	75	stiff paper		-	2 cone	stiff paper	71/2	7	10½	cone	oil wal	cane bm	55-20k	37	LC	5000	8	8	39.75	h.f. level control
	RM-1	6	50	stiff paper		_	2 cone	stiff paper	10/	71/4	14½	cone	oil wal	cane bm	45-20k	39	LC	5000	8	12	44.50	h.f. level control
	RM-2	8	50	stiff paper		_	3½ cone	stiff paper	111/	8½	19:	cone	oil wal	cane bm	40-20k	41	LC	4500	8	22	56.50	h.f. level control
	SE-80	. 8		stiff paper		-	2 · cone	stiff paper	123	11½	201/2	cone	oil wal	cane bm	45-20k	46	*	6000	8	27	49.75	dual concentric mech. x-over
	SE-880	2-		stiff		-	2 cone	stiff paper	17,	11	24	cone	oil wal		45-20k	49	*	6000	8	36	69.75	dual concentric mech. x-over

LETTERS (from page 6)

ment my existing bass, horn-loaded, speakers. Even with the best of woofers there is an audible droop at the bottom end of the sound spectrum and I feel that adding additional speaker power for the very bottom is a preferable solution. The bass energizer concept could be included in the system's tone controls. It is air-moving-surface power that is needed.

With a very simple electronic crossover it is possible to mix


both stereo sources and tailor a satisfactory common woofer bass for the added boost. I found an 11.5-db-per-octave crossover, peaking the bass in the 40-cycle region, relatively satisfactory on my well damped auxiliary woofer.

VICTOR REITER, JR. 1195 Stanyan Street San Francisco 17, California

LOUDSPEAKERS in Enclosures




KLH SIX



KSC 3



PIONEER CS-A50




KARLSON X-15



WHITECREST



ACOUSTICA





SONOTONE




AMPEX 3010



FISHER XP-7



UTC SGUND Maximus 7



HARTLEY Mark IV





JBL 056512

LOUDSPEAKERS in Enclosures-5

			Z		ofer -	\leftarrow	id-rang	/	weel	er /	Dime	osure nsions	/ 2.L&	s/		م.	1	\ \\\\\\\\\\\\\\\\\\\\\\\\\\\\\\\\\\\\	/	K		
MANUFACTURER	\ \\ \\ \\ \\ \\ \\ \\ \\ \\ \\ \\ \\ \	. /	Resolving In	Sone Con	Diameter's		Diameter 1		, 130/	/ <u>i</u> i /	# 1. 1. 1. 1. 1. 1. 1. 1. 1. 1. 1. 1. 1.				1 1 1 1 1 1 1 1 1 1 1 1 1 1 1 1 1 1 1	* 8 *1 / 3	\\\\\\\\\\\\\\\\\\\\\\\\\\\\\\\\\\\\\\	8 / 30 / 30 / 30 / 30 / 30 / 30 / 30 / 3	t .50]	
	Jacob L.		\\&\\\\\\\\\\\\\\\\\\\\\\\\\\\\\\\\\\\			3/32		\\\\\\\\\\\\\\\\\\\\\\\\\\\\\\\\\\\\\\	/ ž					\\\\\\\\\\\\\\\\\\\\\\\\\\\\\\\\\\\\\\					-	_		NOTES
TANNOY	Autograph Professional	2- 15					' cone naracte		39	24	60	10rn		s ynth c loth	30-20k l			350 1000	8 !	550	895.00	special order; 100-w power capacity
	GRF	15				1	11		23 ¾	17	42.	u .	D	11	3	_	"		\rightarrow	_	385.00	avail, horizontal mtg.
	Belvedere Senior	15			, ,	1			23 _{3/4}	16	311/2	ti	п	11	35-20k	"	"	1000	16	90	268.50	dual-concentric Moni
	Dalton	12		. 1	r I	ı	11 31		22	15	23¾	п	"	14	30-20k	"	19	1700	16	65	215.00	can be used with 10- dual-concentric Moni
	Cadet	10		0 -					23	11	131/2	11	11	П	40-20k	LS	"	1800	16	30	149.75	finished 4 sides
UTC SOUND	Maximus 1	4	30	stiff paper	-	-	2½ cone	paper	10/2	51/2	71/4	cone	wal	cane *	45-20k		LC	1900	8/ 16			2-way sys. *grille reversible to cloth
	Maximus 2	4	30	stiff paper	-	-	2 ½ cone	paper	14	11	8	cone	wal	11	35-20k		LC	1900	8/ 16		109.00	2 woofers; 2-way sys
	Maximus 5	12	30	stiff paper	-	_	2 ½ cone	paper	24	14	12	cone	oil wal	11	30-20k		ГC	1800	8/ 16		129.00	2-way sys.
	Maximus 6	12	25	stiff paper	2½ cone	pape	2½ cone	paper	24	14	12	cone	oil wal	11	25-22k		ГC	1800 8000			169.00	3-way sys.
	Maximus 7	12	25	stiff paper	2 ½ cone	paper	horn	alum	24	14	12	horn	oil wal	85	25-35ki		LC	1800 8000	8/ 16		189.00	3-way sys; distortion 0.75% from 50-35k
LTV UNIVERSITY	Senior 11 A	12	25	stiff paper	3 cone	stiff paper	dome	phen	23 ¾	11½	15,78	900	wal unf	cloth egshl	30-22k	54	LC	2000 4000		28	99.50 89,50	5-yr warranty
	Companion II A	10	2 8	stiff paper		stiff paper	3 cone		24	11½	131/2	90°	wal unf	cloth egshl	35-18k	49	LC	1000 7000	8	22	79.50 69.50	11
	ULTRA 3	10	28	stiff paper		stiff paper	3½ cone		23 1¾16	9¾	11%	90°	wal unf	cloth egshl	35-19k	49	LC		8/ 16	2 2	51.00	H.
	Medallion Monitor	12	25	stiff paper	8 cone	stiff paper	dome	phen	24	11¼	17	90°	wał unf	cloth egshl	28- 2 2k 2	56	LC	600 4000		30	129.00 124.00	lt .
	Classic Mark II	15	12	stiff pa p er	8 cone	stiff paper	dome	phen	35	17½	281/4	90°	wal	cloth beige	20-40k	59	LC *	150 3000	4/ 8	70	295.00	triple LC network removable grille
UTAH	H\$1-W	12	65	paper	-	-	2-5" cones	hard paper	15	14	25¾	cone 110º	wai	cane	30-18.5k	hi	LC	800	8	46	79.95	
	HS2-W	12	48	paper	8 cone	paper	2-5" cones	hard paper	21	18¾	30	cone 110º	wal	cane	25-20k	hi	LC	800	8	84	149.95	
	HS3-W	2- 12	48	paper	2-8" cones	paper	4-5" cones	hard paper	33	18¾	30	cone 110º	wal	cane	20-20k	hi	L C	800	8	124	225.00	
	PRO-W	10	25		-	-	2-3½ cones	hard paper	24	12	12	cone 110°	wal	cane	30-19k	med	LC	2500	8	41	99.50	acous.susp.woofer
	PR02-W	8	25	paper	_	-	2-3½ cones	hard paper	24	7	12	cone 110º	wal	cane	35-19k	med	LC	2500	8	23	59.95	acous, susp. woofer
WHARFEDALE	W90	2 - 121/	25	poly	2-5½ cones	paper		phen paper	30	141/4	321/4	cone	qıl w wal	boucle cham- pagne	full range	hi	LC	500 6000	4	130	272.50 256.50	wal, types; base av sanded bir;
	w70	121/2	25	wool paper	10½ cone	paper	3 cone	phen paper	24	14½	23	cone	"	h	п	hi	LC	1500 6000	8	65	172.50 153.50	wal types; base ava
	W40	101/4	28	wool paper	5 cone	paper	-	_	23	10	121/2	cone	п		"	hi	LC	1500	8	40	83.50 72.50	wal types; base ava
	W60	121/2	25	wool paper		paper	_	-	24	13	141/4	cone		"	"	hi	LC	1500	8	50	122.50 106.50	wal types; bass ave sanded birch;
WHITECREST	W-2	8	45	paper	3½ cone	plas	-	-	12	93/4	18		oil wal	c loth bn wh	30-19.5k		LC	9500	8	19.5	79.95	plas. foam damping
YL	CS-6	15	30	al.cl.	 	dura	horn	dural	34	191/2	433/4	horn	mah	cloth lt, brn	25-22k		LC	200 800 5000	1	6	200.00	grille cloth replacea
	CS-20	15	30	8	0	11		- 11	47	23 %	321/2	"	wal teal	cloth	25-22		LC		1	5	240.00	grille cloth replacea
	CS-21	15	30	11	11	"	"	91	34	213/4	433/4	. "	wal	cloth	25-22k		LC	200	1	6	220.00	grille cloth replaceat

AUDIO • AUGUST, 1965



HERMAN BURSTEIN

Send questions to:

Herman Burstein

280 Twin Lane E.

Wantagh, N. Y.

Include stamped, self-addressed

envelope.

Impedance of Playback Head

Q. Channel 1 of the playback head of my stereo tape recorder has an intermittent open coil, and I wish to replace it with a head of another make. However, I am not sure about the impedance of the original head. The service manual is badly printed, and if my deciphering is correct, it seems to say that the playback head impedance is 2.55 millihenries.

A. This low an impedance is unlikely for a playback head. The impedance is probably 255 millihenries.

Recording Overloads

Q. About a year ago I purchased a tape recorder. I have tried to make several live recordings, but the problem seems to be that the recorder overloads too easily if I set the gain control high enough to capture the low-level sounds. On the other hand the recorder seems to act pretty normal on off the air recordings. Any suggestions?

A. It happens that I have had the opportunity to check out the tape recorder to which you refer. My experience plus several equipment reviews in various magazines indicate that this machine has one of the poorest signalto-noise ratios you are likely to encounter. I measured only 38 db signal to noise ratio, while a good machine will attain 50 to 55 db. Therefore if you record at a level high enough to get the quiestest sounds distinctly above the noise produced in playback by this machine, the loudest sounds will be recorded at a level so great as to cause excessive distortion on the tape.

The problem is less with off the air recording because you are then dealing with a compressed dynamic range, perhaps of the order of 40 or 45 db; the

compression is applied by the studio engineers and/or the engineers who produced the phono disc or tape that is being broadcast. When you are recording live, the dynamic range may be as great as 55 to 65 db, to that there is much greater chance of over-recording the loudest sounds.

Your problem is aggrevated by the fact that your particular tape recorder uses vu meters (or something akin to them) rather than magic eyes as the record level indicators. The meter tends to understate peak recording level by 10 db or more, so that you may be unwittingly overloading the tape. Experience and judgment are necessary when using a meter rather than a magic eye or neon lamp as the record level indicator. Accordingly, I suggest that you don't let the meter swing too close to the 0-vu mark when recording. I have no suggestion as to reducing the playback noise of your tape machine except to advise you to ask the manufacturer. This noise is principally hum, and he may have worked out a remedy.

M-S with Cardioid and Omni

Q. M-S (mid-side) stereo recording has been done with a forward-facing (cardioid) mike in combination with a side-facing (ribbon or figure-eight) mike, but has it ever been done to your knowledge with a combination of cardioid and omnidirectional mikes. If not, why not?

A. I am aware that M-S recording is done with separate mikes as well as with a combination mike. I am not aware of an omnidirectional and a cardioid mike being used together successfully. In theory, it seems this wouldn't work because a mike with a cosine (figure-eight) pattern is needed to provide the left and right components in opposite polarity. When mixed with the output of the cardioid mike (L plus R), the L-R output of the cosine mike produces either 2L or 2R, depending on which polarity of the cosine mike's output is used. Thus L plus R and L minus R produces 2L; while L plus R and R minus L produces 2R.

Bias and Recording Levels

O. Being unable to make tape recordings that pleased me, I decided to check the adjustments described in the service manual for my machine. I found that both the bias and the recording levels measured only about half of the specified voltage, so I adjusted each according to the specifications. Could the machine have been adjusted this poorly at the factory, or could something else have caused me to get false voltage readings? The VTVM that I used for my measurements has seemed fairly accurate in the past in other radio and audio work. Can you suggest any other method of checking the bias and audio voltages?

A. Assuming your VTVM is accurate, one explanation of the differences you found between measured and specified voltages is that the manufacturer has changed heads but failed to change his service notes accordingly. Another explanation is that the manufacturer, because of the competitive pressure to claim extremely extended treble response, has deliberately underbiased his machine in order to do so. To offset the increased distortion due to decreased bias, he has also reduced recording level. But the lower recording level ultimately results in a poorer signal-to-noise ratio in playback.

I suggest the following: At 7.5 ips, with bias and recording level set as directed by the service manual, check record-playback response. If you have a signal generator, record at a level 20 db below the maximum permissible level as indicated by the record level indicator. If you have no signal generator, copy a phono disc with ample lows and highs, and play back the tape in synchronization with the disc through a good audio system. A-B the tape versus the disc. If the tape sounds ... substantially like the disc in terms of frequency response, without appreciable loss of highs, you can probably stop at this point. If there is an appreciable deficiency in treble, back down a little on the bias and repeat the test. Keep adjusting bias until the tape sounds like the disc as nearly as possible. (The appropriate amount of bias tends to vary somewhat from one brand of tape to another.) Measure the bias voltage. Adjust the recording voltage so that it bears the same ratio to the bias voltage as the specified recording voltage bears to the specified bias voltage. (A better technique, if you have a harmonic distortion meter, is to adjust recording level to produce 3 per cent harmonic distortion on a 400-cps tone; at this point the record level indicator should indicate maximum recording level if it is a magic eye or neon lamp; if it is a VU meter, it should read (continued on page 92)

PRODUCT PREVIEW SECTION - TAPE RECORDERS-1



AMPEX AG-350



KNIGHT KG-415

MANUFACTURER	A STATE OF THE STA	1	88/2	S Theads	Jenanio Validation	1 20 10	1 1000 100 N	7 6 6 1 8 8	Cap of motors	Rewill drive	The File	M. Cels	Wood Turker in	T & fluto 74	B. Jan accura	1 1 1 1 1 1 1 1 1 1 1 1 1 1 1 1 1 1 1		13/			Inder Jun	115	W. S. J.		NOTES
AMPEX	AG-350 PROF	71/2	3	R ·	4		3		dir	dir		.14	.18	0.2				55		250					
	T KO	3¾ 15		Е				tq										600 bal/ unb	19	15%		50		2345.00	2-chan deck only
	800	71/2	2	RP	4		1	ind	belt	belt	7	.15	0.2		160	50-15k 4	50-7.5k 4	46	3	220	220				
		17/8																	19	131/2	7½	37		249,00to 369.00	
	1100	71/2	3	PR PR	4		1	ind	belt	belt	7	.15 av.	02		160	50-15k	50 - 7.5k	46	3	220	220	no			twin meter; auto threading
		33/4 17/8		E																131/2	71/2	38		399,00 to 469,00	
	2000	71/2	3	PR PR	4		1	hys	belt	belt	7	.12 av.	.15		130	30-18k	50-9k	49				no			auto-thread auto-reverse
		33/4 12/8		E											4x8	100-10k	6		19	131/2	71/2	3,8	1	469,00 to 549,00	
CIPHER	ı	71/2	2	RP	2		,	4n	idler	idler	7	0.25			180	50-13k	50-10k	35				no		neon	
CIPILIN	·	33/4		RP E	М			ĺ							6x4				13	13%	61/2	24.5		139.95	
	11	71/2	2	RP E	2 M	0,2	1	4p	belt	belt	7	0,3	0.5		180	100-10k	100-6k	40	-	10k				meter	s/s
		17/8		<u></u>	161										4x6			ŧξ	13.	8 15.4	5.6	17	2 ext	129.95	
	VII-T	71/2 33/4	2	RP ·	4 5			4р	idler	breit	7	0.25	0.75		150	35-15k		50						meter	
		2		E	M		Ц							_	5		1					40		299.95	-
	VIII-T	71/2 33/2 13/8	3	E R	4 S			4 p	idler	belt	7	0.2	0.75		5	35-15k		50				yes 42		350.00	s/s
		+	-	Р	M	· ·	-		-	79	-						40.20		,	12001	100	yes	1.0		
CONCERTONE	80.5,	33/4	6	2R 2P 2E	4 S M -	100	3	4р	belt	dir	7	0.17	0.2	99	45 none		20-20k		1	100k		60		meter_ 599.95	
	806	71/	6	2R	4.	100) - 3	4n	belt	dir	7	0.17	0.213	99	45	5 30-18k	1 40-12k	55	1	100k	100	kyes	1.0	meter	
	500	33/		2P 2E	S M											none 3	none 3	none	14	10	16	60	low	499.95	
	808	71/	6	2R	4	100	3	4n	belt	dir	7	0.2	0.25	99	45	30-18k	40-12k	50	1	100 k	100	kyes	1.0		auto reverse
	300	33/		2P 2E	S M										100	50-15k	30-18k						_	549.95	
	807	+														5	1							449.95	same as 808 bu
	404	73	2 2	PR	2		2	dc	dir	dir	. 5		0.6	97		-	150-7k	non	2	10k	601	no	H.	meter	Mod 405 is
		17		E	S M.					puck					3x4	100-10k	100-10k		8	11 Hs	7 %	3%	9	179.95	same + AM radi 197.50.

CONCORD "R" SERIES: FIRST TRULY NEW PROFESSIONAL TAPE RECORDERS IN 5 YEARS!

Several years ago, Concord engineers began design of a tape recorder to incorporate all the recent advances in electronic and electromechanical technology in a professional instrument without regard to cost.

The four basic considerations in the design of the "R" Series instruments were: 1. The recording quality, 2. The operating features, 3. The reproduction quality, 4. Rugged, reliable performance for heavy duty use. Here's how these objectives were achieved:

TAPE TRANSPORT MECHANISM: Three-motor design of the tape-transport mechanism provides fast tape handling (45 second rewind speed for standard reel).

Reliability: there are no rubber drive rollers or mechanical linkages which may be subject to deterioration. Reverse-play operation shows no measurable increase in wow and flutter.

All three motors are hysteresis synchronous, ensuring tape-speed accuracy regardless of line voltage fluctuations. The 24-pole slot-wound capstan-drive motor combines an electronically balanced rotor and newly designed double-thrust bearings to minimize motor end play and eliminate cogging.

The flutter-free performance of this new capstan-drive motor is in itself an engineering achievement of considerable magnitude. A dual winding allows the motor to operate at 3,600 rpm at 7½ ips and 1,800 rpm at 3¾ ips, permitting pushbutton speed change without mechanical rollers or idlers.

TAPE. Tensioning is achieved on the Concord "R" Series without pressure pads, using hyperbolically ground heads for maximum tape wrap. An electronic holdback tension circuit for each reel motor ensures optimum holdback in either direction of tape travel.

The tape path incorporates a precision-ground ball bearing flutter filter with a 30 oz. dynamically balanced flywheel. This system dampens minute amounts of mechanical flutter, preventing it from being recorded. The dynamically balanced 1.5 lb. capstandrive flywheel is machined on a tape-controlled lathe for extreme dimensional accuracy. A special steel alloy (modified 17-4PH) was formulated to provide maximum flywheel mass and shaft strength as well as the hardness necessary for close-tolerance machining and grinding of the capstan.

The pressure roller consists of a precision-ground metal core with a moldedrubber facing designed for maximum tape friction and minimum wear. Pressure roller is easily removed for lubrication, cleaning, or special cueing.

"R" Series recorders feature automatic tape lifters, which remove the tape from direct contact with the heads in the fast-wind modes.

BRAKING. Solenoid-operated, self-

equalized brakes gently but firmly stop the tape from the fast-wind positions without stretching or tearing. These self-compensating brakes do not normally ever require adjustment.

CONTROL FUNCTIONS. The transport mechanism controls are all-pushbutton and operate the mechanical functions electronically. In the R-2000, an electronic memory circuit permits the user to push the fast-wind or play button in sequence which causes it to fast-wind, stop, automatically pause, and proceed to the play mode without further attention, either at the recorder or at the remote-control station. In the record mode, the R-2000 provides an automatic rewind safety function at the end of the reel to prevent accidental erasure. The recorder shuts off automatically after completion of rewind.

In the play mode, "R" Series tape

In the play mode, "R" Series tape recorders automatically reverse at reel end, play the tape in the opposite direction, and then automatically shut off.




CONCORD MODEL R-2000 with full remote-control — under \$800.

A remote-control console, included with the R-2000, provides full remote-control of all functions. R-1000 Series recorders have remote start-stop control for both play or record modes.

Cueing and editing is fast and convenient. The supply and take-up reels are readily rotated by hand with the recorder in the stop mode, and the heads are easily accessible for editing. HEADS. All "R" Series recorders use professional low-impedance heads with laminated cores of a new mu-metal alloy, permitting minimum playbackhead gap width and maximum frequency response. The record head has a wide gap for recording maximum signal. The erase head is of a new design, with a double gap and ferrite core to ensure maximum noise-free erasure.

"R" Series heads are selected in matched pairs with a tolerance of 1 db difference in channel output over the entire frequency range. A new, improved type of shielding has been developed, which reduces cross-talk to extremely low levels. The R-2000 has a

plug-in head assembly, making possible use of $\frac{1}{2}$ or $\frac{1}{4}$ -track configurations.



CONCORD MODEL R-1100 with optional startstop remote-control plus solid-state power amplifiers and speakers — under \$500.

CONCORD MODEL R-1000 with optional startstop remote-control — under \$450.

ELECTRONICS. All "R" Series recorders contain four preamplifiers, two for recording and two for playback. This design permits monitoring from the tape while recording as well as separate equalization adjustments for each of the record and playback preamplifiers. Recording amplifiers are easily adjusted for optimum record bias for the particular tape and tape speed. Bias adjustments are readily accessible.

All components and electronic assemblies are equivalent to MIL Spec requirements. Advanced-design circuitry permits professional quality recording with superior signal-to-noise ratio and frequency response. The R-2000 has facilities for plug-in microphone transformers with -90 db shielding for either high- or low-impedance, balanced or unbalanced line.

ELECTRONIC CONTROL. Separate controls for both line and microphone permit mixing of line and mike levels. A monitoring control provides immediate source-tape comparison at the same sound level while recording. Recorders have front-panel provision for creating sound-on-sound or multiple recording by pushing a button or moving a knob. No need to change inputs or outputs.

Reverberation and echo effects are created similarly. Record levels may be adjusted without tape movement, and safety interlocks prevent accidental recording.

PRECISION MANUFACTURE. Produced on a custom basis (two R-2000's and six R-1000's a day), each recorder undergoes 68 inspection checks during assembly before final inspection. Every "R" Series instrument undergoes a 72-hour continuous heat-run test with all controls continuously operated by an automatic programming device. After successful completion of this severe test, each unit is again 100% inspected before shipment.

The "R" Series Recorders are available now at Concord professional audio dealers throughout the United States and Canada.

For Connoisseurs of Sound

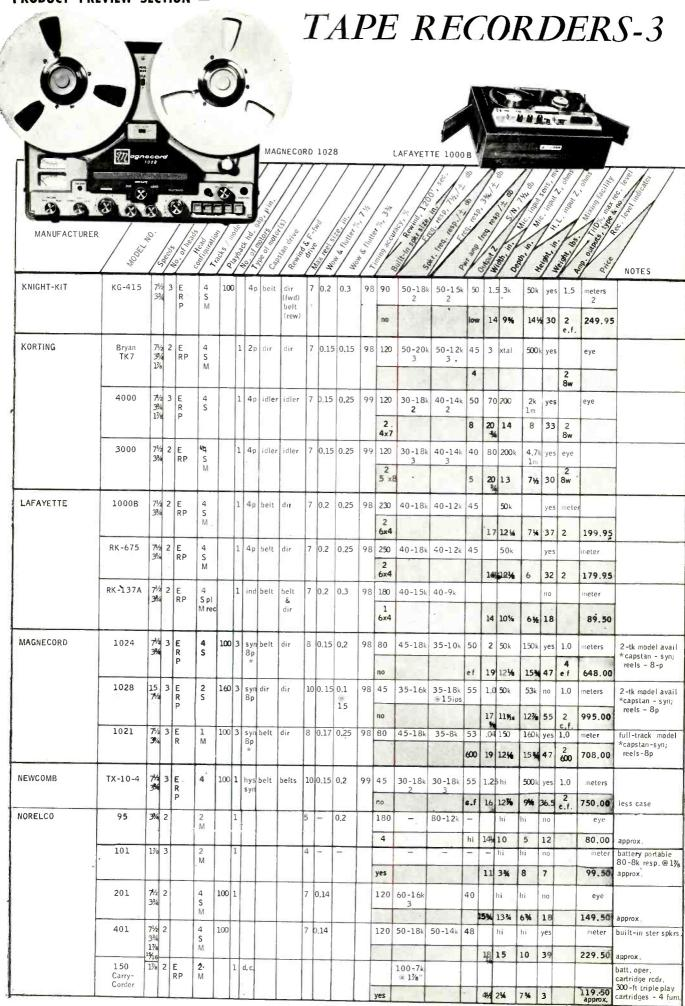
CONCORD

CONCORD ELECTRONICS CORPORATION 1935 Armacost Avenue, Los Angeles, California 90025
IN CANADA: Magnasonic Industries, Ltd., Toronto/Montreal

THE SIGNATURE OF QUALITY • Tape Recorders/Industrial Sound Equipment
Dictation Systems/Communications Devices/Closed-Circuit Television

PRODUCT PREVIEW SECTION - TAPE RECORDERS-2

Activities of	C PR	5	1	0	1						CR	AIG	520		7								4		
MANUFACTURES	CROWN	٥.	801	//	100 mm 10	1 1 1 1 1 1 1 1 1 1 1 1 1 1 1 1 1 1 1	1 20 10 10 10 10 10 10 10 10 10 10 10 10 10			Pering & Coming &	Wall of the	Months of the second	Wow of The Party o	The lines of the	B. 100 100 100 100 100 100 100 100 100 10			1 1 2 1 1 1 1 1 1 1 1 1 1 1 1 1 1 1 1 1	1 2 2 2 2 2 2 2 2 2 2 2 2 2 2 2 2 2 2 2		1 1 1 1 1 1 1 1 1 1 1 1 1 1 1 1 1 1 1	In I mon / I in	CO B	eocord 20	NOTES
ONCORD	994	33/4		2RP 2E	4 5		1	4p	belt	belts	7	0.15	0.23		120	40-16k 2	3	55		20k	100k		2	meter 449.95	auto. cont. p.b. and record, ster
		17/8			M										2-6			8	15	17	11/2	44	ef	449.93	
	- 884	33/4		E R	4 S		1	4p	belt	belt	7	0.15	0.23		120	40-16k 1.5	40-12k 2	60		2 0 k	100k			ineter	A-B monitor sw. 4 sep preamps snd-on-snd
		1%		Р	M										2-7	30-20k	30-20k	8	15 ½	17	11½	43	2 ef	299.95	3110-011-3110
	R-2000	71/2	4	E R	4 S	117	3	hys	dir	dir	7	0,12	0.20		45	30-16k 2	40-12k 2	60		10k	100 k			meters	auto reverse
				2P	M										none				17		15%		2 c f	795.00	
	R-1100	7½ 3¾		R	4 S	117	3	hys	dir	dir	7	0,15	0.20		45	40-16k 2	40-12k 3	55		10k	100 kg		0	meters	auto reverse
		Ц		2 P	M													1k	16	7%	14%	46	2 ef	495.00	
	R-1000	7½ 3¾		E R	4 5	117	3	hys	dir	dir	7	0.15	0,20		45	40-16k 2	40-12k 3	55							auto reverse
		3/4		2P	M													1k	16	11	1434	50	2 e f	450.00	
ŔAIG	520	3 ³ / ₄		E RP	2 M	150		d c gov	idler	idler (rew) belt	5		0.3	97	600 ¹ 180		200-7k 5		0.2	10k	100k			meter	port; 4 "D" cell
										(t.u.)					2 x4			8	11 %	91/2	41/4	10	1 sp 1 mor	59.95	
	525	33/4 17/8	2	E RP	2 M	150	1	4p	belt	belt	5		0.25	98	600 100		12 0-7 k	3	0.2	524k	36k	yes	5	lamp	auto level cont
		17/8		K.F	IVI										3×5			8	11 %	87/8	51/4	8	1 sp 1. 5 w	69.95	
	910	7/2	2	E	4	120	1	4p	belt	belt	7	0.2	0.25	98	150		100-8k	50	0.2	10k	50k	yes	3	meter	snd on snd capability
		33/4		RP	S M										2 4×6	3	3	8	161/2	51/2	123/	26	2 sp 3w	179.95	сиринт
ROWN INT'L	SS722	74/2	3	E	25	40	3	4р	belt	dir	10	.09	0.18	99.8			50-15k	54	0.3	100k	5k	yes	1.5	5" vtr	all si, s/s;
North In C	\$\$724	33/4 17/8		R P	45			& syn							no	2	2	600	19	8	171/2	50		995. 00	plug-in inp. & out, trans
	\$\$702	71/2	3	E R	2 M	40	3	4p &	belt	dir	10	.09	0,18	99.8	38	50-25k 2	50 - 1 5k 2	54	0.3	100k	5k	110	1.5	5" vu meters	all si. s/s, plug-in inp. &
		12/8						s yn							no			600	19	8	15%	46		795.00	out. trans
	\$\$824	7/2	3	E R	25	40	3	4p	belt	dir	10	.09	0.18	99.8	38	30-30k 2	30-20k	50	0.3	100k	5k	yes	1.5	5" vu meters	all si. s/s, plug-in inp. &
		33/4 17/8		Р				syn							47430			600	19	8	171/2	55		1295,00	
	\$\$822	15	3	E R	2	50	3	4p	belt	dir	10	.09	0.18	99,8	38	30-20k 2	30-10k 2	56	0.3	100k	5k		1.5	5" vii meters	all si, s/s. plug-in inp. &
		3/	1	Р	,		Ц	s yıı			_		-	-	no.				19		17%		1	1295.00	out, trans
	\$5801	15 74: 33/4	3	R	1	50		&	belt	dir	10	,09	0.18	99.8	38	30-20k 2	30-10k 2			100k	5k	110	1.5	5" yu	all si, s/s, plug-in inp, &, out, trans
• • • • • • • • • • • • • • • • • • •		33/4		Р				syn										600	19	8	153/4	50		1080,00	Que, cialis
	4			-	4	120		hys	idler	belt	7	0.2	0.3	99.	90	40-16k	40-14k	50	50	200	100	yes	1.0	meter	2-track model
DYNACO	Beocord 2000	33/4	3	RP	S			syn		(rew)	ľ							-	-		-	-	_		available



TAPE RECORDERS-4

- A				-		//	/	/	111	//	/	/	//	//	1	la l		13			input ser	musis man	Simpor > mount	Sales (1) (1) (1) (1) (1) (1) (1) (1) (1) (1)	To T
MANUFACTURER	_			20 / 1 / 20 / 1 / 20 / 20 / 20 / 20 / 20	Tracing Tracing	P 18 11000	100 00 00		(5) July (5) (5) (5) (5) (5) (5) (5) (5) (5) (5)	Rewind of The	Was one Film	Mon Sis	Wow of Fillings !!	Times of	B. Banes			1	S. 1 / 2 / 1 / 1 / 1 / 1 / 1 / 1 / 1 / 1 /	17	House of the second	12	1	193/8	
DK1	111	7½ 3¾		E RP	2 M	118						0.2				60-13k		50	b	.Ok	500k		5	meter	s/s; incl mic
		574		KF	101									-	3×5			16	11%	>	12%	14	3w	129.95	
	222	7½ 3¾		E RP	4	118					7	0.2				50-15k		50	-70	.Ok	500k	110	3	meter	s/s; counter; hd output for 2nd chan; Z=800
		3			rec. s,m play										5"				11%	7	12%	16	3w	179.95	chan; 2-300
	333	71/2	2		4	118	+	+			7 0	1.2				50-15k		47	-70	LOk	500 k		3	meters	separable spkrs snd on snd;
		33/4		RP	S M										2 ea			16	11%	121/2	12%	22	3w	289,95	snd with snd
	555	71/2	2		4	118	t	1			7	0.12			7/2/2			47	- 70	1 Ok	500k		3	meters	separable spkrs
		33/4		RP	S										2 ea	2	3							349.95	snd with snd
	300D	71/2	2	E	4	118	+	+			7	0,2				40-18k		50		10k	500 k			meters	deck only; walnut housing
		33/4		RP	S M										no				117/	6	10%			159.95	wathut nousing
							+	+			7													meter	dig. cntr.
ROBERTS	1600		2	RP	2 M						1				yes				15,	81/2	101/2	22		169.95	mono portable
	1630	71/2	2	Ε	4		1	1			7													meter	portable auto.shutoff
		33/4 1%		RP	S M												1.		13	71/2	13%	34		229.95	dig. cntr = 1630; wal case
	1630W	-1/	3		1		+		-		7	4										-	-	meters	prof. type
	720	33/4			4 S M			yn yn			,								_	_	-	-		220.05	
							+	+	-		-					1			14	9	20	47		339.95 meters	Cross-field
	770	39/	3					iys. Syn			7				2				13	11	201/2	49		449,45	
		15/16	-	_		Н	+	+		-	ŀ	-		H					34			-			batt.oper.port
	6 000S	33	3		S M			d,c			5											11		-	incl. battery, charger, mics
		15/1	5	-	IV(-		-	-			-			-								-			
SONY SUPERSCOPE	900	3 ³ /	2	E RP	2 M	100	1	o, b		idler	3		0,25	95			90-9.5k			600		no		none *	* AVC
		1					1				-	-			no		10.10	50	1	8%	3%	54		67.50	
	777-4	7 ¹ / ₃ ¹	3	R	2 or 4			cap.)	dir	7	0.1	0,15	99	60	40-15k 2	40-10k 3	50	1-70	250 bal	100k	ye	,	meter	
				P	(5/h)			4p eels							no			600 10	16	1.7%	9	43	3	695.00	
	260	71	1 2	E RP	4 5	100	1	4р	idler	idler	7	0.17	0.2	99	150	50-15k	50-12k 3	50	0.1	600	200 k	no	3	ineter	
	Till Control	1 -	19	17.1		1			1			1	1	1				54					2 In		1
					M			1		1	1	1	1		3%		20-20k	5k B	21	415%	7	32	2 2 In 2 sp	239.50	

AUDIO • AUGUST, 1965

399.50

6½ 16 2 in 139.50

500A

99 150 50-14k 50-12k 50 2

3 1/8

40-15k | 1.5k | 18 | 16¼

PRODUCT PREVIEW SECTION - TAPE RECORDERS-5

+2	70005	and the state of t			1	7				7.		REVO	DX G	36				9		·	T/	01 Z	ERG 74	
MANUFAĆTUR	UHER 70	00	1000	\$ 20 P	Configured	10 10 10 10 10 10 10 10 10 10 10 10 10 1	1 1 1 1 1 1 1 1 1 1 1 1 1 1 1 1 1 1 1		Real of the Same	000		100 6 10 10 10 10 10 10 10 10 10 10 10 10 10	Mon & 11. 12. 12. 12. 12. 12. 12. 12. 12. 12.	Timing 32 32	South State of the		18 18 18 18 18 18 18 18 18 18 18 18 18 1	Company from the state of the s			The second of th			NOTES
REVOX	G36	7½ 3¾	2 3	E R	2 or			s dir	dir		0.1	0.1	99.			k 40-12k	55	1	D.5M	1M	110		2 meter	1
				P	S M									1-6	"		c.f.	19	13 14	12	45	no		6-w mon. ampl,
TANDBERG	64	71/33/4	3	E R	4 5	120	1 hy	sbeli	belt	7	0.1	0,15	99	100	35-18	k 40-11k	53	1.2	5 5M	1 M	yes	3	eye	
		1%		P	M									no		20-25	2-4		612	6	33	2hi 2-4	498.00	
	74	7 ¹ / ₃ 3 ³ / ₁ 1 ³ / ₈	2	E RP	4 S	120	4	beli	belt	7	0.15	0.2	99	100	40-16	40-10k	-	+	5 3M	5001	yes	-	eye	
		178			М									2 4×7		20-25k	2-4		12	6.5	33	2-hi 2-4	449.50	
TELEFUNKEN	Magnetophori 300	3	2	E RP	2 M	180	d.	c belt	belts	5		0.2	98	240		40-14k		T	5 2k	2M	110	5	meter	s/s; battery
							-	L						3x4		Her.	5	115	101/2	3	7.5	рър	109.95	operated
	Magnetophon 97 DeLuxe	7/2 33/4 11/8		E RP	S M	180	1 4,	b 31	idler	7	0.15	0.2	98		3	30-16k 3	50	0,1	52 M	50k	no	5	eye	2nd spkr built into case lid
	Magnetophon	7/2	2	E	4	180	41	belt	idler	7	0.15	0.2	98	3x8	30-18	30-161	50	0.15	-	11 50k	29 no	2	279.00	
	96 DeLuxe	3 1%		RP	S M										3	3							eye	-
UHER	4000-S	71/2	2	E	2		ld o	helt	belt	5	0.15	0.2	00	3x8	40.204	40-17k	1	16		11	24		249.00	/49
		3% 1% 716		RP	М		h.f s yı		Joen		0.13	0.2		_	3	3		.07		47k 1 M	no	5	meter	5/5
			Ц				-	-	-	+	-	-	-		-	60-19k	1.5k	11		31/2	7	1 ef	420.00	
	6000	71/2	4	RP	2 M		L Syr	lidlei	belt	7	0.2		98		50-16k	(*BU(B)	4	0.2		50k 1 M	no	5	meter	
	7000						1	-		-			_		5	50-16k 4	15k			7	13	1 ef	160.00	
	7000	7½ 3¾	2	E RP	S M		s yr	idler	belt	7	0.15	0.2	98	110	50-18k 3	50 -1 5k 3	45	0.15		50k 1 M	no	5		
														3×5	75-12k 5	50-1 6k 4	4 15k	15	14	7	16	2 ef	250.00	
		3¾ 1%		E R P	4 S M	1	syn	idler	belt	7	0.15	0.2	98	110	50-20k 3	50-16k 3	50	0,15		50k 1 M	yes	5	meter	
		710		ia- ilot				12						3×5	75-12k	50-16k	4	15	14	7 .	19		420,00	
	9000	71/2	3	E R	4 5	1	hys	idler	belt	7	.08	0.11	1	-		20-15k 2	=	0.15				ef 0.15	meters	wal case
				P	М										2	E-1	470 7.5k			1M	22	2 ef	500.00	plastic cover
VIKING OF MINNEAPOLIS	88	71/2	3 8		4 S	2	4p	belt	belt	7	0.2		99.5	90	30-18k	32 -1 2k	55	1			no		meter	also available
														10,00	3 none	3	011	13	5%]	3	22		339,95	as 2-tr model

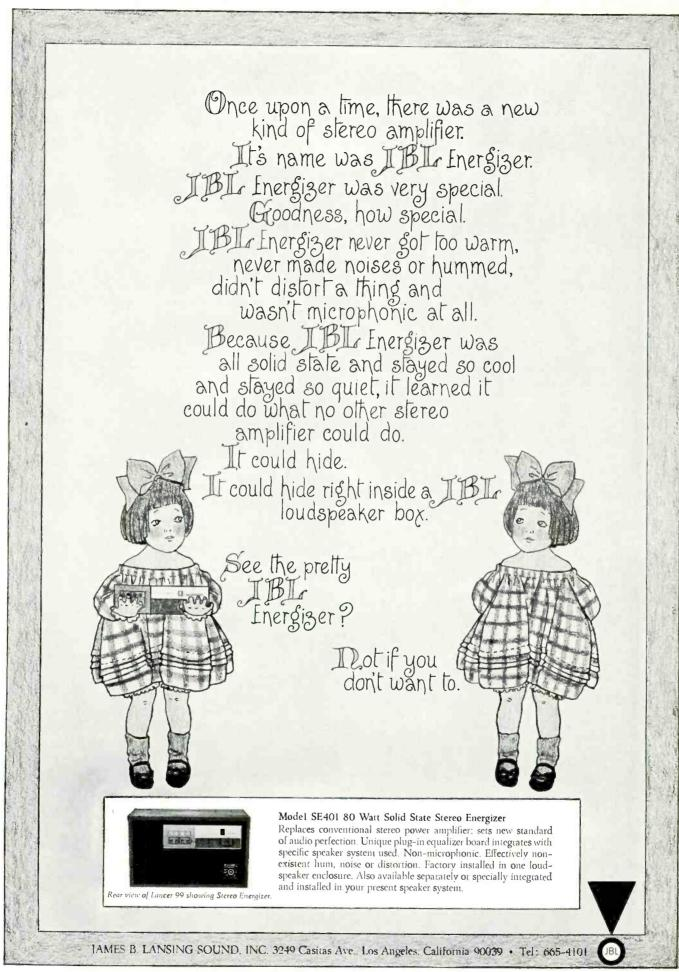
PRODUCT PREVIEW SECTION - TAPE RECORDERS-6





WOL	LEI	VSAK	1980

	R John The State of the State o	10	Speeds	10 0 0 0 0 0 0 0 0 0 0 0 0 0 0 0 0 0 0	Confined of Trailing	0 3000	0011/00/00/	10/0/0/2		Rewill of the	drive F.	N See N	W College of W	I Sund Time	E Seculiario			die in	2 /2 min	11 11 18		W. Jan.	100		
VIKING (Cont'd)	220 Retro- Matic	71/2		E R.	4 S M		T		o belt		7	0.2		99.5		20-25k 3		55	1			yes		meter	automatic reverse
	Matro			P	101		L								no				16	8	15	45		860,00	
	STUDIO 96 Transport		up to 4	any	any		3	2-6 hys		belt	10	0.2		99.5	35	() ====								585.00	transport only, no electronics speeds-7 & 33/4
															no				19	7	121/4	50		and up	15&7 ; 3%& 17
	230 Transport	2 *		any	any		3	4p or	belt	belt	7	0.2		99.5	45				16					200 00	transport only, no electronics;
			to 5					opt							no				16 or 19	8	101/2	22		322,00 and up	s peeds - 1 5 & 7 7 & 3¾; 3¾& 1¾
WOLLENSAK	1288	71/2	1	RPE	4	100) 1	4р	belt	idler	7	0.3			135			48	2	10k	470k	no	3	2 meters	sep.spkrs, 10 x18 x5
		33/4			S M										*	3	3	8	16	13	71/2	23	2-8	259.95	10 ×10 ×5
	1980	7 ¹ /2 3 ³ /2		RPE	4 S	100	1	4p	belt	idler	7	0.3			1 35	40-18k 3	40-13k 3	48	2	10M	470k	110	3	2 meters	snd with snd
					M										2 4×6	1			13	21 ¼	9%6	42	2 8	339.95	
	5150	7/		RPE	2	100) 1		idler	idler	7	0.25	0.3		70	40-17k	50-10k	48	2	10 k	33k	no	3	1 meter	all these models
		33/ 17/ 15/16	8		M			run							4×6				16	7	10	20		149.95	except as ind; all are new 196 models
	5200				4																			2 meters	
	(deck)				M										BO				18	7%	914	18		179.95	
	5 250														2			8	14	7	10	22		2 meters 189,95	
		+-	-	-	-	-	+	-	-	-	+		-	+	4×6			8	10	/	10	66		107,75	
	5280													_	2-6				19	10	101/4	29		219.95	
	5300														sep				20	813/16	10%	٤ 45		279.95	
	7000	12	8 2	E RP	2		t							+	60	40-15	@ 1%		2	10M	1 M			2 neon	stereo tape cartridge, 31/4sq
	(deck)			R.F.	M										no				14	27	141/	32		339.95	
	7100	T	T																						except as ind. all are new 1965 models.
					İ								1		2 4x8			8						399.95	*cartridge
	7200	T			-		T								sep				16	8 1/2	154	43		459.95	change cycle



PRODUCT PREVIEW SECTION - MICROPHONES-1

ALTE	ALTEC M3	ELE(CTRO-	-voic	0		SONOT	DNE DN	1-10				A	MPEX 20	0001	,	SONY NOS	NEUMANN U-6
маг	MODEL	OM / 1/2	O'recil	Tenon wolfe	ion ad	(mering)	See of the state o	L Hou	Tree of the state	E'A S	Wic Onstituting	Comection	Cable Congle, 14	Onno one	Non Suppose	Mount of	\$ 000 00 00 00 00 00 00 00 00 00 00 00 0	NOTES
ALTEC-LANSING	686A		omni			metal	baked enam		70-20k			20		1⅓ ₁₆ d x 3⅓₂	3	neck cord		lavalier
	M30	cond	card	no	Mylar	metal		30-10k ormore	20- <mark>20</mark> k			30		¹ / ₁₆ d × 2 ²⁷ / ₃₂	2	stand	280.00	sep. pwr. supply
AMPEX	701	dyn	omni	no	Mylar	di cst alum	ptd	high	70-10k		perm affxd	6	phone plug	3/4 d x 31/21	6	hand/ stand	9.95	with stand and lavalier
	2001	dyn	omni	no	mylar	alum & plas	tex'd br.stn	high	50-1 5 k			6	II	1½d x 71	8	ii.	34.95	with stand
DYNACO	B&0 50	ribn	fig 8	no	dural	brass	br.chr.	50	30-13k 2.5		s pec	20	none	1% dx 7%1	15	‰ -27	59.95	
	B&0 53	n :	п	n	ш	"	11	h, n, h	TI II		**	"	в	ü		п	69.95	
	B&0 100	0	D	li .	п	ш	11	200	11		DIN	"	п	"	n.	и	89.95	
	B&0 200	- ni	п	p.	"	11	Ü	11	п		н	n	п	1%ed x 10%el	п	п	149.95	stereo microphone
ELECTRO-VOICE	635A	dyn	omni	no	acous alloy	r:etal	br.chr.	150	60-15k 2	149	Cannor	18	none	1 ¹³ / ₃₂ 5 %ei	.6	%-27 adap	49.20	built-in pop filter and windscreen; shockprf.
	676	dyn	card	no l	61	71	",gr or gold	150 hi	40 - 1 5k 3	151 lo 152 hi	Amph	16	none	8¾ × 1¼d	12	13	60.00	slim cardioid; 3-pos bass til integral switch
	664	dyn	card	no	tt	"	n	150 hi	40-15k 3	149 lo 151 hi	В	ii	"	1%d x 7%d	26	" ,	51.00	for exacting PA and recording applications
	619	dyn	omni	no	ıı	11	TV gr	150 hi	70-10k 3	151	none	16 10	none	9%h x 43/4x 41/2	36	desk stad	28,50	push or grip to talk switch with locking feature
	667A	dyn	card	no	n	п.	gray	50 150 25 0	40-10k	150 145 149	Cannor	20	none	6½ d x 9¼1	24	boom or stnd	207.00	professional cardioid; 6 variations of response
GELOSO	M52	dyn	omni	no		metal	br, chr.	250	60-20k		spec	10	none	1" d x	6	1/2 "	55.50	
	M53	0-	n	ď		11	11	45k	3		11	0	11	3 7/81	6	pipe "	. 55.50	same as M52 exc. hi-Z
	M18	dyn		1(34	11	250	н		none	н	п	1" d × 3% I	6	collar		removable cord and holder layalier type
	M19	10		п		"	11	45k	11		"	"	"	"	"			same as M18 exc. hi-Z
	M22	dyn	omni	no		"	11-	250	*11		"	11	"	"	11	1/2" pipe	29.95	cartridge type
NEUMANN	U-64	cond	card	no	Mylar	metal	satin chr.	30/50 150/25		137		_	Cannon	3/4 d x 41/21	3.5	%-27 swvl	360.00	miniature type; switchable 10-db ovld protection
	U-67	cond	card	omni fig 8	Mylar	н	В	п	40-16k	142	supplo	b	li .	21/4d x 77/el	16		460.00	switchable ovld protection; prox. corr. sw; ideal for clo miking
	M-49C	conc	card	cont om-8	Mylar	h	11	ı,	30-15k	139	supple	"	"	3" dx 61/41	29		495.00	internally shock mounted
	KM-56C	cond	card	omni fig 8	Mylar		н	11-	n	11	supple	"	16 **	% "dx 6"l	5	0	460.00	miniature type; M-S ster. susp. accy available.

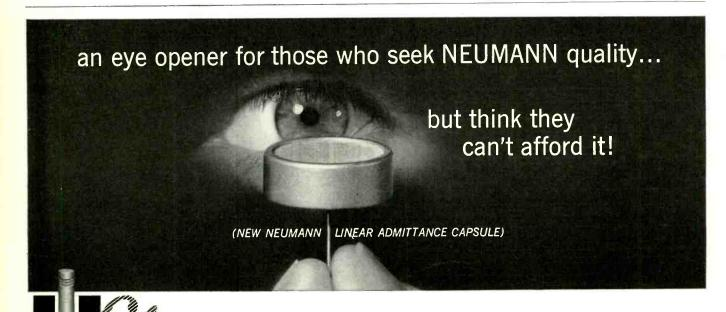
AUDIO • AUGUST, 1965

PRODUCT PREVIEW SECTION - MICROPHONES-2

RESLO RBT/H	s	HURE	E 545	-					PML	EC-6:	SENN MKH 4		2000					
						4				[,Z,]	2	775						SYNCHRON AU-7a
MANUFACTURER	John State of the	ON /	2000	Patter onal	is all and the second of the s	Material Maria	25 (18) 25	/ / lests:///	Sentine, ohms	1 1 1 1 1 1 1 1 1 1 1 1 1 1 1 1 1 1 1	A Sensitivity	luc come	Cable lenging, II.	Spe plug	Olinensions	Weight, Oc.	"emoning Price	NOTES
NORELCO	D-119ES	dyr	card	no	Myla	r meta		200	40-16k		Canno				7		69.00	
	D-12	dyr	card	no	Mylai	r iii	11	п	11	148		15	none	5 % x 21/8 x	1	7	99.00	
	C-12A	cor	omr	1i	Myla	r "	pl pl	13	20-20k 2	136	Canno	on 66	Cannor	2 1/8		10.	480.00	
	DX-11	dyn	fig 8		Myla	r plas		200 hi	50-15k 3.5	146 130		15	none			16	130.00	built-in reverb., controllable
PML .	KK-61	con	d Omn	no	Mylai	meta	satın chr.	l ,m ,h	30-18k 3	-70	none	10	none	1½16 d x 21½16	1.2	5 %-27	99.50	requires pwr supply; lo-Z ar balanced; hi-Z unbal.
	EC-61	COII	d card	no	10	II		- 0	11	ū	-m	len	-	u	i ii	- 11	99.50	same as KK-61 exc. pattern
	D44HL	dyn	card	no	PVC		bik anod	200 hi	60-16k 2.5	-71	"	13	"	3/4 d x x 5	5	0	-	built-in wind scr; Z varied by
	RD 36	dyn	card	110	п	В	satchr & blk	II.	30-20k 5	-74	, m	18	M	1½x 4½	5.1	.11	89.50	fur, with flex, gooseneck Z chgd by cable
	TC6	con	card	no	Mylar		blk & silver	200	30-20k 2.5	-60	: 0	0	0	1d x 73/4"	14.	3 "	295.00	Built-in s/s pwr supply rechargeable
RESLO	CR2	ribn	card	*	dural	metal	satchr & gray	30/50 hi	60-16k +4,-5	150	spec	18	none	1.5 x 2½ x 4.5	9	%-27	50.00	also avail other finishes *all are adjustable by means
	RBT/H	11	fig 8	*	0	п	satin chr	-11	30-16k 3	148	10-	10	- 31	1.5× 1.5× 2		-11	50.00	of damping for close talking or high-quality speech work, with some cardioid effect
	VRT	п,	n	æ	0	1 11	ji.	300	40-16k	155	1 0	V=13.	D.	11.	9	0	75.00	new models; not same as Celeste, Symphony, etc.
	SR1	0.	0	4	D	EI	flor brnze	2 50 / 300	30- 2 0k	147	10.	11	0	1.5× 1.5×	11	ii	112.50	
	PR/H	11		*	Ir	0	satin chr	30/50 hi	50-15k 5	150	iv.	n	U.	6		ni T	43.50	
SENNHEISER	MD407	dyn	card	no	płas	plas &	dk gry & chr	200 hi	100-12k	-56	none or ph	5	ph plg	3×2 ×1.5	9	*	32,00	*self standing & thread forhome tape recorders
	MD403	dyn	card	no	11	metal	brsh Chr	200 80k	80-12k 3	-56	none or ph	5	ph p1g	3.5 x 2.2 x	11	*	41.50	
	MD21	dyn	omni	no	plas	metal	chr& tacq	200	50-15k	-53	Tuchel	5	none	1.5 4.7 x 1.8 x 1.8	9,2	*	57.00	*thread or gooseneck for TV news recording
SHARPE	FM-2T								20-20k			no		2.5			34.50	cordless FM transmitter
	HAM-301	dyn							60 - 1 5k		spec						21.00	40 db noise cancellation
SHURE	545	dyn	card	no	Dura-	metal	chr& blk	150 hi	50-15k	149 151	Amph MC4	18	rione	1¼ d ×5%s	9.6	5%-27 **	51.00	* Shure "Duracoustic" ** swivel adapter incl.*
	55 \$ W	dyn	ultra card	по	spec alloy	di est Zn	satin chr	ול, ווע ו	50-15k	149 153	Amph MC3	18	none	7 % × 2 ½ 6 × 3 ½ 6	26	%-27	51.00	has 3-way Z sw + on/off sw. mod. 55S w/o sws.
	578\$	dyn	omni	no	Dura -	steel	satin chr	50/250 hi	50-15k	151 155	Cann	18	none	3/4d x 93/16	13	ji .	54.00	permanent swivel mount with on/off sw
	550\$	dyn	omni.	no	Dura-	metal	satin chr	11	50- 15k	149	Amph MC3	18	none	1½ d ×41% ×6½	15	σ :	41.40	0
	580SA 580SB	dyn	card	110	Dura-	di cst	" & blk	hi Io	50-11k	155 152	att. cable	15	none	113/1ed × 6%	22	п	31.20	on/off sw built in 580SA matched for stereo, \$70.80/pr

PRODUCT PREVIEW SECTION - MICROPHONES-3

MANUFACTURER	MODEL	0.	on for	Ten chons	O'allem adj.	Seriagin C.S.	External finemas	In As I	Freq. Fee ohms	EL 3/2	Wic Sensitivity	Compect	Cable length, 14	Spe Pling	W sions	Mount, 02.	Price Price	NOTES
SONOTONE	CM-10A	cer	omni	110	alum	metal	br.		50-12k	156		7	phone	1%6d ×51/41	71/2	hand held	18.40	desk-stand, lavalier
	CM-1050 WR	cer	omni	110	ь	13	0	M	50 -1 0k	163		7	111	n	7 1/2		19.45	
	CM-30	cer	omni	110	11	plas	gray	1 M	60-7k	160		6 cord	110116	2 ½ x 3½	6	ū	14.70	spot pushbutton sw. hang-up button
	DM-10	dyn	Omi	no	Mylar	metal	br. chr.	10k	60-16k	153		7	phone plug	1916d ×51/4	8	17	24.50	desk-stand lavalier; 600 & 50k ohms avail.
	DM-70	dyn	omni	110	Mylar	metal	br. chr.	10k	60-15k	153		7	11	19/16(1 × 4 ½ i	5	"	32.50	desk-stand lavalier; 200,600,& 50k avail.
SONY	C-37A	cond	omn i uni	yes	poly	metal	br. chr. satın gr	50 250	20-18k 2	- 52	spec	2	spec	1 ¹ / ₁₆ ×5 ¹ / ₁₆	16	5/8-27	295.00	with carrying case & power supply
	CR-5	cond	omni	110	metal	metal	flat bik.	hi	80-10k 2	l v.	spec	18	-	3/ ₄ × 2 1/ ₂	19,2	none	375.00	wireless mike; price incl. 8-tube FM rec. & carry cas
	F-91	dyn	OHIH	110	poly	alum	br .chr, &flblk	k	40-18k 3	150	spec	18	none	1916/d x 113/4	5	5/ ₈ - 27	149.50	* available 150, 250, or 10k ohios out, sw. selected
SYNCRON	AU-7a	cond	card	110	Mylar	alum	beige nickel	50 200	40-20k 3	142	spec	20	нопе	1 % 9 3/4	23	%-2 7	169.50	transistorized, self-cont. battery powered
LTV UNIVERSITY	ATTACHE	dyn	card	110	unilar	alum	flt blk anod	150	50-15k	151	built-	15	попе	1½6d x 3½6	8	lav.	39.95	
	8000	dyn	card	110	ii.	zamac 3	br. chr.	250 hi	70-15k	151	Cann	15	none	1 ²³ / ₃₂ d × 6 3/8	16	100	29.95	supp, with stand adapter for ½" pipe, shock mtd.
	8100	dyn	card	no	i i	13	п		п	154	ii .	15	0	-11	17		31.50	
	2000	dyn	omni	110	15	11	15	11	50-14k	143	built-	15	11	15/32 d × 6	26	n	23.10	
	1000	dyn	card	no	D	41	31	l, m, h	30-16k	147	11	18	11	1¾ d x 81¾16	38	all'	81.00	
VEGA	Vega 20 Vega 22	cond	omni	no	Mylar	alum	blk vinyl & alum	l,m, h	20-20k 2.5	157	none	20	Cann	%a x 5	6	std swvl	185.00 315.00	reqs. sep, pwr supply stereo - 2 mics & dual p.s.
	Vega-Mike	dyn	omni	110	Mylar	alum	dk. gry enamel	hi or lo	80-14k	140	wire- ess	none	*	1 d x5	71/2	lav *	546.90	price incl. Vega FM recvr; operates in 25-45mc band * or hand held.



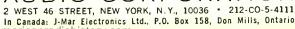
Once again, NEUMANN proves its leadership! The linear admittance capsule...a new condenser element concept two years in development ends usual cardioid mid-range deficiency for non-centered sound sources. This important inportation is enhanced by another exciting feature.

NELIMANN quality at new lower prices. Six U-64's from 6-way

NEUMANN CARDIOID CONDENSER MICROPHONE

innovation is enhanced by another exciting feature... NEUMANN quality at new lower prices. Six U-64's from 6-way power supply—\$260 per mike, dual/stereo system—\$310 per mike, single system—\$360. For any cardioid application the U-64 is the best answer and your best buy! Ask your franchised dealer for a demonstration or contact:







© 1965 GAC

PRODUCT PREVIEW SECTION - HEADPHONES



KNIGHT KN-875



LAFAYETTE 767



KOSS PRO-4



PML D-42



SHARPE HA-10






TELEX ST-10

MANUFACTI	JRER /	W J		14 6/82	To more dence	Source school	Sensitivity	mus omo	may to man to the	Distortion, 22	1.96/100	Jona les	meining!, it	NOTES
AMPEX	470	dyn			8	-	-	-	-	3-cct plug		24		
	471	dyn	40-15k	8	8					11		24	37.95	incl. ster. bal. cont at headset
KNIGHT	KN-87	5 ster	20-16k	4/	, -,	110	120	5w	2,5	3-cct plug	8	16	14.95	foam
	KN-87	ster	16-16k	3/ 16	4,8,16	105	120	2w	2	0	8	13	19.95	poly-foam
KOSS	PR0-4	dyn	30-20k	50	4,8,16		120	lw	1	3-cct	8	19	45.00	fluid-filled cushions
	SP-3X	dyn	10-15k	4	4,8,16		143	10	1	и	8	15	24.95	extremely sensitive
	SP-5N	dyn	10-15k	5.3	4,8,16		143	10	ļ	- 0_	8	12	-	
	SP-5SN	dyn	10-15k	5.3	4,8,16		143	10	1	Tu I	8	12	24.95	for use w/ elec organ
	SP-5VV	dyn	10-15k	5.3	4,8,16		143	10	1	2-"	8	12	24.95	
LAFAYETTE	767	dyn	30-15k	8	4,8,16	2 mv				3-cct plug	6	11 1/4	11.88	foam ear pads; incl overl'd jotn box
NORELCO	K-50	dyn	20-20k	75 400	4,8,16		127		1				22.50	
PML	D-42	dyn	30-20k	200	8,15	300		0.25 v.	2	none	6	6.3	24.95	det. ear pads; can be washed for sanitizing
PIONEER	SE-2P	dyn	25-10k 6	16	4-16	500				3-cct	6	16		foam ear pads
	SE-2P 2-way	dyn	30-18k 6	16	4-16	125				0	6	16		air-cushioned
HARPE	НА-8	dyn	20-15k	8	8		120	2	2	3-cct plug	6	14	24.50	foam ear pads
	HA-10	dyn	30-15k	8	8		138	2	2	" "	6	22	43.50	liquid seals
	CM-4	dyn	20-20k	8	8		110	2	3	11	6	14	14.50	molded soft vinyl ear pads
UPEREX	ST-PRO	dyn cer	40-22k	16	4,8,16	30	125	2		3-cct plug	7	15	50.00	soft vinyl-foam pads 2-way; tweeter is cer
	ST-M	dyn cer	40-18k	16	4,8,16	20	125	2		76	7	15	29.95	п п
	ST-S	dyn	40-15k	16	4,8,16	20	125	2		d d	7	14	24.95	soft vinyl-foam pads
	SX-800	dyn	40-15k	16	4,8,16	15	110	0.5		11	7	5	21.95	11 (1
	SX-700	dyn	40-15k	16	4,8,16	15	110	0.5		ы	7	6	22.95	n 11
ELEX	ST-10	dyn	16-15k 12	45	3.2-16	1*	124	2	-	3-cct plug	8	12		* for 95 db SPL soft ear pads
	ST-20	dyn	16-15k	45	3.2-16	Įi.	125	2	3		8	12	29.15	integral vol. cont. on each ear cup
	HDP-	dyn	30-15k	45	3.2-16	11	120	1	3	11	В	12	24.95	

how good can an amplifier get

New **Futterman** Model H-3 OTL Stereo Twin-50

Consider a vacuum tube power amplifier so "good" it can readily prove its absolute superiority over any other (whether tube or transistor) on the market today...Indeed, an amplifier so "good" that the line between physical limitation and theoretical perfection is, for all practical purposes, erased. In short, consider the revolutionary new Futterman Model H-3.



With a frequency response of +0, -0.5 db from 5 to 90,000 cps and -3 db at 200 Kc...with harmonic and intermodulation distortion so close to zero that it is virtually unmeasurable...with a signal-to-noise level that is better than 90 db below 50 watts...with an unprecedented damping factor of 200...with a square wave response that has never been approached by another amplifier...with a unique with a square wave response that has never been approached by another amplifier...with a unique patented tube circuit that does not require the distortion-producing transformers that are integral to all conventional amplifiers... with a built in stability that is absolute proof against the severest of load configurations and conditions...with a power output very conservatively rated at 50 watts RMS per channel (15 or 16 ohm load)...with all this, the new Model H-3 is truly the ultimate amplifier. Quality construction is basic to the Model H-3. Every component and part is made in the U.S. and is of the highest grade obtainable. Meticulous care is taken in the fabrication and testing of each H-3 amplifier and each is backed (except for tubes) by a full two year warranty.


The price (incl. cage): \$288.

For further details, write:

Dealer inquiries invited

harvard electronics co. 693 BROADWAY, N.Y., N.Y. 10012







MINIATURE SOCKETS

MINIATURE SOCKETS
SHIELDED AND UNSHIELDED







































Sound
control boxes.
Complete with
volume control and
driver units. With
acoustical headset.
As engineered and
manufactured for
a major American airline.

RYE SOUND CORPORATION . 125 SPENCER PLACE, MAMARONECK, N.Y. 10544

MISCELLANEOUS-1

ACOUSTIC RESEARCH

Speaker Sland

2-shelf stand, 29" fligh x 30^{1} , 2" wide, in malpogany, birch, walnut, cherry. Unassembled.

Price - \$30.00

Speaker Base

11" high, in oiled walmit or unfinished. Price - \$ 7.50

Needle Force Gauge

Balance-type gauge, with weights to $^{1}4$ gm. Accuracy within $^{2}5\%$. Price $^{-}51.00$

AMPEX

Blank Recording Tapes

500 Series: Regular Oxide; 600', 900', 1200', 1800', and 2400' lengths, 0.5- to 1.5-mil Mylar. Prices — \$ 2.65 to \$ 9.50

Slow-speed Recording Oxide, 1200', 1800', 2400' lengths, 0.5 to 0.5 Mylar. Prices -\$ 4.75 to \$10.75.

900 Series: ranges from 150° 1.5-mil reel at 65c to 2400° 0.5-mil reel at \$7.95, in both Mylar and acetate bases. Other lengths are: 225°, 300°, 600°, 900°, 1200°, and 2400°

Recording Accessory Kit. Includes head demagnetizer, head cleaner, tape splicer, splicing tape, leader tape, and cotton swabs. Price - \$22.50.

Slide Projector Actuator, Model 100. Designed for use with Ampex 2000 and 1100 tape recorders and inajor makes of automatic 35-imm slide projectors. Pricer==12.95. Adds immsic and narration with automatic slide changing for slide shows.

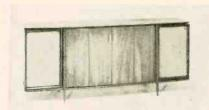
AUDIO DEVICES New Formula-10 All-Purpose Audiotape

This new-formula Audiotape offers numerous advantages and improvements in magnetic performance. Above all, they are completely compatible, permitting easy interchangeability without making machine adjustments.

New Formula-15 Low-Noise Audiotape

This new "low-noise" Audiotape is marque in that it not only provides excellent low-noise characteristics, but also does not sacrifice those characteristics necessary for critical professional secondum.

Prices - on application from dealers and distributors



AUDIO ORIGINALS

Component Cabinetry

Large selection of shelf-type and floor-standing equipment and speaker cabinets in many popular styles and finishes. Prices range from \$79.50 to \$329.95

ELECTRO-VOICE XT-1 Stereo Mixer Transformer

Combines stereo channels to mono for center channel or remote mono loudspeaker. Price - \$16.50.

 $\frac{\text{KD6A Anstocrat Enclosure Kit. Walnut exterior, folded-hom kit, for 12-in speakers and "building-hlock" mid- and high frequency speaker combinations. Size = <math display="inline">29^{1}/2$ " high x 19" wide x 15 %" deep. Price = 560.00.

KD10 Equipment Enclosure Kit. $29^1/2^n$ high x 21^n wide x 18^14^n deep, with adjustable shelf for electronics; lift top and front-opening doors. Price - \$75.00

BB1 VHF Building Block Kit. Includes T35 tweeter, X36 crossover network, wiring harness, and AT37 level control. For use with high-quality 16-ohm woofers. Price — \$44.00.

BB4 Midrange Building Block Kit. Includes T25A driver, X8 crossiver network, wiring harness, and A137 level control. Price — \$108.00.



BARZII AY

Component Cabinet Kit, Model 18

Consists of 1 equipment cabinet kit and two speaker enclosure kits in orled-walnut finish. Assemble in 4-6 hours, using only Phillips-type screwdriver. Prices: 5299.00 complete. Equipment cabinet only, \$179.00; Speaker pair, \$120.00. Other kit and assembled designs available.

CRSIARS

Test Record - Seven Steps to

Better Listening: includes L-R identification, speaker phasing and balance, tone-control setting, buzz and rattle identification, and tracking study. Requires no instruments or technical knowledge. Detailed operating booklet by E. T. Canby is included. Price — \$5.00.

THE FINNEY COMPANY

FM Antennas

FINCO Model FM-46 Broadband (88-108 mc) Twin driven, wide-spaced, 6-element, 300-ohm antenna with very high front to back ratio. Up to 9.6 db gain across FM band. Pre-assembled with snap-out self-aligning sleeved elements. 7'9' square boom, 55½" timing radius. Gold Corodized. Price — \$24.90.

FINCO Model FM-5 Broadband. Similar to above, but with 10 clements and 11.6 db gain. 10 square supported boom, and 70" turning radius. Pri ce — \$36.35.

FINCO Model FMSL "Stereolog Broarlband," 10 elements, with 5-element multiple drive. 4 directors, 1 reflector, narrow pattern. Up to 11.0 db gain. Same size as FM-5. Price—S 39.95.

FINCO Model FMSL-12. As above, but with 12 elements; 6 directors, 1 reflector; up to 12 db gain. 13° square splft boom with tube supports, 87'' tunting radius. Price, 549.95.

FM Band-Pass Filter, FINCO Model 3007. Passes only FM band Trequencies with less than 1 dh loss. Effective in eliminating interference to FM reception caused by TV, radio analteurs, CB, auto ignition, fluorescent lights, etc. Price — \$6.95.

ISHER K-10 Spacexpander (Reverberator)

May be used with mono and stereo preamps and power amps, integrated amplifiers, receivers, and tape recorders to create controlled reverberation. Delay time, 33 milliseconds; decay time, 2 secs (@ 300 cps. Input voltage range, 0.2 to 5 volts. Input Z, 250-k olms; output Z, 2000 olms. Unity galn. Hum level, 80 db below 2.5 volts. Price — \$79.50

ELOSO Microphone Accessories

Flexible appsencek interophone supports, noiseless. Models $16,9^{12}/2^{\circ}$ long, 11.95; F8, $14^{1}/2^{\circ}$ long, 11.95; F8, $14^{1}/2^{\circ}$ long, 11.95; F7, 12° long, with on/off switch, 11.95; F9, 11° long, with on/off switch, 11.95; F9, 11° long, with on/off

Dual Mike Holder, for either directional or non-directional microphones or both, Model SD87, \$12.75.

Mike Mixer, for 4 microphone inputs, in portable case, for either 110 or 240 v. Model G300V, \$131.95.

Floor Stand. All steel, 3-legged triangular base, brushed chrome finish, friction grip; extends to 5'. Model B92, \$19.95.

Desk Stands. As above, extends to 21. Model B82, \$17.95.
Model B80/CR, 3" high, chrome stand with mbber edge, \$4.45.
GREENTREE ELECTRONICS "AMERICAN" Tape

Standard Series, Acetate base, $1^{1}/2$ and 1 mil; lengths of 150 to 7200 ft., 60c to \$24.50. Mylar base, $1^{1}/2$, 1, and 1/2 mil, lengths of 300 to 7200 ft., \$1.25 to \$18.75.

Professional Length Series, Acetate and Mylar, lengths of 600 to 3600 ft. Only complete line of long-playing tapes.

Low-Noise Slow-Speed Series, Acetate any Mylar bases, full line in lengths from 600 to 2400 ft.

www americanaradiohistory com

Circle 136 on Reader Service Card ▶

Pinnacle of SOUND imagery!

Systems

Sound

Hi-Fi/Stereo

From the traditional house of sound comes the fabulous HERITAGE SERIES of sound systems, UTAH has a tradition of producing the finest quality speakers and cabinets and this new series is part of that heritage. Both bookshelf and console models set new standards in total quality. Each high styled cabinet is individually assembled. Tweeters have a "double shell" construction with fiberglass between the chassis and outside cover to minimize reflections. High flux density and a special cone clamping technique contribute toward the high efficiency. Woofers have massive Alnico V magnetic circuits and large diameter voice coils for effortless reproduction. Utah's cross-over networks are tailored to the reproducers and enclosures for best system "balance" and minimum distortion.



Heritage | Bookshelf Model 3-speaker system 12" woofer 2-5" tweeters

Heritage II For the expert connaisseur 4-speaker system Frequency response: 25/20,000 cms Power handling: 50 wetts





Heritage III
A new level of
music enjoyment
8-speaker system
Frequency response;
20/20,000 cps
Power handling:
80 watts

Write or call for complete information

why w utah

choosing hi-fi equipment?



Amid superlatives, the gimmicks, specifications and the gadgets, don't lose sight of the object of it all . . . for the closest approach to the original sound



Write direct to
Acoustical Manufacturing
Company Ltd.,
Huntingdon, Hunts,
England. or ask your own Hi-Fi dealer for full details

PRODUCT PREVIEW SECTION -

MISCELLANEOUS-2

. HARTLEY

Crossover Network

Two-stage crossover network, for woofer and midrange tweeter, f_c is 350 cps, with 12-db droop; employs 2 capacitors and 2 inductances. Model 350, Price \$40.00.



IME MAGNETICS

Fits any cabinet and minimizes thermal drift and adds to life of equipment by improving component life. Rugged metal housing acts as efficient heat slink, adds to motor and bearing life. 115-volts a.c., 0.1 amps. Exhausts air 10 to 20 times per-minute from average enclosure. Supplied with mounting kit and instructions for universal mounting system. Price — \$14.85.

INTERNATIONAL ELECTRONICS CORP Muliard Tubes

Supplied In matched pairs to ensure proper balance in the output stages, of power amplifiers and thus enhancing reproduction quality in your home system, these Mullard Tubes are ideal replacements. Matched pairs are available in all popular types, ranging in price from \$5.00 per pair for EL90's to \$2.39 0 for KT88's. Order from your dealer, using the softix "MP" to the tube type to indicate matched pair.

JFD ELECTRONICS

FM Antennas and Accessory Equipment

Model LPL-FM10 Log Periodic FM Antenna. Ten elements, including 5 driven cells and 5 co-linear directors provide gain up to 41% better than the best 10-element Yagi. Narrow beam width of 37,59 and front-to-back ratio of 26 dh, coupled with a VSWR of 1.5.1, gives superior performance. Gold-arodized protective finish. Impedance, 300 dims. Pripe — \$49,95 list.

Model FT-1 FM Signal Booster, Outdoor type. Separate 5/5 raggedized amplifier may be mounted on antenna boost or mast; powered by low voltage through lead-in wire from Indoor power supply. Provides output for two FM timers at gain of 16 db and noise figure of 5.3 db. Maximum input signal, 45,000 microvolts; maximum output signal, 292,500 microvolts. Price — \$34.95 list.

Model EF-1 FM Signal Booster, Indoor type. Transistor amplifer with output for 1 300-ohn timer, provides extra signal required for stereo multiplex reception. Price — \$17.95 list.

All-Directional FM "5" Antennas. Three models: AFM400, with mof mount kit, \$11.95 ltst; AFM450, with add-on kit for existing TV antennas, \$6.95 list, AFM475, same as AFM450 list 50 ft 300-ohn lead-up and standoffs. Price = \$8.95 list.



"Quick-See" Record and Tape Storage

Model A-100 "Quick-See" File provides for 100 121 in. LP albums \$13.95. Other models hold from 50 to 125 albums — prices range from \$7.95 to \$16.95.

Model E-1 Record Storage Cabinet. .2214 high, 32" wide, and 16" deep, \$54.95. Other models available.



That's what our British friends call an equalizer and, we too, think it is a very appropriate name. Today's recording demands continually specify curve bending for almost every channel. And, the 1½" narrow FAIRCHILD Curve Bender (equalizer) offers complete flexibility. Unit includes five equalization points at 4, 6, 8, 10 and 15 kc with a maximum boost or rolloff of 10 db in 5 steps. The FAIRCHILD Curve Bender also has low end equalization using a maximum of 10 db boost or rolloff in 5 steps. Easy to install . . . passive. The FAIRCHILD Equalizer can be the difference between a hit or miss in recording sessions.

An Integra/Series Component-Model 664 Price: \$145.00

For complete details write

RECORDING EQUIPMENT CORPORATION 10-40 45th Ave., Long sland City 1, N.Y.

Circle 154 on Reader Service Card

Whoo!



You!

Have a checkup Send a check

to CANCER C/O Postmaster

AMERICAN CANCER SOCIETY

PRODUCT PREVIEW SECTION -

MISCELLANEOUS-3



KINEMATIX, INC.

Wireless Microphone; Accessories.

Imp II Wireless Microphone, Model KX-221. Ideal for churches and paging systems. Frequency range, 88-108 mc, tunable; no Itemse required. Response from 20-20k-cps. Price -5.39.95.

Model VX-400 Verbamatix Car Reverb. Easy installation and operation. Has % reverberation control and fader. No drilling to install; includes 7-oz. ceramic speaker with grille. Price - \$49.95.

Model KX-4000 Voice-Matic voice-operated relay. Capable of controlling devices or appliances by voice command. Optional delay feature available. Excellent for voice-operated tape recorder. Price — \$24.95.

Multipath Indicator

CR tibe displays signal strength, center channel, stereo separation, phase, and multipath interference. Vert. sensitivity, $0.37\,\text{v/in.}$; hor. sensitivity, $0.27\,\text{v/in.}$; $15^5/8^\circ$ wide, $5^1/8^\circ$ high, $11^1/2^\circ$ deep. Employs 3RP-1 CRT. easily connected to McIntosh timers and receivers and others.

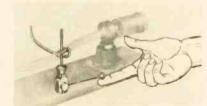


MULTICORE

Available in numerous types of alloys and in all éauges, and in various packaging, ranging from the Easy Dispenser at 69c through 1-lb. packs and 7-lb. reelsfor large users. (This reel should last the average hi fi hobbyist for five years.) Savbit alloy contains copper, protects soldering Iron tip.

Spark Injector

Not a typical lil fi product, but giyes high fidelity performance to your automobile. A transistorized lguition system which provides increased spark energy at high speeds for greater efficiency and power, 110% accrase in spark energy at 4000 r.p.m., 75,000-mile point life, increased gas mileage. Price — \$49.95 for cars with negative ground. Also available for positive ground as used In most European sports cars, \$59.95.



"Hi-Jack" Record Cueing Device

Pennits raising and lowering the ann on a manual turntable pneumatically without touching the ann itself. Saves records and styli, and facilitates accurate cueing. Price $-\,510.00$.

Tape Accessories

Colored Leader and Timing Tape. 1/4 In. x 150 ft., in various colors, Price - \$1.10.

Tape Indexing Flags. Apply onto tape to locate selections Instantly; various colors) 11/2-m1 Mylar. Price, pkg., - \$1.00

Triple-Play Recording Tape. New magnetic oxide provides excellent frequency response. $\frac{1}{2}$ -mil by 2400 ft, on $5^{\frac{3}{4}}$ 4-in recl., Price — \$6.96.

Only OKI

has a complete lightweight solid-state portable stereo tape system under 25 lbs.



Only

has 2 unique detachable two-way speaker systems for true stereo sound.



Only OKI 555

plays so great, weighs so little!

Guaranteed for one full year!

And its price is less than you'd expect to pay. \$349.95*.

Oki has a fine choice of other solid state tape recorders, starting at \$129.95*. See and hear them now at your Oki dealer.

manufacturer's suggested list price tone year parts, 6 months labor

ARRã	OKI	ANCELLOR	
		tronics, Inc.	ersev
Name			_
Address_			_
City	State	Zip	

Circle 137 on Reader Service Card

FROM ANY ANGLE
....IF YOU'RE LOOKING FOR
PERFORMANCE, ECONOMY, LUXURY,
DEPENDABILITY AND TRUE
DOLLAR FOR DOLLAR VALUE





MODEL TK-80 SOLID STATE FM 80 WATTS MULTIPLEX RECEIVER

automatic
 silicon power transistors
 unsurpassed wide frequency range
 front-panel switching for 2 stereo speaker sets and earphones
 automatic mono-stereo indicator
 inter-station muting
 \$339.95

model KT-10

ALL SOLID STATE AM/FM 40 WATTS RECEIVER

automatic silent switching

• automatic instant mono/

stereo indicator • automatic protection circuit • direct tape monitor • FM AFC

control • front-panel stereo headset jack • \$269.95

model KW-55A

AM/FM STEREO MULTIPLEX
RECEIVER

• total 40 watts • silent automatic electronic switching

 automatic stereo indicator • nuvistor cascode front-end with 1.8 microvolts • 4 I.F. stages, 3 limiters, wideband ratio detector • \$219.95



MODEL KW-44

AM/FM STEREO
MULTIPLEX RECEIVER

total 28 watts
 exclusive FM stereo monitor
 4 FM I.F. stages, 3 noise limiters, wideband ratio detector
 FM automatic frequency control

pinpoint tuning meter • \$179.95

We invite you to find out about all of our quality Receivers, Tuners and Amplifiers from the low-cost economy models to luxury solid state. Visit your nearest Kenwood Franchised dealer or write for a complimentary brochure.



New York Office: 212 Fifth Ave., New York, N.Y. 10010, Murray Hill 3-1115 Los Angeles Office: 3700 So. Broadway Pl., Los Angeles, Calif. 90007, ADams 2-7217

PRODUCT PREVIEW SECTION -

MISCELLANEOUS-4

RACON

Microphone Stands

 $\frac{\text{Model MS-1C Microphone Floor Stand.}}{\text{to 65"}}, \text{ base diameter, } 10^{1}/2^{\circ}, \text{ Chrome plated base and tubes;}}$ weight, 13 lbs. Price - 58.70; Model MS-1, same except has gray wrinkle base, \$6.90.

Model MS-1HC Microphone Floor Stand. Heavy-duty model, adjustable from 37 to 66 in.; base diameter, 12^14° . largest and lieaviest so as to support heavy loads; weight, 16 lbs. Price -513.20.

 $\frac{Model\ MS-2C\ Microphone\ Desk\ Stand}{from\ 6\ to\ 13\ in.\ Base\ diameter,\ 6\ in,\ Chrome\ plated\ base\ and\ tubes;\ weight,\ 2\\dagger_2\ Bs.\ Price\ -$$S.70$. Model\ MS-2,\ same\ except\ has\ gray\ wrinkle\ base,\ 3.60.}$

Model MS-3613C Microphone Table Stand. Complete with 13" flexible gooseneck on 8-in. base; all chrome-plated; weigh 6 lbs. Price = 56,90. MS3613, same except has gray base, \$5.10. Gooseneck is flexible enough to permit microphone to be turned and placed in any position.

 $\label{eq:model_MC-2_Microphone_Swive} \begin{tabular}{ll} Model MC-2 & Microphone Swive| Boom. Swive| Sand tilts so as to project microphone at any angle, 31^n from stand; wing-nut adjustment; can be used on any desk or floor stand. Chrome plated, with adjustable counterbalance; weight, $3^1/2$ lbs. Price $-$$5.10. \end{tabular}$



ROBINS

Record and Tape Aids

TK-9 Tape Editing Workshop. Includes two tape rewind arms, deluxe splicer, and splicing tape -- all on base. Provides a complete splicing and editing system. Base has tape-timing scale. Price — \$24.00.

Phono and Record Care Kit, PK-10. Includes stylus microscope foam turntable mat, strobe and light kit, stylus-force gauge, record covers, and record cleaning kit. Price - \$16.65.

Bulk Tape Eraser, ME-99. Erases to 6 db below normal erasehead levels. Operates on 115-v. a.c.; UL approved; Price — \$43.50

Tape Splicer, TS-8D. Windows to indicate cut and trim Position trims slight waist into tape. Furnished complete with 100-in. roll or splicing tape. Price - \$12.75. Six other types of splicers are available; various prices.



ROTRON

Whisper Fan Kit

Measuring only $1^1/2^n$ deep and $4^11/16^n$ square, this fan can exhaust 65 cu. ft. of air per minute from your equipment enclosure, thus ensuring cooler operation and longer component life as well as reduced drift in tuners. Low noise level of only 18 db makes it essentially madible in average installation. Complete with installation instructions. Price - \$14.85.

"SCOTCH" TAPE

hree New Series

"Dynarange" Series tape. Provides brilliant recordings at half the normal recording speed. Use only half as much tape with no loss in fidelity. Type 201, 600 ft. on 5" reel, \$2.80; 1200 ft. on 7" reel, \$4.40. Type 202, in same lengths and reel sizes, \$2.85 and \$5.10, respectively. Type 203, 900 ft. on 5" reel, \$4.25; 1800 ft. on 7"reel, \$7.35.

"Living Letters" Tapes. Three tape oengths available for a variety of uses, including business and personal correspondence. Plastic container provides excellent re-useable mailer or dust-free storage unit. Extra address labels also available. 3" reels, standard 111 tape, 150 ft., 90c, Double length, 300 ft., (200 tape), \$1.85; Triple length, 600 ft., (290 tape), \$2.95.

No. 290 Triple Length tape. Maximum playing time for each reel size. Especially suitable for continuous recording of lengthy conferences, meetings, conventions. On \$\frac{1}{2}\$-mil tensifized polyester backing, 1800 ft. on 5" reel, \$6.95; 3600 ft. on 7" reel, \$11.95.

MISCELLANEOUS-5



SHURE

Accessorie

Model SA-1 "Solo-Phone!— stereo headphone amplifier. Tansistorized milit has imputs for magnetic phono, tuner, or tape; outputs for 2 sets of headphones. On/off switch also controls an a.c receptacle. Price — \$45.00 net.

Models M61-1 and M61-3 transistorized stereo preamps. Furnish voltage gain to permit use of magnetic cartridges into cepanic inputs. Also for microphones and tape-head inputs, with switch to select correct equalization — RIAA, mic, or NAB. Model 61-1 operates on 120-y. a.c. line, Model M61-3 operates on 30-y. battery (included). Gain: RIAA, 46 db; tape head (NAB) 41 db; mic, 63 db. Price — M61-1, \$30.25; Model M61-3, \$29.15.

Model \$39-A Vibration Isolation increphene stand. Designed for footlight area of stage and wherever vibration is a problem. Accommodates all Shure increphenes. Ideal for remote broadcasting, conference tables, sporting events, and so on. Price — \$15.00.

Model A95-A Cable-Tyne Transformer. Matches 30/50 and 150/250-ohm sources to high-impedance inputs over frequency range of 20-20k cps. Magnetic shield case, 3/4" dia, and 21/2" long. Complete with Cannon X2-3-11 and MC-1 connectors. Price ~ \$10.50.

SONY

PR-150 Magnetic Tape, 1-mil polyester tape with extra heavy Soni-Oxicoat for full-frequency recording. Sony Lubi-Cushion impresented through coating for optimum head tubrication, Available 1800-, 900-, and 450-ft, rolls and 3-in, marlers.

<u>DR-3</u> <u>Headphones</u>. Available in low (8-ohm) or high (16-ohm) impedances, and fitted with confortable ear cushions and head band, and equipped with 3-circuit phone plug. Price – DR-3A (low Z), \$17.50; DR-3C (high Z), \$22.50.

Model HE-2 Head Demagnetizer, Provides high flux density for rapid gemagnetization of recording and playback heads. Pole pieces allow access to heads without removing head cover; are covered with soft vinyl to avoid dumaging head surfaces. \$12.95 SWITCHERAFT

374 Audio Adapter. Adapts a standard phono plug to a "Tini–Jax" phone jack to penuit connection of transistor portables to home equipment. List price =\$1.70.

367 Dual Volume Control Adapter. Provides twin-channel high-impedance volumecontrols

367 Dual Volume Control Adapter. Provides twin-channel high-impedance volume controls for individual control of left and right channels in a stereo system. List price -\$7.50.

501 Transistorized "Mix Amp." A miniature battery powered applifer designed to overcome loss factor of resistance mixers. Equipped with hi-lo impedance switch; furnishes 3 db of gain over frequency range of 20-20k cps. List price = \$20.00.

O5Fi181 Stereo Headphone Adapter Cable. Two standard two-conductor molded phone plugs wired to a three-conductor jack. Adapts two-circuit stereo headphone plug to separate single phone jacks as found on many stereo tape recorders; list price — \$4,35.

25FF25 Stereo Cable Assemblies. 3-ft. length of small-diameter stereo cables tandem in common gray jacket, and fitted with color-coded plugs. Also available in 6- and 10-ft. lengths. Makes neater interconnections between stereo components, since it halves the number of separate cables. List price, 3-ft. length, \$3.25.

THE TALL CO.


Tape Splicers


Precision machined tape splicing blocks -- Model KP-2, platic, for 1/4" tape, \$3.50; Model KS-2, metal, \$7.50; Model KS-3, deluxe version, metal, \$9.00. Model KS-3.5, similar, but for 1/2" tape, metal, \$25.00.


VEGA ELECTRONICS CORP. Vega 212 "Soundservo"

A self-powered automatic-volume-control amplifier for any sound system. Installed between microphone and amplifier, this unit controls level, reduces feedback, prevents overloading. High or low impedance, with response within ± 1 db from 20 to 20k cps, and with less than 0.1½ distortion; attack time, less than 1 millisecond; release time, 2 seconds nominal. compression range, 50 db. Dimensions: 45/8" wide, $2^3/8$ " high, and $6^7/8$ " deep. Price, \$125.00.









That's all we had room for

Solid-state FM stered tuner solid-state 36-watt stered amplitier, Miracord automanual turntable with pushbutton controls, and Elac diamond-stylus cartridge, all in a cabinet no larger than would be required for the turntable alone. That's what's so remarkable about transistor electronics.

Price is \$339.50 in valuat cabinet with plex glass I ff-cover, ess speakers. Any good pair will do. We recommend the Benjamin 208's, only \$45.50 each. Benjamin Sterec 200, without FM, is \$229.50. See your his music dealer, or write: Benjamin Electronic Sound Corp., 80 Swalm Street, Westbury, New York.

The Benjamin Stereo 200 FM



Circle 140 on Reader 3 arvice Card

"PARDON US FOR ASKING...but

have you auditioned these loudspeakers Ictely?"

If you are part at to full concert hall sound, listen to the brilliant repertory of true tonal values built into the "Mark V" and "Del Mar." Possibly we but in too many hidden values, but otherwise the extra measure which we believe essential might have been lost. We weren' willing to take a chance. Are you?

Del Mar

UTILITY VESSIONS OF BOTH THE MARK V AND CEL MAR

You can build your own capinet or your own builtin system gad be sure of true concert hall sound.



MARK V — Dual crossover new-ork. Frequency response 30 o 17,000 cycles. 14" wide x 261/2" high x 12' deep. Oil walnut finish. \$169.95


DEL MAR — Frequency response 40 to 15,000 cycles, 23%" wide x 23%" high = 11%" deep. Oil walnut firmsh. \$75.50. DEL MAR 1...\$109.50



TRAZIER INCO

RAZIER INCORPORATED
2649 BRENNER DR., DALLAS 20, TEXAS

Circle 143 on Rec der Service Card



Circle 144 an Reader Service Card

PRODUCT PREVIEW SECTION — MISCELLANEOUS—6



Offering a wide range of audio component housings and cabinets custom adaptable to individual needs. A variety of styles are available in walnut, teak, and rosewood.

CECH E WATTS

Record Cleaning Equipment

"Preener" — a simple off-turntable record cleaner for pre-play record care. Price — \$3.00.

"Dust Bug" — an on-turntable record cleaning system. Am is mounted on turntable base and carries combination brush-and-pad which continuously removes dust and dirt while the record is playing. Price-56.00.

"Parastat" — the ideal record cleaner for records which have an accumulation of "gunk" and grime and dust. Parastat is designed to rejuvenate thems Price \$15.00

TAPE GUIDE

(from page 73)

0 vu at the 1 per cent distortion point.") If the bias voltage specified by the service manual produces an excess of highs on the tape, you would increase bias rather than decrease it.

The foregoing will "optimize" performance at 7.5 ips. This may result in appreciable treble loss at lower speeds. You can, if you wish, get better treble response at lower speeds by decreasing bias. In other words, you may want to adjust bias to a point which represents a compromise between the requirements at high speed and slow speed.

High Output Tape

Q. The advertisement for a certain brand of tape mentions an output about 7 to 12 db higher than conventional tape, with 25% better high-frequency response. Is this claim exaggerated? I ask because I am trying to improve the signal-to-noise ratio of my tape recorder through the use of high output tape.

A. It is quite possible for the advertising claim of the tape to which you refer to be valid. High output tape tends to permit about 6 to 8 db higher recorded level on the tape for a given

amount of distortion, compared with conventional tape of good quality. Inferior tape may permit a few db less recording level, for the same amount of distortion, than comparable tape of good quality. Hence the claimed superiority of 7 to 12 db makes sense. As for the claim of 25 per cent better high frequency response, this too is quite possible. After all, a 25 per cent improvement, in terms of voltage output of the playback head, represents a rise of only 2 db.

While the use of a high-output tape may improve your signal-to-noise ratio by 7 db or more, at the same time such tape is more subject to print-through than conventional tape. Therefore you have to be more careful not to exceed maximum permissible recording level as indicated by the record level indicator.

Impedance of Heads

Q. How can I determine if the tape head that I have is a low- or high-impedance type?

A. One way to check the impedance is by means of a ratio bridge, such as that found on some capacitor checkers. You would require a known inductance, and by means of the bridge you could obtain, with fairly good accuracy, the ratio of the unknown inductance to the known inductance. Another method is to put a $0.05~\mu f$ capacitor in series with the inductance (the head), put a 1 kc signal across the two components, and measure the voltage across each component. If the voltage across the inductance is roughly of the same order as the voltage across the capacitor, or larger, the head is high impedance. This is based on the fact that a high-impedance head is typically about 0.5 henry (or higher), and therefore has about the same reactance as a 0.05 µf capacitor at I kc. If the voltage across the head is much lower than across the capacitor, the head is low-impedance.

Correct NAB Equalization

Q. I own a *** tape recorder, and a reading of the schematic indicates that its playback equalization is close to the NAB curve. But I would like to know for certain, and if I am wrong 1 would like to add an extra circuit to provide NAB playback equalization for recorded tapes. Will you be kind enough to tell me whether this machine has NAB equalization.

A. I have no schematic of your machine. However, you can probably check for yourself by noting whether the playback equalization circuit contains a capacitor and resistor combination with a time constant of 50 microseconds (or close to that). To illustrate, if there is a 0.01 µf capacitor and a 5,000-ohm resistor, multiplying one by the other gives a product of 50 (micro-



Easily installed

- Phenomenal 13 Octave Range. DC to 50 kcps.
- Silicon Semiconductor Ele-ments. 10,000 times the power of magnetics. World's most effi-cient, hum-free cartridge.
- Lowest Effective Tip Mass, Tracks 40 kcps 2nd harmonic plnch effects of 20 kcps funda-mental—stylus tip stays in groove at all frequencies.
- Elliptical Biradial Diamond Stylus. No playback loss from outside to inside grooves.
- Energy Derived from External Power Source. Saves record grooves.

See your distributor or write for 'The Story of Euphonics Miniconic" CK-15-LS Lab Standard Phono Conversion Kit, U-15-LS cartridge (biradial diamond) for standard heads, and PS-15 power source. For magnetic or auxiliary inputs. USER NET. 55.00

MADE IN U.S.A.

© EUPHONICS CORP. 1965

uphonics MARKETING 173 W. Madison St., Chicago, III. 60602 FACTORY: GUAYNABO, PUERTO RICO. U.S.A.

Circle 145 on Reader Service Card



Harman-Kardon Stratophonic is the biggest-selling all-transistor stereo

This incredibly pure, spacious sound has captivated discerning ears throughout the nation. And only Harman-Kardon offers a choice of four completely solid-state FM or AM/FM stereo receivers, from 36 to 75 watts, plus an all-transistor 36watt amplifier and an all-transistor AM/FM stereo tuner—all with the performance that has come to be

known as Stratophonic Sound. At your Harman-Kardon dealer's you can learn first-hand that "the sound is why.'

> harman kardon

A subsidiary of THE JERROLD CORPORATION 15th & Lehigh Ave., Philadelphia, Pa. 19132 In Canada: Charles W. Pointon Ltd., Rexdale, Ontario Export agency: E.M.E.C., 160 Terminal Ave., Plainview, N.Y. 11803

LEADER IN SOLID-STATE STEREO COMPONENTS

Circle 146 on Reader Service Card



Circle 142 on Reader Service Cord

seconds). A 50-microsecond time constant signifies that bass boost commences (is up 3 db) at 3180 cps in accordance with the NAB curve. If the time constant of the capacitor-resistor combination is appreciably different (for example about 100 microseconds, as is sometimes found), you can try changing the value of the resistor (not the capacitor) in order to make the product come out 50.

Two Tracks Better Than One?

Q. In recording off the air I record 1-track mono. It occurred to me that perhaps I could get still higher fidelity by recording two tracks simultaneously. Is this so, and why? In listening tests I sometimes think that I hear an improvement, but I am not sure whether or not this is just imagination on my part.

A. Theoretically you would obtain improved signal-to-noise ratio by increasing recording area. In fact, strapping the two channels may negate this advantage because of different recording amps. Another plus is reduction of dropouts; that is, sudden, brief drops in signal level due to tape irregularities. The more of the tape width you use, the more chance there is for irregularities to cancel out. If you employ a high-quality tape which is virtually dropout free, there would probably be no advantage in using two tracks instead of one.

On the other hand, you could get an improvement in signal-to-noise ratio if you were to record on two tracks simultaneously and if in playback you were to use a switching arrangement that puts the two sections of the playback head in series. The improvement would be in terms of the audio signal relative to the noise of the tape machine's playback amplifier.

NAMES AND ADDRESS OF MANUFACTURERS LISTED

Acoustech, Inc. 139 Main St. Cambridge 42, Mass.

Acoustic Research, Inc. 24 Thorndike St. Cambridge 41, Mass.

Acoustica Associates 5331 W. 104 St. Los Angeles 45, Calif.

Acoustical Manufacturing Co., Ltd. Huntingdon, England

Allied Radio Corp. 100 N. Western Ave. Chicago 80, Ill. Altec Lansing Corp. 1515 S. Manchester Ave. Anaheim, Calif.

American Geloso 251 Park Avenue South New York 10, N. Y.

American Tape (see Greentree)

Audio Devices, Inc. 235 E. 42 St. New York, N.Y. 10017

Audio Dynamics Corp. Pickett District Rd. New Milford, Conn.

Audio Originals 546 S. Meridan Indianapolis 25, Ind.

Barker Sales Co. 339 Broad Ave. Ridgefield, N. J.

Barzilay Furniture Mfg. Co., Inc. 17303 S. Western Ave. Gardena, Calif.

Benjamin Electronic Sound Corp. 80 Swalm St. Westbury, N. Y.

Bogen Communications Div. Lear Siegler, Inc. Paramus, N. J.

Bozak Mfg. Co. Box 1166 Darien, Conn.

Boynton Studios 295 Main St. Tuckahoe, N. Y. 10707

British Industries Corp. Westbury, N. Y. 11591

Castagna (see Scope Electronics)

CBS Laboratories 277 High Ridge Rd. Stamford, Conn.

Chancellor Electronics, Inc. 457 Chancellor Ave. Newark, N. J.

Cipher (see Inter-Mark)

Concertone 9730 Factorial Way South El Monte, Calif.

Concord Electronics Corp. 809 N. Cahuenga Blvd. Los Angeles 38, Calif.

Craig Panorama 3412 S. LaCienega Blvd. Los Angeles, Calif.

Crown International P. O. Box 261 Elkhart, Indiana

Decca (English) (see IMF Products)

Dual (see United Audio)

Dynaco, Inc. 3916 Powelton Ave. Philadelphia 4, Pa.

EICO Electronic Instr. Co. 131-01 39th Ave. Flushing, N. Y. 11352

ELAC (see Benjamin Electronic)

Electro-Voice. Inc. Buchanan, Mich.

Elpa Marketing Industries New Hyde Park, N. Y.

EMI (see Scope Instruments)

Empire Scientific 845 Stewart Ave. Garden City, N. Y.

ERA (see IMF Products)

Ercona Corp. 432 Park Ave. South New York 3, N. Y.

Eric Engineering Co. 1823 Colorado Ave. Santa Monica, Calif.

Euphonics Marketing 173 W. Madison St. Chicago, Ill. 60602 Finney Co. 34 W. Interstate St. Bedford, Ohio

Fisher Radio Corp. 21-29 44 Drive Long Island City 1, N. Y.

Frazier (International Electronics) 2649 Brenner Drive Dallas 20, Texas

Garrard (see British Industries)

Geloso (see American Geloso)

Gotham Audio Corp. 2 W. 46 St. New York 19, N. Y.

Grado Laboratories, Inc. 4614 Seventh Ave. Brooklyn 20, N. Y.

Greentree Electronics 1122 S. LaCienega Blvd. Los Angeles 35, Calif.

Grommes Div. of Precision Electronics, Inc. 9101 King St.
Franklin Park, Ill.

Harman-Kardon (see Jerrold)

Hartley Products Corp. Box 68A Ho-Ho-Kus, N. J. 07423

Harvard Electronics 693 Broadway New York, N. Y. 10012

IMC Magnetics 590 Main St. Westbury, N. Y.

IMF Products 7616 City Line Ave. Philadelphia, Pa. 19151

Itoh C., Co., Ltd. C.P.O. Box 117 Osaka, Japan

Jensen Manufacturing Co. 6601 S. Laramie Ave. Chicago 38, Ill.

Jerrold Electronics Corp. 15th & Lehigh Philadelphia 32, Pa.

Telex phones put individual Channel Control where it belongs...

AT YOUR FINGERTIPS



(AND ONLY TELEX HAS IT)

Convenience... Precision channel control for perfect stereo balance... Freedom from the extra cost and encumbrance of a separate headphone control center.

That's what you get in the new
Telex ST-20 stereo-phones. Smoothly
styled control knobs on each earpiece
provide separate sound level control for
each channel. Exclusive with Telex, this
superb fingertip convenience means you
always listen at the ideal sound level . . .
the ideal stereo balance.

Insist on seeing . . . and hearing . . . the amazing new Telex ST-20 with INTEGRAL

to the kind of pace setting performance you would expect from 26 years of Telex acoustic engineering leadership. Faithful, flawless sound provides breathtaking stereo realism for the

most exacting. 16—15,000 cps. 4—16 ohms. Super soft cushions for the ultimate in noise abatement and comfort. \$29.15

A Product of Sound Research

TELEX/Acoustic Products

3054 Excelsior Blvd. Minneapolis 16, Minne Dept. 20H



Circle 147 on Reader Service Card

JFD Electronics Corp. 15th Ave. at 62 St. Brooklyn 19, N. Y.

Karlson Associates 423 Bedel Terrace West Hempstead, N. Y.

Kelly (see Audio Originals)

Kenwood Electronics, Inc. 3700 S. Broadway Los Angeles, Calif. 90007

Kersting Mfg. Co. 504 S. Date St. Alhambra, Calif.

Kinematix, Inc. 2040 W. Washington Blvd. Chicago, Ill.

KLH Research and Development Corp. 30 Cross Street Cambridge 39, Mass.

Knight (see Allied Radio)

Korting (see Matthew Stuart & Co.)

Koss Rek-o-Kut 2227 N. 31 St. Milwaukee, Wisc.

KSC Systems, Inc. P. O. Box 303 Knickerbocker Station New York 2, N. Y.

Lafayette Radio P. O. Box 10 Syosset, N. Y.

Lansing, James B., Sound, Inc. 3249 Casitas Ave. Los Angeles 39, Calif.


Leak (see Ercona Corp.)

Lux (see Itoh)

R. S. MacCollister 333 Louisburg St. San Francisco, Calif. 94112

Magnecord (see Midwestern Instruments)

NEW!—READY FOR ACTION ANYWHERE!



ROBERTS "ROVING REPORTER"



The exclusive Cross 🔀 Field sound in a battery portable

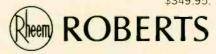
- 1. 33 SOLID STATE ELEMENTS
- 2. 22,000 CYCLE RESPONSE
- 3. CROSS FIELD HEAD
- 4. PIANO KEY CONTROLS
- 5. FOUR SPEEDS

- 6. AC ADAPTER
- 7. BATTERIES INCLUDED
- 8. MONO OR STEREO; 4 TRACK
- 9. BROADCAST QUALITY
- 10. A COMPACT 12 POUNDS

11. MIKE INCLUDED

In the field your Roberts 6000 is a professional broadcast quality stereo or monaural recorder and playback unit. In the studio, the 6000 is your complete tape recording and playback center, and while the AC Adapter is plugged in, the battery is automatically recharging. Amazing sound quality from the built-in speaker, or plug in two external speakers for bigger sound.

Model 6000M - professional mono (includes mike and batteries)-\$299.95. Model 6000S - stereo (includes mike, rechargeable battery, stereo amplifier and AC adapter/battery recharger) —



ROBERTS, A DIVISION OF RHEEM MANUFACTURING COMPANY WITH 75 PLANTS AROUND THE WORLD Circle 148 on Reader Service Card

Marantz Company 25-14 Broadway Long Island City 1, N. Y.

Martel Electronic Corp. 2356 S. Cotner Ave. Los Angeles 64, Calif.

Mattes Electronics, Inc. 4937 Fullerton Ave. Chicago, Ill.

Matthew Stuart & Co. 3650 Dyre Ave. New York, N. Y. 10466

McIntosh Laboratory, Inc. 2 Chambers St. Binghamton, N. Y.

Midwestern Instruments Tulsa, Okla.

Miracord (see Benjamin Electronic)

Mullard (see International Electronics)

Multicore Sales Corp. (see British Industries)

Magnetic Products Div. Bloomfield Hills, Mich.

Newcomb Products Co. 6824 Lexington Ave. Hollywood 38, Calif.

Network Research & Mfg. Co. Ignition Division West Hempstead, N. Y. 11552

Neumann (see Gotham)

NLS (see Non-Linear Systems)

Non-Linear Systems, Inc. P. O. Box 728 Del Mar, Calif.

North American Philips Co. 100 Park Ave. New York, N. Y.

OKI (see Chancellor Electronics, Inc.)

Ortofon (see Elpa Marketing)

Perpetuum-Ebner (see Elpa Marketing)

Pickering & Company, Inc. Plainview, N. Y.

Pilot Radio Corp. 100 Electra Lane Yonkers, N. Y.

Pioneer Electronic Corp. 5 Otowacho 6-Chome Bunkyo-Ku Tokyo, Japan

PML (see Ercona)

Provo High Fidelity P. O. Box 204 Batavia, N. Y.

Quad (see Acoustical Mfg.)

R & A (see Ercona Corp.)

Racon Corp. 366 5th Ave. New York, N. Y. 10001

Radford (see IMF Products)

Reeves Soundcraft Corp. Great Pasture Rd. Danbury, Conn.

Reslo Sound Ltd. (see R. S. MacCollister)

Revere-Mincom Div. 3M Co. 2501 Hudson Rd. St. Paul 19, Minn.

Revox (see Elpa Marketing)

Roberts Electronics, Inc. 5920 Bowcraft Ave. Los Angeles 16, Calif.

Robins Industries Corp. 36-27 Prince St. Flushing 56, N. Y.

Rotron Mfg. Co., Inc. Woodstock, N. Y.

Schober Organ Corp. 43 W. 61 St. New York 23, N. Y.

Scope Electronics Corp. 235 E. 42 St. New York, N. Y. 10017

AUDIO • AUGUST, 1965

Scotch (see 3M to.)

Scott, H. H., Inc. 111 Powder Mill Road Maynard, Mass.

Sennheiser Electronics Corp. 25 W. 43 St. New York 36, N. Y.

Sharpe (E. J.) Instruments, Inc. 965 Maryvale Drive Buffalo, N. Y.

Sherwood Electronic Laboratories, Inc. 4300 N. California Ave. Chicago 18, Ill.

Shure Brothers, Inc. 222 Hartrey Ave. Evanston, Ill.

Sonotone Corp. Elmsford, N. Y.

Stanton Magnetics Plainview, N. Y.

Stentorian (see Barker Sales)

Sony Corp. of America 580 Fifth Ave. New York 36, N. Y.

Superex Electronics Corp. 4 Radford Pl. Yonkers, N. Y.

Superscope, Inc. 8520 Tujunga Ave. Sun Valley, Calif.

Switchcraft, Inc. 5557 N. Elston Ave. Chicago 30, 111.

Syncron (see Boynton Studios)

Tall Co. (see Elpa Marketing)

Tandberg of America, Inc. P. O. Box 171 Pelham, N. Y. Tannoy (America) Ltd. P. O. Box 177 East Norwich, N. Y.

Telefunken 48-50 34 St. Long Island City, N. Y.

Telex Acoustic Products 3054 Excelsion Blvd. Minneapolis, Minn.

Thorens (see Elpa Marketing)

Toujay Designs, Inc. 146 E. 53rd St. New York, N. Y. 10022

Uher (see Martel Electronic Corp.)

United Audio Products 12 W. 18th St. New York 9, N. Y.

Universi<mark>ty</mark> Loudspeakers Oklahoma City, Okla.

Utah Electronics Huntington, Ind.

Vega Electronics Corp. 1161 Richard Ave. Santa Clara, Calif.

Viking of Minneapolis, Inc. 9600 Aldrich Ave. South Minneapolis 20, Minn.

Cecil E. Watts (see Elpa Marketing)

Jordan Watts (see Lectronics)

Wharfedale (see British Industries)

Whitecrest Industries, Inc. 251 E. 139th St. New York, N. Y.

Wollensak (see Revere Mincom Div.)

Wolverine (see Electro-Voice)

YL (see Provo High Fidelity)


RIBBON MIKE

(from page 21)

at sub-sonic frequencies, which results in almost no phase-shift in the transformer throughout the spectrum. This was experimentally verified by applying feedback to the ribbon.

A Philbrick "Booster" type PP66 (push-pull emitter follower, drawing a very small no-signal current) is incorporated to bring the output impedance down to about 30 ohms. This effectively immunizes any cables to fields and transients in their environment. The total voltage gain of the system is about 3900, delivering approximately 30 millivolts per dyne/cm². Frequency response of the transformer-plus-amplifier-plusbooster is within 1/2 db from 30 cps to 20 ke. Limiting occurs at about 7 volts rms, corresponding to a very loud signal indeed. The over-all gain can be reduced to any convenient figure without affecting the signal-to-noise ratio by changing one resistor in the amplifier feedback loop. The noise level is at least 52 db (unweighted) below 1 dyne/cm². The normal signal level is such as to permit (and require) connection directly to the

great stereo at low, low price; in tiny, tiny 'baby' size.



New RM-0.5 Sonomaster® Smallest, quality high-fidelity speaker system. Smooth response from 55 to 20,000 cps from this tiny acoustic suspension system; handles 20 watts average; attractive oiled walnut cabinet. Two of the "baby" RM-0.5's fit in the space of one average bookshelf speaker. Cost, under \$80 a pair.

Select from a complete line of Sonomaster acoustic suspension speaker

systems. The RM-1, acclaimed "a powerful entry in the new breed of very compact speaker systems." Handles 40 watts average. \$44.50. Save money on easy-to-build kit, RM-1K, \$35.50. New RM-2, big brother of the line, is a true bookshelf size system

handling 50 watts average. \$56.50. Hear Sonotone Sonomaster speakers at leading high-fidelity dealers.

Sonotone Corp., Electronic Applications Div., Elmsford, N.Y. Export: Singer Prods. Co., Inc., N.Y.C., Cable: EXREGNIS, N.Y., Canada: Atlas Radio Corp., Ltd., Toronto

Circle 149 on Reader Service Card

unbalanced line input of equipment such as the Ampex 351 recorder, thus bypassing a transformer and a stage of amplification. Power is furnished to the self-contained system by two miniature 15-volt batteries clipped to the microphone case; their life is 12 to 20 hours.

Since the velocity component of sound (to which a ribbon microphone responds) rises disproportionally when sources are nearer than one wave length from the microphone, a controllable means of rolling off the bass response is necessary for close miking of bass sources. This is accomplished here by switching in an additional feedback circuit. A current derived from the signal output is applied directly to the ribbon. At medium and high frequencies all the feedback current is bypassed to ground by a suitable capacitance; as the frequency drops, an increasing portion of it passes through the ribbon, limiting its motion and signal (Pat. applied for).

Anechoic chamber response curves are not vet available for this micrephone; however it can be said without reservation (as in all articles by designers of new audio equipment) that performance in actual use is superb. This is confirmed by an independant professional user, whose interest caused the project to progress beyond its original intent; these microphones are now in limited production.

The author wishes to acknowledge the vital assistance of the following individuals: Mr. Byron White, Newton Engineering Services, Inc., transformers; Mr. Bruce Seddon, Philbrick Researches Inc., operational amplifiers; Mr. David B. Hancock, recording engineer, for stimulating criticism and encouragement

BIBLIOGRAPHY H. F. Olson, "Acoustical Engineering," D. Van Nostrand, 1957 ed. Olson and Preston, Velocity-type Microphone, U.S. Patent 2,572,376. Shorter and Harwood, "The design of a ribbontype pressure-gradient microphone," BBC Engineering Monograph No. 4, Dec. 1955. R. Williamson, "A professional condenser microphone," Audio, July, 1963.

SOUND & SIGHT

(from page 28)

pictures for commercial and educational

purposes.

Before the advent of the new movie system, cameras were difficult to load. The new Super 8 film is supplied in cartridges which are simply dropped into place in the camera, and exposed for the whole 50 feet without the need of turning the cartridge over after 25 feet, as with the old system. This feature eliminates any possibility of accidental double exposure and fogging of film, two common problems in previous movie systems.

Automatic exposure eliminates another of the problems which beset the layman. Every exposure is correct because the camera sets itself automatically in both natural and artificial light. Winding the spring is no longer necessary, for the cameras are electrically driven, eliminating the annoying spring rundown in the middle of a scene.

Automation with a capital "A" makes this system easy to use. The film producer is relieved of the chores of movie making and can concentrate entirely on the subject matter. Another advantage is that outside production of films, often costly and in-efficient, can be eliminated. No one knows your field and the message you wish to impart better than your organization. It is difficult and time consuming to convey your thoughts, ideas, and concepts to an outside producer: Freed of the technical aspects of filming, you can become your own film producer as did Mr. Hyman. A little knowledge and a few "tricks of the trade"-both of which we hope to provide in future columns-are all that is required.

It is also interesting to note that many of the methods and techniques which will be provided are equally applicable to motion pictures or video tape recording, another field which we feel will open new horizons to the readers of Audio.

HOW HIGH SHOULD A HI-FI SPEAKER

The answer is found in Oxford's new Tempo High Fidelity Speakers. High enough to perform with the best . . . BUT without an astronomical price tag. From the design standpoint, the new Tempo speakers have everything you could desire. Extremely heavy ceramic magnets to give you the power handling capacity necessary for today's wide range

reproduction. Each unit also features Oxford's "Floating Suspension Surround" a resilient, permanently flexible edge which extends the low frequency spectrum without undesirable "hangover" and assuring clean transient responses. Combine this with the smooth mid-range and brilliant high frequency response and you have the uncompromising sound of the new Tempo High Fidelity Speakers.

There are five models available to fulfill every requirement: a 12-in. with built-in electrical crossover, a 12-in. with built-in whizzer and mechanical crossover, an 8-in. with built-in electrical crossover, an 8-in. with built-in whizzer and mechanical crossover, and a 6x9-in. with built-in whizzer and mechanical crossover. Oxford now gives you a new high in high fidelity at a new low in price.

Write for complete information.

OXFORD TRANSDUCER DRPORATION



A Subsidiary of Oxford Electric Corporation

2331 North Washtenaw Avenue • Chicago 47, Illinois

AUDIO ETC

(from page 11)

mind you, with nothing more than a shoestring of an antenna, a piece of loose wire which I taped onto the edge of a convenient picture frame, up above the tuner's location.

So statistically, I'm talking about a thing that, for most listeners, doesn't exist. Most of us live in big-city complexes. By far the great majority of us set up our stereo within some metropolis, or in the suburbs, near and far, or the exurbs and the outer stixes or the not-so-distant shopping towns and rural developments. That's where we live. And so stereo obviously presents no noise problems at all. None at all-if you discount the minority people, those little clusters of isolated tuners-in here and there out in the vast open spaces, in the hills, on the plains, in the deserts, out where the mail is delivered RR (Rural Route-it used to be called RFD, for Rural Free Delivery) and where the water comes from your own well, the garbage goes to the pigs or an electric grinder and the "sewer" is a thing buried under the front lawn.

People who live in these places can have stereo too, but they'll have to trust to luck. After all, FM was never meant for them. The whole idea, in the first place, was to limit FM coverage to a thirty-mile radius, roughly speaking, and in the broadcast economy, the prin-

ciple still holds.

Don't I know. Listen to the weather report on a Philadelphia station, 200 miles away-for Philadelphia and the suburbs. What else? They don't mention Connecticut. When you shop, visit Sears, or Wanamakers, they say. Sears-Philadelphia. Not Sears-Torrington, my local outlet. We don't have any Wanamakers around my region. The advertisement is wasted on us. It's for the local trade. Stop for a coke at the Super-Drive-In, so convenient, right on the Purlmutter Highway, across the bridgeyou can't miss it. What bridge? I'm only a Connecticut Yankee snooping around in somebody else's Pennsylvania FM air. I don't even know the local bridges down there.

And yet. . . . What with increased tuner sensitivity, plenty of special antenna equipment and improved FM transmission, the fringe areas have been opening up, in spite of the system, in these last few years. I'm not the only person who listens routinely to "local" FM stations 100 miles away. More and more do every year, and the lesser distances in proportion. We are becoming

a rather vocal minority. And we are the ones who now find that stereo listening offers noise problems, in the background.

Signal Power

I don't need to account for the difference between city and country stereo. There is that unfortunate 20 db-plus loss of effective signal strength, as between mono and stereo. A stereo station heard mono is down less than 1 db.

And in the city, close to the transmitters, there is enormous power to spare. The ratio between close-up sig-

nal strength, within the city limits, and fringe-area signal strength is absolutely huge—it is amazing that tuners can be designed with such an enormous variation. Actually, I think we should marvel that stereo can be received at all at a distance, and that its worst listening fault is no more than a quiet, steady, persistent ffffffffffff in the background, as opposed to the complete silence of mono reception.

We outside listeners (and some who are unfavorably placed within the urban listening area) should be thankful

for what we do get.

WORLD'S GREATEST LISTENER




For instance . . . record/playback frequency response of the Tandberg Model 64 Stereo deck is 30 to 16,000 cps (± 2db) at 7½ ips. That makes great listening . . . and "better, clearer, more natural sound".



Tandberg Tape Recorders are available in Stereo & Mono models . . . from \$208.60 to \$498.00. At franchised dealers only. One Year Guarantee.

Tandberg OF AMERICA, INC., P.O. Box 171, 8 Third Avenue, Pelham, N.Y.





Maintaining Hi-Fi Equipment

taining Hi-Fi Equipment
Joseph Marshall
A valuable reference for
anyone whose living or
hobby is servicing hi-fi
equipment. Outlines the
professional approach for
servicing all types of hifi components. Covers
trouble-shooting of electronic, mechanical and
acoustic problems. 224
pages. Pages. No. 58 Paperback \$2.90*

Designing and Building Hi-Fi Furniture Jeff Markel

Written by a professional Written by a professional hi-fi furniture designer who has taught furniture design at leading colleges, this book is an authentic reference of value to the hi-fi fan and professional custom builder. Covers everything from types of woods to furniture finishing for the mechanically adept; design principles, styles and arrangements for the decor minded. 224 pages. No. 79 Paperback \$2.90*



McProud High Fidelity Omnibook



The 5th AUDIO Anthology



Bolied by C. G. McProud, publisher of AUDIO. An anthology of the most significant articles covering: stereo recording and reproduction; stereo multiplex; measurements; sterea technology, construction and theory—which appeared in AUDIO during 1958 and 1959. The 5th is truly a collectors' item and a valuable reference for the professional engineer, teacher, student, hobbyist and hi-fi fan. 144 pages.

No. 125

\$3.50

Tape Recorders and Tape Recording Harold D. Weiler



A complete book on home recording by the author of High Fidelity Simplified. Easy to read and learn the techniques required for professional results with home recorders. Covers room acoustics, microphone techniques, sound effects, editing and splicing, etc. Invaluable to recording enthusiasts.

No. 112 Paper Cover \$2.95*

"the best of AUDIO"edited by C. G. McProud



A new compendium of AUDIO knowledge. Here is a collection of the best of AUDIO — The AUDIO Clinic by Joseph Giovanelli . . . noted AUDIO Clinic by Joseph Giovanelli . . . noted audio engineer and the original high fidelity answer-man — EQUIPMENT PROFILES edited by C. G. McProud . . Editor of AUDIO. Here is a wealth of hi-fi and audio information. Answers to the most important issues in high fidelity and a valuable reference.

No. 124 Volume | \$2.00*

MONTHLY SPECIAL! SAVE

Save almost 50% with this collection of AUDIO books. 5th AUDIO ANTHOLOGY (\$3.50) "best of AUDIO" (\$2.00) McProud High Fidelity Omnibook (\$2.50) and Tape Recorders & Tape Recording (\$2.95)

TOTAL VALUE ALL FOUR BOOKS . . . \$10.95 Your cost only . . . \$5.95 Postpaid CIRCLE OS400

This offer expires September 30, 1965, and is good only on direct order to the Publisher.



Edited by C. G. McProud, publisher of AUDIO. Includes articles on the two most significant milestones in the field of high fidelity: FM STEREO and TRANSISTORS IN AUDIO EQUIPMENT. A meaningful reference for everyone in the fields of audio engimeering, recording, broadcasting, manufacturing and servicing af components and equipment. A necessary back for the high fidelity enthusiast. 144 pages.

No. 130

The 6th AUDIO Anthology

A convenient service to AUDIO readers

Hi-Fi Troubles

...how you can avoid them

...how you can cure them

"The AUDIO Cyclopedia" Howard M. Tremaine

Here is one single volume with the most comprehensive coverage of every phase of audio. Concise, accurate explanations of all audio and hi-fi subjects. More than 7 years in preparation—the most authoritative encyclopedic work with a unique quick reference system for instant answers to any question. A vital complete reference book for every audio engineer, technician, and serious audiophile.

audiophile.

HI-FI TROUBLES

By Herman Durstein

HOW YOU CAN AVOID THEM HOW YOU CAN CURE THEM

Just published! At last, a

Just published! At last, a book which deals directly with the problems you tace in maintaining your audio system in peak condition. Tells you how to locate troubles, what to do about them and how to do it—and, just as important: what NOT to do. Helps you to achieve the best in listening pleasure from your equipment. No. 120 \$3.95

No. 120

\$3 95

1280 pages3400 topics1600 illustrations

No. 123 \$19.95*

\$3.95

High Fidelity Simplified Harold D. Weiler



The complete hi-fi story answers all questions about answers all questions about tuners, changers, amplifiers, tape recorders, speakers, record players, etc. Lots of ideas for custom installations. Tells how to achieve concert hall reception in your home. 216 pages.

No 142




Getting The Most Out Of Your Tape Recorder Herman Burstein



Written in "plain talk" for veritien in plain talk for the man who has, or wishes to buy, a tope recorder. It answers the myriad ques-tions raised by tape record-ing enthusiasts. Its chapters cover every phose of opera-tion and minitedness from tion and maintenance—from adding a tape recorder to the hi-fi system, to a tharough dissertation on micro-phones. Lots of proctical information on how to buy. 176 pages.

No. 251



AUGUST, 1965 AUDIO

Caruso

I'm thankful all right. But I still switch to mono when I hear that ffffffffffffffff. Reasonably or unreasonably, I object to it. And the silly thing is that I wouldn't worry if it were worse. Stereo would then simply be beyond any temptation. What is annoying is that I get so close to perfect stereo—and yet can't quite make it. Tantalizing! I wonder how many listeners go through this with me? Excellent stereo reception—except for that eternal slight background noise.

Out of curiosity, I tried to pin down its effect in terms of recordings, new and old. The background in my stereo, I quickly found, was higher in level than anything on LP records today. Our LP's are near-silent, mostly. The noise was worse than the average ten-year-old LP, too. I got out a few, just to see. Pops and crackles galore—but still, the listening was easier than the broadcast stereo.

Finally, I pulled out an LP reissue of a batch of early acoustic Caruso discs, taken off the original wax masters. The gentle hiss of those ancient records almost exactly matched the sound of stereo via FM.

And to complete the comparison, I tried a few of my best old 78 shellac discs, from the electrical era. Yep, just as I thought. The fringe-area stereo "surface noise" almost exactly matches the surface sound on a good-quality pre-war 78-rpm shellac, say around 1937.

So you see why some of us get rather agitated when we hear it. This stereo background noise, slight as it is, genteel as it may seem in comparison with a real blast of inter-channel roar, nevertheless takes us 'way back, to a sound we hoped we'd never hear again. The uncomplimentary popular term for it in those days was "record scratch," and we went to enormous lengths to get rid of it—including removal of the entire higher end of the sound spectrum. So can you be surprised if we remove stereo itself now, turning back to FM mono whenever we hear that gentle fffffffffffff mixed into our stereo music?

If you live in the city or nearby, just ignore me. I'm not even talking to you. Your stereo is *silent*.

My thanks to two manufacturers in particular, who let me use their tuners month after month to see what was on the air. H. H. Scott's 312 Stereomaster, with four nuvistors and the tuning meter, was one of them. And I had two of the little KLH Model Eighteen all-transistor tuners, one in the city and one up-country. These three helped me immeasurably, along with more transitory listening to other tuners.

TAKE AWAY THE EXCLUSIVE DIA-PILOT AND AKUSTOMAT FROM THE UHER 8000...



AND ALL YOU'RE LEFT WITH IS A GREAT PROFESSIONAL TAPE RECORDER WITH 100 USES.

Here are just some of its many outstanding features: fully transistorized, 4 speeds, 4 heads, 4 track stereo—4 track mono with built-in mixer control for both channels. Separate recording level controls for microphone and phonograph, blending commentary and background music in one recording pass, multiplay, sound on sound, plus echo effects, pause control for click-free stops and editing, automatic tape stop. And don't forget. DIA-PILOT—stereo synchronized built-in impulse transmitter for fully automatic control of slide projectors and animated displays. AKUSTOMAT: you simply speak and the machine records, you stop speaking and the machine stops. No wasted tape. SOUND BEGINS AND ENDS WITH A UHER TAPE RECORDER.

FOR COMPLETE PRODUCT LITERATURE AND YOUR NEAREST MARTEL DEALER WRITE MARTEL ELECTRONICS LOS ANGELES: 2356 SOUTH COTNER, NEW YORK CITY: 1199 BROADWAY, CHICAGO: 5445 NORTH LINCOLN AVENUE

Circle 152 on Reader Service Card

U.S. PATENT #3,160,716

FIRST Dual-cone, Dual voice-coil with MAGNETIC SUSPENSION

U.S. PATENT #3,003,191

FIRST All Polymer Cones

THE HARTLEY-LUTH 220MS

FIRST TRUE Co-axial Loudspeaker embodying the above patents

THE HARTLEY-LUTH 218MS

FIRST ALL Polymer cone 18-inch woofer with MAGNETIC SUSPENSION

HARTLEY-LUTH CONCERTMASTER

Finest in BIG Systems

The 220MS Plus the 18-inch 218MS Woofer


Hartley Products Corporation

Box 68A

Ho-Ho-Kus, N.J. 07423

Have you read this

EGUIPMENT



from the February, 1965, issue?

"NETWORK" SPARK INJECTOR

With the curiosity indigenous to a long-time hi fi enthusiast, this observer was naturally intrigued by the advertisement of this product in a recent issue. "High Fidelity" performance from an automobile appeared to be a new category of

Accordingly we obtained one for "test," not knowing just exactly how one would measure performance of such a device with the sort of objectivity we attempt to attain with the usual hi fi component.

In the first place, installation is slightly simpler than claimed in the advertisement, since it took just eight minutes to put it in place, connect the four wires, and start the car—a 4600-lb 1961 model. It started off immediately—better, if anything, than usual. Then, before essaying any longtrips, we "broke it in" around town for long enough to have confidence that it would continue to work—no real problem if it hadn't, really, since it is only necessary to move two wires from their usual terminals to a third one, all of which are readily accessible, to restore the normal ignition system to operation.



After sufficient local driving to establish confidence, we went on a couple of 450-mile trips. There was no noticeable performance difference up to 60 mph, but above that when acceleration usually drops off, it was another story. Step on the gas at 60 and the car simply jumped—about like it usually did at 30. With the usual test figure of time to reach 60 from a standing start, we measured 10 seconds, and another six from 60 to 80—sports-car performance from the "family sedan." A more important figure for the user is the gasoline mileage, which showed an increase of 13 per cent over the normal ignition system. This was on a reasonably accurate controlled test. On a 500-mile trip, one way was with the Spark Injector and the return on normal ignition.

We had previously used another type of tran-

We had previously used another type of transistorized ignition for some 15,000 miles without changing plugs or points, and both were still like new—no point wear at all. With no stress on the points they should last until mechanically worn out, but not from pitting of the contacts.

Later we had the opportunity of observing a bench comparison of the Spark Injector with a normal ignition system. At engine speeds of over 4000 rpm, the normal-system spark became erratic, and ceased altogether at about 5000. With the Spark Injector, the spark was still "fat" up to 7000 rpm, which is well above any speed a normal engine ever reaches.

With increased gasoline mileage, snappier acceleration at high speeds, easier starting, and longer spark-plug and point life, we are most enthusiastic over the Spark Injector.

TRY ONE YOURSELF - AND ENJOY REAL HI-FI PERFORMANCE

For negative-ground cars

\$49.95

Also available for sports cars with positive ground.....\$59.95

NETWORK RESEARCH & MFG. CORP.

lanition Division

West Hempstead, N.Y. 11552 Circle 137 on Reader Service Card

JUNK BOX

(from page 25)

and the damping factor for this meter

$$DF = \frac{1}{\text{Overshoot}}$$
$$= \frac{1}{0.26}$$
$$= 3.85$$

Another meter had an overshoot of 20.5 per cent and a damping factor of 4.9. In both cases, the amount of overshoot remained relatively constant as battery voltage was reduced until very low values of E and R_D were used. This shows that the damping provided by air and eddy currents predominate until the damping resistor, Rp, is reduced to a value approaching that of the meter resistance, R_m. For comparison, a standard VU meter has an overshoot of 1 to 1.5 per cent, which means the damping factor is 100 to 67, respectively.

In summary, the damping factor of a junkbox meter may be increased for a particular application by shunting the meter terminals with a low resistance. Of course this changes the calibration of the completed instrument and the value of other series and shunt resistors in the external circuit must be changed accordingly. Conversely, the damping factor may be reduced by removing all shunts and using the largest possible value of series resistor in the external circuit. In addition, the damping factor may sometimes be appreciably decreased by connecting a capacitor in parallel with the external series resistor. Because of the unknown factor of meter coil inductance, the value of this capacitor is best determined by experiment.

ABOUT MUSIC

(from page 14)

portant operatic conductor, Chopin, Liszt, and Beethoven himself were concert pianists; and William Schuman is the president of a complex center for the performing arts. Come what may, one has to earn a living.

In Beethoven's Utopia, the question of survival would be dealt with in a straightforward manner: there would be, as Beethoven saw it, "a single Art Exchange in the world, to which the artist would simply send his works and be given in return as much as he needs. As it is, one has to be half a merchant on top of everything else, and how badly one goes about it!"

Some composers could have given the Bonn master pointers on how to operate in the mercantile world. Palestrina was a furrier and a leather merchant;

Rates: 10¢ per word per insertion for noncommercial advertisements: 25¢ per word for commercial advertisements. Rates are net, and no discounts will be allowed. Copy must be accompanied by remittance in full, and must reach the New York office by the first of the month preceding the date of issue.

HIGH FIDELITY SPEAKERS REPAIRED AMPRITE SPEAKER SERVICE 168 W. 23rd St., New York 11, N. Y. CH 3-4812

HARPSICHORD. Same as owned by Philadelphia Orehestra and RCA Victor. In kit form for home workshop assembly, \$150. Clavichord kit, \$100. Free brochure. Write: Zuckermann Harpsichords, Dept. R, 115 Christopher St., New York 14, N. Y.

LEARN WHILE ASLEEP. Hypnotize with ecorder, phonograph! Details, strange catalog ree. Sleep-Learning, Box 24-AE, Olympia, Washington.

FREE! Send for money-saving stereo catalog A8M and lowest quotations on your individual components, tape recorder, or system requirements. Electronic Values, Inc., 200 W. 20th Street, New York, N. Y. 10011.

HI-FI SPEAKERS EXPERTLY REPAIRED USED SPEAKERS BOUGHT AUDIO SPEAKER TECHNICS
22 Astor Place, New York 3, N. Y. AL 4-2140

FLUTTER FILTER KIT FOR AMPEX 600, 602, \$12.50. H. L. Enterprises, 50 Greene Street, New York, N. Y. 10013, 212 WA 5-8586.

PRESSING FROM YOUR TAPES. WHOLE-SALE PRICES. SPECIALIZING IN SMALL QUANTITIES. DUBLE DUBLYU RECORDING COMPANY, 221 Carton Avenue, Neptune, N. J., 07753.

AUDIO EQUIPMENT. Ampex, Altec, Fairchild, Langevin, Neumann, etc. Trades. New and used. Get our list. Audio Distributors, Inc., 2342 S. Division, Grand Rapids, Michigan.

EXPERIMENTERS. Spatial stereo reverberators, \$7. Cal's. Box 234. Dearborn, Michigan.

WANTED: 1963 KLH Model Thirteen (or Model 8-MX and 8-AS) multiplex adapter and speaker system. Fred Steele, 501 Homewood Drive, SW, Huntsville, Alabama.

BACK ISSUES OF AUDIO: January, 1962 to present. 25 cents each plus postage. M. E. Boyd, 903 Salmon Drive, Dallas, Texas.

APPROPRIATE POSITION SOUGHT by young college graduate with several years technical and administrative experience. Prefer New York area, but willing to move elsewhere Box CH-1 AUDIO, P. O. Box 629, Mineola, New York.

RESPONSIBLE INDIVIDUAL WANTED to work as service manager for high fidelity component manufacturer. College education, business experience, and technical knowledg of audio equipment desirable. Ability to clearly, concisely, and accurately answer all consumer/dealer questions necessary. Box CH-2, AUDIO, P.O. Box 629. Mineola, New York.



AUDIO AUGUST, 1965

HOW TO FIT TWO db INTO

Use the FAIRCHILD COMPACT COMPRESSOR!

Now you can have apparent loudness on every microphone channel. The FAIRCHILD COMPACT COMPRESSOR can give you the extra "punch" of apparent loudness - the sound that makes hits. It has built-in flexibility through variable threshold and variable release (.3 to 7 seconds) located on the front panel. The FAIRCHILD COMPACT COM-PRESSOR will provide up to 20 db compression and will not introduce distortion. It is no larger than a slide type attenuator . . . only 1½" NARROW . . . and can be easily integrated into all types of equipment.

An Integra/Series Component—Model 663

RECORDING EQUIPMENT CORPORATION

10-40 45th Ave., Long Island City 1, N.Y.

Circle 155 on Reader Service Card

Incredible

NEW TRUE 360° 3-WAY SPEAKER SYSTEM



Realistic Performance that Defies Comparison...

"I must write to tell you how delighted I am with the new installation involving your KSC-3 speakers. The amazing cleanliness of these speakers and the perfect definition of sound is the closest I have ever heard to the natural sound of a performance, be it a single instrument or a large group." — ISAAC STERN single instrument of a large group. — ISANG SIENT
"I am enchanted with this speaker... musically
it approaches what I would want from a perfect
speaker: it provides the illusion of 'live' music...
quite uncanny." — LARRY ZIDE, Amer. Record Guide

See it, Hear it, and Be Amazed!

Fabulous KSC-1....Superb!

Sensational compact 3-way system. Praised by critics and music lovers everywhere as by far the most satisfying realistic performance available in the medium price class. 12" x 12½" x 20". Oiled walnut.

EXCLUSIVE! New Stereo/Mono Speaker Balancing Record enables you to adjust above systems (or any speakers having adjustable controls) to match associated equipment and individual room acoustics. (Included with both KSC-1 and KSC-3)

Write for literature, name of nearest distributor

KSC SYSTEMS, INC. P.O. Box 303, Knickerbocker Sta., N.Y. 2, N.Y.

Circle 156 on Reader Service Card

AUDIO • AUGUST, 1965

Clementi a piano manufacturer; Charles Ives a brilliant executive of an insurance firm. No amount of advice probably would have helped Beethoven develop business acumen, although he was shrewd enough in small ways.

Setting aside the income earned from non-musical jobs, let us focus our attention on the money a composer gets strictly for composition. Today, a successful composer can count on comissions from foundations, private sponsors, European radio stations, governmentsubsidized opera houses and other sources. Some composers are booked vears ahead of time. Gunther Schuller is a case in point: on his list of comissions are an opera scheduled for performance in Hamburg next year, a Shakespearean work for the Canadian Broadcasting Corporation, a symphony for the Dallas Symphony, an "American Triptych" for the New Orleans Philharmonic, and others.

Royalties from recordings, performances, and publications, of course, play an important role, but the Copyright Law of 1909, framed before the days of television, radio, and recording, contains antiquated and unfair provisions. A long-awaited revision of the law is in the process of being hammered out in

The machinery set up for the distribution of money to creative artists cannot possibly keep up with the needs of the American composer. If he is a composer of orchestral and other largescale works, copious funds are needed merely to mount the works. After the composer has written out the full orchestral score (a laborious and timeconsuming process), parts must be copied and proofed. Orchestral rehearsals are scheduled, and finally the work is performed in concert. If the composer is fortunate, his music will be recorded. Until the Rockefeller Foundation came through with a special grant, Charles Ives's Fourth Symphony might still have remained unperformed-years after its completion. The grant paid for the copying and extra rehearsals needed to perform this highly intricate score.

But commissions are not that easy to come by. In 1961, the New York City Opera Company offered a prize for the best opera submitted to them. Two years later they recieved 150 manuscripts, but the jury appointed by the Opera Company turned them all down. The thought of all the months spent in collaboration between composers and librettists, as well as the actual writing down of the lengthy scores, is discouraging. Until the commissions and prizes begin to flow, however, a world of jobs awaits the composer. The peaceful, tree-shaded veranda belongs to the



BEHREND'S, Inc.

161 E. Grand · Chicago, III. 60610 · (312) 527-3060 BRANCHES Cleveland, Detroit, Memphis, Kansas City Circle 157 on Reader Service Card



McIntosh Lab.Inc. 6 Chambers St. Binghamton, N. Y. 13903

	-	,		
NAME	-+			.ee
STREET		مرق عاردون درخده		-
CITY _				_
STATE			IP	

Circle 158 on Reader Service Cord



STUDIO TALK

by ALEXIS BADMAIEFF Chief Engineer Acoustics/Transducers **Altec Lansing**

A BIG OR LITTLE CONDENSER MIKE?

We have heard that when using condenser microphones, some musicians insist on the large "impressive" looking models. Unfortunately, when it comes to microphones, large size is not the measure of quality. Quite the opposite! A large mike with a large diaphragm has inherent limitations when compared to the miniature "Lipstik" mikes which we manufacture. In fact, we'll make this unequivocal statement: When using a condenser mike, you'll obtain better pickup along the entire audible spectrum, especially in the high frequency region, with a small diaphragm.

WHY SMALL SIZE OF DIAPHRAGM IS CRITICAL FOR QUALITY WORK

Parallel Incidence (sound arriving parallel to plane of diaphragm) is an extreme condition that can ruin the best planned session, because all wave lengths equal to the diameter of the diaphragm will strike from edge to edge, 180° out of phase. The larger the diameter, the lower the point at which phase cancellation occurs.

Perpendicular Incidence (sound arriving perpendicular to plane of diaphragm) is ideal, regardless of size of diaphragm. But unless you're dealing with a single, fixed sound source, the ideal incidence is pure theory. Add a multi-sound source like a widely dispersed orchestra, and you better look for the smallest mike available.

Random Incidence is any incidence between the fairly hypothetical parallel and perpendicular incidences. In practice, random incidence of varying angles is universal in microphone work. Therefore, you almost always work with staggered phase due to sound waves striking the diaphragm at different angles. The result is of course diminished hf response. What's important here is not the fact that hf drop-off will occur, but where it occurs. With a large diaphragm, it occurs lower in the spectrum; with a small one, it occurs virtually beyond the usable range. For example, in condenser mikes with diaphragms 1" in diameter or larger, frequency drop-off occurs at 10 kc. On the other hand, a mike with a ½" diaphragm (such as our M-20 or M-30), placed in an identical position, drops off at 20 kc!

HF DROP-OFF IS INVERSELY PROPORTIONAL TO SIZE OF DIAPHRAGM


The smaller the diaphragm, the less subject it is to directivity of the sound source. That's why Altec manufactures two condenser microphone systems—the M20 Omnidirectional and M30 Cardioid—employing a tiny ½ diaphragm. Not only are these mikes considerably smaller than most European makes, they're better made to boot! We recently measured a popular European condenser mike against our M30. The foreign mike dropped-off badly after 10 kc; ours was flat to 18 kc! We also measured a 9 db advantage in signalto-noise ratio in our mike (-61 dbv vs. -70 dby). Altec condenser mikes are designed to meet the demand of American recording and broadcast engineers for superior performance throughout the audible range, quite naturally including a superior high frequency response.

> ALTEC LANSING A Division of LITY Ling Altec, Inc. ANAHEIM, CALIFORNIA

Circle 159 on Reader Service Card

ADVERTISING INDEX

•	
Allied Radio 33,	47 88 104 34 100
Senjamin Electronic Sound Corp. Bozak Boynton Studios British Industries Corp. 3,	103 91 5 92 65
Chancellor Electronics, Inc. Classified Concord Electronics Corp.	89 102 75
Dynaco, Inc.	11
Eastman Kodak Company Electro-Voice, Inc. Cov. IV, I, Electro Voice Sound Systems Elpa Marketing Industries, Inc. Empire Scientific Corp. Euphonics Marketing	45 57 104 14 8 93
Fairchild Recording Equipment Corp. 89, Finney Company	4
Fisher Radio Corporation Frazier, Inc.	7 92
Garrard Sales Corp. Gotham Audio Corporation Greentree Electronics	3 84 94
Harman-Kardon, Inc. Hartley Products Corp. Harvard Electronics Harvey Radio Co., Inc. Heath Company	93 101 85 9
Hi Fidelity Center	104
Jensen Manufacturing Company	
Kenwood Electronics, Inc. Koss/Rek-O-Kut KSC Systems, Inc.	55 103
Lansing, James B., SoundLTV University	31
Marantz, Inc. I Martel Electronics Mattes Electronics, Inc. McIntosh Laboratory, Inc.	37
Network Research & Mfg. Corp North American Philips Co	1, 52
Oxford Transducer Corporation	
Pickering & Company, Inc.	
Reslo Roberts Electronics Rye Sound Corp.	. 96
Scott H. H., Inc. Co Sherwood Electronic Laboratories, Inc. Shure Brothers, Inc. 2 Sonotone Corp.	18 27, 29
Tandberg of America Telex Acoustic Products	99 95
Utah UTC Sound	
Wharfedale	
YL Acoustic Co., Ltd.	104



New MAESTRO, an all-horn-loaded, compression - operated uni - bass system, the world's first for home installation -, gives crisp, clean and clear bass unobtainable by any cone-type woofer.

Other models: Orchestra, Concert, Symphonia and Symphonietta.

For further details, contact:

Provo High Fidelity P.O.Box 204, Batavia, N.Y. 14021



YL ACOUSTIC CO. LTD.

No. 34-6, 2-chome, Nishi-Shimbashi Minatoku, Tokyo, Japan.

Circle 160 on Reader Service Card

Fover 4

COMPONENTS & TAPE RECORDERS

- Easy-Pay-Plan—Up to 24 mos. to pay.

 15 day money-back guarantee.

 Franchised all lines, assuring you up to 5 yr. Mfr. Warranty.

 Most items shipped promptly from our \$250,000.00 inventory.

 Trade-Ins—Highest allow—Send your list.

 Shipments double packed & fully insured.

 Special consideration Export & APO inquiries.

 21st yr. dependable service—World Wide.

Write for price, and receive FREE — \$1.00 List—Clip-on-Record Brush or Record Cloth (pleas specify) "We own the sharpest pencils in the U.S.A."



Best Buy. Hi-Fi List Free.

1797-U 1st Av New York, N. Y. 10028

Circle 161 on Reader Service Card

CANADA
High Fidelity Equipment

Complete Lines • Complete Service Hi-Fi Records — Components

and Accessories ECTRO-V SOUND SYSTEMS

126 DUNDAS ST. WEST. TORONTO, CANADA

Circle 162 on Reader Service Card

RESLO-

The Miniature Microphone with a ribbon that you can replace yourself. Available from:

R. S. MacCollister 333 Louisburg St., San Francisco, Calif. 94112

Circle 163 on Reader Service Card



Listen. Compare. Your money back if you can't hear the difference.

We've made nine (9) improvements in Audiotape.

Can <u>you</u> hear them? We don't know. But we can.

If you can't hear the difference in a reel of new Audiotape, if you don't think it sounds better, mail it back to us with your sales slip within 10 days.

Back will come your money.

Laboratory instruments *show* the difference. You can see the better tone. We're betting that your ears are just as sensitive as the instruments.

But—Holy Smoke!—listen carefully.

AUDIO DEVICES INC. Hear our new Low-Noise tape, too.

235 E. 42nd St., New York 10017 Sound Tape • Computer Tape • Instrumentation Tape



ELECTRO-VOICE, INC., Dept. 854A, Buchanan, Mich. 49107

Of Beetles, Beatles, and Beethoven!

The new E-V SEVEN speaker system—like the VW beetle—is not for everyone. You have to be someone special to appreciate its value.

That's because the E-V SEVEN doesn't go along with the crowd. There are no claims that it's the world's finest loudspeaker regardless of size—none of that malarkey. (You know better, and so do we.)

So let us show you how much rare value we've packed into this practical-sized cabinet. Value you'd not suspect

in a speaker this size.

First off: it really fits a bookshelf. Just 9" deep, 10" high, 19" wide. Easier to park anywhere you want to play it.

Then the sound: it starts with an honest 50 cps from the 8" acoustic-suspension woofer. On up—smoothly—to 15,000 cps from the $3\frac{1}{2}$ " cone tweeter.

And no mere switch or volume control adjusts the highs. An expensive RC network actually "tilts" the E-V SEVEN's response—up or down—from flat to, whatever your room may need. Con-

tinuously smooth. Absolutely unique.

You can put up to 50 watts peak power into the E-V SEVEN: no strain, just music. Beethoven. The Beatles. Anything! All this for just \$65.00 list, in an oiled walnut cabinet finished on four sides.

The E-V SEVEN is carefully engineered, carefully constructed, and far ahead of the other compacts in value—

just like the VW.



There is one big difference. We think you'll like our styling better!