

MUFFLING THE NEIGHBORS

NOVEMBER 1990 • US \$2.75 • UK £2.00 • CAN \$2.95

SONY DTC-75ES
DIGITAL AUDIO
TAPE RECORDER

HOW CAN ANYBODY RESIST OWNING ONE?

ARCHIVAL REVIVAL

LONG-TERM TAPE PERFORMANCE

TESTED
B&W 801 MATRIX
SPEAKER

DENON DCC-8970 CAR STEREO



00000

ALEXANDRIA VA 22306
VASC FRANCES DR
VACCANDRIA
VA



Our digital inventions not only perform, they also arrange and record.

The Compact Disc is now happily performing its musical magic in some 20 million American homes. This progress has inspired the engineers of Sony ES, inventors of the Compact Disc, to extend its digital brilliance to the rest of your system. So now you can arrange music with Sony Digital Signal Processing, record it on a Sony Digital Audio Tape Deck and hear it performed as never before on a Sony digital Compact Disc Player.

The definitive performance.

For a convincing demonstration of audible differences between CD players, listen to the CDP-C85ES Carousel Changer. Its High Density Linear Converter™ system solves what university researchers* have found to be the number one sonic shortcoming in conventional CD players: low-level

non-linearity. Sony overcomes this with a pulse converter design operating at an unprecedented 45 MHz. So you hear all the overtones that distinguish a Guarnerius violin from a Stradavarius, and differentiate the voices in gospel harmonies.

Quite an arrangement.

Sony's TA-E1000ESD Digital Signal Processing Preamplifier lets you rearrange music to suit your source material, your listening room and your taste. Take the music and expand it. Compress it. Equalize it and place it in an acoustic environment down to the row and seat number of your choosing. Proprietary Sony integrated circuits perform all of these wonders in the digital domain. So not only are CD and DAT digital inputs kept digital, but analog noise and phase distortions are kept away.

© Copyright 1990 Sony Corporation of America. All rights reserved. Sony, High Density Linear Converter and The Leader in Digital Audio are trademarks of Sony. A landmark study using objective and subjective testing performed by Lipshitz and Vanderkooy at the University of Waterloo. Audio Engineering Society Preprint No. 2586

The debut of a recording star.

Now you can record recitals and make custom compilations with digital precision, thanks to our DTC-75ES Digital Audio Tape Deck. This is the very first of a new generation of tape recorders in the DAT format, itself the result of years of Sony ES research. DAT captures up to two full hours of CD-quality sound on a durable, reusable tape that's 47% smaller than the cassettes you're using now. Making DAT a break-

through of incredible proportions.

Standard equipment on each of these components includes the security of a three-year limited warranty and the support of an authorized ES dealer (who has details on the warranty). For more information, see your dealer or call 1-201-930-7156 during business hours, Eastern time. You'll discover there's only one choice for the all-encompassing all-digital experience. All ES.









NOVEMBER 1990

VOL. 74, NO. 11



Sony DAT Recorder, page 84

JAZZ & BLUES



	. 4
Herman Burstein	8
Joseph Giovanelli	10
	20
	28
Bert Whyte	32
Edward Tatnall Canby	40
John Fargle	48
E. Outwater and M. Zanfino	54
	Herman Burstein Joseph Giovanelli Bert Whyte Edward Tatnall Canby John Eargle E. Outwater and M. Zanfino

DEPARTMENTS

The Cover Equipment: Sony DTC-75ES DAT recorder. The Cover Photographer: Mark Hill.

Audio Publishing, Editorial, and Advertising Offices, 1633 Broadway, New York, N.Y. 10019.

Subscription Inquiries, (800) 274-8808; in Canada or other foreign countries, (303) 447-9330.



Muffling the Neighbors, page 68



Behind the Scenes, page 32



Mosaic Peissues, page 80





150

TWO'S COMPLEMENT

Proceed digital components. Innovative expressions of technology dedicated to a singular goal: reconstruction of the musical information encoded in the digital medium with convincing fidelity.

The PCD compact disc player integrates original Proceed digital design concepts into a single chassis, offering unprecedented sonic performance and manufacturing quality in its class.

The PDP digital processor improves upon technology developed for the PCD and provides our finest performance level of digital to analog conversion for all existing digital sources.

The PDT digital transport combines our PCD transport mechanism with active circuitry which supplies a superior quality digital output to complement an external processor. An ideal component for those seeking the highest level of sonic performance from compact disc.





SIGNALS & NOISE

Nonproductive Nonsense

Dear Editor:

I hope you don't have anything else in the hopper remotely like "Productive Producer," the interview by [sic] Steven Epstein (June). Pure hype and, just incidentally, one of the dullest, dumbest articles I've ever tried to wade through. Enough already.

J. Lee Anderson La Jolla, Cal.

Heart A-Tracking

Dear Editor

I just finished reading Edward M. Long's review of the Goldmund ST4 linear tracking turntable (August), and I just had to write and ask: Is it mere coincidence that the first turntable Goldmund sells complete with a linear tracking arm happens to bear the same model designation as the very first turntable to be sold complete with a straight-line tracking arm back in the early '70s, the Rabco (Harman/Kardon) ST4? Or is it possibly a tribute to the original?

Ownership of a Rabco ST4 for many years led me to a firm belief in the joys of straight-line tracking. Though the Rabco could probably not hold its own sonically against even mid-priced decks today, it nonetheless treated my precious vinyl collection (becoming more precious with each digitally encoded day) with extreme gentleness. Only a failing a.c. synchronous motor, and the difficulty of finding a modern cartridge which performs well in the Rabco's very massive (by today's standards) arm, has forced my old ST4 into retirement on a closet shelf.

My current table is a tangential tracker; so it is with unadulterated lust, these days, that I pour through reviews of linear machines like the Goldmund. The latest bearer of the legendary ST4 name is priced well beyond my means, but thanks anyway for the cardiovascular stimulation!

Doug Gagliardi Claremont, Cal.

Stylus-Ticked

Dear Editor

In the classified section of your magazine, you direct people to visit their local "independent A/V specialty retailer" when they need to buy equipment. This is, on the whole, good advice.

However, there is one need which nearly all of these retailers are ignoring: Replacement styli for cartridges. I used to buy them from an electronics store, but they no longer stock what I need. I called around the local stereo stores, and they acted as if I had lost my mind when I asked. They tried to get me to buy the entire cartridge. My cartridge costs \$189, and its replacement stylus costs \$69. There's nothing in the cartridge that wears out, so why should I waste \$120 every six months or so?

I wrote to the manufacturer, and they sent me a list of dealers who carried replacement styli. The closest one I could find was 30 miles away, in an area where most windows have bars. But they had one in stock, so I bought it. Now where do I go to get another when I need it?

I know that CDs are basically taking over, but those of us who have collected music over the years have a lot of LPs which we can't afford to replace with CDs, and in some cases couldn't replace if we wanted to. Although we're less likely to buy the greatest playback system, we still need to keep what we have up and running.

In your magazine, I found two advertisements for cartridge stylus specialists. You better believe I'm writing to them right away! This letter is my plea to retailers. Use common sense, and stock what your customers really need!

Allan Flippin Pleasanton, Cal.

Vintage Audio

Dear Editor:

I have 20 years of back issues of Audio (1965-1984) which I can no longer keep. Could you announce it in the magazine that such is available and that I would be interested in giving these copies to a school or selling them to an individual.

Tom Rose 117 Red Oak La. Flower Mound, Tex. 75028

A second collection spanning from 1975 to the present is also available. Send inquiries to the following address:

John F. MacArthur 31 Dearborn Place, #27 Goleta, Cal. 93117



Editor: Eugene Pitts III

Art Director: Cathy Cacchione
Associate Art Director: Linda Zerella

Technical Editor: Ivan Berger
Managing Editor: Kay Blumenthal
Associate Managing Editor: Teresa A. Carriero
Associate Managing Editor: Douglas Hyde
Assistant Editor: Joe Wiesenfelder
Assistant Editor/Musk: Michael Bieber

Associate Editors:

Edward Tatnall Canby, Bert Whyte. B. V. Pisha Senior Editors:

Leonard Feldman, Howard A. Roberson Senior Editor/Loudspeakers: D. B. Keele, Jr. Editor-At-Large: David Lander

Contributing Editors/Artist:

Michael Aldred, Herman Burstein, David L. Clark,
Anthony H. Cordesman, Ted Costa, John Diibberto,
Frank Driggs, John M. Eargle, Susan Elliott,
Joseph Giovanelli, Bascom H. King,
Hector G. La Torre, Edward M. Long,
Frank Lovece, Jon W. Poses, Jon R. Sank,
Susan Borey Sherman, Donald Spoto,
Michael Tearson, Jon & Sally Tiven,
Michael Wright

Business Services Director: Greg Roperti Circulation Director: Leon Rosenfield Production Director: David Rose Production Manager: Nancy Potts Research Director: Vicki Bimblich Office Manager: Phyllis K. Brady Ad Coordinator: Sylvia Correa Sales Secretary: Liz Dedivanovic

V.P./Publisher: Stephen Goldberg

ADVERTISING

Advertising Director: R. Scott Constantine (212) 767-6346 Account Managers: Barry Singer

(212) 767-6291 Carol A Berman (212) 767-6292

Western Manager: Bob Meth Regional Manager: Paula Mayeri (213) 739-5130

Automotive Manager: James Main (313) 643-8800

DCI EXECUTIVE STAFF

President and CEO: Peter G. Diamandis
Executive V.P.: Robert F. Splilane
Sr. V.P., Finance, and CFO: Arthur Sukel
Sr. V.P., Mfg. & Distribution: Murray M. Romer
Sr. V.P., Operations: Robert J. Granata
V.P., Controller: David Pecker
V.P., General Counsel: Catherine Flickinger

AUDIO, November 1990, Volume 74, Number 11, AUDIO (ISSN 0004-752X, Dewey Decimal Number 621.381 or 778.5) is published monthly by DCI, a wholly owned subsidiary of Hachette Publications, Inc. at 1633 Broadway, New York, N.Y. 10019, Printed in U.S.A. at Dyersburg, Tenn. Distributed by Warner Publisher Services Inc. Second class postage paid at New York, N.Y. 10001 and additional mailing offices. Subscriptions in the U.S., \$21.94 for one year, \$39.94 for two years, \$53.94 for three years; other countries, add \$6.00 per year AUDIO* is a registered trademark of DCI. ©1990, Diamandis Communications Inc. All rights reserved. Editorial contributions should include return postage. Submissions will be handled with reasonable care, but the Editor assumes no responsibility for safety or return of manuscripts. photographs, or artwork. The Publisher, in his sole discretion, reserves the right to reject any ad copy he deems inappropriate. Subscription Service: Forms 3579 and all subscription correspondence must be addressed to AUDIO, P.O. Box 52548, Boulder, Colo. 80321-2548. Please allow at least eight weeks for the change of address to become effective. Include both your old and your new address and enclose, I ossible, an address label from a recent issue. If you have a subscription problem, please write to the above address or call (800) 274-8808; In Canada or other foreign countries, (303) 447-9330.



HAT IT'S LIKE TO WATCH A WESTERN WITH SANSUI'S NEW SURROUND SOUND AV RECEIVER.

You won't just watch movles, you'll experience them. That's because the engineers at Sansui have made Dolby Pro-Logic¹⁰ Surround Sound an integral part of their new RZ-9500AV receiver. The RZ-9500AV separates the soundtrack into five distinct channels to create sound so real, so astonishingly lifelike, you'll swear you're part of the action. In fact, when the movie's over, don't be surprised if you find hoofprints in your carpet. The Sansui RZ-9500AV receiver. Sight and sound made better.







HAVE YOU EVER HEARD A SAX ON THE VERGE OF A MELTDOWN?

Have you ever heard sparks fly off the bow of a violin? A brass cymbal shudder with anticipation? Or guitar strings cry out for mercy?

There is so much more in music than most speakers reveal. So much more detail and life.


If you have never heard music with this kind of intimacy before (save for actually hearing it live), we invite you to discover the Infinity Reference Series. A family of speakers created from scratch to reveal all the delicious details of music you've been missing.

Their drivers – hardly off-the-shelf technology – are unlike any you've ever seen or heard: radical new IMG™ (injection-molded polypropylene/graphite) cones that define the lower and middle frequencies with unparalleled linearity and transient response. And our new EMIT-R™ a roundaperture electromagnetic induction tweeter which can

deftly reproduce the outermost edges of the harmonic spectrum

to achieve ultimate musicality.

Their elegant
cabinetry was sculpted by
Infinity's unique
understanding of the
behavior of sound waves
and their impact on the
integrity of the sonic image.



Reference Series woofers and midranges feature inverted dust caps which minimize flexing where the voice coil meets the cone. The result: less distortion and improved musicality.

Little wonder, you don't just hear a sax on a Reference Series speaker, but all the velvety, throaty, brassy textures enveloping each note. The way the artist performed it. The way the artist intended for you to hear it.

Your entire music collection becomes an invitation to hear all the hidden treasures that have, up to now, gone unnoticed.

For an enthralling preview of the endless rapture to come, visit your Infinity dealer and ask to hear your favorite disc or tape on a new Infinity Reference Series speake.

And fall passionately in love with your music all over again.





TAPE GUIDE

HERMAN BURSTEIN

Recommended Maintenance

Q. I have questions concerning the cleaning and demagnetizing procedures for my Nakamichi Dragon cassette deck. The manual suggests using cotton swabs on the parts to be cleaned. It also says to clean the tape guides, which are spring-loaded and can be damaged if one isn't extremely careful. Even though the manual doesn't mention it, would a head-cleaning cassette of high quality cause any damage or wear? I was once told that head-cleaning cassettes, even those of high quality, would cause a deck's mechanism to click. Is this true?

What would you suggest for demagnetizing my deck? I use an a.c. wand-type demagnetizer because the manual says that power to the deck must be switched off when demagnetizing. Should I pass the demagnetizer over all the heads, capstans, and guides, or will passing it over the playback head alone be adequate? If a given part is not already magnetized, will the use of a demagnetizer, in effect, magnetize it?—John Lloyd, Russell Springs, Ky.

A. Cleaning the deck's components (heads, guides, capstans, etc.) with a cotton swab and suitable cleaning fluid—such as 91% isopropyl alcohol, which is frequently recommended—is preferable to using a cleaning cassette in terms of doing an effective job and minimizing the chance of damage. The chief advantage of a cassette cleaner is in reaching parts that are hard to get at, as in some car decks. Nakamichi is a very responsible and well-informed company, and you would be wise to follow their advice.

I am not aware of a click problem with a cleaning cassette.

A wand-type demagnetizer is preferable to a demagnetizing cassette, as it is more likely to do an effective job. Of course, if you do use a demagnetizing cassette, you must have the power on: at the same time, you must make sure that the rest of your audio system is turned off or that the system's volume is turned fully down. Otherwise, the playback head may produce hum loud enough to injure your speakers and perhaps your ears. All heads and all other metallic components (capstans, guides, etc.) contacted by the tape should be demagnetized. Be sure to turn on the wand-type demagnetizer

while it is at least a couple of feet away from the deck, and be sure to turn it off only when it is again at least a couple of feet away. Otherwise, you may magnetize a head or other component.

"Demagnetizing" an unmagnetized component will not magnetize it.

Diminished Tape Speed

Q. Several months ago I purchased a cassette deck which worked fine until recently. Now the deck will not play commercially recorded tapes at correct speed. The speed is so slow that listening is unbearable. This also happens with blank tapes from one of the major tape manufacturers. I understand that commercially recorded cassettes use tape of lesser quality, but all of these were previously played without difficulty. Your comments will be appreciated.—Edwin F. Marcano, Rio Piedras, P.R.

A. It could be that your deck has gradually slowed down owing to a cefective motor or other cause. If you play tapes that you recently recorded, you may not notice the effect of this gradual slowdown. But if you play tapes recorded several months ago, the speed error would be very noticeable; similarly, if you play prerecorded tapes, it will be noticeable.

If your deck's speed is now well below 1% ips, tapes recorded and played on this deck will sound acceptable because the speed error in recording will be offset by the speed error in playback. There will, however, be losses in the upper treble because of the diminished speed.

High-Frequency Distortion

Q. I have an annoying problem when dubbing my records onto cassettes. The recording sounds mostly okay except that the high frequencies turn out very distorted. I have tried recording with the treble control turned down; sometimes this works and sometimes it doesn't. Please give me suggestions on how to solve this problem.—Violet Hurdle, Brooklyn, N.Y.

A. One reason for the distorted highs may be that you are recording at excessively high level, thus saturating the tape. Another reason may be that your deck is supplying insufficient bias current to the record head when recording. If the treble sounds exagger-

ated as well as distorted, this tends to confirm that bias current is insufficient Are you by any chance recording Type Il tapes (chromium/ferricobalt) with the bias switch in the Type I (ferric) position? Type II requires substantially more bias than Type I. Another possibility is that the record electronics or the record head is being overloaded as the result of the great amount of treble boost supplied by the deck in recording; again, reducing the record level would help here. Your treble control has no effect on the signal being fed to the tape, only on the signal fed to the speakers, so it has no effect on your recordings.

Losing Balance

Q. I recently bought a used three-head open-reel deck, and it works perfectly except for a small problem—at least I hope it is small. When monitoring (off the playback head) something that I am recording, the left channel's level seems to be 1 to 3 dB below the right channel's. The disparity is even greater when comparing source to tape. The left channel sounds okay, but is definitely lower in level. Is there an explanation for this? Will it be expensive to repair?—Andy Blatt, Staten Island, N.Y.

A. It seems that either or both meters are improperly adjusted in recording and possibly in playback as well. Good open-reel decks usually have internal meter-calibration controls for both recording and playback modes. Assuming your deck has these, this should be a simple matter for a competent technician to remedy. It will take him only a few minutes after he gets the deck open; sometimes it takes longer to open and close the deck than to repair it.

However, if your deck lacks the necessary controls, he will have to wire in or replace some resistors, and this can take substantially longer. For proper adjustment, bring a reel of the tape you ordinarily use. And before you take the deck home, have him demonstrate that the deck is now working properly.

If you have a problem or question on tape recording, write to Mr. Herman Burstein at AUDIO, 1633 Broadway, New York, N.Y. 10019. All letters are answered. Please enclose a stamped, self-addressed envelope.



CLASSICAL SOUNDS

Viadimir Horowitz-The Last Recording (Sony Classical) 405 - 985

Best Of The Canadian 401-596 Brass (CBS) Murray Perahia, Plano— Chopin: Piano Concertos Nos. 1 & 2 Israel Phil./ **Zubin Mehta Conductor** 403-337

Roger Norrington—Early Romantic Overtures London Classical Players (Angel) 406-090

The Boston Pops Orchestrs—Music Of The Night Pops On Broadway 1990 John Williams, Conductor (SOCL) 405-993

Jay Hoggard-Overview 408 - 211

Dave Valentin & Herbie Mann—Two Amigos (GRP) 408-096

Tom Scott—Them Changes (GRP) 408-088 Larry Carlton—Collection (GRP) 407·825

Courtney Pine—The Vision's Tale (ANTI) 407-494

Don Grusin—Raven 407·452

Jack DeJohnette— Parallel Realities (MCA) 407:270

Charles Mingus—Epitaph (Columbia) 406 • 660/396 • 663

McCoy Tyner—Things Ain't What They Used To Be (Blue Note) 406·4

406:462 Randy Brecker—Toe To Toe (MCA) 406·3

David Sanborn—Close Up (Warner Bros) 370-304

Bobby McFerrin—Simple Pleasures (EMI) 369·306

368-043

Basia-Time And Tide

Yo-Yo Ma-Great Ceilo Concertos (CBS Master) 401-604/391-607

Isaac Stern-Humoresque Favorite Violin Encores (CBS Master) 405.720 Dvorak: Violin Concerto; Romance; Carnivai Over. Midori; Mehta, NY Phil.

(CBS Master.) 386-573 Zubin Mehta, Cond.

New Year's Concert 1990 Weiner Philharmoniker (SOCL) 407 · 189 Kathleen Battle-Handel:

Arias Academy Of St. Martin In-The-Fields Neville Marriner (Angel) 407-155

Lee Ritenour—Stolen Moments (GRP) 406-280

Moments (C....)
The Rippingtons—
Moonlighting (GRP)
406-272

Flim & The B.B.'s-New Pants (Warner Bros) 406-017 Patti Austin-Love is

Gonna Getcha (GRP) 405-951

John Scoffeld—Time On My Hands (Blue Note) 405-928

Najee—Tokyo Blue 405-910

The Gary Burton Quartet
—Reunion (GRP) 405-118

Joey DeFrancesco-Where Were You? (Columbia) 404-939

Rich Margitza—Color (Blue Note) 404·764 Charnett Moffett —Beauty Within (Blue Note) 404·756

Oscar Peterson—The Trio 367-268

The Manhattan Transfer
—Brasil (Atlantic) 363:648 Duke Ellington Communication Digital Duke (GRP) 357-350 Michel Petrucciani-Music (Blue Note) 404-624

Chick Corea Elektric Band-Inside Out (GRP 404-574

George Howard— Personal (MCA) 404-558

Dianne Reeves-Never Too Far (EMI) 404.517 Frank Morgan—Mood Indigo (ANTI) 404 404 - 152

Mike Stern—Jigsaw (Atlantic Jazz) 403-493

Eddie Gomez-Street Smart (Columbia) 403-360

Stanley Clarke/George Duke—3 (Epic) 403·352 George Benson—The Best Of George Benson Original CTI Recordings (CBS Associated) 403-246

Dave Grusin-The

Fabulous Baker Boys Soundtrack (GRP) 402-958 Randy Crawford—Rich And Poor (Warner Bros.) 401-950

Dizzy Gillespie-The Symphony Sessions August 25, 1989 (Pro Jazz) 401-943

David Benoit—Waiting For Spring (GRP) 401-901 Basia—London Warsaw New York (Epic) 401.752 Kenny G Live (Arista) 401-505

Happy Aniversary, Charlie Brown—Various Artists (GRP) 400+846 Strait No Chaser-Music from the Motion Picture Thelonious Monk 400-614 (Columbia)

Dave Grusin—Migration (GRP) 400-044

Chuck Mangione—The Best Of Chuck Mangione (A&M) 340-547

Branford Marsalls - Trio Jeepy (Columbia) 381-830 Miles Davis—Amandla (Warner Bros.)

Michel Camilo-On Fire 389 - 999 Earl Klugh—Solo Guitar (Warner Bros) 389·932 Nancy Wilson—Lady With

Nancy Wilson——, A Song (Columbia) 389-692

Quincy Jones—Back On The Block (Qwest Warner Bros) 389.577 389-577 Lou Rawls-At Last

387-589 (Blue Note) Victor Bailey-Bottom's Up (Atlantic Jazz) 387-464

Freddle Hubbard-Times are Changing (Blue Note) 387-449

Stanley Turrentine—La Place (Blue Note) 387·159

Charlie Parker-Bird/The Charlie Parmer
Savoy Recordings, Vol. 1
(Savoy Isazz) 383-950

The Dave Brubeck Quartet—Time Out

Benny Goodman

(CL Jazz Masterpieces)

Sextet-Slipped Disc 1945-46 (CL Jazz Masterpieces) 377-531

353.060

Harry Connick, Jr. When Harry Met Safly— Music From The Motion Picture (Columbia) 386-821

George Benson— Tenderly (Warner Bros

384-214 Dr. John-In A Sentimental Mood (Warner Bros) 384-040 Diane Schuur-Collection

(GRP)
Pat Metheny Group—
Letter From Home (Geffen)
383-901

Jean Luc Ponty-Storytelling (Columbia) 383-521 Grover Washington, Jr.—

Time Out Of Mind (Columbia) 383-539 Steps Ahead—N.Y.C 381-681

Kirk Whaium-The Promise (Columbia)

380-436 Hiroshima—East (Epic) 379-321

Dave Grusin Collection 378 - 398

Joe Sample—Spellbound (Warner Bros.) 378-224

Al Jarreau - Heart's Horizon (Reprise) 376-186 Bird—Originary

Bob James—Ivory Coast (Warner Bros) 372·789 (Warner Bros) Take 6 (Reprise) 372.680

LEGENDARY JAZZ PERFORMANCES

Chet Baker-Let's Get Billie Holiday-Lady In Lost, The Best Of Chet Baker Sings (CAPJ) Satin (CL Jazz Masterpieces) 407-486 The Best Of Chess Jazz

--- Various Artists (Chess) 363.937 Charles Mingus-Mingus Ah Um (CI Jazz

Masterpieces) 354.795 Great Moments In Jazz-

Various Artists (Atlantic) 376-582/396-580 **Ray Charles and Betty**

Carter (Dunhill CD Classics) 376-293 Ornette Coleman-The

Shape of Jazz to Come (Atlantic) 371-641

Duke Ellington Orch. & Count Basie Orch.—First Time The Count Meets The Duke (CL Jazz Masterpieces) 353-078

COLUMBIA HOUSE, 1400 N. fruitridge Ave.

P.O. Box 1129, Terre Haute, Indiana 47811-1129

Louis Armstrong And His -Satch Plays All-Stars—Sa Fats (CL Jazz Masterpieces) 353:169



Miles Davis—Kind of Blue (CL Jazz Masterpieces) 353.045

Theionious Monk—The Genius Of Modern Music Vol.1 (Blue Note) 407-445 Nat King Cole—Nat King Cole And The King Cole Trio (Savoy Jazz) 400.648 John Coltrane—Giant Steps (Atlantic) 371·591

HERE'S HOW TO GET YOUR 8 CDs FOR 1c...

- · Just mail the coupon and we'll send your 8 CDs, together with a bill for 1¢, plus shipping and handling.
- You agree to buy just six more selections in the next three years, at regular Club prices (currently \$12.98 to \$15.98, plus shipping and handling)-and you may cancel membership at any time after doing so.
- Free Music Magazine sent every four weeks (up to 13 times a year), describing the Regular Selection for your listening interest, plus hundreds of alternates. And Special Selection mailings up to six times a year (total of up to 19 buying opportunities)
- Buy only what you want! If you want the Regular or Special Selection, do nothing-it will be sent automatically. If you'd prefer an alternate selection, or none at all ust mail the response card always provided by the date specified.
- You always have 10 days to decide; if not, you may return the Selection at our
- Haff-Price Bonus Plan. If you continue your membership after fulfilling your obligation, you'll be eligible for our moneysaving bonus plan. It lets you buy one CD at half-price for each CD you buy at regular Club price.
- 10-Day Free Trial. We'll send details of the Club's operation with your introductory package. If not satisfied, return everything within 10 days with no further obligation.
- Extra Bonus Offer: you may take one additional CD right now at the super-low price of only \$6.95—and you are then entitled to take an extra CD as a bonus FREE! And the super-low price of only \$6.95—and you are then entitled to take an extra CD as a bonus FREE! And the super-low price way for the property of the you'll receive your discounted CD and your bonus CD with your 8 introductory selections—a total of 10 CDs in all!

Please accept my membership application under the terms outlined in this advertisement. Send me the 8 Compact Discs listed here and bill me 1s plus shipping and hondling for all eight, 1 agree to buy six more selections at regular Club prices in the coming three years—and may cancel my membership at ony time ofter doing so. SEND ME THESE 8 CDs FOR 14 (write in numbers below): My main musical interest is (check one): (But I may always choose from any category) ☐ Soft Rock □ Classical ☐ Jazz Wynton Marsalis, Michael Bolton, Vladimir Horowitz

Spyro Gyra	rieelwood Moc		Kathleen Battle
Ar. Ars. Phot First Name	Innol	Last Name	Extra Bonu Offer: also send
Address	THE COL	Apt	me this CD for which will be billed an add tional \$6.95.
iity			and I'm entitled t
tate	Tyes Disto	ZipVRM/F6	

VRN/59

ections with two numbers contain 2 CDs and count as 2—so write in both numbers © 1990 CBS Records COLUMBEA HOUSE: Terre Haute, FN 47811 @ 1990 CBS Records Inc.

Do you have a credit card? (03) Yes No

AUDIOCLINIC

JOSEPH GIOVANELLI

Ribbon Tweeters

Q. I would like to know the advantages and disadvantages of using ribbon tweeters as opposed to dome or cone tweeters.—Name withheld

A. A ribbon tweeter has a tremendously transparent sound quality; I have yet to hear a cone or dome tweeter work as well. I have not checked it, but it seems to me that the ribbon tweeter would tend to beam the highs, whereas the dome tweeter would disperse them.

Ribbon tweeters are expensive to produce, and those that I have seen have not been acoustically efficient. Thus, if connected as add-ons to existing tweeters, this lack of efficiency could make it difficult or impossible to balance against the other drivers in the system

Most ribbon tweeters are best at reproducing the higher frequencies. Thus, if they were used to replace more conventional tweeters in an existing system, the crossover networks would no longer cross over at the correct frequency. In that situation, you would probably have to continue using the existing tweeters, adding a second crossover network at perhaps 8 kHz. where the ribbon would take over. This network would roll the existing tweeters off, avoiding response peaks caused by duplication of frequencies in the vicinity of the crossover point. It would also ensure that the ribbon tweeters would not be forced to handle frequencies too low for them.

Direct Coupling and Loudspeaker Demagnetization

Q. A power amplifier owner's manual I've read mentions several disadvantages of direct-coupled amp designs, saying that any d.c. offset in the amplifier's output will slowly demagnetize the woofer magnets. I noticed that when I switched my speaker selector on, the woofer cones moved forward very slightly, so I measured the voltage across the amplifier's output terminals: It was about 150 mV.

Is the manual I've read correct? If so, what will be the long-term effect of this d.c. level on the speakers?—Bill Prunkl, Glen Burnie, Md.

A. I really doubt that 150 mV will be sufficient to damage the speakers. Also, the effect of d.c. offset depends

on its polarity. While one polarity can weaken the woofer's magnets, the opposite polarity will tend to *magnetize* the woofers rather than demagnetize them

Some amplifiers have internal adjustments that can be used to null out the offset voltage. Check with your amplifier's manufacturer or a qualified technician to see if your amp's offset can be reduced or eliminated by this or other means.

Videocassette Life

Q. How many times, within reason, can I expect to be able to re-record a videocassette before the tape becomes unusable?—Stephen Goodwin, StonyBrook, N.Y.

A. There's no definite answer. The number of recording and playback cycles to which a tape can be subjected depends on its quality and on the cleanliness and condition of the VCR's drum and tape path. I have one cassette I've been using for years, and which I have doubtless run at least 100 times. I do find that there are significant dropouts at its start, but if I wind past the first 10 feet of tape, quality is fine again. I suspect that the greater wear at the start is occasioned by cueing before playing and/or copying portions of the tape.

Auto Radio Background Noise

Q. I have a 1984 Corvette. When playing a tape, the system sounds fine. The radio, however, has background static. I have had the radio in for repair twice, tried a new antenna, and have added a signal booster and a filter. The background noise is still there.

Less expensive radios in our other cars don't have this problem. Any advice or suggestions you can offer would be gratefully appreciated.—D. J. Batka, Roswell, Ga.

A. I have very little to go on regarding the background noise you mentioned. Is this sound heard only when listening to AM? Is the sound present regardless of whether the engine is on or off?

Given the information you presented, I have no way of knowing if the problem is in your radio, the car's ignition system, or in the antenna transmission line. You mentioned changing antennas. Did you check the transmis-

sion line (the cable that connects the antenna to the radio) to see if it is "open" or shorted? If this cable is damaged, the best antenna in the world will be ineffective. Have you listened to your radio while playing it in the service shop? You would at least know that it worked there.

(*Editor's Note:* A Corvette's plastic body provides less shielding than a conventional car's metal one, so radio interference is a common problem. Check with other Corvette owners in your area to see which local stereo installers have coped successfully with this situation.—*I.B.*)

Note

Whether or not I use a particular letter in "Audioclinic," every letter is answered. This one-on-one correspondence with readers is one of the things that makes *Audio* the unique publication that it is.

I enjoy answering all of your guestions. It is not possible for me to inspect a system while attempting to work through each problem. I suppose you can say that each answer is really a guess. But this isn't "Twenty Questions"-I get only one shot at the answer. To make my guesses more accurate, I need all the help you can give me, right from the start. So when writing, try to give me as much information about your problem as you can. Sometimes the thing you don't think is important is just what I need to answer you correctly. I'd rather that you send me too much information than too little.

It would also be helpful if you would let me know whether or not we can publish your name in connection with your question. In this regard, I never do publish a question without letting the reader know that in advance. If my correspondence doesn't mention using your question, you can assume that it won't appear in print. You can be sure, however, that the fact that I don't select a given question does not mean I take less care when answering you than I do when answering a question that will be published.—J.G.

If you have a problem or question about audio, write to Mr. Joseph Giovanelli at AUDIO Magazine, 1633 Broadway, New York, N.Y. 10019. All letters are answered. Please enclose a stamped, self-addressed envelope.

SONY ANSWERS THE THREE BIG QUESTIONS ABOUT DAT.



Why do I need Digital Audio Tape? Why are people making such a fuss over this new format? Isn't Compact Disc the answer to all my audio needs? Isn't the analog audio cassette destined to continue forever? The questions may sound simplistic, but they're well worth asking. Because any new format merits special attention. And because the answers shed light not merely on DAT, but on Compact Disc and the future of audio at large.

THE DIGITIZATION OF AUDIO.

Music lovers can be forgiven if they think of Compact Disc and digital audio as one and the same thing. So powerful and so successful has the Compact Disc been, that many consider the digital revolution to be an accomplished fact. But in fact, CD is simply the first successful component of the digital age. Which means it was the first to introduce millions of Americans to the overwhelming benefits of digital audio. These include frequency response that's uniformly flat. A hundredfold decrease in distortion. Wow and flutter so low, they can't even be measured. And most important of all, dynamic range approaching that of a live concert.

The CD introduced digital disc playback to the home. In effect, making your CD player the digital turntable. In like fashion, many more digital components are on their way. We've already seen the dawn of Digital Signal Processing (DSP) preamplifiers and soon we'll see Digital Audio Broadcast (DAB) tuners. And it's no coincidence that more and more components are offering direct digital-to-digital interface. Digital Audio Tape (DAT) fits perfectly into this larger pattern, bringing all the sonic benefits of digital audio to tape recording and playback. And just as analog cassettes coexisted with LP's, DAT will coexist with CD - "sister" formats of the digital age.

THE DAWN OF DIGITAL RECORDING.

Far from being a recent development, digital recording actually preceded the Compact

Disc. After all, professional digital recorders were needed to create the master tape for every Compact Disc. In fact, the modern age of digital recording dates back to the introduction of Pulse Code Modulation (PCM) processors in the 1970's.

During those years, Sony realized that the extraordinary recording bandwidth of professional VCR's could be used to record stereo sound encoded as PCM digital signals. Sony reasoned that encoding the sound in this way would result in tremendous sonic benefits — the same benefits



Holding up to 2 hours of CD-quality sound, the DAT cassette is a mere 47% the size of a standard analog cassette.

familiar to any CD enthusiast today. The first result of Sony's thinking was the world's first home digital component, the Sony PCM-1 in 1977. When connected to an ordinary home VCR, the PCM-1 made possible audio recording of unprecedented quality.

GATHERING STEAM.

The PCM-1 was quickly followed by the world's first processor for CD mastering, the Sony PCM-1600, in 1980. (To this day, more CD's have been mastered on Sony 1600 Series processors than on all other brands combined.) Next came the world's first portable

TMS COMPARISON IS NO COMPARISON: ANALOG CASSETTE VERSUS DAT.

	DAT (R-DAT)	ANALOG CASSETTE	
Sampling frequency	48 kHz	_	
Quantization	16-bit linear	_	
Frequency Characteristic	2–22,000 Hz Approx. 25–20,000 H		
Dynamic Range	96 dB or more	65 dB (noise reduction o	
Distortion Factor	0.005% or more	0.5%	
Wow and Flutter	Less than measurable limit	Approx. 0.018%	
Recording Time	2 Hours Max. 2 Hours (standard mode)		
Tape Width	3.81mm	3.81mm	
Tape Speed	8.15mm/s (standard mode)	Approx. 4.8cm/s	
Track Width	13.591pm	600pm	
Cassette Size (W x D x H)	73 x 54 x 10.55mm	102.4 x 63 x 12mm	

digital system, the legendary PCM-F1 in 1981. Its digital-to-analog conversion circuitry was to influence the design of the first generation of CD players, introduced the following year. The trail of development soon led to the professional DASH-format open-reel decks that reign at today's top recording studios. Sony's 2-track, 24-track and 48-track recorders constitute the world's best-selling professional digital series.

the audio performance of the newly-introduced Compact Disc.

Sony met these goals in 1982 with a proposed format using the rotating head-drum technology of VCR's. The prototype was called Rotary-Head Digital Audio Tape, or R-DAT for short.

But Sony did not take R-DAT directly to market. From our experience with Compact Disc, we understood that universal standardization is vital to a format's success. Sony knew that R-DAT hardware and software had to be interchange-

able from manufacturer to manufacturer and country to country.

So Sony met with 83 other hardware, music and blank tape companies in the international Digital

Audio Tape Conference. The conferees evaluated R-DAT versus competing tape technologies. They tested. They probed. And they gave the go-ahead for full-scale development of the R-DAT format. Their efforts resulted in the DAT format we know today.

THE CURTAIN GOES UP ON A NEW ERA IN DIGITAL.

By April of 1987, Sony was marketing the new DAT recorders to consumers overseas. Soon Sony professional DAT



Before anyone could agree on a worldwide standard for rotary-head DAT, someone had to build the first prototype. That someone was Sony.

machines were being sold to recording studios worldwide. Next Sony DAT duplication systems were introduced to help record companies establish the library of prerecorded DAT software. Now DAT is ready for the most important evaluation of all. Yours.

THE COMING OF DAT.

With professional digital recording an accomplished fact by the early 1980's, Sony embarked on developing an easy-to-use consumer digital recording format. Unlike the PCM processors, which recorded digital audio onto videocassettes, this would be a dedicated audio format. It would have to be small, to accommodate portable and autosound applications. It would have to support a variety of time. track number and search functions. And it would have to equal

Sony's 48-track studio digital recorder, the PCM-3348.



TOW.

How does DAT work? How on earth does it capture 2 hours of CD-quality music on that miniature cassette? How did they get DAT to work in a car or portable player? And how did they overcome the challenge of tape wear and tear? The answer is surprisingly simple. DAT takes two familiar technologies and combines them in an unfamiliar way: the digital audio technology of the Compact Disc and the helical-scan recording technology of the VCR. Here's how.

THE KEYS TO DIGITAL SOUND.

Behind every digital audio format there stand two key parameters that — before anything else takes place — largely determine sound quality. They are the quantization scheme and the sampling rate. Thus, the CD gets its spectacular dynamic range directly from 16-bit linear quantization. And the full, 20,000 Hz frequency response of CD is the direct result of the 44.1 kHz sampling rate.

The news is that the DAT format retains exactly the same 16-bit linear quantization and exactly

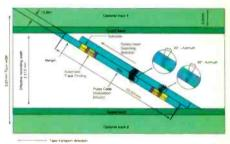
the same 44.1 kHz sampling rate as CD. So you can expect the same spectacular sound from a DAT recorder as you're now getting from your CD player. In addition, the 44.1 kHz rate enables record companies to release DAT titles from the same masters they use

for CD. The DAT format also offers a 48 kHz sampling rate for recording from live and analog sources. And the option of the 32 kHz sampling rate facilitates a Long-Play Mode — giving you up to four hours of FM-quality music on a single DT-120 cassette!

The 44.1 kHz sampling rate does more than endow DAT with CD-quality sound. Along with direct digital inputs, it enables DAT to perform the amazing process of digital-to-digital recording.*

THE CHALLENGE OF GETTING THE MUSIC ON TAPE.

While the digital specs of DAT undoubtedly assure high quality. they also require a recording bandwidth that's immense. A little arithmetic shows that while good analog decks have a bandwidth of 22,000 Hz, DAT requires much, much more. With a 48 kHz sampling rate, with each sample requiring 16 bits, and with two channels of sound to record simultaneously, the data rate is 48,000 x 16 x 2, or 1.536,000 bits per second. Which means a DAT recorder must have a bandwidth of at least 1.536,000 Hz!



As does a VCR, DAT records the signal onto the tape in a series of diagonal tracks. Different azimuth alignment for A and B heads minimize crosstalk. As In 8mm video, Automatic Track Finding (ATF) eliminates the complexity of a separate control track.

VCR TECHNOLOGY TO THE RESCUE.

How does DAT derive its vastly increased bandwidth? From the helical scanning, rotaryhead technology of VCR's. All conventional audio recorders use stationary heads that record linear tracks as the transport drives the tape past the heads. In analog cassettes, the tape moves past at a stately 1-7/8 inches per second (ips). Openreel analog decks achieve higher quality by moving faster — anywhere from 7-1/2 ips up to 30 ips for professional recorders.

In contrast, DAT uses a rapidly spinning rotary head drum that records thousands of diagonal tracks. Typically spinning at 2,000 rpm, the drum lavs down tracks with an effective tape-tohead speed of over 120 ips more than four times faster than the finest professional analog decks. This high "writing" speed is the foundation of the DAT format. It makes possible DAT's unique combination of recording capability, spectacular sound, and amazing compactness. It also gives the head drum a flywheel effect that makes DAT particularly immune to the shock and vibration that can interfere with car stereo and portable audio systems.

DAT's diagonal tracks are themselves a study in microscopic precision. Each track is less than one tenth the thickness of a single human hair. The tracks fill the tape with information of such high density that each square inch holds 114 million bits of data. That's the equivalent of 7,100 typewritten pages in every square inch of tape!

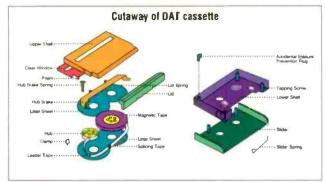
ERADICATING ERRORS.

Considering recorded tracks of such amazing density, you might think that tape dropouts and tape wear would be formidable concerns. Thanks in part to Sony technology, the DAT format automatically overcomes the problem of tape irregularities. DAT records a vast quantity of redundant information that can be called upon at any time to identify and fill even large gaps in the music. All told, DAT incorporates twice the error-correction capability of CD. And as with CD, error correction doesn't just approximate the original data. It usually reconstructs that data completely.

EASY ACCESS.

Part of CD's undeniable allure is its remarkable access functions. The CD's time display and track number functions are made possible by digital subcodes placed onto the disc alongside the music. In much the same way, DAT offers similar subcodes for elapsed time. track number, Start ID, Stop ID, and Skip ID - giving you CD-like ease of access to your music. As you would expect, prerecorded DAT cassettes come with subcodes already in place. But because DAT is a also recording format, you can also place, erase and adjust the order of these operational subcodes on the tapes you record. And of course, these operations will not affect the integrity of the music.

- A. Rotary Drum
- B. Magnetic Heads
- C. Guide Rollers



The DAT cassette shell features an erasure-prevention slider, a fulf complement of recognition holes, and extraordinary physical protection of the tape itself.

A MASTERPIECE OF MINIATURE ENGINEERING.

Perhaps the most impressive aspect of the DAT format is the cassette itself. A technological triumph in its own right, the DAT cassette can hold up to 10.8 billion bits of musical data. Yet it's 47% smaller than the standard audio cassette. The secret is that the metal particles that hold the magnetic

signal have been reduced to sub-microscopic size.

The design of the DAT cassette protects these invisibly small particles from the ravages of dust, dirt and fingerprints. When ejected from the deck, the tape shell snaps shut, sealing off not only the tape, but the reel hubs and guidepost holes as well. In this way, the cassette shell prepares DAT for the rigors of car and portable use.



HERE.

Where is the DAT format headed? Where will I be able to play my DAT cassettes? And where will I find prerecorded DAT? Many newcomers to the new format. assume DAT is just for recording superlative tapes for playback at home. And while the new home DAT recorders will unquestionably meet such high expectations, these machines represent only the first chapter of the DAT story. Even at this early date, Sony can give some strong indications of what the future holds in store.

THE JUYS OF PLAYBACK.

Many would-be DAT owners believe that the only tapes they'll play on their machines are the ones they've recorded themselves. So you may be surprised to learn that a growing band of audiophile record labels have discovered that DAT represents an excellent playback medium for their digital recordings. So such trend-setting jazz labels as GRP and DMP are releasing many of their best titles on DAT. Influential classical labels, such as Capriccio, Chandos and Sony's own Sony Classical™ label are doing the same.



Audiophile record labels have begun to introduce their best digital recordings in the DAT format.

Sony is supporting these efforts in two important areas. We've created the world's first professional DAT duplication decks to produce prerecorded software. Next, we've installed a brigade of these duplicators in Sony's ultra-modern Digital Audio Disc Corporation plant in Terre Haute, Indiana, There, they form America's first DAT duplication facility, a resource not simply for our own record label, but for custom duplication available to anyone. Clearly, the DAT story encompasses not only hardware, but software, as well.

DAT: GOOD FOR YOUR SYSTEM.

As DAT has neared introduction on the U.S. consumer market. audiophiles have seen tantalizing glimpses of home high fidelity DAT recorders. With their aweinspiring specifications, the first crop of DAT home decks have led music lovers to expect great things. These expectations will not be disappointed. With DAT, you'll experience sound quality on a par with today's best CD players. You'll have a choice of analog or digital inputs and outputs for the highest quality interface now and in the future. And you'll run the

whole show by remote control.

As implemented by Sony in the DTC-700 and DTC-75ES, home **DAT brings** with it the expertise we've earned throughout 15 years in digital recording. You can hear it in

our proprietary High Density Linear Converter™ system. You can see it in our high-speed loading. And you can experience it in our ultra-stable 4motor transport. Which means Sony decks not only define DAT, they also refine it.

DAT: RIGHT AT HOME AWAY FROM HOME.

But home decks certainly do not represent the full extent of DAT hardware. The fact is, DAT was designed at the outset for music on the go. For one thing, the flywheel effect of DAT's rotating head drum makes for amazingly stable tape playback during the shakes, jars, and jolts of mobile operation. Then there's the DAT cassette itself. Its minuscule size was specifically chosen to facilitate the creation of car and portable players. And its sealed design helps protect the tape even when the environment is full of smoke, dust, dirt and grit. All told, DAT is convincingly well-suited to the widest range of audio recording and playback applications.

THE DRIVING EXPERIENCE.

With DAT, not only can you enjoy your tapes at home, you can play them back in the car. So you can drive while listening to the tapes you love, with the exacting standards of digital audio. Sony's new DTX-10th shows all the hallmarks that have made Sony the number one choice in car CD. This head unit looks for all the world like a conventional cassette

receiver. Yet it contains a full-function DAT player, an AM/FM tuner, and even control capability for a Sony DiscJockey® 10-disc changer. Sony fit all these abilities in a single DIN-size chassis that will fit the dashboard of almost any car.

YOU CARRY IT AWAY AND VICE VERSA.

Where is the perfect place to eniov DAT? Wherever you happen to be. Portable DAT recorders make digital tape as versatile as analog tape. Of course, portable DAT is a natural for Sony and the TCD-D3[†] DAT Walkman® recorder is just what you'd expect from Sony. Quite simply, it's the world's smallest, full-function DAT recorder. Which means it's got microphone inputs and Sony's HDLC Analog-to-Digital Converter built right in. The TCD-D3 even gets two hours of battery life on a one-hour charge. Which typifies the thoughtful engineering of all Sony DAT machines.

YOU CAN'T HAVE GREAT TAPE RECORDING WITHOUT GREAT TAPE.

An indispensable part of the DAT format is the blank DAT cassette. And Sony wouldn't think of introducing the new hardware without the DT-60. 90 and 120 blank cassettes to go with it. At the heart of these DAT cassettes are Sony Crystal Art magnetic particles that you'd need an electron microscope to see - but not to hear. Sony's UST coating places these particles across the tape surface with amazing uniformity. And Sony's proprietary HD & R binder system keeps them there. The sum total of which makes Sony DAT cassettes fully prepared for the rigors - and the glories - of Digital Audio Tape recording.

Sony DTX-10 Car DAT Player/Tuner /Preamp




POISED FOR THE FUTUR

There can be no doubt that DAT is much more than an interesting new piece of hardware. DAT represents the culmination of years of development in digital recording. DAT promises a wealth of exciting new opportunities in music recording and playback. And DAT embodies the next major step in the digitization of audio.

For more information on the format that brings tape recording into the digital age, call 1-201-SONY-DAT during East Coast business hours. And speak to the people best qualified to answer your digital questions. Sony. The Leader in Digital Audio[™].

Sony TCD-D3 DAT Walkman Recorder





HOME: SONY DTC-75ES DAT RECORDER

- High Density Linear Converter™ system
- Four-motor tape transport with digital direct drive
- 2nd-generation DAT circuitry with digital Large Scale Integrated circuits (LSI's)
- Choice of 2- and 4-hour recording and playback on a DT-120 tape
- Supplied Remote Commander® wireless remote control
- Optical, coaxial, and analog inputs and outputs
- 60-track programming
- Automatic Music Sensor™ track selection
- User programmable subcode functions

CAR. SONY DTX-10* DAT PLAYER/TUNER/PREAMP

- Complete head unit with DAT playback, AM/FM tuner, and DiscJockey CD changer control in a single, standard DIN-sized chassis
- Compatible with Long-Play mode
- 8x oversampling digital filter with dual 18-bit D/A converters
- 2nd generation proprietary digital LSI
- 3 motor transport
- Automatic power loading
- Automatic Music Sensor™ track selection, Intro Scan, Repeat Play and Skip ID play
- Multi-function, switchable illumination display
- SSIR tuner with 18 FM and 6 AM preset stations
- Front and rear preamp outputs

PORTABLE: SONY TCD-63* DAT WALKMAN® RECORDER

- World's smallest and lightest DAT recorder with built-in Analog-to-Digital Converter
- Sony's HDLC A/D converter
- 8x oversampling with dual 18-bit D/A converters
- Digital and analog inputs and outputs
- Built-in mic inputs
- Compatible with Long-Play mode
- Cue and Review at 25x normal speed
- Automatic Music Sensor™ track selection
- Automatic and manual start ID's
- Supplied AC adaptor/charger
- Optional car bracket
- Optional wireless remote control
- Back-lit LCD display

TAPE: SONY DT-60, 90 And 120 dat blank Cassettes

- Crystal Art metal particles a mere 0.17 microns long achieve the highest information density of any tape format
- Sony's UST coating process for maxi-mum uniformity, minimum tape dropouts
- Proprietary HD & R (High Dispersion and Reliability) binder system for improved durability, play after play
- Professional-quality back coating for smooth, stable tape running
- · High precision shell



Miracles of magnetic engineering, Sony DT-60, 90 and 120 blank tapes are definitive expressions of tape recording technology.

© 1990 Sony Corporation of America. All rights reserved. Sony, Automatic Music Sensor, DiscJockey, High Density Linear Converter, Remote Commander, The Leader in Digital Audio, Sony Classical and Walkman are trademarks of Sony.

Features and specifications are subject to change without notice.

* DAT products sold by manufacturer-authorized outlets incorporate the Serial Copy Management System, which will not prevent you from making a direct digital-to-digital copy from a digital source, but from such copies will prevent a second direct digital-to-digital copy from being made.

† Models DTX-10 and TCD-D3 available January, 1991.

SONY

THE LEADER IN DIGITAL AUDIO

AUDIO ON-SALE AT THESE FINE STORES

AUDIO DEALER LISTING

ALABAMA

Huntsville Audio Video Lab. 2801 Newby Rd.

CALIFORNIA

Los Angeles Henry Audio 2050 S. Bundy Drive

Mountain View Sound Goods 391 S. San Antonio Road

San Diego Stereo Design 9353 Clairmont Mesa Blvd.

COLORADO

Boulder Listen Up Inc. 2034 Avapahoe Street

Grand Junction The Sound Stop 528 South Tejon 636-1684

CONNECTICUT

Milford Starlander Beck 354 Woodmont Rd.

Waterbury Zinno Music Inc. 195 Meriden Rd.

FLORIDA

Daytona Beach Crystell Clear Sounds 2800 S. Nova Rd.

Tampa Audio Visions 14306 Dale Mabry Hwy. N.

W. Palm Beach Audio Advisors 2273 Palm Beach Lakes Blvd.

GEORGIA

Atlanta Stereo & Video Designs Inc. 6300 Powers Ferry

ILLINOIS

Bloomington Lasers Edge 512 IAA Dr.

Rockford Absolute Audio 4227 Maray Dr.

INDIANA

Portage Who's Your Entertainment P.O. Box 22

KANSAS

Wichita Advance Audio 5507 E. Kellogg

KENTUCKY

Okolona Acoustics Design Inc., 6303 Ulrich Ave.

LOUISANA

Baton Rouge Art Colley's Audio Specialists 711 Jefferson Hwy

MARYLAND

Lutherville Gramaphone Ltd. 1081 Tony Drive

MASSACHUSETTS

Beverly Destek Electronics 283-D Cabot Street

Northhampton Sound & Music Inc. Millbank Place 351 Pleasant Street

Otis Custom Audio Works Route 8

Pittsfield HBS Stereo Systems 237 1st Street Route 7

Plymouth PM Systems 20 Court St.

MICHIGAN

Dearborn Little Professor 22174 Michigan Ave.

Flint Custom Auto Sound G-3263 W. Pasadena

Rochester Rochester Book Center 1410 Walton Blvd. Rochester Hills Plaza

MINNESOTA

Austin Ferris TV & Stereo 116 N.E. 4th Ave.

Minneapolis Jerry Raskin's Needle Dr. 419 14th Ave. S.E.

MISSOURI

Verona Deca Autosound 157 Holloway

NEW HAMPSHIRE

Concord Audio of New England 31A S. Main

NEW JERSEY

Flemington
Universal Appliance & Entertainment
Rte 202 & South Main

Hoboken Stereo Distributors—NJ 844 Park Ave. Heaven in Hoboken

Morris Plains J.S. Audio 643 Speedwell

Verona Audio Connection 615 Bloomfield Ave.

NEW YORK

Hartsdale Stereo Depot 155 S. Central Ave.

Hicksville Avtronics Ltd. 260 Old Country Road

Lake Grove Audio Den Ltd. Smith Haven Plaza 2201 Nesconset Hwy

Lake Placid Audio-Vision Cold Brook Plaza

Liverpool Audio Excellence 4974 Alexis Drive

Merrick Performance Audio Svc. 2064 Sunr se Hwy

Montauk Montauk TV Service Main Street

New York Stereo Exchange Inc. 194 Mercer Street

Orchard Park Stereo Chamber Inc. Union & Orchard Pk. Rds

Roslyn The Discriminating Bar at the Harborview Shoppes 1518 Old Northern Blvd.

NORTH CAROLINA

Durham CD Superstore 5410 N. Highway 55

Morganston Audio Service Center 202 S. Sterling Street

OHIO

Warrensville Hts. Hoffmans House of Stereo 23031 Emery Road

OKLAHOMA

Oklahoma City Contemporary Sounds 10327 North May Ave.

PENNSYLVANIA

Fairless Hills Audiolab Stereo Center 500 Lincoln Hwy.

Hermitage Sounds Good To Me 2481 E. State

Wexford Audio Insights 10441 Perry Hwy #B

SOUTH CAROLINA

Columbia Sound Advice 2821 Ashland Rd.

TEXAS

Dallas Omni Sound 4833 Keller Springs

Houston Soundscape 2304 Portsmouth

Home Entertainment 2617 Bissonnet

Laredo Audio Systems Inc. 4500 San Bernardo

McAllen Showery Stereo 320 S. 10th

VIRGINIA

Danville Aeolian Svcs. 215 Main Street

Newport News Go-Ho Auto Audio 10817 Warwick Blvd.

Richmond Stereo Trading Post 8705 W Broad Street

WASHINGTON

Seattle
Definitive Audio
6017 Roosevelt Way N.E.

WISCONSIN

Greenway Hı-Fi Heaven 1917 S. Webster Ave.


THE BOOKSHELF

Handbook for Sound Engineers edited by Glen Ballou. Howard W. Sams & Company, 1,247 pp., hardback, \$79.95.

Audio Engineering Handbook edited by K. Blair Benson. McGraw-Hill Pub. Co., 1,040 pp., hardback, \$83.50.

The mammoth Handbook for Sound Engineers is subtitled "The New Audio Cyclopedia," an obvious and purposeful reference to Howard Tremaine's Audio Cyclopedia of earlier years. The preface, however, makes no mention of the earlier volume. The 31 chapters of this new handbook have some correspondence to the 25 chapters of the second edition of Tremaine's work, but changes in emphasis reflect the passing years and changing technology. The handbook groups its chapters into seven parts: "Acoustics" (eight chapters), "Electronic Components for Sound Engineering" (four chapters), "Electroacoustic Devices" (two chapters), "Audio Electronic Circuits and Equipment" (eight chapters), "Recording and Playback" (three chapters), "Design Applications" (four chapters), and "Measurements" (two chapters). The text and illustrations of the large (71/2 x 93/4 in.) pages are well produced, making for excellent legibility.

F. Alton Everest wrote the first six chapters of "Acoustics": "Fundamentals of Sound," "Pyschoacoustics," "Acoustics of Small Rooms," "Common Factors in All Audio Rooms. "Acoustical Design of Audio Rooms," and "Recording Studio Design." These 150 pages contain much helpful information presented in the lucid style for which the author is well known. Propagation of sound, refraction, diffraction, and the inverse-square law are among the fundamentals discussed. The hearing mechanism; critical bands; delay effects; room characteristics; studio construction criteria; heating, ventilation, and air-conditioning systems; reverberation; absorption; diffusion, and designs of specific studios are among the many subjects receiving careful attention. A few additional words should have been written in the first or second chapter to warn of the limitations of a spectrum-level reference when the noise energy has a slope. Very good information and guidance is supplied on planning, design, and construction.



"Rooms for Speech, Music, and Cinema" by Rollins Brook and Ted Uzzle covers the characteristics and design of large rooms. Considering the limited space (44 pages), I found the coverage very satisfactory for such broad subjects. I did feel, however, that more discussion was needed on cinema surround-sound systems. The acoustics of outdoor performance sites would benefit from at least a chapter section. but they didn't get that. The final chapter in Part 1, "Acoustics of Open Plan Rooms," provides pertinent and cogent comments on the design of such office spaces, although success is not as easily attained as implied

The four chapters on "Electronic Components for Sound Engineering" which make up Part 2 cover "Resistors, Capacitors, and Inductors," "Transformers," "Tubes, Discrete Solid-State Devices, and Integrated Circuits," and "Heat Sinks, Wire, and Relays." Author Glen Ballou has used the space well, and the reference material is probably sufficient for many. Other sources may be needed, however.

The electroacoustic devices covered in Part 3 are grouped under "Microphones" and "Loudspeakers, Enclosures, and Headphones." The 90 pages written by Glen Ballou cover the many types of microphones and convey useful information on specific models. Electret, PZM (Pressure Zone Microphone), and wireless microphones are among the types of units covered, with valuable details on PZM usage and well-chosen criteria for selecting

wireless systems included. Pickup patterns and responses of specific models are described. Actual usage of microphones is covered to some extent, and the recommendations will guide those with limited experience.

Clifford Henricksen wrote the section on "Loudspeakers, Enclosures, and Headphones." It starts with several pages on speaker measurements and standards-an important inclusion. The section on electromagnetic motor configurations and associated elements is essential reading for those who ought to know what's going on in there. Cone drivers, diaphragms, and suspensions are covered. Various types of enclosures, their design, and Thiele-Small parameters are discussed. Information is provided on compression drivers and various types of horns. The systems section is wide in its coverage, but depth is lacking on some points. Electrostatic and piezoelectric speakers and headphones get just a couple of pages each.

Part 4, "Audio Electronic Circuits and Equipment," constitutes one guarter of the handbook: Over 300 pages are allotted to its eight chapters. The information in the 52 pages on amplifiers, by Gene Patronis, Jr. and Mahlon Burkhard, is certainly worthwhile, with sections on the transfer function, feedback theory, and operational and power amplifiers. I felt, however, that automatic mixers got too much emphasis in the preamp section, and some large schematics were of limited interest. The next chapter (by Ballou) is a short one on the basic types and characteristics of attenuators. The "Filters and Equalizers" chapter (also by Ballou) starts with 30 definitions and short explanations. Good coverage on passive equalizers includes constant-k and mderived filters, but, from my viewpoint, the section on active filters is too short and too much space is given to schematics of marginal interest. Parametric and transversal equalizers are not discussed-curious and unfortunate omissions. The short chapter on "Delay" (by Burkhard) could stand some expansion, but many facets of the subject get good basic explanations.

The next three chapters are by Glen Ballou, starting with "Power Supplies." It provides good overall understanding of power-supply designs and charac-

Our competition would love to rip us apart.

Remove the heavy duty transformers.

Eliminate the independent power supplies.

Disconnect proprietary signal enhancing circuitries. Replace metal panels, chassis, and trays with plastic.

These are a few of the things our competition would love to do to our components.

Because it's the only way they could make them as good as their components.

At Onkyo, we believe technology without quality is meaningless. Our new AV Receiver line, for example, offers the most advanced multi-room, multi-source control. Yet at the heart are transformers and heat sinks substantially larger than those found in other brands. After all, if the sound is anemic, who cares how many rooms you can hear it in.


These new AV Receivers also feature Dolby Pro Logic, driven by 5 discrete power amplifiers. So the critical center channel doesn't get short changed. And your viewing and listening enjoyment short circuited.

Onkyo components sound better because they're built better. It's a difference you can hear—and see.

Artistry in Sound



200 Williams Drive, Ramsey, N.J. 07446 201-825-7950



Ballou's handbook offers a great deal of information and guidance, presented very well indeed by several of the noted authors.

teristics, including batteries. "Constant- and Variable-Speed Devices' describes basic motor types, but coverage is lacking on turntable and taperecorder drive specifics, such as speed control, servos, and designs for tension control. (Later chapters do have some information.) The next chapter is on "VU and Volume-Indicator Meters and Devices." The exposition on what makes a VU meter is quite clear, but a contradiction shows up in a paragraph title, "Peak-Reading VU Meters." This would be the place to discuss the standards in IEC 268-10, but no mention is made of them here.

"Consoles and Systems" is the last chapter in this part, and an impressive 127 pages it is. Steve Dove presents a lot of information in a lucid, tutorial style that more technical authors should emulate. He builds the topic by discussing the essential elements, including the history that led to particular choices. Subjects include op-amps, grounding, switching, input design, transformers, equalizers, mixing, monitoring, the console system, and console automation and computers.

Part 5, "Recording and Playback," starts with 108 pages on "Disk Recording and Playback" by George Alexandrovich. This chapter is an excellent combination of breadth and depth, providing many useful details on heads, cutting, manufacturing, turntables, arms, cartridges, mastering, preamps, noise reduction, and test records. The section on digital disc recording and playback, however, is rather short. The 43-page chapter on "Magnetic Recording and Playback," by Dale Manquen, is well written. It covers transports, tensioning, guiding, heads, noise, losses, tape, electronics, and other subjects. I do wish the subject matter had received twice the number of pages. The 14-page "Digital Recording and Playback," by the same author, also seemed constrained by lack of space, and the information on the CD is quite limited.

Part 6, on "Design Applications," has four chapters. Chris Foreman's "Sound System Design" is the first one, and its 94 pages emphasize system design for large rooms. Sections on equalization and other signal processing, test equipment, grounding and shielding, wiring, and troubleshooting add to the value of

this chapter. A worthwhile inclusion is the brief coverage of design software. Just nine pages for "Systems for the Hearing Impaired," by Rollins Brook and Lawrence Philbrick, left me somewhat frustrated, but the basic information provided will help those of limited experience. "The Broadcast Chain," by Douglas W. Fearn, gives a rather cursory look at lines, transmission, specifications, and receivers in its 16 pages, but that may be enough for sound engineers. That is also true for the 25 pages of "Image Projection" by Ballou, covering lenses, still and motion pictures including soundtrack pickup, and projection techniques.

Part 7 has two chapters on "Measurements." Don Davis presents a good collection of background, guidance, and specific instructions in the 43 pages of "Audio Measurements." The author puts emphasis on TEF analysis, based on Richard Heyser's work, in preference to using FFT analyzers. "Fundamentals and Units of Measurement," by Ballou, has the expected weight on sound in its 36 pages, but information is included on electrical and general physical units.

The index for the Handbook for Sound Engineers is 21 pages long, too short for a book of 1,247 pages. The tables of contents for the chapters are quite detailed, more so than with most similar books, and that does help. Some chapters had fairly extensive references and bibliographies at the end, but others had no listings. In general, the references were not as up-to-date as I expected. This volume offers a great deal of information and guidance, sometimes presented very well indeed by particular authors. Overall, I felt a weighting toward sound reinforcement systems, although much of the material can be applied in other areas of sound. The price is high, but the cost per helpful bit would be quite reasonable for many.

The Audio Engineering Handbook has 17 chapters, an index, and a detailed table of contents. It covers six categories: Fundamental concepts of sound, hearing, and acoustics; audiosignal spectrum and transmission; digital and analog processing and recording; sound pickup, amplification and reproduction; program production, and measurements and standards.

"Principles of Sound and Hearing," by Floyd E. Toole, is the first chapter, and its 71 pages provide an excellent tutorial on fundamentals. English and metric units are both given, which is very helpful. Coverage of the subject is broad, with sections on comb filters, propagation, room modes, psychoacoustics, timbre, perceptual dimensions, ear functions, stereophonic imaging and localization, precedence effect, binaural discrimination, sound quality, listening tests, and hearing conversation. The depth of presentation is good.

"Audio Spectrum," by Douglas Preis, discusses time and frequency domains, introducing fundamental concepts of signals along with the associated math. Spectra, Fourier analysis, transforms, types of signals, linear distortion, minimum-phase systems and responses, and much more are presented. The reader will find rewards in the study and understanding of this material. Basic understanding from this well-written text is quite possible without complete comprehension of equations and the concepts expressed.

"Architectural Acoustic Principles and Design Techniques," by Richard G. Cann and K. Anthony Hoover, covers subjects that would benefit from more than the 44 pages given. There is, however, good information on absorption, noise-reduction coefficients, reverberation, transmission loss, and other subjects. Material on mechanical systems, isolation, and vibration add to the value of the chapter. The typographical error, "special handling Lucy 3-17-88" (page 3.11), was more amusing than distracting.

"Digital Audio" covers a great deal in its 82 pages. The first part, "Digital Techniques" by P. Jeffrey Bloom and Guy W. McNally, starts with discussion of digital signal fundamentals, performance targets, and the human receiver. A/D conversion, anti-aliasing, sample and hold, dither, and other subjects are covered succinctly. Professional applications include S-DAT and R-DAT, editing, and processing; motion-picture technology and transmission systems get space as well.

The second part, "Processing Circuits and Components," was written by Leonard Sherman and Jerry Whitaker



The Big Klipsch Sound Is Now Small In Size And Price

You've always expected KLIPSCH to give you a big, dynamic sound. Yet KLIPSCH has never been known for making small speakers.

Well allow us to introduce the new KLIPSCH kg18. Here is absolute proof that big performance can come from a very small speaker system. The kgl fills your listening room with the presence and dynamics of a live performance. Yet it's so small that it sits comfortably (and inconspicuously) on a bookshelf. Technology is the reason why.

The woofer cone, for example, is carbon graphite filled to set a new standard for bass quality and authority in a system of this size. The voice coil of this woofer is vented for increased power handling and effortless reproduction of dynamic musical passages.

The tweeter uses a special ferrofluid cooling system to give you increased output, power handling, dynamic range, and reliability

And the elegantly-styled cabinet of the kg1 is hand finished in your choice of genuine wood veneers to make this speaker as beautiful as the music it reproduces. In this price range, the

cabinet of virtually every competitive system is wrapped with vinyl which merely imitates wood. The kgl gives you the real thing.

Yes, though quite small in size and price, the kg1 is very big in performance and value. Your investment in this system will be a lasting one. Hear and see the new KLIPSCH kg1 at your nearest KLIPSCH dealer.

To find him, look in the Yellow Pages. Or call toll free 1-800-395-4676.



P.O. BOX 688 . HOPE, ARKANSAS USA 71801

Enter No. 19 on Reader Service Card

Ballou's book has more for the pro on studios and reinforcement, while Benson's digs into the fundamentals and math.

and has a brief but adequate description of A/D and D/A conversion, sample-and-hold designs, delta modulation, companding, and special effects.

The fifth chapter, "Broadcast Transmission Technology" by Donald L. Markley and James R. Carpenter, supplies basic information on AM and FM theory and systems as well as TV stereo. Discussions of modulation methods and designs, transmission, and reception will improve the understanding of many audio engineers.

The first and largest part of the 94page "Microphones and Amplifiers" chapter is on microphones and was written by Jon R. Sank, the microphone reviewer for Audio. Pressure microphones of all varieties are covered, along with velocity or pressure-gradient, bidirectional ribbon, and others. Unidirectional principles and the various configurations are detailed. A number of miscellaneous microphones are covered, including Calrec, wireless, zoom, and noise-cancelling. Ronald D. Streicher and Wesley L. Dooley wrote the section on stereo microphone techniques. The text is brief but to the point, with helpful, perceptive comments. Many configurations are covered, including two-microphone coincident, X-Y cardioid, spaced omnis, Blumlein, and M-S.

Daniel R. von Recklinghausen uses the 30 pages on amplifiers to good advantage. Many design elements are included in discussions of various circuits. Power amplifiers get attention for dissipation, efficiency, load effects, and other factors. A lot of information and guidance is contained in this brief section.

"Sound Reproduction Devices and Systems," by Katsuaki Satoh, starts its 94 pages with operational analysis of transducers. Fundamentals of direct radiators, details on dynamic types, and coverge on suspensions and other elements help to clarify important facets. Public-address speaker systems receive fairly extensive coverage. General design guidelines, an electronic adjustment table, and other specifics are quite helpful. The section on headphones has operational analyses with equivalent circuits.

"Analog Disk Recording and Reproduction," by Gregory A. Bogantz and Joseph C. Ruda, presents good cover-

age in its 39 pages. Characteristics, standards, objectives and challenges, and reproduction equipment are discussed, albeit briefly. Record tracking and various types of distortion are well detailed, but recording equipment would benefit from more space.

"Digital Disk Recording and Reproduction," by Hiroshi Ogawa, Kentaro Odaka, and Masanobu Yamamoto, delivers a good collection of tutorial and reference information in its 46 pages. Specifications, error correction, control codes, and the use of CIRC (Cross-Interleave Reed-Solomon Code) for both encoding and decoding are among the subjects included. The Compact Disc system will be better understood after the material on it has been read. CD-ROM and LaserDisc systems receive brief coverage.

I liked the broad coverage of "Analog Magnetic-Tape Recording and Reproduction" by E. Stanley Busby, Jr., but I wished for more depth than the 55 pages allowed. Basic principles, recording and reproduction theory, bias. and erasure are among the first subjects included. Sections on materials. tape and its properties, and details of head design present much information succinctly. Important aspects of reproduction, recording, editing, and transport design and performance all get attention. Recording-format figures are a bit large, but I'm glad they're included. The 73 pages of "Digital Magnetic-Tape Recording and Reproduction" is well used by the authors, W. J. van Gestel, H. G. de Hann, and T.G.J.A. Martens. The chapter starts with a comparison between analog and digital audio recording. The playback and recording processes are covered in detail, with discussion of heads, responses, losses, detection methods, and bit errors. There are also many applicable equations. Channel coding and error-control codes are presented in tutorial fashion, which adds to the value of this chapter. PCM (pulse-coce modulation) encoder/decoders, DASH (digital-audio stationary-head) recorders, 8-mm, S-DAT, and R-DAT are discussed, as are formats and codes.

The 56 pages of "Film Recording and Reproduction," by Ronald E. Uhlig, has good breadth and depth for audio engineers. Optical and magnetic sound recording, and postproduction

with single- and double-system editing, are covered briefly. Much detail is provided on optical soundtracks; film, printer and reproducer characteristics, and optical-system quality factors. Magnetic soundtracks and theater systems get limited discussion.

The first half of "Studio Production Systems," by Ernst-Joachim Voelker, discusses the layout and fundamental properties of about 20 different studio configurations, from orchestral to announcing booths. Well-designed tables convey information on desired reverberation times, criteria for reflections, frequency responses, and noise and sound isolation requirements very quickly and clearly. The rest of the 59 pages give close attention to microphone recording in the studio, soundlevel conditions in studio and home. and control room design and characteristics.

"Postproduction Systems and Editing," by Tomlinson Holman, covers postproduction for motion pictures and television. A lot of information new to many of us audio types is presented in these 44 pages. Audio standards, synchronization methods and processes, editors, and the editing process are clearly explained. The discussion on pre-mix and final mixing techniques will help many to understand the possibilities and limitations for sound with pictures.

Most of the 83 pages of "Noise Reduction Systems," by Ray Dolby, David P. Robinson, and Leslie B. Tyler, are used to cover the systems from Dolby Laboratories. Dolby A-, B-, and C-type and Spectral Recording are very well described in text and illustrations quite similar to the papers presented on these systems in the Journal of the Audio Engineering Society. Several pages are devoted to the dbx TV noise-reduction system used with the Zenith stereo-TV transmission system. Very brief attention is given to the professional ANT-Telefunken C4 and dbx Type I and 321 noise-reduction systems. The dbx Type II consumer noisereduction system is hardly mentioned. and that's unfortunate. Quite a few serious amateur and semi-professional recordists use dbx II NR, and it wouldn't have taken much space to describe encoder, decoder, and basic performance characteristics.

Get 8 COMPACT DISCS FOR THE PRICE OF 1 with nothing more to buy...EVER! Pump 63678 Paula Abdul Forever Your Girl 00933

The ultimate in sound...The ultimate in savings...

Milli Vanilli: Girl You Know It's True (Arista) 01048

Richard Marx: Repeat Offender (EMI) 01118

Tears For Fears: The Seeds Of Love (Fontana)

The Block (Warner Bros.)

Money For Nothing (Warner Bros.) 00713

Happy Anniversary, Charlie Brown (GRP Artists) (GRP Digital)

04891

(Geffen) 42874 **Buffalo Springfleid:**

Retrospective (Atco) 00844

Neil Young: Freedom

(Reprise) 54012

Young: Greatest Hits (So Far) (Atlantic) 30230

(RCA) 01027

Tom Petty: Full Moon Fever (MCA) 33911

Horse) 80307

White Night (Virgin) 64495

00711

Prince: Batman/

Dave Grusin: Migration (GRP) 23957

The Beach Boys: Made In U.S.A. (Capitol) 64143

25211

Fine Young Cannibals:

Miles Davis: The Complete Birth Of The Cool (Capitol Jazz) 54138

Tina Turner: Foreign Affair (Capitol) 32900 Peter Murphy: Deep (RCA Beggars) 44638

Quincy Jones: Back On

64116 Best Of Dire Straits:

Supertramp: Classics Greatest Hits) (A&M)

Cher: Heart Of Stone

Chicago: Greatest Hits

1982-89 (Reprise) 63363

Crosby, Stills, Nash &

The Judds: River Of Time

George Harrison: Best Of Dark Horse, 1976-89 (Dark

Roy Orbison: Black and

The Traveling Wilburys: Vol. One (Warner/Wilbury)

Soundtrack (Warner Bros.)

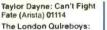
Guns N' Roses: Appetite For Destruction (Geffen)

Horowitz At Home (DG)

The Raw And The Cooked (i.R.S.) 01068

23481

Stys: Classics



A Bit Of What You Fancy (Capitol) 14798

Dion & The Belmonts: The Wanderer (18 Greates: Hits) (Laurie/3C)

The Cure: Disintegration (Elektra) 01109

Madonna: Like A Prayer (Sire) 01029 Bruce Hornsby & The Range: A Night On The

Town (RCA) 63689 Lee Ritenour: Color Rit

(GRP) 53959 The Black Crowes: Shake Your Moneymaker (Geffen) 52142

Kentucky Headhunters: Pickin' On Nashville (Mercury) 24740



Kitaro: The Koliki (Record Of Ancient Matters) (Geffen) 43758 Clint Black: Killin' Time (RCA) 01112

Led Zennelin IV (Runes) (Atlantic) 12014

Stanley Jordan: Cornucopia (Blue Note) 73847



Janet Jackson's Rhythm Nation 1814 (A&M) 72386

Marvin Gaye: 15 Greatest Hits (Motown) 53534

Oceans: Ridin' The Tide (Pro Jazz) 33577

Solti: Tchalkovsky, 1812 Overture (London) 25179 Grateful Dead: Built To Last (Arista) 72230

Mötley Crüe; Dr. Feelgood (Elektra Dig) 33928

Randy Travis: No Holdin' Back (Warner Bros.)

Vangelis: Direct (Arista) 00470

James Taylor: Greatest Hits (Reprise) 23790

Hank Williams, Jr.: Lone Wolf (Warner Bros.) 64311 Nat "King" Cole: Capitol

Collector's Series (Capitol) 54428 Eric Clapton: Journeyman (Warner Bros.) 53940

Eric Clapton: Time Pieces (Polydor) 23385 Elvis Presley, others: The Million Dollar Quartet (RCA) 44624

Pavarotti: Volare (London)

Keith Whitley: | Wonder Do You Think Of Me (RCA) 33768

Bobby Brown: Dance!...Ya Know It (MCA) 73660

Chick Corea Elektric Band: Inside Out (GRP) 72743

Allman Bros. Band: Eat A Peach (Polydor) 63353

Tone-Loc: Loc-Ed Atter Dark (Delicious) 01033 Duke Ellington w/Erich Kunzel & Cincinnati Orch.: Orchestral Works

(MCA) 53780 Scorpions: Best Of Rockers 'N' Ballads

(Mercury) 63492 ZZ Top: Afterpurper (Warner Bros.) 64042

Elvis Presley: 18 Number One Hits (RCA) 72190 Jazz CD Sampler

(PolyGram) 73406 John Cougar Mellencamp:

Big Daddy (Mercury)

R.E.M.: Green (Warner Bros.) 00715

Reba McEntire: Reba Live (MCA) 44602

Make A Difference Foundation: Stairway To Heaven (Mercury) 44573

Diana Ross & The Supremes: 20 Greatest Hits (Motown) 63867



Bod Stewart's Greatest Hits (Warner Bros.) 33779

Dirty Dancing/ Soundtrack (RCA) 82522 Poco: Legacy (RCA) 54060

Frank Sinatra: Capitol Collector's Series (Capitol) 64362

Slaughter: Stick It To Ya (Chrysalis) 42308

Dream (Narada/MCA)

The Big Chill/Soundtrack (Motown) 33970

Billy Idol: Charmed Life (Chrysalis) 62264

David Benoit: Waiting For Spring (GRP Digital) 54067

Gun: Taking On The World (A&M) 82473

Great Love Songs Of The '50s & '60s, Vol. 1 (Laurie) 20768

An Evening With Louis Armstrong (GNP Crescendo) 70106

20 Years Of Jethro Tull (Chrysalis) 00817

Enya: Watermark (Geffen)

Simon & Garfunkel: The Concert In Central Park (Warner Bros.) 44006 Anderson, Bruford Wakeman, Howe (Arista) 01115

Yes: Fragile (Atlantic) 53807

Fleetwood Mac: Greatest

Hits (Warner Bros.) 00796 Steve Winwood:

Chronicles (Island) 34501 Restless Heart: Fast

Movin' Train (RCA) 10802 The Glenn Miller

Orchestra: In The Digital Mood (GRP Digital) 43293 Guns N' Roses: GN'R Lies (Geffen) 00805

The Police: Every Breath You Take-The Singles (A&M) 73924

(PLEASE PRINT)

Apt

START SAVING NOW-MAIL TODAY!

YES, please accept my membership in the BMG Compact Disc Club and send my first four selections, as I have indicated here, under the terms of this offer. I need buy just one more CD at regular Club prices during the next year—after which I can choose another CD FREE! In addition, as a member in good standing, I can get 2 more selections FREE after completing my first year of membership. That's 8 CDs for the price of one...with nothing more to buy, ever! (A shipping/handling charge is added to each shipment.)



Don Henley: The End Of The Innocence (Geffen) 01064

Eagles: Their 1971-75 (Asylum)

(14 Greatest Hits) (A&M) 14822

RUSH ME THESE 4 CDs NOW (indicate by number):

I am most interested in the following type of music-but I am always free to

1 EASY LISTENING (Instrumentals/Vocal Moods) 2 COUNTRY 3 HARD ROCK OFT ROCK 5 CLASSICAL

Last Name

choose	(check one only):	4 POP/S
MR.		
☐ MISS	First Name	Initial
Address		



City	State	Zip	
Telephone (

We reserve the right to request additional information or reject any application. Limited to new members, continental USA only. One membership per family. Local taxes, if any, will be ZLU22 (CZ) added

Get 8 COMPACT DISCS FOR THE PRICE OF 1 with nothing more

Enjoy Spectacular Savings On Compact Discs!



Elton John: Greatest Hits, Vol. 1 (MCA) 63322 Genesis: Invisible Touch (Atlantic) 53740

Pat Benatar: Best Shots (Chrysalis) 44319

The Who: Who's Better, Who's Best (MCA) 00790 Bon Jovi: New Jersey (Mercury) 00516

The Moody Blues: Greatest Hits (Threshold) 34284



Bonnie Raitt: Nick Of Time (Capitol) 54410

J.R. Baker: Everybody's Favorite Synthesizer Pieces (Newport Classic) 44611

Whitney Houston: Whitney (Arista) 52854 Nitty Gritty Dirt Band: Will The Circle Be Unbroken, Vol. 2 (Universal) 93648

Lisa Stansfield: Affection 34198

> They Might Be Glants: Flood (Elektra) 14772 Barry Manilow Live On

Broadway (Arista) 24805 Van Halen: OU812 (Warner Bros.) 50913 Def Leppard: Hysteria

(Mercury) 00927 The Dizzy Gillespie Symphony Sessions (Pro Jazz) 44022

Phil Collins: 12 Inchers (Atlantic) 44300

Neil Diamond: The Jazz Singer (Capitol) 32877

Lorrie Morgan: Leave The Light On (RCA) 01111 The Fabulous Baker Boys/Soundtrack (GRP)

Elton John: Sleeping With The Past (MCA) 10469

Dolly Parton, Linda Ronstadt, Emmylou Harris: Trio (Warner Bros.)

Dionne Warwick: Greatest Hits (Arista) 00667

Alabama: Greatest Hits (RCA) 20247

Charlie Parker: Bird/ Original Recordings Of Charlie Parker (Verve)

The Cars: Greatest Hits (Elektra) 53702

Tanita Tikaram: The Sweet Keeper (Reprise) 34359

Classic Rock, Vol. 2 (MCA) 44314



Carly Simon: My Romance (Arista) 24824

Stevie Nicks: The Other Side Of The Mirror (Modern) 70946

Tracy Chapman: Crossroads (Elektra) 42496

Pat Metheny Group: Letter From Home (Geffen) 50395

Marcus Roberts: Deep In The Shed (RCA/Novus) 73646

Skid Row (Atlantic) 01038 The Jimi Hendrix Experience: Electric Ladyland (Reprise) 23362 Peter Gabriel: Passion (Geffen) 63668

Sinéad O'Conner: I Do Not Want What I Haven't Got 33512

Peter Gabriel: So (Geffen) 14764

U2: Rattle And Hum (Island) 00596

Kunzel: Leroy Anderson, Syncopated Clock & Other Favorites (Pro Arte) 24767

Jive Presents Yo! MTV Raps (Jive) 64407

Hugh Masekela: Uptownship (Novus) 73607

Rickie Lee Jones: Flying Cowboys (Geffen) 94110 Lenny Kravitz: Let Love Rule (Virgln) 54439

Cowboy Junkies: The Caution Horses (RCA) 54612

The Best Of Steely Dan-Decade (MCA) 54135 M.C. Hammer: Please

M.C. Hammer: Please Hammer, Don't Hurt 'Em (Capitol) 34791 Technotronic: Pump Up

The Jam-The Album (SBK) 34781

The Doobie Brothers: Cycles (Capitol) 73187

Best Of The Dooble Brothers (Warner Bros.)

NO POSTAGE

NECESSARY

IF MAILED

IN THE

UNITED STATES

Roxette: Look Sharp! (EMI) 01106

Norrington: Beethoven, Symphony No. 9 (Choral) (Angel) 00467

Jane Child (Warner Bros.)

Metallica: ...And Justice For All (Elektra) 00478 The Church: Gold

Afternoon Flx (Arista) 71667 Kenny G Live (Arista) 64505

Julia Fordham: Porcelain (Virgin) 50098 Born On The 4th Of July/Soundtrack (MCA) 50084

James Galway: Greatest Hits (RCA) 73233

Whitesnake: Slip Of The Tongue (Geffen) 01147

Linda Ronstadt: Cry Like A Rainstorm, Howl Like The Wind 52221

Tesla: The Great Radio Controversy (Geffen) 00839

Soul II Soul: Keep On Movin' (Virgin) 14823

Start with 4

COMPACT DISCS

to buy...EVER!

plus shipping & handling with membership smash hit in one year's time.

Buy just
Then get

Plus choose

CD of your choice, FREE*

more FREE* after completing your 1st year of membership.

Enjoy

CDs for the price of one.

Nothing more to buy...EVER!

START WITH 4 COMPACT DISCS NOW!

Yes, start with any 4 compact discs shown here! You need buy just 1 more hit at regular Club prices (usually \$14.98-\$15.98), and take up to one full year to do it. Then choose another CD free. In addition, as a member In good standing, you can get 2 more selections Free after completing your first year of membership. That's 8 CDs for the price of 1 with nothing more to buy...ever! (A shipping and handling charge is added to each shipment.)

HOW THE CLUB OPERATES

You select from hundreds of exciting CDs described in the Club's magazine and mailed to you approximately every three weeks (19 times a year). Each issue highlights a Featured Selection in your prefered music category, plus alternate selections. If you'd like the Featured Selection, do nothing. It will be sent to you automatically. If you'd prefer an alternate selection or none at all, just return the card, enclosed with each issue of your magazine, by the date specified on the card. You will have at least 10 days to decide or you may return your Featured Selection at our expense. Cancel your membership at any time after completing your enrollment agreement, simply by writing to us, or remain and take advantage of bonus savings.

FREE 10-DAY TRIAL

Listen to your 4 introductory selections for a full 10 days. If not satisfied, return them with no further obligation. You send no money now, so complete the postpaid card and mall it today.

*A shipping and handling charge is added to each shipment

CD657A BMG Compact Disc Club, 6550 E. 30th St., Indianapolis, IN 46219-1194. TRADEMARKS USED IN THE ADV'T ARE THE PROPERTY OF VARIOUS TRADEMARK OWNERS.



BUSINESS REPLY MAIL

FIRST CLASS PERMIT NO. 5071 INDIANAPOLIS IN

POSTAGE WILL BE PAID BY ADDRESSEE

BMG COMPACT DISC CLUB P.O. BOX 91412 INDIANAPOLIS IN 46209-9758

Taladdlaaddlaafdridailaadddaddlaad

Both of these books are important contributions to the literature of sound and audio, and will aid users for years to come.

'Audio Tests and Measurements.' by Richard C. Cabot, is an excellent tutorial on the many facets of audio tests. The section on level measurement discusses types of meters; rms, average and peak detection, and the decibel. The text states that separation and crosstalk are both given in positive dB values. I wish it had emphasized the better logic and English usage to have crosstalk in negative dB values. Relatively brief coverage is given to noise, phase, frequency, and FFT measurements, but the comments are pertinent and succinct. Nonlinear distortion fortunately gets the space it deserves. Short but important sections are those on signal-source effects, time-domain tests, and input and output interfacing. The coverage on impedance and wow and flutter measurements was expected, but it was a pleasant surprise to see material on audiometric tests. TDS and automated measurements get just a few pages each.

The final chapter, "Standards and

Recommended Practices" by Daniel Queen, is most welcome. The author gives an excellent overview of the generation of standards, organizations, types of standards, and their use. A categorized list includes standards from national and international coordinators, professional organizations, and industrial groups. The perceptive and pertinent one-sentence comments on each standard will be helpful.

The index uses a relatively small typeface, and there are many entries in its 21 pages, although there could have been even more listings considering the length of the book. A number of the chapters use italics for new terms, many times along with a helpful definition. Most of the chapters have extensive references, some as recent as 1986—very impressive. Helpful tables and figures throughout the book clarify complex relationships.

Both of these handbooks are in hard cover and bound in stitched signatures, which ensures long life under

frequent use. They both have had very good production and are very legible; the Handbook for Sound Engineers has a slightly smaller and darker typeface. The prices are close, and both books have a great deal of good material. The Handbook for Sound Engineers is the better choice for those interested in sound reinforcement and certain aspects of studios, and it has more on components and equipment. The Audio Engineering Handbook digs more into the fundamentals of audio, including the mathematics. It is more up-to-date in the text, particularly in the digital area as well as the references. Both books are important contributions to the literature of sound and audio. Either one will aid the user for many years. Personally, I prefer the Audio Engineering Handbook, primarily because it has excellent chapters on areas of particular interest to me. I am. however, very glad to have the Handbook for Sound Engineers alongside on the shelf. Howard A. Roberson




PSYCHIC USES MYSTERIOUS **DEVICE TO ASSEMBLE SIX** DEAD COMPOSERS. **BRINGS THEM** TO LIFE FOR DINNER PARTY.

It's almost eerie. Who would have thought that raising people's spirits for hours could be so simple.

With the Pioneer CD Changer, you load a magazine cartridge with six CDs for six hours of divine listening. The multi-play system, created by Pioneer, makes it possible to store and catalog CDs so you can unite your favorite artists for crystal-clear performances

at home, or on the road with a Pioneer Car CD Changer. And the CD Synchro feature lets you record six CDs onto six cassettes with the touch of a button when you're connected to a Pioneer Multi-Play Cassette Changer. When it comes to channeling music into your life, there's just no other medium like the Pioneer Multi-Play CD Changer.






Call 1-800-421-1404 for the dealer nearest you.



WHAT'S NEW

Bell'Oggetti Audio/Video Stands

These all-metal stands. all of Italian design, are available in several configurations to fit different combinations of equipment. They are shipped in readyto-assemble form and are finished in black, with other finishes available on special order. The Model B-100 shown here holds up to 125 pounds of equipment; other models hold 200 pounds. Prices: B-100, \$349,95; other models from \$299.00. For literature, circle No. 100



In addition to Dolby Pro-Logic, the SS Three decoder features matrix and hall surround modes, with switchable digital time delay. A 30-watt amplifier is provided for the rear speakers, as well as a line



a/d/s/ In-wall Speaker

Rather than risk cavity resonances and boundary diffraction by recessing the 750iL so that its grille would be flush with the wall, a/d/s/set the plane of its baffle at the wall plane to minimize coloration. The three-way system uses a 7-inch, long-excursion woofer; a 1½-inch dome midrange, and a 1-inch dome tweeter. The crossover, a Linkwitz-Riley type, is mounted on



two separate circuit boards to permit bi-wiring and to separate potentially interactive components. Spring-loaded, cast-aluminum tabs pivot from behind the baffle to clamp securely to sheet-rock walls. Price: \$1;200 per pair.

For literature, circle No. 103






output for those who choose to use a higher powered amplifier. Line outputs are also provided for the center and subwoofer channels; the subwoofer channel has switch-selectable crossover frequencies of 80 or 150 Hz and an output level control. Other circuit features include automatic sequential test-tone generation, auto balance, and automatic calibration for left and right input signals. A wireless remote control is included. Price: \$399.95. For literature, circle No. 101

PSB In-Wall Speaker

A two-way system, the flush-mounting HW-1 uses a 6½-inch woofer and ¾-inch tweeter to achieve response rated at 56 Hz to 20 kHz, ±2 dB. Nominal impedance is 8 ohms, and



sensitivity is 89 dB SPL at 1 meter for 1 watt input. The crossover is an 18-dB/ octave acoustic Butterworth type, operating at a frequency of 2,400 Hz. Dimensions are 12 inches high and 81/2 inches wide. with a mounting depth of 33/4 inches. A template for the wall opening is provided, and the speaker's overlapping frame will cover gaps from slightly oversize cuts; a rough-in kit for installation in new construction is available. Price: \$300 per

For literature, circle No. 102

ADC Receiver/CD Changer

The ADC SoundStation 1440 combines an AM/FM receiver with a six-disc CD changer that includes a separate "plus one" drawer for convenient play of individual CDs. Tunerpreset and other control keys are built into the unit's upper edge, for convenient operation, and a 40-key remote control is supplied. The unit can memorize preferred programs from up to 10 CD magazines. The amplifier section delivers 60 watts per channel. Both black and white cabinets are available. Price: \$699.95.

For literature, circle No. 104



YOU CAN HAVE A MUSIC SYSTEM WITH CLASSICAL LINES, IF YOU'RE WILLING TO GIVE UP SPACE.




YOU CAN HAVE A MUSIC SYSTEM WITH PERFORMANCE, IF YOU'RE WILLING TO GIVE UP SIMPLICITY.



YOU CAN HAVE A MUSIC SYSTEM
WITH SIMPLICITY, IF YOU'RE
WILLING TO GIVE UP TECHNOLOGY.

BUT NOW YOU CAN HAVE IT ALL. CALL 1-800-444-BOSE.





Imagine a DiscJockey that's professional, accommodating and ready to play hour after hour of your favorite music. That's the guiding principle behind Sony DiscJockey® CD changers—inspiring Sony to create more ways than anyone to enjoy the fabulous sound of €ompact Disc in your car.

Of course, today's DiscJockey changers are just the latest in a string of Sony hits that began with the world's first Compact Disc player. And Sony was first to take our art on the road with

the world's first car CD player. We also invented the car CD Changer, opening up remarkable new possibilities. The trunk-mounted



ONE OF MANY REMOTE POSSIBILITIES TO CONTROL 10 DISCS.

mechanism lets you load ten discs at a time while the remote control switches from Be-Bop to Beethoven at the touch of a button.



THIS IN-DASH OPERATES AM, FM, CASSETTE AND 10 CDs—AND COMES WITH WIRELESS REMOTE.

So it's only natural that only Sony gives you the widest choice of CD changers and controls, starting with the affordable, sensational-sounding CDX-A30. This changer even connects to car stereos without provision for CD; all you need is your FM radio and our CDX-A30RF system. Next comes the Sony

resents hattakesa ir requests.

Introducing the 1990 DiscJockey* CD changers.
The most comprehensive line of car CD changers in CD history.

CDX-A100, combining a superlative new suspension with an 8x oversampling digital filter to take automotive high fidelity even higher. And for the fortunate few, there's the incomparable

CDX-A2001. With such esoteric circuitry as a 45-bit digital filter and four staggered D/A

45-bit digital filter and four converters, its musical abilities border on the

magical.

While a DiscJockey changer
mounts out of sight, it's never out of touch. You can
operate it with any of three Remote Commander dedicates

operate it with any of three Remote Commander
sometimes,
REMOTE CONTROL
units. Or choose one of the many Sony in-dash
cassette/receivers that give you effortless

command over radio, tape and disc. Whatever your need, chances are there's a DiscJockey controller that fills it perfectly.

DiscJockey grants you one other request. Its ten-disc mag-

azine—used by more car stereo companies than any other design—is also compatible with Sony home DiscJockey ten-disc changers. Which means the same library of CD magazines that trans-

port you in the car will be equally at home—at hame. So if you want a car Compact Disc changer that

will carry all of your favorite tunes, listen closely. Sony has dedicated a DiscJockey just for you.

SONY

THE LEADER IN DIGITAL AUDIO"

BEHIND THE SCENES

BERT WHYTE

LIKE A SWISS WATCH



s I write this, the Iraqi crisis is worsening, the stock market is plunging, and the world seems to be going to hell in a handbag. So I feel a bit guilty writing about something as comparatively trivial as an extraordinary new preamplifier and power amp, even though they are surely the most glittering technological stars in the firmament of high-end audio.

The village of Wädenswil, near Zurich in Switzerland, is the home of the small plant of FM Acoustics Ltd. From this modest facility comes the most beautiful, precision-crafted, sophisticated and best-sounding preamplifier and power amplifier I have ever heard.

FM Acoustics is owned by Manuel Huber, a brilliant and innovative audio and design engineer whose technical expertise is augmented by his deep and abiding love of music. For 17 years, Huber has been making high-precision preamplifiers, power amplifiers, and electronic crossovers for the professional audio industry. Famous as much for their reliability as for their performance, FM Acoustics electronics are in use in recording and broadcast facilities throughout the world.

For the past seven years, Huber has been involved in research and devel-

opment of a totally uncompromised, cost-no-object preamplifier and power amplifier for the high-end audiophile market, his personal "Holy Grail." Huber has now introduced his Resolution Series 611 and 811 amplifiers and 244 preamplifier. These products embody many of his innovative ideas in fabrication (including the use of custom-built, proprietary components) and include many unusual electronic features that contribute to performance, reliability, and protection of the equipment.

I briefly used the 611 amplifier but for some months now have been using the 811 power amplifier and the 244 preamplifier. Most of my comments on the 811 apply equally to the 611.

Huber's design philosophy is interesting. He quite rightly points out that amplifier design is a fairly mature technology. Huber feels there is much to be gained by the refinement and proper execution of many aspects of current amplifier designs. Many of these refinements are expensive, either in the basic costs of superior-quality components or in labor-intensive fabrication and testing procedures and techniques. In the pursuit of these refinements and the inclusion of his own

ideas into his 244 preamplifier and 811 power amplifier, Huber has slain many sacred cows and stripped away some of the mythology that has encumbered amplifier design and fabrication for many years.

The FM Acoustics 244 preamplifier measures 17½ in. wide, 10½ in. deep, and 1¾ in. in height. Its 4-mm-thick aluminum enclosure is laser-cut and laser-polished to a unique satin finish. The front and back panel lettering is negatively anodized so it can never wear off.

The FM Acoustics 811 Resolution Series power amplifier measures 17½ in. wide, 21 in. deep, and 9 in. in height, and weighs 115 pounds. Its panels are also laser-polished to match the preamplifier. The front panel has an illuminated power switch and a central display that can indicate fault conditions.

Some expensive high-end amplifiers have separate left and right power supplies. Many even use monoblock construction, making the left and right channels separate amplifiers. The FMA 811, however, is configured as a stereo amplifier on a single chassis. Costcutting is not a consideration in the 811, and there are surprising and sound technical reasons, which I will detail next month, why FM Accoustics chose this kind of construction.

To fully describe and convey a true appreciation of the engineering masterpiece that is the FM Acoustics 811 power amplifier would require a great many pages in this journal; if ever a product epitomized the term "built like a Swiss watch," it is this fabulous amplifier. One would have to describe the meticulous and unrelenting attention to every detail of the unit. One would have to cite the use of the finest components and materials, and the ultraprecision fabrication. Above all. one would have to understand the importance of the exhaustive testing (much of it using proprietary procedures) of virtually every component in the FMA 811 amplifier.

A good example of the rigorous testing procedures is the special selection of all transistors used in both the 811 amplifier and 244 preamplifier. The 24 bipolar power transistors used in the 811 are proprietary designs made only for FM Acoustics. The 250-V,

The FM Acoustics Resolution Series Model 811 amplifier.

30-A chip is hermetically sealed in a ceramic case. Chip size defines the amount of current the transistor can supply. The average chip on a standard power transistor is around 10 square millimeters, while the FM Acoustics chip is 46 square millimeters. Thus the FM Acoustics chip is about five times larger than a normal transistor, and is also super high speed, about 10 times faster than standard transistors.

All FM Acoustics transistors are tested on a specially modified \$40,000 curve tracer. A certain voltage is set, a certain bias resistance is set, and then the current is turned up and down very slowly, carefully observing the transfer curves for any anomalies. When a transistor is found that fulfills all the desired requirements, the tracer is switched over to the "B" test side. Other transistors are then tested to try and find one that absolutely matches the first transistor in all parameters, both statically and dynamically. This is all done by hand and is very tedious, time-consuming, and expensive. In the construction of a 244 preamplifier and an 811 power amplifier, as many as several hundred transistors must be tested to come up with the requisite number of matching transistors with identical transfer curves. These matched transistors are used in the positive and negative sides of the amplifier. This ensures that no distortion will be generated-it is actually cancelled within the stage, thus obviating the need for error correction or feedback.

In the 811, all stages are discrete Class A. There is a balanced input stage with a common-mode rejection of 90 db. Then come three voltagegain stages, in finely tuned steps. Next is a precision predriver stage, the driver stage, and lastly the output stage.

All these discrete Class-A stages are cascaded in the 811. Each stage affords optimal performance, and there is no excessive demand on an individual stage. Thus there is always plenty of reserve in each stage; this also improves long-term stability. With all stages running in Class A, using rail voltages of ±95 V and quite a bit of bias current, forced-air cooling (via an ultra-quiet fan) is required. This not only provides long-term reliability but also keeps the power transistors in the best temperature range for optimum performance. The fan has two speeds, but in my experience it only goes into its higher speed when very high-level, bass-heavy and long sustained passages of music occur. As a further aid in maintaining optimal temperature range on the power transistors, they are mounted directly on the cooling fins without insulating washers.

It should be noted that the use of matched transistors—all pure Class-A operation, no feedback—and all other features of the 811 amplifier apply equally to the 244 preamp.


In many ways, Huber takes a different approach to various aspects of amplifier design as compared to those of most high-end amplifiers. The typical high-end amplifier uses a toroidal transformer in its power supply. For the 811, Huber fabricates his own leaftype transformer with a capacity of 2.900 VA continuous, and 9 kVA on peak repetitive impulses. Toroidal transformers certainly are preferred to the usual commercial leaf-type transformers which are notorious for their hum, stray fields, and mechanical noises from the stacked leaf plates. But the 811's transformer is another matter altogether. The leaf plates are made of a special high-performance steel (currently supplied only to the Swiss military and FM Acoustics) with a unique, proprietary version of grain-orientation, resulting in extremely low losses and hum, and stray fields that are an order of magnitude lower than those from toroidal transformers. Huber points out that a toroidal transformer of similar capacity to the 811 leaf-type would be inordinately large, very heavy, and difficult to mount safely. Because of manufacturing tolerances inevitable in torodial transform-

ers where the metal core joins, there is very strong and directional magnetic radiation. Huber must pay dearly for his special transformers because they must be handmade. Each metal leaf plate is individually welded, so that the resultant stack has immense rigidity and produces no mechanical hum. Proprietary winding techniques are used to complete the transformer, and then a proprietary insulating material is used that can handle 4,000 volts! This careful hand-crafting is obviously quite expensive.

The FM Acoustics 811 power amplifier and 244 preamplifier are the most sophisticated audio amplification equipment that I have ever encountered, and the build quality is breathtaking in its fastidious and meticulous craftsmanship.

There is much cutting-edge technology in these units in respect to such things as special power-supply circuitry and capacitors, the enormous output-current capabilities, an on-board computer that monitors (at 20 times per second) such things as d.c. offsets, high-frequency oscillation, continuous and peak output currents, rail voltage, output voltage, temperature, and bias. There are also new ideas on amplifier/speaker interfaces and myriad other things, to say nothing of the incredible sonic performance of these units. All of these features and capabilities deserve full documentation, which I will provide in my next column.

The Model 244 preamplifier.



The Leader in Stereo Mtlntvsh

McIntosh instruments are the best. Conservative claims and specifications are not only the philosophy of McIntosh but are a time proven tradition at McIntosh. McIntosh alone guarantees the advertised performance capabilities of each McIntosh, of your McIntosh, to further assure you that you own the world's best! "Rated with honesty and conservatism..." are the words of independent authorities when writing of McIntosh. Every performance requirement is carefully and diligently analyzed and verified using the latest, most sensitive test equipment following internationally recognized and accepted testing procedures. McIntosh refuses to indulge itself in performance claims and ratings that result from scientifically indefensible allegations. Every McIntosh must meet rigid demanding and meaningful performance standards. When you invest in your McIntosh you know you are investing in The Best!

McIntosh is the ultimate in United States technology, United States design and United States manufacturing. McIntosh is at the very top of the scale of excellence. Each one incorporates the latest developments in electronic circuit components to give you the musical reproduction that you need. Whether music is live, digitally encoded, FM or AM in any format, analog, recorded from tape or compact disc, McIntosh is designed to reproduce with quality and without limitation.

Every McIntosh is designed, developed and manufactured to reproduce sound that is natural, sound that is authentic, sound that is pleasing, sound that is clear, sound that has full frequency dimensions, sound that has full space dimensions, sound that has life scale loudness dynamics, and finally, sound that is as close to a perfect copy of the original as possible.

Every McIntosh is designed by thinking, feeling human beings for the use of other humans. Human engineering, to make this equipment easy to operate, easy to maintain in new condition, easy to look at and a joy to own is at the basis of every design decision. We often use computer programming to solve complex mathematical problems to assist our designing. But we keep computer designing in its place. The final criteria are always determined from the ears, the eyes and the hands of discriminating, sensitive listeners.

Quality is a quantity of values. Reliability, long trouble free life, ease of mounting, ease of operation, repairability, and the highest standards of performance are the foundation for the McIntosh reputation for quality. The McIntosh reputation is one of the most highly prized in the world. This reputation is and has been the work of a group of completely dedicated people. Scientists, mathematicians, sound experts, technicians, craftspeople and every kind of worker combine together to make every McIntosh product capable of delivering its promise of ultimate value. This kind of dedicated cooperation is what has kept McIntosh in business, surviving some 70 other "also rans" in the last 40 years.

In each and every McIntosh is the promise of great musical moments in your home, when you need them, and wherever you need them. The McIntosh promise is supported by more than 31 patented inventions of outstanding achievement in stereo technology.

In this stack of McIntosh are:

McIntosh MCD 7007 Compact Disc Player

McIntosh MR 7083 AM/FM Tuner

McIntosh C 34V Audio Video Control Center

McIntosh MC 7270 Digital Dynamic Power

Amplifier

*High Fidelity

Technology



dedicated, highly trained craftspeople.

The Leader in Stereo Mtlntnsh

The McIntosh C 34V Audio/Video Control Center is the latest in advanced performance, innovative versitility, user usefulness and engineered for human beings by human beings. Here is the preamplifier that merges video control with audio control. It is the most completely equipped Control Center stereo in existence. It consists of a listen preamplifier, a record preamplifier, a 20 watt monitor amplifier, a five band signal processor. These signal processor circuits can be used in either the record or listen preamplifier, or switched completely out of the circuit.

Two independent, seven source input selector switches allow audio and video source selection (with the accessory McIntosh MVS-1 video control) for either listening, viewing or recording. The MVS-1 receives its control voltages by an interconnect with the C 34V. The flexibility in audio control you have come to expect from McIntosh has been extended to the control of video. Now, there is a true Home Entertainment Control Center. Unique separate listen and record facilities, introduced and perfected by McIntosh for both audio and video permit complete and independent operation. Separate input selectors, electrically isolated from each other, provide non-interference operation. Both listen and record input selectors control Field Effect Transistor analog switches. Because the FET analog switches are located at the input, noise, switch clicks and pops are climated and the pitential for induced hum pickup is close to sero.

Loudness controls in ordinary equipment are usually simple, passive circuits connected to a portion of the rotation range of the volume control. As a consequence, loudness compensation accuracy is dependent on many variables such as speaker efficiency, amplifier gain and differences in input level.

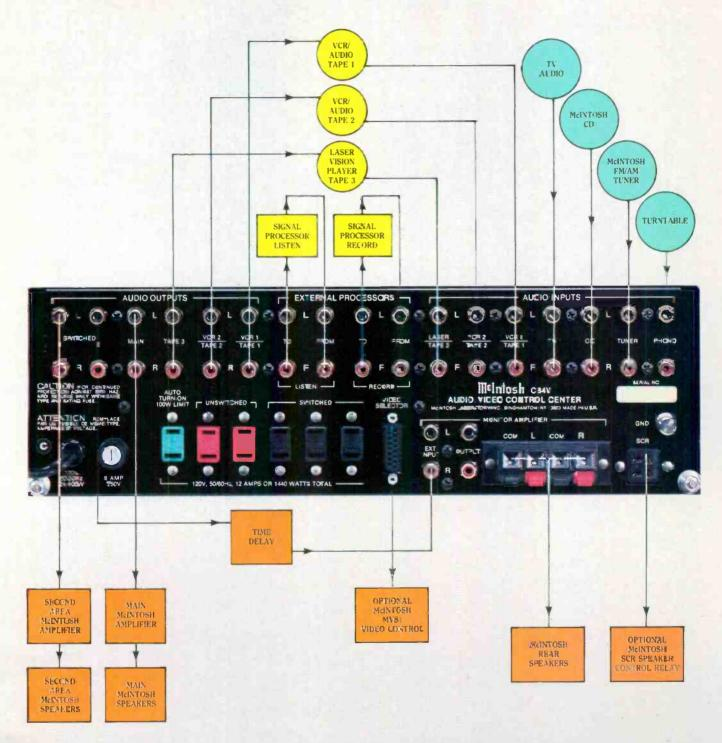
The McIntosh compandor permits expansion or compression of the dynamic range of program material. Compressed recordings and broadcasts can be expanded on playback to restore dynamic range. Tapes can be recorded using compression and replayed using expansion to increase signal-to-noise ratio. The operating ranges of the compandor are so versatile that commercially encoded program material can be reproduced without the added investment in other outboard equipment.

Five separate tone shaping controls provide musical spectra tone shaping. Each control adjusts band segments to satisfy your personal preference or the demands of the program material. At the detent in the center of the rotation of each control the equalizer circuits are disconnected, completely removed from the operating circuits.

A wide band, very low distortion 20 watts per channel power amplifier feeds power to headphones. The power amplifier is a complete, fully designed amplifier. Music listening is protected by the POWER GUARD circuit (US Patent #4048573) and circuit components are protected by the Sentry Monitor circuit (US Patent #3526846).



Technology



Here are only some of the ways and uses for which you can connect your C 34V.

dedicated, highly trained craftspeople.

The Leader in Stereo



MCD 7007 - Compact Disc Player

The McIntosh MCD 7007 Compact Disc Player moves performance to a new pinnacle of technological achievement which delivers the highest quality music reproduction. Every aspect of performance is at the leading edge of technological development: focusing and tracking, decoding, error correction, digital filtering, digital to analog conversion. Even with dirty or damaged discs, even when the player is bumped or knocked, the music retains its surpassing purity. The full integrity of the sound is preserved beginning with the first track readout from the compact disc straight through to the gold-plated connectors on the output.

Truly, the McINTOSH MCD 7007 Compact Disc Player sets superlative new standards for musical purity and enjoyment.

MR 7083 AM/FM Digital Tuner

Selectivity with the lowest distortion obtainable is one of the characteristics that make McIntosh tuners sound better. Providing accuracy of FM signal to the detector allows the extraction of a complete audio signal with the greatest freedom from interference at the lowest distortion of any tuner today. The McIntosh MR 7083 tuner, taken as a whole, the Sensitivity, RF Selectivity, frequency synthesized tuning system, tuner signal to noise ratio. RF overload protection are all at the limits of achievement using the latest innovations, with exciting leadership in technology, circuits and components.

Designs for human beings require not only technical superiority, but human operational requirements as well. Ease of tuning with presets for 8 stations is enhanced with a real tuning knob with automatic switching to manual tuning and an audio processor that enhances stereo or processes mono to give an aural picture that's more stereo like. These are just two examples of engineering brought to its highest point with enhanced satisfaction for you when you operate and listen to the MR 7083.

MC 7270 Power Amplifier

McIntosh not only promises performance, McIntosh delivers...270 watts per channel with all forms of distortion at the vanishing point. The advanced technology of a McIntosh is your assurance of technological superiority, long operational life and design integrity. For you, McIntosh performance is satisfaction, McIntosh performance is pure sound,

Handcrafted in the United States by

Technology | Mt | ntosh

McIntosh performance is protection of your listening pleasures through creative engineering.

Among the many special McIntosh circuits are:

1. POWER GUARD

Protects your music to absolutely prevent the distortion generated from amplifier clipping (US Patent #4048573)

2. Sentry Monitor Circuit

Protects the amplifier from self destruction should there be component failure (US Patent #3526846).

3. True Power Reading Meters

Electronics that overcome the natural time error introduced by ballistics and mass of the meters (US Patent #3,783,399).

It is no accident that McIntosh amplifiers sound better.

It is no accident that a McIntosh is a better investment.

- It sounds better
- It is more reliable
- It lasts longer
- Its resale value is the highest

If good enough will do, there are at least 100 answers for you. But if the best is what you need, then there is only one real answer. . . .

....the amplifier that in 40 years has outlived some 70 others who have simply faded away.

For information on McIntosh products and product reviews, please send your name, address and phone number to:

McIntosh Laboratory Inc. Department A110 PO Box 96 East Side Station Binghamton, NY 13904-0096




dedicated, highly trained craftspeople.

Ercer No. 20 on Reader Service Card

AUDIO ETC

FDWARD TATNALL CANBY

HALL WITHOUT WALLS



he great debate as to how we should actually reproduce the various forms of classical music into the ambient air, into space, or spaces, goes on and on-now more than ever, as the ads would say. Who remembers when it all started? Perhaps at the Trocadero in Paris, where, in the 1890s, an Edison phono with a huge horn attached appeared on stage before a large audience, or similarly, early in our century, at the Metropolitan in New York, "live versus recorded." Everybody declared the reproduction not only uncanny but perfection to the life. That took imagination, but we always have that when we need it, don't we?

Now that there is near-infinite audio horsepower and lots of audio quality to go with it, the emphasis is shifting. We know how to bring music into living rooms and small cars—the smaller the louder-but now we wonder how to create simultaneous audio reproduction of live music to reach large numbers of people, both indoors and, especially, outdoors, in sonically infinite space. Do we try for an invisible concert hall? Or would the battering sound of car stereo be more appropriate to the great outdoors? How about a living-room sound? Enlarged, of course, several million times. The very thought gets zanier and zanier. But we have to do something

when faced with reality. Maybe something new under the sun?

WIDE OPEN SPACE OF NEW YORK CITY PARKS TO GET LIVING-ROOM SOUND, said the advance publicity for an astonishing new exploration of this area that burst upon the sonically polluted ambience of New York's Central Park one chilly morning last August. A rehearsal for a first outdoor concert via a brand-new outdoor system, for use by the New York Philharmonic and the Metropolitan Opera and jointly sponsored by the City, which has always liked to bring classical music to its masses since the days of Minnie Guggenheim and the famed stadium concerts. (I went to one of these, ages ago; thanks to the audio then being used, I was treated to the sound of several very loud French horns in a Brahms symphony and not much else. except for lots of planes overhead.) This system is, I quote, "portable" and will indeed be transported all over greater New York for outdoor concerts beginning in the summer of 1991. Quick-its formal name: The Carlos Moseley Music Pavilion. Even the name is innovative. If a pavilion looks vaguely like an enormous Chinese kite. or maybe the front end of an amplified Concorde seen from below with its nose removed, then this is surely a pavilion to end all such.

A full-sized concert stage is inside, surrounded by canvas-like plastic walls. Above the three slender steel supporting members, forming a pyramid outline, is a strange and beautiful round plastic shield—decoration, or is it a sound reflector? I do not know. Out in front, stretching away into the sonic outdoor distance, are ghostly white towers in a fan-like array, as far as the eye can see, a good many football fields away—the loudspeakers—each surrounded by a neat white fence. All of this is carried portably on six vast trucks, which-somewhat to my dismay—are described as "weighted with concrete ballast." More innovation, these monsters act as the solid foundation for the entire central rig and also include hydraulic lifters, like those we see in telephone and power-line work, to raise things into position. Most decidedly ingenious! My only thought in this connection was the memory of the end of New York's elevated highway. built in 1928 and mostly unmaintained until the day when a large truck, followed by several cars, dropped through the pavement to the street below. I have disturbing visions of the Carlos Moseley Music Pavilion suddenly dropping 50 feet down from, say, the corner of 59th Street and Columbus Avenue to the subway platform underneath, with disastrous results. But let that be as it may. Maybe the City should reinforce the streets that lead to its many parks.

All this and more I found out postmortem, or post-vital, after the morning rehearsal. I was there, but the publicity wasn't, or didn't reach me. We somehow missed each other. So my experience was pristine, and all the better. I saw and heard the thing itself, which was, after all, what really mattered. Central Park is large, and the greenery has grown immensely since I used to inhabit it as a youngster. Nothing goes in a straight line in that park—it was the new semi-Gothic approach to nature in the 1870s and still is, now more than ever. In moments I was lost in dozens of spiral pathways, going 'round and 'round and hither and yon and up and down-phew! Where could that Great Lawn be?

Then I heard the distant sound of familiar music, a mile or so away, and zeroed in via my handy built-on binau-

ral ears until-there it was, a vast white kite about to take off from a huge open, green space, laced with miles of red fencing and blue police barriers. A buzz of talk came out of the 24 speakers in their towers, emanating from the distant stage. Then suddenly a blast of Tchaikovsky/Sibelius—does it matter which?-in a "testing-testing," mode. Two or three minutes and then a stop. normal rehearsal style. Squeaks and trills from an oboe nearby, a half mile distant. A horn playing successive triad exercises, up and up by half steps. Muttered instructions, laughs, scraping chairs. Then a speaking voice, up front on the stage, crisp and right in front of me, trying out the "P.A." for speech. Even he was innovative. Instead of the usual "testing-testing," he said with firm energy, "Announcing, announcing, announcing, announcing, check-checkcheck, announcing." One could hear the click of his teeth. The level being okay, he retired and another sudden blast of music hit the ambient air, still a half mile distant, or so it seemed to me as I looked at the tiny blur that was the entire stage, with the N.Y. Philharmonic in all its majesty seated upon it.

What a remarkable scene! When the Philharmonic brass took off in a loud passage of Sibelius, dogs barked, pigeons flew up in clouds as before an earthquake, some nearby soccer players went on playing soccer, entirely oblivious, and a brace of galloping horses with blue-helmeted police officers on top swerved full speed into the vast sonic space to see what was going on, caracoling and prancing like Indians in a western, then galloped away. Passersby looked up and turned wearily back, just another noise in a noisy city. A passing dump cart mixed its rattling sounds with percussion by Sibelius, an effect that would have astounded that composer. Joggers jogged in and around the Great Lawn space and the white towers, and back and forth and in busy circles, paying no attention at all. Just more noise for them, like every day. One blackgarbed jogger jogged into the sound field and, briefly interested, jogged backward and forward for 50 feet or so, never losing a beat, until she jogged away. White blobs of porta-toilets could be seen around the perimeter of the vast sound field, and the

police barricades stretched in long lines in front of me. Press people and just plain park users wandered around; a cluster was around the up-front control installation, a mere 200-plus feet out from the stage. Then, the expected union break, and everyone filed back to the stage for the solo event.

I was off in space again, having tried just about every spot in the listening area, and I became aware of a tiny white spot on the crowded stage that was the soloist, none other than Isaac Stern, doyen of New York virtuoso fiddlers. I could not make the rest of him out nor see his violin, nor watch his bow arm move-I was that distant. Mr. Stern suddenly produced soaring fireworks of violin sound with trills attached, just to test the mikes. It could be heard miles away, yet was clean and clear, no scratch (a pop-screened mike well above his head), no heaviness, just good fiddle sound. I can tell you, after that 10 seconds of fiddle flourish, that Isaac Stern is still in excellent form! In tune. There was a pause. and then, casually, a few feet away from me (out of the nearest tower), Mr. Stern said "Hey, I'm waiting for some reaction." Mumble-mumble from offmike voices, then, "Is there some reverberation?" More mumble, then, triumphantly, "I can tell, I can tell, I can tell!" Interesting.

Enough said. You may gather that I found this both a very potent and a surprisingly clean system. A solo fiddle, enormously amplified, is a clear test, at least of the upper range. Good old Sibelius told the rest of the story, right down to the super-duper subwoofer sound, more like real big drums than any I'd heard before. (Space, without any confinement, does indeed help, both the original low bass and the reproduction.)

But what WAS the system? It took me a long while that day, after the rehearsal, to get to the bottom of the system's philosophy, which is what interested me. (I'll forego the long list of brand names for numerous units.) I had, for instance, tried valiantly to figure out if there was any semblance of stereo, more than one channel, in the speaker array, and could not detect any meaningful spatial separation—just as well, I thought. After all, should the first fiddles be heard somewhere



CONTRACTOR PRICES

Send for free catalog: Box 500, West Redding, CT 06896 PH (203) 938-2588 FAX (203) 939-8740 (800) 433-6373

"A True High-Fidelity System. Has No Equal For Its Combination Of Performance, Value, And Portability."

Julian Hirsch-Stereo Review

MODEL ELEVEN

BY HENRY KLOSS

Cambridge SoundWorks'
Model Eleven is the world's first
transportable full-range, high performance component system. It
consists of a powerful 3-channel
amplifier and two "satellite"
mid/high-frequency speakers—all
packed in a rugged "BassCase"
that, when empty, serves as the system's subwoofer. Model Eleven's
performance, when coupled with your
portable CD or tape player,** rivals that
of the most expensive component systems. And because we market it directly
from our factory, it costs hundreds less than
it would in stores.



The drivers used in Model Eleven's two-way satellite speakers are nocompromise, highperformance compronents—just like you'd expect to find in the finest home speaker systems.

Performance that rivals the best home component systems.

Until now portable music systems were, at best, a compromise. Even the most expensive ones lack the deep bass necessary for full, natural sound. But Model Eleven delivers the all-out performance previously found only in high quality home component systems. Its three speakers are designed to

BassCase Subwooler

Storage For CD Player

Than

Made In U.S.A.

work with a room's acoustics for optimum performance. Remove the satellite speakers, amplifier and your portable CD player from BassCase. Place the satellites where they create a musical "stage" near ear level. Put the BassCase where it reinforces low frequency output—on the floor, even behind furniture. The result is musically accurate



• Fits under airline seats-23 lbs.

· Can be checked as luggage.

· Works on all electrical systems.

• Delivers the full range of music.

• Is backed by a unique 5-year warranty.

• Perfect for boating, camping & vacations anywhere in the world.

Save \$70
on Philips portable
CD Player with purchase of Model

Eleven

sound virtually identical to our acclaimed Ensemble* speaker system.

Model Eleven can be used virtually anywhere in the world—115- or 230-volt, 50 or 60 Hz AC or 12-volts DC. Because the entire system fits under an airline seat—or can be checked as baggage—you can take it just about anywhere. But Model Eleven's sound is so good, so "big," you may want to

keep it home. It's an ideal second (or first) music system for a study, bedroom or kitchen. At \$749† we don't know of any combination of components near its price (transportable or not) that approaches its sound quality.

Henry Kloss created the dominant speaker models of the '50s (AR), 60s (RLH) and '70s (Advent)—as well as our highly acclaimed Drsemble and Ambiance" speakers. While packing a stereo system into a suicase before a vacation, he realized that an amplifier, a CD player and two small speakers take up the same space required for an accustic suspension voofer to reproduce really deep bass. That was the 'impiration for Bassiase, Model Eleven's bass speaker enclosure which doubles as the entire system's carrying case.

"We Know Of No Small Speaker That Surpasses The

Overall Sound Of Ambiance."

—Stereo Review

Ambiance

BY HENRY KLOSS

Ambiance is an ultra-compact speaker that proves high performance, small size and low cost need not be mutually exclusive. Ambiance is ideal for bedrooms, dens, dorn rooms...or for use as an extension speaker or in surround sound systems. While no speaker of its size can provide the same low bass as our Ensemble and Model Eleven systems, Ambiance has more output in the

40Hz region than any "mini speaker" we've encountered. Stereo Review magazine described Ambiance as "... beautifully balanced, delivering a full-size sound image with not a hint of its origin in two small boxes... very few small speakers we have heard can match the overall sound of Ambiance, and we know of none that surpass it." Available in Nextel or primed for painting for \$109 each†, or in solid oak for \$129 each†—backed by our 30-day money-back guarantee—direct from Cambridge SoundWorks.



"Cambridge SoundWorks May Have The Best Value In The World. A Winner."

David Clark – Audio Magazine

corrosion.



Ensemble is a speaker system that can provide the sound once reserved for the best speakers under laboratory conditions. It virtually disappears in your room. And because we market it directly, it costs hundreds less than it would in stores.

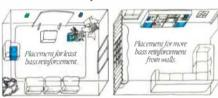
Ensemble consists of four speaker units. Two compact low-frequency speakers reproduce the deep bass, while two small satellite units reproduce the rest of the music, making

it possible to reproduce just the right amount of energy in each part of the musical range without turning your listening room into a stereo showroom.



Your listening room works with Ensemble. not against it.

No matter how well a speaker performs, at home the listening room takes over. If you put a conventional speaker where the room can help the low bass, it may hinder the upper ranges, or vice-versa. Ensemble, on the other hand, takes advantage of your room's acoustics. The ear can't tell where bass comes from, which is why Ensemble's bass units can be tucked out of the way-on the floor, atop bookshelves, or under furniture. The satellites can be hung directly on the wall, or placed on windowsills or shelves. No bulky speaker boxes dominate your living space, yet Ensemble reproduces the deep bass that no mini speakers can.





1-800-AKA-HIFI. *



You can put Ensemble's low-frequency units exactly where they should go for superb bass. You can't do this with conventional speakers because you have to be concerned about the upper frequencies coming from the same enclosures as the low ones.

Try Model Eleven... Or Ensemble... Or Ambiance... Risk Free For 30 Days Call 1-800-AKA-HIFI* (800-252-4434)

All Cambridge SoundWorks products are sold only factory direct. This allows you to save hundreds of dollars and audition our products the *right* way-in your home for 30 days, with no risk, no sales person hovering nearby.

Our toll-free number connects you to

a Cambridge SoundWorks audio expert. He or she will answer all your questions, send literature and reviews-or take your order (you can use Visa, MasterCard or American Express) and arrange shipment via UPS. Your Cambridge SoundWorks audio expert will continue as your personal contact with us.

*9 AM to midnight (ET), seven davs a week. In Canada, call 1-800-525-4434.

Fax: 617-332-9229. Outside the U.S. or Canada, 617-332-5936. **Audio Catalog** Call 1-800-252-4434

© 1990 Cambridge SoundWorks. "Ensemble is a registered trademark of Cambridge SoundWorks." Plases are: Ambrance, Model Eleveriand Cambridge SoundWorks are trademarks of Cambridge SoundWorks, are trademarks of Cambridge SoundWorks. In Ensemble review quize reprinted with permissional vidual Magazine. So 1990 Damanda Gormania about 8.4 & Advent are trademarks of International Jersen. In: A R & Advent are not associated with Cambridge SoundWorks.

***(T) placer not unducted in Model Eleverisy Stem

Enter No. 13 on Reader Service Card

CAMBRIDGE SOUNDWORKS

proper acoustic performance. We even

gold-plate all the connectors to prevent

Unlike satellite systems which use a single large subwoofer, Ensemble features separate

environment, and help minimize the effects of

30-day money-back

At only \$499†—complete with

satisfaction guarantee.

all hardware and 100' of speaker cable, -Ensemble is the value on to-

day's speaker market. Esquire magazine describes them by saying, "You get

amonth to play with the speakers

said "It's hard to imagine going wrong with

Ensemble." For literature, reviews or to order,

write us at the address in the coupon, or call

the listening room's standing waves

compact bass units for each stereo channel. They fit more gracefully into your living

154 California St.,	Suite 1	104N,	Newton, MA 02158
☐ Send more information	matio	n and	test reports.

- ☐ Send Ensemble (black-laminate woofers) \$599.†
- ☐ Send Ensemble (vinyl-clad woofers) \$499. □ Send Model Eleven risk-free for 30 days, \$749.
- ☐ Send _____ (qty.) Ambiance (Nextel), for \$109 ea. †
- ____ (qty.) Ambiance (Primed), for \$109 ea.† ___ (qty.) Ambiance (Oak), for \$129 ea. †
- I'm paying by ☐ Check ☐ MC ☐ Visa ☐ AmEx

Acct Number_

Signature. Name

State_

___ Number_ Phone (Area Code)____

FOR IMMEDIATE SERVICE: 1-800-AKA-HIF1. MA residents add 5% sales tax.

| Utility bass cabinet version \$499. All prices plus freight (Ensemble \$8–\$27. Model Eleven \$6–\$16. Ambiance \$4–\$12). Delivery time usually 2-7 days. We ship worldwide, including APO & FPO.

Isaac Stern was no more than a dot on the stage. I was so distant that I could not see his violin or see his bow arm move.

up near the top of that apartment building at the left edge of the park, and the cellos come out of a grove of trees off to the right? Nonsense! This obviously was not a situation in which stereo is to be achieved.

Turns out that indeed there was a mono signal (out of a dozen or more

mikes) that was treated to very soph sticated digital delay, adjustable at each tower. Only the innermost ring of speakers, in front of the stage, had a separate stereo (coincident) pickup for those listeners who were directly in front of the musicians and would need a correspondence between the sight

they saw and the directional sound. Very sensible and perceptive.

What was really interesting was the special use of the delay to create a kind of reverse concert ambience among the 24 speaker towers in a manner that few of us would imagine. Each tower had two speaker systems-a multi-speaker array, but more of that later. The major system faces forward, away from the stage, with (as I observed) a rather sharp cutoff at either side. The second system, smaller, faces backward, toward the stage, and of course toward other speakers in the array; this second backward sound is given a sharply different delay time (the delay equipment is built into each tower), if I am right, that is considerably longer. This creates a very curious and, I would say, unprecedented repetitive "reverberation" field, between and around all the different speaker towers, multiplying itself at a distance and yet in no way suggesting the confinement and walls of a given indoor space. It would seem to me that this is a very remarkable approach, detaching us at last entirely from the "concert hall" sort of thinking and yet providing the sense of liveness that is inherent in every sort of classical performance.

Space is up, but you will want to know who is the prime mover in this extremely interesting concept: Christopher Jaffe, I found out afterward to my astonishment. Who else but the man who was responsible for the electronic acoustics in the remarkable concert hall at Eugene, Oregon, about which I wrote extensively back in the early '80s. Jaffe's company has finished an updated new hall of the same sort in Anchorage, Alaska, and I was in the midst of boning up on this, as well as updates in Eugene, when I was interrupted by the premiere of the Carlos Moseley Music Pavilion. Jaffe and

more Jaffe!

There were many other innovators. of course, involved in the creation of the Moseley, and in due time I hope to give them honor, and to follow up on the very latest developments of electronic simultaneous reproduction of live music, both indoors and outdoors. It is, shall I say, a wide open field. Like the Great Lawn in Central Park. Infinite space! A new expansion for classical audio. A

Where to buy Polk Speakers **AUTHORIZED HOME DEALERS**

CANADA Call Evolution Technology, Toronto for nearest dealer 1-416-847-8888 Archorage: Magnum Electronics - Fairbanks:

AR AMERIOPARE: Magnut recurrons-7 - annuarmshoffs

AL Birmingham: Audition - Huntsville: Sound

Listributors - Mobile: Hi Fi Zone - Montgomeny;
The Record Snop - Tuscalossa: Kincard Stereo & Tv

AR FI. Smith: Sereo One - Little Rock: Lessue
Electroncs - Searcy: Solmant

AZ Phoenitz/Mesa: Hi Fi Sales - Tueson: Audio
Triporium - Yuma: Warehouse Stereo

CA Bakersfield: Casa Moore - Campbell: Sound
Goods - Canopa Parts: Shelleys - Chico: Sounds

By Dave - Corona Del Marr Pacific Coast Audio
Video - El Tornic Geness Audio - Escondidio:
Sound Company - Eurelia: Eurela Audio Video

- Sound Company - Eurelia: Eurela Audio Video

- Callomo Soundworks - Longibeach: Audio Cor
Callorma Soundworks - Longibeach: Audio Cor-Heathington Beach: Good Guys - Laneaster: California Soundeords - Langeheach: Audio Cor-cepts - Los Angeles: Good Guys - Meantain Views: Sound Goods - Mapa: Futurvision - Penn-grova: California Sizeco - Redenda: Systems D-sign - Riversides: Spoakerorat - Searmanetts: Good Guys - Sam Oleges: Sound Company - San Francisco & Suburba: Good Guys - Sam Gas-Friel: Audio Concepts - San Jose: Good Guys -Sam Lute Delagor: Audio Estasy - Santa Bar-bara: Creative Sizero - Santa Menica: Shelly's Sizero - Thousand Olasts: Creative Sizero Shelly's Sizero - Thousand Olasts: Creative Sizero Shelley's Stereo . Thousand Oaks: Creative Stereo

Shelley's Stereo - Thousand Datas: Creative Stereo - Thousand Codus - Upland: Audio Haven - Ventura: Creative Stereo - Visalia: Metro Stereo - Westminister: Videotek Stereo - Westminister: Videotek Stereo - Westminister: Videotek Stereo - Westminister: Soundrack - Collorade Springs: Stereo - Suburbas: Soundrack - Glenwood Springs: Stereo Unimited - Grand Junction: Sound Company - Militatura: Custom Audio Video - Pueblo: Surshine Audio CT Danbury: Carston's, Iweeter Etc. - Fairfield: Audio Design - Greenwich: Al Frankins - Mart - March. Auf Fankins - Mart - March. Auf Collorado - Pueblo: Surshine Audio Video - Pueblo: Surshine Audio Video - Pueblo: Surshine Audio Pueblo: Surshine A

Audio Design - Greenwich: Al Franklin's - Martforet: Al Franklin's - New Haven: Audio Et. New London: Robert's - Waterbury: Zinno Music
- New London: Robert's - Waterbury: Zinno Music
- Waterford: Tweete Et.
- DE Willenington: Bryn Maw Stere
- Et. Daytone Beach: Stereotypes - Pt. Lauderdale: Sound Advice - Pt. Pierres: Sound Shack
- Gallesville: Electronics World - Jacksowville:
- Audio Tech, Spectrum Home Theater - Key West:
- Audio Tech, Spectrum Home Theater - Key West:
- Audio International - Lakeland: Sound Factory
- Mary Estiber: Palm Audio Video - Merritt Is- Jane: Southern Audio - Milami: Sound Advice - Malles: Stereo Gance - Pansama Citiv: Watsound Name: Solven Garge - Namin, sound voice:
Name: Stereo Garge - Namema City: Watsound
Stereo - Pensacola: All Pro Sound - Sunrise:
Sound Advice - St. Petersburg: Sound Advice Taliahasses: Stereo Store - Tampa: Sound Advice - W. Palm Baach: Electronic Connection,

With the Beating Control of the State of Suburbs: His Buys - Adjanta & Suburbs: His Buys - Adjanta & Suburbs: His Buys - Augusta: Stere City - Brunswick: His His Servict Store - Columbus: Ment TV - Gainsville: Audo Dimensions - Macon: George Music - St. Marys: Premier Sight & Sound - Savennah; Audio Varehouse - Validosta: Premier Sight & Sound, Steren Conscience. Steren Connection

IOI III JULIU HONOIUIU Audio Vider HI From that: From the Audio Video

AD Davenport: Gnog's Music - Oes Moines: Audio Labs - Dubuque: Remers - Ft. Dodge: Sound

World of Ft. Dodge - Iowa City: Hawkeye Audio
Mason City: Sound World - Sloux City: Audio

Visions

10 Bolse: Stereo Shoppe - Idaho Falla: Video & Electronics Shoppe - Ketchum: Infinite Audio - Moscow: Stereo Shoppe - Twin Falla: Audio Moscow: Stereo Shoppe - Twin Falla: Audio

IL Atton: Petiable Stereo - Aurora: Stereo Systems - Carbendale: Southern Stereo - Champadga: Cool Vibes - Chicago & Suburba: Unidd Audio - Decatur. Team Electronics - DelKalb: Classic Hr Fox Valley/Aurora: Unidd Audio - Highland Parti: Columba - Jollet: Stereo Systems - Lanseig: United Electronics - Naperville: Stereo Systems - Hiles: Unided Audio - Normal: Sundown One - Northbrook/Dalkbrook/Unided Audio - Peorla: Team Electronics - Qulincy: Cartunes of Ouncy - Rockford: Columba - Schaumburg: Unided Audio - Spring Valley: Audio Labs - Sterlings: Sterling Sterling Sterling Spring Valley: Audio Labs - Sterlings: Sterling Sterl IL Alton: Reliable Stereo - Aurora: Stereo Systems

per: Risley's • Lafayette: Good Vibes • Michigan City: Audio Connection • Municle: Great Sounds • South Bend: Audio & Computer Specialists • Terre Haute: Stereo Crafters • Vincennes:

RS Junction City: Audio Junction - Kansas City: Brands Mart - Overland Park: Audio Elec-tronics, Brands Mart - Wichita: Audio Visions -

Topeta: Nelson's
(Y Bowling Green: Poston's - Lexington: Ovahon Audio - Louisville: Audio Video Buy Design,
Ovation - Madisonville: Risley Electronics Owensboro, Paducah: Risley's - Pikeville:

Mayo Inc LA Alexandria: Simpson Electronics - Lafayette: Sound Electronics - Metairle & New Orleans: Al-

LA Alexandria: Simpson Electronics - Lafayette:
Sound Electronics - Meta Tire & New Orleans: Aleman Audio - Shreveport: Wrights Sound Gallery
MA Boaten & Suburbs: Goodwin, Tweeter Et: Fitchburg: Flichburg Music - N. Dartmeuth:
Sound II - Pittstaleld: H. B. S. Sereo - Seekonk:
Tweeter Et: - Worcaster; D'Coins
ME Banger: Sound Source
MD Batthmora: Soundscape - Gaithersburg:
Audio Buys - Nagerstown: Sunrise Electronics
Audio Buys - Nagerstown: Sunrise Electronics
MI Anna Arloor: H. F. Buys - Birmingham: Almas
Hi F. - Dearborn: Almas H. F. - Filts: Electronics
HIIIs: Almas H. F. - Filts: Electronics
Grand
Rapids: Classic Slereo - Iron Mountain: Sound
North - Klaiamazon: Classic Slereo - Lansing/
Midland: Hi F. Buys - Petoskey: Kurz Music Rochester: Sound Choice - Saginaw: Court St.
Listening Room - Traverse City: Kurz Music
MN Alexandria: Sound Shop - Duluth: Mels TV
& Audio - East Grand Forks: Manys - Grand
Rapids: Audio Files of Gand Rapids - Mankatio:
Audio King - Minneapelis & Suburbs: Audio
King - Minneapelis & Suburbs: Audio
King - Minneapelis & Suburbs: Audio
King - Mechaster: Audio King - St. Pauli: Audio
King - Minneas: Audio Designs
MO Capp Girardeau: Stereo Ore - Columbia:
Johnston Audio - Jefferson City: The Entertainer -

MÖ Cape Giranteau: Sierio One - Columbia:
Johnston Audio - Jefferson Citry: The Entertainer Kansas Citry: Brands Mart - Springfield: Harvey's
Sierio - St. Leulis: Sound Central
MS Columbias: Hooper's - Guffpert: Hooper's Hattlisburg: McLelland TV - Jackson: Hooper's Pascagequals: Erpress: Hooper Sezerman:
Thristy Ear - Great Fails: Rocky Mountain Hr Fi
Kalliagell: Audio Visions - Missoula: Aspen
Sound

NC Boone: Highland Audio - Carrboro: Stered

Sound - Chapel Hill: Stereo Sound - Charlotte: Audio Video Systems Conover - TriCity -Greensbore: Stereo Sound - Hendersonville: Audio Connections - Kinston: Stereo Concepts -Audo Connections - Kinstein: Steep Concepts -Moorehead (Dit; Anderson Audio - New Bernt: Anderson Audio - Raleight: Audio Buys, Stereo Sound - Rocky Mount: Micrower Audio - Wil-mington: Atlantic Audio - Wilson: Modern Stereo - Winston-- Salem: Stereo Sound ND Blarmarck: Pacific Sound - Fargo; Today Electroness

NE Koarney: Midwest Audio - Lincoln: Stereo WE Nearney: Milowest Audio - Lincolnt: Stero West - Norticits: Mild City Stero - Omnaha; Stero West - York: Midwest Audio MH Concord: Audio of New England - Laconia: Greenlaws Music - North Hampton: The New Audiophile - Salem: Cuomo's NJ East Brunswick: Allantic Stero - Magle

NJ East Brunswick, Alanic Stero - Maple Shade: Bryn Maw Stero - Paramus: Harvey Electroncs - Raritan: AC Audo - Ridgewood; Sounding Board - Shrawsbury: Monnouth Sero - Toma River: Rands Camera - Trenton: Hals Stero Sound Center - Wall Twp.: Monnouth Stero - Westfleld: Sharts Audio Video NM Alamogordo: D&K Electronics • Albuquer-que: West Coast Sound • Carishad: Beason's • Clovis: Towne Crier • Santa Fe: West Coast

NV Elko: Elko Audio • Las Vegas: Upper Ear •

RV EIRS ENG Audio - Las vegas: Upper Lar Reno: Cood Guys NY Albany: Clark Musc - Amherst: Speaker Shop - Batavis: Umcorn Audio - Bedford Hills: The Sound Concept - Buffale: Speaker Shop - Cor-eling: Chemung - Femilia: Chemung - Forest Hills: Continental Sound - Fredonia: Studio One -HINE: Continental Sound - Presente: Studio One-Gleens Falls: Audio Geness - Goshen: Long-player's Steren - Harriman: The Sound Concept Hasae; Chemung, Sound Image - Jammestown: Studio One - Massens: Hi Fi Shop - Manuel: The Sound Concept - Newharght: Audio Expressions -New Harrford: Adrondack Music - New York

Collection The Speaker Specialists

City: Electronic Workshop, Harvey Electronics • Plattaburgh: Alpha Stereo • Queensbury: Aud o Genesis • Rochester: JB Sound • Syracuse: Clark Music • Vestal: Hart Electronics • Westbury:

OH Akron: Audio Craft • Canton: Belden Audio •

Electronics
OH Akron: Audio Craft - Canton: Belden Audio Clavelland & Suburhas: Audio Craft - Cincinnati:
Claveland & Suburhas: Audio Craft - Cincinnati:
Slero Lab - Columbias: Slero Lab - Dayton:
Slero Showcase - Finellay: Audio Craft - Lima:
Classic Slero - Miles: Reunited Electronics Fleded: Audio Craft - Weoster: Far East Audio
OK Lawton: Hir Fi Shop - Oktahoma City: Audio
Dimensions - Shawmeer Rew Sounds - Still water:
Cartures - Tutias: Audio Advice
OR Eugener: University Hir - Grants Pass: Shecitel's - Pertiland: Magnolia Salem: Kellys Home Conter
PA Allentown: Byn Mawr Stero - Blately: Hart
Electronics - Erie: Studio One - Harrisburg: Symbel Hill: Byn Mawr Stero - Camp
Hill: Byn Mawr Stero - Chambersburg: Symbel Electronics - Erie: Studio One - Harrisburg: Byn
Mawr Stero - Jeannette: Audio Communications - Jeanstown: Gary's Entertainment - Kingston: Hart
Electronics - Lancaster: Gn'T Stero - Long
Hart Stero - Salems - Nationa Heights: Stero Land Philadeliphia & Suburhs: Byn Mawr Stero Pittsburgh: Audio Communications, Audio Lindion Qualkertown: Byn Mawr Stero - Reading: Cn'T
Stero - Salinsgrows: Stero - Streedsburg: Main
S. Audio Vidoo - Williamspert: Robert M Sides
Put Hill Byn Hill Stero - Long
Land - Prival Hill Stero - Stero - Streets
Land - Warehouse: Columbia: Music Machine, Sound
Advice - Greenville: American Audio - Green
Freed - Lancaster: Canton - Canton -

do Waterbuse - Columbia: Music Machine - Sound Advice - Green-wood: Stero Shop - Sparfansburg: Stero Shop SD Aberdeen: Engel Music - Rapid City: Team Electronics - Stoux Falls: Audio - Rapid City: Team Electronics - Stoux Falls: Audio King TN Chattanooga: R&R TV - Cookerville: Undsy Ward - Machine: New Wave Electronics - Kinga-port: Audition - Knoxville: Lindsey Ward - Memphia: Modern Music, New Wave Electronics - Nashville: H Fi Buys - TA Amartillo: Sound Systems Ltd - Artington: Sound Idea - Austin: Marcum Electronics - Beaumont: John Goodpea; Audio - College Stattor: Andio Video - Corpus Christit: Tage Town - Dallas: Americal - Denton: Beil Audio Video - El Pasa: Soundquest - R. Worth: Sound Idea - Garland: MJM Audio - Houston: Sheffeld Audio - Hurst: Sound Jose - Lengel: MJM Audio - Houston: Sheffeld Audio - Hurst: MM Audio - Moustos: Steffield Audio - Hurst; Sound Idea - Lanedo: Meter Infernational - Long-view: Audio Techniques - Lubibocti: Electronics Su-percenter - McAller: Meter: San Angelo: Sound Box - San Antonics Mobile Hifi - San Marcos: Discovery Audio Video - Sherman: Worldwide Steroo - Templie: Audio Teol - Texaritania: Sound Towne - Victoria: Dyer Electronics - Waco: Audio

UT Legan: Consumer Technologies - Salt Lake City: Broadway Music - St. George; Boulevard Home Furnishings VA Chartottesville: Holdrens - Collesville: Hol-

va Charlottesvitie: Holdreis - Collissvitie: Ro drens - Falla Church/Manassas: Audio Buys -Harrisonberg: Ace Music 'N Electronics - Rad-ford: Holdrens - Richmond: Gary's Stereo -Rosnoke: Holdren's - Virginia Beach; Digital

VT Essex Junction: Creative Sound WA Bellingham: QC Stereo • Chelan: Music Store • Oak Harbor: QC Stereo Center • Seattle/Bellvue/Lynnwood: Magnola *Spokane: Electracraft (Hals) • Tacoma: Magnola WI Appleton: Sound World • Eau Claire: FS Ap-pliance & T.V. • Fond Du Lac: Audio Plus • Green

Bay: Sound World - Lacrosse: Sound Prus - Irven Bay: Sound World - Lacrosse: Sound World -Madison: Happy Medium - Mithraukee: Audio Emporium - Oshidash: Audio Plus - Rilpon: Audio Plus - Shebaygan: Genes Sound & Camera -Wausau: Sound World

Wausaut: Sound World WV Barboursville, Beckley, Charleston: Ped Piper - Clarksburg: Audio Visual Concepts - Hunt-legton: Ped Piper - Parkersburg: Video Ware-house - Piedmont: Sound Galley - Wheeling: Look "N" Listen WY Cheyenne: Electrones Unimited - Gillette/ Sheridan: Star Video Library



MD-2 CD Turntable

- Top loading
 CDM-1 MK II transport
 Maximal isolating suspension
 Removable dust cover
 Digital outputs only

SBP-32X Processor

- 32 times oversamplingSoftware based & updatable

- Software based & updatable
 Two 24 bit DSPs
 Dual 18 bit DACs
 Dual transformer power supply
 Optical & coax digital inputs
 Balanced analog outputs

For More Information



Call 1-800-553-4355

KRELL DIGITAL INC. ■ 35 Higgins Drive ■ Milford, CT 06460 Phone: 203-874-3139 ■ Fax: 203-878-8373

See the Krell Industries advertisement in this issue.



"In its price category, the Adcom GFA-535 is not only an excellent choice; it's the only choice." Sam Tellig, The Audio Cheapskate



The complete report:

Sometimes products are too cheap for their own good, and people don't take them seriously: the Superphon Revelation Basic Dual Mono preamp, Rega RB300 arm, AR ES-1 turntable, Shure V15-V MR cartridge, and the B&K ST-140 power amp. They can't be any good because they cost so little, right?

Wrong, of course.

Adcom appears to be having the same problem with their \$299.95 GFA-535 amp. Credibility.

Now if this amplifier were imported from England and sold for \$599.95, then maybe it would be taken seriously. And highly praised, no doubt.

For the baby Adcom is one of the finest solid-state amps I have heard. No, not the best; I'm not sure what *is* the best. But it's an amplifier that is so good for so little money as to be practically a gift.

Actually, when Rob Ain from Adcom called, I was about as enthusiastic about the GFA-535 as you were before you finish reading this piece. But Rob insisted, "You've gotta hear this amp."

He brought it over the next day, along with the GFP-555 preamp (\$499.95), and we put both pieces into the rest of the system: a Shure Ultra 500 in a Rega RB300 arm on an AR ES-1 table, with Quad ESL-63 speakers on Arcici stands. Then we chatted for a half hour or so while the electronics warmed up.

And then, simultaneously, the two of us decided to shut up and listen.

Adcom GFA-535 power amplifier.

"I've never heard the Quad ESL-63 sound better," Rob said. Of course, he was hardly an impartial observer, but the sound was extraordinarily clean, detailed, and musical. If it wasn't the best sound I have ever heard from Quads, it was pretty close.

This humble \$300 amplifier was driving a pair of very revealing \$3000 speakers and giving a very good account of itself. (We listened first to some Goran Sollscher classical guitar.)

"So how come this product isn't flying off the dealers' shelves?" I asked Rob.

"I don't know. Everyone wants the GFA-555 with 200 watts per channel. Including people who don't need it."

"Does the GFA-555 sound any better?" I asked.

"It's our aim to have all our amps sound pretty much the same. You pay more money, you get more power."

Rob pointed out that while the GFA-535 is rated at 60Wpc, it puts out more like 80. And while I did not do any measurements, my experience with other amps tells me Rob's right. I suppose Adcom doesn't want to steal sales from its GFA-545, rated at 100Wpc and selling for \$200 more.

After a couple of hours, Rob left, grinning from ear to ear, and I later sat down to listen alone. True, when I tried certain Telarcs and pushed hard I could get the amplifier to clip—two LEDs quickly light up (very useful). But the Quads were running out of the ability to use the power anyway. My first impressions

were confirmed: the GFA-535 is one of the best amplifiers around for driving Quads. Spendor SP-1s, too.

Suddenly, it hit me what this meant. Conventional wisdom had been dealt a severe blow. You know, the old saw that you should never power a good pair of speakers with a

"The GFA-535 reminds me of...amplifiers that sell...for about three and five times the price."

cheap amplifier. Here was a cheap amp—one of the cheapest on the market—that sounded good with Quads, Spendors, later Vandersteens. Probably Thiels, too—at least the CS1. What it means is you can stretch your speaker budget a bit and get the speakers you really want, then economize by buying an Adcom GFA-535 for \$299.95. True, you may be a little power shy, but probably not much. And to say the least, the GFA-535 would make a decent interim amp.

What does the GFA-535 sound like? (You thought I'd forget that part, right?) Well, this is one of the most neutral amps I've heard.

"...the baby Adcom is one of the finest solidstate amps I have heard...so good for so little money as to be practically a gift."

While it doesn't sound particularly tubelike, it avoids the typical transistor nasties through the midrange and into the treble. I wouldn't call it sweet—there's no euphonic coloring—but it isn't cold or sterile. What it is, is smooth. And detailed. Far more detailed than I would ever imagine a \$300 amplifier could be. The GFA-535 reminds me of the Eagle 2A and PS Audio 200C, amplifiers that sell, respectively, for about three and five times the price. Of course, they have more power. And they are more detailed. The point is, the Adcom comes close. Very close.

The bass, like everything else, is neutral, certainly not fat and overdone. But it's here where

you notice that this amp is not a powerhouse. You just don't get the solidity and extension you get with a very powerful (and expensive) solid-state amp. Nor do you get the breadth and depth of soundstage that you often find with a very powerful amp. The Adcom GFA-535 sounds a wee bit small, which it is.

My only criticism, and it's more of a quibble, is that the speaker connectors are nonstandard and unique (so far as I know). You insert bared speaker wire into a hole and twist the connector tight a quarter turn. Most speaker cables will fit, but some will not. Certainly MIT won't. Neither will the best Kimber, the kind with eight clumps of strands. The less costly four-clump Kimber will, and proved an excellent choice. My sample amp was quiet—

"This amplifier is so good and so cheap that I think any CD owner who buys an integrated amp is nuts."

no hum—and ran cool. There are selectors for two sets of speakers. And the 535 looks nice.

And talk about economy: If you're not into LPs anymore, you could buy a Mod Squad, dbx, or Old Colony line-level switching box—or possibly a B&K Pro 5 preamp, with its switchable line amp section (only \$350), or the Adcom SLC-505 passive preamp (\$150)—and run it with a CD player. In fact, if you are into CD only (no tape, no tuner, no phono), you could buy a CD player with a variable volume output and run it directly into the Adcom. This amplifier is so good and so cheap that I think any CD owner who buys an integrated amp is nuts.

In its price category, the Adcom GFA-535 is not only an excellent choice; it's the only choice. The real question is whether you should buy one even if \$299.95 is much *less* than you planned to spend for an amp—*ie*, whether you should put the money into a better CD player or pair of speakers instead.



11 Elkins Road, East Brunswick, NJ 08816 U.S.A. (201) 390-1130 Distributed in Canada by: PRO ACOUSTICS INC. Pointe Claire, Quebec H9R 4X5

CURRENTS

JOHN EARGLE

CHICAGO SHOWDOWN



ttendance at this summer's CES was down from last year, reflecting the soft economy in consumer electronics. As usual, video dominated the home entertainment side of the show, and audio was even more fragmented than in recent years. The reputation of the Summer Show as the exposition venue for high technology may be up for reassessment, since there was very little of note in this area. Only in camcorder design were there significant steps forward in signal processing, size and weight, and useful features.

Of all the Japanese giants, Sony is the one with the persona Americans find most credible. The other major players, at least in consumer electronics, often seem faceless and without flair. Sony has been right so many times that we can easily forget its fallibility. Those of us who have been around for a while, however, will remember the Elcaset, and more recently Sony's Beta VCR format has taken a fall. The entire Sony exhibit this year was devoted to the virtues of highband 8-mm video recording. Their camcorders are remarkable, as is the array of consumer accessories intended for editing home movies. The implication here is that if Sony's Beta system is destined for obsolescence, then so is JVC's VHS system. Maybe so, inasmuch as 8 mm has the potential for better performance all around, but there is a universe of VHS recorders out there and a vast library of VHS movies that won't go away. It's a little like predicting the demise of the Philips Cassette merely because DAT is a better way of recording

Which brings us to Sony's next big statement, actually made earlier this year, that Sony Classical (formerly CBS) Masterworks) will bring out a release of 10 or so recorded DATs in an attempt to launch that medium as another format for the record industry. Since DAT machines (with a truce between hardware and software manufacturers on the copying issue) are now starting to come into the U.S., it is truly time to see if the medium can really fly on its own as a carrier of recorded sound into the home. Incidentally, DAT has already made it big in a variety of professional applications, and its position there seems secure.


The biggest problem at the CES is high-end audio. It is a minority within a minority, and the special needs of its exhibitors have not been well met in recent years by the CES and its sponsoring organization, the Electronic Industries Association (EIA). Thus, a brief review of how things have fared over the last decade appears in order.

In the late '70s, most small high-end audio exhibitors were at the Bismarck Hotel downtown, making use of normal sleeping rooms with the beds removed, à la old-style audio fairs and hi-fi shows. A few of the larger audio manufacturers, such as JBL and AR, maintained static exhibits on the main floor at McCormick Place, and simultaneously had demo rooms and/or hospitality suites in what was known then as the McCormick Inn across the street. Some of the larger high-end companies rented suites in upscale hotels where they could demonstrate their wares without interference-and not under the aegis of the CES

The Bismarck facilities were not good for demonstrating audio equipment and that activity later ended up at the Pick-Congress Hotel, below the Loop, on Michigan Avenue. The situation was a little better, but not much. The next stop in this trek was the Conrad Hilton Hotel. That lasted awhile. and then, just a few years back, the weary travelers ended up on floors three through eight at the McCormick Hotel (the old McCormick Inn). At last, the entire show was under one roof, or at least mostly in one location, and this is something that the CES had long desired. By this time, the larger, mainline audio exhibitors had found permanent homes in the various large exhibit rooms in and around the large halls and on the mezzanine of the McCormick Hotel.

No one in high-end audio has ever been truly happy with the hotel room setup. The rooms are generally too small, and air handling is almost always insufficient-and noisy. Acoustically, the rooms are terrible. What highend audio needs is a special venue of its own with acoustically isolated spaces of appropriate size that can be acoustically treated for the particular demonstration at hand. And the costs must not be out of line, since most of the high-end manufacturers have limited show budgets. Very likely, such a venue does not exist-nor can it be hastily thrown together by the Electronic Industries Association with prefabricated booths.

Back in 1980, an organization known as the Institute of High Fidelity (IHF) put on an audio-only show in Atlanta. It was a vain effort to cater to the special



Panasonic presents a 12-disc CD changer for more selection and more miles of uninterrupted digital sound.

Only a dummy would want to settle tor anything less than up to 12 straight hours of music and the convenience of 12-disc random programmability.



The CX-DP15 CD changer offers you that and has incredibly high quality components, such as: a 2 DAC system with one DAC per channel, High Slew Rate Low Pass Filter, Oxygen Free Copper Audio Cables, Gold Plated Connectors, MASH* Circuitry and Quadruple Oversampling Digital Filter.

In other words, it sounds very good.
Also, this CD changer is so flexible it can connect to virtually any existing car stereo with the CY-RM15 or the CY-RM16 controllers.



However, if you also want a new car stereo, there's the CQ-L40 and the CQ-L30 cassette receivers. They both have 50 Watts maximum power, wireless remote, are removable and connect directly to the CD changer to give you full system control.

But don't listen to us, listen to the system.

We're confident that our customers are intelligent enough to make the right choice for themselves.

Technics developed the MASH one bit DAC_NTT (LSLFabs) invented MASH technology_NTT has applied for trademark registration for MASH.



Panasonic
just slightly ahead of our time

At CES, high-end audio is usually a minority within a minority, but the special needs of audio exhibitors have not been well met.

needs of audio demonstrators. The show was a failure, and the IHF ended up merging with the EIA, which puts on the CES twice a year. One of the reasons for the failure was that there were, even at that time, very few audio-only dealers. By 1980, most audio dealers were already getting into video, furniture, and related accessories; they had to go to the CES to see what was happening in those fields.

Meanwhile, at the McCormick Hotel in 1990, there were very few audio exhibits on the upper floors. Apparently, the Chicago fire marshal considered the heavy attendance in recent years a fire hazard, so space was limited this year to about four exhibits per floor. A few of the exhibitors I expected to find there were in prefab booths on the lower level of the North Hall (some weren't in Chicago at all), but many of them had bolted the show altogether and gone to the Chicago Historical Museum instead!

As I understand it, the exhibit at the museum had been organized in relatively short order by Dale Pitcher. president of Essence, a manufacturer of loudspeakers and amplifiers in Lincoln, Nebraska. It was apparently a great success, with 40 or so exhibitors showing 50 product lines. The location offered what many of the exhibitors were looking for: Good-sized rooms (not everybody wanted or had one), reasonable cost, and to-the-point floor traffic. Another friendly touch was the direct sale of CDs and LPs to attendees, something the CES banned about three years ago. Will there be a museum show next year? Nobody would say, but it seems apparent that if the EIA doesn't come up with a workable alternative, there certainly could be.

One of the best audio demonstrations during the entire Chicago trip was in the 800-seat auditorium at the museum. Wadia (of digital processor fame), FM Acoustics (Swiss amplifiers), Duntech (Australian loudspeakers), and Dorian Recordings had teamed up to put on demonstrations. Normally, this sort of thing is a ticket to disaster, since it imposes local acoustics on recorded acoustics, not to mention the inability of most loudspeaker/amplifier combinations to deliver enough clean sound into a fairly large space. The amps and loudspeakers were up to the

task, and the acoustics of the space were not a problem at all.

The new Duntech model, The Black Knight, is of the same general format as the earlier Duntechs: A symmetrical vertical array with woofers top and bottom and with a dome tweeter at the midpoint flanked above and below by midranges. FM Acoustics is well known in Europe and is a favorite in many recording studios. Their Model 811 power amplifier, used in these demonstrations, has been designed with enough current capability to avoid output-current limiting under signal conditions that would confound many amplifiers of similar 8-ohm power rating. Astounding in every way.

Magnepan was exhibiting in a suite at the Palmer House. They were the only exhibit around, and when they turned off their air conditioning, they had absolute quiet for demonstrating. I must say how important it is for subtleties of imaging that demonstrations be made in an absolutely quiet environment. This cannot be done to satisfaction anywhere in the main show area Magnepan's new MG 2.6 produced some of the more memorable sound at the show.

One of the major trends in high-end audio loudspeaker design is the desire to cleanly create higher sound pressure levels in order to do justice to newer musical styles. This is not easy. inasmuch as the temptation is to adopt design principles that may be at odds with one's philosophical starting point. Take electrostatic loudspeakers, for example. Two of the most prominent manufacturers in the U.S. are Martin-Logan and Acoustat. Both have devoted considerable engineering efforts to make their products handle greater input power without arc-over problems, and both have successfully integrated their upper-range electrostatic transducers with dynamic low-frequency elements (cone loudspeakers) for added acoustical output capability. This is not easy to do, because the basic radiation pattern of a cone is that of a monopole (omnidirectional), while that of the electrostatic is a dipole (bidirectional). These are the physical descriptions, but think of the difference purely in terms of the electrostatic transducer having back radiation which is 180° out of phase with the front. The matching

of the two patterns is no simple task, and making the transition seamless is a matter of carefully choosing crossover slopes and placing the crossover point in a frequency range where normal room modes will tend to mask the front and back pattern differences. Both of these companies have succeeded admirably.

A similar challenge faced both B & W and KEF some years ago. Ten years ago, these two British companies were noted for rather polite British sound: Smooth, laid back, and with great attention to imaging. In recent years, both companies have made inroads into the world of studio monitoring (mainly in Europe), where higher levels are necessary. Both have met the challenge by converting over to ported low-frequency sections for greater output, and in the case of KEF to multiple-tuned low-frequency systems. These changes are apparent in recent consumer designs, and B & W's recent Model 800 is an imposing statement in that regard. The 800 contains two 12-inch transducers in triangular enclosures, top and bottom, with a midrange/tweeter combination separating them. When I heard them, the sound was imposing, but a full assessment could only be made under better listening conditions. It seems that the original "laid back" quality, which many may have preferred, has given way to an "up front" quality for the American market—or is it that way for

On another front, a handful of American electronics manufacturers have made it well into the high-end international amplifier market. Such companies as Boulder, Mark Levinson (Madrigal). Krell, and Audio Research come to mind. Most of these companies have approached digital technology with reservations, mainly because it required a different set of talents. Krell has faced the problem head-on with two companies. Krell Digital had on display a magnificent stand-alone CD turntable, along with several models of digital processors for it. Across the room, Krell Industries was showing their newest Class-A amplifier, the KSA-150, capable of doubling its continuous power output into successively halved load impedances all the way down to 1 ohm.

YOU CAN HEAR THE DIFFERENCE!

"It's amazing", most people say, "how much better my system sounds with AudioQuest* cables. I can't believe what I've been missing!"

AudioQuest makes a full line of cables; speaker, audio-interconnect, video, S-video, fiber-optic and installation cables. All are engineered to bring you maximum performance.

AudioQuest has spent 12 years continually improving and fine tuning its cable designs to reduce all types of cable-induced distortion — and, to do it cost-effectively. Many different constructions and grades of copper and silver are used depending on the budget.

AudioQuest F-18 speaker cable is one of three very flat cables which use multiple-solid

conductors The sound is sweet and clean because strand interaction is eliminated, while skin-effect and resistance are kept to a minimum.

0000-0000

F-18*

AudioQuest Ind go Hyperlitz* speaker cable uses geometry similar to our most expensive cables, yet is very affordable. The spiraled solid conductors maintain an absolutely consistent position and are lar enough apart to prevent magnetic interaction. The clarity, dynamics and sense of acoustic space are incredible.

AudioQuest Lapis Hyperlitz* interconnect cable uses a patented construction which eliminates strand interaction and minimizes distortion caused by insulating materials. Teflon insulation, FPC-6" copper (99.99997% pure), and resistance-welded, direct-gold plated, FPC" plugs make this cable sound incredible. The aural invisibility of this cable is something you will have to experience for yourself.

AudioQuest's absolute commitment to value doesn't mean that all AudioQuest products are inexpensive. It does mean that the expensive products are a very good value when used with better systems.

No matter what type of equipment you have, you can maxim ze your system's performance with AudioQuest cables! Contact your local AudioQuest dealer and listen for yourself. You can hear the difference!

*All diagrams are 11/2 umes actual size.



Indigo Hyperlitz*



Lapis Hyperlitz*

audioquest

Tel: 714-498-2770 Fax: 714-498-5112 P. O. Box 3060, San Clemente, CA 92674 USA

The Nakamichi The End of the Single-vs.



Choosing a CD player isn't as easy as it used to be. The best single-disc players are often very expensive and unnecessarily complicated. Changers offer multi-disc convenience. But because they're generally not designed for the serious listener, they cut corners off performance. They make it difficult to play just one CD. And their mechanisms are slow and clunky.

You could partially solve this dilemma by buying both a single-disc player and a changer. But now, thanks to Nakamichi, there's a much better solution.

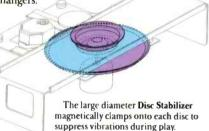


The MusicBank System[™] lets you load up to six discs for multi-play yet always accommodates a seventh singleplay disc. You can easily load or eject discs via a familiar single-disc tray.

Take a close look at Nakamichi's new CDPlayer2, for example. On the surface, it looks like a conventional single-disc player (only less cluttered and generally more pleasing to the eye of most beholders). Look inside, however, and you'll find something totally

unique: the Nakamichi MusicBank System™.

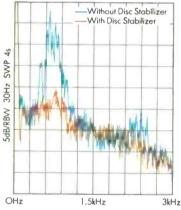
The MusicBank System employs an ingenious "1+6" stocker mechanism that provides advanced multi-disc playback capability without the clumsiness of typical changers.



You can store up to six CDs in the MusicBank System, loading and unloading discs just as you would with a single-disc player. You can play a single CD at any time without juggling discs. And you don't even have to remove the single disc to play any of the stored discs.

You also get a full complement of easy-to-use single- and multi-disc programming capabilities, including delete play, 3-way random play, 3-way repeat play, and a 50-program memory. There's even Nakamichi's convenient Synchro Recording feature that automates CD dubbing with virtually any Nakamichi remote-controlled cassette or DAT deck. And whatever you ask of the MusicBank System, you'll find it responds quickly, smoothly, and quietly.

But forget about CDPlayer2's multi-disc capability for a moment. When it comes to sonic performance, CDPlayer2 must be com-



Measurements of focus servo error with and without the Disc Stabilizer reveal a dramatic improvement.

pared to the most ambitious, high-end singledisc players—the ones that typically cost hundreds, and even thousands, of dollars more.

CDPlayer2 uses Nakamichi's newly developed Enhanced Linearity 20-bit D/A Converters. Unlike other so-called high-resolution systems, it is an innovative and real solution to the problem of converter precision. With this new technology—plus an 8-times oversampling digital filter, improved linear-phase 3rd-order

CDPlayer2 comes with a full-function wireless remote control.

MusicBank System: Multi-Disc Player Dilemma.

Bessel-type active analog filtering, and numerous other Nakamichi refinements—CDPlayer2 sets a new standard for musical accuracy. You'll hear musical detail, soundstage precision, and ambience you never knew existed on your CDs.

To further assure even the finest musical subtleties are preserved, CDPlayer2 has a large-diameter, magnetically chucked **Disc** Stabilizer. It suppresses the effects of external vibrations and dampens disc resonances that can lead to excessive focus servo activity and sonic smearing.



The OMS-2000's optical transport mechanism provides absolute positioning with unrivaled precision.

As impressive as CDPlayer2's internal features may be, the full story goes considerably beyond what lies behind its front panel. After all, advanced CD player technology of this kind is not developed overnight. CDPlayer2 and, for that matter, all other Nakamichi CD players and digital audio products, benefit from years of fundamental research that has put Nakamichi at the forefront of optical disk and digital signal processing technologies.

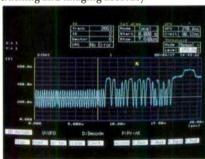
Just to put things into perspective, for a few hundred thousand dollars more than CDPlayer2 you can own a Nakamichi OMS-2000 optical disk analysis system. This remarkable read/write instrument can handle virtually every type of optical disk medium that has been or will be developed. The optical transport and disk drive mechanism are designed and manufactured by Nakamichi to unheard-of levels of precision—many orders of magnitude greater than that required for CD players. And through a sophisticated computer interface, the system permits a vast array of revealing measurements to be made. The list of companies using the OMS-2000 reads like a Who's Who of data industry giants.



The Nakamichi OMS-2000 optical disk analysis system has become the *de facto* standard in the data storage industry.

In fact, Nakamichi can rightfully claim a 95 per cent market share in optical disk analysis equipment of this type.

It was Nakamichi's experience in developing the OMS-2000 that revealed, for example, the importance of keeping the signal path between the laser and the signal processing circuitry as short as possible. Accordingly, the RF amplifier in CDPlayer2 is mounted right at the optical transport rather than remotely on the main circuit board as it is with conventional players. This, together with a new high-stability servo circuit developed with the aid of the OMS-2000, delivers much improved CD tracking and imaging accuracy.



The OMS-2000's computer interface enables measurements that have yielded invaluable data and insights on optical disk technology.

But Nakamichi also knows that fine audio components cannot be developed in the laboratory alone. That's why the Nakamichi headquarters research and development facility includes a lavish concert hall and special listening room. They provide a "live vs. reproduced" reference standard against which Nakamichi engineers can continually judge the success of their designs.

You can be the judge when you visit your Nakamichi dealer. Audition CDPlayer2 or CDPlayer3, both featuring the MusicBank System. If you don't need multi-disc capability, ask about CDPlayer4. Compare them to other players for musical accuracy, ease of use,

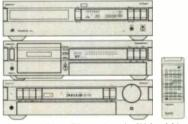
smoothness of operation, construction quality, versatility, and value. After that, the choice will be easy.



The ultimate reference standard: the Nakamichi Concert Hall and Listening Room are extravagant, yet essential, "test equipment" in the Nakamichi product development cycle.



Write or call for complete information on Nakamichi's new line of CD players, cassette decks, and receivers.



MusicBank System™ is a trademark of Nakamichi.

Nokomichi

Nakamichi America Corporation 19701 South Vermont Avenue Torrance, CA 90502 (800) 421-2313 In California: (800) 223-1521 Nakamichi Canada: (800) 663-6358

An Open Letter To Analog Cassette Hardware Manufacturers:

The recording and consumer electronics industries have the opportunity to substantially improve the sound quality of prerecorded analog cassettes for the benefit of our mutual customer, the music consumer. As I will explain, the means for doing so is adjustable playback azimuth control.

The U.S. software market is divided roughly into three prerecorded media. Analog cassettes control roughly 70% of the market, CDs 25%, and vinyl LPs 5%. The analog cassette is clearly the dominant medium in the U.S.

It is important to note that the prerecorded cassette has outsold the blank in the U.S. for the last few years (in 1989 by more than 100 million units). Therefore, the fact is that prerecorded cassettes are likely to be used more often in cassette machines than cassettes recorded at home.

There has been serious effort by American music manufacturers to study and improve every part of the cassette duplicating process. As a result, during the last five years the recording industry has made great strides in improving the quality of prerecorded cassettes. Production improvements include the use of a digital source for running masters by virtually all manufacturers, improved mastering procedures, tapes, and recorders, and the constant testing of new duplicating formulations which are better able to meet the demands of digital masters. Additionally, quality control systems have been tightened and retightened, and all incoming cassette components are given close inspection.

In short, there has been a systematic program by the recording industry to study every part of the cassette duplicating process and improve it. Moreover, Dolby S-type signal processing is on the horizon, and we are on the verge of moving away from analog and toward digital reproducers.

It is my opinion that there is now very little left that can be done unilaterally to improve cassette quality.

The fact is that all of the improvements made to date still represent only half the equation; optimum sound quality can only be achieved by having the cassette and the player perfectly matched in terms of playback azimuth and frequency response.

While today's music manufacturers can and do control the quality of their software, cooperation with the hardware manufacturers to "match up" both software and hardware is essential for that last "quantum leap" in sound quality. I believe that, with proper hardware and software compatibility, the sound quality of the analog cassette would be very close to that of the Compact Disc.

While a tighter fixed azimuth standard might in the short term provide improved sound quality, extended time and use invariably will cause changes in alignment. As a result, I believe that adjustable azimuth is the only way to assure continued proper alignment for both prerecorded and home-recorded cassettes.

The CD and the CD player work as a music system, with the machine adjusting to the software. Why not the analog cassette? Why not make the music as good as it can be? Why not work together in improving the format favored by our customers, the analog cassette?

Edwin Outwater Vice President, Quality Assurance Warner Bros. Records Burbank, Cal.

An Open Reply To "An Open Letter . . ." From a Hardware Manufacturer

I wish to acknowledge the five areas of improvement listed in the "Open Letter" and add two that went unmentioned: The use of the Dolby HX-Professional Headroom Extension System and Dolby B noise reduction. Unfortunately, both of these improvements are not available in every prerecorded tape, but the trend definitely seems to be in this direction. Further, by the time this is in print, the first cassette decks with Dolby S noise reduction will be in production. It will be interesting to see how the software manufacturers and retailers react to this new system. Will both Dolby B and Dolby S encoded software be offered? Will Dolby B software be phased out?

I also wish to voice my agreement that the best attainable sound quality can only be achieved when the software and hardware are matched in terms of azimuth and playback frequency response. However, my agreement ends where Mr. Outwater focuses on adjustable azimuth and goes no further on the subject of playback frequency response. I place the opposite priority on these two items.

To my knowledge, there is no technological excuse for poor azimuth alignment, only one of cost. It is our experience that quality components (specifically, the transport mechanism and the head assembly), a finely threaded azimuth setscrew, and a well-placed drop of adhesive will hold an accurate azimuth alignment for the life of the tape head. I know of no professionally obtained evidence to the contrary. I can confidently state that most of the worn heads replaced by our repair technicians are found to have accurate azimuth alignment. For this reason, I believe that a tight fixedazimuth standard will significantly improve sound quality and that consumer-adjustable azimuth is unnecessary.

In addition to being unnecessary, consumer-adjustable azimuth has serious drawbacks. Consider the following. The tape heads in all cassette decks unfortunately twist or litter somewhat while in use. The effect of this twisting or jittering is that the azimuth is constantly shifting back and forth, developing a positive and negative error. Even though the nominal, or average, azimuth can be adjusted precisely, the instantaneous error cannot. As can be expected, the best-sounding decks have fewer instantaneous errors. One way to minimize these errors is to positively secure the tape head. Any added mechanism or linkage to facilitate easy azimuth adjustment would inherently make the tape head less secure and increase these errors.

Also, hardware can most likely be designed so that, in the playback mode, the user can adjust the azimuth either by ear or with the aid of a test tape and some form of instrumentation. But how does one adjust it when recording on a blank tape? Should the customer be expected to adjust his deck to an alignment tape prior to recording? How many customers will appreciate the added complication, and how many customers will adjust their decks correctly? And what if they adjust it incorrectly? The resulting tape

WE CAN ALSO PUT \$18,000 FOR COLLEGE WITHIN YOUR SIGHTS.

Fact is, we offer over \$18,000 for college if you qualify for the Montgomery GI Bill and add that to your Reserve pay during a standard enlistment.

We can help you pay off some or all of a qualified student loan, too, through the Student


Loan Repayment Program. And offer you the chance to train in a useful skill.

You serve part-time, usually one weekend a month plus two weeks a year at a nearby Army Reserve unit. So you can continue to pursue your education while participating in the Reserve, where your time can mean valuable college money.

Think about it.

Then think about us.

See your Army Reserve recruiter today. Or call 1-800-USA-ARMY.



ENGLAND

There are no industry regulations that force compliance to azimuth and playback frequency response standards.

will not sound good when played on other decks.

For these reasons, I believe that consumer-adjustable azimuth is counter-productive to the effort to obtain better sound quality.

The playback frequency response of many cassette decks in not as uniform

as one might think. This is because the hardware industry highlights record/playback frequency response rather than playback frequency response.

In short, playback frequency reponse is that which is obtained when playing back a standardized test tape. Record/playback frequency response,

on the other hand, is obtained by recording test signals on a blank tape and playing the tape back on the same deck on which it was recorded. A deck with wide, flat record/playback frequency response can have compensating errors in its record and playback sections and poor playback frequency response. Such a deck will produce poor sound quality when playing back prerecorded tapes and would record tapes that would have poor sound quality when played on other decks.

What caused the situation we are in today? I believe that both the hardware and software industries are to blame. Since there is always a large market for cheaper hardware and since the hardware industry doesn't highlight playback frequency response, poor-performing decks will command a share of the market. And while it is good to know that cassette software has improved dramatically in the last five years, what about the formative 10 years before then, when hardware manufacturers and consumers developed their sense of how good prerecorded cassettes tend to be?

Accepting that software is less of a problem today, what will spur hardware manufacturers to tighten their standards? There are no government or industry regulations that force compliance to standards for azimuth and playback frequency response. Today, both government and industry are so fixated on digital recorders that analog issues are very likely to remain a low priority.

A possible solution may be indirectly offered by Dolby Labs. They are well aware of how azimuth and playback frequency response affect sound quality, and have specified tight tolerances in the Dolby S licensing agreement. While this will apply only to higher-priced decks at first, Dolby S will eventually become more affordable and, hopefully, will become a common feature. If that happens, the problems of azimuth and playback frequency response may both be solved, and the analog cassette will provide its full potential sound quality.

Marty Zanfino Vice President Engineering and Technical Service Harman Kardon Woodbury, N.Y.



MONITOR AUDIO

Making music is an art; making loudspeakers is a science. Nowhere will you find leading-edge technology put to finer effect than with Monitor Audio.

Monitor Audio's gold-dome tweeters and ceramic coated metal cone woofers work as one, producing staggering detail and dynamics within a coherent sound stage.

Beautifully hand finished to the finest furniture standards using only premium matched, real-wood veneers, that's Monitor Audio -- where art and science meet!

(Studio 10) ... "I found listening to this design to be an exhilarating experience bordering on intoxicating at times, and one that didn't pall."

Hi-Fi Review (Feb. 90)

For information on the complete line of award winning loudspeakers contact:



IN U.S.A. P.O. Box 1355 Buffalo. New York 14205 Telephone (416) 428–2801 Fax: (416) 428–0004 IN CANADA 1755 Plummer St., Unit 20 Pickering, Ontarlo L 1W 3S1 Telephone: (416) 428–2800

56




PHILIPS LHH500. A QUIET REVOLUTION IN CD TECHNOLOGY.

Philips, the inventor of CD technology, introduces the next generation in digital audio sound. The LHH500, Philips' most recent Reference Series CD player, delivers audio quality that truly transcends the digital domain.

This superb musicality is attributable to Philips Bitstream PDM (Pulse Density Modulation) D/A Conversion technology. With 1-bit, 256 times oversampling, Bitstream PDM D/A Conversion technology greatly enhances low-level linearity. Quiet passages are reproduced with previously unattainable accuracy. Overall performance achieves a level of depth, warmth and ambience traditionally associated with the best in analog reproduction.

The LHH 500 is only the second compact-disc player offered to consumers that bears the professional LHH designation. This heritage of broadcast-quality CD and mastering playback equipment is evident in its uncompromising sound reproduction. To experience this unequalled performance firsthand, call 1-800-223-7772 for your nearest Philips audio specialist.

WORLD-CLASS TECHNOLOGY. EUROPEAN EXCELLENCE.





PHILIPS

Breathtaking



the new Polk RTA 15t

The breathtaking performance of Polk Audio's new RTA 15t loudspeaker system is the result of the rare combination of state-of-the-art technology and superior design.

Incorporating technology from Polk Audio's limited production SRS (Signature Reference Loudspeaker System), the RTA 15t uses advanced components and design technologies to achieve outstanding musicality, detail and imaging. The heart of this design is a line source array that achieves an openness and spaciousness permitting a wide range of optimum listening positions. At the center of this line source is Polk's SL3000 tri-laminate tweeter, an engineering triumph in high frequency smoothness and dispersion.

Outstanding bass impact and dynamic range is realized by

using two 10" sub-bass radiators (one front mounted and one rear mounted). This dual bass radiator technology achieves deeper, flatter, more accurate bass than conventional designs.

The new Polk RTA 15t

The new Polk RTA 15t ...one listen will take your breath away.




The RTA 15t is available in natural oak, natural walnut and black oak wood veneer finishes.



5601 Metro Drive, Baltimore, MD 21215 (301) 358-3600

Where to buy Polk Speakers? For your nearest dealer, see page 44

Enter No. 28 on Reader Service Card



VIVa

Problems and Solutions

In Long-Term Tape Performance



everal years ago, a friend told me that many of his prized tape recordings had suddenly started to deteriorate. As a collector of rare and historic recordings who was aware of their fragility, he had committed many to tape. A good number had been recorded only a few years previously. They were all made with great care, and often required hours of editing and equalizing to assemble on tape. Now, he found, the passage of the tapes over the tape heads and guides produced a squeal that was heard not only from the tape machine, but also through the loudspeaker. Some of the tapes would continuously leave head-clogging deposits and require him to stop the machine every few minutes for cleaning; others might even bind in the guides. He could offer no reason for this, but he indicated that it seemed to occur rather suddenly and he thought it was largely attribut-


Initially, I didn't register the story as really serious, and I assumed that he had probably purchased some cheap, used tape. Interestingly enough, a few other collectors began telling me similar tales of woe, about whole collections of recordings that were now largely useless. The tapes used included 3M. Ampex. low-cost Shamrock. and other brands. As these collectors were largely old-time radio collectors who are notorious for their use of extremely cheap tape and their disregard for high-quality audio, the problem still didn't register.

The problem finally reached me when I began to notice a short squeak. which would quickly go away, when playing some tapes in my own collection. If the squeak was any more serious, a quick cleaning of the heads and/or guides would usually eliminate the unpleasantness for the entire playing of the reel. Not many months later, though, these and other tapes would squeal almost continuously, leave deposits on heads and guides, and, in extreme cases, jam in the guides!


I brought up the subject with a tape supplier and user who categorically stated that he thought such problems only occur with cheaper, non-top-quality tapes. He suggested that I use a particular top-line tape, which, it turned out, had been among the very tapes whose squealing had sparked my investigation. In that instance, the tapes were from the transcription service of one of the richest radio stations in the U.S. They had been donated to the local broadcast museum, and I was transcribing them for the use of the museum's patrons.

Thinking the tape players might be at fault, I tried three different machines. These tapes squealed and jammed in each one. Tape transfer could only be obtained by repetitively stopping and cleaning the heads and making countless flying starts.

Michael N. Stosich



Over time, the lubricants in some tapes break down, leaving a white, mold-like, powdery residue on the tape's edges.



I began my inquiry into this problem by contacting dealers, professional recording engineers, record producers, tape-head manufacturers, and acquaintances and friends who engage in serious audio. Later, I contacted tape manufacturers, people I knew at various sound archives and government agencies involved with recordings, and even a developer of early tape recorders. Information on the subject of handling and storing tape is not too easy to come by, and a lot of it seems redundant. Much of the following is culled from technical papers and articles obtained from 3M and Ampex.

Tape Problems

Recording tape consists of a flexible backing material coated with a mixture of magnetic oxides in a flexible binder material that holds the oxides on the tape. Formerly, the backing material was acetate; now it is almost always a polyester film. Most high-quality tapes also have a textured, conductive back coating. The binder is usually implicated in tape squeal. Because of the proprietary nature of the processes and formulas involved in the manufacture of recording tape, it is not possible to determine the exact cause of any degradation that may be taking place.

My experience and that of others is that this problem is associated with top-quality, brand-name tape formulations which appeared in the later '60s and the '70s [1]. I know no cases of old-fashioned acetate tapes squealing or jamming, although I am told it can happen. Acetate tapes do tend to dry out and become wrinkled and crumbly. They are prone to constant breakage. but at least they play. Interestingly enough, some of the humbler quality, less polished, and less expensive tape formulations, such as Ampex 631/641 and the discontinued Scotch 150, never seem to have the problem.

To have a low-noise product, and to minimize head and tape guide wear, it is desirable to have a smooth, highly polished tape surface. This is especially important to maintain low noise in low-speed operation, such as cassette recording. However, tape can be too smooth, and tape manufacturers are now approaching the limit in this area. Tape's abrasiveness helps keep the path of tape travel clean. A tape with

too smooth a surface will not be efficient at removing minor debris from the path. In addition, a minute air gap is required between the surfaces of heads and tape to maintain accurate tape motion. With too smooth a tape surface, the tape will tend to stick to the surface of tape heads and guides, alternately sticking to the head and breaking loose in a continuous cycle [2]. When this occurs at a very high rate, we identify it as squeal. The high polish of some quality tapes may exacerbate the potential for squeal.

Many of us are aware of cheaper "white box" tapes that were once commonly sold. They usually were regarded by purchasers as rejects, substandard or defective. The defects were often quite apparent ones, such as width problems, splices, and squealing. Some tape salespeople have suggested that bad batches of tape have sometimes been unintentionally delivered to stores as first-line, because they either did not get caught by quality control or were only later found to have problems. Substandard tapes have been known to show up in the marketplace, but this appears to be an insignificant problem. The problems that people experience are due both to the combination of basic materials from which most tapes are made and to inadequate storage.

I know of three explanations why tape squeal is now emerging so frequently. One reason is that over time, the lubricants in the tape have broken down. Tape with this problem exhibits a white, mold-like, powdery residue on the edges of a reel [3].

Another conjecture is that the binders of some back-coated tapes break down with time due to their particular chemical makeup, and that higher temperatures hasten this process [1]. Chemicals released from this degradation cause the friction that produces the familiar squeal.

The prevalent explanation of tape squeal is that the polyurethane binders used in most modern formulations of recording tape are hygroscopic—that is, they absorb moisture from the air to a degree that depends on the humidity [4]. These binders, depending on the length of their urethane molecules, have been shown to undergo a chemical change at high humidity and high temperature. Ampex has recently ac-

knowledged that this problem can occur with the binders used in their Type 406 and 456 tapes manufactured between 1975 and 1984 [3]. This degradation, known as hydrolysis, can occur very rapidly-under laboratory conditions, in as little as four weeks at a relative humidity (RH) near 100% [5]. In fact, one suggestion for testing tape is subjecting it to 80% to 95% RH at 120° to 130° F for three days and examining it for problems [6]. Under less extreme conditions, degradation may take much longer to occur and may not affect all the molecules constituting the binder.

High temperature and humidity are looked on as the main causes of hydrolysis. Humidity is considered the basic culprit, with temperature merely hastening the process. Hydrolysis induces the molecular chains of the binder to break down, which causes the resultant chemicals and/or the tape's lubricants to arrive eventually at the surface of the tape. Tape that has undergone hydrolysis becomes sticky. thus adhering to and squealing against tape heads, and can even cause many layers of tape to stick together in a block on the reel. When the binder's breakdown is complete, the oxide layer may crack off the backing. A 3M publication cites cases of tape stored for extended periods of time at 80° F and 80% RH actually having the layers stick together after 15 years [4]. The effects of humidity (squealing, stickiness), once exhibited, often indicate permanent damage to the tape. Fortunately, the literature also indicates that hydrolysis is somewhat reversible. In mild cases it can be reversed by subjecting the tape to a very low humidity (11%) for a period of time [5].

Storage Environment

Table I summarizes the temperature and humidity ranges that have been recommended by a number of published sources on the subject for normal and archival storage environments and those cited as detrimental. Sometimes this had to be extrapolated from the articles. Papers on the subject usually do not state exactly what constitutes a detrimental environment for tape, but 3M [4] does refer to deterioration after storage at 80% RH and 80° F, and a recent article in the Journal of

the Audio Engineering Society by an Ampex authority [7] suggests deterioration at conditions above 40% RH and 68° F. This latter assertion agrees with temperature-versus-humidity curves, published by Agfa (Fig. 1), for two levels of tape degradation caused by binder hydrolysis [8]. The curves indicate 40% RH at 68° F, for example, to be a marginal storage condition, and 70% RH at 80° F to be a detrimental storage condition.

Authorities on the subject are in general agreement that low temperatures and humidities are necessary for long-term storage of recording tapes. Typically, the recommended temperature range is from 60° to 75° F and the humidity from 30% to 50%. It should be noted from Table I that exceptionally low humidities, i.e., 25% to 38%, are recommended for archival storage by most recent sources. Many common laboratory and household hygrometers (instruments for measuring relative hu-

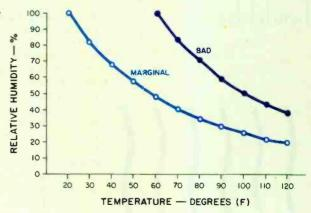
midity) indicate the ideal humidity range for humans as being 45% to 65%. Someone who lives in Colorado, where the humidity seldom exceeds 30%, recently told me that he has never experienced any of the squeal problems using the same brands and types of tape.


Nowhere in the literature is there a definition of just what period of time constitutes archival. In fact, the longest times referred to in any of the papers is 35 years—that concerned acetate tape, and I have never heard a report of acetate tape squealing. Articles and papers usually use 10 or 20 years when referring to storage times of modern polyester formulations (which, after all, are not much older than that). One who is familiar with old recordings, however, would hardly refer to such comparatively short periods as archival. I would suggest that normal storage periods for other types of items might be 25 years and that archival

Table — Tape storage conditions as defined by temperature and humidity. The figures represent the range of values given in various publications of Ampex, BKM Associates, European Broadcasting Union, and 3M, and in papers and books by Marvin Camras, Howard M. Tremaine, and Jim Wheeler.

	Tempe	rature,	Degrees F	Relative Humidity, %		
	Archival	Normal	Detrimental	Archival	Normal	Detrimental
Minimum	32	60	68	25	20	40
Mean	68	67.5	114.5	38.1	41.8	73.3
Maximum	81	80	167	60	60	100


Fig. 1—Temperature and humidity conditions which cause marginal or bad tape degradation due to hydrolysis of the binder, as determined by Agfa.





Authorities agree that both humidity and temperature should be kept low for tape storage.

They don't agree on how low they should be.



should refer to at least 50 years. Table I indicates that archival storage conditions are quite dry and cool by the standards of summers in central U.S.A. As the ranges given in the Table imply, the storage conditions considered normal by some authorities overlap the conditions that other authorities suggest as archival, and conditions recommended for archival storage by one source exceed those listed as detrimental by another! One could interpret the information to suggest that under normal storage conditions, the life of tape might be very short. In fact, Ampex now states only that their product should last at least 10 years under proper storage conditions [3].

What is disturbing about this is that many of these tapes may be recordings of important family events, master tapes of celebrated musical and dramatic performances, or recordings of important historical events. Recordings assumed to be permanent may be deterioriating on the shelves. I have carefully made many safety copies of crumbly, old acetate tapes only to find those safety copies squealing after only two years. It is frightening to think that the only way we can make a safety copy of a recording on an unstable medium is on another unstable medium. Much of what is written on the subject basically tells us how we might obtain a safety copy of a deteriorated tape. We must consider the fact that every time we introduce a generation of recording, as in safety dubbing, we audibly degrade the recording with distortion, noise, and speed irregularity.

Storage Problems

Special precautions should be taken when storing tapes in building basements. Being porous, concrete absorbs ground moisture and acts like a wick. Concrete floors and walls, therefore, are very effective humidifiers. A dehumidifier may not be sufficient to remove this moisture. My advice is to make sure no ground water is in contact with the floor. Most newer houses have sump pumps, but older ones often do not. I highly recommend the installation of one if your house is not so equipped. In my case, the house was 60 years old and a hole had to be dug into the floor. Crushed stone was put into the hole and then a sump

pump was added, for a total cost of about \$500. While it would be nice to have drain tile around the basement to connect to the pump pit, it is not absolutely necessary. Water will tend to collect at that spot, and the ejector pump will remove it. In many basements that are not too deep, a dehumidifier may suffice, but I recommend one in every case. If silica gel or other non-liquefying desiccants are available, place a small amount in the tape boxes and/or store reels in plastic bags [9].

People who store their collections of tapes above ground, but who don't mind the heat in summer, may also have problems. I am amazed at the number of people who don't have air conditioning even in the relatively hot, humid climate I live in. Some collectors may think that they don't need air conditioning for themselves, but according to the data, their tapes may not survive in the high humidity and temperature that summer often brings. The best way to reduce house or apartment humidity is to use air conditioning. In fact, much of the feeling of coolness associated with air conditioning is due to its lowering of ambient humidity.

Remedies

What can you do to tapes that won't play? One solution, suggested by a longtime record producer, is to dub the tapes at a minimum of twice the recording speed. The idea is to shift the tape's mechanical vibrations way up in frequency, possibly even to a frequency so high that the tape's mass will limit its vibration. Theoretically, the tape won't have the time to stick.

As mentioned before, some of the humidity damage can be reversed or reduced. Before throwing the reels out, here are a few hints: First, dehumidify the tapes. If a vacuum chamber is available, try leaving the affected tapes in it for an afternoon or a day. If the season is warm and the weather dry, try sticking them in an attic for an afternoon, with the boxes open (assuming the attic's temperature doesn't exceed 140° F). In winter, when the heat is on and the humidity (if you don't have a super humidifier) is low, open the tape boxes and let them dry out for a few weeks.

I have heard of several methods of rejuvenating tapes by baking them in

ovens. However, the benefits may not last. One method is to bake them under precise conditions in a convection oven. This process requires regulation of the temperature within 3° F over a time and temperature cycle [1]. It is claimed that this allows the binder's broken chemical bonds to be remade. An alternate baking method has been described for drying out tapes which have been subjected either to excess moisture or to flooding [7]. For excess moisture, the process is to bake the tape in an oven at 120° F for 24 hours, cool, then rewind and fast forward the tape a couple times. For flooding, the process is repeated.

A laboratory oven is recommended for this process, as kitchen ovens can easily overheat and ruin a tape. Nevertheless, I have adapted the described processes to the home oven so that I can salvage otherwise unplayable tapes to make safety copies of them. The following method for rejuvenating tapes is similar and has been effective but must be followed with extreme care to avoid catastrophic mistakes: Heat a stove oven to approximately 125° F (probably the lowest setting on the dial). You must use an oven thermometer, as it is imperative that the tape not be heated above 150° F. After the oven's temperature has stabilized for 10 to 15 minutes, turn it off. If the oven will not stabilize at a temperature below 140° F, simply turn it off and wait until the temperature, as measured on the oven thermometer, drops below 140°. Quickly place the bad reel into the oven, and leave it there for at least 30 minutes-don't turn the oven back on! (When on, an oven produces pulses of high temperature, then cools. Thus the average temperature may be low, but the peaks can damage the plastic reels and tape itself.) After the reel has been lightly baked for 30 minutes, it should be removed and allowed to cool and stabilize for several hours or overnight. Do not rush the process. If necessary, repeat the process again. I have found the results to be cumulative. Tapes thus treated often play with little or no squeal

As mentioned before, the benefits of baking may not be permanent with severely deteriorated tapes. Practice this with totally unimportant reels before subjecting a valuable reel to this potentially destructive treatment. In fact,

this method may only allow you the ability to make a safety dub of the deteriorated tape. Paradoxically, it may be advisable to use one of the older formulations, with a rougher polish (such as Ampex 631 or 641), to ensure against the recurrence of squealing in the safety copy.

Very recently Agfa showed, by setting up a unit to recondition and copy such tapes, that they not only were aware of the problem but that they acknowledged some responsibilities to users of their products [10]. By its proprietary XT process, Agfa hopes to provide customers with a means of retrieving information "lost" on deteriorated tapes. Prices range between \$280 and \$350 for processing a 2,500-foot reel. Whether they will process other manufacturers' tape is not known at this time.

Machine Problems

You can minimize friction by removing oxides that deteriorated tapes have shed onto heads and guides. So keep these surfaces clean with either commercial tape-deck cleaning products or, as I do, with cotton swabs and isopropyl alcohol. Be careful when buying products labelled "rubbing alcohol." Avoid the many such products that include oils.

When dubbing a bad reel onto a good one, you may have to stop and clean machine surfaces several times before completing a dub. More often than not, even when I cannot see a buildup, cleaning these surfaces mysteriously stops the squeal—for a while. Make sure that all heads and guides are demagnetized, as magnetized surfaces tend to attract loose magnetic oxides.

If the squeal is very mild, it may be possible to alleviate it somewhat on machines equipped with manual hold-back-tension switches (often labelled "reel size" or something similar), by reducing tape tension. If playing a 10-inch reel, set the switch to the tension recommended for a 7-inch reel. If you need to play a 7-inch reel, wind the tape onto a 10-inch reel. If you don't have a switch, and the machine is a 7-inch machine, it may be possible to wind the tape onto a 7-inch reel with a large hub, such as those once popular for prerecorded tapes. Bear in mind

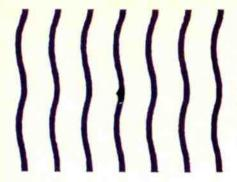
that altering the holdback tension can induce other tape motion problems, such as improper reel braking, flutter, or running off speed; so proceed with caution.

One collector, James L. Snyder, has suggested that using a bidirectional tape recorder may help [11]. These machines often have asymmetrical head and guide arrangements, so that the tape passes over the drive components in a different order for each direction of play. Using three different brands of machine, Snyder found that, 85% of the time, tapes would squeal in one direction but not in the other. This may also be due to a difference in holdback and take-up tensions in the two directions. While I haven't personally done this, I have used different machines with different head/quide arrangements and have obtained similar results

Tape heads and guides with "flats" worn into them can aggravate the situation by enlarging the surface the tape passes over and can stick to, thus producing or increasing squeal. If the guides cannot be rotated to expose new surfaces, they should be replaced. Even relapped heads may lose their previous sharp profile and develop a larger contact area that aggravates sticking and squealing.

The design of some tape guides and tensioners can add to the problem. Some machines, such as old Revoxes and Vikings, have spring-metal tensioners which serve as "shock absorbers" over which the tape rides [12]. These have been known to whine as the tape passes in contact with them and impart squeal to the recording or playback. I found that the spring-loaded, adjustable-height tape guides on both of my Technics RS-1500s acted the same way. I replaced these two guides with a pair of ridged, nonadjustable ones identical to others employed elsewhere on the deck. This resulted in only a slight reduction in some tapes' tendency to squeal, but even such small effects may combine with the effects of other remedies to significantly reduce the problem.


If the need is to make a safety copy of a deteriorated tape, it may be advantageous to remove any and all unnecessary surfaces over which the tape passes and to which it might adhere. Such surfaces include unused



You can sometimes reduce squeal by resetting your deck's holdback tension or putting

the tape on reels

with bigger hubs.



erase and record heads, and even some guides. If the machine in question has a removable head-block system, a special head block can be contrived having only a play head and minimum number of guides. I have used this method with great success over the last several years.

Lubricants

In lieu of drying out tapes and cleaning and demagnetizing playing surfaces, few other things can be done. Applying some sort of lubricant either to the head or tape has been tried by many, but usually with limited results. I know of people who have tried spraying silicone lubricant on tape heads and reels, but to little avail. As an experiment, I tried applying a little of this lubricant to tape heads, and it worked for only the time it took the tape to wipe the head dry-about a minute. The collector mentioned earlier in this article went to the extreme of applying French horn valve oil to particularly unplayable tapes to make safety copies. Just recently, he contacted me to describe a method where he repeatedly fastspooled the tape over the surface of a silicone-impregnated record/tape cleaning cloth like those made by Radio Shack and countless other manufacturers. He noted that by the time oxide ceased being deposited on the cloth, the tape was ready to play properly. One producer of historical and old radio broadcast records offered the following suggestion: Lubricate the oxide surface of troublesome tapes by rewinding each tape so it passes over the lead of a pencil, whose graphite will act as a dry lubricant. Another record producer suggested the application of motion-picture film lubricants such as Filmagic Pylon Blue Lubricant, Xekote, or Vitafilm Lubricant and Preservative. These motion-picture products are applied both to the projector mechanics and to the film directly. Their safety when used with recording tape has yet to be demonstrated, so I recommend using them only as a last

Ampex Corporation was kind enough to provide me with a sample of "Topical Lubricant Solution—0.5% Fluorosilicone," a tape lubricant consisting basically of a small percentage of silicone of some kind, dissolved in

Freon TF. To use it, one has to hold a lubricant-soaked applicator against the oxide side of the tape as it passes into the head/guide of concern. While it was somewhat effective, it proved extremely difficult to use, as it was necessary to repeatedly soak the applicator to get through a complete reel of tape. Tape squeal would often begin before this could be done. It was also very awkward to hold a cotton swab in precise alignment against the tape for extended periods. I also looked into Krytox, a fluorinated oil made by Du Pont. which is used by some manufacturers of magnetic memory discs as a surface lubricant [13]. Krytox has been indicated as useful in lubricating old tapes whose lubricants have actually migrated away. For this use, a 1% solution of Krytox 143AC in 99% Freon TF was suggested. It is applied directly to the tape with a soaked applicator while fast-spooling [7]. On the theory that this might also apply to tape affected by hydrolysis, I applied a 2% Krytox 143AC solution to a tape severely deteriorated by hydrolysis but observed little benefit. Furthermore, Krytox costs \$176 per pound, and Freon TF cannot normally be purchased except as small bottles of tape head cleaner or in spray cans. (Freon TF is commonly available in Radio Shack stores as their professional tape head cleaner.) These products and chemicals are either not commercially available, difficult to locate, or very expensive. They are only mentioned here for the sake of completeness

I was able, however, to find similar products expressly aimed at recording tape. I know of only a few commercial products presently available that address squeal. GC Electronics of Rockford, Illinois produces a "Tape Head Lubricant," Cat. No. 30-124-2. Amongst its listed benefits are a reduction of wow, flutter, and squeals. Radio Shack sells a tape care kit. Cat. No. 44-217, which includes cotton swabs. a head cleaner, and a head lubricant. Both of these lubricants appear to be a silicone in an alcohol base. As described previously, these products proved to have very limited benefits, as the tape quickly carried off the lubricant. Some people have had successful results at lubricating tape when they applied Radio Shack's head lubricant directly to the oxide surface of the tape

with a cotton swab while fast-spooling [11]. I suggest the following for more uniform application: Start from one end of the reel, applying half of the intended volume of lubricant, and then follow up by applying the remainder from the other end of the reel. Be careful not to get lubricant all over tape drive surfaces like the rubber pinch roller and capstan, which would severely limit their ability to regulate tape speed.

Another product is Last Factory System Formula #9 Interlast Tape Head Treatment. The manufacturer claims that it is not a lubricant in the traditional sense, and that it does not introduce a film between head and tape. (Such a lubricant film might reduce high-frequency performance by introducing too large a gap, and also might contaminate the tape with potentially detrimental products.) The manufacturer's explanation of how the product reduces the "surface energy" of the head face is not fully comprehensible to me. My experience with the product is that it can reduce the squeal considerably. Often, it will work for the playing of an entire reel. With more seriously deteriorated tapes, it may provide only short-term squeal-free operation—usually, but not always, enough to get a safety copy.

Another curious product I found is not advertised as a tape lubricant, but its application is similar to other products I have described. Last Factory Formula #10 Tape Preservative comes with its own applicator and marker labels to indicate treated tapes. The applicator is a large plastic foam swab. Application is made by pouring a quantity of preservative into the applicator and fast-spooling the tape with the applicator in contact. I do doubt the uniformity of application via this method, but there are few alternatives. Last claims that this product can slow the process of hydrolysis and thus multiply the life of tape three to seven times [14]. However, I have not noticed from one application any reduction in squeal with tapes that have already degraded. If you've dried out some tapes, it has been suggested that with time they'll be more likely to exhibit the problem than new, or properly stored. tapes. It might be a very good idea to initially dry out a tape by one of the methods I have suggested, then apply Formula #10. A dried-out tape may better absorb the beneficial compounds, resulting in a more permanent restoration. The effectiveness of this process awaits long-term conclusive evidence. As the product is most likely to apply to recording tape as described, this process may alternately serve as a simple home method of cleaning tape of some of the gummy material and loose oxide produced by hydrolysis.

Going on the assumption that the sticky products of deterioration collect on the playing surface of the tape. I attempted to clean tapes that had recently shown a tendency to squeal. I cleaned samples of the tape with several fast-spooling passes, using a cleaning/lubricating cloth and also by pinching the tape lightly with a cloth dampened with Last Formula #10 and with straight Freon TF. In all cases, the tendency to squeal was reduced. However, I do not know the long-term effects of cleaning with such Freonbased solutions as Last or Radio Shack head cleaner, since such cleaning (as opposed to other methods such as baking) definitely removes some constituent of the binder.

Conclusions

I offer these specific recommendations that may help prevent premature deterioration of your tape collection. In temperate climates, store tapes in basements only as a last resort. If tape must be stored in a basement, use a dehumidifier, and ensure against ground water being in contact with the floor. Also, never store tape in nontemperature-controlled garages. In summer, use air conditioning, at least where the tape is stored. Never use a tape that exhibits even a slight, onetime squeak. And finally, consider using older, higher noise tape formulations, which are more abrasive.


The following techniques may prove helpful in improving playback of degraded tapes for dubbing: Demagnetize and clean heads frequently, clean the tape, reduce tape tension, use tape head/guide lubricants, dehumidify/bake tapes, remove unused heads and guides, and make sure guides do not resonate at a squeal frequency.

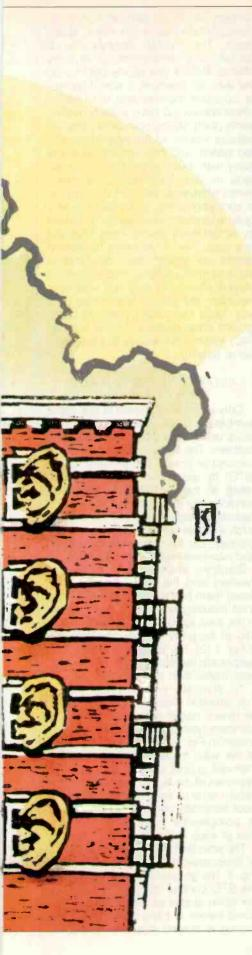
The techniques described in this article were largely developed while under pressure to maintain recording

production. These methods are doubtlessly not the only ones available for dealing with deteriorated tape. Since tape recording as we know it is only about 40 years old, and the specific problems described here are far more recent, we are still in the preliminary stages of identifying the problems and the anecdotal and experimental stages of dealing with them. These techniques, however, have been used by knowledgeable people who required definite results.

References

- 1. Kent, Scott, "Binder Breakdown in Back Coated Tapes," Recording Engineer/Producer, July 1988.
- 2. Miller, Rudolf, "On Improvements of Magnetic Tape Shown by Measurements on Early and Newer Tapes," Journal of the Audio Engineering Society, October 1988.
- 3. Smith, Steve, Product Line Manager, Ampex Recording Media, personal conversation, April 1990.
- 4. 3M Corp., Technical Bulletin, "Magnetic Tape Recording: Forever?"
- 5. Camras, Marvin, Magnetic Recording Handbook, Van Nostrand,
- Wheeler, Jim, "Long-Term Storage of Videotape," Ampex Corporation, 1982.
- 7. Wheeler, Jim, "Increasing the Life of Your Audio Tape," Journal of the Audio Engineering Society, April 1988.
- 8. Jenkinson, Brian, "On the Problems of Long-Term Storage of Magnetic Video Tapes," AGFA Forum, November 1987.
- 9. Wheeler, Jim, "Videotape Storage," American Cinematographer, January 1983.
- 10. Matarazzo, John, Agfa-Gevaert, Inc., personal conversation, July 1989.
- 11. Snyder, James L., "Wireless Wanderings," Illustrated Press, June 1988.
- 12. King, Charles, "Greening the Revox G36," Glass Audio, Issue 1, 1988.
- 13. Product Information Booklet, "Krytox Fluorinated Oils," E.I. Du Pont de Nemours & Co. E-77917-1, August 1986.
- 14. Davies, Walter E., "Preserving Magnetic Tape," *Broadcast Engineering*, October 1987.





MUFFLING THE NEIGHBORS

TEN TIPS TO REDUCE NOISE

FALTON EVEREST

iving in an apartment or condominium means living close to neighbors. Though we may not even know their names, those living next door often inject themselves into our lives. Their daily noises aggravate us like the smell of their stir-fry seeping into the hallways. Exasperating as such things are, when my low Brahms passages are profaned by a cacophony of drum sounds from the loudspeaker in the next apartment, I become a raging hawk in the party-wall battle.

Consternation leads to disgust as one realizes how this whole problem could so easily have been solved as the apartment building was erected. It is all too easy to point a finger at the architect. He or she may merely have conformed to inadequate local building codes. Another possibility is that poor workmanship ruined a good design. But the increased cost of an effective wall is extremely small, so the cost argument evaporates.

What is initially important is a good design followed by adequate supervision to assure that the design is implemented to the most minute detail. Ignorance and distorted ideas of economy are the basic reasons for the poor sound insulation prevalent in so many apartments and condominiums today. As we dig into the problem, we shall see that corrective procedures are both messy and costly.

What follows will provide an orderly introduction to the subject of sound leakage from one apartment to the next. This is not a "do these ten things and the problem is solved" approach. Rather, it is a logical consideration of the factors involved. Once these factors are understood, the solutions to specific sound intrusion problems become evident.

ILLUSTRATION/TYPE: NEIL SHIGLEY



whenever possible, it pays to cure the problem at the source, putting carpets on floors and soft mats under machinery.



GO TO THE SOURCE

In any noise-reduction problem, the acoustics consultant always asks what can be done at the source. The bothersome heel taps upstairs may be cured by a carpet. The noise of a business machine may be reduced to acceptable levels simply by putting an inchthick felt pad under it. Why tear up the place if such a simple approach will solve the problem?

If the neighbor's stereo is too loud in your apartment, it is possible that the neighbor would be cooperative enough to lower the volume to an acceptable level. But this is not acoustics, it's "psycho"-acoustics. It presupposes a kid-gloves approach and a cooperative neighbor, but it is worth considering because it is the fastest and the cheapest solution. It is also a two-way street: You may be asked to lower the volume of your own stereo.

Establishing a friendly relationship with your neighbor is not only the human thing to do, but it may also increase the neighbor's tolerance of you if you must do a lot of hammering as an alternate solution.

IT'S A THREE-PART PROBLEM

The annoyance a neighbor's noise creates in your apartment depends on three things—the level of the neighbor's sound in his apartment, the trans-

TABLE I—Common background-noise levels for typical spaces, measured with all heating, ventilating, and airconditioning equipment running [2].

	Noise Criterion Contour Range,	A-Weighted Sound Level,
Space	NC	dB
Private urban residence	25 to 35	36 to 45
Private rural residence	20 to 30	32 to 40
Hotel room	30 to 40	40 to 49
Hospital, private room	25 to 35	36 to 45
Hospital, lobby and		
corridors	35 to 45	45 to 53
Office, executive	30 to 40	40 to 49
Offices, open	35 to 45	45 to 53
Restaurant	35 to 45	45 to 53
Church sanctuary	20 to 30	32 to 40
Concert hall, opera house	15 to 25	27 to 36
Recording studio	15 to 25	27 to 36

TABLE II—Criteria for roughly estimating sound transmission class of a party wall [4].

Privacy Afforded	STC Rating
Normal speech easily understood	25
Normal speech audible but not intelligible	30
Loud speech audible and fairly understandable	35
Loud speech audible but not intelligible	40
Loud speech barely audible	45
Shouting barely audible	50
Shouting not audible	55

mission loss of the party wall, and the background noise in your own apartment. The overall annoyance, of course, is a combination of all three effects. Before you tackle beefing up the wall, for example, it would be well to consider the first and third items. Undoubtedly you have already formed some pretty strong opinions on the excessive volume of the neighbor's stereo system and the deficiencies of the party wall, but the background noise level in your own apartment determines whether a given intruding noise is annoying or not. If you live in a very quiet apartment, you may be disturbed by almost every sound, even if the wall is a good one. If your own household noises are louder, they will tend to mask intruding noises. If your stereo is played often, you may not hear your neighbor, but your neighbor may hear you. Table I lists some common background-noise levels in "noise criteria" (NC) and in dBA relative to the threshold of hearing.

ESTIMATING PARTY-WALL EFFECTIVENESS

Only when we are able to put some numbers to it are we in any position to move on to a solution of the party-wall problem. The industry has adopted the concept of Sound Transmission Class (STC) to reduce to a single-number rating all the complicated factors involved in the attenuation of sound as it passes through a wall [1]. Of course, such a single number rating is a compromise, but it is convenient, practical, and accurate enough for our purposes.

Bradley's study of 100 apartment dwellers and the 50 party walls between them has shown that the annoyance resulting from music and speech in the next apartment is related to the STC of the party wall, as can be seen in Fig. 1 [2]. His study also shows that people are far more sensitive to neighbors' music than to their speech.

To illustrate just how the Sound Transmission Class of a partition is determined, actual measurements on a common type of wall construction are shown in Fig. 2. The transmission loss of the wall, measured at third-octave intervals, is poor at low frequencies but improves at the higher frequencies in a rather erratic way. Fortunatley, the poor sensitivity of the human ear tends to compensate for low transmission loss of walls at the low frequencies.

The standard STC contour, made up of three straight lines, is also shown in Fig. 2. The general procedure is to plot the STC contour on tracing paper to the same scales as the graph of measured values of transmission loss. The tracing is placed over the measured

graph with the frequency scales coinciding. Neglecting all measured points above it, the STC contour is moved up and down until the measured points below the STC curve reach a certain standard limit. (This is defined in [1]. If you are interested in the process, see [3] for a step-by-step determination of STC.) The single-number STC rating for this particular measured transmission loss graph is read off at 500 Hz. The partition of Fig. 2 is then said to be in the Sound Transmission Class of STC-44. This shorthand method of classifying complicated transmission loss curves is now used throughout the building trades. As a very rough indicaton, you may think of a partition rated at STC-44 as giving approximately 44 dB of transmission loss at 500 Hz. In this particular case, the measured transmission loss at 500 Hz is actually 46 dB. The transmission loss of partitions will generally be less than the STC single-figure rating below 500 Hz and greater above 500 Hz.

Right now we are interested in one partition only, and that is the party wall between you and your neighbor. What STC rating does it have? We could drag in a pink-noise generator, powerful amplifier, loudspeaker, and soundlevel meter and measure it at 1/3-octave points and make correction for the absorption in the receiving room, but that is a bit beyond our present purpose. To get a very rough indication of that wall's performance, send someone into the room the noise is coming from and have them speak at various levels. Then compare what you hear with the ratings in Table II. If your neighbor cooperates, you should be able to estimate the STC of your party wall. Remember that number while we consider other factors involved in sound transmission through walls.

RELATING STC TO NOISE LEVELS

Let us assume that, on the neighbor's side of the party wall, the "noise" is a musical selection with the spectrum shown in Fig. 3. The sound level computed from this spectrum is 78 dBA, which is a rather low level. The energy falls off at low and high frequencies in a way that is characteristic of normal sounds.

To describe the background noise in your own apartment, we can use the NC concept. Like STC, noise criterion is a method of expressing a noise spectrum in a single NC number. Note that both the STC and the NC single numbers are approximate representations of spectra, taking advantage of the fact that background noise spectra tend to have similar shapes, as do transmission loss curves.

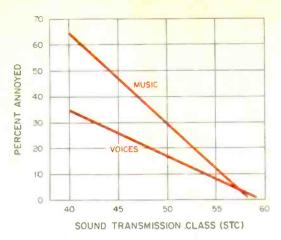


Fig. 1—Relative annoyance values of music and speech for various party-wall sound transmission classes, based on a survey of 100 apartments by Bradley [2].

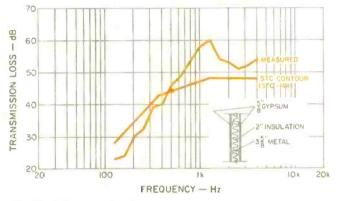


Fig. 2—Spectrum of noise transmission loss and sound transmission class (STC 44) of a common type of wall construction (Kodaris Acoustical Laboratories).

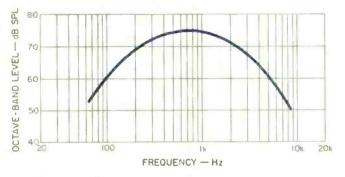


Fig. 3—Assumed spectrum of annoying music in adjacent apartment. The level calculated from this spectrum is 78 dBA.

TABLE III—Party-wall attenuation requirements to meet varjous noise goals for the example given in Fig. 5.

Noise Goal In Listener's Apartment	Party Wall Required
NC-15	STC-53
NC-20	STC-48
NC-25	STC-44
NC-30	STC-40

A family of NC curves is shown in Fig. 4. The general shape of these curves takes into consideration not only the general spectrum shape, but also the human ear's lesser sensitivity to low-frequency sounds. Table I lists ranges of NC numbers applied to background noise in numerous real-life situations. The NC-15 curve would be a quite stringent background-noise goal for a professional recording studio. The NC-25 curve would represent about the highest background noise allowable in a public auditorium; the air-conditioning contractor might have to go to some pains to meet such a

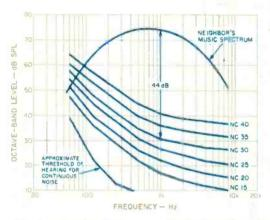


Fig. 4—Family of noise criteria (NC) contours commonly used to specify background noise level in sound-sensitive spaces, plotted against music spectrum of Fig. 3. To achieve an NC-30 contour in the listener's apartment under these conditions,

the party wall must provide 44 dB of transmission loss at 1 kHz. The difference between the NC-30 contour and the noise spectrum at each frequency determines the minimum performance of the party wall required to reach NC-30.

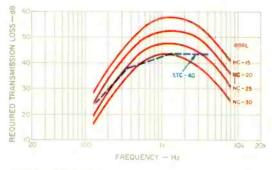


Fig. 5—Minimum transmission loss required of a party wall to reach various noise criteria with the noise source of Fig. 3. In this case, a wall with a sound transmission class of 40 is required to achieve NC-30.

specification. As for your apartment, considering both household noises and the intrusion of environmental noise from the outside, NC-30 might be a reasonable point of departure.

The neighbor's spectrum from Fig. 3 has been added to Fig. 4 at its actual level. The neighbor's "noise" spectrum, as measured in the apartment next door, is 44 dB above the NC-30 contour at 1 kHz. Therefore, the party wall must attenuate the noise by 44 dB to reduce the 75-dB octave-band level at 1 kHz on the neighbor's side to the desired NC-30 contour in your apartment. Measuring the difference between the spectrum of the neighbor's "noise" and the NC-30 contour of Fig. 4 at other frequencies defines the minimum transmission loss required of the party wall. This has been done in Fig. 5, not only for the NC-30 contour but for three lower NC contours as well. The curve labelled NC-30 in Fig. 5 defines the attenuation required of the party wall between the two apartments.

The dashed STC contour, which is fitted to the NC-30 attenuation-required curve according to standard rules, reads 40 dB at 500 Hz, or STC-40. An STC-40 wall, which is easily achieved, is all that would be required to attenuate the 78 dBA music in the neighbor's apartment to the NC-30 contour in your own apartment. Louder music would require a heavier wall.

A lower NC in your apartment would also require a heavier wall, even for this relatively quiet music. Party-wall attenuation requirements for NC-25. NC-20, and NC-15 are also shown in Fig. 5. Fitting the STC line to each of these yields the STC wall ratings shown in Table III. And this is for a relatively guiet "noise" on the neighbor's side (78 dBA for music) We must avoid the temptation to add ten STC points if a neighbor's music level is 10 dB higher. It is necessary to gothrough all these steps to take into proper consideration the spectral distribution of energy in the neighbor's music and the background noise in our apartment, as well as the variation of wall transmission loss with frequency.

SOUND PATHS

By this time, as a result of our yelling, we have formed some idea of the STC of the existing party wall (Table II). In addition to that we now have a better feel for the relationship between wall STC and noise levels on both sides of the wall (Figs. 1 to 5). Now we will consider the myriad ways sound travels from one apartment to the other.

Sound travelling through air seems quite natural, but sound travels through solid structures as well. Solid

paths between our apartment and neighboring spaces are illustrated in Fig. 6. The solid arrows labelled D represent sound that travels directly through a wall that is subject to a transmission loss already considered. Walls are commonly made up of wood or metal studs with sheets of drywall (also called plasterboard, gypsum board, or sheetrock) or other materials on each side. The sound in a room causes the drywall panels to vibrate as diaphragms. Some of the energy in the vibrating panel on one side is transmitted to the diaphragm on the other side directly through the studs. Vibrating diaphragm energy also sets the air in the cavity between the two wall faces to vibrating, which, in turn, excites the opposite diaphragm. Both airborne and structure-borne sound are thus involved in this process.

The broken arrows and lines of Fig. 6 represent sound that travels through the structure itself. Such solid-borne sound travelling to adjacent rooms is usually not a direct threat. The problem arises when the solid-borne sound sets large wall diaphragms to vibrating and radiating sound in adjacent rooms with relatively high efficiency.

I will never forget a visit to a newly constructed, multi-million-dollar radio studio. Inside one of the studios a distinct hammering sound was clearly audible. The embarrassed host engineer explained that the hammering was quite far from the studio. They had been sure to insulate the studios from the noise of aircraft on a nearby approach path, but they had not provided for suitable isolation from structureborne noise within the building. Structure-borne sound is a reality, coupling our listening space to distant events such as heel taps, plumbing pipe noises, and elevator sounds, as well as the neighbor's stereo. The level of such sounds is often lower than the sound that comes through the party wall.

Figure 6 is a plan view. The elevation view of Fig. 7 suggests other flanking paths that may involve both airborne and structure-borne paths. Sound can readily travel from one apartment to another through an "attic" space above the ceiling or crawlspace beneath the floor. Solid barriers at positions A and B of Fig. 7 are required to minimize the effect of such unwanted paths.

Sound can travel from one apartment to another through heating ducts acting like speaking tubes. This can be reduced by increasing the length of ducting between apartments, using ducts with absorbent linings, increasing the number of bends, or installing noise-reducing plenums.

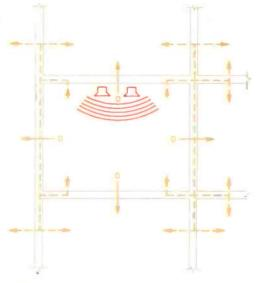


Fig. 6—Plan view showing direct sound-transmission paths (solid arrows) and flanking paths (dashed arrows).

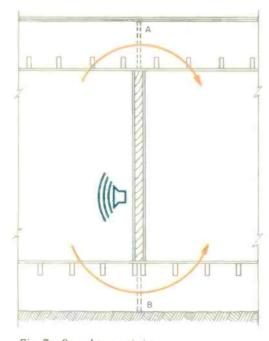


Fig. 7—Sound transmission between rooms or apartments by flanking paths above the ceiling or beneath the floor. Solid barriers at points A and B are required to block such paths.



he annoyance level of transmitted sound depends on its nature, its level, and the background noise level in your apartment.



SOUND LEAKAGE

The tiniest hole or crack can ruin the insulating effect of an otherwise good party wall. Cracks at the floorline are notorious in this regard. The 2 x 4-inch plate or steel runner that rests on the structural floor invariably makes poor contact due to the floor's rough texture.

A CAULKING B CAULKING

Fig. 8—Plan view showing common leakage paths through party walls using wood studs (A) and steel studs (B). Caulking with non-hardening sealant stops such leaks.

In new construction, an excellent acoustical precaution would be to set this plate or runner in non-hardening acoustical sealant. Using ordinary mastic is not an answer because, when it hardens, it tends to pull away from the surfaces it should seal.

Figure 8A illustrates the problem with walls resting on 2 x 4-inch wood plates. Sound may leak between the drywall and the plate as well as under the plate. A generous, running bead of acoustical sealant on both sides of the wall, as shown, will eliminate this source of leakage sound. A similar situation exists for steel runner track for steel-stud construction, as shown in Fig. 8B. Rolling the carpet back and introducing beads of sealant on each side of a party wall will take care of sound leaking under it. Similar possibilities of leakage exist around the rest of the periphery of the walls. Beads of acoustical sealant along the vertical joints as well as at the ceiling will help to assure tightness.

Electrical service boxes in the party wall should receive a critical inspection. An especially weak condition would result if such boxes were back to back. Look for crevices and holes in the boxes, which should be daubed with sealant. Conduits running between the two wall faces can be neutralized by ramming glass fiber tightly into each conduit between the wires. In eliminating sound leakage, the wall must be treated as though you were making the room airtight.

USE THOSE GOLDEN EARS

Audiophiles reading this are uniquely equipped to perform the next test. After all, anyone who can detect the difference between 0.01% and 0.02% distortion and between \$2 and \$100 loudspeaker cables should be ideally suited to finding leaks in a party wall.

Seriously, an acute and trained human ear can tell a lot about how sound travels from the neighbor's apartment to your own. By careful listening, you may be able to tell whether the sound comes through the walls (the normal first assumption) or whether some flanking paths are involved. Check for sound leaks around the periphery of the wall and around electrical, television, and telephone service outlets. If flanking paths seem to be major contributors to the intruding sound from the next apartment, it may be an exercise in futility to strengthen the party wall. It may be wiser to go after the flanking paths.

IMPROVING THE PARTY WALL

You must consider wall constructions and their relationship to sound insulation. This is not only good information for solving existing noise intrusion problems but is also basic for new construction. Remember that the STC values to be considered are based on laboratory measurements. Great effort has been expended toward conforming measurements made at different laboratories or measurements made in the same laboratory at different times. There may be internal inconsistencies of an STC point or two that should not be allowed to overshadow the fundamental principles being considered.

Figure 9 shows eight different wall constructions based on 2 x 4-inch wood studs spaced 16 inches on centers, each with its STC rating. Note that 21/2-inch glass fiberfill is specified for each of the eight. Construction A is all too commonly encountered in party walls-2 x 4-inch studs with a single layer of drywall, usually 1/2 inch. on each side. The rating is only STC-36, weak enough to result in real tenant annoyance if used between apartments. Adding other layers of drywall to this ubiquitous but deficient party wall will yield only minor increases in STC rating

An entirely new principle is used in the construction shown in Fig. 9B. This is the staggered-stud method of avoiding direct connection between the facing on one side and that on the other side. With only a single layer of drywall on each side, we see a significant jump from STC-36 to STC-49, an increase of 13 points attributable solely to isolating one face of the wall from the other. In Fig. 9C we note that adding a second layer of drywall on one side of the staggered-stud construction adds only four points, to bring it to STC-53. More mass has been added, but there has been no change of design principle such as occurred between Figs. 9A and 9B. The construction of Fig. 9D, with double drywall on both sides of the staggered-stud wall, increases the rating only another three points, to STC-56. We conclude that doubling the mass on one side adds only three or four points.

While the construction of Fig. 9E goes back to the straight 2 x 4-inch stud wall, it still isolates one wall facing from the other. But rather than using staggered studs, it uses Z-shaped resilient channels to mount the double drywall facing on one side. This results in the same STC-56 rating as the staggered-stud construction of Fig. 9D.

Figure 9F shows a double-wall construction, with two separate rows of studs on separate plates, spaced an inch or two apart. This complete separation of the two wall surfaces achieves an STC rating of 56 with only a single

drywall surface on each side. In Figs. 9G and 9H, we find, once again, an increase of four points by doubling the drywall on one side and three more points by adding double drywall on the other side. Figs. 9B, 9C, and 9D constitute a staggered-stud family, Figs. 9F, 9G, and 9H a double-wall family. In either case, doubling the drywall layers on one side adds four STC points, and doubling the drywall layers on the other side adds only another three points.

The wall constructions of Fig. 9 run the gamut from STC-36 to STC-63—from deficient to excellent when used as party walls in apartments and evaluated on the basis of annoyance as in Fig. 1.

Figure 10 shows six wall constructions based on 3%-inch steel studs spaced 24 inches on centers. It is fortunate that steel studs are widely used



By careful listening, an audiophile can locate the sources of sound leaks, including some that aren't obvious.



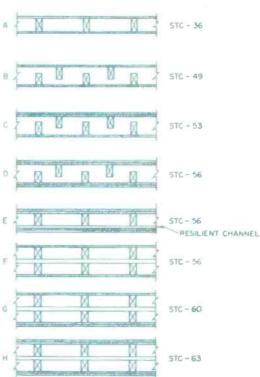


Fig. 9—Typical walls using 2 x 4-inch wood studs spaced on 16-inch centers, and the STC ratings for each. Note the great improvement in STC when the two faces of the wall are decoupled from each other by the staggering of studs (B, C, and D), the insertion of resilient channels (E), or double-wall construction (F, G, and H); [6]. All cases include 2½-inch insulation (not shown) between studs.



hicker plasterboard costs little more to buy and no more to install, so why not use that when you build?



in new construction today because the stud itself introduces a modest degree of resiliency lacking in the wood 2 x 4.

In Fig. 10A, the STC rating is increased eight points by the addition of 2½ inches of thermal insulation as fill. This is greater than the three- to five-point improvement normally found when such insulation is added to wood-stud construction. This glass fiber serves to reduce the coupling between wall faces by discouraging the resonance of the air in the cavity.

Figure 10B tells us something about how much insulation fill should be used. The STC-47 is reduced to STC-45 by jamming 4 inches of glass fiber into the 3%-inch space. It is not wise to place too much value on the two-point difference, but it suggests that nothing is to be gained by adding more than the usual 2½ inches of insulation into the cavity. It is possible that compressing the 4 inches of insulation introduces a slight direct coupling between the two faces of the wall, which accounts for the reduction of two STC points.

With various numbers of layers of drywall in the constructions of Figs. 10C through 10F, the ratings vary only between STC-49 and STC-51. This may or may not be sufficient for a party wall. If not, staggered-stud or double-

Fig. 10—Typical walls using steel study on 24-inch centery, and STC ratings for each. The resilience of steel study tendy to decouple the two faces of the wall; [6].

wall techniques, or resilient Z-channels, may be called into play.

If investigation suggests the need to strengthen the party wall between you and the offending stereo noise in the next apartment, how does one go about it? In Fig. 11, three approaches are shown. If only a modest increase in party-wall transmission loss is needed. the wall supplement shown in Fig. 11A may be sufficient. In this case, two layers of drywall are added, but they are added resiliently by the use of Zchannels. It would hardly be worthwhile adding the drywall directly to the existing wall, as this would add only three or four points to the existing STC. The air space provided by the Z-channels, while small, improves the lowfrequency absorption and should be filled with some thermal-type glass-fiber insulation.

A higher STC rating can be achieved with essentially the same labor and little additional materials by using the plan of Fig. 11B. Mounting the Z-channels on 2 x 2-inch wood furring strips increases the air space and thus the wall's transmission loss. The party-wall supplement of Fig. 11A is not recommended (it has been included only as an instructional first step); that of Fig. 11B has superior performance at essentially the same cost.

If the loss of space can be justified, the party-wall supplement shown in Fig. 11C should solve any problem attributable to sound transmission directly through the party wall. This construction makes the party wall a double wall and should yield an STC of 60 or thereabouts. Table I would tell us that shouting in the other room should not be audible in a room with such an improved party wall. Flanking paths, however, could very well become significant with such a wall supplement.

IMPROVING THE FLOOR/CEILING BOUNDARY

The tacit assumption, to this time, has been that only the walls are suspect if the neighbor's stereo bothers you. This assumption may not be valid. You may annoy the tenants below or above you, or they may annoy you. The same principles we have considered for walls apply to floors and ceilings except that structure-borne sound may be more dominant.

The three constructions of Fig. 12 are arranged in order of progressively greater transmission loss. In Fig. 12A, it is assumed that there is no control over what happens above, that all changes must be made from below. A double layer of gypsum board is fitted between the joists and cemented to the subflooring. This increases the

mass of the floor diaphragm. A 6-inch layer of thermal glass fiber is then introduced in the space between the joists. A second gypsum-board ceiling layer should then be supported by resilient Z-channels.

Figure 12B is the same as 12A on the lower portion, but changes have been made in the flooring. A 1½-inch layer of lightweight concrete is poured on a subfloor of two layers of plywood. The mass of the concrete makes a significant contribution to the the transmission loss.

There is much interest in "floating floors." The concrete of Fig. 12B could have been poured on top of a proprietary glass-fiber layer, but the cost would have been much higher. Another possibility is to pour the concrete on a soft-fiber soundboard over which a plastic sheet has been laid.

In Fig. 12C, a less expensive (and somewhat less effective) floating floor is illustrated. A framework of wooden strapping rests resiliently on a layer of glass fiber. A double layer of gypsum board rests on the strapping and is topped by the finish flooring. It is imperative that no solid part of the floating structure makes contact with the existing floor or walls. An edging of denser glass fiber is one way of assuring this. Non-hardening sealant traps the air beneath the flooring so this air's springiness will be retained.

The density of the glass fiber on which the strapping of Fig. 12C rests is important. If it is too flimsy, the strapping will make solid contact with the existing floor. On the other hand, if too dense and hard, there will be little resilience and, again, a virtual solid contact will result. It is easy to build a floating floor but not so easy to design one that will perform properly. Floating floors require proper design to assure proper performance.

STC ratings are not normally applied to floor/ceiling structures. Instead, Impact Insulation Class IIC applies. This involves a standardized floor tapper as a sound source. However, the IIC ratings are not available.

PRACTICAL HINTS

Make sure you understand the importance of mass in building a barrier with high transmission loss. For example, if anyone suggests cementing a layer of carpet, acoustical tile, or other lightweight material on your party wall as a sound barrier, forget it. These techniques may be good for absorbing sound reflections, but, because of their low mass, they have little effect on stopping sound transmission.

The insulation in the wall cavity is not put there to stop sound. It is there to

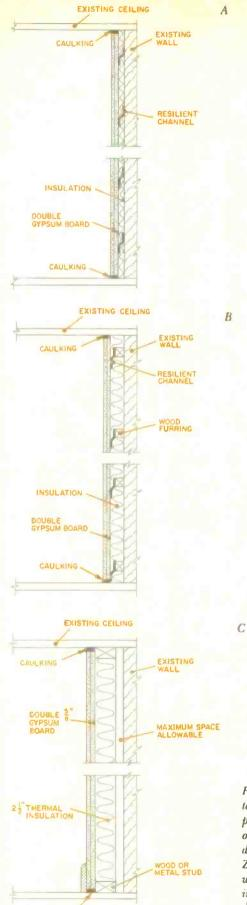


Fig. 11—Three approaches to strengthening an existing party wall, in ascending order of effectiveness: Double drywall mounted on resilient Z-channels (A); the same, with wood furring to increase the air gap (B): and double wall for even greater air space and decoupling (C).

CAULKING



he relative flimsiness of metal studs makes them resilient, so they transmit less sound than wood studs.



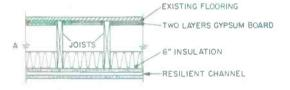
reduce the cavity resonance, which tends to couple the two faces and thus lower the transmission loss.

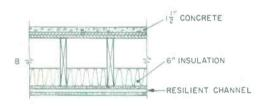
Drywall is a relatively inexpensive material with significant mass, and its use helps achieve high transmission loss and high STC ratings. Half-inchthick drywall is widely used in construction. When mass is needed, why not use %-inch or even thicker drywall? The cost increase is modest, and the labor costs will be essentially the same.

As important as mass is in stopping sound, staggered-stud or double-stud walls far outperform mass alone.

The greater the air space between two wall surfaces, the greater the transmission loss of the wall, especially at low frequencies—and all walls need help in the low-frequency region.

Metal studs are better than wood studs in walls in which transmission loss is important. Metal studs are made of relatively flimsy steel, so they act as a sort of resilient channels. Therefore, less sound is transmitted from one wall face to the other.





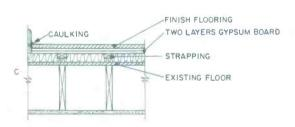


Fig. 12—Three approaches to strengthening the floor/ceiling or ceiling/floor boundaries of a room, requiring access to the ceiling alone (A), both floor and ceiling (B), and floor alone (C).

Be sure to investigate potential flanking paths around a party wall. If they tend to dominate, there is little to be gained by strengthening the wall itself.

Be alert to the possibility of flanking paths through the windows of your and your neighbor's apartments, or by way of doors (or the cracks around their edges) and hallways.

If a neighbor's loudspeaker is resting on the bare floor or is otherwise in direct contact with the structure, flanking sound via the structure will be increased. Placing loudspeakers on a carpet, rug, or other resilient material will help.

While lightweight sound-absorptive materials will not block sound transmission (due to their low mass), they can still reduce unwanted sound levels slightly. By doubling the sound absorbents in your apartment, the level of all sound in your room will be reduced by 3 dB (which isn't much). If you then raise your stereo system's gain by 3 dB, a net signal-to-noise improvement of 3 dB (which again isn't much) will result. Of course, your room would probably then be too dead for your musical tastes, unless it was far too live to start with. Increasing room absorption is a very questionable way of reducing the effects of your neighbor's noise.

REFERENCES

- Determination of Sound Transmission Class, American Society for Testing Materials, designation E413-7OT.
- Bradley, J. S., Subjective Rating of the Sound Insulation of Party Walls—A Pilot Study, Division of Building Research, National Research Council of Canada, No. 196, October 1982.
- Everest, F. Alton, "Common Factors in All Audio Rooms," Handbook for Sound Engineers—The New Audio Cyclopedia (Glen Ballou, editor), Howard W. Sams & Co., Indianapolis, Ind., 1987.
- 4. Warnock, A.C.C., How to Reduce Noise Transmission Between Homes (Apartments), Division of Building Research, National Research Council of Canada, Ottawa, No. 44, July 1983.
- ASHRAE Handbook and Product Directory—1977, Chapter 7, "Sound and Vibration Control Fundamentals," American Society of HVAC Engineers, Inc., 345 East 47th St., New York.
- Northwood, T. D., Transmission Loss of Plasterboard Walls. Division of Building Research, National Research Council of Canada, Ottawa, No. 66, October 1968, revised July 1970.

78

SETTLE FOR MORE!

Speakers are the most important part of your stereo system. It is the speaker that turns amplifier signal into sound and so ultimately determines what you hear. If your speakers do not perform well, your stereo system will simply not sound like music.

The search for musically satisfying speakers, however, can lead to some very expensive products. And if you have already bought those high priced speakers, then you better not listen to Paradigms. But if you haven't, better not miss them. Why? Because from the time they were first introduced, Paradigm's sheer musical ability utterly amazed listeners.... but what caused even more amazement was the anprecedented low price.

Now you can settle for more.... without more expense. Visit your authorized Paradigm dealer... and listen.

The critics agree:

the Paradigm is no more colored than speakers costing up to two or three times its price, and gave a consistent y musical performance...

Conclusion: the Paradigm offers excellent performance...

Stereophile Magazine

"... natural, open and clear...excellent depth... lots of hall sound... big, expansive soundstage... well defined... a rare achievement for any oudspeaker, but when the price is taken into account the Paradigm's performance must be considered as nothing short of remarkable."

- Sound & Vision Magazine



Paradigm

music . . . above all.

In the U.S. AudioStream, MPO Boz 2410. Niagara Falls, New York 14302 In Canada: Paradigm Electronics Inc., 457 Fermar Drive, Weston, Ontario M9L 2R6

Enter No. 8 on Reader Service Card

The Mosaic Reissues

Standards of || excellence

hroughout its eight years, Mosa- new Bluebird label at less than half ic Records has been a two-man (Michael Cuscuna and Charlie Lourie) operation based in Stamford, Conn. This label has continually brought to market the most exciting and consummately produced jazz reissues with a widely catholic taste. This is in marked contrast to the hit-or-miss efforts by the major labels like CBS (Sony), RCA (BMG), and MCA (Universal). Some of the early history of the reissue effort is worth noting.

Jazz reissues began during the depression when RCA, which had taken over the Victor Company in the late-'20s, began releasing cut-out masters the price they had sold for originally.

Another group of bankrupt labels including Okeh, Columbia, and Vocalion had been pulled together under the umbrella called the American Record Corporation (ARC), a by-product of Republic Pictures and Consolidated Film Corporation. They used Vocalion to re-re-release the famous Louis Armstrong Okehs.

In 1938, CBS-the radio networkbought out ARC and reintroduced the Columbia label where both John Hammond and George Avakian were soon to produce three- and four-record 78after, Eugene Williams headed a similar project at Decca, which owned much of the old Brunswick and Vocalion labels.

An important figure during those years was Milt Gabler, whose Commodore Record Shop had been a gathering place for jazz fans of that time. He formed the United Hot Clubs of America, which, in 1936, began leasing rare classic jazz masters from the big three and other bankrupt companies. Two vears later he formed Commodore Records, the first of the great jazz independent labels.

The introduction of the LP in 1948 opened up new possibilities and Columbia's George Avakian produced some landmark LP reissues including those of Armstrong, Bix Beiderbecke, and Bessie Smith. Later, Decca would pursue similar LP reissues under Milt Gabler, who had moved to the company in 1944.

As a young record collector and jazz critic, it soon became obvious to me that many of the finest and hardest to find recorded performances might never be reissued by the big three. To counter this, bootlegging began in earnest-but that is a story for another



John Hammond returned to Columbia, after stints at Mercury and Vanguard where he produced some stunning recordings, to head up a newly formed reissue program. He immediately became involved with newer artists including Aretha Franklin and Bob Dylan and really did little to move the reissue program into high gear. Hammond was aware of me through my jazz writings. In the summer of '60, I was the lucky one he sought out to take the reissue project in hand. I did so, and for the next six years Columbia pretty much had the field to itself. We pioneered the concept of three- and four-LP sets complete with lavishly illustrated booklets. These sets featured the major works of Billie Holiday, Duke Ellington, Fletcher Henderson, Robert Johnson (single LPs), and others.

In 1964, RCA began its Vintage series, which were single LP releases, under Brad McCuen and later Mike Lipskin, Around 1967, Decca (later as

MCA) once again brought in Milt Gabler for its reissue program.

The only major commitment maintained from the early-'50s through the early-'60s was by Riverside. Orrin Keepnews and Bill Grauer had done

some exemplary reissues at Victor's X label in the early '50s before they formed Riverside Records to reissue the '20s Gennett and Paramount recordings they owned.

The reissues business seemed healthy for a time, but the huge success of the Beatles on Capitol Records in the '60s soon brought in new management and new attitudes toward profits, and reissue programs were rarely, if ever, to be the same again.

Columbia (now CBS) soon stopped the boxes. I was out. Chris Albertson did the wonderful two-fers including Bessie Smith, and soon left. Michael Brooks, John Hammond's last protégé, has been handling CBS's efforts in the past years with some degree of success. Blues and country material, including the long-awaited three-LP set by Robert Johnson, will be brought out under Larry Cohn's diligent hands.

MCA's program disappeared and Milt Gabler retired not long after that.

RCA's Vintage series folded, was re-

vived for a moment, and RCA did nothing until a new benevolent management came in the mid-70s enabling me to once again work that company's superb vaults using the long-dormant Bluebird label as a broad-based effort with jazz, blues, country, pop, and R&B issues, all of which came crashingly

to a halt a month before Elvis Presley died in 1977. Several management changes later, Orrin Keepnews is now at Bluebird's helm. He also handles Wolfe's outstanding photography) of MCA's reissue program—probably the first time in history that one person has simultaneously run two competing record companies' reissue programs.

The most satisfying efforts have been done by DRG and Polygram. Hugh Fordin's DRG company has brought out some wonderful packages using the old Swing label of France. Polygram has made intelligent use of the Mercury and Verve vaults and has brought out boxed sets by such artists as Sarah Vaughan and Dinah Washington. Polygram's most impressive effort to date is the massive 21-LP boxed set of the complete works of Harry Lim's Keynote label of the '40s. This was produced in Japan and wisely brought out in the U.S. by them.

There is also the Smithsonian program headed by critic Martin Williams, which has done some good work—as well as some which seems not so good. It has produced a good deal less than one might have expected.

Most of these programs, with the few exceptions already noted, always seemed to have something wrong with them: Incompleteness, lack of information, wrong data, inept editing and programming, occasionally awful mastering and pressings, a lot of terrible artwork, liner notes that ranged from superb to unbelievable, and sometimes headshaking howlers from which even I have not been immune.

Many people, myself included, were probably skeptical when Mosaic announced, as so many had before them, great and wondrous plans to bring forth significant treasures, many long unavailable, to the market in the coming months and years. They have kept their word, delivered the goods, and the goods are the best they could be.

Ranging from single LP compilations

like the Port Of Harlem Jazzmen (MR1-108), Benny Morton-Jimmy Hamilton Swingtets (MR1-115), and Pete Johnson/Earl Hines/ Teddy Bunn (MR1-119) to the awesome 23-LP Commodore Collections (two of these 23-LP boxes are now on the market with a third to come) simply boggle the mind. Most of

lets with William Claxton and Francis Wolfe's outstanding photography) of everything from boogie-woogie pianists Albert Ammons and Meade Lux Lewis and New Orleans clarinetist George Lewis, through swing artists like Johnny Hodges, Ike Quebec, and John Hardee. Also included are modernists like Art Pepper, Freddie Redd, Budd Powell, Thelonious Monk, (two different boxes, one already sold out), Chet Baker (three different boxes), Herbie Nichols, Shorty Rogers, Art Hodes, Tina Brooks, Paul Desmond with Jim Hall, Buddy DeFranco, and Clifford Brown. Cecil Taylor and Charlie Mingus are here as well. Mosaic's first blues release is a nine-LP and six-CD set by the one and only T-Bone Walker.

We have much more to look forward to. Mosaic will be putting together some prime Count Basie sets from the Roulette catalog, a Nat King Cole Trio package is down the road, and in the near future we can expect Mosaic's first non-limited edition, the release of the Dean Benedetti legendary disc recordings of Charlie Parker.

This is all top-grade stuff, the very best that jazz has to offer in every way, presented for the maximum listening (and learning) pleasure. Mosaic's product stands in sharp contrast to almost everything else in the field. Here is a commitment made and a commitment kept, and bodes well for the foreseeable future.

Mosaic Records are only available n limited editions, by mail or phone. Call (203) 327-7111, or write Mosaic Records. 35 Melrose Place, Stamford, Conn. 06902.



HOW MUCH SHOULD A

Reflections on the esoteric myths and economic realities of power amplifier design, by Bob Carver.

> Thumb through Audio's Annual Equipment Directory and you'll see vivid proof that all power amplifiers are neither created equal nor priced equally

Two hundred watts per channel can cost you as much as \$8,400 or as little as \$599. You can own an amp from a multinational mega-manufacturer who also makes TV's, microwaves and cellular phones. Or an amp from a company so small that the designer is

also the assembler and shipping clerk.

Can it be that amplifiers are sonically equal? Some seem to have muscular power reserves far beyond their FTC-rated output. Others sound great

until they're challenged by a dynamic passage and then sound like a Buick hitting a row of garbage cans. Some are (to indulge in audiophile jargon) so "fluid" that you practically need a drop cloth under them. Others seem to sound harsh, "metallic" and brittle at any output level.

A casual comparison of perceived sound quality versus price tags may lead to an erroneous conclusion: that an amplifier must be expensive to sound good.

The truth is a bit more complicated: Cosmetic glitz aside, an amplifier's cost is primarily determined by its power supply.1 In other words, within reason, you generally do get what you pay for when you buy a conventional amp design. But the key word here is "conventional."

My decidedly un-conventional Magnetic Field Power Supply is capable of outperforming conventional power supplies of the same size. Result: A significantly better power amplifier value for you.

Let me explain.

NO MAGIC. JUST FOUR CRITICAL **QUANTITATIVE FACTORS.**

When I fervently state that "the sound of an amplifier need not be related to its price," you might think we're veering off into the land of

Snake Oil and Gimmicks. Quite the contrary.

I and other members of the scientific audio community know that just four factors determine the sonic characteristics of an amplifier:

- 1.Current output
- 2. Voltage output
- 3. Power output

4. Transfer function as evidenced by the interrelationship of frequency response and output impedance.

These factors transcend the usual trivial debates over tubes vs. solid state, MOS-FETs vs. bi-polar, Class A vs. AB, silver Leitz wiring vs. copper, gold-plated front panels, WonderCaps and my favorite: hand-ground-open transistors filled with a proprietary crystalline substance that stops ringing (honest, I'm not kidding!). An amp can have any combination of these entertaining variables (plus special bricks stacked on top) and yes, sound wonderful...provided it ALSO has high current, voltage and power output and the correct output impedance.

Thus the Four Factors explain why expensive amplifiers generally sound better than cheap amplifiers. But also why that doesn't

necessarily have to be the case

FACTORS 1-3: THE POWER SUPPLY BEHIND THE SOUND

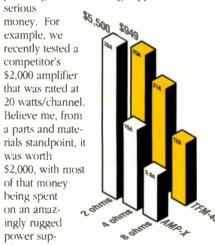
An amplifier's power supply produces current and voltage. A preponderance of one without the other is meaningless.2 To maximize SIMULTANEOUS current and voltage output using traditional design approaches costs

ply. Another more

extreme example is my own ultra-conventional Silver

Seven Tube amplifier design. Its "money-is-noobject" power supply helps set the price of a pair of S-7's at around \$20,000.00.

Now, since it is universally agreed among amplifier designers that current/voltage/power output directly affects the sound of an amplifier,



and since good traditional power supplies are costly, price and sonic quality ARE often closely related.

But what if there was a way around the economic constraints of con-

a power supply that could

deliver awesome simultaneous current and voltage into real-world speaker impedances without shocking your pocketbook?

That's just what my patented Magnetic Field Power Supply does. Without gimmicks, mysticism or loss of bass response. Simply put, a Magnetic Field Power Supply uses progressively more of each line voltage swing as amplifier power demand increases. It's just plain more efficient. How and why this works is explained in our new White Paper called "The Magnetic Field Story Parts I, II & III" which you can get free by calling I-800-443-CAVR.

Right now, let's consider the tangible benefits. The series of comparison charts in this ad shows how my Magnetic Field Power Supply successfully challenges the previously hardand-fast rule that high-performance power supplies must be expensive. Amp X is a highly-

respected solid state design rated at 200 watts into 8 ohms. It cost \$5,500. My TFM-45 is rated at 375 watts per channel both channels driven into 8 ohms 20-20KHz with less than 0.1% THD. It has a suggested retail of \$949.

> Even more impressive is this same sort of comparison chart with the

TFM-45 vs. other RM\ output amplifiers in its own price range. In deference to how utterly

AMO

we trounce similarly-priced, conventional competition, we've confined those charts to our new White Paper.

To summarize: Magnetic Field Power Supply technology allows reasonably-priced power amplifier designs to deliver simultaneous



TFM-45; 375 watts RMS/ch. into 80 ventional, inefficient power 20-20kHz with no more than 0.5% THD Syll sugg. retail, land TFM-15; 100 watts supplies? What if there was RMS/ch. into 8Ω 20-20kHz with no more than 0.1% THD (\$399 suggested retail).

current and voltage levels previously only found in extremely expensive "esoteric" designs. Or to look at it another way, in a given price range (say \$900-\$1.000). Carver simply gives you far more for your money.

FACTOR 4: TRANSFER FUNCTION

Consider two hypothetical amplifiers with identical power supplies. Same power rating; same gain, etc. Yet they still sound different when powering identical speakers through identical cables.

Why? A fourth quantifiable factor is at work. One that, unlike power supply output, is totally independent of economic constraints.

Eve left Factor 4 (transfer function/frequency response damping) until last intentionally. Because until an amplifier can deliver sufficient power with simultaneous current and voltage

(Factors 1-3), transfer function is immaterial.

Frankly, I'm guilty of not making this fully clear in the past. Some readers may have gotten the impression that by magically adjusting some arcane parameter called transfer function, one

could somehow cause a cheap amp to sound like an expensive one. Nothing could be further from the truth. If there's no guts (power supply), there's no glory (optimized transfer function).

By transfer function, I mean the effect an amplifier's output impedance has on real world frequency response. I don't mean the flat, "DC to light" Rated Full Power Bandwidth found in column 11 of Audio's Equipment Directory, which is measured using a resistor as a load. Rather, I'm referring to the frequency response curve that occurs when an amplifier and speaker cables interact with a specific speaker.

As distinctive as a fingerprint, this curve determines the "sound" of each amplifier design. Its warmth or harshness. The quality of the bass. The definition of its upper registers. Even the configuration of the stereo "sound stage" it can create.

My engineering department and I are capable of making one amplifier design sound like

another amplifier design to within 99 parts out of 100 (a null of 40dB). For example, we've used Transfer Function Calibration to closely emulate the sonic characteristics of my reference Silver Seven in our TFM-45 and TFM-42 solid state designs. In other cases we've used the process to simply adjust the sound of an amplifier to have pleasant but unique sonic characteristics: in general, a warm "tube" sound with rich, rolling bass and soft yet detailed treble (such as our TFM-22/25, S-7t and TFM-15). Either way, we use painstaking measurement and adjustment processes to finetune output impedance/frequency response. Not magic.

And, needless to say, we start with highly capable power amplifier designs before the Transfer Function Modification process.

ARE YOU INTRIGUED...OR THREATENED?

My Transfer Function Calibrated power amplifiers have suggested retail prices of from \$399 to \$1,000. That I even dare to suggest they can sound as good as designs in the \$2,000 to \$6,000 price range has not endeared me with some audiophiles or underground magazine writers.

That's a real shame, because I have abso-

lutely nothing but respect for well-made, high-ticket conventional amplifiers. Like Rolexes and Lamborghini's, they are a joy to own if you can afford them. But just as a Rolex doesn't tell time any better than the inexpensive watch I'm wearing right now. good sound does not neces-

sarily have to be costly.

If this concept intrigues you, please visit a Carver dealer soon. Bring demo material you're familiar with and be willing to do some critical listening. Compare my designs to competition costing about the same amount as well as to more expensive models.

Your ears alone should be the final arbiter. I feel confident that you will join the tens of thousands of audiophiles who have gotten the best possible value by owning Carver.

Bob Carver, President



CARVER CORP., LYNNWOOD, WA, U.S.A. 1-800-443-CAVR Distributed in Canada by Evolution Audio Inc. 1-(416) 847-8888

1 My definition of cosmetic glitz is any part of an amplifier whose sole audio contribution is to cause one's friends to go, "Ooooo!!" when they see one's new purchase. My own Silver Seven amplifier's hand-rubbed piano lacquer and solid granite surfaces meet this definition

Amplifier with resistor test load

Same amplifier connected to cables and

2 Since power (watts) equals voltage times current, the same wattage can represent significantly different combinations of voltage and current—and thus very different performance into the same load

EQUIPMENT PROFILE



SONY DTC-75ES DAT RECORDER

Manufacturer's Specifications Sampling Frequencies: 48, 44.1, and 32 kHz; see text.

Frequency Response: Standard, 2 Hz to 22 kHz, ±0.5 dB; long play, 2 Hz to 14.5 kHz, ±0.5 dB. S/N: Standard, more than 93 dB; long play, more than 92 dB.

Dynamic Range: Standard, more than 93 dB; long play, more than 92 dB

THD At 1 kHz: Standard, less than 0.004%; long play, less than 0.08%.

Rated Input Level: Line in, -4 dBm; coaxial digital input, 0.5 V peak to peak ±20%.

Rated Output Level: Line output, -4 dBm; coaxial digital output, 0.5 V peak to peak, ±20%; phone, 0.6 mW into 32 ohms; optical digital output wavelength, 600 nm.

Maximum Recording Time: Standard, 120 minutes; long-play mode, 240 minutes.

Power Requirements: 120 V a.c., 60 Hz, 32 W.

Dimensions: $18\frac{1}{2}$ in. W × $4\frac{1}{2}$ in. H × 13 in. D (47.0 cm × 11.5 cm × 33 cm).



Weight: 18 lbs. 5 oz. (8.3 kg).

Price: \$950.

Company Address: Sony Dr., Park

Ridge, N.J. 07656. For literature, circle No. 90



It's been a long time coming, but DAT recorders are finally available in the United States. The first company to introduce DAT through authorized distribution channels in the U.S. was Sony Corporation of America, who, in late June of this year, provided DAT units to dealers handling their high-end "ES" line. A few weeks later, the company introduced a somewhat lower-priced unit to other, mainstream dealers. Having owned home and portable DAT units for nearly two years (obtained during trips to Japan although these models were also available through so-called graymarket dealers in the U.S.), I was particularly interested in how these late-generation recorders from Sony differed from earlier models. The most outstanding difference, of course, was the price. First-generation players, even in Japan, sold for \$2,000 or more in early 1987, when they were first introduced. By introducing the DTC-75ES at under \$1,000, Sony has taken a major step toward ensuring the success of this new technology.

Another major difference between the earlier and later models is the inclusion of SCMS on the DTC-75ES. This is the so-called compromise that permits direct taping from sources such as CD via the digital channels but limits digital copying from the resulting tapes. It does this by adding a code to any recording made via the deck's digital inputs so that other decks with SCMS will refuse to record the digital bit-stream from those recordings. The exception is if the original source material contained a code that turned the SCMS encoding off. Taping via the analog channels is

unrestricted

A final difference between this and earlier Sony DAT recorders is its ability to record in the long-play mode. By moving the tape at half speed (4.075 mm/S as against the standard 8.15 mm/S), using a lower sampling rate (32 kHz instead of 48 or 44.1 kHz) and using nonlinear 12-bit instead of linear 16-bit encoding, maximum recording time is doubled, to yield up to four hours per tape. The trade-offs for the lower sampling rate and word length are, respectively, poorer frequency response (flat to just under 15 kHz) and slightly poorer signal-to-noise ratio and dynamic range. This slow speed, it seems to me, would be ideal for recording FM programs, where frequency response is also limited to 15 kHz and dynamic range falls far short of that attainable on DAT even in the long-play mode.

Both the D/A and A/D converters use Sony's High Density Linear Converter system, a variation of the much-publicized one-bit conversion method. The HDLC system also uses a 45-bit, noise-shaping digital filter and has a direct digital sync stage to reduce time-base errors known as jitter. Other new technology includes a four-stage feedforward circuit that improves error-correction capability and a new digital servo IC that reduces servo control variations caused by component aging and temperature drift. A four-motor transport results in both quick loading and fast track-to-track

access time

As for user convenience features, the Sony DTC-75ES offers high-speed music search (200 times normal playing speed), music scan, three-way repeat, 10-key direct-access track selection, and 60-track programmability. In addition, various subcode interactive features built into the DAT standard can be utilized, including "Start ID," "Skip ID," and



"End ID" functions. A digital fader lets you make professional fade-outs and fade-ins.

Start ID codes, which mark the beginning of each selection, can be entered automatically or manually. Skip and end IDs are entered manually. When the deck encounters a skip ID, it stops playing and then fast-forwards to the next start-ID code; end IDs, at which the deck stops automatically, can be used to mark the next recording point on a partially used tape, or to mark material at the end of the tape that you don't want to play. Program numbers can be "written" onto a tape during recording or later, in a renumbering process. Since all these subcodes are written onto the tape separately from the recorded digital audio data, they do not affect audio quality.

Control Layout

The switches for power, external timer operation, and recording mode ("Long" or "Standard") are located at the far left of the all-black front panel. The DAT cassette loading compartment is nearby; unlike the tape trays of other DAT recorders I have seen, it has a small window through which the user can see the tape when it is loaded into position. The counter reset and counter mode buttons are immediately to the right of the tape compartment. Absolute time, elapsed time of the current selection, and total remaining time on a tape can be selectively displayed. Clustered beneath the display are the buttons that control the tape transport, including the functions already familiar from analog cassette decks, an "Open/Close" button for the tape compartment, and forward and reverse "AMS" (Automatic Music Search) buttons used to locate the beginnings of selections during playback. The buttons that initiate fast forward and rewind when the tape is stopped can be used in playback mode for audible searching. Number buttons, at the right of the display, are used to call up a selection on the tape by number. Also here are the "Clear" button, used for cancelling selections, and a "Music Scan" button that plays the first few seconds of each selection on a tape. The "Fader," "Repeat" mode, "Skip Play," and "Margin Reset" buttons are found just below the number buttons.

The "Margin" indicator on the display is extremely useful when recording via the analog inputs. It constantly monitors and displays the loudest level being fed to the recorder, expressing it in dB below maximum recommended recording level. (When recording via digital inputs, levels automatically match those of the incoming signal.) In digital recording, exceeding maximum record level causes horrendously high distortion, so it's vital to be able to monitor levels this way even if instantaneous peak reading level meters are also provided. The "Margin" display always shows the highest level seen at the analog inputs, and updates that read-

ing when a higher signal level is encountered.

The DTC-75ES is the first consumer DAT officially imported, but it benefits from nearly four years of development in Japan.

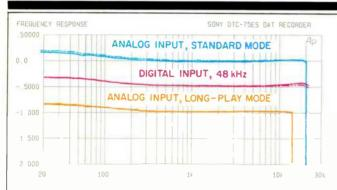


Fig. 1A—Frequency response for recording in standard mode with 48-kHz sampling via analog inputs (top) and

digital inputs (middle), and via analog inputs with 32-kHz sampling in long-play mode (bottom).

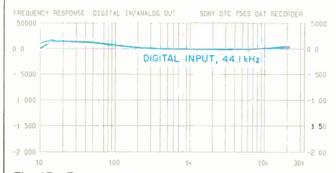


Fig. 1B—Frequency response, via digital inputs, for recording in standard mode at 44.1 kHz.

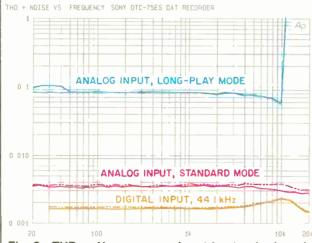


Fig. 2—THD + N vs. frequency for (top to bottom) analog input in long-play mode, analog

input in standard mode (48 kHz), and digital input (44.1 kHz). Buttons for writing or erasing start, skip, and end IDs, and for renumbering start IDs are all to the right of the tape transport buttons. Further to the right are dual concentric record level controls (used only when recording via the analog inputs), an input selector for the analog or the optical or coaxial digital inputs, and a stereo headphone jack and level control.

The large display, which shows every conceivable aspect of DAT operation, also provides level indications during recording and playback. Among the more unusual displays is the "Rehearsal" indicator, which is used when manually writing a start ID during playback of a tape. This rehearsal mode facilitates more precise entry of the start ID than the record mode because the precise point at which the ID is written can be shifted backward or forward in increments of 0.3 seconds while the current start point is played over and over allowing you to judge the direction in which it should be shifted for the final written start ID. Other visual displays include sampling rate, the three time indications mentioned earlier, the type of input employed (optical, coaxial, or analog), program numbers, recording mode (standard or long play), and the previously described "Margin" indication in dB.

The supplied remote control has a button to turn off this display, though Sony doesn't say whether that's to eliminate any possible noise from its digital circuitry or to make it less distracting. Other functions found only on the remote include an "A-B" repeat button, buttons for entering and checking sequence of programmed selections, "CD Synchro" buttons to synchronize tape motion with a Sony CD player when copying, and buttons to control Sony CD players. The remote also duplicates many of the controls on the front panel including transport controls, the numeric keypad, and the various ID write and erase buttons.

The rear panel is equipped with two types of digital inputs and outputs (coaxial and optical) as well as with analog pairs of input and output RCA-type jacks.

Lab Measurements

A true evaluation and test of any DAT recorder must include lab measurements via the digital as well as the analog inputs. Furthermore, since the digital inputs will accept digital signals at sampling rates of either 44.1 kHz (as from a CD) or 48 kHz (as from another DAT), I felt it necessary to make at least some tests at both sampling frequencies. Finally, some measurements had to be made in the long-play mode via the analog inputs only.

Figure 1A shows the frequency response obtained at the analog outputs for signals recorded in the standard mode (linear 16-bit with 48-kHz sampling) from the analog and digital inputs and in long-play mode (nonlinear 12-bit with 32-kHz sampling). Since recordings made via the analog inputs are automatically digitized at a 48-kHz sampling rate, you can see that flat frequency response extended slightly beyond 20 kHz, to around 22 kHz, before dropping off quickly due to the low-pass filter action required in any digital system. The slight rise in amplitude noted at the low end was probably the result of something in the analog stages and appears in all four response measurements. It amounted to no more than +0.15 dB at any point.

Fasten your seat belts



Buckle up and get ready to experience the sonic energy and pure power of Pyle PRO woofers.

Pyle engineers have reinvented the heart and soul of loudspeakers - our new woven fiber IronCloth voice coils make Pyle PRO woofers virtually indestructibe. When combined with polymer laminate cones, vented pole pieces, massive motor structures and heavy duty housings, you get the most durable speakers available at any price.

Now you can dive to the deepest lows and accelerate to the highest peaks with new found confidence. You'll feel the power as your skir tingles, see the force as your car moves to the beat and hear sounds you've never heard before.

Break the sound barrier with Pyle car stereo speakers and electronics.



For the name of the Pyle dealer nearest you write: Pyle Industries, Inc. • Huntington, IN 46750



Powerful Enough To Be Pyle! Dollar for dollar, the most dynamic speakers you can buy. Perfectly Pyle! Not only does the display show every relevant aspect of operation, but the tape door has a window showing when tape is loaded.

Similar results were obtained when I recorded a digital frequency sweep, with a 48-kHz sampling frequency, using my Audio Precision System One. I did not program this sweep to go beyond 22 kHz, avoiding the sharp drop-off visible in the previous curve.

Next, I recorded a frequency sweep signal via the analog inputs, this time in long-play recording mode. This mode's 32-kHz sampling rate limits the possible frequency response to a top end of around 15 kHz, as shown.

Figure 1B shows the response obtained via the digital input, with 44.1-kHz sampling, using my CBS CD-1 test disc as a source. The disc was played on a CD player equipped with an optical digital output connected to the DTC-75ES' optical input via a fiber-optic cable. Results were similar to those of Fig. 1A except that response was now limited to very slightly more than 20 kHz.

Figure 2 shows distortion versus frequency for signals at maximum level. When signals were applied via the analog inputs (middle curve), THD + N at all audio frequencies was less than the 0.004% that Sony quotes for 1 kHz. When the test was repeated via the optical digital inputs (bottom curve), THD + N was considerably lower, measuring less than 0.002% over most of the audio range. The top curve in Fig. 2 was produced in the long-play mode, with its lower sampling rate and lower bit count.

Incidentally, the block diagram for the DTC-75ES implies that one would get the same readings going through the A/D encoder and D/A decoder as when actually recording signals and playing them back, and this is true for the standard recording modes. In long-play mode, however, just going through the A/D and D/A circuits gave me distortion readings virtually as low as they had been for standard modes. I knew something was wrong, as Sony would not have listed a THD rating of 0.08% for this mode if it was in fact only half that much. Sure enough, when I actually recorded and played back my test signals in the long-play mode, my results were very close to Sony's. This may be because the long-play mode uses nonlinear 12-bit coding rather than the linear 16-bit coding of the standard modes, but it's also possible that long-play recording involves some element not shown on the block diagram.

Figure 3A shows how THD + N of a 1 kHz signal varied with amplitude, using the analog inputs, Interestingly, "0 dB" as indicated on the level meters (and as read by the numeric "Margin" display) really does not correspond to maximum digital level. The steep rise in THD that occurs when applying too great an input signal to a digital recording system did not occur until my input level was 5 dB greater than indicated on the meters. Obviously, Sony calibrated their metering system this way because they were aware of the fact that most recording enthusiasts accustomed to analog cassette or open-reel recorders tend to allow signals to push meters "into the red." In analog recorders, slight overload results in a gentle increase in distortion. In digital recording, when you "run out of binary ones," distortion rises to unacceptably high levels immediately. If you should purchase this superb DAT recorder, my advice would still be to keep levels low enough that you never go above the arbitrary "zero" dB level established by Sony

I used my CD-1 test disc once more to couple a digital optical signal to the digital input and to show how THD + N varied with amplitude for a 44.1-kHz digitally sampled input. Results are shown in Fig. 3B. Since the CD-1 test disc has no signals above "maximum recording level," the distortion shown in Fig. 3B never rises above normal levels. Note, however, that when using the digital input this way, overall distortion level remained about 95 dB below maximum recording level—an improvement of about 5 dB over results obtained in Fig. 3A.

Using the analog inputs once again, I measured the actual harmonics generated when recording and playing back a 1-kHz test tone. Figure 4A shows results using the analog input. With an indicated recording level of 0 dB, no harmonic component exceeded 0.002% in amplitude. When this measurement was repeated at a -60 dB level, the distortion components increased and the noise floor rose, as expected in a digital system; for example, a major harmonic component at 16 kHz measured 0.3% of the (now reduced) signal amplitude. Figure 4B is similar to Fig. 4A, except that this time a digital signal, at the 44.1-kHz sampling rate and maximum recording amplitude, was applied to the optical digital input. While harmonics were still negligi-



Fig. 3A—THD + N vs. signal amplitude, referred to 0-dB meter level, for recording via analog input.

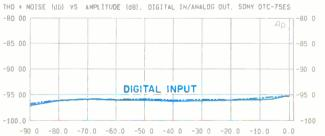
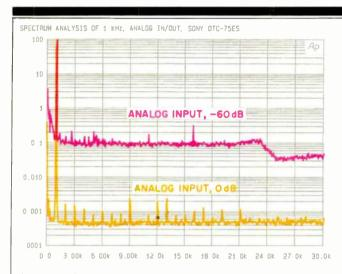


Fig. 3B—THD + N vs. signal amplitude, referred to absolute 0-dB level, for recording via digital input.

Linearity was excellent, from input to playback output, for both analog and digital inputs.



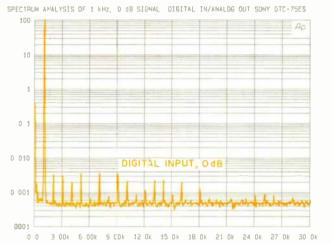


Fig. 4A—Spectrum analysis of 1-kHz signal, recorded via analog inputs at 0 dB and – 60 dB indicated level.

Fig. 4B—Spectrum analysis of 1-kHz signal recorded via digital input at 0 dB actual level.

bly low (not much more than 0.003% for any one of them), the only reason I can think of as to why these components were higher than those obtained in Fig. 4A is, as already stated, because "0 dB" as shown by the metering system when using the analog inputs is really lower than maximum permissible recording level. On the other hand, "0 dB" digital signals as derived from playback of my CD-1 test disc are truly maximum-level signals.

The benefits of digital-to-digital recording, already obvious from some of my earlier measurements, became even clearer when I began to measure signal-to-noise ratios under various conditions. Using the analog inputs (with no signal applied and the input jacks shorted), A-weighted S/N at the analog outputs was 92.7 dB for the left channel and 92.8 for the right channel. These results were referred to 0 dB as indicated by the level meters and the "Margin" display. Recall, however, that actual maximum recording level is as much as 5 dB higher, so one could maintain that, relative to actual maximum recorded level—via the analog inputs—S/N was closer to 98 dB.

In fact, when I played the "no signal" track of my CD-1 test disc, again using the optical digital connection from the CD player to the DTC-75ES, S/N measured 103.5 dB for one channel and 103.6 dB for the other channel. Using a 48-kHz sampling rate generated by my Audio Precision system, but with no audio modulation, S/N measured 99.5 dB on one channel and 98.0 dB on the other. In the long-play mode, S/N decreased, but only to just over 92 dB. Those familiar with digital audio theory may, at first, be surprised at that figure. S/N ratio is supposed to be about 6 dB/bit and, this being a 12-bit system, theoretical S/N should be about 72 dB. The figure is higher because this is a nonlinear 12-bit system that involves some companding.

Figure 5 shows third-octave spectrum analysis of residual noise, measured at the analog outputs, for both the analog

and digital inputs. With the digital inputs, residual noise was about 10 dB lower at any given frequency, and noise peaks attributable to the power-supply frequency and its harmonics were far less prominent.

Figure 6 shows the excellent linearity from input to play-back output of the DTC-75ES. Using the analog inputs and a samp ing rate of 48 kHz. deviation from perfect linearity at an indicated -90 dB was only 0.45 dB for the channel shown, and about +0.48 dB for the other channel. (Since the meter's 0-dB point is actually about -5 dB, these readings actually show performance at about -95 dB.) Using the digital inputs and 44.1-kHz sampling, deviation from perfect linearity at an actual -90 dB was only 0.32 dB for the left channel and 0.79 dB for the right channel.

Stereo separation. as measured via the analog inputs and outputs. is shown in Fig. 7. At low and middle frequencies, separation exceeded 80 dB, decreasing to between 71 and 75 dB at 20 kHz. The cecrease in separation at higher frequencies was no doubt caused by capacitive coupling, either internally or between the external cables connected to the analog outputs of the recorder.

Use and Listening Tests

I have owned a DAT recorder for some time so perhaps my familiarity with such products may color my evaluation of how easy these products are to use. Still, I think even a newcomer to the world of digital audio tape recording will be delighted with the features that have been built into the R-DAT format—just about all of which have been implemented in the Sony DTC-75ES. Even before I began measuring the performance of this unit in my lab, I couldn't resist the temptation to record a couple of my most recent CD acquisitions onto DAT. As with most DAT recorders, start IDs and program numbers are automatically written at the start of each track, triggered either by a CD's own start

AUDIO/NOVEMBER 1990 89

Sony's latest DAT recorder not only outperforms their earlier models in every way but costs less than half what the first model did.

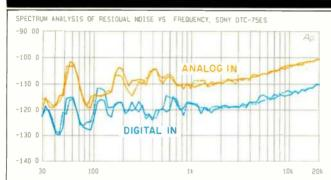


Fig. 5—Spectrum analysis of residual noise with no audio signal applied, for analog and digital inputs.

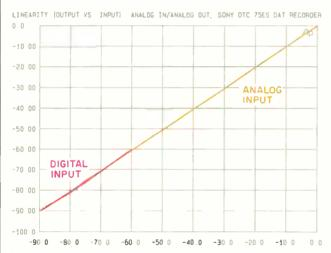


Fig. 6—Linearity (output vs. input) for analog and digital inputs; see text.

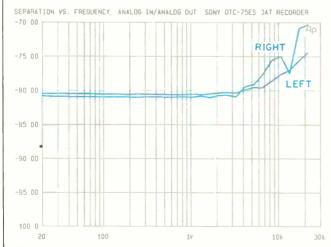


Fig. 7—Stereo separation vs. frequency, analog inputs.

codes when copying via the digital inputs or, when recording via the analog inputs, by the pauses that normally occur between tracks; on some earlier machines, one had to use the "Renumber" function (which is automatic but takes several minutes) to apply program numbers at each start ID point. I also appreciated the fact that the DTC-75ES can display absolute time indications based on time codes recorded on the tape; some machines I have dealt with in the past have simply approximated elapsed and remaining time based on motion of the spindles that drive the DAT cassette hubs.


The fade-in/fade-out feature, on the other hand, is not yet common. It lets you fade recordings in and out even when recording through the digital inputs, which are not affected by the Sony's record level control. If you press the "Fader" button while the deck is in record-pause mode, recording starts and the signal fades in; if you press the button during a recording, the signal level is gradually reduced to zero, after which the deck goes into record-pause mode. For playback, pressing the button when in pause mode starts the tape and fades the sound in, while pressing it during play fades the sound out and puts the deck in pause. (In either recording or playback, the fader does not affect the signals at the digital outputs.) An especially pleasant surprise was the variable fade duration from as short as 0.2 S to as long as 15 S.

I tried recording a couple of CDs two ways: First using analog outputs from my reference CD player into the analog inputs of the DTC-75ES, and then using a digital-to-digital interface to record the same program material. While both recordings sounded great, I could distinguish some very slight differences between the original CD and the played back analog-to-analog recording. This was especially true of some of the organ music contained in a new Delos CD (Organ Music of Vierne and Reger, Delos DE3096); less so in comparing my analog-to-analog recording of a Denon CD featuring a Mozart serenade for violin and orchestra (Denon CO-73676). There was no distinguishable difference between the original CDs and the digital DAT equivalents. In making these comparisons. I was particularly careful to ensure that levels were set identically as I switched back and forth between the original CD and its DAT "copy.

I also recorded some FM programs, using the long-play mode and the lower, 32-kHz, sampling rate. Of course, here I had to trust memory, since I could not compare the FM program with the recording of it, but it seemed to me that the quality of sound was in no way compromised through the use of this long-play mode. I would not, however, recommend using the long-play mode for transcribing CDs to tape or for any application where widest frequency response and lowest distortion are of paramount importance.

Obviously, the nearly four years during which political considerations have delayed the introduction of DAT recorders to the U.S. have been well spent by Sony. The DTC-75ES, Sony's latest DAT recorder, not only outperforms its earlier models in every way, but can be bought for less than half the cost of that first-generation unit. That being the case, I can't imagine how any serious amateur tape recordist will be able to resist owning a DTC-75ES. Rejoice! The long wait for DAT is over.

Leonard Feldman



This is especially true in the audio field where everyone, from studio engineers to manufacturers and reviewers, needs a solid benchmark for accurate sound.

For twenty years, the KEF Reference Series has been a standard by which all other loudspeakers have been judged. The latest benchmark for loudspeakers is the KEF

Reference Series Model 105/3.
The 105/3's draw upon

KEF's ground-breaking research into the interaction

of speakers and room acoustics: coupled-cavity bass loading for deep bass from the smallest possible enclosures; conjugate load matching, which uses amplifier power to its full advantage and KUBE, KEF's proprietary bass equalizer, which produces the bass of cabinets *eight* times as large. The four-way 105/3's are the first Reference Series speakers to use Uni-Q technology.

Uni-Q: the first coincident-source drivers.

KEF Uni-Q is an engineering breakthrough: the first truly coincident-source driver.

Many audiophiles know that an ideal speaker would be a point source; unfortunately, multiple-driver systems often fall far short of this ideal. With Neodymium-Iron-Boron, the most powerful of all magnetic materials, KEF has created a tweeter so small that it can be placed inside the woofer's voice coil. In effect, every Uni-Q driver is a point source.

Moreover, the woofer cone acts as a wave guide for the tweeter and controls its dispersion. The entire frequency range arrives at the listener's ears at exactly the same time, producing seamless sound no matter where the listener sits. Unwanted reflections within the room are actually reduced, and the music you hear is less colored.

If you appreciate music, audition the Reference 105/3's. For any audiophile system, they are "standard" equipment.



The Speaker Engineers.

places the tweeter inside

the woofer's voice coil

EQUIPMENT PROFILE



B & W 801 MATRIX SERIES 2 SPEAKER

Manufacturer's Specifications

System Type: Three-way, vented-box enclosure with external electronic high-pass alignment filter and equalizer.

Drivers: One 12-in. (300-mm) polymer cone woofer, one 5-in. (126-mm) Kevlar cone midrange, one 1-in. (26-mm) metal dome tweeter.

Free-Field Frequency Response (With Filter/Equalizer): 20 Hz to 20 kHz, ±2.5 dB; -6 dB at 17.5 Hz and 25 kHz.

Dispersion (20 Hz to 15 kHz): Horizontal, +0, -3 dB within ±30° of axis; vertical, ±1 dB within ±5° of axis.

Sensitivity: 87 dB SPL at 1 meter for 2.83 V rms.

Crossover Frequencies: 380 Hz and 3 kHz.

Impedance: 8 ohms nominal, 4 ohms minimum.

Recommended Amplifier Power: 50 to 600 watts per channel.

Dimensions: 39¹¹/₁₆ in. H × 17 in. W Company Address: B & W Loud-

Dimensions: $39^{11}/_{16}$ in. H \times 17 in. W \times 22 in. D (100.8 cm \times 43.2 cm \times 55.9 cm).

Weight: 110 lbs. (50 kg) each.

Price: \$5,900 per pair.

Company Address: B & W Loudspeakers, P.O. Box 653, Buffalo, N.Y. 14240.

For literature, circle No. 91

Very few speaker systems are held in high regard by both recording engineers and high-end audio people, but the B & W 801 Matrix Series 2 is just such a system. Even though promoted primarily as a professional monitor loud-speaker, it enjoys high popularity in the audiophile home market. The recording engineer places high emphasis on such characteristics as reliability and high acoustic output capabilities (among other qualities), whereas the audiophile stresses such qualities as accuracy, imaging, and frequency response that is wide, flat, and smooth. The 801, because it embodies all these attributes, appeals to both sides of the user community.

B & W Loudspeakers, one of Britain's premier loudspeaker companies, was founded by John Bowers in 1966 as Bowers and Wilkins Loudspeakers Ltd. The company had its humble beginnings in a workshop behind the Bowers and Wilkins "Hi-Fi Shop" in Worthing, England, where Bowers would tinker and improve loudspeakers for the shop's clientele. B & W now employs over 250 people in the U.K. and supports a dedicated research and development facility that employs over 20 full-time staff personnel.

B & W has been a world leader in applying high technology to the field of loudspeaker development and manufacturing, and it pioneered the use of laser interferometry in the



RX-1130 RECEIVER

125~watts per channel into 8~ohms from $20\text{-}20,\!000~\text{Hz}$ at no more than 0.015%~THD

Low impedance drive capability provides 360 watts per channel into 2 ohms dynamic power

Additional amplifier section for two rear channels with rear channel level control

Five digital Surround Sound modes (Dolby,* Natural, Hall, Simulated Stereo, Live)

Computer Servo Lock tuning

MM/MC Phono Selector

Banana plug compatible speaker connection terminals

24-segment signal quality meter

Continuously variable loudness control

Learning-capable multi-function remote control

Eight audio inputs, three video inputs

Four audio outputs, three video outputs

S-VHS compatible

Separate front and rear pre-main coupling terminals

Eight-mode REC OUT selector

Continuously variable delay time control

CD Direct switch

Motor-driven volume control with LED indicator

Sleep timer

Center defeat bass/mid-range/treble tone controls

16-station random access preset tuning with multistatus memory

Absolute Linear Amplification (ALA) circuitry

Preset indicators with preset number and station frequency

Front panel headphone jack

Tone bypass switch


High-gain AM loop antenna

Manual or auto IF Mode selector (wide or narrow)

Auto search tuning

Manual up/down tuning

The 801's striking physical appearance makes quite a design statement; either you hate it or you love it.



study of loudspeaker vibration. It is the only company licensed to use DuPont's high-strength material Kevlar, which is used in the midrange cone of the 801. The 801 is used quite extensively in Europe and elsewhere for monitoring classical music recordings by such companies as EMI, Deutsche Grammophon, Decca, and Sony Classical.

The 801's most striking feature is its physical appearance. With its massive front-vented bass enclosure and external top-mounted mid/high-frequency head assembly, and individual grilles, it makes quite a design statement; you either love it or you hate it. (My wife is in the latter category—she calls them the robots. When I first set them up in the listening room, our dog came in and barked at them!) The industrial design of the 801 was by the celebrated designer Kenneth Grange, who has done work for Kenwood, Kodak, Wilkinson razors, and the British government, among others. The enclosure is available in several real wood veneers including black ash (the review sample finish), walnut, rosewood, and teak, and in satin white.

B & W has gone to great lengths to reduce cabinet resonances and cabinet wall radiation by the use of sophisticated construction methods. These include techniques such as structural foam bonded with Fibrecrete, used in the head assembly, and honeycomb bracing used in the bass enclosure (this is where the "Matrix" term comes from).

The drive units of the 801 represent B & W's best efforts in design and development. The high-excursion bass driver has a cone made of a specially formulated polymer plastic


compound that is heavily damped to reduce unwanted colorations. The driver has a large, 13-lb. (6-kg), dual ceramic magnet assembly that provides the high magnetic field required for proper control of the cone's motion. The cone of the 5-in. midrange driver is made from woven Kevlar, which provides high strength, damping, and low mass for accurate midrange operation. The tweeter incorporates a metal-dome diaphragm designed and analyzed using B & W's laser interferometry and finite-element analysis techniques. Because of the metal dome's high stiffness and low-mass structure, the first resonant breakup mode is far above the audible frequency range (my measurements show the first breakup to occur at about 27 kHz).

The low-frequency enclosure of the 801 is a vented-box design with the box (Helmholtz) resonance frequency placed rather low, at 19 Hz. The box is tuned with a flaredend 7-in.-long (178-mm) tube of about 21/4-in. (57-mm) diameter. An active high-pass alignment filter is supplied, which connects to a system tape loop or between the preamp and amp. With this filter, the system is a pure sixthorder Butterworth, high-pass design conforming to Thiele's alignment No. 15 (for you Thiele-Small buffs). The driving filter is a second-order high-pass filter with a Q of 2, which provides 6 dB of boost at 20 Hz while rolling off by 12 dB/ octave at lower frequencies. This filter equalizes the system's response flat (-3 dB) to 20 Hz and provides a steep roll-off below to decrease the system's sensitivity to highlevel below-band subsonic energy. This popular vented-box alignment is used in several other consumer and professional systems, including many subwoofers. The system, of course, does not have to be used with the filter. Without the filter, the system's low-frequency response has a fourthorder Bessel response with a gradual roll-off, about 3 dB down at 30 Hz and 9 dB down at 20 Hz. This is not a bad response target for any system.

The mid/high-frequency head assembly is mounted to the top of the low-frequency cabinet with a long threaded bolt that passes through the head and screws into the woofer cabinet. Connections between the head and woofer cabinet are made with a mating pair of Switchcraft three-pin XLR connectors (standard low-impedance pro microphone connectors). The head assembly is shipped attached to the bass cabinet but must be removed and then replaced by the user after fitting a separately packed foam and fabric top cover on the cabinet.

The crossover (together with the protection circuitry) is wired on a large printed-circuit board that is mounted underneath the low-frequency enclosure and covered with a ¼-in.-thick piece of hardboard. Not counting the protection-circuitry components, the rather elaborate crossover consists of 25 components: 11 capacitors, eight inductors, and six resistors. Liberal use was made of impedance-correcting networks across the woofer and tweeter terminals.

Input connections to the 801 are through a dual set of gold-plated, finger-tightened binding posts with standard ¾-in. (19-mm) spacing. Internal connections from the input terminal panel to the p.c. board are made with 50-strand van den Hul wire. Dual sets of input connectors are provided for optional bi-wiring (separate cable connections from the amplifier to the low-frequency and high-frequency sec-



Nº 27

The music begins and a window opens. The boundaries of time and place fade as a unique musical experience is recreated in your home.

Our quest for this ideal has produced the new Mark Levinson No. 27 Dual Monaural Power Amplifier. We believe it is destined to bring more music lovers closer to their ideal than ever before.

To learn why, you are invited to share the experience at your nearest Mark Levinson dealer.



Exotic materials used in the 801 include Fibrecrete and honeycomb bracing in the cabinet and Kevlar in the midrange driver.

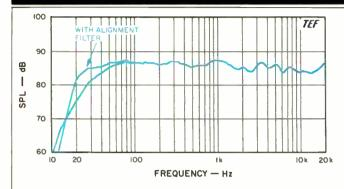


Fig. 1—On-axis frequency response. Also shown is the effect of the alignment filter and equalizer on the low-frequency response.

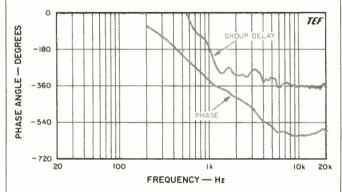


Fig. 2—On-axis phase response (lower curve) and group delay (upper curve), corrected for tweeter arrival time.

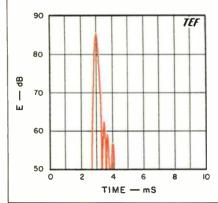


Fig. 3— One-meter on-axis energy/time curve, measured with all grilles on.

tions of the system, which potentially may reduce any intermodulation of the high frequencies by high-current lowfrequency signals flowing in a common connection cable). Conversion to the bi-wiring configuration is accomplished by removing the bottom crossover cover, taking out two wire links in a screw-type terminal strip, and using the dual input connectors for the separate low- and mid/high-frequency drives.

The protection circuitry, which B & W calls an "Audio-Powered Overload Circuit" (APOC), consists of two separate two-transistor circuits controlling relays with sense connections to each of the driver terminals. When energized, the relays disconnect the drive respectively to the woofer and the midrange/tweeter combination and illuminate a warning LED on the front of the cabinet. When the overload passes, the drivers are reconnected and the LED is extinguished. An overload sensed in either the midrange or the tweeter would disconnect both units at the same time. This dual protection circuitry ensures proper protection for the drivers even when the system is bi-wired. The detection circuitry consists of a simple, voltage-sensing half-wave diode rectifier feeding a large capacitor. Voltage dividers are used across each driver to set the trip point and attack time of each circuit. Power for the protection circuits is derived from the audio input with rectification and zener

Both protection circuits are identical, except for different charge-time constants (roughly 0.4 second for woofer and 0.1 second for midrange/tweeter) that govern the length of time it takes to cut off the offending signal. The discharge time constants (hence release time) of the sense circuits appeared to be on the order of about 0.5 second. This type of circuit will essentially protect the drivers from long-term continuous overloads but allow short-term transients to pass through unimpeded to each driver. (In the high-power tone-burst power tests described later, the protection relays did not energize at any time.) According to B & W, the protection relays are set to energize at the following continuous sine-wave rms input voltages: $100 \, \text{Hz}$ at $40 \, \text{V}$ ($200 \, \text{watts}$ into $8 \, \text{ohms}$); $1 \, \text{kHz}$ at $43.5 \, \text{V}$ ($236 \, \text{watts}$), and $10 \, \text{kHz}$ at a level of $13 \, \text{V}$ ($21 \, \text{watts}$). All had a $\pm 1.5 \, \text{V}$ tolerance.

The systems have pre-attached furniture castors for easy movement and floor spikes that can be attached for greater stability on a carpeted floor. B & W also has optional stands that raise the system off the floor for situations where greater height is needed. The 801 has generated a thriving aftermarket for various items aimed at improving it. These include such items as internal cable harnesses, replacement input terminals, and stands. With the suggestion of B & W's North American public relations person, I was supplied with a pair of special stands for the 801 from Sound Anchors, Inc. (Palm Bay, Fla.). These stands are composed of an extremely rigid, damped, metal structure, which is bolted to the base of the 801; it provides a three-point spiked contact with the floor and simultaneously raises the speaker by about 11 in. Provided are means for easy adjustment of the system's vertical aiming angle. Due to logistic reasons and time constraints, I did not properly evaluate these stands but would recommend them for installations where the 801s are going to be permanently mounted and can benefit from the features that the stands provide.



A RARE BREED

Like fish in the sea, the audio market is loaded with flashy specimens. And shopping for hi-f can be much like venturing into fo eign waters, you've got to be careful not to get stung.

At Naim Audio we've been taking the sting out of buying a hi fi system for twenty years. We build carefully constructed equipment using quality components. Each piece is rigorously tested and yes, we really do listen to each and every unit before it leaves our factory.

At ast - a sound reason to dive in. Visit your nearest Naim dealer and take the plunge!

The external equalizer and alignment filter make the bass response flat down to 20 Hz; then they roll off any subsonic energy.

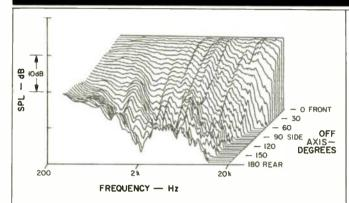


Fig. 4—Horizontal off-axis frequency responses, taken from the front, around the side, and to the rear of the speaker and normalized to the on-axis response; see text.

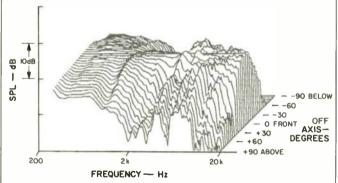


Fig. 5—Vertical off-axis responses taken from below, up the front, and to the top of the speaker and normalized to the on-axis response.

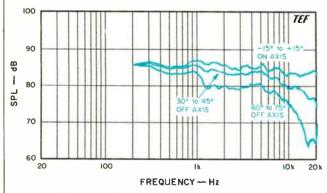


Fig. 6—Mean horizontal response, derived from data of Fig. 4; see text.

Measurements

A number of measurements were performed on the 801 to assess its performance. These included on- and off-axis frequency response, energy-time curves, impedance versus frequency, harmonic and IM distortion, and maximum peak input and output capabilities. The measurements were performed at a number of locations, including my own listening room and lab and outdoors on my driveway. Measurement equipment consisted of a Techror TEF System 12 Plus Time-Delay Spectrometry (TDS) analyzer, B & K 4007 condenser microphone, Crown Macro-Tech MA-2400 power amplifier, and Leader signal generators, attenuators, voltmeter, and oscilloscope. The system was evaluated using elevated free-field, near-field, and ground-plane measurement methods.


The on-axis system frequency-response measurement was done at a distance of 2 meters, normal to the front baffle, on an axis halfway between the tweeter and the midrange driver. The input level was 2.83 V rms, which is equal to a level of 1 watt into the system's nominal 8-ohm impedance. The on-axis response was corrected to the standard distance of 1 meter for display of the data, and a tenth-octave smoothing filter was used to smooth the response for easier interpretation.

The 1-watt, 1-meter, on-axis frequency response of the 801 is shown in Fig. 1. The curve was taken with all grilles on. Note that this graph covers the wider range of 10 Hz to 20 kHz rather than the usual 20 Hz to 20 kHz. Also shown is the low-frequency effect of the high-pass alignment filter. The response is quite good without the filter, extending from 42 Hz to 20 kHz (± 2 dB); with the filter, the response is extended down to 25 Hz within the same envelope, being only about 3.5 dB down at 20 kHz. The response above 20 kHz (not shown) reveals a dip at 23 kHz and a peak at 27 kHz, which is presumably due to a resonance of the tweeter's metal dome.

The filter, in addition to significantly boosting the response between 18 and 50 Hz, rolls off the response below 15 Hz, thus minimizing the effect of possible high-level subsonic energy in the program material. This is fortunate, because later measurements in this review revealed that the system could handle only about 10 to 15 watts of input below 12 Hz without exceeding the linear excursion range of its vented-box-loaded woofer. A vented-box enclosure essentially unloads its woofer about a half octave below its box-resonance tuning frequency (box tuning for the 801 is about 20 Hz).

Averaging the axial response over the range of 250 Hz to 4 kHz yielded a sensitivity of 86 dB SPL, within 1 dB of the manufacturer's rating of 87 dB at 1 kHz. A separate test, comparing the axial response of both right and left speakers in the range from 200 Hz to 20 kHz (not shown), yielded a moderately good match of about ±1 dB. The level differences were more or less randomly distributed over this frequency range.

Figure 2 shows the on-axis phase and group-delay responses of the system, corrected for the time arrival of the tweeter. The phase response (lower curve) exhibits moderate phase rotation of 270° between 1 kHz and 20 kHz. The group delay (upper curve) indicates that the midrange trails



DESIGNED ON THE PRINCIPLE THAT THE BEST INTERPRETATION OF A PIECE OF MUSIC IS YOUR OWN.

The Technics SA-GX700 A/V Receiver lets you express your own ear for music. That's because it has a 3band parametric equalizer which gives you more flexible control over the

sound. It's almost like you're conducting the music with endless variations at your fingertips.

You can even highlight specific instruments. For example, you can

emphasize a cool riff of the saxophone, or boost the bass line of a hot guitar solo.

And if you don't feel like choosing the equalization setting every time, our receiver will do it for you. You can store

three equalization settings in its memory and recall them at the touch of a button.

The Technics SA-GX700 also has an intelligent remote that controls the components of your A/V system — TV,

CATV, VCR, CD, and tape deck. And it's pre-programmed to be compatible



with most existing brands of equipment and can

learn the commands of many others.

Our receiver can be the heart of your audio-visual system. And since it lets you interpret music in your own way, you can be the soul.

Technics
The science of sound

The dual protection relays disconnect the woofer or the tweeter and midrange at the first sign of overload in their respective bands.

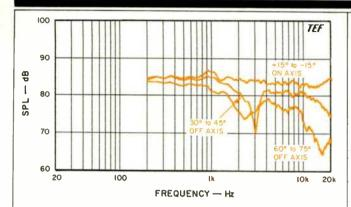


Fig. 7—Mean vertical response, derived from data of Fig. 5.

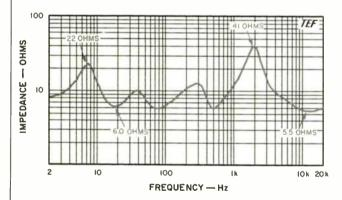


Fig. 8—Magnitude of impedance; note the logarithmic impedance scale.

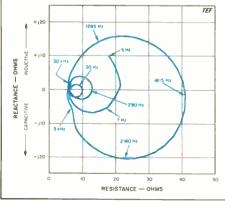


Fig. 9— Complex impedance, showing reactance and resistance vs. frequency.

the tweeter by about 0.20 mS (200 μ S), which corresponds to a distance of 2.7 in. (69 mm). This time offset represents approximately 0.6 wavelength, or 216°, at the crossover frequency of 3 kHz.

The woofer's excursion capability was determined by sweeping with a high-level sine wave covering the low-frequency range. The maximum linear excursion capability of the woofer was a healthy ± 0.25 to ± 0.3 in. (0.5 to 0.6 in., peak to peak). In the upper bass range of 50 to 100 Hz, this large excursion capability was mostly nullified by rather high amounts of "dynamic offset" or "oil canning" problems. (See *Audio*, September 1989 for more information on the oil-can effect.) At 50 Hz, the cone would displace outward at voltage levels of 14 V and above (roughly 25 watts into 8 ohms), with an increase of second-harmonic distortion. The test of harmonic distortion versus power shown later in this review unfortunately does not show these problems because the standard test frequencies of 41.2 (E_1) and 110 Hz (A_2) straddle the problem frequency area.

The woofer had an effective radiating diameter of about 101/2 in. The box was well sealed and had no leaks even with high levels at low frequencies. The vented-box port did exhibit significant air-rush chuffing sounds, due to vent air turbulence, when the system was driven above 10 V rms with a sine wave at frequencies near box tuning (15 to 25 Hz). The chuffing sounds appeared to originate inside the cabinet, at the inlet to the vent tube. The enclosure sidewalls were very rigid (inert would be a better word!) and displayed absolutely no detectable sidewall vibrations. However, the 1/4-in.-thick hardboard panel covering the crossover network on the bottom of the cabinet (supported only by its edges) did resonate quite strongly, in the range from 105 to 112 Hz, with high-level signals. I suggest leaving this panel off for serious listening. The panel also flunked the finger-tap-and-listen test.


The 1-meter, 1-watt, on-axis energy/time response (ETC) is shown in Fig. 3, for a test signal swept over the range of 200 Hz to 10 kHz. This ETC represents mostly the tweeter's response and emphasizes energy in the range of 2 to 9 kHz. The response is quite compact and only followed by three lower level arrivals, which are more than 23 dB down from the main arrival.

The off-axis response of the system was measured in two different ways. The first method displays the data in a three-dimensional "waterfall" format, and the second method closely follows the way the on- and off-axis response curves are measured and derived at the Canadian NRC's test facilities (see *Audio*, September 1989 for more information).

Figures 4 and 5, respectively, show the horizontal and vertical off-axis frequency response curves of the 801 in the "3-D" format. These curves were derived from frequency response measurements made approximately at 5° increments along the major horizontal and vertical planes of the system. No additional smoothing was done on these curves except for the constant bandwidth smoothing that results from the TDS measurement process.

These graphs have a logarithmic frequency scale and are normalized to the on-axis frequency response. The normalization makes the on-axis curve a straight line and clearly shows the differences between on- and off-axis curves.

The beauty of a Classic is in the playing.



Like a great instrument in the knowing hands of a master. Classic 120 monoblock power amplifiers tell the truth about music—every time you play them, for as long as you possess them. And, this uncanny experience is finally possible at a price where true

leading-edge sonic performance is seldom encountered.

Classic 120 amplifiers represent an incredible value, from a company with 20 years of proven products and support. Don't miss an opportunity to hear for yourself how a pair of these fine instruments can enrich your musical life for years to

come. Visit vour nearest Audio Research retailer today.

1970 - 1990

classic years

audio research

HIGH DEFINITION

6801 Shingle Creek Parkway / Minneapolis, Minnesota 55430 / Phone: 612-566-7570 FAX: 612-566-3402



MELIOR INTEGRATED SYSTEMS

UNCONVENTIONAL WISDOM. NOT ALL POWER AMPLIFIERS SOUND ALIKE.

UNPRECEDENTED SUBTLETY IS REVEALED IN EVERY NOTE PLAYED THROUGH THE

MELIOR POWER AMPLIFIER. THIS ELOQUENCE STEMS FROM AN INNOVATIVE,

LOW-FEEDBACK DESIGN BY ED MEITNER, CREATOR OF THE FAMOUS AT2 PLATTERLESS

TURNTABLE AND OTHER AUDIOPHILE COMPONENTS.

THE MELIOR POWER AMPLIFIER IS REMARKABLY COMPACT THANKS TO ITS SOLID STATE CIRCUITRY. YET ITS SOUND IS UNCOMPROMISED AND CRITICS HAVE CALLED ITS DETAILING "SUPERB". UNIQUE TO THE MELIOR IS ITS FLOATING CHARGE POWER SUPPLY. WITH PARALLEL CHOKES AND UNIQUE GROUND ISOLATION, NO SPURIOUS NOISE, SUCH AS HIGH FREQUENCY POWER LINE SIGNALS, CAN ENTER THE AUDIO PATH. ADDITIONAL PROTECTIVE CIRCUITRY OUTSIDE THE AUDIO PATH ALSO PROTECTS THE

AMPLIFIER AND SPEAKERS FROM

DC CURRENT SURGES AND HIGH

TEMPERATURE.


TO EXPERIENCE THE

MELIOR'S PRECISE ACOUSTIC

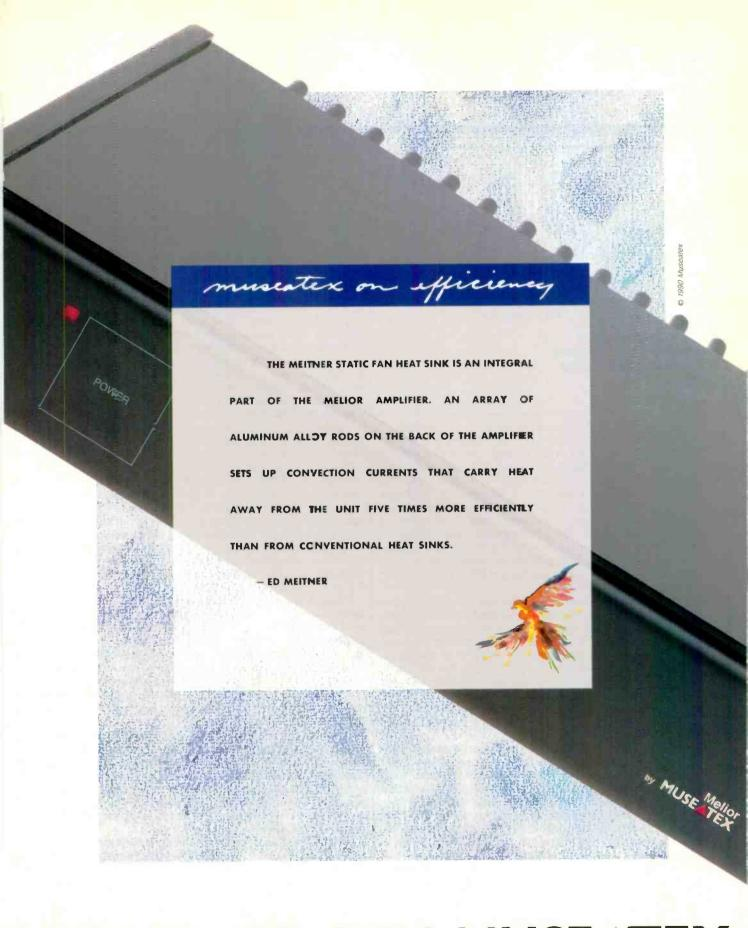
PERSPECTIVE AND INNER DETAILING,

VISIT A FINE AUDIO DEALER AND

INVESTIGATE PERFECTION.



MUSE TEX MUSE TEX MUSE



ATEX MUSE TEX MUSE TEX

Even without the alignment filter, frequency response is quite good, extending from 42 Hz to 20 kHz, ±2 dB, and the filter extends it.

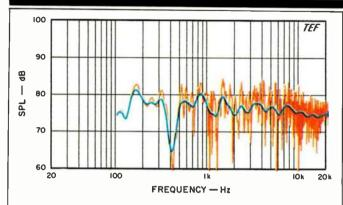


Fig. 10—Three-meter room response, showing both raw and smoothed data; see text.

The horizontal "3-D" off-axis curves in Fig. 4 indicate well-behaved off-axis behavior, with high-frequency coverage up to 15 kHz out to about 30° off axis. The vertical off-axis curves in Fig. 5 indicate quite symmetrical up-down behavior through the upper crossover region from 1.5 to 6 kHz. This symmetrical behavior implies no "lobing error" and indicates that the relative phase angles of the midrange and tweeter acoustic outputs are very close together in the crossover region. This low relative phasing has the beneficial effect of directing the main lobe of the system's crossover acoustic output straight ahead, toward the listener, and thus minimizes response changes with vertical listener location.

Electrical measurements (not shown) of each driver's crossover voltage drive indicated that the tweeter was rolled off below 4 kHz at 18 dB/octave. The midrange was rolled off below 400 Hz at 12 dB/octave (with additional response shaping just below cutoff) and above 3 kHz at 18 dB/octave. The woofer had a 24-dB/octave roll-off above 300 Hz. These steep crossover roll-off rates minimize the effect of the crossover on the system's directional response. Note that the total crossover response is the combination of both the crossover electrical drive and the driver's acoustical response in the region.

The NRC-style mean horizontal and vertical on- and offaxis response curves of the system are shown in Figs. 6 and 7. These responses were derived from the previous "3-D" data by calculating response averages of several adjacent curves in specific on- and off-axis angular regions.

The mean axial horizontal response curve (Fig. 6) is fairly flat and smooth, although exhibiting a slight droop as frequency increases, and falls within a ± 2 dB envelope out to 20 kHz. This curve represents the average frequency balance within $\pm 15^\circ$ of the axis horizontally but on-axis vertically. The 30° to 45° response is also quite smooth but rolls off at about 4 dB/octave above 5 kHz. The 60° to 75° response, although somewhat rougher, fits in an envelope of ± 4 dB out to 8 kHz, where the level drops quickly at higher frequencies. The smooth wide-angle horizontal response indi-

cates that the 801s should maintain good stereo images over a fairly broad horizontal listening area but with some high-frequency loss at extreme angles.

Except for a slight peak at 1 kHz, the mean vertical axial response (Fig. 7) is very close to the horizontal mean axial response and actually slightly smoother. Because ±15° includes both sitting and standing listeners, this curve indicates that the tonal balance of the system should change very little with changes in listener height.

The 30° to 45° mean response has a hole %3-octave wide, centered at 3 kHz. This is due to the unavoidable interference effects of the spatially separated midrange and tweeter (the 4.5-in. center-to-center spacing corresponds to about one wavelength at 3 kHz). The in-phase crossover condition of the midrange and tweeter actually places the interference nulls symmetrically in both the up and down 30° to 45° regions. Indeed, analysis reveals that two in-phase acoustic sources separated by one wavelength will have symmetrical off-axis nulls in the polar response at up and down angles of about 35°. Fortunately, the rather steep acoustic roll-offs of the crossover confine the aberrations to a relatively narrow frequency range, %3-octave wide. The 60°-to-70° mean response has a depression in the range from 2 to 3 kHz, and drops quickly above 9 kHz.

Figure 8 shows the input impedance of the 801 plotted over the four-decade-wide range of 2 Hz to 20 kHz with a logarithmic vertical scale. A minimum impedance of 5.5 ohms at 12 kHz and a maximum of 41 ohms at 1.9 kHz was measured. This range of nearly 8 to 1 in impedance magnitude will make the 801s somewhat cable-sensitive, especially for long runs of smaller diameter wire. Series cable resistance should be less than about 70 milliohms, to limit peak-dip response variations in voltage drive to less than 0.1 dB.

Figure 9 shows the complex magnitude-phase (Nyquist) polar plot of the impedance over the range of 5 Hz to 30 kHz. The curve is very well behaved, with no minor loops exhibited. This indicates no spurious higher order resonances in the cabinet or the driver moving systems. The system attained a maximum positive (inductive) phase angle of 47° at 1.1 kHz and maximum negative (capacitive) phase angle of -55° at 2.8 kHz. These maximum phase angles should present no problems to any reasonably well-designed amplifier.

Figure 10 shows the 3-meter room curve of the system (both raw and sixth-octave smoothed data shown), located in the right stereo position, with the test microphone placed at ear height on the sofa where the listener normally sits. The system was swept from 100 Hz to 20 kHz with a 2.83 V rms sine-wave signal (equivalent to 1 watt into the nominal 8-ohm impedance). The resultant sound levels can be read directly off the graph.

The parameters of the TDS sweep were chosen to include the direct sound plus 13 mS of the room's reverberation. This amount of room sound represents approximately the effective averaging of the human ear, with its emphasis on the direct sound plus early energy arrivals.

The curve is quite well behaved and flat except for a large hole in the response at 400 Hz. Even though this first appears to be a floor bounce problem, it was found not to

Changing the Standard of Stereo

RoomTune . . . is 48" tall by 12" diameter

RoomTune . . . is passive

RoomTune . . . is a tone controller

RoomTune . . . makes base more dynamic

RoomTune . . . corrects "sound-staging"

RoomTune . . . diffuses standing waves

RoomTune . . . makes highs more "transparent"

RoomTune . . . is light weight

RoomTune . . . costs less than you might think

RoomTune . . . works in any

room

RoomTune . . . works with any speaker

RoomTune . . . eliminates "echo-slap"

RoomTune . . . is rapidly gaining the support of

serious audio critics everywhere.

RoomTune . . . will make a

tremendous impact on your audio system.

PATENT PENDING

RoomTune™ is the most dynamic breakthrough to come along in years. The word is spreading quickly throughout the audio industry how it can enhance listening enjoyment. RoomTune will take your stereo to **new levels** of excellence. For more details or technical information contact us at RoomTune. We invite dealer inquiries. Find out how RoomTune is perfecting the "art of stereo".

RoomTune

"Passive room treatment, designed by Michael Green," The absence of lobing error means that the B & W 801 will sound substantially the same to seated or standing listeners.

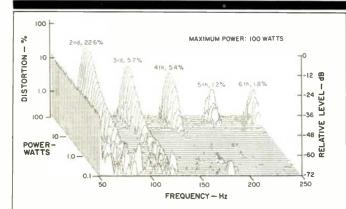


Fig. 11—Harmonic distortion products for the musical tone E₁ (41.2 Hz).

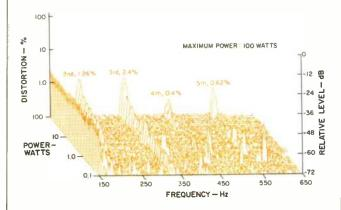


Fig. 12—Harmonic distortion products for the musical tone A_2 (110 Hz).

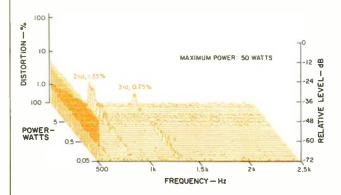


Fig. 13—Harmonic distortion products for the musical tone A₄ (440 Hz). The power was

limited to 50 watts because of resistors overheating in the crossover network. be. Stacking pillows on the couch just below the test microphone mostly corrected the problem and indicated that a reflection or interference from the couch was the culprit. I should have made a measurement with a person actually sitting on the couch to see what the effect was. The problem frequency range is very close to the 801's lower crossover frequency, where the acoustic source is spread between the woofer and midrange. A spread source tends to decrease the floor bounce effect.

Harmonic and intermodulation (IM) distortion is displayed in four graphs. Figures 11, 12, and 13, respectively, show the spectra for single-frequency harmonic distortion versus power level at the musical notes of E_1 (41.2 Hz), A_2 (110 Hz), and A_4 (440 Hz). These curves indicate the level of harmonic distortion that is generated by the system with the application of a single-frequency sine wave at power levels covering the range of 0.1 to 100 watts (-10 to 20 dBW, a 30-dB dynamic range). The power levels were computed using the rated system impedance of 8 ohms. At no time did the protection circuitry engage during these tests or the later tests of peak power.

The curves were run by successively increasing the sine-wave input level in 1-dB increments (each step about 26% higher in power than the previous level.) At each power level, a swept spectrum analysis was done over a frequency range covering up to the fifth or sixth harmonic. Two precision 1-dB/step attenuators were used in the setup, one in the send path and one in the receive path, to ensure that the power level steps were accurate. The receive attenuator provides a constant fundamental level to the spectrum analyzer so that distortion percentages can be directly read off the plotted data scales.

Figure 11 shows the E₁ (41.2-Hz) harmonic distortion data. The nonharmonically related spikes, at lower power levels, are due to measurement setup background noise and are not generated by the loudspeaker. At lower power levels, the second and third harmonics are evident. At higher power levels, the fourth, fifth, and sixth harmonics join the lower ones. The second harmonic is seen to predominate over the whole power range, which indicates a one-sided nonlinearity. Note that 100 watts at 41 Hz generates roughly 104 dB (loud!) at 1 meter with this system. These distortion percentages, though not the lowest, are reasonable considering the size of the woofer.

The A_2 (110-Hz) harmonic data is shown in Fig. 12. The graph shows that only the second and third harmonics were significant over most of the power range. The second harmonic increases gradually with power, reaching a level of only 1.26% at 100 watts. The third harmonic, though somewhat higher, reached only 2.4%. As in the previous graph, all the nonharmonic random-like information shown is *not* produced by the speaker but is the result of background noise and other effects in the test setup.

The A_4 (440-Hz) harmonic measurements are shown in Fig. 13. As in the 110-Hz measurements, the predominant distortion is a low amount of second and third, with negligible amounts of higher order distortion. For this test, the maximum power was limited to 50 watts because of resistors overheating in the crossover network. Some preliminary testing was done at 100 watts, which caused a pair of power

Perhaps The Best Way To Judge Elite A/V Amplifiers Is By The Company They Keep.

It's no zoincizence that more and more Elite' amplifiers are appearing in the company of the Elite CLD-92, the world's finest combination CD/LaserDisc Player. You see, with the purest audio and video signals available, only the most advanced amplifiers are able to deliver the full impact and realism of the CLD-92. Which is why people who want only the truest A/V reproduction possible are choosing the Elite C-72 preamp and M-72 power amp, the heart of a sophisticated Home Theater system. The C-72 features extensive switching capabilities, S-video inputs and Multi-Room capability for easy operation from any room. And the clean, powerful M-72 gives you the flexibility of two or four channel operation, which can be used in combination with outboard sound field or Dolby Pro-Logic processors. Together, these components provide a Home Theater experience that delivers an exciting new level of audio and video reproduction. All of which explains the other kind of company ELITE BLITE BL



Enter No. 27 on Reader Service Card

A subwoofer is definitely not required with the 801. With room gain, it can generate healthy bass peaks in excess of 110 dB SPL.

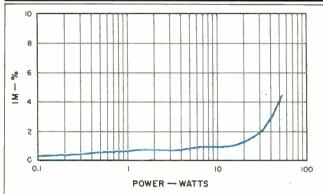


Fig. 14—IM distortion on 440 Hz (A_4) produced by 41.2 Hz (E_1) when mixed in one-to-one proportion.

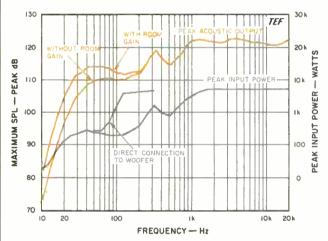


Fig. 15—Maximum peak input power vs. frequency, and maximum peak sound output (measured at 1 meter on axis), for the input levels shown; see text.

resistors in series with the midrange portion of the network to heat up enough to smell quite badly.

The 41.2-Hz distortion test also caused overheating of a 10-watt power resistor in the woofer part of the crossover (in a Zobel impedance-correcting network in parallel with the woofer, coincidentally tuned to about 40 Hz). I burned my finger on this one while trying to find which resistor was overheating! Note that under normal operating conditions, with program material, resistor overheating should not be a problem. It takes some crazy reviewer like me, doing continuous high-power, narrow-band sine-wave testing, to cause overheating!

The IM on a 440-Hz (A_4) tone created by an equal-level (input power, not acoustic output level) 41.2-Hz (E_1) tone, is shown in Fig. 14. The IM distortion gradually rises with

power, reaching a level of only about 5% at 50 watts. The first-order ($f_2 \pm f_1$) and second-order ($f_2 \pm 2f_1$) side frequencies predominated in this power range. These IM levels are quite low, primarily due to the fact that the woofer handles the lower frequency signal and the midrange essentially handles the upper. The maximum power was again limited to 50 watts due to crossover limitations.

Figure 15 shows the short-term peak-power input and output capabilities of the system, as a function of frequency. The tests were run by exercising the system with a high-level, shaped, 6½-cycle, sine-wave tone-burst signal. This test signal covers a third-octave bandwidth, with a time duration that increases as the frequency goes down. The duty cycle of the test signal is low enough so that the long-term thermal characteristics of the speaker under test are not exercised.

The test consisted of determining the maximum peak input power-handling capacity and maximum output peak sound pressure levels, in the range of 10 Hz to 20 kHz, at all third-octave center frequencies. The Crown MA-2400 power amplifier, configured in the bridged mode, was used to drive the system. In this configuration, the amplifier can generate short-term peaks of about 5.0 to 5.5 kW (+37 dBW, or ±210 V into an 8-ohm load) depending on the load. The peak input power was calculated by assuming that the measured voltage was applied across the rated 8-ohm impedance.

The test sequence consisted of determining how much of the burst test signal could be handled by the speaker, at each frequency, before either the output sounded audibly distorted or the acoustic output waveform appeared distorted, whichever occurred first. At each frequency, the maximum peak input voltage and the corresponding generated peak output sound pressure level at 1 meter were recorded (Fig. 15).

The maximum peak electrical input power-handling capacity is seen to rise with frequency until about 40 Hz, where it stays roughly constant at about 250 watts and then rises to a peak of 1,650 watts at 315 Hz. Above 315 Hz, the level drops slightly at 500 Hz, then rises smoothly up to about 5.1 kW at 1 6 kHz and stays at this level for all higher frequencies. Above 1.6 kHz, the amplifier's clipping power limit was reached before the speaker's was! The depression at 500 Hz is due to midrange excursion limitations. The system can actually handle more power than the curves show but at the expense of much greater distortion and possible damage risk at higher frequencies.

Initially, I was at a loss to explain why the power handling in the range from 80 to 250 Hz was so low. In this range, the acoustic output waveshape turned into a triangle wave with accompanying high values of harmonic distortion, at levels above 45 V peak (250 peak watts). By comparison, the Dahlquist M907i reviewed in the August issue had about six to eight times higher power-handling on bursts in this frequency range.

Before you say, "So what, 250 watts is sufficiently high for practical purposes," realize that with transient burst signals the subjective loudness of the output is significantly lower than an equivalent continuous signal of the same peak power. In a side-by-side comparison, the highest clean

FET nine/e preamplifier:



Thrashold founders Nelson Pass (right) and René Besné with the first Threshold preampiffier; the Model NS 10. The NS 10 contained advanced single-ended ultra class A and non-feedback technology which predated the present popularity of these techniques. Typically for Threshold, the 1977 introduction of this preampifier set state- of-the-art standards that are still valid today.

Extending its preamplifier tradition Threshold now introduces the Model FET nine/e

This new component provides cartridge gain plus full line level control facilities within a single chassis. Its design embodies advanced circuit concepts drawn from those of the ultra-high performance Threshold FET ten/e system. As a result the FET nine/e is able to provide a level of music reproduction that will impress the most critical of listeners.

The Fet nine/e demonstrates
Threshold's commitment to excellence with craftsmanship and finish
that stand as benchmarks for the
industry. All gain devices are
individually selected for breakdown,
gain, noise and linearity. Circuit
paths, connectors, and even
the front panel fastening hardware
is gold plated. Advanced circuit
topologies and superb metalwork
combine for flawless performance
and beauty that will endure over
yea's of rigorous use.

S/160 - S/250 STASIS power amplifiers

These new power amplifiers bring the purity of Threshold STASIS operation into consideration for systems previously restricted to conventional amplifier technology and construction.

Component selection and quality verification are similar in all respects with those applied to the more extravagant Threshold models. This allows the S/160 and S/250 to significantly outclass in linearity, dynamics, and reserves all other candidates for cost effective installations.



Presenting new Threshold components



Te

Your Authorized Threshold Dealer will be pleased to audition these exciting new Threshold components. For the location of your nearest Threshold dealer you may call 1 (800) 888 8055, or write inConcert, 12919 Earhart Avenue, Auburn, California 95603.

Threshold
More than audio excellence.

Threshold components are exclusively distributed by



division of Threshold Corporation The 801s sounded very clean on high-level organ bass, sending chills down my back. These systems can really rattle the windows!

burst output of the 801 at 125 Hz sounded rather anemic compared to the M907i's output.

To track down the cause of the power reduction, I first ran a peak input power test with direct connection to the woofer, which is shown in Fig. 15. This indicated that it was the crossover that was responsible for the power limitation. My early hunch about the low power handling was to attribute it to the protection circuitry in the crossover. Further investigation revealed that it was not due to the protection circuitry but rather was due to current limitations in one of the two high-value inductors in the low-frequency portion of the crossover network.

This was determined by simply bypassing (shorting across) each of the inductors in the woofer section of the crossover, one by one. The inductor in question is a ferritecored, 6.5-mH inductor that apparently was undergoing core saturation, B & W provided me with a very comprehensive replacement-parts manual and schematic set for the 801 that provided considerable help in the investigation (the inductor under discussion is labelled L6). Note that for typical program material with realistic crest factors played through power amplifiers of 150 watts or less, inductor saturation and resistor overheating should be no problem.

The other major peak-power limitation in the low-frequency range of the 801 was due to dynamic offset of the woofer. This primarily reduced the power handling in the range from 50 to 100 Hz. With high-level bursts, the outward cone displacement was quite prominent. Reversing the system input connections (polarity), of course, had no effect on the direction of displacement.

The upper curves of Fig. 15 illustrate the maximum peak sound pressure levels the system can generate at a distance of 1 meter on axis for the input levels shown in the lower curves. Also shown on the graph is the room gain of a typical listening room at low frequencies. This adds about 3 dB to the response at 80 Hz and 9 dB at 20 Hz. (See the Dahlquist speaker review in the August issue for more information on room gain.) Note that the external alignment filter has no effect on the measured peak input and output capabilities of the system. Only the characteristics of the system itself affect the measured maximum powers.

With room gain, a single system can generate healthy peak levels in excess of 110 dB in the critical low-frequency range from 25 to 100 Hz. A pair of these systems, operating with mono bass, will be able to generate higher levels by some 3 to 6 dB in this same range. The good low-frequency peak-power output capabilities of the 801 mean that a subwoofer is definitely not required.

Measurements of the external active high-pass alignment filter confirmed that it is a second-order high-pass filter with a Q of about 2. The filter exhibited a maximum gain of 5.7 dB at 207 Hz and rolled off at 12 dB/octave at lower frequencies. Its output impedance was resistive at about 100 ohms and clipped at about \pm 15 V into an open circuit. The filter had a unity mid-band gain, with a slight high-frequency droop of 0.6 dB at 20 kHz.

Use and Listening Tests

I have had the 801s for seven months, and they have been the primary reference standard that I compared other reviewed systems against. The main difficulty with doing the listening test on the 801s is that I can't now write, "As compared to my reference systems . . . thus and so," as I often do. As a result of this relatively long association, several descriptive terms come to mind in describing the sound of the 801s: Revealing, neutral, wide-range, great low end, smooth, effortless, loud, and clean.

Before I got to the listening part of this review, several use-related items need to be gotten out of the way. B & W provides a fairly well-done five-page instruction manual for setup and use of the 801s, divided into nine sections. Contrary to the title for Section 4, "The listening room and positioning your loudspeakers," hardly any information on actually positioning the loudspeakers is provided. Only general comments on listening-room acoustics, dimensions, construction methods, and the effect of furnishings are provided. The rest of the manual is devoted to such topics as unpacking, installation, amplification and control equipment, protection circuitry, accessories, and cables.

In the fit and finish department (yes, I do read automotive reviews), the first time I used a double-banana plug to make and break a connection to one of the systems, the rear terminal panel came off in my hands and was dangling only by its wires. This fortunately does not break the seal to the bass enclosure, because the mounting hole only connects to dead space under the cabinet. This terminal board is not held on by screws or other fasteners; instead, it is held on by hot-melt adhesive that apparently was not applied very liberally.

I also had a lot of difficulty in attaching (and keeping attached) my large spade-lugged Straight Wire cables to the input terminals of the 801. The terminals are not the usual five-way binding posts but are designed only to accept bare wire ends and can only be finger-tightened (if you can get your fingers into the cramped space!). Because I connect and reconnect the cables so often, I finally resorted to an external adaptor, composed of a large industrial-grade barrier-terminal strip connected to a double-banana plug by a 2-in. length of 12-gauge wire.

The woofer grille assembly is a circular framework constructed of 0.15-in.-diameter metal wire stock with grille cloth stretched tightly over it. Projections on the grille frame mate with rubber grommets in holes drilled in the woofer frame to attach the grille to the cabinet. When I removed and replaced the woofer grille for the first time, I inadvertently pushed a couple of the grommets into the woofer frame, thus preventing the grille from seating properly. This was due to misalignment of the grille frame, which prevented the projections from aligning properly with the centers of the grommets. I had to take time to fish the grommets out of the woofer frame with a small screwdriver. Needless to say, I now make sure the projections align with the grommets before seating the grille frame.

All listening was performed in my newly constructed listening room, which has dimensions of approximately 15½ × 27 × 8 feet. The room has normal living-room furnishings and a carpeted floor. Equipment used for listening included an Onkyo Grand Integra DX-G10 CD player, a Krell KSP-7B preamp, a Krell KSA-200B solid-state power amplifier, and Straight Wire Maestro interconnects and speaker cables.

Reduce vibration and achieve maximum sonic performance from your audio components with Allsop's new Sonic Enhancement Series

Allsop CD Plus Protective Stabilizers reduce CD jitter for the ultimate sound reproduction from your CD player.

NAVCOM™ Audio Isolators are ultra thin, NAVCOM™ component feet that isolate your sensitive audio equipment from sound degrading vibration. They're specifically engineered to reduce the transmission of unwanted vibration throughout the entire sonic spectrum. Allowing your components to process more pure

signals rather than distorted ones. Resulting in tighter bass,

d 15E

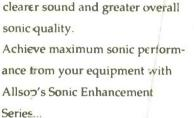


Allsop CD Plus Protective Stabilizers are unique bands that conform to the outer edge of your compact disc. They're made of NAVCOM™, a specially formulated material that absorbs unwanted vibration, helping to stabilize your disc. This stability allows your CD player's laser



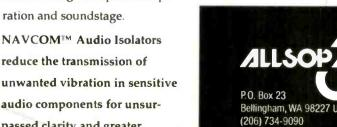
reduce the transmission of unwanted vibration in sensitive audio components for unsurpassed clarity and greater overall sound quality.

Enter No. 3 on Reader Service Card



0

... Music in its purest form,



Bellingham, WA 98227 U.S.A. 1-800-426-4303 FAX: (206) 734-9858 @ 1990 Allsop Inc.



The B & W 801's reliability and high output appeal to pros, while its accuracy, imaging, and wide, flat response lure audiophiles.

More recently, two other CD players were also used: Rotel's Model RCD855 and a Meridian Model 206. The systems were hooked up conventionally; I did not bi-wire them. The majority of my listening was done before the measurements were made.

Most of the listening was done with the 801s placed well out in the room, about 6 feet (1.8 m) away from the short rear wall and separated by 8 feet (2.4 m). This left a spacing of about 4 feet (1.2 m) from the side walls. The systems were aimed horizontally at my normal listening position so that I was on the midrange/tweeter axis of the system. I did not simply rotate the head assembly to achieve this aiming; I rotated the whole cabinet. Listening took place on the sofa, about 10 feet (3 m) away.

The majority of the listening was done with the castors installed on the bottom of the cabinet. This was purely a logistical convenience because I frequently have to move the systems in and out of my listening room. As stated earlier, I did not take the time to install the supplied Sound Anchor stands but did listen to the systems with the spikes installed. Listening with the spikes attached provided a subtle improvement in bass transient capability and level. but don't expect any large, night-and-day change in the sound of the system with this addition. In some situations, the spikes may actually increase the transmission of sounds through the floor and cause a form of bass pre-echo that could be quite objectionable. Make sure the surface that the systems are spiked to is quite stable and immovable.

Most listening was done with all the grilles on because the tweeter grille is not easily removed. Sometimes I would take the woofer grille off to check cone excursion on high-level bass passages.

The 801s sounded very clean at all playback levels, even with selections whose low-frequency content was at very high levels, such as the organ version of Pictures at an Exhibition (Dorian DOR-90117, recommended highly if you are into pipe organ music). The systems do such an excellent job on this CD that it sent chills down my back when listening to the second track. These systems can rattle the

windows when called on to do so!

I did listen to the Pictures CD again, after I had done the measurements, to try and find a selection that would trigger the dynamic offset behavior of the woofer. I found such a part on track 15 at 3:41 and 3:44, when the organ is played

Don Keele is an independent consultant with his own company. DBK Associates, and works primarily for Audio as Senior Editor for loudspeaker reviews. He is also a consultant to Crown International, a former employer, working with advanced TEF system development. While working at Crown, he was manager of software development and responsible for the software of the TEF System 12 Time-Delay Spectrometry analyzer.

Keele is a member and Fellow of the Audio Engineering Society and has presented and published papers on loudspeaker design and measurement methods. He holds a B.S. degree in electrical engineering and physics from California State Polytechnic, Pomona, and an M.S. degree in electrical engineering from Brigham Young University. He was the primary designer of Electro-Voice's HR series of constant-directivity horns and holds the patent. He also holds two patents on JBL's Bi-Radial series of constant-directivity horns.

all-stops-out during the finale; this caused the cone to displace outward significantly. To exhibit the phenomenon, the systems were played at a level of 92 dB ("A" scale, slow averaging), corresponding to 102 dB SPL ("C" scale, slow). as measured on the Simpson 886 sound-level meter at my normal listening position. The offset, however, did not cause any audible problems that I could detect. If any distortion was generated, it was masked quite effectively by the pro-

When played at high levels, the system dealt very effectively with the kick drum on the Sheffield Track and Drum CD (CD-14/20). On the Berlioz Symphonie Fantastique (Reference Recordings RR-11CD), the 801s created a very realistic soundstage from the complex orchestration. The bass drum in this selection was reproduced with excellent

weight and much authority.

The West Side Story medley from the National Symphonic Winds' Center Stage (Wilson Audiophile WCD-8824) was also re-created with a good soundstage and imaging. The systems' reproduction of the horns on this CD was particularly effective and very clean. The Bach harpsichord music on the CD of German Harpsichord Music ("K" Edition, Open Window OW 001, a German import) was very natural and clean, with the systems doing particularly well on the room sound and reverberation.

On pink noise, the systems passed the walk-around, stand-up, sit-down test-for checking evenness of coverage—with flying colors. Both side-to-side and up/down coverage were very good, with only small changes in timbre being noticed at the different listening locations.


On most selections, the effect of the external high-pass equalization filter could not be heard. Only on those selections that had appreciable content at very low frequencies could the filter be heard. With third-octave, band-limited pink noise at 20 Hz, the filter made a large difference in level. This signal also generated much chuffing air noise from the port when played at high level. With more conventional wide-band program material, the chuffing sounds were usually masked by the higher frequencies of the material. The systems were, however, reproducing 20-Hz fundamental signals better than many other systems.

The tonal balance of the 801s as judged on solo piano music was also quite good. I relied very heavily on the Dick Hyman Plays Fats Waller piano CD (Reference Recordings RR-33CD) for this evaluation. The Bösendorfer piano's power and weight came through very strongly on the 801s.

Arleen Augér's soprano singing voice on the Love Songs CD (Delos DCD 3029) was reproduced very smoothly, with naturalness and no trace of harshness (this is a great CD, very beautiful singing voice). The 801s do great on the piano on this CD also.

In conclusion, I am very pleased with the performance of the 801s; they are quite stellar in most of the areas I evaluated. It's been a pleasure having them available for serious listening. Some work still needs to be done, however, in controlling the dynamic offset behavior in the woofer and with overload problems in the crossover. If you are looking for systems in this price range, the 801s demand your serious consideration. I highly recommend them.

D. B. Keele, Jr.



THE EXP OF HYSTERESIS

"A generation later, transistor designs by such companies as avinson, Krel, and Threshold have gained my respect as being eminently musical despite their slicon hearts. To this list I can now add Kinergetics Research."

Dick Olsher
Stereophile Vol. 13, No. 1.

'Those audio 'aratics who want to be bombarded by jet p anes, barthquakes, thunderstorms and even atomic bombs would brobably not like the Kinergetics bound, but if they're searching for music, here is ar oasis." Lewis Lipnick Stereophile Vol. 10, No. 5.

- '..Kinergetics offers its purchaser more than a glimpse of what the best CD sound is all about." John Atkinsor Stereophile Vol. "3, No. 1.
- "...Kinergetics KCD-40 has become an integral part of my playback system. I recommend it very highly, especially to those who have hac monumental cifficulty coming to any terms with the CD format."

 Neil Levenson Fanfare, Jan/Feb 1990.

"Kinergetic's KCD-2D. . the first CD player to crack the Class 1 Sound barrier"
Peter Montcriaf
"International Audio Review",
Hotline #43-45.

We will continue to create improvements in areas of psychoacoustic that others have yet to discover.



6029 Reseda Blvd., Tarzane, CA 91356 £18/345-5339 • Faz: 3*8/609-8576

EQUIPMENT PROFILE



DENON DCC-8970 CAR TUNER & CD PLAYER

Manufacturer's Specifications Tuner Section

FM Usable Sensitivity: Mono, 14.8

50-dB Quieting Sensitivity: Mono, 20.3 dBf.

Alternate-Channel Selectivity:

S/N: 60 dB.

Capture Ratio: 2.0 dB. Image Rejection: 50 dB. I.f. Rejection: 110 dB. AM Tuner Sensitivity: 30 μV.

CD Player Section

Frequency Response: 5 Hz to 20 kHz, ±1.0 dB.

S/N: 90 dB.

Dynamic Range: 90 dB.

THD: 0.007%.

General SpecificationsOutput Voltage: 1 V.

Bass Control Range: ±10 dB at

Treble Control Range: ±10 dB at 10 kHz

Muting: -20 dB.

Loudness (Volume at -30 dB): +10 dB at 100 Hz, +8.5 dB at 10 kHz

Chassis Dimensions: 7 in. W × 2 in. H × 6¹³/₁₆ in. D (17.8 cm × 5 cm × 17.2 cm).

Panel Dimensions: 7% in. W × 2⁵/₁₆ in. H × ½ in. D (18.7 cm × 5.9 cm × 1.3 cm).

Weight: 3 lbs., 5 oz. (1.5 kg).

Price: \$700.

Company Address: 222 New Rd.,

Parsippany, N.J. 07054. For literature, circle No. 92



More and more manufacturers of car audio products are incorporating the same CD playback technology into their mobile components as is found in their better home CD players. A good example of this trend can be found in Denon's latest AM/FM/CD head unit, their Model DCC-8970. Though incorrectly dubbed a "receiver" (the unit has no built-in power amplifier), the DCC-8970 is in all respects a superbly crafted product.

The CD player section of the DCC-8970 uses Denon's eight-times oversampling, 20-bit digital filter followed by noise-shaping circuitry that moves residual noise out of the audio band and into the high-frequency regions, where it can be easily filtered out. Separate linear D/A converters are used for each channel. Mechanically, I found the player mechanism to be highly resistant to external shock and vibration—a "must" for car use.

The DCC-8970 employs four separate regulated power supplies: One for the transport, servo, and decoding cir-

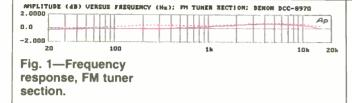
cuits; one for the digital filter and D/A converters; one for the analog circuitry, and one for the system control circuits. Analog circuits are isolated to prevent ground loops that can result in noise.

Convenience features of the CD section include random play, intro scan, repeat playback of the currently playing track, and bidirectional fast search from track to track or within each track. The tuner section has 24 station presets (18 FM and six AM), and its DORS II (Denon Optimum Reception System) continuously varies separation, high-cut filter action, and volume based on signal strength.

There are outputs for connection to front and rear stereo power amplifiers plus a front-panel mini-jack auxiliary input for another program source, such as a personal portable cassette player. This auxiliary input incorporates an isolation amplifier to prevent ground-loop noise that might result when a tape player is powered from the car's cigarette lighter jack. The DCC-8970 also features an interface that



The FM tuner's response was extremely flat, even more so than most home FM tuners and receivers.



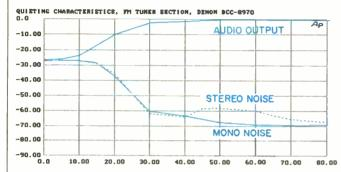


Fig. 2—FM quieting characteristics.

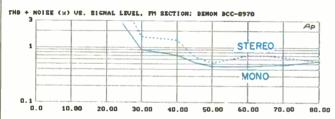


Fig. 3—THD + N vs. FM signal strength.




Fig. 4—THD + N vs. frequency.

mutes the audio system when a cellular telephone in the car is in use. The tuner and CD sections and all inputs have buffer amplifiers that isolate them from each other and provide constant low-impedance feeds for the volume control and following amplifier sections. As is true of so many car audio products these days, the DCC-8970 comes in a mounting shell so that the chassis itself can be easily removed to prevent theft.

Control Layout

Power on/off, volume adjustment, balance, and fader controls are all combined in a pair of concentrically mounted rotary knobs at the left end of the front panel. Pushing the


volume control turns the power on or off, while pulling this knob changes its function to channel balance. The small bass and treble control knobs can be popped out for adjustment and then pushed back to their recessed positions. Each has a well-defined detent at its "flat" position. A pair of pushbuttons beneath the tone controls serve as manual or automatic ("seek") tuning controls for FM and AM and as manual (within-track) or auto (track-by-track) search controls for CD play. For both tuner and CD, the manual or automatic mode for these buttons is selected by a small button just to their right.

The upper section of the panel is taken up by the CD slot and, to its right, an eject switch. Beneath the slot are a local/distant switch (that doubles as a repeat play switch during CD operation) and an FM mono switch (that doubles as a random play switch during CD play). Below these is a row of five switches for CD play/stop, tuner "Band," loudness, preset scan, and display mode (for track number or elapsed time for the current CD track). When in the CD play mode, the preset scan switch controls intro scan. Six numbered preset pushbuttons are arranged along the lower section of the front panel. To their right is the miniature auxiliary input jack mentioned earlier. During FM or AM listening, the display area at the right of the panel shows tuned-to frequency, stereo reception, status of the loudness control and the local distant/switch, as well as preset number selected.

Measurements

I measured the characteristics of the FM tuner section first. Figure 1 shows the frequency response of the FM tuner section to be extremely flat-more so, in fact, than that of most home FM tuners and receivers, which usually roll off by 1 or 2 dB at 15 kHz. Figure 2 is my usual plot of signal-tonoise ratio versus input signal level. As is typical of most car audio tuner sections, limiting was deliberately made somewhat more gradual than in a home tuner. In this case, it took some 30 dBf of signal input for the audio level (top solid curve in Fig. 2) to reach the -3 dB point relative to maximum audio output. At this signal level, there is no stereo effect. In mono, 50-dB quieting required 25 dBf of input signal, as against 20.3 dBf claimed by Denon. Signal-tonoise ratio for strong signals was just short of 70 dB in mono and 63 dB in stereo. Increasing signal strength beyond the standard 65-dBf measurement point resulted in a further increase in stereo S/N, to approximately 68 dB.

Figure 3 shows how THD + N varied with input signal levels. This plot also enables me to ascertain the usable sensitivity point, which turned out to be 25 dBf rather than the 14.8 dBf claimed by Denon. The usable sensitivity point in this DCC-8970 sample was determined more by the distortion level than by noise. This was evident because an unmodulated 25-dBf signal yielded a full 50 dB of quieting (Fig. 2), while a modulated signal of the same strength brought THD + N down only to the 3% point, equivalent to around -30 dB (Fig. 3). I suspect that slight misalignment of the i.f. section or the FM detector was responsible for this relatively poor usable sensitivity figure and the higher than expected THD levels. Even at 65 dBf, where noise was clearly not a factor in the reading, THD was 0.48% in mono and 0.7% in stereo.



Overwhelming envy could interfere with their listening pleasure when you play a few of your favorite tracks for them.

Your friends will remember the great sounding receivers we built back in the Sixties that reproduced the music of Clapton, Jimi Hendrix and The Doors. You can just imagine what our FM sounds like now with improvements such as balanced mixers and a MOSFET front end. A heavy duty power

supply, bypassable tone controls and a low noise motorized volume control help ensure the cleanest, most distortion free amplification whatever the signal source.

Because you demand that your receiver is your Audio/Video command center, we provide input jacks for CD, Phono, Video 1 and 2, Tape 1 and DAT/Tape 2. To enhance your home theater experience our engineers have added Dolby® Surround and a remote



control to harness all this power from the best seat in the house.

Yes, the RV-1340R does look expensive. That's because we haven't gone away from



an all-aluminum cabinet or cheapened the faceplate with seldom used features, instead we neatly concealed them behind a smoothly articulated fold-down door.

Too much for your friends to believe?

Well, we include a Certificate of Performance to verify that we test every unit to guarantee that they meet or exceed every specification.

Enter No. 32 on Reader Service Card

So after you've installed your Sherwood RV-1340R, cranked up the volume, and impressed your most critical friends with your sound judgement, please don't tell them how expensive it is.



INKEL CORPORATION 14830 Alondra Blvd., La Mirada, CA 90638

I measured an S/N ratio of 94.8 dB for the left channel and 93.4 dB for the right, both well above Denon's figure of 90 dB.

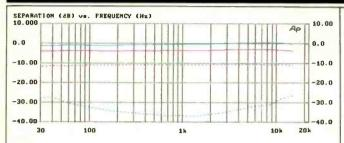


Fig. 5—Frequency response (solid curves) and stereo separation (dashed curves), FM tuner section. Note the effects of blending at low signal levels, as shown by the two middle curves.

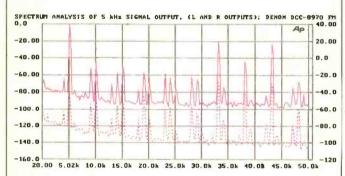


Fig. 6—Spectrum analysis of crosstalk and subcarrier products for FM stereo signal with one channel modulated by 5 kHz (solid curve) and the other channel unmodulated (dashed curve).

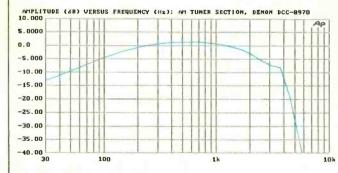


Fig. 7—AM frequency response.

The plots of THD + N versus frequency in Fig. 4 offer reasonably close confirmation of the readings obtained in Fig. 3. These plots also show that distortion levels were fairly uniform at all frequencies from 50 Hz to around 6 kHz. Mono THD measured 0.55% at 100 Hz and 0.48% at 6 kHz, and stereo THD was 0.9% at 100 Hz and 0.73% at 6 kHz.

Figure 5 shows separation for two levels of signal strength. For strong signals, separation was 37 dB at 1 kHz, 32 dB at 100 Hz, and 28.5 dB at 10 kHz, as shown by the distance between the upper solid curve and the lower dashed curve. When signal strength was reduced to 45 dBf, separation was no more than 7 dB at all frequencies of interest, as shown by the two middle curves. In other words, at that low signal level, the blending circuitry had almost caused the tuner to revert to monophonic reception in order to reduce background noise.

Figure 6 shows results of a spectrum analysis conducted with the FFT function of my Audio Precision System One test equipment. With a 5-kHz signal fully modulating one stereo channel, the solid curve shows the desired 5-kHz output reaching the reference level (0 dB), while other harmonic and spurious components are visible all the way out to the end of the sweep. Notice that the sidebands associated with the L - R difference signal (visible at 33 and 43 kHz) are only down about 20 dB with respect to the desired 5-kHz signal. Denon, like so many other car audio manufacturers, makes no attempt to filter out these components or the 19kHz pilot carrier component (also visible in the graph). The presumption, of course, is that no one will record from a car FM tuner, and since these subcarrier components are generally inaudible, there's no reason to filter them out. I have never been convinced of this, especially since many people can detect the presence of 19 kHz if it is attenuated by only 58 dB, as was the case here.

The dashed curve in Fig. 6 represents a spectrum analysis taken at the output of the unmodulated channel. Although it is not apparent because of the overlap of the two 5-kHz peaks, the cursor readout of the Audio Precision system showed me that separation at 5 kHz was really 40.5 dB. The diminished separation readings seen in Fig. 5 are actually the result of spurious harmonics and other components. Still, all of these harmonic-distortion and subcarrier components appear at the output of the unmodulated channel as well, with the 19-kHz residual output down by no more than about 43 dB in this case. (Use the right-hand scale to read levels for the dashed curve.)

Alternate-channel selectivity measured 68 dB, as against 70 dB claimed. Capture ratio was 3 dB, and the i.f. rejection value of 75 dB fell far short of the claimed 110 dB.

Figure 7 shows that the response of the AM tuner section of the DCC-8970 extended from 80 Hz to 2.3 kHz between -6 dB points. Apparently, Denon has not yet joined the growing list of manufacturers adhering to the new NRSC-1 Standards that mandate response to 7.5 kHz.

Turning next to the CD player section, I measured response using sweep signals available on my CBS CD-1 test disc. Results are shown in Fig. 8. The difference in output between the two channels in the midrange frequencies amounted to no more than about 0.6 dB. Since there was no difference in response between channels when I tested the



DPTIMUS LIVE IN CONCERT!

The performance you've waited for is powerful. Dynamic. Expressive. The instrument that brings performance to life is the Optimus® STAV-3200 stereo audio/video receiver.

You get 100 watts of pure power per channel for music that's alive with energy. Dolby Surround™ brings you dramatic "3-dimensional" movie theater presence. There's even a motor-driven master volume control, plus a wireless remote.

The Optimus brand is designed, crafted, and tested to the toughest quality standards in consumer electronics. It's technology that performs for you. Experience it today. Available at . . .

Radio Shack America's technology store

Dolby* Laboratories Licensing Corp. Power measured per FTC rule Enter No. 29 on Reader Service Card The CD section is so well isolated from the outside world that it takes almost a hammer blow to make it mistrack

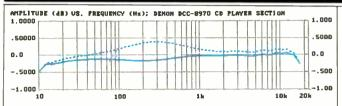


Fig. 8—Frequency response, CD section, for left channel (solid curve) and right channel (dashed curve).

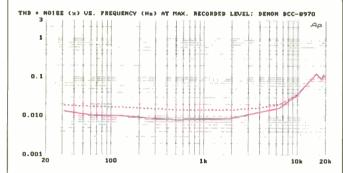


Fig. 9—THD + N (%) vs. frequency at 0 dB (maximum) recorded level.

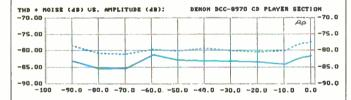


Fig. 10—THD + N vs. signal level at 1 kHz.

FM tuner section, I can't blame it on any component tolerances in the analog stages of the unit but must attribute it to the CD circuitry itself.

Figure 9 shows how THD + N varied with frequency. At 1 kHz, THD + N was 0.008% for the left channel and just over 0.013% for the right channel. Figure 10 is a plot of THD + N versus recorded level, with 0 dB corresponding to maximum recorded level. At this level, THD + N for the left channel was -82 dB, corresponding almost exactly to the reading of 0.008% obtained in Fig 9. The same held true for the right channel, since its reading of -77.5 dB corresponds to slightly more than 0.013%. There was no significant decrease in THD + N at lower recorded levels, indicating that

the post-D/A analog stages were not being overloaded at 0 dB. SMPTE-IM distortion at maximum recorded level was 0.021% for the left channel and 0.05% for the right.

To differentiate between the harmonic-distortion and the noise components observed in the previous tests, I ran a spectrum analysis of the output of the left channel while playing a 1-kHz test signal at maximum recorded level. Results are shown in Fig. 11. The major harmonic component is at 2 kHz and is at a level of -86 dB; several smaller harmonic components are visible at 4, 9, and 11 kHz. Calculating the square root of the sum of the squares of these harmonic components, I came up with an actual THD figure very close to the 0.007% claimed by Denon.

Using the "silent" track of the CBS CD-1 test disc, I obtained signal-to-noise ratios of 94.8 dB for the left channel and 93.4 dB for the right channel. Both figures are well above Denon's claimed 90 dB. A spectrum analysis of this residual noise reveals that much of the noise is at the low-frequency end of the spectrum (see Fig. 12).

Separation was considerably worse than I have been obtaining for most home CD players: 60 to 62 dB at mid-frequencies, decreasing at 125 Hz to 51.5 dB and at 10 kHz to 47.5 dB for one channel and 53.5 dB for the other. These results are shown in Fig. 13.

My major disappointment in the DCC-8970's CD performance came when I tested its linearity, or, to put it more correctly, its deviation from linearity. Figure 14 reveals the problems. Using undithered signals, deviation was off by nearly 5 dB at 80 dB below maximum recorded level. The deviation was greater when I tried to measure down to -100 dB, using the dithered signals available on the CD-1 test disc. At a level of -90 dB, the left-channel linearity was off by +7 dB while the right-channel deviation had already "run off the graph," which is calibrated to a maximum deviation of ± 10 dB!

Using the "better" of the two channels, results of the fade-to-noise test, shown in Fig. 15, confirmed these readings. This test did, however, reveal that dynamic range, applying the EIA Standard, was far better than claimed, or about 111 dB, while the EIAJ method yielded figures of only 83.6 dB for the left channel and 82.8 dB for the right.

My usual single-pulse test showed that the CD section of the DCC-8970 does not invert signal polarity. The only other electrical measurement made for the CD player section was a check of its clock accuracy. Using a 20-kHz test signal (actually, 19,997 Hz), I found that pitch was off by 0.014%. Middle A, having a pitch of 440 Hz, will therefore be reproduced at a frequency of 439.9384 Hz, just in case you are concerned about such minuscule deviations from "perfect pitch."

All that remained for me to test was the performance of the DCC-8970's preamplifier section, or, more specifically, the range of its tone and loudness controls. Tone control range is shown in Fig. 16. In my view, the bass control's range seems a bit excessive considering that not every car audio user is going to install hundreds of watts worth of power amplifiers. I have no problem with the 10-dB boost and cut values available at 100 Hz (they correspond to Denon's published figures). However, I am a bit troubled by the fact that output continues to rise instead of "shelving"

On FM, the DCC-8970's sound was notable mainly for its spaciousness; the Denon presented a wider sound stage than my reference unit.

below 100 Hz, reaching around 13.5 dB at 30 Hz in the maximum boost setting.

The action of the loudness control was likewise somewhat strange, as seen in the plots of Fig. 17. At a volume control setting of 30 dB below maximum, bass compensation is exactly + 10 dB, as claimed. Treble boost, however, is also about + 10 dB at the high-frequency end of the spectrum and continues to increase even further at super-audible frequencies. I have been emphasizing for some time that treble loudness compensation, if required at all (and most experts maintain that it is not needed), should be far less than this.

In view of the fact that Ivan Berger would be listening to this head unit in its "natural" car environment, I saw no point in conducting extensive listening tests in the "unnatural" environment of my lab and office. Yet I did want to check out the tracking stability of the unit when subjected to external vibration and shock. My tests can hardly be described as scientific, since they consisted largely of tapping the case of the DCC-8970 with ever-increasing ferocity. I am always amazed when I encounter a car CD player mechanism that is so well isolated from the outside world that it takes almost a hammer blow to cause it to mistrack. Such was the case with the Denon, and I was very pleased with its stability when subjected to this kind of abuse. As for the DCC-8970's performance on the road, I will be most eager to read Mr. Berger's comments concerning tuner sensitivity and CD player linearity. If his assessment is totally positive, it may well suggest that things are not nearly as critical to listeners in a car environment as they are in the quiet environment of a home listening room. That's a conclusion I have suspected for some time anyway! Leonard Feldman

Behind the Wheel

The DCC-8970 shows Denon's usual attention to ergonomics: The display is large and clear, and the control buttons are well differentiated by touch. I especially liked the sculptured up/down buttons at the lower left, which change radio stations or CD tracks, and the raised bars at the left edge of each of the six station-preset buttons. The only real lapse in human engineering was the near-universal one of putting more than five buttons in a single long row and making them identical. That's a neat-looking style solution (especially in CD players, where the long loading slot nudges the designer towards a horizontal layout), but it's not good design unless you make the buttons distinguishable by touch from each other—as Denon did with a shorter, four-button row just above. As our mothers told us all incessantly, just because everybody does it doesn't mean you have to. On the whole, however, the controls were very well laid out and the control functions quite well chosen.

Night illumination was very good. With the system off, the ends of the CD slot (though not the slot itself) glow, as do the display and a ring around the volume control. With the system on, the ring glows more brightly, and rings around the bass and treble controls turn on. The eject button looks as if it should light, but the one in my sample didn't. I would have liked better illuminated and larger legends on the subsidiary controls (especially preset scan, which I hit sev-

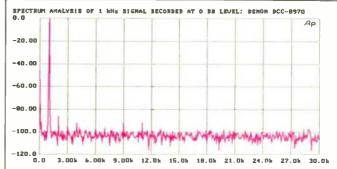


Fig. 11—Spectrum analysis of 1-kHz signal at 0-dB (maximum) recorded level.

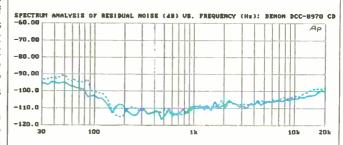


Fig. 12—Spectrum analysis of residual noise when playing "no-signal" track of test CD.

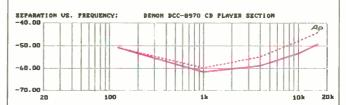


Fig. 13—Separation vs. frequency for left channel (solid curve) and right channel (dashed curve).

eral times by accident), but I understand the difficulty of providing them. The "DSP" legend on one button, incidentally, stands for display mode, not digital signal processing.

"This was one of the more straightforward CD/tuner units to install," according to Tony Igel of Stratford Sound Room in New York, who does all of my test installations. The leads are all marked very clearly, with contrasting black lettering on white plastic collars, and there are no outboard chassis aside from two small boxes (probably filters) in the power leads, each measuring only about 1 \times 1½ \times 2 inches.

As to FM performance, neither in the city nor the country did the DCC-8970 I road-tested (a different unit than the one Len Feldman used for his measurements) receive as many

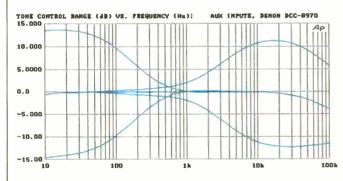
All in all, I found the DCC-8970 to be a good CD player and a decent FM tuner, packaged with Denon's usual ergonomic expertise.



TABE-TO-HOISE TEST
15.000
10.000
0.0
-120
-110
-100
-90.0
-80.0
-70.0
-68:0

Fig. 15—Fade-to-noise test for linearity deviation.

Fig. 14—Deviation from perfect linearity for undithered signals from – 80 to 0 dB and for dithered signals from – 100 to – 70 dB.



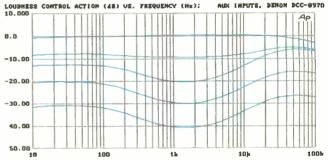


Fig. 16—Bass and treble control range.

Fig. 17—Loudness compensation for volume control settings from 0 dB (highest setting) to -40 dB.

stations as clearly as my Soundstream reference unit did. The Denon sounded more spacious, with a wider sound-stage, but did not sound as warm or clear as the reference did. Still, bear in mind that the Denon, with CD, costs only \$21 more than my reference unit, with tape, last sold for; Denon obviously put more of their efforts into the CD section than the tuner.

I didn't do much AM listening with the DCC-8970. Its extreme treble roll-off helped cut interference, but it also made the sound too dull for pleasurable listening. Car stereo manufacturers should realize that AM performance is far more important in car radios than in home units, but perhaps this is true only in this country—I note that good AM is most often found on Delco tuners, which are among the few still made here.


If the tuner was a disappointment, the CD section was, by and large, a pleasure, even though the Denon did not sound quite as clean as some other CD players I've used. This was most noticeable on some discs of soprano voices; the innate shrillness I could hear when playing these discs on home and other car systems seemed slightly exaggerated through the Denon. With all other discs, however, the sound was fine.

The Denon's CD section handled all but major bumps quite well; when a bump did mute it momentarily, it would soon pick up again from the spot where it had left off. It also began from its last stopping place when it was shut off (either by its own knob or by turning the ignition off). When it was removed from the car and reinserted, it would restart from the beginning of whatever track had been interrupted.

Pausing or ejecting the CD does not automatically turn the tuner on, which I find a blessing. You can, however, put the CD into pause at any point and turn the tuner on. If a CD is still loaded, you can resume play from tuner operation whenever you like.

All in all, I found the DCC-8970 a good CD player and a decent FM tuner, packaged with Denon's usual ergonomic flair.

Ivan Berger



OUR IN-WALLS WILL FLOOR YOU.

In the past the most carefully-planned home entertainment systems have been implemented using twenty-year old technology background music and paging speakers. Not so with the MTX In-Wall Loudspeaker Series. Our engineers were not satisfied with the cheap plastic frame speakers that evolved from car speaker systems. They were deter-

mined to design the best solid high fidelity In-Walls using home components. MTX In-Walls are home stereo systems adapted for In-Wall use, not car stereo makeovers. Now you can sit back and enjoy an exceptional performance and a complete system that looks, sounds, and functions better than anything you've ever experienced. And you can enjoy the extra space because you've eliminated monster speaker cabinets in your listening area.

Clean and accurate sonic performance. Wide dispersion. Life-like
stereo imaging. All from a small, inconspicuous
flush-mount speaker that blends with any interior.
The supplied templates make installation a breeze
and once mounted securely in the wall, the In-Walls
will actually make the wall stronger and more rigid,
improving the sonic quality of the system.

Choose a 6" or 8" two-way, or our 10" three-way system, the only 10" three-way system on the market today. Or the 10" subwoofer unit with a built-in crossover network. This model will give you astonishing bass performance and is compatible with other inwalls that lack bass extension. MTX has the right sound and fit for any place in your home.

And because MTX builds its own components, quality is a part of each MTX In-Wall. We back our MTX In-Wall speakers, as we do all of our loudspeakers, with an incredible 10-year warranty. Now you can add value to your home confidently.

For the MTX dealer nearest you call 1-800-223-5266, or write us at 555 W. Lamm Road, Freeport, Illinois 61032. When calling, please refer to ad number 10977.

Find out more about MTX In-Wall Loudspeakers. The sound that'll floor you.



TERK TECHNOLOGIES MODEL Pi² FM ANTENNA

Manufacturer's Specifications Amplifier Gain Range: -20 dB to +38 dB.

Twin-Tone Modulation Distortion: Less than 0.1% at 100 mV input.

Noise Figure: 1.5 dB.

Impedance: 75 ohms, adaptable to

300 ohms.

Output Matching Accuracy at 75 Ohms: SWR (Standing Wave Ratio) less than 1.2:1.

Operating Frequency Range: 88 to 108 MHz.

Pickup Pattern: Directional or omnidirectional.

Dimensions: 5 in. in diameter by 1 in. thick.

Price: \$79.95

Company Address: 56 Harrison Street, New Rochelle, NY 10801.

For literature, circle No. 93

It's been some time since I tested the Terk Technologies Pi indoor FM antenna, and when Editor Gene Pitts asked if I thought it might be worth testing the second generation model of that unique amplified indoor FM antenna (appropriately called the Pi2), my first reaction was that it probably was only a cosmetic change over the earlier design. Just to make certain that I wasn't being too cynical, I put in a call to Larry Schotz, the well-known designer who created the electronics for the original Pi antenna and who was also responsible for its redesign. Schotz assured me that the Pi2 had a lot more going for it than did the original Pi. Since I have never known him to exaggerate (when it comes to his r.f. designs, if anything, he tends to be too modest), I decided a test of the new design might be in order. In terms of its appearance, the Pi2 is about the same size as its predecessor-not much larger in diameter than a Compact Disc. Its size and shape make it possi-



ble to place the unit anywhere, even on top of your tuner, receiver or on the shallowest of shelf arrangements.

About the only physical difference I could detect between this model and the earlier Pi was a small foot on the rear of the circular antenna housing. near the top of the housing when the antenna is upright, in its directional receiving mode. When the Pi2 is laid flat for omnidirectional reception, it rests on this foot and the edge of the smartly styled built-in stand. I soon discovered, however, that this little supporting foot is also the knob of a control that varies the gain of the amplified antenna from -20 to approximately +38 dB. Why would you ever want to have "negative gain" (otherwise known

as a loss in signal strength) with an indoor FM antenna? I'm sure anyone who lives within a few hundred yards (or even a mile or two) of an FM station's transmitter can answer that. As my late mentor Murray Crosby used to say, under those conditions, "you can pick up the signal with a wet string for an antenna." There are times when so much signal is an undesirable thing, and that's when the counterclockwise setting of the little knob on the Pi² is welcomed.

Still, most purchasers of this little indoor FM antenna will probably choose it for its ability to amplify weak FM signals without adding noise, and it was with that purpose in mind that most of my tests were conducted. The circular

STAX Knows.

STAX knows how important your music is to you. So we design our electrostatic earspeakers with the idea of bringing you closer to the original performance in every way.

Our Lambda Signature is the benchmark earspeaker by which all other headphones are judged. The Signature employs the most accurate



acoustical transducer in the world today. That is why the Lambda Signature reproduces all of your music with perfection and grace.

STAX electrostatic transducers not only give the Lambda Signature a sound that is "next to none," but this design principle gives all our models a distinct sonic advantage over other headphones. They are comfortable, too – thanks to thoughtful ergonomic design.

So before you purchase just any headphone, think

about it. You're serious about your music. Go to a STAX dealer and enjoy it as never before – truly for the first time.



Pictured top: SR-Lambda Signature earspeaker with SRM-T1 Direct drive amplifier.

Center: SR-Gamma Pro earspeaker with SRD-7 Pro adaptor.

Bottom: SR-80 Pro earspeaker with SRD-4 adaptor.

Stax Kogyo, Inc. 20620 S. Leapwood Ave., Carson, CA 90746.



This Pi² carries the same price as the Pi antenna, yet runs rings around it in actual performance.

antenna rests in its horizontal position for omnidirectional reception or, optionally, it can be positioned vertically and oriented for best reception of weaker signals. A single 75-ohm shielded cable to the antenna provides operating power for the antenna and also carries the received r.f. signal back to the FM tuner or receiver. As was true of the earlier model, the Pi² comes with an impedance-matching transformer and with a separate power adaptor. If your tuner or receiver is equipped with a switched a.c. receptacle, the adaptor can be plugged into such a receptacle and will then only draw power when the tuner or receiver is turned on. However. even if you leave the a.c. adaptor plugged into a live receptacle at all times, it's not likely to affect your electric bill much, as the Pi2 consumes only a watt or so of power.

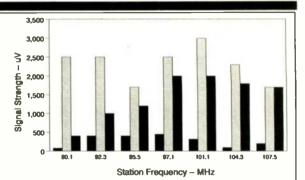
My tests consist of measurements and comparisons of the antenna against the performance of a standard indoor wire-dipole antenna. Once I've satisfied myself that the powered antenna actually increases signal levels available at the antenna input of a tuner, I subject the antenna to extensive use and listening tests. I'll have more to say about those tests shortly.

Measurements

To conduct the comparison tests, I mounted a simple dipole antenna on an outside wall of the lab, orienting it for best reception for station signals arriving from the west. (The lab is located almost 20 miles directly east of New York City, where most of the station transmitting antennas in my area are located.) Using a Blonder-Tongue Model FS-2 field-strength meter, I tuned in several signals with the dipole connected to the field-strength meter and noted their frequency and their signal strength.

Next, I connected the Terk Pi² antenna to the field-strength meter and tuned to the same frequencies as before, alternately orienting the Pi² for strongest signal when it was vertically positioned and also measuring signal strength when the antenna was mounted horizontally (flat on the test bench). The results, depicted in the bar graphs of Fig. 1, pretty well speak for themselves. For all of the signals checked, the Pi² outperformed the dipole, re-

Signal-strength comparisons. For each station, left-hand bar shows signal strength with standard dipole, center (shaded) bar shows results with Pi² in directional mode, and right bar shows Pi² in omnidirectional mode.



gardless of the Terk antenna's orientation. For one signal frequency (107.5 MHz), the horizontal (omnidirectional) orientation provided the same signal strength as I got from the vertical (or directional) orientation after I had aimed it for maximum signal strength. Table I shows the maximum improvement in signal strength, compared to the reference dipole, when the Pi² was oriented for greatest signal strength.

I checked back to my test results for the original Pi antenna and found that for those station frequencies common to both tests, results were consistently better with the Pi²—in some cases by as much as 6 dB or more.

Use and Listening Tests

As impressive as the lab results may be, the real proof of performance comes in the listening tests. FM performance is judged primarily in terms of signal-to-noise ratio, and if an amplified antenna adds as much noise as it does increased signal levels, it is worthless. The nice thing about this latest Schotz-designed circuit is that, while it amplifies the incoming signal, it


Table I—Increase in signal strength with Terk Pi² in directional mode, oriented for maximum pickup, compared to reference dipole.

Station Frequency,	Maximum Increase,
90.1	29.9
92.3	16.0
95.5	12.6
97.1	14.9
101.1	19.5
104.3	27.2
107.5	18.6

adds less noise than my tuner's frontend, so I get quieter results listening with this amazing little antenna than when using a passive dipole. (Editor's Note: Under worst-case conditions in mid-town Manhattan, I found that the Pi² was a touch noisier than a set of passive rabbit ears, that the Pi2's attenuator was effective in dealing with overly strong stations, and that antenna orientation wasn't a question with the Pi² because of the extreme level of multipath in my area.—I.B.) However. perhaps the most amazing fact about this new and much improved version of the Pi antenna concept is that it carries the same suggested retail price as the earlier model, yet runs rings around it in actual performance.

In my listening tests, with the Pi² hooked up to my reference tuner, I was able to log 48 usable signals, 45 of them in acceptably noise-free stereo. Since I am at a pretty good distance from most station transmitters, I found no need to turn down the gain of the amplifier stage to overcome overload conditions. I am fairly certain, however, that many users of the Terk Pi2 will find this "negative gain" capability to be a very positive feature. As in all my previous tests of indoor FM antennas, I am not suggesting that the Terk Pi2 can adequately replace a multi-element outdoor FM antenna. But as was true with the less formidable Terk Pi, for the apartment dweller who can't install such an outdoor antenna or even for the homeowner who prefers not to, the Pi² goes far beyond any similarly sized antenna that I've measured. Its small size should appeal to the less technically oriented members of the family, while its performance is sure to please the FM radio enthusiasts in the household. Leonard Feldman

Nº 29



Musical enjoyment, performance, reliability, durability, beauty, stability, compatibility, value, pride of ownership. Size, weight, heat, distortion, downtime, coloration, veiling, listening fatigue, consumer regret.




MEMOREX COMPACT DISC REPAIR AND MAINTENANCE KIT

Company Address: Memtek Products, P.O. Box 901021, Fort Worth, Tex., 76101.

For literature, circle No. 94

More than two years ago. Editor Gene Pitts sent me a crudely packaged CD repair kit which, he said, had been developed by Harald Schmid of West Germany. I was to try it out on some damaged CDs that would no longer play through, even on my best reference CD player. There was no shortage of such discs in my collection, so I decided to give the repair kit a try. I must admit, however, that when I first read the English-language instructions (rather poorly translated from the German), my skepticism increased. Included in the kit were four grades of sandpaper! They were labeled X (for the coarsest grade), 1, 2, and 3. For minor scratches, I was to start with the number 2 sandpaper, first moistening the scratched area of the CD with a few drops of water. I was then to proceed to sandpaper number 3, with sanding motion applied at a different angle from the back-and-forth motion used with the coarser sandpaper. This was to be followed by an application of a special polishing fluid, supplied in a small packet similar to those towelette packages we are sometimes given on airplanes. The polishing was to be done using a special yellow cloth, with the cloth moved in a straight line, back and forth, until, all evidence of the preceding sanding steps was gone. After polishing, the CD was to be washed with warm water and dried by dabbing it with a lint-free paper towel or tissue.

I wanted to make the test as tough as possible, so instead of trying to repair a minor scratch, I deliberately put a major scratch into the surface of a CD that I hadn't cared too much for in the first place and was ready to sacri-



fice to the cause of scientific research. For a scratch this serious, the instructions told me to start with sandpaper X, followed by sandpapers 1 through 3 in that order. Before I even began the repair, I wanted to make sure that this damaged CD would not play on any of the machines I had on hand. It didn't! Then, fully convinced that this was another "magic kit" that would fall far short of expectations, I grudgingly but carefully followed the instructions.

To my utter amazement, when I was finished, not only was there no evi-

My skepticism about this CD repair kit turned to complete enthusiasm as I began to repair several other damaged discs.

dence of the deep scratch on the surface of the disc, but it played through the section that had been scratched even on the most inexpensive portable CD player that I had on hand (a player—I might add—that mistracked and muted when asked to play through even the most minor, almost invisible

surface scratches). My skepticism turned to complete enthusiasm as I proceeded to repair several other damaged discs.

Since that test nearly two years ago, I have been inquiring of Editor Pitts as to whether the repair kit was available in the U.S. All that time, Mr. Schmid kept seeking proper distribution of the product and now, happily, Memorex is the winner. All of us who own treasured CDs that have become useless because of accidental scratches are winners as well. Memorex has retained all of the elements that were in the original kit, now nicely packaged in a CD "iewel box," with enough material to repair a dozen CDs. As an added attraction, they've also included packets of cleaning solution for those discs that merely have accumulated finger prints, oil stains, or other dirt on their surfaces. The only other change from the original kit that I noticed was the fact that the English instructions were now easier to understand! Oh ves, the suggested retail price of the Memorex kit is \$14.95. That's a lot cheaper than having to replace 12 damaged discs with new ones. Leonard Feldman

ANNOUNCING THE BRYSTON TWENTY YEAR WARRANTY

For over a quarter-century Bryston has been committed to designing and producing audio products with musical accuracy, reliability and value as our primary focus. It is widely known that Bryston's policy on the warranty of our products has always been extremely generous if ever required. To further enhance our long term commitment Bryston is instituting a 20 year warranty program as of January 1st, 1990. This, as far as we know, is a first in our industry and as such will further demonstrate our continuing dedication to our products and customers.

Musical accuracy is reflected throughout all Bryston power amplifiers. This includes the necessity for wide-band transient accuracy, open loop linearity ahead of closed loop



Bryston 10B electronic crossover

specifications, and power supply design as an integral part of the overall sonic and electrical performance of a power amplifier.

We have found that a simple carbon film resistor can contribute more static distortion to a signal than the entire circuitry of the amplifier.



Bryston 12B pre-amplifier

We discovered that some parameters of transistors must be controlled as much as 100 times more closely before their contribution to audible distortion is rendered negligible.

Each of the steps or stages in every Bryston amplifier, from the input section to the output section, without exception, are designed to optimize the musical experience. Bryston takes very seriously the correct functioning and long term reliability of its products.

This new twenty year warranty is also retroactive. It includes all audio products previously manufactured and sold under the Bryston name. This warranty is also fully transferable from first owner to any subsequent owners.

Bryston has always been dedicated to designing and producing audio power amplifiers, crossovers, and pre-amplifiers that deliver uncompromised performance, outstanding reliability and exceptional value. We believe our new 20 year warranty is one more example of our continuing commitment to this ideal.

Bryston Marketing Ltd.
Tel: (416) 746-0300 Fax: (416) 746-0308
Brystonvermont Ltd. Tel: 1-802-223-6159

CLASSICAL RECORDINGS

FAMILY BUSINESS



C.P.E. Bach: Cello Concertos. Anner Bylsma, cello; Orchestra of the Age of Enlightenment, Gustav Leonhardt. Virgin Classics VC 7 90800-2, CD; DDD; 70:11.

In two generations, the Bachs covered three generations of composers. Papa Johann Sebastian was, of course, a (nay, the) towering figure of the high baroque. His youngest son, Johann Christian, 3½ years younger than Haydn, was a composer of the classic school. He learned his trade at his father's knee until he was 15, when J.S. died. He then moved in with his older half brother, from whom he also learned, before moving on to Italy to complete his musical education.

That half brother, Carl Philipp Emanuel Bach, was of a distinctly different generation from either: His was the era of the enlightenment. Indeed, the most important period of his life was spent as a resident accompanist and, less importantly, composer to that most enlightened of monarchs, Frederick the Great of Prussia. The duties demanded of the accompanist by the flutist/king were sufficiently onerous that

Bach had already begun seeking another post by the time these concertos are believed to have been composed, in the early 1750s.

The disc's excellent notes by Mark Audus point out that it is unknown what instrument may have appeared as solo in the original scores of these concertos, since several versions exist. The only extant autograph is that of the cello version of the A major—the first of the three as presented here. Nor is it known for whom they may have been written, though Audus presents a reasonable hypothesis. But that one autograph gives particular legitimacy to the cello versions. In any event, arrangements were hardly disparaged two centuries ago the way they are now.

As a child of the humanist enlightenment, C.P.E. was not given to anything like his father's cosmic spirituality. The contrast and drama in his music are of an altogether neater, more self-contained sort. And the material is handled with professional craftsmanship, if not with anything that smacks of genius.

Gustav Leonhardt leads the proceedings with a stylish hand; one would expect no less of him. The Or-

chestra of the Age of Enlightenment plays with little vibrato and much security. (Of particular interest to specialists, the booklet lists the provenance of each instrument.) Anner Bylsma, by contrast, allows a touch of Romantic sentiment to creep in from time to time. The disparity is not disturbing, however, and his more personal style helps keep his somewhat woolly cello sound out in front, clear of the accompaniment's clean cutting edge.

The recording, which was made in All Saints' Church, in Petersham, England in November of 1988, preserves very accurately the perspective of hearing a performance from, perhaps, the third row in such a space. The band is near but surrounded by plenty of reverberant space. The space is so live, in fact, that the engineers evidently had a problem with the pauses between movements. This is noticeable particularly after the A major concerto's opening allegro, where you can hear the "air" being closed down for several seconds. Since this destroys the illusion of continuous performance, it is regrettable—particularly when the engineering is otherwise immaculate. Robert Long

Giuseppe Taddei Singt Arien und Lieder. Giuseppe Taddei, baritone; Orchestra of the San Carlo Theatre, Ugo Rapalo; The Gian Stellari Orchestra.

Preiser 90020, CD; AAD (mono); 70:39.

Taddei was a fine singer with an engaging personality, but he was not a great international star. Preiser, which is among the most impressive of independent labels specializing in the reissuing of "old" records on CD (or, formerly, LP), has combined groups of arias and Neapolitan songs to create this souvenir. As far as I can tell, they've done a fine job with it, and the arias include only a very few hackneyed numbers.

That half of the recital begins with "Ah per sempre" from I Puritani (Bellini) and "Vien, Leonora" from La Favorita (Donizetti), continues with a Verdi group ("Eri tu" from Un Ballo, "O Carlo, ascolta" from Don Carlos, and "In braccio alle dovizie" from I Vespri Siciliani), and concludes with three veris-

mo excerpts, from Andrea Chénier (Giordano), Adriana Lecouvreur (Cilea), and L'Arlesiana (also Cilea). Taddei sings some of them in rather roughand-ready fashion, but his hearty, unfettered style is very agreeable.

The songs suffer from rather overblown accompaniments, however, and Taddei's habit of pushing the final note to punctuate the end is more obvious here than in the arias. Again, he's

hearty and agreeable.

But what of the provenance of this material? The only clue is a line on the back cover containing a vague allusion to PolyGram Records. The notes (in German only) in the one-sheet "booklet" state coyly that solo recordings of Taddei are few and far between (he appeared almost exclusively in complete opera recordings) but leaves it at that. There is quite audible hiss, which could actually be surface noise from those superbly quiet postwar 78s from Deutsche Grammophon, or it could be from the master tapes from a pair of LPs. I just can't tell. The consistency of the sound within each half argues in favor of LP originals; the rather boxy orchestral sound at times argues in favor of an earlier date.

If Preiser is going to retain its place as an important supplier of such material, it will have to become more fastidious in its documentation. For one thing, it will have to avoid the appearance of conning the public into buying such mono CDs on the assumption that they are modern recordings. This one certainly is not.

Robert Long

Reubke: Sonata for Organ in C Minor, "The 94th Psalm"; Sonata for Piano in B-Flat Minor. Jean Guillou, piano and organ.

Dorian DOR-90106, CD; DDD; 49:50.

Julius Reubke's famous C-Minor Organ Sonata, "The 94th Psalm," has been a dramatic display piece for organ virtuosos for many years. This Dorian CD combines the sonata with a Reubke piano sonata, which is not of the musical caliber of the organ work and is best regarded as an adequate "filler" on this disc.


Organist Jean Guillou provides a dazzling performance of "The 94th Psalm," showing off his mastery of registration and emphasizing the orches-


tral elements of the work. He is aided by the truly awesome organ sound captured by engineer Craig Dory. The organ is a huge Aeolian-Skinner instrument housed in Trinity Church in New York City. The church has a reverberation time of about 3.5 seconds, but even rapid passages do not evolve into an amorphous wash of sound. This organ has a particularly impressive pedal division: The Untersatz, Violone, and Contra Bombarde each have a dozen 32-foot-long pipes! The 16-Hz fundamentals of these pipes are accurately recorded, and if you have the requisite loudspeakers and amplifiers capable of reproducing these frequencies, their seismic output will rock the foundations of your listening room! Add to this all the other resources of this great organ, including some extremely brilliant, high-intensity trumpet stops, played "en Chamade," and you will hear sound of immense power and majesty. For organ afficionados, this CD is a must! Bert Whyte

Liszt: The Piano Concertos; Dohnányi: Variations on a Nursery Song. Budapest Festival Orchestra, Ivan Fischer; Zoltan Kocsis, piano. Philips 422 380-2, CD; DDD; 60:37.

Young Hungarian pianist Zoltan Kocsis might well be the reincarnation of Franz Liszt in his exciting and tem-

pestuous performances of Liszt's two piano concertos.





This is piano virtuosity in the grand Lisztian manner, with the flamboyant and extravagant scoring of these piano concertos played with the florid embellishments and fustian bravura needed to convey their essence. Kocsis has technical security, quicksilver responsiveness, and clean articulation even in the most intricate passages. Ivan Fischer provides a most sympathetic accompaniment with the Budapest Festival Orchestra.

To make this CD even more attractive, Kocsis provides a brilliant reading of Ernst von Dohnányi's great "fun piece," his "Variations on a Nursery Song." From its portentous large-scale orchestral introduction and the quoting of the nursery theme on the piano (based on "Twinkle, Twinkle, Little Star"), through the 11 delightful variations covering a wide gamut of musical styles and textures to the wonderful complexities of the fugal Finale, this is a most ingratiating work.

Ernst von Dohnanyi was the grandfather of Christoph von Dohnanyi, the current conductor of the Cleveland Orchestra. I recorded the elder von Dohnanyi in some Beethoven piano sonatas and his own "Ruralia Hungarica" in Everest's studio in Bayside, New York, in 1960. Three days after the sessions, he died at age 83! Fortunately, his music lives on in this splendid recording.

Throughout this CD, the sound is exemplary, always clean, clothed in a warm ambience, and with just the right balance between piano and orchestra.

Bert Whyte

In these two new works, John Adams attains a level of intensity matched by only a few of his contemporaries.

Adams: "The Wound Dresser"; "Fearful Symmetries." Sanford Sylvan, baritone; Orchestra of St. Luke's; John Adams, conductor.

Nonesuch 792182, CD; DDD; 47:09.

How long since a new work by a contemporary composer moved you?

A quotation from John Adams in the accompanying leaflet sent me back to Ernest Jones' three-volume biography of Sigmund Freud, where he reports a four-hour psychoanalytic stroll Gustav Mahler took with Freud in Leyden in 1908: "In the course of the talk Mahler suddenly said that now he understood


why his music had always been prevented from achieving the highest rank through the noblest passages, those inspired by the most profound emotions, being spoilt by the intrusion of some commonplace melody. His father, apparently a brutal person, treated his wife very badly, and when Mahler was a young boy there was an especially painful scene between them. It became quite unbearable to the boy. who rushed away from the house. At that moment, however, a hurdy-gurdy in the street was grinding out the popular Viennese air 'Ach, du lieber Augustin.' In Mahler's opinion the conjunction of high tragedy and light amusement was from then on inextricably fixed in his mind, and the one mood inevitably brought the other with it.


Now listen to Adams: "Only recently have I noticed an odd fact about my work. It seems to alternate between two opposing polarities: Along with every dark, introspective, 'serious' piece there must come the Trickster, the garish, ironic wild card that threatens to lose me whatever friends the previous composition might have gained.... 'The Wound-Dresser' seemed to flow directly out of 'Fearful Symmetries.'

...It's more like being engaged in a kind of psychic balancing act, dark alternating with light, serene alternating with jittery, earnest alternating with ambiguous."

"Fearful Symmetries" (which has nothing to do with William Blake's "Tyger") chugs along like an occasionally jazzy dynamo, with saxophones, synthesizer, and other instruments seemingly improvising against an implacable ostinato background; Graham Greene would have called it an "entertainment." It amuses and intrigues the listener, but for musical importance it can hardly hold a candle to "The Wound-Dresser," the most affecting piece of music to come my way in a long time.

One would not expect Adams, a family man, to empathize so sympathetically with the emotions that almost pulled Walt Whitman apart as he ministered to wounded young Civil War soldiers (and which he recorded in "Drum Taps"), but he has infused this concert aria (19:06) with an almost excruciating poignancy. As Sarah Cahill writes in her exemplary commentary, "Critics





Buy a round of Chivas for your friends in our complimentary holiday tin.

Visit your retailer or call 1-800-238-4373 to send a gift of Chivas anywhere in the U.S. Void where prohibited.

Imai and Goldsmith infuse these works with joy, while balancing the resignation and taut playing required by the sonatas.

have already noted its relevance to the issue of AIDS, and we will all feel personal resonances when hearing the poem to Adams' setting. While he was working on this piece, his own father was dying of Alzheimer's disease and his mother was devoting her life to vigilantly caring for him. 'I was plunged

into an awareness,' remembers Adams, 'not only of dying, but also of the person who cares for the dying. The responsibility is tragic and also incredibly exhausting, and the bonding that takes place between the two is one of the most extraordinary human events that can happen—something deeply

personal of which most of us are completely unaware."

John Adams' music, performed to perfection here, makes all of us aware—and with an intensity few composers today have attained. "The Wound-Dresser" gives rise to the hope that John Adams, now 43 and already imposing, may with time develop into a great composer. Paul Moor

Brahms: The Two Viola Sonatas; Two Intermezzi; Capriccio. Nobuko Imai, viola; Harris Goldsmith, piano. Stradivari Classics SCD-6097, CD; DDD: 52:13.

This is gorgeous music that has not yet been overrecorded. If you do not know these two sonatas, originally written for clarinet and later scored by Brahms for viola (and less successfully for violin), you have a rare treat in store.

The viola poses problems as an instrument. To obtain the best sound, its range and tuning actually call for an instrument of great size, such as Ritter's viola alta of the 19th century or the viola pomposa of Bach's time. Today, these are uncommon instruments. The standard viola is still a sizable member of the violin family and is about as big as an under-the-chin instrument can be and remain playable. In less than capable hands, it's an embarrassment. Nobuko Imai, one of the top players of her instrument, is not only technically impeccable but musically insightful and possessed of the sort of lyricism absolutely necessary in Brahms.

Pianist Harris Goldsmith, well known as a tart-tongued and perceptive music critic, is far more than a sometime pianist. Here, his way with Brahms is totally convincing and conveys a deep understanding of this heartfelt idiom. To Imai's supple, warm playing of the alto part, he brings a substance and conviction completely free of mannerisms and idiosyncratic notions. This is about as honest and rich Brahms playing as you will find on record. Given that these sonatas are Brahms' final chamber music, there is a special quality to be evoked. (These works were composed after a return from a self-imposed withdrawal from public life-self-imposed because Brahms thought he had no more music to







PHILIPS

Robert Shaw's dozens of big choral performances now set the norm from which other performers may deviate, but only at their own risk.

write.) Imai and Goldsmith infuse these works with joy while balancing the resignation and taut ensemble playing required by the sonatas. Goldsmith is both reflective and clear-eyed in the two very late Intermezzi for solo piano (Op. 116, No. 4 and Op. 118, No. 1). The Capriccio (Op. 76, No. 2) dates from 1878, and, says the pianist in his fine notes, "the charmingly treacherous piece bounces along in the fashion of one of the 'Hungarian Dances.'

Veteran producer and engineer Max Wilcox recorded the sonatas in 1983 and the three piano pieces in 1988. As one would expect of a man of his caliber and experience, the piano sound in both sets is superb and consistent. The American Academy of Arts & Sciences, in New York City, provides a quiet, generous acoustic backdrop for the music on this excellent disc.

Christopher Greenleaf


Vivaldi: Gloria; Bach: Magnificat. Atlanta Symphony Orchestra, Robert Shaw; Dawn Upshaw, soprano; Penelope Jensen, soprano; Marietta Simpson, mezzo-soprano; David Gordon, tenor; William Stone, baritone.

Telarc CD 80194, CD; DDD; 56:15.

Robert Shaw, the celebrated ex-boy wonder of American choral music and the inventor of the "chorale," is now an amiable gray-haired leader of a medium-city symphony and its associated chorus, tapping for its audiences a reasonably large if yeasty cultural megalopolis around the big Georgia city-where he can do the Shaw "thing" to knowledgeable musical listeners and at the same time make CDs with a sympathetic and affluent record company, Telarc. Result: Shaw is doing up the entire big-piece standard choral repertory (American division) in dozens of CD performances that are precisely, and benignly, as standard as the works themselves. Not exactly venturesome. But worthwhile in a highlevel standard way.

The quantity of output is astonishing-I can only write a sort of omnibus guide and review for all of them, stemming from the two particular works above. Shaw has done, for instance, all the Requiems from Mozart to Duruflé via Verdi, Brahms, Fauré and more; also the large masses: Beethoven Missa Solemnis, Bach B minor, and Mozart C minor, as a matter of course; also, needless to say, Messiah. And with these whopping biggies, much of the ancillary—practically all of it—from Borodin's "Polovtsian Dances" to Orff's "Carmina Burana," Stravinsky's "Symphony of Psalms," Hindemith's "When Liliacs ...," the shorter heavy Brahms pieces, and on. You name it, Shaw's taped it. Or is in the process. Sort of a recorded encyclopedia of big-chorus music with solos and orchestra.

It isn't easy to evaluate this present mature Shaw. Standard is the best word, and in numerous ways this is not




Rt. 202, Box 117 Hollis, ME 04042 TEL. (207) 929-4553 FAX (207) 929-4271

NOW PLAYING AT NEWSSTANDS EVERYWHERE

Finally, there's a magazine devoted entirely to Home Theater. AUDIO'S GUIDE TO SURROUND SOUND gives you page after page of the components that are making Home Theater the most exciting entertainment concept since the compact disc. Whether you're starting from scratch, adding to an existing system, or on a tight budget, AUDIO'S GUIDE TO SURROUND SOUND has the facts & figures you need. Only \$2.95 on newsstands everywhere.

AUDIO'S GUIDE TO SURROUND SOUND:



The Home Theater Experience

Can't wait to get the Issue? Call this toll free number to order your copy direct.

1-800-345-8112

In Chandos' Ravel and Fauré recording, the excellent piano sound is well served by excellent hall acoustics.

at all derogatory. His conducting is precise, the music well tailored and rehearsed, beautifully controlled, the chorus accurate and indefatigable, just that Shaw-ish combination of "amateur" blending and professional exactitude that he originated in his Collegiate Chorale so many years ago. His

tempi are right and never disturbing. very much of today, the externals are up-to-date (harpsichords, etc.) if not exactly pioneering—an excellent continuo section, for example, in this recording of Vivaldi and Bach.

And yet nothing is really penetrating or profound. It is all very smooth and well oiled, but not inspired. Nor taut. where tightness means musical communication in-depth. His soloists are strictly of the current standard popular sort for these big works, with no apparent thought as to what more could be done for a deeper, more affecting vocal impact. Standard all the way-to the usual American heavy vibratos and, without exception, each and every high note belted out at top volume. Is this right, for Vivaldi or for Bach? It may not be right, but it is standard 1990, and that's Shaw.

Would a more profoundly inspired, even controversial, penetration of the music be preferable? Yes and no. Shaw certainly sets the norm from which others may deviate, plus or minus, at their own risk.

Ravel: Concerto for Piano in D (left hand); Concerto for Piano in G; Fauré: Ballade. Louis Lortie, piano; London Symphony Orchestra; Früh-

Chandos CHAN-8773, CD; DDD;

beck de Burgos, conductor

Edward Tatnall Canby

Sound Mathematics. Low stray

magnetic field transformers



High energy storage capacitors





High gain wide bandwidth J-FETs

Sonic Excellence



Sound Mathematics is the use of superior quality components, in rozative sinca to des gn, and hand built craftsmanship resulting in sonic excellence. Haffer products employ high gain, wide bandwidth J-FETs with vacuum tube characteristics. The power supplies utilize low stray magnetic field transformers and high-energy storage capacitors for massive power reserves. In the Haffer tradition our amplific susclaie of MCSFET output devices to deliver the midrange clarity and musicality of tubes with the improved bandwidth and speed of transistors.

Pura. Refined. Natural...The Hafler SE100 J-FET Preamplifier, SE130 AM/FMT.mes. SE150 CD Player, SE120 and SE240 MOSFET Amplifiers represent the new line of Hafler products. We await your listening evaluation of Hafler's SE senies components. Sonic Excellence at an affordable price.

For More Information



Ravel's two great piano concertos are well served on this Chandos CD. Pianist Louis Lortie offers readings of the "Left Hand" and G major that are taken at a somewhat slower pace than usual, but he concentrates more on the dynamic contrasts, rhythmic expression, and tonal colors of these works. De Burgos is always comfortable with French music, and his accompaniment is entirely convincing.

Chandos rarely gets to use Walthamstow Town Hall as a recording venue. Here they make the most of the opportunity, with the piano just slightly forward of the orchestra, both well projected, with plenty of presence in the warm acoustics. The opening low-level contrabassoon and low strings of the "Concerto for the Left Hand" are very clean, and the subsequent rolling fortissimo bass chords of the piano introduction have huge sonority. Throughout, piano sound is bright and cleanly articulate. The Finale of the G major concerto is exciting, with its jazzy scoring evoking echoes of Gershwin.

The Fauré piece is an odd filler but an interesting contrast to Ravel's sophistication. Bert Whyte Tara Labs presents the most phenomenal breakthrough in audio cable history. Presenting the Temporal Continuum, a speaker cable which produces results that appear to be magic. With a simple adjustment to the patented Temporal Controller, you can optimize the damping ratio between the amplifier and speaker without affecting the musical signal.



A revolutionary transformation in speaker cables.

With the Temporal Continuum, you don't have to be a wizard to extract the sonic potential now lurking unexploited within your system.

Now You Hear It. Now You Don't.

Control your own musical pleasure. Sit back and enjoy the only speaker cable which can optimize your amplifier and loudspeakers. Or experiment. Vary the sound from technically accurate to musically entertaining, and be assured, no matter what components you may own now or in the future, the Temporal Continuum will allow you to interface them in perfect harmony. With its spellbinding capabilities, the Temporal Continuum may truly be the last speaker cable you will ever need to buy. The Temporal Continuum comes with a Lifetime Warranty and an Instructional Demonstration Compact Disc.

Call TARA LABS for the dealer



ROCK/POP RECORDINGS

a.k.a. EAST LOS ANGELES



The Neighborhood: Los Lobos Slash/Warner Bros. 26131-2, CD; AAD: 45:23.

Sound: A

Performance: B

It's a beautiful day in the barrio So it's painted in Los Lobos' latest album, a country-meets-southwest ode to the simple things—you know: Love, family, romance, babies swinging in our arms, and weekends spent dancing the "Georgia Slop." That the music and lyrics are tough, sincere, and only vaguely sweet is a telling sign that the picture comes from a life that these guys know well, one that isn't tainted by stereotype even in the crack-dusted title track about the neighborhood's poor and haunted.

It doesn't hurt that the The Neighborhood also brims with guest performers like John Hiatt, Levon Helm (providing substantial vocals on various songs), and drummer Jim Keltner (on just about every cut here). They help give the album a hard-edged sound without adding unnecessary grit. These are, for the most part, rowdy life-affirming songs of celebration and longing, which could have easily gone wimpy on one hand or angst ridden on the other. The balance isn't always perfect-you get lyrics about "turning my night into day" and the occasional dose of instrumental syrup-but there's a solidity here that feels good.

That's evident right from the first track, "Down on the Riverbed," a folk-tinged but dark and ominous song in a minor key. The lyrics abound with nature imagery, and the accompanying rhythm is as driving and inexorable as a thunderstorm. When they uptempo the rhythm even more—as on the rambunctious swing tune, "Georgia Slop," and the rave-ups, "I Walk Alone" and "Jenny's Got a Pony"—well, it's party time.

Los Lobos, true to form, remains big on such traditional Latin American instruments as the guitarrón (an immense guitar), the huapanguera (a large guitar with eight to ten strings), the jarana (slightly smaller than a regular guitar), the requinto jarocho (even smaller), the ukulele-like tiple, and the Japanese koto guitar. The band also employs a smattering of traditional Spanish percussion. Except for the lovely, largely acoustic "Emily," on which Levon Helm plays mandolin, The Neighborhood, like the band's previous albums, nestles these traditional elements within a solid rock/pop framework that lets them breathe and play and have fun without turning this into a PBS documentary. In fact, "Angel Dance," a sort of hip nursery rhyme, sounds inspired by Jamaican ska of all things, and the guitar line in "Deep Dark Hole" is as twangy as in any good country song. Throughout the album, the playing is tight, precise, and unshowy, but with well-placed flourishes—clean, real clean.

About the only clunker in the whole package is, sad to say, "Little John of God," a well-meaning but treacly ode to, apparently, an autistic child. (It's dedicated to the kids of the St. John of God School for Special Children, in Westville, N.J.) Nevertheless, this is one Neighborhood I'd be glad to hang around. Frank Lovece

Goodbye Jumbo: World Party Chrysalis/Ensign F2 21654, CD; AAD; 53:36.

Sound: B+

Performance: A

Welcome to 1968!

Karl Wallinger, the force behind this project, released his first World Party album almost four years ago and showed plenty of promise as an artist well-heeled in the mid-'60s music ethic. Although the album was recorded in demo facilities (home recording studio enthusiasts, take note), it fared well on the rock charts and almost managed to yield a hit with "Ship of Fools." Since then, Wallinger has managed to sift through his songs and come up with a batch of consistent and quite pointed observations on Goodbye Jumbo, an album that would sit well between Beggar's Banquet and Magical Mystery Tour as reference points. This is one of those records that would have gained acceptance on the newly created album-rock radio back then and would have spawned several controversial hit singles besides. Whether his record company can pull off a similar coup in today's reactionary climate is questionable, but there are very few followups to promising debut albums that deliver like this one does.

Wallinger's musical history dates back to a stint with The Waterboys, with whom he remained until he found his own voice, sunk back in his chair, and came out sounding like Jagger, Lennon, and Dylan all at once. Not since Tom Petty has rock produced a visionary with such reverence for what preceded him who still has something of his own to say. The first three songs literally quote from "Baby Please Don't Go," "Sympathy for the Devil," and "Please Mr. Postman." Wallinger flaunts these references with style. The man is

proud of the records he's listened to, but he does more than just lie back and regurgitate them; he's got something to say both lyrically and musically.

What is his message? With song titles like "Sweet Soul Dream," "Thank You World." "Is It Too Late." and "When the Rainbow Comes." it's not hard to guess-Wallinger is into peace and love, overt ecological consciousness, and is probably the most politically correct (by 1968 rock standards) lyricist we've seen since ... err Michael Stipe. But World Party's records are the type that shouldn't really offend anyone except major polluters, Charles Keating, and Jesse Helms (he's on the green side more than the left or right side). Those who knew John Lennon say that what really killed Beatle John was knowing that the same people who bought his records voted for Nixon. Karl Wallinger may run into this same dilemma-he's that Jon & Sally Tiven good.

Women in the Room: Zachary Richard

A&M 75021 5302 2, CD; AAD; 41:49.

Sound: B+

Performance: A -


Where There's Smoke There's Fire: Buckwheat Zydeco

Island 422-842-925-2, CD; AAD; 41:34.

Sound: C+ Performance: C+

The peculiarly American strain of music known as zydeco originated in the bayous of Louisiana with the Cajuns who descended from French colonists who left Acadia for Louisiana. Its lead instrument is the accordion, but not played in any way like the esteemed Lawrence Welk would wield it. In zydeco, the squeeze box has learned to rock, swing and moan the blues.

Buckwheat Zydeco is the nom de guerre of Stanley Dural, Jr. His album, produced by David Hidalgo of Los Lobos, is his third for Island records. It kicks off in overdrive with "What You Gonna Do?" followed by the steaming instrumental "Buck's Hot Rod." But, it then bogs down as it tries for the crossover hit. A duet with Dwight Yoakam on the Hank Williams standard "Hey, Good Lookin'" sounds like a fun idea, but it comes off feeling pedestri-



an. Later, a go at The Rolling Stones' "Beast of Burden" also plods, and Buckwheat's drive down "Route 66" isn't anything very special either. "Pour Tout Quelqu'un" and the title track liven things up again, but as a whole Where There's Smoke doesn't really jell. It's a good-time party music album that works best when it sticks closest to the party music that zydeco traditionally is. It stumbles trying to make grand gestures that attempt to widen its appeal

Zachary Richard's album is his first for a major label after more than a decade of putting out albums for independent labels, sometimes microscopic ones. More than Buckwheat, Zachary takes risks attempting to extend the thematic range of zydeco beyond let's party-type songs and in so doing, he reveals some super songwriting chops. The opener, "Who Stole My Monkey," cooks mercilessly. It is a sly and funny song about a very unfaithful woman. "No French, No More" is about how traditional Cajun ways, like speaking French, are being forsaken for mainstream American ways and the pain an older generation feels watching their children change before their eves. There's a lot of pride in this one as it sports one of Zachary's most chilling vocals over an aching, yearning melody. "Manchac," a lovely and mysterious tune, spins a folk tale of a Creole maiden in love with an Indian brave. It spotlights the Dobro of Louisiana guitar wizard Sonny Landreth. "La Ballade de Howard Herbert," sung in French, is in the grand tradition of the zydeco waltz, while "Zach's Zydeco" and "Take Me Away" are both great zydeco party songs.

Richard's soulful singing and songwriting are very strong throughout, as is his band. That he is not as dependent on zydeco tradition as Buckwheat frees him to make a more personal statement with his music. Additionally, the Richard album has a fuller, brighter recorced sound than the Buckwheat album, which sounds thin by comparison. This may partly be the result of better mastering, but nonetheless it contributes greatly to the excellence of his album. *Michael Tearson*


Stuck Together with God's Glue: Something Happens

Charisma 2-91365, CD; AAD; 47:53.

Sound: B Performance: B+

Listening to the American debut of the splendid young Irish band, Something Happens, several words spring to mind: Brash, upbeat, and energetic.

Stuck Together with God's Glue (smartly produced by Ed Stasium whose credits include Living Colour) displays a song-oriented band which relies on hooks far more than riffs. This band really has a knack for making ear-catching songs that are hard not to



143

Something Happens is a tight little band that keeps its music direct and straight on—no tricks or gimmicks here.

like, and they have the sense to open their album with two of their best, "What Now" and "Hello, Hello, Hello, Hello, (Petrol)."

Something Happens is a tight little four-piece band that keeps its music straight on and direct. There are not a lot of gimmicks or tricks here. Just a lot of mostly guitar-driven songs zestfully played. On this record, what producer Stasium does best is stay out of the band's way and let the musicians do what they do best—play.

Back home in Ireland, these guys are already winning favorite-band polls and beating out the heavy hitters. Stuck Together shows why.

Michael Tearson

Puta's Fever: Mano Negra Virgin 91352-2, CD; AAD; 41:16.

Sound: A Performance: A-

Fasten your seatbelts and get set for a high-speed transcontinental musical juggernaut with ecclectic worldbeaters Mano Negra. While the worldbeat movement shows signs of growing strength and influence, it's unlikely that you've encountered anything like *Puta's Fever* before this.

Mano Negra is a Paris-based rock band—the brainchild of a Frenchraised Spaniard named Mano Chao that mixes a blend of exotic rhythms from around the globe, adds a liberal



amount of nose-thumbing attitude, and invents a genre that might be called 'punk worldbeat." Just to keep you oriented, Mano Negra sings in English, French, Spanish, and Arabic. The band refers to its music as "patchanka," which is a term derived from a provocative Spanish dance. What you'll encounter is a raucous romp through go-go punk on "King Kong Five," rai punk on "Sidi H'Bibi," salsa punk on "Malavida," gospel punk on "The Rebel Spell," reggae punk on "Peligro," polka punk on "Magic Dice," and other punkish hybrids that cover everything from flamenco to heavy metal.

All of this is performed with a raw energy that makes up with enthusiasm anything it may lack in instrumental finesse, resulting in a delightful chaos that somehow makes sense and is awfully fun to listen to. It's certainly original music—a rare thing in these days of highly structured music marketing.

Nevertheless, if you're game for a little outré for your next party, I suggest Puta's Fever. Michael Wright

Friendly As a Hand Grenade: Tackhead

TVT 4060, CD; AAD; 36:12.

Sound: B-

Performance: B

"Tackhead" is just one of several nom de tunes to which guitarist Skip McDonald, bassist Doug Wimbish, drummer Keith LeBlanc, and engineer/ mixologist Adrian Sherwood will collectively answer. As frontmen or sidemen. these gents have been known to operate under such musical monikers as Fats Comet and Mark Stewart & The Maffia [sic], among others. Working under different names with different band leaders has allowed Tackhead the opportunity to regularly play diverse forms of music and thus stay musically fresh. However, a negative byproduct of using multiple names is a lower degree of fan and industry recognition—a problem the group suffers from in the United States. One problem these guys don't suffer from, though, is a lack of talent.

In a previous musical life, Wimbish, LeBlanc and McDonald were the rhythm section responsible for much of the groove emanating from the New Jersey studios of Sugar Hill Records, once the primary mover in the development of rap. Sherwood (Depeche Mode, Prince Far I), meanwhile, was developing independently in England—engineering, mixing and remixing, and becoming the leading master of dub records. (Dubbing is the art of electronically dissecting and reassembling songs.)

Together, these four create a singularly inventive artistic signature. Their musical emphasis is on the groove, with an ear toward achieving maximum danceability, but this music cannot be casually dismissed as simple "dance" music. It crosses into territory previously unknown in dance/funk.

Including former Golden Palomino vocalist Bernard Fowler, Tackhead's first U.S. release might best, although not simply, be described as astral/sociopolitical/funk 'n' rock. All 10 songs contain electronic samples of percussion, voices, sound effects, even political speeches, which are



ORIGINAL MASTER RECORDING"

ultradd!Sc



THE MOBILE FIDELITY FORMULA*

0·M·R + A/A/D + 24k Au =

The Ultimate Audio Experience











*(Original Master Recordings + Analog/Analog/Digital proprietary transfer technology + 24 karat gold plated compact discs)



For a complete free Original Master Recordings catalog and ULTRADISC technical information, call toll free 800-423-5759.

If this artistic success turns Iggy Pop into a corporate rebel, surely he'll be the best one we've seen in some time.

knitted flawlessly (sometimes abruptly) into the fabric of the main melody and groove. Often the songs are broken down into pure rhythm parts (the beat) and then rebuilt, not necessarily back to the originally stated melody but perhaps into a completely new or related groove and melody.

Listeners may find similarities on this album to the music Living Colour and George Clinton are presently producing. On several levels-groove, politics, funk vocals—the comparison would be accurate. But Tackhead incorporates more musical styles into its sound, resulting in an undefinably quirky musical potpourri where technology and music are inseparable. Where else are you going to find pitchmodulated military chants layered over marching rhythms or a danceable jibe at televangelists?

Despite its U.S. release, Tackhead's Friendly As a Hand Grenade probably will still find its greatest popularity in Europe and England, where, unlike



here, substance generally prevails over style. TVT Records deserves major credit for bringing this recording to these shores. Given a chance, Grenade could rise out of the more astute dance clubs and radio stations to pounce on and refresh America's tired Hector G. La Torre

Brick by Brick: Iggy Pop Virgin 91381-2, CD; AAD; 54:24.

Sound: B+

Performance: A-

Whether Iggy Pop is a victim of his image or a beneficiary of it depends on where you stand. Most people give him credit for being the godfather of punk. but radio has avoided him like the plague from day one, as his image

stood for everything radio despised. Iggy was the ultimate bad boy before it was acceptable. He made trashy sounding records when cleanliness was more the going trend and had bands that cloned The Stones before you were allowed to. Today, Iggy's former Stooges back up people like Jackson Browne, while Iggy allows Don "Producer of the Year" Was to chair his record. Some of yesterday's punks have become today's radio station executives and have embraced Brick By Brick, making it Iggy's most played record on commercial radio. The inevitable question: Has he sold out?

Hardly. Curse words abound and the quitars are as raunchy as they've ever been on an Iggy record, thanks to Slash and Duff from Guns 'N' Roses who do a super job of complimenting the vocals. There are some concessions made to the L.A. "Old fahts," with quest appearances by such non-punking entities as David Lindley, Waddy Wachtel, Kenny Aronoff, and John

"Quite simply, the MC-101 is a superb preamplifier."

Highlights of Hi-Fi Heretic, Summer 1989 review.

B&K's Sonata Series is a new line of upmarket electronics, consisting of two preamplifiers: the MC-101 (on test here) and the Pro-10MC, \$698; two power amplifiers, the M200 monoblock (200 watts into 8 ohms, \$898 each) and the EX-442 stereo amplifier (200 watts per channel into 8 ohms, \$948).

As with B&K's other preamplifiers, the MC-101 is a full-featured design. Included are (take a deep breath) two source selectors for listen" and "record" functions, a tape monitor function, an external processor loop, highquality Noble volume and balance controls, a mono switch, a line amplifier bypass switch, bass and treble controls (defeatable), a high frequency filter, and a headphone socket. There are inputs provided for a turntable (selection between MM and MC stages via a switch mounted on the main circuit board) DAT recorder, CD player, VCR, tuner, and tape recorder. (Obviously, any auxiliary source can be connected to the DAT and VCR inputs.)

One thing is certain: the B&K MC-101 is without a doubt the best full-featured amplifier I have heard in this price range.

Resistance and capacitance on the phono input can be adjusted by inserting resistors or capacitors in gold-plated sockets on the main circuit board. Moving to the rear of the unit, all inputs and outputs utilize Premium RCA jacks. There are two sets of main outputs. For only \$200 extra, the MC-101 is available with balanced outputs. The unit's power switch is,

As such, it easily qualified for "BEST BUY" status.

in fact, an output muting circuit, as the preamplifier is always energized when connected to an AC outlet. The headphone output is only activiated when the power switch is turned off.

A rather impressive list of features, eh? Construction quality is equally noteworthy. Built into an exceptionally sturdy steel case, the MC-101's circuitry is laid out on a single glass-fibre board, with an auxiliary board carrying the input/output jacks. Parts quality is extremely high, with all controls and selectors of premium quality. 1% metal film resistors and polypropylene film capacitors are liberally used throughout. The active circuitry is completely discrete, with ICs used only in the servo circuits to control DC offset. The B&K utilizes a remote power supply, with connec tion to the preamp via a high-quality Cannon

plug. All told, the MC-101 is remarkably well made for the price



bulky when compared to the slimline Forte and PS Audio units. New silk screening on the front panel makes the MC-101 far more attractive than B&K's other preamps. Both the control knobs and obligatory rack mount handles are black rather than B&K's usual gold, another cosmetic bonus, Overall, a worthwhile improvement over earlier B&K

Quite simply, the MC-101 is a superb preamplifier. I had expected it to offer the traditional B&K virtue of smooth tonal balance, but I was not prepared for its amazing sense of detail and clarity. Through the MC-101, music has a combination of warmth and immediacy that is all but unprecedented in this price range.


One thing is certain: the B&K MC-101 is without a doubt the best full-featured preamplifier I have heard in this price range. As such, it easily qualified for "BEST BUY" status.

Music brought to you by B&K

B&K COMPONENTS, LTD., 1971 Abbott Road, Lackawanna, New York 14218 1-800-543-5252 (NY: 716-822-8488) (Fax: 716-822-8306)

BILLY PRESTON AND DIC///DAT TAKE MUSIC TO THE Nth DEGREE.

THE DIC///DAT Musician's Musicians Series #2



They called him the "Fifth Beatle." When they weren't calling him the first genius of the electronic keyboards.

From the Fab Four to number one on the charts, Billy Preston's career adds up to three decades of pure legend. A musician's musician, he takes charisma and the keyboards to their logical conclusion. And makes music to the *Nth* Degree.

Like DIC///DAT. The definitive digital audio tape.

As sound enters the DAT decade, DIC Digital is emerging as the one metal particle tape expert. Original source manufacturer of the one DAT tape audio pros are choosing more and more.

Proprietary coating and dispersion technology produces a magnetic medium more than three times as dense as conventional tape. Which produces an astonishing range and clarity beyond any way you've ever heard—and recorded—music before.

The sound of the future. Available now to uncompromising audiophiles.

Call toll-free for the dealer nearest you: 1-800-DAT-1-DIC. In NJ, 201-224-9344

DIC///DAT TAKING MUSIC TO THE Nth DEGREE.
222 Bridge Plaza South, Fort Lee, NJ 07024

© D<DIGWAL SUPPLY CORPORATION, 1990

Enter No. 6 on Reader Service Card






Are you killing your records with a blunt instrument?

Protect your valuable record collection. Replace your phono cartridge or stylus today. Send for our free brochure.

Shure Brothers. Inc., 222 Hartrey Ave., Evanston, IL 60202-3696.

(312) 866-2553.





Enter No. 33 on Reader Service Card

Bonnie Raitt's collection is a superb release put together with respect and love; it positively sparkles.

Hiatt, but this doesn't dilute the power of Iggy's performance. Songs like "Home" and "Butt Town" rank with the man's most potent recorded offerings. and he refuses to compromise his talent time and again. In fact, of Iggy's recent albums, this one is easily the truest to his art. The last thing he did was a lousy tip of the hat to metal that didn't pay off. The one before is a slicked-up "modern pop" record that had its moments, but none of which rang as true as the high points of Brick By Brick. It's as if Don Was' faith in Iggy Pop gave Pop the confidence to go for the throat every time, and most of the time it works. Not that simply letting the tape roll is all it takes to make a record with Iggy, as his voice often confounds some of the finest engineers available. One can also credit Was for encouraging logy to come up with some of his most thought-out and entertaining lyrics in some time and not back down on any controversial issues

If this artistic success turns Iggy into a corporate rebel, surely he'll be the best one we've seen in some time.

Jon & Sally Tiven

The Bonnie Raitt Collection: Bonnie Raitt

Warner Bros. 26242-2, CD; AAD; 76:01.

Sound: B+

Performance: A

This 20-song retrospective gives an excellent and generous overview of Bonnie Raitt's long association with Warner Bros. records. Far from a quick knockoff intended to capitalize on Raitt's recent success, it is a well-planned and executed collection compiled with the artist's input. In fact, Raitt chose the selections and contributed notes about each song with Jim Maloney adding historical perspective.

Of special note is a magical version of "Women Be Wise" recorded in 1976 with the song's writer, Sippie Wallace (one of Raitt's blues heroes). "Angel from Montgomery" is a live duet with writer John Prine. This recording was on the *Tribute to Steve Goodman* and *John Prine Live* albums.

This is a superb release put together with respect and love. Lee Herschberg's remastering positively sparkles.

Michael Tearson

"BBE is the most hearable advance in audio technology since high-fidelity itself."

- Music Connection Magazine



The BBE 1002 for Home Audio / Video Systems

BBE professional systems are used around the world in major broadcast corporations, recording studios and at concerts of world famous musicians. The BBE system dynamically compensates for phase and amplitude distortion in electronically amplified sound. We could tell you how wonderful it can make your system sound, but instead we'll let some of the world's most respected consumer audio and professional music magazines tell you:

"The difference in processed audio and non-processed audio is like the difference between high-fidelity speakers with and without pillows placed in front of them."

- Radio World

"There was no doubt the BBE processor added more spatial quality, more transients and more clean highs. This is the first black box that actually helped make my music sound the way that I knew it should. The effect is shattering!

- Music Technology

"Everything we heard from it sounded good, and it had no discernible flaws. Not too many products we test can justify the same conclusions."

- Julian Hirsch, Stereo Review

"The sonic maximizer provides an audio system with a clearer spatial relationship between instruments. Plus, it seems to restore a recording's original depth. ... Music seems brighter and more alive. ... Particularly interesting is how good a cassette recording sounds when processed through the BBE."

-Hector G. La Torre, Audio Magazine

For your car's sound system, the BBE 3012 will provide the same dramatic improvement. Available at Rockford Fosgate, Perfect Interface & Hafler dealers across the US and Canada. For the dealer near you call: (800) 366-2349

"This piece is impressive. The system sounded cleaner, a lot crisper, brighter, and —simply put— better. The improvement on compact discs, is indescribable. I am not going to tell you that the signal sounded live, but it sure got pretty close."

— DJ Times

To us, the sound was immediately brighter, airier, and more sparkling, with added punch and snap to transients, more bite to sharp attacks, and more sheen to strings and vocals.... The result is nothing short of - using the term literally - sensational."

- Car Stereo Review

"Forgive us if we rave unabashedly about BBE Sound's Sonic Maximizer... And what does it do? Well, it makes just about everything sound marvelous. With virtually no effort. No kidding."

- Keyboard Magazine

"BBE restores a proper stereo imaging and separation. As much as 15-20% increase in apparent openness and separation... brighten almost any input source and move the soundstage forward."

- Stereophile Magazine

All BBE products are backed by a full year's warranty on all parts and labor. Measuring 16 1/2" x 9" x 1 3/4", BBE fits perfectly into your audio rack. Then just plug it into your wall socket and a standard tape loop.

The BBE 1002 is available at these and other famous stores:

Macys—New York, New Jersey and the Southeast
Leo's Stereo—So. Calif.
ABC Warehouse—Michigan
Spund City—Kinnelon, NJ
Jazz Store—Honolulu
Union Premium—Las Vegas
Tops Appliance City—New Jersey

BBE Sound Inc.

5500 Bolsa Ave., Suite 245, Huntington Beach, CA 92649, (714) 897-6766. In Canada, contact Korbon Trading, 5600 Kitimat Dr., Mississauga, Ontario L5N 5MI. (416) 567-1920

If you don't live near a BBE dealer, you can buy from us. Call us at 1-800-233-8346 or in CA 1-800-558-3963. OR complete and send us the coupon below.

Send me	BBE 1002 unit(s) at \$229 each.
sales tax. Price	ily. California residents add applicable includes UPS ground shipping charges, pht shipping, add \$19. For UPS 2nd day 3.)
Enclosed is a Or please cha Visa Ma	
Card #	
Exp. Date	
Signature	
Name (print)_	
Address	
City / State / Z	ip
Area Code / P	hana Ala

Enter No. 10 on Reader Service Card

GO WESTON, YOUNG MAN



Portraits of Duke Ellington (Caravan): Randy Weston

Verve 841 312-2, CD; DDD; 53:39

Sound: A-

Performance: A

Portraits of Thelonious Monk (Well You Needn't): Randy Weston

You Needn't): Randy Weston Verve 841 313-2, CD; DDD; 53:03

Sound: A -

Performance: A

Self-Portraits (The Last Day): Randy Weston

Verve 841 314-2, CD; DDD; 49:24

Sound: A-

Performance: A -

Recorded in Paris on June 3 to 5, 1989, Randy Weston (one of jazz's great internationalists, not to mention one of the genre's most dignified and elegant pianists) unveils a most important and ambitious trilogy, a series of "portraits," each delivered definitively and consumately with purpose, resolve, and conviction. Contained are auspicious odes to Duke Ellington, and Thelonious Monk. The final recording of this trilogy, comprised of six original compositions, is appropriately titled Self-Portrait.

For these sessions, Weston called on bassist Jamil Nasser, drummer Idris Muhammad, and percussionist Eric Asante. Examining the situation more closely, it appears that Weston picked his associates not only because he had worked with them previously, but

because they exude certain musical qualities.

Nasser, originally from Memphis, Tenn., is well versed in gospel and soul, and possesses ties to the late Phineas Newborn, Jr., the influential pianist from Memphis. Newborn is one of Weston's heroes, and the person to whom Self Portrait is dedicated. Some 25 years ago, drummer Idris Muhammad arrived on the jazz scene via New Orleans. Having worked with everyone from the Neville Brothers to Pharoah Sanders, it's easy to understand why, a long time ago, he attracted Weston's attention. Eric Asante, from Ghana, crossed paths with Weston in the pianists' adopted continent, Africa, where to this day he spends much of his time. Asante also introduces elements, such as polyrhythms, which are paramount to any Weston endeavor.

Consequently, what results from these four immensely compatible musicians is a magnificent and comprehensive affair, one that swings, knows the blues, and is at home with soul and the musical roots of improvisation. Given Weston's history, one expects a kingly, uncompromising endeavor from him.

Realistically, of course, nothing's perfect. For instance, the recording quality, while quite good throughout the three sessions, occasionally

comes across as slightly muddled at points; some listeners may find the piano microphone placement objectionable. Still, even to the audiophile or technocrat, these shortcomings should register as minor complaints. Despite some weak sequencing and occasional meanderings amidst two solo piano pieces—"Africa Night" and "Night in Medina"—Self Portraits—the trilogy is nearly perfect.

Weston's treatment of Monk melts with readings of "Ruby My Dear" and "Off Minor/Thelonious." Weston shows great understanding of the blues tradition on "Functional," an appropriately slow-moving and exaggerated progression that in true Monk fashion maximizes space, layers of sound, and dynamics. The title track of this volume, steeped in, of all things, funk, clearly shows deference to the composer and demonstrates wit, while "I Mean You" rocks-relatively speaking-in quartet. Asante's congas set a quick pace that provides Weston with ammunition to percussively attack the piano somewhat in McCoy Tyner style. Weston marches chords up and down the keyboard before he gives way to one of Nasser's many bouncy solos.

For this reviewer, the Monk volume may sit as the best of trilogy's entries. However, Weston's interpretation of Ellington is something to revel in, something to behold. If the Monk portraits give the impression that they focus on and examine music's various elements and styles, then it's fair to say that Weston designed the half dozen trips through Ellingtonia to demonstrate a global and sophisticated approach. Each composition exudes a kind of patience and diplomacy, characteristics fitting for a complex musical mediator.

"Caravan" begins with Weston's a cappella declarative statement followed by bells, chimes, finger snaps, and wood instruments. Again, Weston's multi-cultural experience comes into play. This isn't just another hackneyed reading of a very popular Ellington work. Weston, with the help of Muhammad's pounding toms and Asante's aggressively played congas, slowly paints a rhythmic picture before Nasser's bass outlines a familiar melody. Ultimately, all pave the way for the pianist to gush forth forcefully. The passage stands as one of the date's

A SPECTRUM OF MUSIC...



The Rippingtons Featuring Russ Freeman "Welcome To The St. James' Club"



John Patitucci "Sketchbook"



David Benoit
"Inner Motion"



Dave Weckl "Master Plan"



Spyro Gyra "Fast Forward"



Acoustic Alchemy "Reference Po.nt"



Blues fans will appreciate both Etta James' and Koko Taylor's discs, but if you have to choose, buy Koko's *Jump for Joy*.



most important. Weston's "Caravan" is an aboveboard and quite meaningful presentation.

Truly, this rendition of "Caravan" sums up what Weston has attempted to accomplish here: Melding a past master's works and historical traditions with present global conditions. He has succeeded. The more you listen to Portraits of Duke Ellington, the more obvious the set's worldliness becomes. After an accompanied "Heaven," Weston shows great patience via another slow, dynamic walking blues; Ellington's serious-in-tone "Sepia Panorama." Weston, as did Ellington, makes time to rejoice. Some of these moments are best represented initially during a reading of Duke's fun, calypso-tinged and Caribbean-influenced "Limbo Jazz," which is followed immediately by the buoyant "C Jam Blues." Both precede the more austere "Chromatic Love Affair." A serene and gentle

Koko Taylor

composition, Weston uses nearly eight minutes to close his book on Ellington.

Portraits are being issued as three separate volumes. Each, unquestionably, stands on its own. However, to grasp their full depth—to grasp Randy Weston's depth—one should own the entire set.

Jon W. Poses

Stickin' to My Guns: Etta James Island 842 926-2, CD; AAD; 40:06

Sound: B+ Pe

Performance: B-

Jump for Joy: Koko Taylor

Alligator ALCD 4784, CD: AAD: 47:02

Sound: A - Performance A -

Despite their difference in age, Etta James has a longer and more heralded career than has Koko Taylor. In fact, Taylor has even bowed to James in the past by recording some of her hits. All that aside, Taylor has clearly recorded the better record this time around. Both traffic in the brassy style of the southern moll—big voiced, bodacious, embittered, forlorn—and the soul and blues music of the deep south. But at least for these two albums the similarities virtually stop there.

Taylor's Jump for Joy is more of a grind and shout in memory of her late husband Robert "Pops" Taylor, and is some of the best work by Koko since she led a band with guitarists Lurie Bell and Johnny B. Moore. Her voice buzzes and whines with the aural edge of a tool and die shop, while her group bristles with the lean efficiency of a seasoned, crack Memphis-to-Chicago road band. Though the melodies and rhythms are often fused into a familiar

stomp and the lyrics provide some age-old advice, the song selection avoids treading into the cliches of blues standards. Taylor's "Stop Watching Your Enemies" emphatically warns about best friends and lost lovers. while the slow, rolling "Fishing Trip" plays with a double-entendre and a social norm-the for-male-membersonly outing. But, on Joy, it's not so much the songs as it is the directness of Taylor's massive voice; the crisp leads of Criss Johnson; a tasteful cameo by Lonnie Brooks on a novelty tune about an escort for pay ("It's A Dirty Job"); Billy Branch's sweet, understated harp, and artful, bouncy horn arrangements.

Unfortunately, such is not the case with Stickin' to My Guns. Much of the album is bloated with MOR production qualities of a southern rock record. Thus, Guns lacks the reassurance and warmth of Taylor's more gospel-influenced record, or even some of James' previous work. It would be easy to lay the blame on producer/keyboardist Barry Beckett, but his other work with James-including her last album, Seven Year Itch, and her '60s signature "I'd Rather Go Blind"—has ranked among her best recordings. No. blame it on the placebo syndrome that has always plaqued her career, whether recording Alice Cooper's "Only Women Bleed" or maudlin jazz standards that would swamp Billie Holliday or Dinah Washington. James' powerful voice is in fine form, but these attempts to transmit emotion via material that is devoid of anything except the cloyingly mundane sentiments of a jingle seem a worthless salvage operation. Initially, a few tunes-"Whatever Gets You Through the Night," "The Blues Don't Care," and "Beware"—are haunting and good-natured enough to pass. But these stand out more because of the other songs. For instance, the ballad "Stolen Affection" brings to mind some ready-made-for-a-Michelob commercial, while the rockers "Love To Burn" and "A Fool In Love" echo Steve Winwood's squalling antiseptic R&B. To make matters worse, the horns sound thin and screechy-like a synth-and the inclusion of "Get Funky," a duet with Def Jef, is pandering at best and a sucker rap to boot-even with some digital sampling of the Meter's.

-800-356-9514

If you find a better price—CALL US!

* Best Pricing

★ Fast Delivery

★ 30-Day No Lemon



WISCONSIN DISCOUNT STEREO

* Best Service

* 10-Day Return*

1000's of Products

Hours: Monday-Friday 8-8 Saturday 8-5:30 • Sunday Closed

FEATURING... a small sampling of our in-stock items.

VCR Quasar Hifi 155 Ch Digital Tuner VHS 31 Day On-Screen Program Built in Auto Tracking

Panasonic PV4060 4 Head MTS Hifi VHS 155 Ch. Double Fine Slow 31 Day Timer, OSP

JVC HRSC1000U SPECIAL Super VHS 4 Head MTS Hifi Loads SVHS/SVHS-C/VHS/VHS-C Jog Shuttle, Flying Erase Head

Toshiba CF3060 \$899 32" FST MTS TV

SPECIAL PURCHASE

JVC AV3589S 35" High Performance TV 700 Lines, A/V In/Out Learning Remote, 180 Ch

32" High Performance TV 700 Lines, A/V In/Out, 181 Ch Super VHS Input, Channel Block

CAMCORDER

Panasonic PV602 \$624 VHS Camcorder, Switch Hitter 6X Zoom, Self Timer, Time Lapse Date/Time, Slim Width, 4 lux

RCA VHS Camcorder \$649 6X Zoom, 2 lux, Time Lapse High Speed Shutter, CCD 2 Page Titler, Brand New

Panasonic PV10 SPECIAL Palm-corders, 4 lux 6X, Auto Tracking Date/Time Stamp

MISC AUDIO

Design Accoustics PS-3 SPECIAL Satelite / Subwoofer System Dual long-throw woofers **Electronic Protection Circuit**

Sony MDRV6 Professional Headphones We Carry Wide Assortment of Small Electronics

REC / INTEGRATED AMP

JVC RX903VBK SPECIAL 100 Wt Audlo Video Receiver Dolby Pro Logic Surround 3 Video, Sequencial Commands

Sherwood RV1340R \$238 100 Wt/Ch A/V Receiver Dolby Surround, Remote 5 Band EQ, 2 Video Inputs

Harmon Kardon PM665 ... \$399 150 Wt/Ch Integrated Amp High Current, MM/MC Pre-out/Main-in, Super Special

Harmon Kardon HD800 ... \$239 Top of the Line CD Way Below Cost . Best Buy Loaded with Features

Pioneer CLD1080 .. SPECIAL Combination CD/Laser Player High Quality Digital Sound A/V Jacks, Disc Stabilizer

Combination CD/Cassette Dolby B/C/HX Pro, Remote 16 bit, 4X, 16 Program

PORTABLE

Sony D25 SPECIAL Portable Discman, 4X Remote Supplied, Headphones We Carry Complete Line

... \$297 JVC PCX200 Portable with CD Player Hyper Bass, Digital Tuner Auto Reverse Cassette, EQ

Sony WMAF605 SPECIAL Top of the Line Walkman Digital Tuner, 14 Presets Wide Assortment of Walkmans

CAR

Clarion 9772RT Removeable DIN Car Stereo High Power, 18 Presets, Dolby Auto Reverse, RCA Out

Alphasonic PMA4050 ... SPECIAL 50 Watt X 4 Car Stereo Amp Best Car Amp Line Made Wide Selection of Car Stereo

Uniden RD9GTL ... Radar Detector, Best Buy BEL, Cobra, and Uniden Call for Other Specials

MISC VIDEO

RCA VR675 4 Head MTS Hifi VHS 181 Ch, Auto Head Cleaning Auto Tracking, 8/365

JVC HRS5500U Super VHS 4-Head MTS Hiff LCD remote, Digital Tracking Advanced Editing Features

Sony Video . CALLI We Won't Be Undersold! We Carry Most Models One of Nation's Largest

JVC AV2080 20" Top Rated TV, 180 Ch MTS, Surround Sound, S-VHS A/V Inputs, Channel Guard

JVC GRS70U Super VHS-C Camcorder 8X Zoom, Flying Erase Head 4 Page Digital Insert, 2.6 lbs

Recoton Wireless 100's \$149 sys. Cordless Add-on Speakers 12 WT/Ch Amp, Extends your stereo to any room.

Call For Demo Specials.

WDS 2417 W. Badger Road, Madison, WI 53713

*10-Day Return Policy: Return items accepted within 10 days of purchase. (Must get prior authorization.) Original Condition. 10% restocking fee. Shipping and handling not refundable. For return authorization call: 1-608-271-6889.

Some Items Closeouts . Some Limited Quantities.











Healing the Pain from Bunky Green and Dynasty from Jackie McLean do great jobs of correcting their underexposure.

Taylor has rebounded from some lackluster efforts, a series of personal mishaps, and health problems. James appears to have made the mistake of aspiring for a larger following with one of those hoped-for multiple single albums. So while Taylor has rediscovered her niche, James has abandoned the groove.

Don Palmer

Healing the Pain: Bunky Green Delos DE 4020, CD; DDD; 65:52

Sound: A — Performance: A —

Dynasty: Jackie McLean Quintet Triloka 181-2, CD; DDD; 70:19

Sound: A - Performance: A -

In recent times, Bunky Green and Jackie McLean-both noted for their alto saxophone prowess and both arrivals from the bebop/hard bop school-have been severely under recorded and generally speaking, underexposed. Despite their respective under recognition each prevails, Green teaching in Florida and McLean leading the jazz program at University of Hartford, in Connecticut. This is not a compare and contrast scenario. Their concurrent releases-Green's Healing the Pain and McLean's, Dynasty-stand on their own and remind us why these two reedmen should be better recognized.

Green, for his part, has openly dedicated his recording to his parents, both who passed away recently. Healing the Pain features pianist Billy

Childs (delivering some of the best piano he has ever played), Art Davis, the respected bass player, and veteran drummer Ralph Penland. As the title indicates, this is a catharsis of sorts for the reedman who occasionally doubles on soprano sax. While the opening track, "The Thrill is Gone," (not the well-known blues tune) strikes as a masterful piece of ensemble work before building amidst Green's wailing alto, the following composition, the more modern "Walter's Theme," opens with an unaccompanied soprano solo and contains several lonely, angular, and pensive passages. This composition is followed by a classically read ballad rendition of the aptly chosen "Who Can I Turn To," which casts Childs' warm piano, Davis' soft bass, and Penland's brushes as a cushion for Green's alto. It's gorgeous.

These are the two strains heard prominently in Green's highly successful endeavor. Green counterbalances Cole Porter's "I Concentrate on You," an upbeat standard where his alto, whose modernisms rekindle thoughts of David Murray's original "Ming's Samba," with "Love Theme" and "Love Theme—Reprise," two introspective soprano saxophone outings.

There is not a weak spot on *Healing the Pain*. An engaging, challenging, and complex group of selections, Green's presentation requires several listens. There's simply a lot of music here.



McLean's recording, Dynasty, allows us to hear just how good his quintet is. It's a unit that features son René on other winds-tenor, soprano, and flute. A strong rhythm section that the leader selected, in part among his Connecticut crop, includes South African pianist Hotep Idris Galeta, a McLean teaching colleague, and bassist Nat Reeves. The quintet is rounded out by Carl Allen, a solid and steady drummer whose skills, in the very competitive East Coast scene has landed him some prized gigs-with Freddie Hubbard and Terence Blanchard-Donald Harrison among them. When McLean brought this troupe to New York's Village Vanguard earlier this year for a rare appearance, his ensemble. shrouded in bop energy, nearly blew the roof off of the place.

Fortunately for the rest of us, Dynasty is an accurate studio replica, although for some reason there's applause heard at the end of each selection. This is an excellent representation that, at several junctures, blisters. The first of these moments occurs during the set's initial tune, McLean's "Five," where Galeta demonstrates (which he does throughout) how he's the stylistic embodiment of-are you ready?-James Williams' and Horace Silver's gospel and soul, and McCoy Tyner's and John Hicks' fluid percussiveness. René McLean on tenor all but outblasts his old man.

The driving pace kicks up a notch during "Bird Like," McLean's homage to the man who most influenced him when his career began some 40 years ago. The alto- and tenor-armed McLeans tussle in unison before the frenzy gives way to an interpretation of Burt Bacharach's "House Is Not A Home," a medium tempo romance. With the best jazz players, weak choice of material can be overcome via chops and interpretive exploration. In this case, it's vintage Jackie McLean. This is the sound that Christopher Hollyday admirably strives so hard to absorb and achieve; notes are bent until they sound almost off key.

McLean, of course, recorded for Blue Note records in the early '60s and in many ways, the intense sound of *Dynasty* captures those early days. For instance, listen to "Third World Express" and René McLean's "J. Mac's

"We sat silent throughout the entire performance (something that has never happened before... ...recovering from the initial shock... someone quietly said

I've got to have those speakers."

"In my opinion, the B&W 801 matrix 2 represents the pinnacle of current full-range dynamic speaker design"...

Lewis Lipnick

Stereophile, Vol. 10, No. 9 December 1987

Come anytime to hear the entire line of B&W Matrix 2 monitors, or call for an appointment.



AMERICA'S LARGEST AUDIO SPECIALITY STORE



Authorized Dealerships:

Arcam (#1 U.S. Dealer), Ariston. Audioquest, Boston Acoustics, B&K (#1 N.Y.C. Dealer), B&W (#1 N.Y.C. Matrix Dealer), California Audio Labs (#1 E. Coast Dealer), Carver. Celestion SL, conradjohnson (#U.S. Dealer), Counterpoint (#1 U.S. Dealer), CWD, Duntech, Eminent Technology, Grado, Infinity, JSE, Kimber Kable, Kinergetics, Luxman (#1 N.Y.C. Dealer), Magnum Dynalab (#1 E. Coast Dealer), Mod Squad (#1 E. Coast Dealer), MIT, NAD, Nitty-Gritty, ProAc, Revolver, Rogers (#1 U.S. Dealer), Roksan, Rotel, SME, Srell, Sonus Faber, Sony ES, Sota, Spica (#1 E. Coast Dealer), Stax, Straight Wire (#1 U.S. Dealer), Sumiko, Sumo, Target (#1 U.S. Dealer), Threshold & Forte (#1 N.Y.C. Dealer), Tice (#1 U.S. Dealer), Van Den Hul, VPI (#1 U.S. Dealer), Velodyne, Wadia (#1 U.S. Dealer), Well Tempered, Yamaha, etc.

Open 7 days a week—Mon.-Fri. 11-7:30 pm, Sat., 10:30-7 pm, Sun. 12-7 pm 627 Broadway, Greenwich Village, NY 10012

(212) 505 · 1111 (800) 833 · 0071 outside NYC Fax (212) 995 · 5524 our other location: 687-A Broadway, Greenwich Village, NY 10012 (212) 505 · 0433 Most Major Credit Cards

Sense of Place isn't the breakthrough disc we'd love to see from John Mayall, but fans won't be disappointed.

Dynasty," which is highlighted with an extended Allen solo (a quarter century ago it would've been Art Blakey). Furthermore, "King Tut's Strut," a Galeta composition, "Muti-Woman," written by René McLean, both containing an appropriately percussive, energetic, almost cluttered sound, draw from the

late Woody Shaw. The same applies to Galeta's "Knot The Blues," with its integrated and complimentary horn lines. While Charlie Parker's presence is strongly felt, let's not forget that Jackie McLean crossed paths with John Coltrane. Witness René McLean's "Dance Little Mandissa" and his "Zimbabwe."

Both ring true to 'Trane's brief, heavy chord structure modal period.

I don't know whether *Dynasty* is the appropriate title, nonetheless, the session is praiseworthy. Hopefully the album will shed a deservedly brighter and more contemporary light on Jackie McLean.

Jon W. Poses

A Sense of Place: John Mayall Island 842 795-2, CD; AAD; 40:28.

Sound: B+


Performance: B+

In an age when record company A & R men are more likely to scout managers than talent, John Mayall has remained a fine recruiter of blues talent. In the '60s he brought guitarists such as Mick Taylor, Eric Clapton and Peter Green to the attention of the public and also popularized the music of Freddie King, J.B. Lenoir, and other blues giants. During the past two decades he has been less successful at recruiting quitar heroes, but this album finds him in fine form with an inspired band consisting of Coco Montoya on guitar. Freebo on bass, and Joe Yuele on drums. With a reservoir of strong songs by great contemporary bluesmen such as Don Nix and J. J. Cale, this isn't the kind of breakthrough record Mayall used to make during his London Records tenure (guitarists of Eric Clapton's stature are getting a little hard to find) but A Sense of Place remains a fine piece of work.

Mayall is not the world's greatest blues singer, but the man has worked many long years and knows what he can and cannot do with his voice. He can take on a song like J. B. Lenoir's "I Want To Go" and really make it work with a great guitar arrangement. Mayall makes songs like Jim Liban's "Without Her" and Gary Nicholson's "Jacksboro Highway" his own. He is less successful with Don Nix's "Black Cat Moan." Jeff Beck's version is far too familiar (and good) to be challenged simply by adding a few new verses.

It's nice to see this staple of the '60s British blues boom back in action with a band worthy of him. One can only hope he continues to provide a base for great new players and songwriters. Fans will surely not be disappointed by this record, and he should be able to win over some converts this time around.

Jon and Sally Tiven



Write or call for a brochure and the name of your nearest dealer.

No Lines. No Hassles. Free Parking.

Just call for the finest audio gear. We're fast. Friendly. We make it so easy.



ENERGY ABSORBING FEET



Monster Footer w/ Isolech	
All Purpose (set of 4)	49,95
CD Focters (set of 4)	49.95
Heavy Duty Footers (4)	95.00
Air Footers (4)	119.95

Navcom Silencers (Sims) (picturad at left) Set of 4







Only
\$79.95

Batteries Included SONEX

JRs

RETIPPING MC Cartridges



AUDIOPHILE HEADPHONES

**169.95

**279.95

**299.95



GRADO Cartridges LAST Record Care

Niles Audio

Sneaker

Boxes

1.2.
Call 99.95
5 00

artri	dge A	Miar	me n	ŧ
auge		29.9		_
				F
	mil	IIII	Illo	1
	ШШ	ж	THI	- 1

Monster

X-Terminator

DB

Protrac

65.00

Tube Traps

\$869

292122 SHEETS

4 colors Box of (4) \$49.95

Terk Pi Special

FM

Antennas



Finyl CD

Treatment

Minimum arder: 2 LPs or CDs	1
Audiophile Samplers	1
and Test CDs:	
Chesky J037 Jazz Sampler/Test CO	(cd) 14.98
Donan Sampler Disc	(cd) 12,95
Hi Fi News "est CD 2 (UK)	(cd) 29 95
3-Blind Mice Jazz Samplers 1,2,3	(ea cd) 17 95
Chesky NEW Jazz CDs.	
JD1 Johnny Engo	(cd) 14 98
JD2 Clark Terry	(cd) 14.98
JD3 Phil Woods	(cd) 14 98
JD28 Caram, Rio After Dark	(cd) 14 98
JD29 Bionfa, Nonstop to Brazil	(cd) 14 98
CD32 Earl Wild, Gershwin	(cd) 14 98
JD33 David Chesky, Club de Sol	(cd) 14 98
JD34 Paquito D'Rivera, Tico! Tico!	(cd) 14 98
J038 John Pizzarelli. My Blue Heaven	(cd) 14 98
JD40 Herbie Mann, Caminho de Casa	(cd) 14,98
Reference Recordings*LPs or COs	,
DO 24 Tenno Alleres	And Solves OF OR

THE PERMIT WELL STORY STORY		
3-Blind Mice Jazz Samplers 1,2,3 (ea od)	17 95
Chesky NEW Jazz CDs.		
JD1 Johnny Engo	(cd)	14.98
JD2 Clark Terry	. (cd)	14.98
JD3 Phil Woods	(cd)	14 98
JD28 Caram, Rio After Dark	. (cd)	14 98
JD29 Bionfa, Nonstop to Brazil	(cd)	14 98
CD32 Earl Wild, Gershwin	(cd)	14 98
JO33 David Chesky, Club de Sol	(cd)	14 98
JD34 Paquito D'Rivera, Tico! Tico!	_ (cd)	1498
JD38 John Pizzarelli, My Blue Heaven	(cd)	14 98
JD40 Herbie Mann, Caminho de Casa	(cd)	14,98
Reference Recordings:LPs or COs		

RR-31	Tropic Affaire	(cd/lp) 15 98
RR-32	Farrell Rodgers&Hart	(cd/lp) 15 98
RR-33cd	Fats Waller 'Ltd Edt'	(cd) 29 95
orian Class	ical CDs	(cd) 16 95

Audiophile LPs/CDs

Proprius: CantateDomino	. (cd/lp) 17 95
Jazz at Pawnshop	
Antiphone Blues Jazz	
Mobile Fidelity Ultradisc CDs	
MOBILE FIDELITY LPS	,,
The Beatles	(los) 14 99 each
Sgt. Pepper's, Please, Pleas	se Me. For Sale.
Hard Day's Night Help, Rev	
Frank Sinatra Collection	
Rolling Stones Collection	
Sheffield Kodo	(cd) 14 99
Wilson Audig: Center Stage	(lp/cd) 15 98
Grace Cathedral Choir	(tp/cd) 15 98
5 Wonderful Jazz	(lp/cd) 15.98
Winds of War and Peace	(lp/cd) 15 98
Opus 3 Test Records/CO cd	
Harmonia Mundi Recordings-	
HMC379 G. Paniagua	
HMC1050 La Folia Sp	
HMC7010 Water Music	
Pathfinder: Natural Selection .	
East Wind Jazz CDs	(cd) 18 95
	[00] 10 50

CD STOP LIGHT Compact Disc **Edge Treatment**

Improves clarity and definition

"The Improvement was astonishing!" Dick Disher, Stereophile magazine Vol. 13, No. 3, March 1990

Only 14,95



DELUXE POWERCORDS

VID	EO CABLE	S
Labs:Phase H PC (5 ft)	99 95	(d)
as Heidink V PC (8 %)	249 95	0 0
as Quadlink PC (8 ft)	169.95	6 0
	100.00	45

AIDED CARTES			
Monster SVHS Video Cable			
1M 15 95 3M	24 95	8M 29,95	Francis
Mouster Video 2 Cable			
1M . 14 95 3M	19 95	20 ft 29 95	
Audioqued Video "X" 1M	34 95	2M 34 95	
Mt "5" oebiV keespoinuA	69 95	2M 89.95	
Tami Labs Video Cable 311	34 95	6th 34 95	September 1

Target Racks and Stands



112	2	20	149,0
TT3	3	33'	219 9
PS3	3	33*	275.0
777	4	33*	259 0
TT5	. 5	. 33	275.0
TT5T .	5	. 40"	299.0
	HS:	STANDS	
12", 16".	20		149 9
	Tai	get HJ	
HJ20/21			210.0
HJ24/2T			235.0

BACKS



POWER STRIPS NOW IN 220VI



Tribunte 1200My Fine Litters	
ISOBAR-4-220-4 outlet 220/240v	711.95
ISOBAR-6-6 outlet, 3-stage filtering	8# 95
ISOBAR-8-8 outlet 4-stage filtering	. 90 95
ISOBAR-12-12 outlets rack mount	149 95
Tripplits Power Regulators.	
LC-1200-220-4 outlet, 2 stage, 1200 watt	
output 120v**219.95 220v	**243.95
LC-1800-6 outlet, 3 stage, for audio and v	dea.
1100 watt output	**29# 00
I CR 2400-14 outlets 2 stane for audio at	nd uideo

INTERCONNECT CABLES

Aural, Cardas, Distech, Audionuest MIT, Monster, VandenHul Custom length interconnects	Cal
SPEAKER CABLES	
Cardas, Distech, Audioquest, Moneter, Tara Labs Space & Time Call	
Audloquest -F-14 Solid Core Speaker Cable—bulk packs 20ft 14.95 301 22.50 50ft 34.95 100ft 66	5.00

Clean isn't clean until it's vacuum-cleaned.

159.95

449.95

Specialty Stands ARCICI Stands B&M801M ESL63 299.00 Sound Anchors Stands 249.95

RAM Vacuum Tubes

-		
E	Last longer, sound original lubes. Cor	
	Counterpoint SA1000 SA3000	45
	SA2	169
	SA5	169
	SAF late	40

	Counterpoint	
	SA1000	45.00
	SA3000	79 95
	SA2	169.95
		59 95
	SA5	
	SAP late	49.95
	SA12	60 05
	SA20	
	Dynaco Pas 3a	
	Stereo 70	
	Mark III	
	MFA Magus	
0	Music Ref RM4	40.00
9		
Ų.	RM5	
5	AM9	269.95
5	Quickslyr Monos	pr269 95
5	VTL Maximal	
0	De uxe	
11		

9400 watts 20 amr

RMP		269.95
Quickslyr N		
VTL Maior	mal	49 95
De us	10	50.96
RAM PHON		
	12AX7 e 16 95	6DJ8's 25.00

ı	1 11
l	
ı	
l	
1	Turntable

Accessories One ten Extra Items

BALLOON

LEAD

Record Cleaning Machines VPI HW-16 5 . 360 0 VPI HW-16.5 VPI HW-16.5 220v VPI HW-17 VPI HW-17F fan model ... VPI HW-16/17 suction tubes 19.9

NITTY GRITTY

Record Cleaning Machines

NG CD-1, CD cleaner

NG 2.5F



RECORD DOCTOR Vacuum-powered

record-cleaning machine The Record Doctor cleans records just like the expensive machines with liquid application and

Made by Nitty Gritty USA Comes with cleaning fluid and



TIPTOES II



Tiptoes (Original)	
Short (.5")	4.95
Tall (1.5°)	6.50
Tall w/screw	9.95

ToneCones (New)	
Short 3.95	
Medium w/screw 7.95	
Larne w/screw 14.95	

Reference Video Standard Laser Disc

299.95

449 95



ngs	A VIDEO ST	ANDARD
alibration sc 59.95		
ophile	Books	THE COOD

Audiophile Books	2000
The VTL Tube Book, Manley 12.95	THE GUIDS
Good Sound, Laura Dearborn 12 95	
The Good CO Guide '89	5401
The Wood Effect RC Johnson 7 95	1000



300		HIMS	
SP8	89.95	RM9	269
SP9	79.95	Quickslyr Mones	nr269
SP10	199.95	VTL Maximal	49
SP11	75.00	De uxe	50
C Power Amps	Call	De gree	
lible Mod2		RAM PHONO TUBES	
forma Audio L	abs	Tube 12AX7 e	60.0
Ana		Low None 16 95	
Tempest	125 00	Prem 42 00	
SL-1	129 95	1.41	. 40
rad Johnson		RAM POWER AMP TO	2364
PV2 & 6	69.95	12AU7/12AT7	
PV3	39.95	12BH7	16.95
PV4	49.95	SAR4	10.06
PV5	99 95	6550, mutched pair	
PV8	79 95	KT88 m stched pair	
PV9	99.95	Et34, matched pair	
PremierII		8417, mutched pair .	
MV45		5881/6L6, matched p.	
MV50		sooner, material p	
MV75	199.95	VTL POWER TUBES	

Shipping & Handling

Shipping Charges (UPS, Insured, 48 States)

Business Hours Nign-Erl 9 00-7 00 EST — Sat 10:00-3 00 Prices subject to shange Add 3% for Ame

Record Cleaning Solutions


Torumat Tm-7X	Н	(16 02)	14.95
SuperCleener.		(16 oz)	12.95
(32 oz)	16 95	(1 gal)	24 95
Nitty Gritty "Fir	st" Record Cle 14.95	aner	4
(16 oz)	24 95		-
With Gritty Part	flor #2:	Transfer C.	15
£16 oz1	11.95	200	60







1-800-942-0220



Enter No. 42 on Reader Service Card

STORAGE SOLUTIONS

The LP CUBE™

Store your Laser Discs and LPs in beautiful hardwood cases. LP Cubes are meticulously built from solid oak or walnut boards. The screw holes are covered with flush sanded plugs. They store 72 Laser Discs or LPs. Model LP1 D: w 14 1/2", h 14 1/2", d 13" Light Oak (LP1-O) or Dark Oak (LP1-DO) \$79.00 Walnut (LP1-W) \$89.00 Shipping UPS per unit, in cont. US, \$5.00.

The CD-BOX™

CD-BOXes are efficient stand alone units. They fit in the space intended for LPs in audio-video furniture and shelves. The solid hardwood drawer faces suit any decor. The CD-BOX stores 60 discs in two drawers. Dividers keep discs organized. Holds single and multiple CDs. Dim: w 6 3/8", h 12 3/4", d 14 3/4" Maple \$49.95 Light or Dark Oak \$64.95 Teak \$79.95 Black Lacquer or Walnut \$69.95 Shipping UPS per unit, in cont. US, \$5.00.

To order call 800-247-2018. 30 day money-back satisfaction guarantee.





CD, CASSETTE, VHS, 8MM VIDEO STORAGE AVAILABLE. CALL FOR PRICES & SPECS.



Designed and manufactured in the USA by Hills Products Inc. PO Box 1015, Hillsboro, NH 03244 (603) 464-3999

In the end, Carmen McRae merits credit for delivering a forthright product with no gimmickry.

Carmen Sings Monk: Carmen McRae RCA/Novus 3086-2-N, CD; ADD; 66:02.

Sound: A - Performance: A -

The beauty of this session is that it's real. With some selections recorded live in San Francisco at the Great American Music Hall, and most of the others done in the studio, vocalist Carmen McRae legitimately presents an all-Monk program. Including two CDonly tracks-alternates of "Suddenly," from In Walked Bud, and "Get It Straight," from Straight, No Chaserthe 15 selections are predominantly laid out in tribute to the late pianist. But the album also serves to recognize several lyricists-primarily Jon Hendricks-who valiantly (and successfully, for the most part) set words to and respectfully alter titles of what must be characterized as difficult music.

For the most part, McRae's voice lands squarely on its feet; she shows range, employs appropriate phrasing, and sounds deep and rich throughout.

As for her accompanists, McRae could not ask for much better. In the studio and during the live selections, George Mraz on bass and Al Foster on drums handle their instruments impeccably.

Piano duties are shared by Eric Gunnison on the studio cuts and Larry Wills on the live takes. Since only two of the 15 cuts are live, Gunnison's work dominates. Yet while he is competent, even good, Gunnison does not match Willis, who like Mraz and Foster, can interpret the Monk book almost as well as anyone does.

Meanwhile, two tough tenors—unfortunately one no longer alive—split the horn part. The late Charlie Rouse, like Willis, is heard during the live set. And if we want to talk about reading Monk, Rouse, having spent a decade as a member of the pianist's quartet, is all but synonymous with the name Monk. Clifford Jordan, also on tenor, may be the best among many good reasons to listen to this set. His solos rate as the date's strongest; the veteran Chicagoan, like his colleagues, can play Monk.

In the end, McRae must be credited with assembling two top-notch ensembles and delivering a forthright product. There's no exploitative gimmickry on Carmen Sings Monk. Jon W. Poses



Pre-Amplifier... 299 CALL FOR DH-330 **OTHER** MODELS Tuner

PROTON D940

- 40 w/ch 280 w peak
- Hi-Fi Grand Prix Winner
- Schotz N.R. ORIGINALLY \$600

NOW ON SALE AT... 288

NAD MR13 #1 Rated

- MTS Stereo/Sap
- 450 Lines S-VHS & RGB inputs
- #1 Rated Video Magazine

CALL FOR PRICE

Atelier Components C2/3

- 20/20 Freq. Resp. Dolby B/C & HX Pro Search, Scan, E/R Counter ORIGINALLY \$700 \$ NOW ON SALE AT...

BBE 1002 For Home \$179 nd Inc. BBE 3012 For Car



THORENS TD280 MKII/33

- Affordable European quality & craftsmanship
- oudiny & craitsmanship.

 5 yr, man. warranty

 Includes Ortolon carl.

 Miso Available
 TD316 MKII TD320 MKII

 TD318 MKII TD520 MKII

 ACCESSORIES

SOUND PROCESSORS dbx 1BXDS......\$179 dbx 3BXDS.....\$179 dbx 3BXDS....\$179 dbx \$NR1...\$179 dbx 120XDS...\$189 dbx 228 dbx 224XDS...\$199 dbx 500xr....\$389

dbx \$X10.....\$50 Audio Video Dynamic Exp. dbx \$X20.....\$50 BOTH FOR \$89

BX-1

dbx BX-1

• 800W/PowerAmp 2/3/4 Ch.

Configuration Wordls Finest

Quad/ Mono Amp ORIGINALLY \$3770

1/2 PRICE SAL

PROTON SD1000 OTHER BRANDS AVAILABLE...

- Remote Control 4-to-7 ch
- 50db Separation Enhancement
- Cinema/Music/Bypass SettingsDialogue Scatter Reduction
- Factory Authorized



Originally \$1000

+ BRANDS AVAILABLE

PROTON

- 50 watts/ch stereo amp.
- Dynamic Power on Demand
- Dual Mono Configuration
- Protection Circuitry

Call for New 600 Series



Originally < \$500

PEAKER BLOWOUT

M-9 Tower Design Dome Tweeter Design

3 way design ORIGINALLY \$1100

NOW ON SALE AT...



Atelier Components

0.00....

- 130 Watt
- Bridgeable / Remote Discrerte Circuitry
 ORIGINALLY \$1000

R4



- ALL MODELS **NOW IN STOCK**
- Model 1.3 •SW 1
- Model 1 Zero Model 2 •M100
 - CALL FOR PRICE



Dual Diaduct ports
1" liquid colled polymer dome tweeter 30-21 Khz freg. response

- •375 watts peak power
- 10-125 watts RMS power handling

7yr. parts & labor varranty

CALL FOR LOW PRICE

JVC HRD850U

5**469**

NEW JVC HRS5800U

•S VHS Replaces HRS6600

LOW LOW PRICE

EVERY DAY Switchers LOW *JXS900*

PRICE JX-SV55

JX5100

SPP90 Cordless Phone CALL

SPP320 10 ch Intercom D66 8X Oversampe

D35

D180 Car CD Player

D555

PORTABLES & PHONES

SONY

FOR

THE LOWEST

PRICE D25 In Stock

EVER

Audio Dynamics CD2000E Originally 1349.99

6 Disc • 120w/Remote AM/FM Receiver CALL!

a/d/s/

• 3 way speaker ORIGINALLY \$1400 NOW ON

SALE AT...



CM7



Not Responsible for type

New York, NY • 212 575-5000 White Plains, NY • 914 948-5050 Westbury, NY • 516 334-3443 Paramus, NJ • 201 652-2882

AUDIO/VIDEO SPECIALISTS

NEW YORK'S ORIGINAL SPEAKER DESIGNERS

> 247-40 JERICHO TURNPIKE BELLEROSE, N.Y. 11001 (516) 354-7006

- · Ultra-thin grills

800-666-6316

LPC, Inc. 503-256-2600

Screened Porch 11'8" x 11'8'

Family Room 19'4" x 13'4"

Breakfast

For advertising information, call Carol Berman at (212) 767-6292

Master Bedroom 18'8" x 13'4"

Mudrod

Sunroom

DEALER SHOWCASE

LOS ANGELES



Surround Sound Specialists Custom Installation

McIntosh Lexicon
Nakamichi B+K
Linn Naim
Mirage Stax
Denon Pioneer Elite

8950 West Olympic Boulevard, Suite 202 Beverly Hills. CA 90211, (213) 276-2001

VALUEable

Products, Service and Consultation designed to give you the maximum performance for your dollar.

Adcom · B&W · Polk · NAD · Celestion Carver · PS Audio · Counterpoint · M&K Denon · Terk · Proton · Sota · ADS Optonica · Canon Video · Tera · Stax Magnum · Ambria · Mod Squad · Thorens Lexicon · Grado · Signet · Klipsch Nitty Gritty · Tara Labs · AudioQuest Paradigm · Talisman · Sumiko Sharp Vision · Sonance · SME



(213) 370-8575 1310 Kingsdale Ave. Redondo Beach, CA. 90278 Mon-Fri 11 am-7pm Sat 11 am-6pm

DIGITAL AUDIO TAPE RECORDERS HONDAY THRU FRIDAY 59:00-6:00 WEEKENDS:HOO-4:00] OVER 25 MAKES & MODELS--IN STOCK NOW PANASONIC SONY JVC AKAI CASIO PIONEER NAKAMICHI NEC TASCAM SHARP FOSTEX & Introducing the smallest DAT to date: THE AIWA HD-X1 DIRECT DIGITAL RECORDING MASH FILTERS DIGITAL IN & OUT RECHARGEABLE BATTERY 256X OVERSAMPLING SUB-CODE EDITING AD CONVERTER W/WIRED REMOTE & CASE INC. 2624 WILSHIRE BOULEVARD SANTA MONICA, CA 90403 (213)828-6487/FAX(213)470-6176



SERIOUS AUDIOPHILES DESERVE SERIOUS SERVICE.

Acoustat • Advent • AKG • Audible Illusions • Audio Pro • Audiophile • Audioquest • Beyer Dynamic • Blaupunkt • Bose • Canon • Cardas • Celestion • Counterpoint • Crest • CWD • Dahlquist • dbx • DCM • Dual • Fosgate • Grado Signature • Hafler • Harman Kardon • Jamc • JBL • JSE • JVC • Lexicon • Magnum Dynalab • MFA • Mod Squad • NEC • Niles Audio • Nity Grity • Ohm Acoustics • Onkoo • Ortofon • Philips • Precise • Proton • PS Aıdio • Revox • SAE • SME • Sonance • Sony • Sum ko • Stax • Straightwire • Superphon • Talisman • Tannoy • TDK • Teac • Thorens • Ungc Box • Velodyne • VPI • Wharfedale

#Reference

Call Us . . . (213) 517-1700 18214 Dalton Ave., Dept. All. Gardena, CA 90248

THE SOUNDS OF MUSIC IN THEIR PUREST FORM

Exclusive South Florida Tara Labs Temporal Continuum Dealer and Leading Distributor of...

3A
Ariston
AS: Tube Traps
Audioquest
Beyerdynamic
Cal fornia Audio
Labs
Carver
Celestion
Chesky
Clear I mage
Cor rad-Johnson
Cyrus
Dorian
Energy
Epicure
Foszate Surround

Hafter

Infinite Slope

JVC Mission Mod Squad Pioneer Prophile Proton Audio Proton Video Sonex Sumlko SME Sumo Tara Labs Space & Time Temporal Continuum Triad Tice VPI



1650 North Federal Highway Pompano Beach, FL 33062 Phone: (305) 942-7074

FREE SHIPPING NATIONWIDE

Visit our SPEAKER FACTORY SHOWROOM at 3021 Sangamon Ave., Springfield, IL 62702

Authorized Dealer:

- B&K/Sonata
- Counterpoint
- Sumo
- Soundcraftsmen
- Thorens
- Parasound
- Fosgate
- Simply Physics
- Sumiko
- Quicksilver



800-283-4644

LEGACY SIGNATURE II

Reel to Real Designs

Central Massachusetts Best Buy In Hi-Fi

ACOUSTAT
AKG
ARAGON
ARISTON
ASC TUBE TBAPS
AUDIO CONTROL
AUDIOQUEST
BEYEROVNAMIE
BOULDER
CHESKY
CHICAGO

DMP DORIAN FINYL FORTE HAFLER

FORTE
HAFLER
HARMAN KARDON
INTRACLEAN
KEF

BEYEROYNAMIC
BOULDER
CHESKY
CHICAGO
DENON
KEF
LEXICON
MOBILE FIDELITY
NAD
NITTY GRITTY

ONKYC ONKYC GRAND INTEGRA ORTOFON PARAZIGM POLK QED

REFERENCE RECORDINGS
REVO>
SCHEFFIELD LABS
SONY
TECHNICS

TELARC

239 Mill Street, Worcester, MA 01602 Tel. 508-791-3411 ext. 315 open Mon-Fri 10am-9pm Sat. 9am-6pm Mastercard, Visa. Discover



Anodyne Group - conrad-johnson - Creek Janis - VPI - Fuseller - Eminent Technology -pos - Essence - Acoustic Energy - Ryan

We hand-build our cabinets for you, custom designed from select exotic hardwoods.

TELEPHONE 301-585-3277
2353 Distribution Circle Silver Spring, Maryland

Don't be fooled by our low-overhead location.

There's no pretentious sales staff. Just the owners,

and we know audio!



DEALER SHOWCASE



Free Turntable Clinica M-Th 10-7 Fri-Sat 10-6 419 14th Avenue SE Minneapolis, MN 55414

Jerry Raskin's

Needle Doctor (612)378-0543 or 1(800) 274-0644

Audio////// Connection

- Audible Illusions
- * Belles Research
- * B & K
- * Celestion
- Counterpoint
- * Heybrook
- * Kimber Kable
- * Lectron
- * Magnum Dynalab
- * Melos
- * Merrill
- * Mod Squad

- MFA & PSE
- Morch Parasound
- Quicksliver
- Reference Line
- Revolver Rebel
- Rotel
- * Spendor
- Taddeo Speakers
- Tice Power Blocks & Titan
- * Vandersteen

SHIP WORLDWIDE HARD TO FIND ACCESSORIES

615 Bloomfield Avenue. Verona, N.J. 07044



201-239-1799



Music & Video Systems for the Novice & Connoisseur

Savant Audio & Mideo

Consultancy - Custom Systems - Acoustic Treatment Installation - Retail

Apogee · Arcici · Audio Prism · AudioQuest Basis · Benz · Cardas · Chesky Chicago Speaker Stand · Clearaudio Cogan Hall · Creek · Delos · Distech · Dorian Electron Kinetics . Eminent Technology First Sound . Garth . Harmonia Mundi Klyne · Last · Lectron · Magnan Merrill . Mod Squad . Mogami . Morch Nestorovic · Neutrik · Opus3 · Pro Ac · Q E D Rega · Reference Recordings · Rotel · Sequerra Sheffield Lab . Sims . Sumiko . Superphon Tara Labs . Target . Tice Audio Vendetta Research • Wadia Water Lily • W B T • and More

> 800-628-0627 Princeton Junction, N.J. 08550

THREE NEW LISTENING ROOMS

605-F Polk Street Pineville (Charlotte), NC 28134

Authorized Dealer For: AKG · ARAGON · BEYER · **B&W • CAMBRIDGE • CELESTION • CHICAGO •** COUNTERPOINT . CRAMOLIN . DAHLQUIST . GRADO . KOSS . MAGNUM DYNALAB . MAY AUDIO · MEITNER · MOD SQUAD · MORDAUNT SHORT · NILES · RATA · ROTEL · SENNHEISER · SHURE · SONRISE · SUMIKO · SUMO · SUMO ARIA · SYSTEMDEK · TERK · TWEEK · VAN DEN HUL · VAMPIRE · VPI · WBT · ZETA AND MORE ASK ABOUT OUR PROFESSIONAL AUDIO DIVISION HUGE SELECTION OF AUDIDPHILE **RECORDINGS AND COMPACT DISCS**

DAT-We have legal DAT with full warranty.

AUDITION THE WORLD'S

FINEST COMPONENTS AND

EXPERIENCE UNPARALELLED

CUSTOMER SERVICE

Music & Sound

Krell Digital

Melior

NAD

Philips

Pro Ac

PS Audio

Polk Audio

Aragon . . . Apogee . . . Audible Illusions ... Audioquest ... Audio Research ... Bryston . . . Canon . . . Compact Discs ... Counterpoint ... Creek ... CWD . Denon . . . Dynavector . . . Grado . . . Jamo . . . Lexicon . . . Livewire . . Magneplaner . . . Magnum Dynalab . . . Mariah . . . Mark Levinson . . . Mission ... NAD ... Nova ... Pinnacle ... Revolver ... SME ... Sota ... Sumiko ... Sumo ... Stax ... Symdex ... Vandersteen ... VPI ... And Much More!

Hi Fi Exchange

FORESIDE MALL · ROUTE ONE FALMOUTH, ME 04105 (207) 781-2326

NEO-STEREO For the New Age

ADS B&W YAMAHA CANON DENON FPOS CWD MEITNER KLIPSCH TRIAD LEXICON NILES THIEL SENNHEISER POLK MITSUBISHI **PROTON** VELODYNE ROTEL MAGNUM DYNALAB SONY MARK LEVINSON LEXICON **ALCHEMIST** TERK **NAKAMICHI** STAX MARTIN LOGAN PIONEER **BOSTON ACOUSTICS** MONSTER CABLE/SIGMA BANG & OLUFSEN

Complete Installation Services U.S. Route 1 and Texas Avenue Lawrenceville, New Jersey 08638

(609)883-6338

Siltech Well Tempered Ensoate SME Knetsu & Many More

Upper Montclair, NJ

Aragon

Benz

R&K

Cardis

Duntech

CWD

Audio Research

Cal Audio Labs

Day Sequerra

Bernardsville, NJ

NAD

Stax

Sumiko

Target

Tera

Thiel

VPI

Wadia

Velodyne

201-744-0600

Metro NY & NJ Readers Call or Write for Free Catalog

ALPHA STEREO

Quality Components, Professional Installation & Service



"We are known for the companies we keep"

Adcom, NAD, Rotel, Onkyo, Denon, Dual, Mission, Celestion, Coustic, Soundstream, Audioquest, Paradigm, Monster Cable, Ortofon, AKG, Stax, Polk Audio, Alpine, Sharp Vision

Northern NY's oldest & most renowned dealer

345 Cornelia St., Plattsburgh, NY 12901

518-561-2822 Fax: 518-561-2961

Monday-Friday 10am-8pm, Saturday 10am-6pm Mastercard, Visa, Discover, Amex

Dealers . . . Just as you're reading this ad, so are thousands of buvers.

For complete information on placing your ad. call Carol Berman at (212) 767-6292.

DEALER SHOWCASE

Apature • Arcam • ASC Tube Traps • Audio Control • Audio Research • Audioquest • B&W • Dual • Entec • Grace • Grado • Krell • Krell Digital • Kiseki • L.A.S.T. Products • • Krell Digital • Kiseki • L. A.S.T. Products • Lazarus • Magnum-Dynalab • Martin-Logan • Mirage • MIT • Monster Products • Premier Tonearms • Premier Stands • Niles Audio • NAD • Ortofon • RPG Diffusers • Sansui/Vintage • Sharp/Optonica • Shure HTS • Signet • Simply Physics • SME • Sonrise Furniture • Sony ES • Sony AV Laser • Soundstream • Stax • Sumiko • Tallsman • Target Stands • TDK • TDL • Terk • That's Tape • Theta Digital • van den Hul • VPl • Tape • Theta Digital • van den Hul • VPI • WBT Connectors • Well-Tempered • Wilson Audio • Yamaha, etc.



1980 Central Ave. Albany, NY 12205 518-452-3525

ELECTRONICS INC

2006 Chestnut St., Phila, PA 19103 (215) 563-466)

Complete Audio Video Store for All Levels of HiFi Enthusiasts

Featuring:

AIWA **ADVENT** ARISTON

GRADO HAFLER

AUDIO DYNAMICS BOGEN

MONSTER CABLE PASD

CAMBRIDGE CELESTION

SONY HIFI/VIDEO **TECHNICS**

DISCWASHER

... AND MORE!!

No charge for shipping

Any Recording By Phone or Mail

Now you can order any CD, Tape, or LP in print from our 200-page catalog. We carry all major labels plus independents like Chandos.

Harmonia Mundi, Sheffield, and many more.



Send \$6.00 (refundable on your first orcer from the catalog) for our 45,000 title catalog with \$50 in merchandise credits. Subscribers get our Annual Catalog

- 1 year of FREE updates covering new releases & specials. Absolutely no obligation or unrequested shipments

Call 2 1-800-233-6357 or send to

Bose Express Music, A5, 50 W. 17th St NYC, NY 10011

We welcome you to our Long Island Showroom

> Accustat • Aragon • B&K • Canton • Celestion Ciation • Conrad Johnson • CWD Furniture Denon · Duntech · Hafler · Harman/ Kardon • JBL Video • Lexicon Maplenoll . Monitor Audio Now Hear This . Sonographe Synthesis · Wadia

> > M-Sat 11-6, Thur. 11-9 & by appt.

DISCRIMINATING EAR

At he Harbourview Shoppes 15:8 Old Northern Blvd. Roslyn, N.Y. 11576 (516) 484-7204

PHILADELPHIA AUDIOPHILES

Acoustic Energy Apogee Ariston Audible Illusions Audiolab

B&K Components

Celestion

Duntach

Esoteric

Goldring Infinite Slope

Dynavector

Eminent Tech

Kimber Kable

Kinergetics

Counterpoint

Lazarus Manienoli Michell Mission/Cyrus M&K Sound Mud Squad Monitor Audio NAD

Koetsu

Music Reference Nalm Audio Oracle Parasound Philips CD PS Audio

Quicksilve

Rega Planar

Snell Soundcraftsmer Sound Lab Stax Straightwire Sugden Sumiko/SME Superphon Tarpet

Roksan

Royd Audio

Rotel

Triad Design Van Den Hul VPI Wacia

Well Tempered Plus a large selection of audiophile LP's & CD's

SOUND SERVICE CO.

8010 Bustleton Ave

Bank Cards Accepted

The Esoteric Ear is your only ou:let for high end audio/video.

- 3 huge dedicated soundrooms
- . Only the finest A/V componentry
- A full selection of Audiophile LPs & CDs
- · Friendly, honest, and expert consultation

▼PI • SimplyPhysics • Aragon • Vandersteen LT2 • Martin Logan • Prodigy • Audioquest Lettl • Counterpoint • Ortofon • Philips A/V Lotel • Krell Digital • Anodyne • Paradigm apogee • Straightwire • Magnum • Talisman .and many more!



Mon/Tues by appt. Wed-Fri 12-8pm Saturday 10-6pm Sunday

13158 Veteran's Memorial Pkwy • Houston, Tx 77014 713-537-8108 • Fax 713 537-9618

OMNI SOUND

For the sound mind

Analogic Des gn Group ASC Tube Traps Athena Audible Illusions **Audioquest** Avalon Acoustics Chicago Speaker Stand Clearaudio Duntech Eminent Technology Forte' Audio Grado Jeff Rowland Design Group Kimber Kable MIT Monster Cabie Nitty Gritty Onkyo Precise Acoustics SOTA Souther Spectra Proton Spica Thiel

Threshold **DALLAS, TEXAS** . . . 214/964-6664 19020 Preston Road (75248)

Vermont's Audio Leader!

DUAL **ARISTON** TARA LABS

PARADIGM · A&R CAMBRIDGE DENOM · SUPERPHON · KLIPSCH B&K - ADVENT - ADS - ROTEL MARANTZ · REGA · AUDIOQUEST PROTON · AUDIO CONTROL · AKG SENNHEISER · CREEK · GRADO TARGET . GOLDRING . AUDIOLAB **BRETFORD · SPICA · KIMBER** AIWA · PRO-AC · VPI · MAGNUM

"INTELLIGENT AUDIO AT REASONABLE PRICES 802-863-4372

207 College St · Burlington, VT 05401

SENSIBLE, PERSONAL HIFT ADVICE, TOLL-FREE

HERE IN VERMONT, PEOPLE DEMAND VALUE. WE DON'T WASTE CUSTOMERS' MONEY,

AND NEITHER DO THESE FOLKS: ARISTON AUDIOQUEST BEW CELESTION DUAL GRADO GRAHAM HAFLER LUKMAN MAGNAVOX (D) MAGNUM DYNALAB MOD SQUAD MONSTER CABLE ORACLE NAD POLK ROTEL WHARFEDALE

5 - YEAR WARRANTIES ON ALL NEW EQUIPMENT, INCLUDING CD PLAYERS, TURNTABLES, TAPE DECKS. NO CHARGE FOR DELIVERY.

> OCIENTIFIC STEREO 128 MAIN ST. BRATTLEBORD VT 05301

1-800-456-HIFI

CLASSIFIED ADVERTISING

CLASSIFIED ADVERTISING

LINE ADVERTISING

CLASSIFIED LINE ADS ARE PAYABLE IN ADVANCE BY CHECK OR MONEY ORDER ONLY. (Sorry, we cannot accept credit cards or bill for line advertising.) ALL LINE ORDERS should be mailed to:

AUDIO MAGAZINE, P.O. Box 9125 Dept. 346-01, Stamford, CT 06925

ORDERS WILL NOT BE PROCESSED WITHOUT ACCOMPANYING PAYMENT FOR FULL AMOUNT. Agency discounts do not apply to line advertising.

CLOSING DATE—First of month two months preceding the cover date. If the first of the month falls on a weekend or holiday, the closing date is the last business day preceding the first. ADS RECEIVED AFTER THE CLOSING DATE WILL BE HELD FOR THE NEXT ISSUE UNLESS OTHERWISE STATED.

GENERAL INFORMATION—Ad copy must be typewritten or printed legibly. The publisher in his sole discretion reserves the right to reject any ad copy he deems inappropriate. ALL ADVERTISERS MUST SUPPLY: Complete name, Company Name, Full street address (P.O. Box numbers are insufficient) and telephone number. Classified ads do not carry Reader Service Card Numbers. Frequency Discounts not fulfilled will be short rated accordingly.

DISPLAY ADVERTISING

DISPLAY ADVERTISERS should make space reservation on or before the closing date. Ad material (film or velox) may follow by the tenth. DISPLAY ADVERTISERS MUST SUPPLY CAMERA READY ART. PRODUCTION CHARGES WILL BE ASSESSED ON ANY AD REQUIRING ADDITIONAL PREPARATION.

ALL DISPLAY CORRESPONDENCE should be sent

Carol A. Berman, AUDIO MAGAZINE 1633 Broadway, New York, NY 10019

FOR RATES & ADDITIONAL INFORMATION: DISPLAY ADS: Carol Berman (212) 767-6292 CLASSIFIED LINE ADS: 800-445-6066



"You pay less when you buy hifi from me. My overhead is low! Come visit & save."

—Charles River

VERY COMPETITIVE PRICING ON THE <u>RIGHT</u> EQUIPMENT

When in Boston, please visit the world's smallest Hi-Fi shop for new: LUXMAN PS AUDIO



STAX
PARADIGM
APATURE
SOTA
NAD

PS AUDIO
HAFLER
CAMBER
GRADO
PHILIPS
SONY

95 Vassar Street Cambridge, MA 02139

617-547-2727



ANNOUNCEMENTS

A TRANSDUCER FOR THE PERFECTIONIST AUDIO-PHILE ONLY. THIS STATE OF THE ART SPEAKER (PAT. PEND.) UTILITIES NO WOOPERS, MIDRANGES, TWEETERS, RIBBONS, ELECTROSTATICS OR CONVENTIONAL PLANAR DRIVES. ABOUT THE ONLY THING OURS HAS IN COMMON WITH OTHER HIGH-END TRANSDUCERS, IS THAT IT RECREATES A NEAR PERFECT SOUND STAGE, FOR FREE INFORMATION ON OUR PRODUCT LINE, WRITE TO: A.W.H., P.O. BOX 591, BELLPORT, NY 11713.

AUDIO CLASSICS

Precision Stereo Components Bought-Sold-Traded-Renaired-Modified Authorized Dealers for: Acoustat Audio Control, Counterpoint, Dahlquist, Hafler, JSE, KEF, Lexicon, Magnum Dynalab, Philips, Stax, Velodyne. AMPLI-FIERS: audio reseach D75N \$900, D79C \$2750; conradiohnson MV100 \$2333. Premier 4 \$2100; Counterpoint SA220 Demo \$2495; Hafler SE120 (\$325) \$269. XL280 (\$675) \$549; Krell KSA80B \$2700, KSA200B \$4500; McIntosh MC225 \$600, MC240 \$1000, MC250 \$350, MC275 Bid, MC502 \$675, MC752 \$675, MC754 \$725, MC2105 \$700, MC2120 \$600, MC2205 \$1400, MC2505 \$450, MI350s Bid. CD PLAYERS: Adcom GCD575 (\$600) \$399; Nakamichi OMS4 \$400; Philips CD80 (\$799) \$675, LHH1000 (\$4000) \$3400: Stax Quattro II (\$3450) \$1999 FQUALIZERS: Audio Control, all models; McIntosh MQ101 \$175, MQ104 \$175, MQ107 \$400. INTEGRATED AMPLIFIERS: McIntosh MA5100 \$399, MA6100 \$550, MA6200 \$1200; Philips DFA980 (\$749) \$649. PREAMPLIFIERS: Adcom SLC505 (\$160) \$125. Counterpoint SA1000 Demo \$795; Haffer Iris Demo \$649; Krell KSP7B \$2250; McIntosh C20 \$600, C22 Bid, C26 \$400, C28 \$450, C31V \$1200, C34V \$1700; Philips DAC960 (\$999) \$699; Threshold FET Ten/HL (\$3000) \$1899. PROCESSORS: Sansui DS77 \$199; Shure HTS5000 \$284. RECEIVERS: McIntosh MAC1700 \$399, MAC1900 \$499, MAC4300V \$2200. SPEAKERS: Acoustat Spectra 11 (\$1095) \$899, Spectra 22 \$1099; Bowers Active 1 \$1200; Infinity RS2.5 \$999; JSE 2 \$1500; Magnepan 1D \$600; McIntosh ML1C \$450, XR19 \$3000, XL1W \$399; Theil CS3 \$1199; Velodyne ULD12 \$1095, ULD15If \$1669. TEST EQUIPMENT Free Catalogue, TUNERS: Adcom GFT555 (\$300) \$225; Magnum Dynalabs FT11 \$325, FT101 \$499. McIntosh MR65B \$299, MR67 \$500, MR71 \$600, MR78 \$1200, MR500 \$800, MR510 \$900, MR7082 \$1200. TUNER PREAMPS: McIntosh MX110 \$299, MX112 \$449. MX113 \$499. TURNTABLES: Sonograph SG3MT w LMT arm \$595; VPI HW19 JR w MMT arm \$789, HW19 III \$975. FREE Catalogue. Layaway Program. Major Credit Cards accepted. 8AM-5PM EST Mon.-Fri., AUDIO CLASSICS, POB 176AAA, Walton, NY. 13856.

607-865-7200

-Audio Advertiser for over a Decade-

Your Next Loudspeaker will be better ...

... if you understand what's important. Speaker Builder offers the insider info you need to buy wisely ... or even to build your new system. From the world's only magazine devoted to loudspeakers.

Box 494, Dept. A95, Peterborough, NH 03458
Only \$45 for two yrs. (12 issues). 1 yr. for \$25 (6), U.S. \$ only,
Canada, add \$4/yr. for postage. Other countries \$40 1 yr.
\$70 2 yrs. air mailed.

ANNOUNCEMENTS

Assannouncingggg!! Assannouncingggg!!

MOSCODE HYBRID HAFLER

POWER AMPS - Enjoy the benefits of Moscode Tube Technology with a Moscode Conversion of Haffers. Call/ Write: CLASSIC AUDIO, 238 Liberty Ave., New Rochelle, NY 10805. (914) 633-3039.

AUDIO KITS/PARTS

Worlds largest DYNACO parts source. FREE Dyna list. Huge (non-Dynaco) inventory!... Project boxes/chassis-ampliffer kits • computer grade capacitors • 75V to 450V! • hardware. OUR PRICES WILL SAVE AN AVERAGE 50%. (Quantity pricing available.) FREE "SCC Update Sheets." *Feature Item** USED Crown stadium amps @ 80% off retail. Sound Values SCC, Box 551AD, Dublin, OH 43017

(614) 889-2117, 10-4.

AUDIO RESOURCE HAS MOVED to its new 4400 sq. ft. store at 3133 EDENBORN AVENUE, METAIRIE, LOUISIANA 70002. We now have five private fistening rooms where you can audition one of the LARGEST SELECTIONS of HIGH END AUDIO EQUIPMENT in the country, AUDIO RESOURCE continues to offer precision-matched tubes, plus sales, service, and restoration of viritage components. Call or write for information on our products and services. AUDIO RESOURCE, 3133 EDENBORN AVE, METAIRIE, LA 70002, (504) 885-6988.

CA\$H PAID FOR STEREO'VIDEO EQUIPMENT. BUY-SELL-TRADE & REPAIR. STEREO CLASSICS, 75 CHURCH ST., NEW BRUNSWICK. NJ 08901 (201) 220-1144, FAX: (201) 220-1284.

CD UPGRADE improves compact disc playback to audiophille quality. Clean highs, greatly increased detail, seperation, placement. Unmatched musicality and vocals. CD UPGRADE applies 2 components to each CD to remove optical, physical and electronic noise from the CD playback system. World patents pending. Send \$2 for postage paid introductory single pack. Compact Dynamics Co., P.O. Box 32014. Euclid, OH 44132. Dealer inquiries on letter head invited.

Michigan Audiophiles! AUDIO ILLUSIONS of East Detroit, Michigan presents these fine products: 3A Loudspeakers, Audible Illusions, Aragon, Audioquest, British Built, Chicago Stands, Creek, Dahlquist, Edison-Price, Haffer, Heybrook, Maston Audio, Musical Concepts, Onix, Ryan, Revolver, Straightwire, Sumo, Wadia & much more!!! Call (313) 772-8822 for more information.

ANNOUNCEMENTS

FREDERICK, MD. Introducing the revolutionary CARY AU-DIO processor/preamp 8 tube amplification. Also B&K, Counterpoint, MIT, ProAc, VTL & Well Tempered. AUDIO SHOP, (800) 878-4434, (301) 695-7083. We sell LPS!

High-end and hard-to-find audio components. New and used. Foreign and domestic. Low, low prices! AUDIO AMERICA (Virginia). Call 1-703-745-2223.

MOSCODES, FUTTERMANS, AUDIO RESEARCH SP3, 6 & 8'S MODIFIED & SERVICED BY GEORGE KAYE. Moscode Designer - Tremendous improvement. Protect your investment. CLASSIC AUDIO, 238 Liberty Ave., New Rochelle, NY 10805. (914) 633-3039.

Old Colony Sound Lab offers a free catalog for the asking. Twenty-four pages of amplifiers, preamps, crossovers, audio accessories, parts, boards, resistors, capacitors, etc. Everything you need for that do-it-yourself project to improve the sound of your audio system. Write Old Colony Sound, PO Box 243A, Peterborough, NH 03458, or call (603) 924-6371.

FOR SALE

AAA—AUDIO ELITE IN WISCONSIN!!!
HAFLER, PS AUDIO, 8&K, JSE, NAKAMICHI, PROTON,
CARVER, ONKYO, ADS, VPI, DCM, SONOGRAPH, FRIED,
NITTY GRITTY, SUMIKO, THORENS, SUPERPHON,
SNELL, M&K, LUXMAN, BOSE, PHILLIPS, VELODYNE and
any others you desire. (414) 725-4431.

CALL US WE CARE!!!

AAA! BLOW-OUT SALE!!!
KEFC-35 S440 now \$299!
CARVER REC.2000 \$1600 now \$899J
YAMAHA RX:300 \$300 now \$99]
100'S OF BLOW-OUT SPECIALS ON VARIOUS
PRODUCTS!
CALL NOW! 414-727-0071

AAA-CALL US NOW! Luxman, Carver, ADS, Nakamichl, Denon, Boston Acoustics, NAD, Celestion, B&W, Adcom, PS Audio, HK, Hafler, AR, B&K, Onkyo, KEF, Proton, Snell, DCM, Infinity, JBL. Counterpoint, JSE, Spica, M&K, Bose, VPI, Sonograph, Sumiko, Thorens, Velodyne, 414-727-0071 FOR THE LOWEST PRICES!

FULL WARRANTY!!
MOST ITEMS IN STOCK!!
OPEN SUNDAYS!!

AAA—LOW PRICES—HIGH END EQUIPMENT!!! PAS AUDIO, HAFLER, B&K, CARVER, NAKAMICHI, SUPS AUDIO, HAFLER, BKK, CARVER, NABL, INFINITY, ONKYO, PROTON, SONOGRAPH, FRIED, NITTY GRITTY, SUMIKO, BOSE, PHILLIPS, DCM, VELODYNE, ADS, VPI, JSE and any others you desire. AUDIO ELITE, (414) 725-4431, Menasha, Wisconsin.

OUR PRICES CAN'T BE BEAT!!!

AAAMPSTRAVAGANZA!!! (ADCOM565MBLOCKS, WARRANTY) - \$1125. (CARVER1.5T) - \$495. (THRESHOLDS200A/AB) - \$1195. OTHERS - \$450-\$900. CASSETTES: (REVOXB710MK1) - \$625. (NAKAMICHIRX202) - \$450. TUNERS: (SUMOCHARLIE - \$350. (KENWOOD8007 (RARE/EXCELLENT) - \$145. (MACMR78) - \$795. OTHERS - \$150-\$250. MUST MAN BE BORN AGAIN? JOHN 3:1-18. JDR, P.O. BOX 502, EAST DETROIT, MI 48021. (313) 949-4567.

AA/SOUND ADVICE


LOW PRICES/FAST DELIVERY! DENON, NAD, CE-LESTION, B&W, HARMON KARDON, JBL, CARVER, NAKAMICHI, BOSTON ACOUSTICS, LUXMAN, PS AUDIO, HAFLER, ADS, M&K, ONKYO, B&K, PROTON, DCM, SNELL, BOSE, VELODYNE, PHILIPS, SPICA, COUNTERPOINT, AND MUCH MORE! 414-727-0071.

FULL WARRANTY!! MOST ITEMS IN STOCK!! OPEN SUNDAYS!!

CALL US!!

Innovative Audio

INNOVATIVE AUDIO PRESENTS SPECTRAL



The DMC-20 establishes a benchmark in preamplifier design. Spectral's innovative architecture provides seven audio sources, phase switching, and full tape facilities. The DMC-20 can provide precision for any phono cartridge. It can offer fully differential balanced input and output capability.

Advanced design techniques produce the fastest signal response known in the audio inclustry. The result is superb musical coherence and transparency. In the DMC- 20 Reference Preamplifier, timeless qualities of care and craftmanship join Spectral's flawless engineering to promise a lifetime of music enjoyment.

OUR BRANDS

Adcom. ADS. Apogee, Bang & Olufsen, Boston Acoustics, B&K. California Audio Labs, Celestion, Conrad–Johnson, CWD, Creek, Dahlquist, Denon, Klipsch, Klyne, Krell, Linn, Martin–Logan, Mirage, MIT, Monster Cable, NAD, Nakamichi, Proceed, PS Audio, Revox, Spectral, Thiel, Yamaha, and more.

OUR FACILITY

Innovative Audio's 6000 sq. ft. facility allows us to perform specific comparisons which include turntable vs. CD, turntable vs. turntable, CD vs. CD, speaker vs. speaker, tapedeck vs. tapedeck, and comparisons among electronics.

Delivery, Installation and Repair Seven Days a Week

We deliver and install at reasonable rates throughout the entire region. In the event you need service, we offer a free loaner for units purchased at Innovative. Service is performed on our premises.

Located just five minutes from Wall Street. Easy to reach by subway or car. Parking nearby. Call for directions.

WE'RE IN THE NYNEX YELLOW PAGES.

(212) 619-6400 or (718) 596-0888.

77 CLINTON STREET, BROOKLYN HEIGHTS, NY 11201

Wonder Link || The Best Digital Cable



Your CD processor cannot give you its finest sound without the optimum signal input from your CD transport. Wonder Link to delivers the quality signal your processor deserves. It is scientifically designed to carry CD information, which is sonically more demanding than the music signal traveling through other cables in your system.

DEW

If you want to get the best performance from your processor, and hear all the music you paid for, use the best digital cable.

Use Wonder Link.

The Mod Royad

Contact your Dealer or call (619)436-7666

Made by TRT- home of Wonder Cap®, Wonder Solder ™, Wonder Wire ™

FOR SALE

AAAMAZING PRICES. NAME BRAND STEREO EQUIP-MENT. FOR CONFIDENTIAL PRICE LIST SEND \$2.00 TO: BACCHUS ENTERPRISES, 747 ROSSMORE AVENUE. PITTSBURGH, PA 15226.

ACOUSTIC ENERGY, AUDIOQUEST, AUDIBLE ILLUSIONS, ARCICI, ASC TUBE TRAPS, B&K, SONATA, CARDAS, CELESTION, CLASSE' AUDIO, CODA TECHNOLOGIES, DYNAUDIO MONITORS, ENSEMBLE, ENTEC. KEFCUSTOM, KIMBER KABLE, LEXICON, MAGNUM DYNALAB, PSE, MISSIONICYRUS, MOD SQUAD, NILES AUDIO, PHILIPS AUDIO VIDEO, REGA PLANAR, SIMS NAVCOM, SONRISE CABINETS, STAX. SONUS FABER, SOUND ANCHOR, TARA LABS, TARGET STANDS, TERA VIDEO, TICE AUDIO, VEOLDYNE. FOR FREE LITERATURE CALL 301-890-3232, J S AUDIO, ONE CHILDRESS COURT, BURTONSVILLE, MARYLAND 20866. AUDITION BY APPOINTMENT, MONDAY THRU FRIDAY 10AM TO 7PM, SATURDAY 11 TO 5. WE HONOR VISA, MC & AMERICAN EXPRESS. FAX: 301-890-3819.

A.D.S., ADCOM, BANG & OLUFSEN, B&W, CARVER, DENON, HARMON/KARDON, NAKAMICHI, KEF, REVOX AND OTHER QUALITY COMPONENTS, ALL PRODUCTS COVERED BY MANUFACTURER'S U.S.A. WARRANTIES. AMERISOUND SALES INC. 24 HRS, EAST: (904) 262-4000, WEST: (818) 243-1168.

FOR SALE

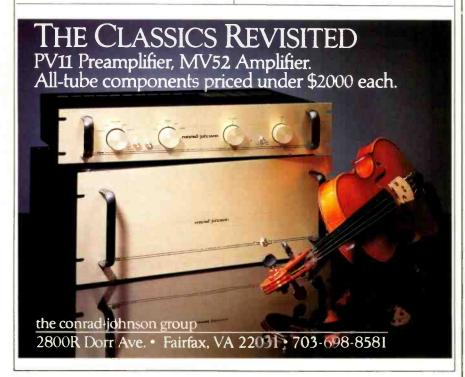
ATTENTION AUDIO BUYERS!!!

AUTHORIZED DEALER FOR...ADS, ALPHASONIK. BOSTON ACOUSTICS, CARVER, DENON. DUAL, HAFLER, INFINITY, KENWOOD, KICKER, MONSTER CABLE, ORTOFON & YAMAHA! THE SOUND APPROACH, 6067 JERICHO TPKE. COMMACK, NY 11725 (516) 499-7680.

AUDIO ARCHIVES IN SAN DIEGO. We sell the new HALES SPEAKERS, CARDAS cables, the C.A.T. preamp. SOUND ANCHOR stands, other select hi-end components. Demos and trade-ins occasionally, (619) 455-6326.

AUDIO BEST: LA, ORANGE, SAN BERNADINO, CALIFORNIA. HOT COMPONENTS: CELESTION SL-3000, COUNTERPOINT. TARALAB. PS DIGITLINK; MIT. AUDIBLE ILLUSIONS; MODSQUAD; ACOUSTAT SPECTRA 11 +: SPICA ANGELA: KINERGETICS; MAGNUM: FOSGATE: B&K. SUPERPHON, MUSIC REFERENCE, RAUNA, SOUNDLAB, VPI, MAPLENOLL, SYSTEMDEK, GRADO, GARROTT, MONSTER, STRAIGHTWIRE, MUSIC CONCEPTS, (714) 861-5413. APPOINTMENT

AUDIO TEST EQUIPMENT by Bruel & Kjaer, GenRad, Hewlett Packard, Rockland, Sound Technology, Spectral Dynamics, Tektronix, Wavetek, and others, Used, guaranteed, low prices, Call for complete list. (401) 421-7430.



TIPS FOR MAIL ORDER PURCHASERS

It is impossible for us to verify all of the claims of advertisers, including product availability and existence of warranties. Therefore, the following information is provided for your protection.

- 1. Confirm price and merchandise information with the seller, including brand, model, color or finish, accessories and rebates included in the price.
- 2. Understand the seller's return and refund-policy, including the allowable return period and who pays the postage for returned merchandise.
- 3. Understand the product's warranty. Is there a manufacturer's warranty, and if so, is it from a U.S. or foreign manufacturer? Does the seller itself offer a warranty? In either case, what is covered by warranty, how long is the warranty period, where will the product be serviced, what do you have to do, and will the product be repaired or replaced? You may want to receive a copy of the written warranty before placing your order.
- 4. Keep a copy of all transactions, including cancelled checks, receipts and correspondence. For phone orders, make a note of the order including merchandise ordered, price, order date, expected delivery date and salesperson's name.
- 5. If the merchandise is not shipped within the promised time or if no time was promised, 30 days of receipt of the order, you generally have the right to cancel the order and get a refund.
- Merchandise substitution without your express prior consent is not allowed.
- 7. If you have a problem with your order or the merchandise, write a letter to the seller with all the pertinent information and keep a copy.
- 8. If you are unable to obtain satisfaction from the seller, contact the consumer protection agency in the seller's state or your local U.S. Postal Service.
- If, after following the above guidelines, you experience a problem with a mail order advertiser that you are unable to resolve, please let us know. Write to Scott Constantine, Advertising Director, at AUDIO Magazine. Be sure to include copies of all correspondence.

FOR SALE

AUDIO BY VAN ALSTINE = AUDIOPHILE QUALITY at affordable prices because we self direct to you. Our great new OMEGA and FET-VALVE (pat. pending) components are original new engineering designs that elimiate transient distortion, have no on or off thumps, are durable and rugged, and sound closer to live than anything else at a rational price. Complete wonderfully musical factory wired amplifiers, preamplifiers, tune CD players, and a great \$99 phono cartndge. DYNACO OWNERS—our complete do-rt-yourself rebuild kits for Dyna vacuum tube preamps and power amps are \$200, including all new PC cards and the preamp has been STEREOPHILE rated for many years. We design new circuits for most Dyna and Haffer solid-state components too. Now ultimate musical enjoyment is much less expensive. Write or call for our new illustrated catalog. Audio by Van Alstine, 2202 River Hills Drive, Burnsville, MN 55337 (612) 890-3517

AUDIO DEN Authorized Sales and Service. ADCOM, ARAGON, ARCAM, B&K, CAL, CELESTION, CONRAD-JOHNSON, HAFLER, KLIPSCH, MAGNEPAN, MIRAGE, MIT, MONSTER CABLE, NAD, NAKAMICHI, PARADIGM, ROGERS, SHURE ULTRA, SONOGRAPHE, SOTA STAX, THETA DIGITAL, VELODYNE, VTL & YAMAHA Audio Den, 2021 Smith Haven Plaza, Lake Grove, NY 11755. (516) 360-1990.

AUDIO NEXUS = QUALITY

Featuring legendary VANDERSTEEN loudspeakers & COUNTERPOINT electronics.

Apogee • Anston • Audioquest • B&K • Cary • Celestion • Counterpoint • Eminent Technology • Forte • Fried • Jamo • JSE · Kimber Kable · Klyne · Magnum Dynalab · Melos · MIT Monster Cable • Musical Concepts • Nitty Gritty • PS Audio • Precise • Rotel • Jeff Rowland • SME • Sony ES • Sota • Stax • Talisman Alchemist • Target • Vandersteen • Vendetta • Wadia. SUMMIT, NJ (908) 277-0333.

BEST TRADES OFFERED! WE BUY, SELL, TRADE, CON-SIGN MOST HIGH-END PRODUCTS. AUDIO DOCTOR, 1518 W. COMMERCIAL, BUFFALO, MO 65622. (417)345-7245. COD/VISA/MC

BUY/SELL/TRADE IN THE AUDIO/VIDEO TRADER! Published monthly. FREE ADS! \$15/yr. sample \$1.00-S.A.S.E. 330 SO. MAIN STREET, DEPT. A, WAKE FOREST, NC 27587.

CABLE TV CONVERTERS AND DESCRAMBLERS DIS-COUNT CENTER! ALL MAKES AND MODELS. FREE CAT LOG! VIDEO-TECH, 3702 S. VIRGINIA, #160-304, RENO, NV. 89502 ORDER TODAY! VISA/MC/COD 800-562-6884

CALL TOLL FREE! 1-/800) 826-0520, NAD + ONKYO + CAR-VER + HARMAN KARDON + ACOSTAT + HAFLER + LEXI-CON . DAHLQUIST . CWD . CELESTION . VELODYNE . PROAC * PROTON * AUDIOCONTROL * CITATION * BE-LLES * FRIED * M & K * STAX * JBL * KINERGETICS * NITTY GRITTY * NILES * MONSTER CABLE * PATTERN * THORENS + GRADO +. SOUND SELLER 2808 CAHILL RD. MARINETTE, WI 54143. FAX # (715) 735-5838, PHONE (715) 735-9002

CASH for USED AUDIO EQUIP. BUYING and **SELLING by PHONE.** CALL for HIGHEST QUOTE. (215) 886-1650. The Stereo Trading Outlet 320 Old York Road, Jenkintown, PA 19046

CLASS A DESIGNER'S MANUAL by engineer of KRELL reference series. SOA amplifiers, pre-amplifiers, crossovers. Circuit-boards available, \$25 plus \$2 shipping, SASE for more information. New England Analog, Post Office Box 38, North Sandwich, NH 03259.

DYNACO ST70 UPGRADES. Gold EL34 Sockets. 1215 Microfarad on-board solid state B+, tnode output, more. Complete service. DoReTech Audio Services, Box 6054, South Hackensack, NJ 07606-4354. (201) 843-0488.

EXPERT RECONDITIONING + VALUE PRICING = MORE BANG FOR YOUR BUCK. WE OFFER RECONDITIONED HI-FI + A FULL 90-DAY WARRANTY FOR THE PRICE OF 'USED." BOUGHT/SOLD/TRADED/SERVICED. 100'S OF UNITS TO CHOOSE FROM, STARTER STEREO TO EN-SOTERIC OR CLASSIC TO CURRENT. WE HAVE IT ALL. CALL US FOR AN ACCURATE QUOTE ON USED EQUIP-YOU WANT TO BUY/SELL/TRADE. MC/VISA PUR-CHASES SHIPPED SAME DAY. THE SOUND EXCHANGE (4) HIGH TECH SERVICES (703) 534-1754



- 1ST RATE RECORDINGS & PERFORMANCES
- MUSIC OF OUR CENTURY & THE PAST
- SOMETHING DIFFERENT AND WORTH LISTENING TO
- RECORDED MAGIC distributed by

UNIVOCAL

CORPORATI 2016 FLINTBURY CT. • SAN JOSE, CA 95148

(408) 270-6033 • FAX (408) 270-6039 IN CANADA INTERLINEAR 105 RIVIERA DR., #3 • MARKHAM, ONTARIO, 1,3R5J7 (416) 479-1893

FOR SALE

EUROPEAN LPs, CDs!

Highest Quality: Classical, Jazz, Unavailable in record stores. Labels: Jeton, Klimo, Odin, Hot Club, "Staccato" from Germany and many more. For information send \$1.00 to AUDIO ADVANCEMENTS, POB 100, Lincoln Park, NJ 07035. (201) 633-1151.

FOR TWENTY YEARS WE HAVE BEEN THE SOURCE FOR REEL-TO-REEL TAPES & HARD-TO-FIND RECORDING SUP-PLIES AT DISCOUNT PRICES. CATALOG AVAILABLE. ALSO INCLUDES VIDEO, SOUND INVESTMENT CORPORATION, 3586 PIERCE DR., CHAMBLEE, GA. 30341 (404) 455-0968. FAX: (404) 458-0276.

ADC

COUNDSTATION CD CHANGER/RECEIVER

- 60 watts RMS per channel
- 4x aversampling



DESIGNATION OF

Random play

- 10 disc magazine memary
- 24 radio presets
- Single disc (plus 1) drawer flexibility for playing one disc anly
- Three tone controls (bass, mid, treble)
- Compact design perfect for home, affice or dorm
- \$529 (Black—Model 1440)
 \$549 (White—Model 1446)

SOUNDIMAGE 3025 SPEAKER SYSTEM



- System includes a pair of Model 3010 loudspeakers and a Model 3015 subwoofer
- 45 Hz-24 kHz + / 3 dB
- Acoustically designed to provide big speaker sound in a compact size
- Elegantly styled and matched to fit any decar
- Optional wall-mount kit
- 150 watts peak power handling
- **\$350**



FOR SALE

FREE CATALOG NEWSLETTER. CD's, DAT, Cassettes, Reel. Write to DIRECT-TO-TAPE RECORDINGS, 14-R Station Ave. Haddon Heights, NJ 08035.

Your Records will sound better and last longer.

Audio Advisor's New "Record Doctor" vacuum cleans records... spotless! Only \$169.95

You don't have to spend \$300 or more to clean your records right-liquid application and vacuum suck-up. New "Record Doctor" exclusively from Audio Advisor cleans records right for only \$169.95.

Get serious

Serious audiophiles ALWAYS vacuum-clean their records-for less surface noise and fewer ticks and pops. Sound is clearer, cleaner... the music more natural. Your amplifer doesn't have to amplify noise!

Longer record life

Records LAST LONGER because your stylus no longer pushes particles of dust into soft vinvl grooves. You protect irreplaceable, priceless LPs for years to come. The "Record Doctor" pays

Sucks up debris

Record Doctor's powerful vacuum sucks up fluid, safely removing dirt, dust, grease and fingerprints. Debris is sucked up, NOT picked up from one part of the record and left on another.

"I can't believe how good my records sound. Record Doctor gets rid of the grunge that was getting between me and the music," says D.P.G., Brooklyn, NY.

"You are right. Record Doctor does the job just as well as an expensive machine," writes O.K. from LA. "And I'd rather rotate the records myself anyway!" (Expensive machines have an extra motor to rotate records. Rotate them yourself and save!)



The Record Doctor Tol

You get the complete package: vacuum machine, professional applicator brush, and cleaning fluid-all for only \$169.95 (220v version \$189.95) plus \$8.95 shipping & handling in US. Satisfaction guaranteed—no other machine near this price cleans records better

Charge It! Amex / Discover / MC/ Visa

1-800-669-4434 Jacksor, inc.

225 Oakes SW • Grand Rapids, MI 49503 616-451-3868 • FAX 616-451-0709



AUDIO ANTHOLOGIES from the '40s and '50s!

In these volumes of *Audio Engineering*'s best articles from 1947–55, the exciting world of that golden era comes to life on every page. Vol. 1: 38 articles; Vol. 2: 45; Vol. 3: 43. Complete with many classic photos and diagrams. \$16.95 each; set of 3, \$42. Please add \$1.75 S/H for one book, 50¢ each additional. MC/Visa welcome. Dealer inquiries invited.

OLD COLONY SOUND LABPO Box 243, Dept. A08, Peterborough, NH 03458-0243
(603) 924-6371 / 924-6526 FAX: (603) 924-9467



ACTIVE ELECTRONIC CROSSOVERS

MODEL 120 CABINET & NEW 120-R "RACK AND PANEL" DESIGNS


Made to order in Butterworth bl-amp, trl-amp, or quad-amp configurations with optional level controls, subsonic filters, or summers. Filters, regulated power supplies, equalizers, are also available.

New catalog and price sheet. Free!

De Coursey Eng. Lab. 11828 Jefferson Bl. Culver City, CA 90230 PHONE (213) 397-9668

FOR SALE

MCINTOSH XRT-22 LOUDSPEAKERS \$4800., (2) MC 2002 \$950. EACH, C-34V \$1600., McD 7007 \$1550, MR80 \$1500., All mint condition. (316) 744-0901 (C.D.T.)



Soundwave[™]

Baffleless Loudspeakers

REFLECTION FREE SOUND

Soundwave loudspeakers have the open, seamless, and transparent sound of the best "panel" (electrostatic, ribbon, and planar) speakers, while offering the superior dynamic range and extended bass response of the best "dynamic" designs. And they offer a stereo image that is second to none.

A revolutionary patented design, achieved by the utilization of acoustic intensity mapping techniques,

Soundwave loudspeakers have a unique "baffleless" enclosure, special drive units, and a 180 degree radiation pattern. The result is sound so natural and three dimensional, you'll think there are live musicians performing in your listening room.

"...the analyzer curve is astoundingly smooth. Subjectively, this speaker's most outstanding characteristic was its superb clarity and resolution of inner detail in complex textures, achieved without excess brightness or exaggeration of sibilance. String sound was smooth and rosiny, imaging was excellent and choir voices could be identified individually. I've heard few speakers that are as satisfying with both pop and classical music."

—Peter W. Mitchell Stereophile, Vol. 13 No. 4, April 1990





conventional loudspeaker

Soundwave loudspeaker

Soundwave Fidelity Corp. 3122 Monroe Avenue, Rochester, New York 14618 (716) 383-1650

FOR SALE

FOR SALE McINTOSH, JBL (ALNICO), KRELL, M. LEVINSON AND OTHER HIGH END AUDIO COMPONENTS. LET ME FIND YOUR HARD TO GET ITEMS. JOHN WOLFF, 313-229-5191 24HR MACH. 6-11PM EST BEST.

GAS EQUIPMENT OWNERS: From repairs to complete rebuilds, we are the GAS specialists. Since 1977. Call or write: GASWORKS, 8675 NORTHVIEW STREET, BOISE, IDAHO 83704, (208) 323 0861.

HIGH-END PERFORMANCE FOR MID-FI WALLETS! WE SPECIALIZE IN HIGH-VALUE COST-EFFECTIVE AUDIO COMPONENTS AND ACCESSORIES. WE ALSO CARRY A LARGE INVENTORY OF HIGH QUALITY SPEAKER AND INTERCONNECT CABLES. IF YOU'RE AN AUDIOPHILE WHO KNOWS THAT FIRST RATE MUSICAL REPRODUCTION NEED NOT COST A FORTUNE, YOU'LL LIKE OUR PROUDCTS, OUR APPROACH, AND OUR PRICES. WE ARE AUTHORIZED DEALERS FOR: AR ES-1 * AUDIOQUEST * B & K * BOSE * CELESTION * FRIED * GRADO SIGNATURE * MONSTER CABLE 'MUSIC REFERENCE 'MUSICAL CON-CEPTS' NELSON-REED 'NITTY GRITTY 'SME'SONY' SOTA 'STAX' STRAIGHTWIRE MAESTRO'S UMIKO' TADDEO 'VMPS' STANDESIGN. CALL OR WRITE FOR OUR FREE PRICE LIST AND NEWSLETTER. IN BUSINESS FOR 18 YEARS - WE SHIP WORLDWIDE AND ACCEPT MASTER-CARD, VISA AND AMERICAN EXPRESS. FOR ADVICE AND PRODUCT INFORMATION CALL 916-345-1341. FOR OR-DERS PRICE QUOTES AND NEWSLETTER REQUESTS. ONLY, CALL 1-800-222-3465. HCM AUDIO 1015 MANGROVE AVE. CHICO, CA 95926

MCINTOSH Bought-Sold-Traded-Repaired. FREE Catalogue. See our ad at the beginning of the classifieds. AUDIO CLAS-SICS, POB 176MB, Walton, NY 13856 607-865-7200, 8AM-SPM EST Mon.-Fri.

-Audio Advertiser for over a Decade-

MUSICAL DESIGN D-140

THE MUSICAL DESIGN D-140 IS FINALLY AVAILABLE:

140 W/CH MOSFET AMPLIFIER, LINEAR
MOSFET DRIVERS ODUAL-MONO POWER SUPPLY,

100,000 MFD STORAGE •ALL ALUMINUM CONSTRUCTION, HI-QUALITY GOLD CONNECTORS •THE MUSICALITY OF A "CLASSIC" WITH "WORKHORSE" RELIABILITY •DESIGNED BY MUSICAL CONCEPTS.
MUSICAL DESIGN • ONE PATTERSON PLAZA • ST.

LOUIS, MO 63031 • 314-831-5802 • SEND FOR DETAILS

• DEALER INQUIRIES INVITED!



The mark of a true Denon.

This sticker tells you who is an authorized Denon dealer and who isn't.

Some people who offer Denon products are not authorized dealers. That can lead to problems.

First, only authorized dealers offer you the protection of a Denon warranty with your purchase: at other dealers, you may have no warranty at all.

Authorized Denon dealers stock only components designed for the U.S., and have the training to help you select the one right for you.

Authorized dealers know Denon technology inside and out and stock factory parts for your Denon to preserve true Denon sound.

So before you buy your Denon, look for this Denon Authorized Dealer Sticker.

It assures you of the authentic Denon technology and support you expect. And nothing less.

To find your nearest AUTHORIZED Denon Dealer call: 1-201-575-7810 (9:00 am-5:00 pm EST) DENON

FOR SALE

HAFLER, TEXAS BIGGEST DEALER, TOBY CORPORA-TION. Also ROTEL, TOBY HI-TECH HOME, CAR SPEAKERS, SATELLITE, SUBWOOFER SYSTEMS, 817-732-6301, 2060 Montgomery; Fort Worth 76107.

HI FI CLASSICS - SELECT USED AUDIOPHILE and hi-end components BOUGHT-SOLD-TRADED, Inventory list available, Helpful competent sales department. The best prices in any town!! FAX (718) 318-9618, TEL (718) 318-9623.

McINTOSH: BUY/SELL

WANTED: McINTOSH, MARANTZ, AUDIO RESEARCH, DYNACO, LEVINSON, KRELL, ALTEC, JBL. TANNOY, CJ, SE-QUERRA, WESTERN ELECTRIC, TUBE & SOLID STATE. BUY-SELL-TRADE. MAURY CORB, 12325 ASHCROFT, HOUSTON, TX 77035. (713) 728-4343.

MIT, MAS MasterLink, OCOS, VdHul, Cardas cables, custom terminations, Camacs, XLR balanced, hi-flexibility tonearm sets; Atma-Sphere OTL, Vendetta Research, custom Shallcross volume controls; Wonder Caps-solder-wire; all types of audio connectors, tonearm and chassis wires; NAVCOM; Tone Cones, many accessories-mod parts, \$1 catalog (\$3 overseas); Michael Percy, Box 526, Inverness, CA 94937; (415) 669-7181

MUSICAL CONCEPTS

OFFERS THE FINEST SOUNDING MODIFICATIONS FOR ADCOM, B&K, HAFLER(INCLUDING CD), PHILIPS MAGNAVOX CD. WITH 11 YEARS EXPERIENCE PRO VIDING "CLASSIC" SOUND QUALITY AND HIGH RE-LIABILITY, WE HAVE THE PRODUCTS TO BEAT! DON'T SETTLE FOR UNKNOWNS! THE BEST IS AFFORD-ABLE! NEW! PA-1 CIRCUIT BOARDS FOR HAFLER AMPS, P-555 FRONT-END, I/O ASSEMBLY FOR ADCOM GEA-555, EPOCH IL ERA ILAND ENIGMA ILCD PLAYERS. UNTOUCHED IN THEIR PRICE CLASSES! SEND FOR BROCHURE OF OUTSTANDING ADCOM, B&K, HAFLER MODIFICATIONS, PLUS TEFLON® MC-3, SUPERCON-NECT III. MODS FOR YOUR CD PLAYER, MUSICAL CONCEPTSONE PATTERSON PLAZAOST. LOUIS, MO 630310314-831-1822

PARASOUND: The entire line of PARASOUND pre-amps, power amplifiers and tuners is available nationally through A & S SPEAKERS, a leader in mail order sales since 1980. 3170 23rd Street, San Francisco, CA 94110. (415) 641-4573; FAX: (415) 648-5306.

PAUL HEATH AUDIO

AUDIOSTATIC ELECTROSTATICS, ALTIS BITSTREAM TECHNOLOGY, AUDIBLE ILLUSIONS, B&K, CONVER-GENT AUDIO TECHNOLOGY, GRYPHON, CLASSE AUDIO, CARDAS, DYNALAB, PS AUDIO, PHILIPS, MERLIN, MFA, MUSICAL REFERENCE, RAY LUMLEY, PRECISE MENTMORE, QUICKSILVER. 217 ALEXANDER, ROCHESTER, NY 14607. (716) 262-4310.

PS AUDIO—SUPERB!

FAST, FREE SHIPPING! KNOWLEDGEABLE, FRIENDLY SER-VICE! AUDIOQUEST, AUDIRE, CWD, FRIED, GRADO, KINER-GETICS, LEXICON, MIRAGE, MONSTER, QUAD, SOTA, SPICA, STAX, STRAIGHTWIRE, THORENS, VPI, MORE READ BROTHERS-STEREO, 593 KING STREET, CHARLES-TON, SOUTH CAROLINA 29403. (803) 723-7276.

QUADROSOUND MUSICPRODUCTION has released the first new quadrophonic recordings, of course also for the fans in the USA. Actual obtainable on analog discrete 4-channel open reel tape and compact cassette, digital if possible. Ask for more information by P.O. Box 610411, 2000 Hamburg 61, West-Germany

BADAR DETECTORS

WE WILL MEET ANY PRICE AT COMP-U-TRONIX RA DARWORLD. WE DISCOUNT COBRA . SOLO . BEL . UNIDEN ● WHISTLER ● SPECTRUM ● MAXON ● K-40 & MORE! CALL 1-800-237-2897, 24 HOURS, 30 DAY MONEY-BACK GUARANTEE, FREE DOUBLE WARRAN-TY UP TO 1 EXTRA YEAR! VISA/MC/AMEX/DISC CHECKS, 210 SQ, MILWAUKEE, WHEELING, IL 60090

SAVE 40% ON HIGH-END home speakers. subwoofers, amplifiers. FREE CATALOG! 3021 Sangamon Ave., Springfield, II. 62702. 1-800-283-4644.

We're Esoleric because . . .

We prefer to part from the mainstream to bring our customers components that reveal more of the music naturally! "Product name value" does not guarantee musical accuracy: therefore, we choose components designed and manufactured by people dedicated to "high fidelity" instead of "high profile"

HIGH END COMPONENTS FOR THE AUDIO PERFECTIONIST

AKG K1000 ◆ ALTEC LANSING ◆ APOGEE ◆ BARCLAY ◆ BEDINI COUNTERPOINT • HAFLER • HARTLEY • LEXICON • MARANTZ • PRECISE ROTEL ◆ JEFF ROWLAND ◆ SHAHINIAN ◆ TDL ◆ WADIA ◆ AND MORE

ESOTERIC SOUND, CONVENTRY COMMONS RTE 347, STONY BROOK, N.Y. 11790 516-689-7444



Brown Electronic Labs 2530 Berryessa Rd., Suite 126, San Jose, CA 95132



NEW "POWERHOUSE" FROM TRIPPLITE.



For people who can't get enough clean, safe power!

Tripplite LCR-2400 "Power House" cleans RFI poise from your power line ... suppresses surges and spikes and regulates voltage for full power at all times. No ordinary line conditioner does all this - they are made too cheaply.

Why your stereo may sound worse than ever. And what to do.

Radio Frequency Interference (RFI) is Enemy #1 RFI plays havoc with phono preamps, FM and TV tuners, video, etc. There's more RFI than everhouse wiring and extension cords act like antennas. Smart thing to do is filter RFI from your power line first - with Tripplite LCR-2400.

Low voltage is Enemy #2. A refrigerator, furnace, air conditioner, or heavy demand in your building or neighborhood may cut voltage up to 20%. When voltage conks out Tripplite LCR-2400's big-brute transformer automatically kicks in. Tripplite boosts or cuts power so your system gets 120 volts, at all times. Five LEDs show you what Tripplite is doing.

Go ahead, protect your whole system.

Forget puny power strips with six or eight outlets. Tripplite LCR-2400 has 14 outlets - 12 on back, 2 on front - and provides up to 2,400 watts of clean, constant voltage. Protect everything - delicate microprocessors to large amps - against damaging, devastating spikes and surges.

Hear and see the difference or money back.

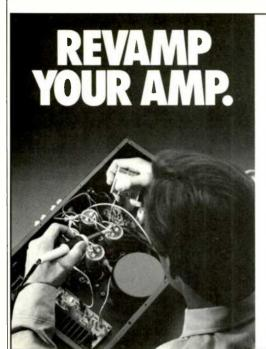
Try the Tripplite LCR-2400 Power House for 30 days. Purchase price refunded if not satisfied. Made in USA by Trippe Manufacturing Co., est. 1922. Only \$399.00 plus \$14.95 shipping in the US.



CHARGE IT! Amex/Discover/Mastercard/Visa

1-800-669-4434

Not a store. More. 225 Oakes SW., Grand Rapids MI 49503 616-451-3868 FAX #1-616-451-0709



We make good amps great.

At Professional Mod Service, we take your Adcom, B&K, or Hafler amp and make the bass more powerful and the mids and highs clearer. By the time we're through, your amp will sound as good as amps costing twice as much.

How do we do it? We make real improvements, developed with factory engineers. We use nothing but premium materials. And our technicians are real pros with years of experience.

Pickup service.

Call us and we'll pick up your amp. Or send it to us with \$199.95 plus \$14.95 shipping. We'll revamp your amp, spec it out, and return it insured.

1-800-334-0295

Amex/Visa/MC/Discover

Professional Mod Service, Inc. 225 Oakes SW Grand Rapids, MI 49503 616-451-3527 FAX 616-451-0709

New England's Red

Denon - Dual - Haffer - Infinity - JVC Video - Krell - Krell Digital - Lexicon - Magnum - MIT - Mod Squad - Monster - NAD - NHT - Onkyo - Ortofon - Proceed - Proton - Shure - SME


Sound & Music

FOR SALE

USED ACCUPHASE CD PLAYER \$4950; HK VPM600 VID-EO PROJECTOR \$3900; LINN DMS \$2250; MERIDIAN 207 CD \$900, 201 PREAMPLIFIER \$500; SONOGRAPH SA-120 AMPLIFIER \$700; TANDBERG 3018 PREAMP \$900; VELODYNE UDL 18 SUBWOOFER \$1500; CALL TERRY AT (402)391-3842.

·i·n·t·r·o·d·u·c·i·n·g·

THE AUDIO GLOSSARY n 1 intriguing new volume by J. GORDON HOLT, founding editor of Stereophile 2 indispensable reference tool 3 lasting conversation piece 4 complete with more than 1,900 entries 5 available in softbound, hardbound, and speciallybound, autographed Limited Edition 6 illustrated 7 great gift idea!



☐ YES! Please send me	TOTAL
Softbound BKAA-7/S @ \$9.95 \$	
Hardbound w/ dust jacket BKAA-7/H @ \$17.95 \$_	
Autographed Limited Edition BKAA-7/L @ \$30 \$_	
Please add \$1.75 shipping for first book, 50¢ each add'l\$_	
□ CK/MO enclosed □ MC □ VISA TOTAL ORDER \$_	
MC/VISA	EXP.
NAME	
STREET & NO.	
CITY STATE	ŽIP
OLD COLONY SOUND LAB	
PO Boy 2/3 Dept A09 Peterborough NH 03/58-02/3 us	• 4

(603) 924-6371 / 924-6526 / FAX: (603) 924-9467

Answering machine for credit card orders only: (603) 924-6371 before 9:00 a.m., after 4:00 p.m. and weekends Have information plus MC/VISA available

FOR SALE

60 YEARS IN BUSINESS ... WE MUST BE DOING SOMETHING RIGHT! If it's a much-in-demand audiophile product, we're likely to have it for immediate shipment. Consult with one of our quiet experts or just order U.S.—warranteed components directly. VISA/ MC. Ask for Steve K. or Dan W. SQUARE DEAL, 456 Waverly Ave., Patchoque, N.Y. 11772. (516) 475-1857; (800) 332-5369.

"SOUND YOU CAN TOUCH"

FEATURING: AUDIOQUEST . BARCLAY DIGITAL . CLASSE . GRADO SIGNATURE . KOETSU . MAGNUM DYNALAB . MUSIC METRE . PROAC . REFERENCE LINE . BYAN ACQUISTICS . SANSULVINTAGE . SUPER-PHON ● TARGET ● WADIA ● WELL-TEMPERED ● CUS-TOM CABLE TERMINATIONS. AUDIO EXCELLENCE, LIV-ERPOOL, NY (315)451-2707. VISA MC AMEX.

STEREOWORKS DEMO SALE

CELESTION SL700 \$2,050; SL6SI \$725; EMINENT TECH-NOLOGY LFT3 \$2,250; EUPHONIC TECHNOLOGY ET650 CD PLAYER \$1,050; FORTE 3 AMPLIFIER \$855; SUPER-PHON MAXX80B AMPLIFIER \$370; THRESHOLD FET10 HI \$1,525, PHONO \$935; WELL TEMPERED RECORD PLAYER \$725. ALL MINT, FULL WARRANTY. MC VISA, STEREOWORKS. HOUSTON TX (713) 497-1114.

SUMO ANDROMEDA-II: \$950. DBX BX-1: \$1250. BOTH AMPLIFIERS IN FACTORY-SEALED CARTONS; WAR-RANTY. REVOX B-215 CASSETTE, LIKE NEW W BOX: \$950. JOHN 213 837-2731

THE AUDIO CHAMBER!!!

GRAND OPENING! FIRST USED HIGH-END STORE IN BAY AREA WITH LISTENING ROOM. WE BUY-SELL-TRADE CELLO, LEVINSON, KRELL, ARC, THRESHOLD, ETC. 415-549-2178. 1717B UNIVERSITY AVE., BER-KELEY, CA. 94703 11AM-6PM MON.-SAT., 12AM-5PM

TOLL-FREE SPECIALS LINE, 1-800/669-0656. Acoustat, Adcom, B&W, CWD, Denon, Design-Acoustics, Dual, Forte, Harman-Kardon, Infinity, Linn, Magnum-Dynalab, Ortofon, Philips, Rotel, and others.

TORUMAT PRODUCTS AVAILABLE: TM-7XH LT Fluid, TC-2 Contact Enhancer, Torumat Turntable Mat & Clamp. Dealer inquiries invited. Box 373, Rocklin, CA. 95677 916-652-6074

USED AND DEMO EQUIPMENT: Audio Research SP-9 & LS-1; Counterpoint SA-11, SA-20, SA-100, SA-220, SA-1000, SA-2000, SA-3000 & SA-5000; Celestion SL 700; Mark Levinson 20.5, 20 & 26; B&W 800 Matrix; Revox B226S & B126. Call AUDITION AUDIO for pricing and details at (801) 467-5918. Visa, MC, Amex accepted.



THE ULTIMATE DYNAMIC RANGE CONTROLLER

5-BAND STEREO EXPANDER CPU MICROCOMPUTER CONTROL 5-BAND STEREO COMPRESSOR 5-BAND TRANSIENT RECOVERY INDIVIDUAL BAND PRESETS

5 MEMORY SETTINGS & BACKUP 106 dB PEAK-A-WEIGHTED NOISE FULL-FUNCTION WIRELESS REMOTE EXCLUSIVE DOWNWARD EXPANSION — EIA BACK MOUNTING & MORE

ORIG. \$1400.00 NOW

\$799.00

- · Add impact and crispness to any material
- Reduce hiss from analog-mastered CDs
 Restore lost dynamics on FM, TV, LPs, etc
- · Compress digital recordings with no side effects
- · Ultra high-end specs w/latest dbx VCA technology

Limited availability. Exclusive Distributor: Audio Marketing P.O. Box 886, Culver City, CA 90232 (213) 839-2000

24-month factory warranty

Free shipping on prepaid orders

FOR SALE

TRADE UP! Aragon, Martin-Logan, Krell, Quicksliver, NAD, B&W, CAL, Vandersteen, NAIM, Sony, Spica, Dynalab, Rogers, Bryston, Rotel & Audioquest. AUDIO ENSEMBLE, 2 Pauls Way, Amherst, N.H. 03031 603-886-4742

LOUDSPEAKERS

ABSOLUTE SATISFACTION. Save 50-75% on AUDIO CONCEPTS, INC. speaker kits. Sixteen models from \$139. (also assembled). Thirty day money back guarantee if not 100% satisfied. Free catalog 1-800-346-9183. Audio Concepts, Inc. 901 South 4th Street, La Crosse, WI 54601

A.D.S., ADCOM, BANG & OLUFSEN, B&W, CARVER, DENON, HARMON/KARDON, NAKAMICHI, KEF, REVOX AND OTHER QUALITY COMPONENTS. ALL PRODUCTS COVERED BY MANUFACTURER'S U.S.A. WARRANTIES. AMERISOUND SALES INC. 24 HRS, EAST: (904) 262-4000, WEST: (818) 243-1168.

Advent woofer foam replaced, Half cost of new. \$60/pair prepaid by money order. Includes return shipping. NEV ISONICS, 2226 Taylorsville Rd., Suite 101, Louisville, KY 40205.

A & S SPEAKERS imports the world's finest speaker components, crossovers, and kits: Dynaudio, Scan Speak, Focal, Morel, MB Electronics, Peerless, Polydax, SEAS LPG, Eton. We also ship VMPS systems and kits and Parasound Amplifiers. Free literature, 3170 23rd Street, San Francisco, CA 94110. (415) 641-4573; Fax (415) 648-5306.

BEST SELECTION-50 HOME. SUBWOOFER. CAR & PRO SPEAKERKITS. JBL. DYNAUDIO, POLYDAX, KEF. MOREL, SEAS, VIFA; AWARD-WINNING ELECTRONIC CROSS-OVERS, RTA'S, 64p CATALOG, \$2. GOLD SOUND, BOX 141A, ENGLEWOOD, CO 80151

CUSTOM ELECTRONIC CROSSOVERS, 6 to 36 dB/Oct. Also Snell, Magnepan versions. DB Systems, POB 460, Rindge, NH 03461, (603)899-5121.

ELECTROSTATIC SPEAKERS OUR SPECIALTY! Vacuum tube controlled. Latest technology and modular design, "Risk free" thirty day home trial. Uncompromised performance at factory direct pricing. DAVID LUCAS, INC., DEPT. A, 924 HULTON ROAD, OAKMONT, PA 15139. (412)

LOUDSPEAKER COMPONENTS-KITS. Dynaudio, Morel, Eclipse, Focal, Peerless, Eton, Vifa, more! Crossover parts-design books also. Catalog \$1. Meniscus, 2442 28th St. S.W. Wyoming, MI. 49509, (616) 534-9121





Soft Shoes Advanced Component Damping Feet

The Mod Squad, manufacturer of Tiptoes, introduces a new type of damping feet designed to lift the vibrational veil from your music. Soft Shoes' superior dampling profile combines three Important factors. Stiffness limits lateral vibrations. Nonreactivity eliminates vibration amplification at their own resonant frequency. Self-damping prevents vibration propagation in both structural and environmental domains. This unique blend of low reactance and resistive loss replaces smearing and grundginess with lucidity and transparency.

So slip some Soft Shoes under your components and enjoy cleaner, clearer music. A convenient center hole lets you attach them

permanently. Audition them at your local Mod Squad Dealer, or contact

542 N. Hwy. 101 • Leucadia, CA 92024 • (619) 436-7666



Manufacturers of precision audio electronics since 1975. Made in USA, 5-year warranty, 1-day turn-around for service. Preamps, power amps, tone controls, electronic crossovers, head amp, and phase inverter. Also audio accessories and test CDs. Main Street, P.O. Box 460, Rindge Center, NH 03461. Phone (603) 899-5121. VISA/MasterCard.

Speaker Design on the Mac!


- Calculates Vent and Enclosure Dimensions
- Plots the response of any Driver/Box Combination
- Large Driver Library Included (easy to expand)
- Software and Users Guide: \$145.00

 349 W. Felicita Ave., Suite 122,

Mac**Speakerz**

from True Image

Escondido, CA 92025 619-480-8961 Visa/MC



WeberWire was created by Jeff Weber, Grammy® winning record producer, as a completely neutral transfer path between amplifier and loudspeaker to facilitate evaluation of original master tapes

WeberWire is superior in every characteristic:

Resistance 0.00053 Ohm/ft, for transmission and return paths com-bined!

Current capacity 100 RMS amperes, 500 pk. amperes

Inductance 0.024 µH/ft. 8 ft. lengths exhibit less than 0.2 dB loss at 100 kHz with typical loudspeaker loads

Capacitance 0.2 nanoFara 0.2 nanoFarads/ft, enable use without external "damping" networks

distributes impedance characteristics to suppress reso-nance and reduce phase noise

Balanced-lamina Pure silver surfacing on oxygen-free copper balances skin effect resistance to maintain constant resistance to the highest frequencies

Teflon* insulation Maintains a 2.1 die-lectric constant from dc to 100 megaHz. (Other insulations may vary by as much as 100% over this High-current terminations Gold plated connection hardware exceeds welding requirements

*Trademark of DuPont

Fig. 1 Transmission char-Iransmission char-acteristics for 15 ft. of WeberWire–1Ω source, 8Ω resistive load–communicat-ing a 100 kHz square wave. The upper limit of WeberWire is just beginning is just beginning to be observed as the extremely high harmonics of the overshoot from the overshoot from the signal generator (upper trace) are noticeably reduced. Nevertheless, the bandwidth of WeberWire permits the wave itself to be reproduced without tilt or other anomaly. anomaly



Exclusively distributed by InConcert division Threshold Corporation 12919 Earhart Ave. Auburn, CA 95603. 800-888-8055

IT'S TIME YOU CLEANED **UP YOUR IMAGE**

Without Missing Link™, you're audibly missing a newly discovered refinement not available with any electronic manufacturers original power cable. A refinement of sound being reproduced from component to com ponent, clearly audible as increased transparency of wider and deeper soundstage, spatial coherence around instruments and voices, recovery of hidden nuances, increased clarity across the audio band. low frequencies that are cleaner and have more authority, a delicate intimacy of high. seamless tonal balance and holo graphic musical images. Hearing is believing what Missing-Link can recover and enhance in your audio system.

distributed by





2016 FLINTBURY CT. SAN JOSE, CALIFORNIA 95148 408-270-6033 FAX 408-270-6039 IN CANADA, INTERLINEAR, 416-479-1893

AUTHORIZED DEALER RCA SAE SANSUI SANYO SONANCE

- ADC FISHER
 GE
 HAFLER
 HITACHI
 JVC
 KENWOOD ADVENT
- AKG ALTEC LANSING AUDIO SOURCE BAZOOKA KICKER LEXICON MINOLTA MITSUBISH
- BELLTRONICS MONSTER CARLE CARVER MISSION MILES AUDIO CELESTION
- CERWIN VEGA CITIZEN COBRA COUSTIC CWD
- DCM DENON PROTON

* NILES AUDIO * TECHM ONKYO * TOSHIB ONKYO * ORION (CAR AMPS) * TRIAD * OLYMPUS * YANAH * PANASONIC * ...AND * PARADIGM * PHILIPS * PINNACLE AUDIO * ANY

NOT LISTED!

SONY SOUNDCRAFTSMEN

CALL FOR

ANY BRANDS

SOUNDSTREAM

STILLWATER

STAX

KICKER

SUNPACK

TECHNICS

Center Rt. 23 South Kinnelon NJ, 07405 201-838-3444

LOUDSPEAKERS

KITS, CABINETS & ASSEMBLED SPEAKER SYSTEMS 14" X 20" CATALOG OF HANDCRAFTED SPEAKERS. \$5.00 (REFUNDABLE WITH ANY SYSTEM ORDER). AD-VANCED SOUND, DEPT. A, 711 E. MAGNOLIA AVENUE, KNOXVILLE, TN 37917. (615) 637-6694.

145 W. 26th. St, NYC, NY, 10001 NY m: (212)691-5823/24 1-800-443-4249

·for those who thought excellence WC. could never be so affordable

Audiophile's Choice

QED P300 AMP **QED C300 PREAMP** British MAGNAVOX CDB-630 CD

European EPOS ES-14 SPEAKERS British

Little under

\$3000.00

Audio/Videophile's System

JVC SUPERDIGIFINE **☆ XLZ1010VTN** RECEIVER **☆ XLZ1010TN** CD-PLAYER JBL XPL-90 SPEAKERS - front **SONANCE** FLUSHMOUNT - rear Makes this a wonderful system under

\$3200.00

BUDGET SYSTEM

CREEK 4040 AMPLIFIER CASTLE 'TRENT' SPEAKERS **MAGNAVOX CDB-610** CD-PLAYER

Beautiful sound for under \$900.00

BACK TO SCHOOL SPECIAL

SONY D-555

\$329

DENON DCP-50 Portable CD-PLAYER with remote ctrl. **GOODMANS MAXAMP** Powered SPEAKERS 12 Under

\$600.00

Sound Advice-Sound Equipment-Sound Deals

AUTHORIZED DEALERS: •COUNTERPOINT•PS AUDIO•YBA•CREEK•DCM•MARANTZ JBL-TARGET-HAFLER-CITATION-MISSION-TANNOY-ald/s-GOODMANS-ACOUSTAT-Van Den Hul OHM-ENERGY-LANTANA-LAZARUS-TARDIS-AKG-STRAITWIRE-MONSTER CABLE-TERK-JVC SUPERDIGIFINE-ADVENT-DUAL-REVOLVER-GOLDRING-THORENS- and much more!

LOUDSPEAKERS

FRIED SPEAKERS & KITS

STATE-OF-THE-ART! AMAZING PERFORMANCE PRICE! FREE SHIPPING, KNOWLEDGEABLE, FRIENDLY SER-VICE! AUDIOQUEST, AUDIRE, CWD, GRADO, KINERGE-TICS, LEXICON, MIRAGE, MONSTER, PS. QUAD, SPICA, STAX, THORENS, VPI, MORE. READ BROTHERS STER-EO, 593 KING STREET, CHARLESTON, SOUTH CAROLI-NA 29403. (803) 723-7276.

LEGACY SIGNATURE ILLIMAGINE THE IDEAL DI-MINISHING LINE SOURCE LOUDSPEAKER. BEGIN AT THE TOP OF THE TOWER WITH A SAMARIUM COBALT RIBBON FOR THE ABSOLUTE IN TRACING SPEED AND "AIRINESS" HAND-OFF TO A METAL-LIZED DOME WITH NEARLY 5 LBS. OF MAGNET STRUCTURE TO DETAIL THE PRESENCE BAND. PROVIDE THE SWEETEST VOCALS POSSIBLE WITH TWIN SEAS 6.5" MIDBASS DRIVERS, PUNC-TUATE THE SUBTERRANEAN WITH THREE CARBON/POLY SUBWOOFERS. INCLUDE CARDAS LITZ, TIFFANY BIAMP INPUTS AND A TEN YEAR WARRANTY. \$2696/PR SHIPPED REFUNDABLE. OAK WALNUT MAHOGANY BLACK LACOUER HOME AUDITIONS, RTRD, 3021 SANGAMON AVE-NUE, SPRINGFIELD, IL 62702. 1 (800) 283-4644

MIRAGE LOUDSPEAKERS-YES!

FINEST BRANDS, KNOWLEDGEABLE, FRIENDLY, SER-VICE! FREE SHIPPING, READ BROTHERS STEREO, 593 KING STREET, CHARLESTON, SOUTH CAROLINA, 29403. (803)723-7276

MORE BASS 4 YOUR BUCK!

Blow away B&W, Celestion & AE without blowing big bucks. After three years development, San Francisco Sound-Works' newest marvel: three-way floorstanding speakers with contemporary styling, superb dynamics & ultrafast bass. Superior construction, seperate time-aligned enclosures, Eton & Seas drivers, exquisite crossovers, Music Posts, & too many other tweeks to mention. Save \$\$ buying factory direct. \$1400 wo/finish or \$2200 w/finish, 15-day trial available. Call (415) 665-0899 anytime or write 1282 8th Avenue, San Francisco, CA 94122.

SAN FRANCISCO & NORTHERN CALIFORNIA'S JBL & ALTEC SPEAKER HEADQUARTERS, HARTSFIELD PARAGON, OLYMPUS, HARKNESS, BARON, LANCER 99 & 101, EVEREST I \$6000 & EVEREST JR \$1999. ONLY AT HAL COX. 164 TAMALPAIS AVENUE, MILL VALLEY, CA 94941 (415) 388-5711 OR (415) 453-1130. FREE DELIV-ERY IN NORTHERN CALIFORNIA. SINCE 1947

SAVE 44% ON HIGH-END loudspeakers, subwoofers. Factory full warranty. Free catalog. AUDIO REFERENCE, 3301 Spring Mountain Rd., Suite 11, Las Vegas, NV 89102. 1-800-AUDIO-LV.

SOUND ANCHORS

Specialty Audio Stands

SOUND ANCHORS stands come PREFILLED with special materials to dampen resonances and add mass, you don't have to fool with sand or shot, SOUND ANCHORS stands are engineered to interface with your specific components. and speakers so they sound their best . , period, Special stands are available for these speakers. Vandersteen 2-C, B&W 801 Matrix, Spica TC-50, Sota Panarama and now Magnepan models MG 2C/2.5 and MG 3A. For information and the name of your nearest dealer please call (407) 724-1237

SPEAKER BUILDING VIDEOS! Everything you need to know. Vol. #1 Basic Speaker Building. Vol. #2 Advanced. Each tape: \$30. Both: \$50. Call 1-800-255-5659. The Franklin Video Group, VISA, MC, CHECK, C.O.D.

THE PRESTRESSED **ENCLOSURE**

An audibly inert cabinet for the loudspeaker builder, Aluminum/plastic honeycomb panels, Internal Tensioned Cable Network (patent pending) augments panel rigidity. GREGENG, 9737 MACLEOD TRAIL, P.O. BOX 42206, CALGARY, ALBERTA, CANADA T2J 7A6

VMPS factory assembled speakers. All models, low prices, shipped direct to you. Free price sheet. Arthur Morgan, 886 East Charing Cross CR., Lake Mary, FL. 32746.

COMPACT DISC PLAYERS

Our communications industry successes led us to todays most sensible CD player improvement yet! Our passive CD Prescription Matcher, matches your audio system to the player's designed electrical output allowing it to conform to the exact characteristics it was, designed to, quality tested by, and reviewed against. NOTHING can make CD players sound better. To order, send input impedance rating of the equipment your player connects to (amplifier/preamplifier/ equalizer) and a check for \$96.95. Make check payable to John Caruso. Send to: J & J Engineering Laboratories. Audiophile Research Group, P.O. Box 1646, Duluth, Georgia 30136-1646

PHILIPS CD PLAYER SALE!

NEW REFERENCE LHH-500 BITSTREAM IN STOCK! 2-UNIT LHH-1000, CD-80 EXCELLENT CD PLAYER OR CD TRANSPORT FOR D/A CONVERTERS, CD-60 SALE, CD-50 SALE, CD-40 SALE, CALL FOR PRICE & FREE LITERATURE: 1-301-890-3232. J S AUDIO, 1 CHILDRESS COURT, BURTONSVILLE, MARYLAND 20866. WE HONOR VISA, MASTERCARD, AMEX, DISCOVER

COMPACT DISCS

FREE CD/RECORD OFFER! FREE CATALOG! Worlds Best Brass Catalog" (Fanfare) Outstanding Brass, Woodwinds, Strings, Orchestra, CRYSTAL RECORDS, Sedro-Wooley, WA 98284.

IMPORT/RARE COMPACT DISCS. Send \$1,00 for 4000 title catalog. AB-CD, Dept. AU3, 270 Lalayette Street, Suite 1000, New York, NY 10012-3327 212-274-1010.

INVENTIONS WANTED

A NEW IDEA? Call NATIONAL IDEA CENTER of Washington D.C. FREE INFORMATION-1(800) 247-6600 EXT.155. Come see THE INVENTION STORE!!

INVENTIONS/NEW PRODUCTS/IDEAS WANTED: Call TLCI for free Information 1-800-468-7200, 24 hours/day USA/CANADA

AUDIOPHILE RECORDS

AUDIOPHILE LP'S AND CD'S

Mobile Fidelity, Reference Recording, Sheffield Labs, Chesky, Wilson, M & K, American Gramophone, Proprius, OPUS 3, Gemini, Super Analogue, Concord, ATR Mastercut, Harmonia Mundi, Linn Re-cut, EMI, Waterlilly, North Star, Odin, BIS, Hungaroton, Chandos, CMP, Klimo, Hyperion, Japanese and British Imports (lps), Many TAS recommended LP's I

OUT OF PRINTS

Naulilus, Super Disks, Nimbus, UHOR, Lyrita, MFSL, Stones, Slnatra Boxes, Direct to Disc by Crystal Clear, Umbrella, EMI, RCA LSC, Mercury SR, Casino Royal, CBS Mastersounds, Etc.

AUDIOPHILE CD'S

GRP, Klavier, En Pointe, Ryko, Quartet, Telarc, Jeton. MFSL Gold "Ultra Disk", Bainbridge "Colossus", Elite "Stereo play", Three Blind Mice, East Wind, DMP, Dor ian. Delos, plus the above labels

ACCESSORIES BY:

Nitty Gritty, LAST, Audlo Quest, Target.

For latest, most descriptive catalog send \$3.00 U.S. or \$5.00 elsewhere. DISCOUNT CERTIFICATE INCLUDED!

Call for catalog

Acoustic Sounds P.O. Box 2043, Salina, Kansas 67402 913-B25-8609/FAX 913-825-0156

ORDER DESK: 1-800-525-1630



HOME

· CARVER · ADC · DESIGN ACOUSTICS · DENON · POLK · KLIPSCH · ADCOM · NAD · PARADIGM

- BOSTON ACOUSTICS
- · AUDIO CONTROL
- · POLK AUDIO
- TVC
- KENWOOD
- · CARVER
- * SOUNDSTREAM
- · NAKAMICHI PYRAMID
- AUTOTEK
- AHAMAY . PYLE

- CLARION

- COUSTIC

- BAZOOKA

· INFINITY

- MB QUART

DENON

SONY

- PRECISION POWER

MASTERCARD. VISA. AMEX. DINERS. DISCOVER

M/C Visa of COD All products covered by manufacturer's warranty or B.J. Audio's exclusive limited warranty. Ask for full details at the time of purchase

AUDIOPHILE RECORDS

THE BINAURAL SOURCE-Exclusive one-stop source of true binaural recordings for startling headphone listening (also speaker-compatible). Classical/jazz/drama/sound environment albums; 43 recordings, in all three formats, from U.S. & Germany. MC/VISA accepted. Free catalog: Box 1727A, Ross, CA 94957. (415) 457-9052.



AUDIO GALLERY

WE BUY, SELL AND TRADE HIGH-END AUDIO

AMERICA'S BEST PLACE TO BUY DIGITAL AUDIO TAPE RECORDERS

AUDIO GALLERY


"the friendly store"

213 • 829 3429

2716 Wilshire Blvd, Santa Monica, CA 90403. FAX: 213 • 829 0304 Hours: Mon-Fri 10am-6pm Saturday 12pm-5pm

AUDIOPHILE RECORDS

AUDIOPHILE RECORD WAREHOUSE! Out-Of-Print Direct-To-Disc. Halfspeed, Qulex II & Import Pressings. Great selection of In-Print Records & CD's. Quantity Discounts! Call for Free Catalog. Elusive Disc, 5346 N. Guilford Ave. Indianapolis, IN. 46220. (317) 255-3446.





FOR SALE: SUPERB SOUND

With The Loudspeaker Design Cookbook for home and Killer Car Stereo for the road, there's no excuse for less than the best in loudspeaker sound! Fun to read, easy to understand and use. \$19.95 each, \$30 for both. Please add \$1.75 S/H for one book, \$2 for two. MC/Visa welcome. Dealer inquiries invited.



OLD COLONY SOUND LAB

PO Box 243, Dept. A07, Peterborough, NH 03458 (603) 924-6371/924-6526 FAX: (603) 924-9467

AUDIOPHILE RECORDS

WE BUY AND SELL LP'S & CD'S. TOP DOL-LAR PAID FOR QUALITY COLLECTIONS: CLASSICAL, ROCK, JAZZ, AUDIOPHILE. more. U.S.A.'S LARGEST NEW/USED/ COLLECTOR SHOP STOCKS OVER 100,000 TITLES including OVER 2,000 AUDIOPHILE (EMI-ASD, "SR", "LSC", LYRITA, "BLUE-BACK", MFSL, more). PRINCETON RE-CORD EXCHANGE, 20 TULANE STREET PRINCETON, NJ 08542, (609) 921-0881.

BLANK TAPE

4 TDK	DENON	OCTA E	FUJI:SONY	MAXELL
AR-100 2.88 MAXE 10 8A-85 SAA:40 2.19 SAA:40 2.29 SA-100 2.38 SA-100 2.38 SA-100 2.38 SA-100 1.39 SA-1	HOSE 100 1.00 HOSE 00 1.00 HOSE 00 1.00 HOSE 00 1.00 HOSE 100 1.29 HOSE 100 1.29 UND 1.00 HOSE 100 1.29 HOSE 100 1.20	TAF		MANUFIL NOT-NO S.e. NOT-NO S.e. NOT-NO S.e. NO
ISA, MC IO EXTRA CHARGE	We WE Built Harding Cha At To TAPE WOR	Any Price of the To rights by 1%, 4.86-5hi push Have U.S. Warn N.D. 220 SPRIM	plg Order Including All Shapping looking Any Stay Order, COD Add randon. Parcel Post SVI Call	#AX 412-283-62 M-F 8 30-5 00 SAT 10:00-2:3 412 283-8828 100 245-6000

BLANK TAPE

1800' OR 2400' AMPEX REELS USED ONCE-SAMPLE: \$3.00. NEW MAXELL REELS/CASSETTES. SPECIAL TDK SA90: \$1.79, AR100: \$1.55. FREE FLYER. AUDIO TAPES, BOX 9584-A, ALEXANDRIA, VA. 22304, (703) 370-5555 VISA/MC

RECORDS

RECORD COLLECTORS SUPPLIES. REPLACEMENT JACKETS, INNER SLEEVES, 78 RPM SLEEVES, OPERA BOXES, LASER DISK BOXES, ETC. FREE CATALOG. CABCO PRODUCTS, BOX 8212, ROOM 662, COLUMBUS.

WANTED TO BUY

AAAAWAYS PAYING TOP SS FOR TURE OR S.S. McIN. TOSH, TUBE MARANTZ AND FISHER, SEQUERRA, M. LEVINSON, KRELL, C.J., ARC, ALL JBL PRE-1975 PARTS AND SYSTEMS, EV PATRICIANS, GEORGIANS, EARLY ALTEC AND MESL. NAUTALUS AND OTHER 1/2 SPD. MASTERS, 24HR ANS. MACH. 1-800-628-0266, 6-11PM

Always Paying Best For: Studer, CAL, CJ, Levinson, McIntosh, Marantz, Audio Research, Quad, Leak, Sequerra, Vintage speakers, units, from Western Electric, Tannoy, JBL, Jensen, EV. Tel: 818/701-5633 David Yo, P.O. Box 802, Northridge, Ca. 91328-0802.

HI-FI SUPPLIES-PAYS CASH FOR LEVINSON, ARC, C.J., KRELL, SPECTRAL, ROWLAND & THRESHOLD (212) 219-3352, 7 DAYS 10AM-6PM (NY).

IT'S WORTH IT CALLING ME! MCINTOSH MARANTZ TUBE AMP, MCINTOSH SOLID STATE, WESTERN, JBL HARTSFIELD, EV PATRICIAN, JENSEN, TANNOY, ALTEC, TRUSONIC, SPEAKER & HORN, OLD EQUIPMENT, WILL PAY TOP CASH. HENRY CHANG, 115 S. NICHOLSON AVENUE, MONTEREY PARK, CA 91754. (818) 307-7372. FAX: (818) 288-1471 L.A

I WILL PAY RETAIL for all tube MARANTZ or used McIN-TOSH tube or solid state. Need not work. (504) 885-6988

OTHERS COPY MY ADS, BUT NOT MY OFFERS! Buying clean. Marantz, Tannoy, other vintage equipment. Collect prices. N.Y.S.I. (718)377-7282. NOON-5:00PM, WEEK-



EXACT LENGTHS:

C-12 • C-32 • C-47 • C-62 • C-92 • C-100 *C-100 available in Genuine Chrome only.

Norelco-type clear plastic boxes, sturdy .15 commercial grade: 18 .16

Self-adhesive, white cassette labels and blank inserts \$3.00 per 100 VIDEO CASSETTES AVAILABLE - CALL FOR PRICES!!

TELEPHONE ORDERS: TOLL FREE: 1 (800) 972-0707 **FAX ORDERS:** (305) 429-9214

- . F.O.B. Deerfield Beach, FL. Taxes (If any) plus shipping
- F.O.B. Deerneig beach, FL. Taxes (I rany) plus snipping extra. Call for shipping charges & larger quantity prices.
 Minimum quantities are 25 per size (audio), and may be mixed to get larger quantity discounts.
 Orders of 6,000 + shipped road freight at cost.
 We accept company or personal checks or charges to Visa, MasterCard, & American Express (possible surcharge).
- Prices subject to change without notice.

 SATISFACTION GUARANTEED!! If not satisfied for any reason, return the cassette within 30 days for a full refund of the unused portion.



For a detailed Product Information brochure, sent FREE of charge CALL TODAY 1-800-972-0707

GREENCORP USA, Inc. SUITE 105, 1015 W. NEWPORT CENTER DR. DEERFIELD BEACH, FLORIDA 33442



WANTED TO BUY

TOP PAYING FOR MCINTOSH, MARANTZ TUBE AMP McIntosh Solid State, Western, JBL, Altec, Tannoy, EV, Jensen, Speakers & Horn, EMT Turntable, Ortofon Arm. Temma-(516) 935-2605, (516) 496-2973.

WANTED: WESTERN ELECTRIC, JBL. MARANTZ OLD EQUIPMENT. SUNLIGHT ENGINEERING COMPANY: 213-320-7020, 22130 SOUTH VERMONT AVENUE, #A, TORRANCE, CA 90502.

RETAIL MART

WE HAVE THE FINEST SHOWROOM in our area with the best selection of audio video components available. We represent Adcom, Infinity, Thorens, NAD, Polk, Yamaha, Canton, Luxman, Klipsch, SONY ES, and more. CONTINENTAL SOUND, 98-77 Queens Blvd., Forest Hills, NY 11375, (718) 459-7507.

CAR STEREO

CAR STEREO'S . . . LOWEST PRICES GUARANTEED!! Alpine, Kenwood, Rockford Fosgate, Kicker, Coustic, MTX, JVC, JBL, ADS, Impact, Pioneer, Sony, Autotek, Savard, Code Alarm, Whistler, M C, VISA or COD, CALL STEREO WAREHOUSE NOW! ****1-800-284-5596****

"STEREO WORLD" is your discount sound source with super deals on the following car and home stereo lines: G & S, Panasonic, JVC, Sony, Pyle, Pioneer, Sherwood, Hi-Fonics, Blaupunkt, Kenwood, Harman Kardon, Autotek and many others. Also full line of installation kits. Please call or write for free catalog. Free UPS in 48 states. 10AM-6PM Mon-Fri. Visa/MC; COD accepted. "Our 4th year." P.O. Box 596, Monroe, NY 10950 (914) 782-6044.

W.E.D.—Super deals on Car Stereo. ADS * ALPINE * AUDIO CONTROL * AUTOTEK BAZOOKA * BLAUPUNKT * BOSTON CARVER * COUSTIC * EARTHQUAKE * H/K * HIFONICS * INFINITY * JBL * KENWOOD KICKER * MB QUART * MPX * NAKAMICHI * **ORION * PHASE LINEAR * PIONEER * POLK** * PYLE * PRECISION POWER * ROCKFORD-FOSGATE * SONY * SOUNDSTREAM SHERWOOD * SANSUI * TECHNICS YAMAHA. Monday-Friday 10AM-6PM, (718) 370-1303, 43 Racal Court, Staten Island, NY 10314.

SERVICES

AUDIO PULSE SERVICE. Factory trained technicians. We manufacture and repair digital time-delay (ambience) systerns. White Labs, 10528 Lower Azusa Rd., Suite 192A, El Monte, Ca 91731. (818) 446-5346.

Audio Repairs and Restorations by Clif Ramsey of Audio Classics, former Senior Service Technician at McIntosh. Tuner Modifications by Richard Modafferi, independent consultant to Audio Classics, inventor, and former Senior Engineer at McIntosh. Over 55 years combined experience. AUDIO CLASSICS, 8AM-5PM EST Mon.-Fri., POB 176SAR, Walton, NY 13856 607-865-7200.

Audio Advertiser for over a Decade

DAVID HAFLER/DYNACO REPAIR

FIFTEEN YEARS OF DAVID HAFLER DYNACO EXPERI-ENCE. MODIFICATIONS AVAILABLE. FREE ESTIMATES.
REASONABLE REPAIR RATES. FACTORY TRAINED TECHNICIANS. CALL (406) 245-8108 FOR INFORMA-TION. SHIPPING ADDRESS: 3461 CANYON DR., BILL-INGS MT 59102

SPEAKER REPAIR. 4" to 18" speakers reconed. Orban Audio, 119 7th St. N.W., North Canton, OH 44720. (216) 497-9932. Monday-Thursday.

BUSINESS OPPORTUNITIES

LET THE GOVERNMENT FINANCE your new or existing small business, Grants/loans to \$500,000. Free recorded message: 707-448-0270. (KF1)

800-438-6040

Lowest prices in the **United States on** selected closeouts, samples & demos.

> Ariston, B&W. Celestion. Dahlquist, Rotel, plus many others.

MERCHANDISE CHANGES CONTINUALLY. CALL TO FIND OUT WHAT'S AVAILABLE TODAY!

BUSINESS OPPORTUNITIES

EASY WORK! EXCELLENT PAY! ASSEMBLE PROD-UCTS AT HOME, CALL FOR INFORMATION, 504-641-8003 EXT. 5737

GET PAID for mailing letters! \$200.00 daily. No exp. Write: PAASE-YF5, 161 Lincolnway, North Aurora, IL 60542



Audio Catalog

We manufacture speakers and music systems designed by Henry Kloss (founder of AR, KLH & Advent), and we sell them from our factory in Newton, Mass. We also sell carefully selected components from brands like Philips, Pioneer and Denon. Because we sell factory-direct, you can save hundreds of dollars on components and systems. All sales backed by our 30-day money-back guarantee. Call toll-free for advice, to order or for "hook-up help" 365 days a year.


1-800-**AKA**-HIFI`

AMBRIDGE

154 California St., Suite 104N, Newton MA 02158 'In Canada call 1-800-525-4434, Fax: 617-332-9229 Outside U.S. or Canada 617-332-5936

AR & Advent are trademarks of International Jensen, Inc. AR & Advent are not associated with Cambridge SoundWorks

LOWEST LOUDSPEAKER



\$4795/ 팑 \$3895/pr 280# 78X181/2"X18", black. \equiv Tower dark oak, Super VMPS The

ă

The VMPS Super Tower III is a very large, floorstanding, high efficiency speaker exhibiting the widest bandwidth, lowest distortion, and greatest dynamic range of any production system regardless of price

The STIII incorporates numerous design advancements including doublethick front baffle, antidiffraction round vertical cabinet edges, flush-mounted drivers, Soundcoat cabinet damping, new 10" high acceleration midbass woofers, multigauge Teflon solid core internal wiring, all Wondercap crossovers, four Focal inverted harddome tweeters, and more. Bass extension (–3dB at 17Hz/1W drive), THD (no more than 0.25%/1W), sensitivity (96db/1W/lm) and a neutral tonal balance combine to produce sound quality described at "Magnificent" and "Splendid" by leading reviewers.

Hear VMPS speakers and John Curl electronics (such as the new SCP2B phono preamp, \$2495) at the dealers below, or write for brochures and test reports on our new Tower II Special Edition (\$1376/pr kit, \$1776/pr assem), our three highly acclaimed Subwoofers (\$259-\$479ea kit, \$329-\$599ea assem), the MiniTower IIa (\$369ea kit, \$479ea assem). QSO Series bookshelf speakers, and luxury options available for most models. Prices include free shipping in 48 states and kits are supplied with fully assembled

VMPS AUDIO PRODUCTS

diviltone Audio 3412 Enc Ct., El Sobrante, CA 94803 (415) 222-4276

Hear VMPS at: The Listening Studio, Boston; Par Troy Sound, Par-sippary NJ; Dynamic Sound, Washington DC; Essential Audio Winch-ester VA; Hift Farm, Beckley WV; Sound Audio, Cherlotte NC; American Audio, Greenville SC; Audio by Caruso, Miami FI, Arthur Mongan, Lake Mary R, Stereoland, Natrone Hts Pe, Shadow Creek Ltd, Minneapolis Mn, Audio Specialists, South Bend In; Audio by Gil Monragn, Detroit Mi, Concert Sound, San Antonio Tx; Parker Enter-Moment, Leroit (wil, Loncert sound, Sen Antonio IX; Parker Enter-prises, Garland Tx, Stereoworks, Houston Tx, Encore Audo, Lees Summit Mo, Lookout Electronics, Longwew Wa, Posh Audio, Lake Oswego Or; Sound Room, Vancouver BC Can; Exclusively Entertain-ment, San Jiego Ca, Audio Haven, Upland Ca, Sounds Unique, San Jose Ca; Ultimate Sound, San Francisco Ca, Private Line Home Entertainment, Stockton Ca, Golden Ear, Chico Ca; Itone Audio, El Sobrante Ca



"With the Superphon equipment, the sound is smooth and detailed, and seemingly effortless. Music has a sense of clarity and openness that is utterly believable, never sounding strident or harsh ... the Superphon dazzles ... with an unrelenting music rightness..." — Hi Fi Heretic, Issue #10, "The Best Buys In Audio."



Call or write: Superphon Products Inc. 1035 Conger #3, Eugene, OR 97402 503-345-4226 FAX 503-345-0704 Dealer Inquiries Invited

704

PHON

PUBLICATIONS

MOVIESOUND NEWSLETTER. The state of film audio tracks in theaters and at home. Send \$2 for two sample issues. PO Box 7304, Suite 269A, No. Hollywood, CA. 91603.

MISCELLANEOUS

TERMPAPER assistance. 19,278 papers available! 306-page catalog—rush \$2.00. Research, 11322 Idaho #206AD, Los Angeles 90025. TOLL FREE HOTLINE: (800) 351-0222 (California: (213) 477-8226).

PARTS AND ACCESSORIES

TUBES SYLVANIA 6L6GC, 12AX7. 6B05, ETC. HUGE DISCOUNTS! ARLEN SUPPLY. 7409 WEST CHESTER PIKE, UPPER DARBY, PA 19082. 1-800-458-1301. FAX #: 215-352-9388.

GOVERNMENT SURPLUS

IS IT TRUE Jeeps for \$44 through the U.S. Gov't? Call for facts! (504) 649-5745 ext S5737.

MAIL ORDER

A BARGAIN: STAX SIGN/LAMBDA \$1,395. PRO/LAMBDA (#3) \$799, PRO/LAMBDA (#1) \$499. SIGN/SRM1MK2 \$998, SIGN/SRD7 \$675, 220V AVAILABLE: GRACE 747, F9E (Super) #109, F9ERUBY \$175, DENON 103D \$149; FR1MK3F \$235; ZEISS BINOCULARS; ALL UNUSED. (212) 966-1355.

Audio-Video sales representatives wanted. Low, low prices! For complete information call **AUDIO AMERICA**. 1-900-776-5777.

THE BEST RECORD RACK IN AMERICA. Stackable, portable, oak units hold 'LP's, CD's and tapes. Free Mailorder Brochure, (please mention Audio). Per Madsen Design: (415) 928-4509, P.O.Box 330101, San Francisco, CA 94133.

You heard it right.

The newest audio magazine is all about vacuum tubes!

Glass Audio is designed for you dedicated music lovers who've always known that tube equipment sounds better than solid state. We think you'll be pleased to have a magazine to keep you current with all the on-going developments in vacuum tube technology, applications and equipment.

Here's a sampling from our premiere issue: An elegant driver for electrostatic and electrodynamic headphones. A self-bias servo for push-pull output tube amplifiers. Upgrades for the classic Revox tape recorders. A stereo balanced transformer input microphone preamp. A quality dynamic headphone tube amplifier. Plus a major update on the entire field by Ken Kessler. These articles aren't just for reading or browsing. They're for doing. Glass Audio includes schematics and instructions, just like our other publications, Audio Amateur and Speaker Builder.

Glass Audio, PO Box 176, Dept. A89, Peterborough, NH 03458

☐ Two years @ \$18 (SAVE \$2 on 4 issues)
☐ One year @ \$10 (2 issues)
☐ Canada add \$2 per year postage

STREET & NO.

CREDIT CARD ORDER LINES: MC CAR VISA NUMBER
VOICE (603) 924-9464, M-F, 9-4 EST. ANSWERING MACHINE: (603) 924-9464 4p.m.-8a.m. FAX: (603) 924-9467-24 hours

AD INDEX

Firm (Reader Service No.) Adcom (17) AKG Acoustics	Page
Adcom (17)	. 46 & 47
AKG Acoustics	148
Allen Products Company (42)	158
Allsop (3)	111
Apogee Acoustics (4)	134
Audio Advisor	15/
Audio Research (7)	101
AudioQuest	70
B & K (9)	146
BBE Sound, Inc. (10)	149
BMG	24 a&b
Bose (11)	29
Brystonvermont (12)	131
Brystonvermont (12) Cambridge Soundworks (13)	. 42 & 43
Carver	. 82 & 83
Chivas Regal	135
Columbia House	9
Counterpoint (14)	Cover III
DIC Digital (6)	151
Hafler (16)	140
GRP (15) Hafler (16) Harvey Electronics (2)	. 88 a&h*
Hill Products (41)	158
Infinity Systems Inc	6 & 7
KEF (18)	91
Kinergetics Research	113
Klipsch (19)	23
Krell Digital	45
Krell Industries	
Levinson.	. 95, 129
Madrigal	Cover 11/
McIntosh (20)	34-39
Mobile Fidelity (21)	145
Monitor Audio (22)	56
MTX (23)	125
Museatex Audio Inc	102 & 103
Music Interface Technology (24)	138
Naim Audio	97
Nakamichi	. 52 & 53
Onkyo	21
Panasonic (25)	F7 127
Philips	2 27 107
Polk (28)	58 & 59
Pro Sona (43)	25
Proceed	3
Pyle	87
PyleRadio Shack (29)	121
Room Tune	105
Sansui (31)	5
Sherwood (32)	118 & 119
Shure Brothers (33)	11.219
Sound Advice (1)	40 a&h*
Sound City (34)	159
Stax Kogyo (35)	127
Stereo Exchange (36)	155
Tara Labs (37)	141
Technics (38)	99
Threshold	109
U.S. Army	55
Vandersteen (39)	117
Velodyne (40).	152
Wisconsin Discount Stereo Yamaha	93
Touch Tone Participant	
*Regional Ads	



A Reference Preamplifier for the 1990's

Counterpoint's finest preamplifier, the SA-5000 utilizes the "New Generation" technology of vacuum tubes, FETS, and bipolars, at last delivering the hybrid promise of tube performance, plus solid state reliability. The SA-5000 Preamplifier offers the world's only

separate vacuum tube power supply, as well as a floating 3-point suspension, decoupling the audio circuitry from the acoustic environment. Provisions



for exact accommodation of any moving coil, and most moving magnet cartridges are standard. Mere talk about maximum musical performance will not suffice... the Counterpoint SA-5000 is an electrified object that embodies a strain of musical soul. We cordially

invite you to audition the reference Preamplifier for the 1990's as well as the SA-5000's companion, the powerful vacuum tube hybrid SA-220 Amplifier.



COUNTERPOINT

NOTHING BETWEEN THE MUSIC AND YOU

10 YEAR ANNIVERSARY 1979-1989

2610 COMMERCE DRIVE, VISTA, CA 92038 - CALL 800-265-9090



THE MONOLITH III

The Monolith III stands alone. Powerful. Imposing. Thrusting you into a world of harmony and purity that both caresses and assaults you in its beauty, truth and timelessness.

The challenge was to maintain the famous Martin-Logan electrostatic purity and still deliver uncompromised levels of power and frequency response. This was achieved by incorporating a massless transducer in a perfectly linear field with no crossovers in the critical music range, yet dispersing energy in a controlled wavepath.

By seamlessly integrating this advanced ESL technology to a tailored superfast subwoofer, a new standard has been achieved.

The challenge now is for you to determine our success. Go, hear, experience the Monolith III for yourself.

MARTIN-LOGAN, LTD.

The electrostatic loudspeaker technology company

913-749-0133 · lawrence, kansas 66044