
MODERN VOL. 2 NO. 10 OCTOBER 1977 SERVING TODAY'S MUSIC/RECORDING-#06691 **F** "Live" Broadcast on & Garfunkel nembered interview with ineer/producer Halee

Aural Exciter
Psychoacoustic
nomenon

Lab Reports
New Products
Record Reviews

D POMERGY 193 BALTI BROOKLYN

DiMarzio pickups. Behind every great performance.



after performance.

Just ask Jan Akkerman. Elliott Randall. Al DiMeola. Or Roy Buchanan. And Rick Derringer. Ted Nugent. John Abercrombie. Paul Stanley...

Musical Instrument Pickups, Inc.

643 Bay Street Staten Island, NY 10304 (212) 981-9286



CIRCLE 72 ON READER SERVICE CARD







*Suggested Retail

Peavey Electronics, Corp. / Meridian, Mississippi 39301

The Peavey

Series

Last year when Peavey introduced the CS-800 Stereo Power Amp, professional sound men and engineers acclaimed it as the most versatile high performance power amp available for under \$1,500.00.

Now, there are two superbly engineered additions to the Peavey CS series, the CS-200 and CS-400. These new high performance amplifiers are built with the same meticulous quality control and engineering standards that go into the CS-800.

We invite you to compare the features designed into the CS series. You'll see why no other power amp offers the value built into a Peavey.

CS-200 \$324.50 *

Monaural power amplifier

- 200 Watts rms
 20 Hz to 50 kHz response
 Less than 0.1% THD
 Less than 0.2% IMD

- LED overload indicator19-inch rack mount
- Forced air cooling

CS-400 \$424.50 *

Stereo power amplifier

- •200 Watts rms per channel •20 Hz to 50 kHz response •Less than 0.1% THD •Less than 0.2% IMD

- •LED overload indicators
- •19-inch rack mount
- Forced air cooling

CS-800 \$649.50 *

- Stereo power amplifier

 400 Watts rms per channel
 5 Hz to 60 kHz response
 Less than .05% THD
 Less than 0.1% IMD

- LED overload indicators
- Loudspeaker protection
- system Balanced input and electronic crossover capabilities
 19-inch rack mount
- Forced air cooling



CIRCLE 45 ON READER SERVICE CARD

OCTOBER 1977 MODER

SERVING TODAY'S MUSIC/RECORDING-CONSCIOUS SOCIETY

THE FEATURES

THE APHEX AURAL EXCITER —A PSYCHOACOUSTIC PHENOMENON

By Michael Gershman Regarded as a major advance in audio, the Aural Exciter is rapidly making its way into nearly every major recording studio. Take a look at what many recording artists. producers and engineers can no longer do without.

CHICAGO-"LIVE" BROADCAST

By John M. Woram Those "live" radio broadcasts we all enjoy are a lot more work than we would sometimes be led to believe. Author Woram helps us to follow Chicago's signal path from the stage right into your home.

... AND ALL THAT JAZZ, SOUND REINFORCEMENT AT NEWPORT, R.I. '77

By John Gates The most famous of jazz festivals returns to its home base, and MR is there to cover the difficult task of supplying the sound reinforcement for a diverse group of jazz artists.

SIMON & GARFUNKEL REMEMBERED -AN INTERVIEW WITH PRODUCER/ **ENGINEER ROY HALEE**

By Bob Weil An enlightening dialogue with Mr. Halee, who describes the early years with Simon & Garfunkel, the Lovin' Spoonful, Bob Dylan and Blood, Sweat and Tears.

COMING NEXT ISSUE!

A Session with Brass Construction Building a Mobile Studio Profile: An Interview with Weather Report

Modern Recording is published monthly by Cowan Publishing Corp., 14 Vanderventer Ave., Port Washington, N.Y. 11050. Design and contents are copyright by Cowan Publishing Corp. and must not be reproduced in any manner except by permission of the publisher. Second class postage paid at Port Washington, New York, and at additional mailing offices. Subscription rates: \$12.00 for 12 issues; \$22.00 for 24 Issues. Add \$3.00 per year for subscriptions outside of U.S. Subscriptions must be paid in American currency.

THE STAPLES

VOL. 2 NO. 10

LETTERS TO THE EDITOR **TALKBACK** 16 The technical Q & A scene. THE PRODUCT SCENE By Norman Eisenberg The notable and the new, with a comment on reading about sound. **MUSICAL NEWSICALS** By Fred Ridder 34 New products for the musician. AMBIENT SOUND By Len Feldman A look at yet another trend rapidly gaining popularity (perhaps rightfully so) in audio circles-sub-woofers. LAB REPORT 66 By Norman Eisenberg and Len Feldman Ashly Audio SC-66 Stereo Parametric Equalizer Lexicon Delta T 92 Time Delay Unit Peavey CS-400 Power Amplifier HANDS-ON REPORT 74 By Jim Ford and Brian Roth Tangent 1202 Mixer **GROOVE VIEWS** Reviews of albums by Southside Johnny and the Asbury Jukes, Mink DeVille, Dr. Feelgood, Flamin' Groovies, Bonnie Raitt, the Gary Burton Quartet, Noel Pointer and Michael Howell. 96 **ADVERTISER'S INDEX**

Cover photo © 1977 Brad Rieger

MODERN RECORDING



ROBERT ANGUS NORMAN EISENBERG LEONARD FELDMAN

Audio Editorial Board

FRED RIDDER
JIM FORD
BRIAN ROTH
NAT HENTOFF

Contributing Editors

STEFFON A. KACHOCKI Production Manager

MELANIE DEUTSCH Production Assistant

RICHARD FERTELL Advertising Director

BILL SLAPIN & CO.
West Coast
Advertising Representative

BILL TRAVIS
Art Director

SHERYL STERN
LIZ BEENER
HAROLD PERRY
Art Staff

VINCENT P. TESTA
Publisher

Editorial and Executive Offices Modern Recording 14 Vanderventer Ave. Port Washington, N.Y. 11050 516-883-5705

COWAN PUBLISHING CORP.
Chairman of the Board Sanford R. Cowan
President Richard A. Cowan
Controller Cary L. Cowan

Editorial contributions should be addressed to The Editor, Modern Recording, 14 Vanderventer Ave., Port Washington, N.Y. 11050. Unsolicited manuscripts will be treated with care and must be accompanied by return postage.

Letters to the Coitor

The World's Smallest Organ?

I really enjoy reading Modern Recording. It's a very fine magazine. I'm eager to find out more about the Stylophone, the world's smallest organ. I know that it is hand-held and played by touching the stylus to the keyboard. How big a range does it have? I have also heard that Paul Anka has composed some of his work on it—is this possible? I've seen ads for it with prices ranging from \$19.95 (discount) all the way up to \$129.00. Why the vast difference in price? Any information you could pass along on this would be appreciated.

-E. Doty Coy Richmond, Ky.

By your question, we assume that you're referring to the Stylophone 350-S synthesizer made by Dubreq of London. While we can't tell you whether or not Paul Anka composes on it, we can tell you most of the basics. Just refer to the Musical Newsicals column in the September, 1977, issue. If that doesn't satisfy your curiosity, we suggest that you write directly to Audio Arts, Inc., 5615 Melrose Ave., Hollywood, Ca. 90038.

A Discriminating Reader

I really enjoy your informative book. I think you do a splendid job with Talkback. I don't want to mislead you or for you to think that I am in any way degrading your work by my next statement, but, I enjoy the easy understanding and the simple ways you go about explaining things in the articles. Keep it simple, for many of us are young musicians who really don't know all the ins and outs of studio work yet or what it takes to record something well. I believe it gives musicians a look at what lies ahead and clarifies goals for many of us.

I do have one request: Please don't be afraid to do comparisons on equipment. Some pieces I would like to see compared, for example, are Tascam and Scully boards and tape decks as well as Altec and JBL and Peavey pieces. I feel that the products available today range from excellent to only fair and we should be made aware of the differences. Naturally, money is always a big consideration for there are only certain pieces we can afford.

Thanks for the good work and keep it up.

-Eddy Mattos "The Sound Company" San Bernardino, Ca.


A Classic Recording?

The tone of the letter you are about to read may seem harsh at first, but often, those who believe they are "in the know," as it were, are, in fact, devoid of the barest essentials of information. I am referring to Russell Shaw's scathing review of the Eagles' release, Hotel California (July, 1977, Groove Views, page 85).

There comes a time in the life of a magazine such as yours, when definition of purpose is required. By that I mean, who really cares about the lowly opinion of one "record reviewer" with regard to musical quality? In a magazine largely devoted to the operational aspects of recording, personal "cheap shots" at individual musicians are uncalled for.

KELSEY

8, 12 & 16 CHANNEL STEREO MIXERS



Stereo P.A. Mixers, we'd have to take out four-page advertisements. So we're just going to tell you that each input channel has transformer balanced low impedance connector and high impedance jack; gain control; two LED indicators; 3 equalizers; monitor send; 2 effects sends; stereo pan; and on/off/solo switch. And there's an additional effects channel with all the controls of an input channel plus "spin". On the outputs, 2 VUs switchable between main and monitor; left and right faders and tone (high/low) controls; monitor volume; and switchable headphones between solo, main and monitor.

The Mixers have a separate power supply, a solid mahogany cabinet, and come complete in an SMF Tour Series Road Case included in the price. What Price? \$4,000.00? No Way!

8 Channel Stereo \$1,350 List 12 Channel Stereo \$1,700 List 16 Channel Stereo \$2,100 List

It's for real. Professional stereo mixers incorporating high-reliability, ultra-low-noise integrated circuits and state-of-the-art design. A top quality mixer at a price you can afford. Fill in the coupon below and we'll send you a copy of our four-page ad!

Please send me complete information on your Kelsey 8, 12 & 16 Channel Stereo Mixers.



NAME	☐ SMF STEREO 150 POWER AMPS
100000	☐ SMF ROAD CASES
ADDRESS	☐ KELSEY SNAKES
<u></u>	SMF DIRECT BOXES

Dallas Music Industries 301 Island Rd., Mahwah, N.J. 07430 201-327-6300



Whether Mr. Shaw prefers to believe it or not, many people in the music industry and in the buying public found this album to have many highly redeeming qualities, not the least of which is the performance given by "former superstar" Joe Walsh.

There's an old rule among guitarists that goes "knowing when not to play is equally important as knowing when to play." Perhaps Mr. Shaw should take this rule to heart in his profession. His comment in reference to Mr. Walsh is not only musically uninformed, but, in my opinion, completely and utterly ludicrous-considering its fantastic sales to date, and the fact that in just a few months, three cuts have become hits.

In ten or twenty years, there will be lots of people around to say "The Eagles' Hotel California? A classic recording!" But where exactly will Russell Shaw be? Nowhere, if he continues to take ridiculous "shots" at brilliant albums like Hotel California.

I suggest he listen again. And, this time, Russell, keep an open mind. -Michael Columbus WLOF Radio Orlando, Fl.

Areas of Interest

Another letter of praise! I read every word of every issue, underline it as though it were a text, and have learned so much since my introduction to Modern Recording.

A couple of areas of interest come to mind, however: I'd love to see an article on Waylon Jennings and Willie Nelson and the Austin music/recording scene.

Also, something on women engineerssince I am one-would be very interesting.

Thanks so much for your fine pub-

You're in luck-articles on both Willie Nelson and women engineers are looming on the Modern Recording horizon. They're scheduled for upcoming issues, so keep on reading and enjoying.

Looking for Employment

I am presently a sound man for a local group and I have taken the Recording Institute of America course. I am interested in obtaining employment in a recording studio, but I have one small problem-I do not know the locations of any recording studios that may be hiring.

Cardioid

-Susan Barrera

San Diego, Ca.

Technics wants you to see what other speakers don't let you hear.

Look at the waveforms. Technics has achieved phase linearity as well as wide frequency response. And that means we've achieved state of the art in high fidelity: virtually a mirror image of music as it was originally played. We call it waveform fidelity. Julian Hirsch, in June Popular Electronics, calls the Technics Linear Phase SB-6000A "... one of the better sounding speaker systems we have heard in a long time."

How did we do it? First by conducting exhaustive amplitude/ phase studies in acoustically perfect chambers before designing and manufacturing each of the wide frequency/low distortion drivers. Then by developing a unique new phase-controlled crossover network

that compensates for the time delays caused by the wide range of frequencies in all music. While simultaneously compensating for the different acoustics of the woofer, midrange and tweeter. And finally by aligning each driver unit in the optimum acoustic position for precise linearity.

Live Piano Waveform.

It's a lot of complicated engineering.

It's a lot of complicated engineering, but it all adds up to something very simple. Music as it was originally played. Nothing more, nothing less.

And that's a lot.

Listen to Technics Linear Phase SB-7000A, SB-6000A and SB-5000A. They're now available for demonstration at selected audio dealers for very selective ears.

Piano Waveform reproduced by SB-7000A.

Technics Professional Series



CIRCLE SE ON READER SERVICE CARD

GREAT SOUND STARTS HERE.



Introducing the Marlboro line of uni-directional cardioid microphones, microphones built to deliver excellent performance both on stage and in a studio. Marlboro's uni-directional design keeps feedback and howl at a minimum, while giving you both the natural sound and freedom of movement you want.

There are 5 Marlboro Mikes, all with great sound. And the price has a great sound to it, too. Marlboro Mikes retail from \$14 to \$49!

So test out a Marlboro Mike today, and find out where great sound really begins.



A Division of Musical Instrument Corporation of America Dept. MR1077 170 Eileen Way Syosset, New York 11791 (516) 921-9070

CIRCLE 57 ON READER SERVICE CARD



If at all possible, I would greatly appreciate the names and locations of studios in the north Jersey area that I could look into.

Thank you for your time and assistance.
—Mark Lorusso
E. Rutherford, N.J.

You must realize that you are dealing with an extremely competitive field. and so our first piece of advice to you is not to be easily discouraged. We feel the simplest thing for you to do is look under the heading, "Recording Studios" in the Yellow Pages for the areas in which you are interested. However, if at all possible, you shouldn't limit yourself to a specific geographical area. Another publication that could prove very helpful is the Billboard International Directory of Recording Studios. This directory is published annually by Billboard Magazine and costs approximately \$10.00. You can write to them for a copy at 9000 Sunset Blvd., Los Angeles, Ca. 90069 or call them at 213-273-7040

Knowledge for Consistent Sound

In response to your article on the Bottom Line, N.Y.C. (MR Dec/Jan 1977) and your intended series on sound reinforcement systems in action, may I say hoo-ray!! The information contained in that article plus the pictorial layout, should be ingested by every serious club owner in the world. Over the past five years, our group has worked with so many sound variables that it has, as you stated, always caused performance degeneration. But with continued information from your sort of intelligent source, broken down so that even the layman can understand, there may finally be places where audiences may enjoy "live" performances with consistent studio quality sound and without a serious loss of hearing.

I could rave for pages on the benefits derived from this info, but let me just say, "Please keep up the series Don Ketteler, whoever you are. You're working for the best professional sound magazine I've ever seen!!!" Continued success!!

—Bruce D. Fielding Ocean City, N.J.

Info on Engineering

I'm writing this letter with two purposes in mind. First, I have just seen a copy of the Dec/Jan 1976 issue of *Modern* Recording and liked it. I'd like to know which back issues are available and how

ARE YOU BLAMING YOUR TAPE RECORDER FOR PROBLEMS CAUSED BY YOUR TAPES?

Every day people all over the country ga into hi fi dealers with complaints about their tape recorders.

When in reality what they should be complaining about is their tapes.

Because the fact is, a lot of the problems that plague tape recorders can be attributed to bad tape.



HEAD WEAR IS CAUSED BY YOUR RECORDER. OR IS IT?

If you have to clean your tape heads more than usual, for example, it could be your tape doesn't have a special nonabrasive head cleaner.

Maxell has one.
If your recorder jams, it can be any number of things. Maxell does something to prevent all of them.

We make our cassette shells of high impact polystyrene. And then so they won't crack



JAMMING IS CAUSED BY YOUR RECORDER. OR IS IT?

even after years of use, we finish them to tolerances as much as 60% higher than industry standards.

Inside, we use free rolling Delrin rollers so the tape doesn't stick.

And finally, we screw instead of weld everything together because screws make for stronger cassettes.

If your recorder frequently suffers lapses in sound, it could be the tape is of inferior quality. And nobody's bothered testing the tape for dropouts before it leaves the factory.



DROPOUTS ARE CAUSED BY YOUR RECORDER. OR ARE THEY?

Maxell tape is made of only the finest polyesters. And then every



POOR TRACKING IS CAUSED BY YOUR RECORDER. OR IS IT?

step of the way it's checked for even the slightest inconsistencies.

So if you're having problems with your recorder, try a Maxell cassette, 8-track or reel-to-reel tape.

You might find there's really nothing wrong with your tape recorder, just with your tape.





the better bass box from

Forsythe excels its entrenched competition in several important re-

spects you should consider before you specify your next sound reinforcement system or augment the one you're already using:

 efficiency of our true exponential SR-215 design gíves 113 dB SPL at four feet at only one watt input, superior to the radius or quasi-exponential flares used by others

 frequency response from below 40 Hz to above 1200 Hz gives you plenty of deep bass and lets you cross over at the most favorable frequency for your drivers

 rugged construction with 18-ply-per-inch hardwood eliminates resonances, improves strength-to-weight ratio and lasts longer on the road than cheap fir plywood or particle board (and the SR-215 will go through a 30-inch doorway without skinning your knuckles)

For complete information on the SR-215 better bass boxes, contact: Forsythe Audio Systems, 28 Acton Street, Watertown, Massachusetts 02172



CIRCLE 81 ON READER SERVICE CARD



to order them. Also, what is the cost of a yearly subscription to MR?

My second purpose is this: I would like to earn a Bachelor's degree in recording engineering. Since there are no schools that offer this course of study in Puerto Rico, could you recommend a school in the United States, possibly in New York?

Thank you for your help in these matters.

-Ramon Jorge Morales Hormigueros, Puerto Rico

In answer to your first question, the back issues of MR that are currently available include: June/July 1976, Oct/Nov 1976, Dec/Jan 1977, Feb/Mar 1977, April 1977, May 1977, June 1977, July 1977 and August 1977. They cost \$1.75 per copy and can be had by writing directly to our Subscription Department. Subscription rates are \$12.00 for twelve issues and \$22.00 for twenty-four issues.

As for your second question, we don't know of any degree such as the one you describe. However, we do know that Fanshawe College in London, Ontario, Canada, offers an extensive course in recording engineering. Also, we recommend that you write directly to the Recording Institute of America for information about their non-degree course of study which is offered in cities all across the United States. You'll be happy to hear that they are planning to offer the course in Puerto Rico soon. They'll be able to tell you more about that themselves. Good luck!

Compliments for Klabin

May I say first that your magazine is excellent and is probably the best of its kind around. Please keep it going forever! I haven't missed a copy yet. Secondly, George Klabin's article, "Noise Reduction—Parts I and II" (May and June, 1977) was excellent. I'm looking forward to seeing more of the same. Thank you and keep those issues coming.

-Peter Moore Oklahoma, Ok.

Books on Recording

Why not have more "P.A. Primer" articles, including basics on operating sound boards (equalizers and application to various instruments and vocals), unnecessary equipment, helpful additions after basic equipment is acquired, etc.? Also, have more articles with "layman"

dbx noise reduction & signal processing

Tape noise reduction for the professional studio I

216 16-channel simultaneous record/playback noise reduction system



187 4-channel switchable record/playback noise reduction system



K9-22 single-channel noise reduction card replacement for Dolby "A"



- 30dB noise reduction with 10dB more headroom
- Reduces tape hiss to inaudibility
- Preserves full dynamic range
- Cable assemblies furnished ready to plug in
- Spare two-channel 310D module included
- Available on modular basis for as few as four channels, expandable to 24 or 32 channels
- Electrically interchangeable and fully compatible with dbx 216 and other professional studio systems
- Remote control switching capability
- Direct plug in replacement for the Dolby® CAT 22 card; converts Dolby 361, M16 or M24 to dbx noise reduction
- Fully compatible with other dbx professional noise reduction systems
- Less than half the cost of a free standing noise reduction system
- Carrying case available for easy portability

Tape noise reduction for the semi-professional studio

154 4-channel switchable record/ playback noise reduction system (152 2-channel switchable system also available)

157 2-channel simultaneous record/playback noise reduction system





- Single-ended inputs and outputs terminated in RCA type phono connectors to interface with semi-professional recorders, mixers, etc.
- Small package for ease of portability
- Excellent choice for the small studio or location recordist
- 30dB noise reduction with 10dB additional headroom
- Fully compatible with dbx professional studio systems
- Inexpensive noise reduction system with professional performance
- Rack mount option available for all dbx 150 and 160 series models

Compressor/limiters



160 single channel compressor/limiter



162 true stereo compressor/limiter

- True rms level detection
- Compression ratio variable from 1:1 to infinity
- Threshold variable from -38 to +12dBm
- Low distortion even at high compression ratios
- Wide dynamic range and low noise

For complete information on these and other dbx signal processing systems, circle reader service number or contact;

dbx, Incorporated, 71 Chapel Street Newton, Mass. 02195 • (617) 964-3210



in the black.



They say that you can't judge a book by its cover; that's true, but what a cover. What was, and is, the most beautiful look in the professional field is now the most daring look in general audio. BUT looks are not the whole story, in fact, not even the best part. Inside—that's where you find true SAE quality and performance. Here are just a few highlights of this SAE system:

MARK VIII FM DIGITAL TUNER—A 5-gang tuning cap., Dual MOSFET front-end, Linear-Phase IF filters with 7-stage limiter and PLL MPX. IHF Sen.—1-6uV, Stereo Sen. (—50dB)—30uV, mono THD—less than 0.15%, stereo THD—less than 0.2%.

MARK IXB PRE-AMPLIFIER EQUALIZER—Low noise phono circuits, 7-band equalizer with precision wound toroid inductors. THD and IM—less than 0.02%, Phono S/N (10mV ref.)—75dB, Aux. S/N—95dB.

2200 STEREO POWER AMPLIFIER—Fully complementary circuitry, LED Power Display, Relay Protection, 100 WATTS RMS/CHANNEL (both channels driven) from 20Hz to 20kHz at less than 0.05% Total Harmonic Distortion.

This system combines beauty, performance, quality and because its SAE a FREE 5 YEAR Service Contract. Compare and you'll find this is another great value by the people who make "Components for the Connoisseur."

SAE
Scientific Audio Electronics, Inc. P.O. Box 60271, Terminal Annex Los Angeles, Ca. 90060
Please send more information on the MkVIII, MkIXB, and 2200.
NAME
ADDRESS
CITY
STATE ZIP MR 1077

explanations to recording. Too much is assumed by many writers of your articles when the article is designed for us "dummies" who want to know more.

More books on PA systems and recording would be very helpful if they exist. Maybe MR can find them and advertise. A book review of recording and PA books would be a great help.

-Keith Sims Fort Worth, Tx.

Your comments are well-taken. We are continually working to get articles of the nature you refer to in MR.

For a listing of books on recording, see MR issues Oct/Nov 1976, page 24, Dec/Jan 1977, page 18, July 1977, page 6 and the Talkback in this issue entitled, "P.A. Pointers."

A Request For Results

Have you run any Lab Reports on the following tape recorders and, if so, are reprints of the test results available? The machines I'm interested in are: the TEAC A-650 cassette deck, the Pioneer RT-1011 and RT-1050 open-reel decks and the Pioneer CT-F9191 cassette deck. Any information you can give me would be appreciated.

-Ronald F. Morris Lakewood, Ca.

Neither the Pioneer RT-1011 nor the RT-1050 open-reel deck has been the subject of a Lab Report yet. The TEAC A-650 cassette deck is slated to be tested by Len Feldman and Norman Eisenberg in an upcoming issue. Some info on the Pioneer CT F-9191 appears in the Talkback section of the August, 1977 issue on page 12. All four pieces appear in the current Modern Recording Buyer's Guide so you might refer to that for some basic info. Order forms for it are in every issue.

Amateur Recordists Speak Out

Mind you, I don't normally complain about a magazine's content, but Mr. Passin's response to Hugh West's question of professional vs. "expensive home recorders" for the amateur (June, 1977, Talkback, p. 13) was too much.

Modern Recording so far has seemed to be aimed at the professional and advanced non-professional recordist. I suspect that the majority of its readers fall into one of those two groups, and have minor interest in "copying from a radio program, record or catching his son's or daughter's piano performance."

I think Mr. Passin is out of touch. Today's amateur recordist is likely to be well ahead of the implied beginner's status, and might well have been buying Gotham-supplied microphones for years. After all, our tape decks are sold with no microphones, just like the pros.

> -Tom Becker Binaural Systems Co. Miami, Fl.

[The following is Mr. Passin's reply.]

I find Mr. Becker's response to my answer of Mr. West's question concerning "...home and amateur uses" of Ampex vs. TEAC-type machines to be highly irrational.

If Mr. Becker will re-read the question and my response, he will find that I do not make a distinction between professional and amateur recordists, but between professional and home uses of a tape recorder. There can be no real distinction made between professional and amateur requirements and that is why I broadened my answer to the original question.

Our field is analogous to photography. The major differences in cameras are not between pro and amateur but between pro/amateur and the snap-shot cameras. Home recording and snap-shot photography are legitimate, if not critical, uses of their respective mediums.

Mr. Becker will also note that I made no mention of the microphones that come with tape recorders but rather the microphones usually used by home recordists. I think he would agree with me that, compared to the usual microphones used by home recordists, a Neumann KM-84 would certainly improve the results obtained.

—Eli Passin Vice President Gotham Audio Corp. New York, New York

Our Efforts Earn Appreciation

I enjoy your magazine very much and find it includes a veritable plethora of practical, real-life information that the other trade journals seem to neglect. In particular, I have found the works by Jim Ford and Brian Roth very interesting.

Also, John Woram's article in the May, 1977, issue, "John Woram Presents Mike Graphones," makes interesting reading.

Thank you very much for your time—your efforts are appreciated.

—William J<mark>.</mark> Dickerson <mark>Mi</mark>dland, Mi.

One year later.

Last year, Sound Workshop introduced the 1280; an 8-track recording console of compact functional design that would sound significantly better than the rest. Now, one year and thousands of sessions later, the 1280 has become the most respected board in the semi-pro field. Very simply...It sounds better.

The equalizer section of the 1280 provides ±15dB of shelving at 100Hz and 12kHz, and 15dB of peak and dip at 3.7kHz. Super EQ was developed for applications where 3 frequencies do not offer enough selectivity.

Super EC provides 3 bands of equalization with a choice of 5 frequencies per band.

Super EQ



Low Mid 4.8kHz 20Hz 250Hz 40Hz 500Hz 7.5kHz 90Hz 9kHz 1.2kHz 200Hz 2.4kHz 12kHz 400Hz 4 8kHz



Sound Workshop 1040 Northern Blvd., Roslyn, New York 11576 (516)-621-6710

ww.americanradiohistory.com

Advice on Studio Construction

Sometime this year I will be building a house. This will provide the unique opportunity for me to design the house around my recording studio. My questions concern the physical size and location of the studio.

I had planned to put the studio in the basement, on the assumption that this would isolate it from outside noises better than a street level structure. Is this reasoning valid, or do you feel that a spearate building (I could also build a barn on the property) would be a better choice? Let me add that while the studio is in use there would be no problem with household-type noises, such as televisions, children, etc., since the house will only be occupied by two people.

My second question is what would be the ideal size for a studio? The studio would be used to record electronic music and rock bands, sometimes country and western music. (In other words, I see no reason to provide accommodations for the New York Philharmonic.)

If I build the barn, I could make it almost any size within reason. The basement would have some limitations but, even so, its dimensions could be adjusted to approach a more ideal size.

I plan to have a separate control room and a studio large enough for a drum booth, a vocal booth, an upright piano, and the synthesizer equipment (these instruments would be a permanent part of the studio). The equipment would be a Tascam mixer and 8-track recorder plus a considerable amount of peripheral items, such as amplifiers, reverbs, limiters, and so on.

What it boils down to, I suppose, is how wide, how long and how tall? Since the house is in the planning stages, a considerable amount of flexibility is available to me. The basement stairs could be made to enter some portion of the studio, the control room, a separate hall, etc.

Any details you could provide would be of tremendous help to me. I already have definite plans for acoustic treatment of the studio, but no where could I find information on an acceptable minimum/maximum size for a small studio.

Let me add that I get irritated reading all the praise your readers have for MR. I feel the space could be better used for more articles. Yet, here I am, telling you that MR is fantastic and asking for help. MR is a godsend; I genuinely appreciate it, and the only way I can tell

you is to write. For years, I'd been hoping for a magazine such as yours, but I thought we were too small a group for anyone to bother with.

Thank you a million times—keep it up.
—Gerry L. Turner
Quincy, Il.

Since the information that you request is too vast to be adequately covered in the space available, we feel the best way to answer your questions is to direct your attention to several articles which have appeared in MR. "Building Your Own Recording Studio," by Jeff Cooper, which appeared in the Dec/Jan 1976 issue might be a good place for you to start. His article, "How Acoustics Affect Recording," (July, 1977) might also allow you to expand your current plans for the acoustic treatment of your studio-to-be. The book by Mr. Cooper from which these articles were excerpted, How To Build Your Own Recording Studio, should be out this fall, so keep your eyes open for that. And, by all means, get in touch with a reputable audio supply dealer near you—he might prove himself invaluable help.

We hope these help you and—happy building!

The New Reverb Price/Performance Leader:

Introducing the new dual channel Orban/Parasound Spring Reverb. The new 111B retains all of the electrical features of its popular single-channel predecessor and augments them with a new bass control and "quasi-parametric" midrange control. The new midrange equalizer permits stepless adjustment of its $\pm 12~\mathrm{dB}$ equalization range, as well as continuously variable center-frequency and bandwidth. This equalization flexibility is unparallelled in the low-cost reverb field and effectively complements the simple equalizers usually found on low-cost mixers and consoles.

Includec in the new package is our unique "floating threshold Imiter" which minimizes "spring twang" and provides absolute protection from overload. And our highly-respected electronics provides a bright, super-clean sound with the best signal-to-noise in the spring reverb field. Most remarkably, the two-channel 111B costs exactly as much as our single

channel model. The only thing you give up is the flexibility of our dual-chassis construction—now the spring is mounted with the electronics.

At \$695 for two channels, the 111B provides the quality alternative to the cheaper, consumer-quality reverbs on the market. With industrial-quality construction, line-level balanced outputs, compact size, and smooth, four-spring (per channel) sound, the 111B is the ideal choice for the user with space and/or budget limitations. And as always, you can count on Orban/Parasound's reliability and prompt service. For more information on the new 111B, see your local Orban/Parasound distributor, or contact.

orban/parazound

680 Beach St., San Francisco, CA. 94-09 (415) 673-4544



We're rather well-known for our expensive amplifiers and tuners.

Now we'd like to be known for our less expensive ones.

When LUX Audio products were introduced to the U.S. in late 1975, we had already played a leading role in Japan electronics for more than five decades. And our audio components had enjoyed an enthusiastic following in Asia and Europe for many years.

Thus, unlike the typical "new" brand, LUX had available a wide array of integrated and power amplifiers, preamplifiers and tuners. Eighteen models in all. Our problem was deciding which to introduce first.

We chose our top of the line power amplifier, the M-6000. Its enthusiastic reception encouraged us to follow with our other state-of-the-art products, such as the L-100 integrated amplifier and the C-1000 preamplifier.

These superb components combined performance, styling and precision in a manner new to the U.S. audiophile. They prompted one audio publication to state: "Almost overnight, the name 'LUX Audio' has earned itself a place of

Luxman T-88V AM/FM stereo tuner. Our least expensive tuner, yet includes FET front end with four-section tuning capacitor. Linear-phase ceramic filters in IF section. Features include FM interstation-noise muting, variable output level control and oscilloscope jacks for viewing multipath distortion, etc. Usable FM sensitivity; 2 microvolts (11.2 dBf) IHF and 2.8 microvolts (14.1 dBf) for 50 dB quieting. Stereo separation: 43 dB at 1,000 Hz. \$345.00

respect in the hi-fi marketplace."

That was fine. Not so fine, however, was our resulting reputation for being very expensive. Thus, many audiophiles were deprived of enjoying LUX quality and performance simply because they were unaware of our less expensive products.

We're now rectifying that. The units shown below are representative of our more moderately priced components. The differences between them and our top models are more a matter of power or flexibility than any variation in quality. You'll see that even our lowest priced units have specifications any manufacturer of fine components would be proud of.

So, if some of the engineering "indulgences" of our top units aren't really necessary to you, you can still enjoy the sonic excellence that distinguishes LUX components... because now you know about our moderate-priced components. Your LUX Audio dealer will be happy to spend as much time as you need helping you to appreciate them.



Luxman L-80V integrated stereo amplifier. 50 watts minimum continuous power per channel, with total harmonic distortion no more than 0.08 per cent, both channels driven simultaneously into 8 ohms, 20 to 20,000 Hz, Frequency response, 10-50,000 Hz, within 1 dB. Phono S/N better than 77 dB (re: 10 mV input). Bass and treble controls each have 3 turnover frequencies: high and low filters each have 2 cut-off frequencies. \$475. (Luxman L-85V, similar except 80 watts per channel, \$765.)

LUX Audio of America, Ltd.

200 Aerial Way, Syosset, New York 11791 • In Canada: White Electronics Development Corp., Ontario CIRCLE 61 ON READER SERVICE CARD

"Talkback" questions are answered by professional engineers, many of whose names you have probably seen listed on the credits of major pop albums. Their techniques are their own and might very well differ from another's. Thus, an answer in "Talkback" is certainly not necessarily the last word.

We welcome all questions on the subject of recording, although the large volume of questions received precludes our being able to answer them all. If you feel that we are skirting any issues, fire a letter off to the editor right away. "Talkback" is the Modern Recording reader's technical forum.

Home-Style Isolation Mount

I am a MR devotee in need of information and advice. I recently patched a dbx 124 unit to my Dokorder 1140 and the quality of sound reproduction was truly awesome. My homemade tape was so noiseless that, for the first time, I discovered "sub-sonics" in a real and disconcerting way. I believe that if these rumblings could be controlled, I would have a fine home system. The solution probably involves isolation-type mountings for microphones and for the record-

ing equipment (and anything else that can be set into vibration). Commercialavailable isolation equipment is scarce and expensive. Can you advise me on material and a methodology for taking up vibrations that is feasible for a home situation? I'd appreciate any practical ideas on this.

> -David J. Deutsch Chicago, Il.

It's doubtful that "shock-mounting" your recording equipment (i.e. mixer and recorder) would help you with your problem but your point is well-taken about shock-mounting the microphone. There's no professional recording engineer that I know of who would be without shock mounts for all of the microphones used.

After a little design consultation I came up with a very cheap yet effective "home style" microphone shock-mount (see photo). Its cost is one coat-hanger and six rubber bands. I was so pleased with the result that I used it on a session the next day!

To build this mount you first bend the coat-hanger into an S-shape with the hook coming out of the side of the "S." Second, put two rubber bands around

the mic just behind the head and at the end of the mic case; then thread two rubber bands through the bands around the mic on opposite sides of the mic case. Third, thread the rubber bands over the hanger so that the mic is suspended with two X-shaped rubber mounts; then adjust the rubber bands so that they hold the mic in the middle of the wires and the microphone does not touch the hanger.

This mount can be set on the floor or hung over a chair or other object, bending the hook part of the hanger to aim the mic. If you have a mic stand you can straighten the hook and tape it to the stand.

> -Robert Dennis Engineer Pro Sound/Superdisc Detroit, Mi.


Design Consultant: David L. Clark

Omni vs. Directional Mics

I have a question regarding the Hands-On Report by Jim Ford and Brian Roth in the May, 1977, issue which deals with microphones used in professional reinforcement applications ("Microphones for Sound Reinforcement," page 62). Why are omnidirectional microphones seldom used? An omni is more rugged than a directional microphone; it is capable of handling higher levels without distortion; it is quieter; and it will have a smoother, wider range response for the same price. In high-level pickups where feedback and leakage are not problems, the advantages of a good omnidirectional mic would seem to far outweigh the single advantage of the directional unit.

Have I missed something?

-W.J. Dickerson Midland, Mi.



First of all, this is an excellent question. It represents an area of microphone use that should be investigated by many young sound engineers.

In the "live" situation, there are two items that should make the important difference between the omni and cardioid.

First, feedback and leakage are a big problem. Set up an on-stage experiment, and you will find that the instrument amplifiers and the vocal monitors are so loud you cannot believe it. Many times we have had to do concerts where the vocal monitors are so loud that they start coming through the main front system and begin to color the overall house sound. Most all rock groups will demand very high monitor levels, and if you cannot get it, you are in trouble.

The second important thing is the sound quality. The cardioid mics being used in concert sound reinforcement have a bass boost due to the proximity effect and have high frequency boost due to the design by the manufacturer. These mics were designed this way on purpose, and they give the big "fat" sound that most pop vocalists want.

All of the points that you listed about omni and the cardioid are right. However, microphone selection and use is a matter of particular and individual situations and should be evaluated separately by each engineer. After the technical specifications have been checked, listen to the microphone and let your ears be the final judge.

—James A. Ford President Ford Audio & Acoustics, Inc. Oklahoma City, Ok.

Skew Solution

I am having a problem with my Model 3340-S TEAC tape deck. The tape has a tendency to skew as it passes over the heads. The skew is bad enough to cause the high frequencies to fade in and out during playback. I have adjusted the heads (using the oscilloscope method) and played with the supply reel tension but with no luck. The TEAC company hasn't been able to help. It appears that a tape guide is badly needed between the record and playback heads. Maybe some of your MR readers have encountered this problem before since this is a popular machine. Solutions, anyone? By the way, I'm using Scotch 211 recording tape with seven inch reels. -Bill Stottlemyer

Carroll Recording Studio

Trezevant, Tn.

NEW HIP POWER

The \$500-D ... 500 watts per channel in a 3½" rack space

Low distortion (.005 THD and .02 IMD), high damping factor, and compact size make the \$500-D the ideal P.A. amplifier. It is 50%

S500-D the ideal P.A. amplifier. It is 50% more efficient and operates at a lower temperature than conventional amplifiers. Complete specifications and pricing from H/H's exclusive U.S.A. representative . . .

audiomarketing Itd.

142 Hamilton Ave., Stamford, CT 06902 TEL: 203 359 2315 TELEX: 99 6519

CIRCLE 90 ON READER SERVICE CARD

mix and patch like the Professionals

trol center and patchbay permits the tape monitor loop of your audio system to conveniently accommodate up to four tape recorders of quad, stereo or mono format in any combination, plus outboard noise reduction, equalizers, compressor/limiters, and SQ, QS, RM, and CD-4 decoder/demodulators. All accessories plug into phono jacks on the QT-1 rear panel (72 available) and are programmed from the front panel.

Use for recording, playback, dubbing and mixing down from tapes at the flip of a switch. Patch cords (12 furnished) permit convenient sound-on-sound, sound-with-sound, channel interchanging, and insertion of equalization, noise reduction, etc., anywhere in the audio chain and in any desired sequence.

The QT-1 is obsolescence-proof and provides professional studio type flexibility and convenience at an audiophile price of \$249.95.



CIRCLE 33 ON READER SERVICE CARD

Things to look for from a repair standpoint are: (1) Position (height) of the left tension arm. It may be too high or low. Bending it slightly either way may solve the problem. I would suggest bending it up, away from the tape-deck face to start with. (2) Insufficient holdback tension on the supply reel, which you have already experimented with. (3) The heads could be mis-aligned. Specifically, one or more heads could be tilted so that all the head and tape guide surfaces are not parallel. If there is any significant wear on the heads, it is unwise to touch the head-alignment screws. It will only make matters worse as the head is probably worn unevenly from being tilted. Even on a head which is originally installed and aligned correctly but shows wear, the chances of proper realignment (getting the tape to run properly in the headwear grooves) are slim.

When someone contacts us by phone or letter with a service problem, we can only suggest the obvious fixes as a means of assistance without seeing the unit first-hand ourselves. The problem is not a common one and at this point, we would be interested in seeing the machine at one of our Factory Service Facilities for personal attention. If the

owner would contact me at: TEAC Corporation of America, 7733 Telegraph Rd., Montebello, Ca. 90604 (tel. 213-726-0303), I could refer him to a Factory Service representative in his area.

—Tom Spurney
Technical Correspondent
TEAC Corporation of America
Montebello, Ca.

The Lowdown On Mixdown

I am interested in buying the KIK Mixdown Box, but do not know which version to order. I own a Dokorder 7140 4-track multi-sync open-reel tape deck and use Shure high-impedance microphones to record with. Could you please tell me which version would be right for me?

—Alex Davidson, Jr. Niagara Falls, Ontario, Canada

The key is in the "line output" impedance specification of the tape recorder. If the specification reads "5,000 to 20,000 Ohms," the Model 10K is the right box. 47,000 Ohms, and higher, use the KIK Model 100K.

The KIK Model 10K is designed for use with TEAC, Tascam, Dokorder, and

other machines with medium impedance line inputs and line outputs. The KIK Model 10K Mixdown Box is designed for high impedance machines such as Otari. The KIK Dual Impedance Model provides for both types of recorders.

The KIK Mixdown boxes are designed to transfer channels in the following manner:

- 1) Record the first 3 channels, as outlined in your Dokorder Instruction Manual, either all at once, or using sel-sync for one channel at a time.
- 2) Return all sync buttons to the "normal" (non-sync) playback position.
- 3) Connect the 3 line outputs of the recorded tracks to inputs 1-3 of the KIK Mixdown box.
- 4) Connect the output jack of the Mixdown box to the "line input" jack of the fourth Dokorder channel.
- 5) Set the "playback level" controls on the first 3 Dokorder channels to "0" VU, or to the balance you want the channels to have.
- 6) Set the "record level" of channel 4 to "0" VU. (You may want to mix in a "live" mic on channel 4 at this_time using the channel 4 mic input, and the mic record level control.) This step can be repeated as many times as necessary



B-I-C VENTURI proudly announces two new speakers, and no big changes.

Twice in the past four years, B-I-C innovations have significantly changed loudspeakers.

In 1973, B·I·C applied the venturi principle to speaker design (U.S. Patent #3,892,288) and introduced B·I·C VENTURI™ Speaker Systems.

That ushered in the high-efficiency era, with many long-time leaders quickly attempting to follow our lead.

In 1976, B-I-C perfected a series of monitor and control functions that equipped speakers to make the entire system perform better, and introduced the System Monitor Speaker.

That gave the loudspeaker a new role in the stereo system, and the user the ability to purify his system's output.

Today, the changes we have to announce are significant in a different sense.

The new Formula 6 and Formula 3 models (on optional bases below) represent no major innovations. But they complete a line of speakers that has already established fundamental new principles of speaker design and performance. Principles that will endure for years to come.

and system design position between the 5 and 7. And the new Formula 3 fills a similar slot between the 2 and 4.

Thus, whatever stage of upgrading a music system is in, there's a B·I·C VENTURI Formula to fill that need.

And there's a further significance, we think. The astute audiophile is fully aware that, in the speaker business, technological exercises abound. And that many yield marginal improvements at very high cost.

At B·I·C, our approach is quite the opposite. Rather than esoteric speaker designs for a few, our commitment is to fundamental speaker advancement for many. And that is why B·I·C VENTURI speakers remain way ahead without being way out.

For literature on all seven B·I·C VENTURI Formulas, write us at the address below.



BIC VENTURI SPEAKER SYSTEMS

TOMORROW'S TECHNOLOGY TODAY

B-I-C VENTURI, Westburg, N.Y. 11590. B-I-C. B-I-C VENTURI and BICONEX are trademarks of British Industries Co. Elivision of Avnet, Inc. In Canada C.W. Pointon, Toronto.



CINCLE OF ON NEADEN SERVICE CAND



to get a good channel 4 take since the first three channels are still intact.

- 7) Disconnect the KIK Mixdown Box, and switch Channel 4 to playback in "sel-sync" mode.
- 8) You can now record over the first 3 channels, combining them with the four channels of information you've summed on channel 4 (using the Mixdown box).

Since the KIK Mixdown box is passive, it cannot generate noise, or distortion, and it gives you the mixing option without the need for investment in a large recording board.

-Harvey Gerst
President
KIK (Hi-Fi Products Div.)
North Hollywood, Ca.

Fighting Feedback

When setting up our P.A. system, I usually try to tailor the sound to the particular hall in which we will be playing. First, I set up the system which includes Cerwin-Vega Speakers, Crown amps and a Tapco board and equalizer. I also set up all mics and instruments before turning on the power. Since we use approximately the same mix every night, the only adjustment needed is the master volume and equalization. My procedure for equalization is what I want to ask about.

I usually set the master volume about where I think it should be set, then turn the output of the equalizer up gradually until the system begins to feed back. As feedback oocurs, I adjust the equalizer to cancel it and continue to boost the volume until I have established about 8-10 dB headroom for the whole system. Of course, I do a little bit of individual eq on the board, but this procedure seems to completely eliminate feedback. Usually the frequencies needing the most adjustment are lower mid-range, between 200 and 500 Hz.

Does this routine seem like it should work? I know we should use a real-time analyzer, but the expense and time involved make that impossible.

Thank you for a great magazine with many great ideas. Keep up the good work.

-Randy Adams

Lindale, Tx.

Although it's difficult to tell from your letter, it appears that there is a flaw in your set-up procedure. Your description seems to indicate that you pre-set the master volume control on the mixer in one spot, then use the level controls on the equalizer for P.A. volume adjust-

HIGH BIAS.

These cassette deck manufacturers are highly biased for SA:

AIWA · AKAI · DOKORDER · JVC KENWOOD · MERITON · NAKAMICHI OPTONICA · PIONEER · SANSUI SHARP · TANDBERG · TEAC TOSHIBA · UHER · YAMAHA

And are joined by these in recommending SA for use in their decks:

BANG & OLUFSEN · DUAL · FISHER HARMAN/KARDON · LAFAYETTE ROYAL SOUND · SANKYO AND MANY OTHERS.



There's been a quiet revolution going on in the cassette world. \square Leading makers of quality cassette decks have adopted TDK SA as their reference standard tape for high (CrO₂) bias and equalization settings. Why TDK SA? Because TDK SA's advanced tape formulation and super precision cassette mechanism let them (and you) take full advantage of today's advanced cassette deck technology. \square In addition, a growing number of other companies are recommending SA for use with their machines. \square So for the ultimate in cassette sound and performance, load your deck with SA and switch to the "High" or "CrO₂" bias/EQ settings. You'll consistently get less noise, highest saturation and output levels, lowest distortion and the widest dynamic

range to let you get the best performance from any quality machine.

But you needn't believe all this just because we say so. All you have to do is check our references.

公TDK

The machine for your machine.

ments. Accepting that the mix and individual eq are set, the level controls on the equalizer should be adjusted for operating level (0 VU) on its meters, in order to take best advantage of its signal-to-noise ratio and headroom characteristics. After you've equalized the system to eliminate feedback by the method you have described, the equalizer gain should again be adjusted to 0 VU. Any further level changes should be made at the mixer's master volume control.

Just as a refresher, there are a few basic rules to follow in order to reduce the possibility of acoustic feedback. Try to place the vocal mics well behind P.A. stacks. Use cardioid or super-cardioid mics wherever possible, especially in critical feedback areas, such as stage front, or near the P.A. stacks or monitors. Restrict the use of omni mics to less critical feedback areas, like stage amp miking. Educate the performers as to how to handle cardioid mics. (Covering the rear vents of a cardioid mic converts it to an unstable omni.) Give roving performers definite physical boundaries for hand-held operation.

If you're using stage monitors, you may find that they cause more feedback

problems than the main stacks, due to their close proximity to open mics and high volume levels. Where monitors are involved, mic and monitor placement become as critical as equalization in setting up a smooth, full-frequency, feedback-free sound system.

Without more specifics on your particular system, it's hard to give you advice, but if you try to integrate these basics into your existing procedure, feedback will becone less of a problem.

> -Bill Mueller Chief Engineer Sheffield Recordings, Ltd., Inc. Timonium, Md.

Isolation and the Distribution Amp

How much isolation can you derive from a distribution amplifier and how much does each output load "down" the amplifier and effect the total output?

-Peter Kouvitsky East Norwich, N.Y.

A distribution amp is simply a device which will provide energy to a system which "distributes" one signal to more than one "load;" practically speaking,

to several "loads." The key to its operation is to have the output impedance of the device so low that changes in "load" effect the output voltage only slightly.

The most common, cheap and dirty application of "distribution amps" that happens around sound studios is the cue amp we use to drive headphones. One input can be fed to anywhere from several to 20 or 30 headphones. If, for safety purposes, you put a 4-ohm, 20watt or more resister in series with your amp then plug in 0 to 50 headphones, each 4 ohms, the load will vary from 8 ohms for 1, 6 for 2, 5.33 for 3, 4.8/5, 4.2/20, 4.08/50. A very reasonable range for most amps. (I've simply ignored cable capacitance and headphone inductance here.) As you can see, any one headphone that is shorted won't change anything, indeed, if some ballet dancer with cleats shorts out a whole feed, you won't have any change in what's left.

A "real" distribution amp as used in major network production centers, TV stations, some music systems, etc., consists of one input buffer amp which feeds its output to several output amps. This in an even more efficient and



Compare their *rugged construction*.

And take note of the 1000-1SB unique bi-amp feature.

(It's the only professional quality amp that has an internal electronic crossover.) They're all Gallien-Krueger.

We do our own design, build our own transformers, and print our own circuit boards. So we know. Compare the 1000 series sound. Then decide.

Sound advice. Take it from us at your Gallien-Krueger sound dealer. Gallien-Krueger, 504 B Vandell Way, Campbell, CA 95008

GALLIEN-KRUEGER

You'll hear from us.

8 to 18 from 749...



Live Music Mixing System

INPUT FEATURES

BALANCED MIC INPUTS
HIGH Z LINE INPUTS
IN/OUT JACKS
20dB ATTENUATION
MONITOR SEND
ECHO SEND
3-BAND GRAPHIC EQUALIZER
SOLO/PREVIEW SWITCH
LEVEL CONTROL

OUTPUT FEATURES

SOLID STATE LED VU METER
HEADPHONE JACK/LEVEL
CONTROL
BUILT IN SPRING REVERB
HIGH/LOW CUT FILTERS
HOUSE/MONITOR LEVEL
CONTROLS
HOUSE/MONITOR OUTS

See your local dealer or write for our free catalog:



A BSR COMPANY
742 Hampshire Rd.
Westlake Village, CA 91361
(805) 497-0766

CIRCLE 60 ON READER SERVICE CARD





The SOUND-A-ROUND can turn your quad system into a dynamic, moving sound environment

From a sublimely slow shift of sound from channel to channel to a neck wrenching spin, you can precisely control the speed of revolution with either the panel control or optional foot pedal.

From barely perceptible changes in loudness to a blatant jumping effect from channel to channel, the depth can be controlled with either the panel control or optional foot pedal.

The direction of revolution can be instantly reversed with a switch.

Four LEDs let you know what the SOUND-A-ROUND is doing for you—indicating speed, direction, and channel levels.

A joystick control allows you to precisely maneuver the sound by hand if you prefer

The SOUND-A-ROUND is available in the standard one input to four output configuration and also in two and four input versions.

All this unique and stunning capability for only \$299.95. Ask your dealer for more information or write to



safe system. There is no interaction at all between loads and the source.

Ed Rehm

Ed Rehm Chief Engineer The Nordine Group Chicago, Il.

Noise Reduction Systems

When mixing down a multitrack tape to the master tape, can a noise reduction or Dolby unit be applied to the master tape with appreciable results on my finished tape?

-C.E. Grier Montgomery, Al.

Yes! A noise reduction unit may be introduced between the multitrack tape and the two-track master tape to help preserve the quality of the original signal. The two most common noise reduction systems found in professional studios today are the Dolby A system which provides 10 dB of noise reduction below 5 kHz increasing gradually to a maximum of 15 dB at 15 kHz and the dbx system which reduces noise 20-30 dB under what it normally would be. The amount of noise reduction depends on the level of the input signal.

Both systems operate on the compander principle: compression before recording, expansion on playback. Low level signals are raised above the noise level of the tape during recording. On playback, these low level signals are restored to their original level, while the gain reduction lowers the noise level by the same amount. Although both systems use the same principle of operation there are significant differences in circuitry making them incompatible. A noise reduction unit is not a cure for lazy engineering. Good signal levels are important throughout all phases of recording. A poorly recorded multitrack tape cannot be helped a great deal by using noise reduction on the two-track master. Many times noise reduction systems are used on the multitrack tape. I've been involved on projects where the multitrack utilized noise reduction and the two-track master did not and vice versa. It's also common to use noise reduction on both the multitrack and two-track master tape.

Noise reduction systems are useful tools and coupled with good engineering can produce high quality tapes—the result being an enjoyable product.

-Evan Williams Audio Engineer United Audio Santa Ana, Ca.

Only three receivers in the world give you master control of the entire music spectrum.

JVC believes that when you buy a full performance stereo receiver you should be able to get full performance from it Without having to buy expensive add-on accessories.

That's why one of the very special features built into JVC's three new top-of-the-line receivers (JR-S300 II, JR-S400 II, JR-S600 II) is our exclusive SEA five-zone graphic equalizer system. It totally eclipses the capability of conventional bass/midrange/treble tone controls of other receivers. With SEA you're in complete command of every segment of the musical spectrum—from gut bucket bass to coloratura highs. SEA also permits you to custom failor the sound to the acoustics of any room, and to compensate for the shortcomings of other components in your system.

And if you re a recording buff, you II appreciate another exclusive JVC professional touch. You can switch the SEA equalizer section into the tape recorder circuit for simultaneous equal-

ization while you re recording.

While these unique features alone set JVC's pace-setting receivers apart from the common herd, we re further insuring top performance with a solid combination of additional features.

Exclusive 5-zone SEA graphic equalizer system for better performance from components and listening room.

IVC

We build in what the others leave out.

And all the power you'll ever need to drive your favorite speakers.

So if's up to you. Which do you prefer? A JVC professional receiver with a built-in SEA graphic equalizer. Or one that leaves it out.

JVC America Company, Division of US JVC Corp., 58-75 Queens Midtown Expressway, Maspeth. N.Y. 11378 (212) 476-8300. Canada: JVC Electronics of Canada: Ltd., Scarborough, Ont.

For your nearesi JVC dealer call toll-free (outside N.Y.) 800-221-7502.

	S60011	S40011	S300 II
RMS power.			
channel. 8 ohms,			
20Hz to 20.000Hz	120 W.	80 W	50 W.
Total harmonic			
distortion	0.08%	0.08%	0.1%
Approx.retail			
value	\$650	\$530	\$400

- didh di taldala



FINALLY!

Professional Instrument Line at Reasonable Prices

CARVIN features the finest in Professional Instrumentation equipment at incredibly LOW FACTORY DIRECT PRICES. This is made possible because we manufacture and sell direct — eliminating retail markups. • The CARVIN Doubleneck Guitars feature 4 APH-6S Double Coil Humbucking Pickups, Ebony fingerboards, Nickel-Silver frets, Shaller M6 mini-gears &



Phase-Switching. Plus 14 other guitar models and a line of GUITAR PARTS.

CARVIN offers TUBE & Solid-State Amplifiers featuring 7 Band Graphic



Equalizers, Channelto-Channel Switching with Sustain Channel. JBL or MagnaLab speakers. • CARVIN Mixing Consoles feature 6, 10, 12, and 18

Channels with Bal. Inputs, 10 Band Graphic Equalization, Bi-Amp Crossover Networks, Stereo Panning, plus more. • CARVIN'S Professional Club and Com-

mercial sound-reinforcement systems offer MagnaLab Electro-Voice, or JBL Horn Drivers and Speakers. Plus

Power Amps featuring Electronic Crossovers. ● Professional quality and reliability are not sacrificed for price at CARVIN. All systems are carefully crafted by CAR-VIN in the U.S.A. and are backed by a



Solid 5 YEAR Warranty. Try CARVIN on a 10 Day Money-Back Trial Period. Call (714) 747-1712 Mon.-Fri. (or Write CARVIN, Dept. MR12, 1155 Industrial Avenue, Escondido, CA 92025 for your FREE Color Catalog.

SASTANS CONSIDERANCE DEPT. MR13	send for FREE CATALOG with Factory Direct Prices	
NameAddressCityState	Zip	

CIRCLE 98 ON READER SERVICE CARD

P.A. Pointers

As a guide to inexperienced P.A. owners, could you answer a few questions about the basic problems we continually experience in staging an original rock act? Out equipment set-up is as follows, stage left to right (see drawing):

- (1) Rhodes piano, Acoustic 150 w/2-15", 1-12"
- (2) Les Paul, Twin reverb
- (3) Rogers drum kit, miked
- (4) Kick, snare, overhead
- Kustom Kasino bass amp, Jazz bass, Hohner
- (6) Telecaster, Super reverb
- (7) Stratocaster, Twin reverb, 2-12" SRO
- (8) Monitor-Peavey PA 400
- (9) P.A. Speakers-Sunn Magna 100-2
- (10) Power Amps-2 Kustom 8 SRS
- (11) Board-Peavey 1200 S
- (12) Mics-AKG D1000E

The present monitor set-up is inadequate but necessitated by our financial situation. The P.A. set-up is new and the power amp settings are pure guesswork. The drum kit is miked with three AKG D1000E mics as are the four vocals.

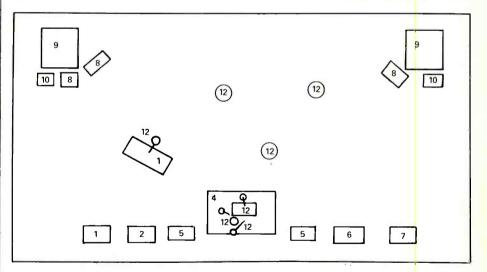
The most common complaints are: (1) Poor monitor performance. Could this be bettered by different placement of the monitor speakers? What about equalization here?

any kind of advice you might find time to impart would be greatly appreciated. The state of the art is very low in Kentucky and there seems to be very few people around to swap gripes with concerning the wide variety of building configurations we encounter.

-Tony Roedig Fort Thomas, Ky.

There are two points I would like to make before I attempt an answer to a question of this nature. Point one is try to read as many articles, technical papers, and books pertaining to the problems mentioned in this discussion as possible. Point two involves the advice I am offering. The information given below is designed for general use. It may not precisely apply in every case. Readers, please feel free to add to the examples given as the problems listed could obviously go on for pages and pages.

Mic placement, though quite critical, is often difficult to optimize "live." Time of set-up, space limitations and unpredictable room acoustics are your obvious enemies here. Try to keep cardioid mic polar patterns working against feedback. Watch out for hard reflective surfaces particularly behind or above the stage. The temporary hanging of moving pads, or some curtains, aids in




- (2) Fleeting, recurrent high-frequency feedback. Probably due to the number of "live" mics in a tight area and the monitor system.
- (3) Recurring ground noise.
- (4) General P.A. distortion. Presumably due to overloading the mixer and low settings on the power amps. Instrument amps line into the mixer from external speaker via a low impedance transformer. Bass lines direct to board and to on-stage amps.

A critique of the equipment set-up and

control of high frequency reflections. Use good mic technique by singing into mics on a slight angle staying at least one or two inches away. Try using only one mic on two vocals. One mic techniques are often best, contrary to popular belief, particularly when recording. Be careful not to cover vents or ports on mic cases with your hand or with the stand adapter. These holes are part of the mic phase delay network giving it the cardioid pattern. Check mic cords periodically—preventive maintenance is

SURVIVAL OF THE FITTEST.



chemical fumes and water all contributed

to the studio's misery.

The studio had no idea how badly the mike was damaged. They couldn't test it. Their equipment had been all but totalled. So they returned the mike to us.

Dubiously, we put the unit on a test bench to see what needed to be done. We had to replace the shock mount don't use high-voltage DC bias (which can cause arcing) have all contributed to our reputation for unsurpassed reliability. And helped make Sennheiser the industry standard over the years.

For more information about our remarkable condenser microphones, see your Sennheiser dealer or contact us. Either way, you'll get a warm reception.

ELECTRONIC CORPORATION 10 West 37th Street. New York 10018 (212) 239-0190 Manufacturing Plant: Bissendorf/Hannover, West Germany

CIRCLE 80 ON READER SERVICE CARD

invaluable. Try using phase reverse adapters (Shure A 15 PR) for the equalization adjustments on mics and mic pads. These can all make drastic performance differences. An excellent book for microphone information is *Microphones: Design and Application* by Lou Burroughs. The publisher is Sagamore Publishing Company, Plainview, New York 11803.

I must warn you again, due to the differences in mixing console and effects equipment designs, these answers are general and may not always apply. A call to the manufacturer or experienced users of the equipment in question is a wise investment. However, you might try to run the level controls in a 1/2 to 3/4 open setting for optimum circuit performance. To keep the mic preamps from overload problems, use mic pads. The individual channel level controls will not help if the mic signal is too high. Proper padding should place the level control in the 1/2 to 3/4 position. Use equalization sparingly-large boost increases the chance of clipping and resultant distorted sound output. Try using low frequency cut on any close mic stiuation. It will reduce rumble and the proximity bass boost inherent in cardioid pattern mics. Beware of hi-fi gear disguised as pro equipment! The equipment I speak of does not have the shielding or balanced line capability of equipment for P.A. use. The time and money spent trying to interface this stuff to your system could be used in purchasing something more useful, perhaps used pro gear.

As for speakers, try running your power amp input attenuators as "wide open" as noise will permit. The outputs of mixers, equalizers and electronic crossovers are not designed to be matched inefficiently. You might also look into bi- or tri-amplified set-ups. Check all crossover points to make sure all drivers are matched correctly. Fuses in the speakers lines can save blown drivers (ask the manufacturer for recommended values). Make sure vou use enough power amplification. It is easier for speakers to handle unclipped waveforms than distorted ones from a low power source. Use heavy connectors and check for correct phasing. Use heavy cable on speakers. Number 14 or 16 service cord is a tough, reliable choice. Use balanced lines to the power amp from the mixer (a line transformer 15 K ohms to 600 ohms may be useful).

Make sure your mixing console monitor output is not overloading your monitor amp input (distortion here could be causing the squealing feedback mentioned in your letter). Use ingenuity in set-up of your speakers, trying to keep mics and speakers acoustically isolated as possible. Read John Woram's *The Recording Studio Handbook* (Sagamore Publishing). Chapters 4 and 5 can help explain many of the questions related to speakers.

I would like to close by saying again that reading and perhaps some professional, on-the-job assistance are invaluable aids. Here are some other reading materials I personally use and they have helped in many successful solutions: Audio Cyclopedia by Dr. Howard M. Tremain, Modern Recording Techniques by Robert E. Runstein, free technical literature available from manufacturers is also invaluable as are periodicals such as Modern Recording, Recording Engineer/Producer, db, the Sound Engineering Magazine, and Studio Sound.

—Carlos Chafin Audio Engineer Alpha Audio Richmond, Va.







You know it's good!

AD 230

Continuously variable delay up to 600 milliseconds

4 bandwidth selections up to 20 KHz

Built-in flanger with separate controls

Studio quality signal to noise ratio

LED ladder-type VU meters for input and delay levels

High/low impedence with either 1/4" or 3-pin connectors

19" rack mount cabinet

And you can bet that these experienced electronic pioneers know how to judge a delay line. The Ibanez Analog Delay with Multi-Flanger does what no other analog device of its kind has been able to do – beat the digital delays at their own game and at a price that almost any band can afford. It's unbelievably quiet, features selective bandwidth, and has the most versatile range of controls of any comparable device.

You can get double-tracking, slapback echo, long delay, flanging, automatic vibrato, reverb, and most any other time delay effect possible. Ask about it at your lbanez dealer today.

AD 220

Continuously variable delay up to 500 milliseconds


3 bandwidth selections up to 10KHz

Built-in Flanger

Extremely low noise circuitry

Input sensitivity and output level controls

19" rack mount cabinet




Mamegz

IBANEZ, P.O. BOX 469, CORNWELLS HEIGHTS, PA 19020 • 327 BROADWAY, IDAHO FALLS, ID 83401 IN CANADA: EFKAY MUSICAL INST. LTD., 6355 PARK AVE., MONTREAL, P.Q. H2V 4H5

CIRCLE 75 ON READER SERVICE CARD

THE SCENE

By Norman Eisenberg



VERSATILE INTERFACE DEVICE

A new audio patching center, the model SP-1 from Russound/FMP, Inc. of North Berwick, Maine, allows the audio-equipment owner to connect all stereo components and accessory devices together, and to switch them in what is said to be a "virtually



infinite variety of configurations, limited only by imagination and the number of available patch cords." The SP-1 connects to the tape monitor input and output jacks and has 48 additional jacks of its own. Four tape recorders plus other gear can be jacked in at the rear of the SP-1, and their interfacing controlled by front-panel switching or by changing patch cords. Applications listed for the SP-1 include dubbing and copying, decoding from one noise-reduction format and encoding into another, duplicating tapes on several recorders simultaneously, intermixing of several two-channel sources, reversing channels, and many more. Supplied in a walnut finish vinyl case, with twelve patch cords and a twenty-two page booklet, the SP-1 patching center is priced at \$149.95.

CIRCLE 7 ON READER SERVICE CARD

SPHERE'S ECLIPSE CONSOLES

Several new consoles in the Eclipse series, designed specifically for multi-channel music recording and available as 4,8,16,24 and 32 track systems with up to 40 inputs, have been announced by Sphere Electronics of Chatsworth, California. Of modular construction and easily expandable, these consoles are claimed to offer very high performance through the use of discrete operational amplifiers and specially designed transformers. And while they are capable of handling complex mixing patterns, the consoles are said to have been designed with special emphasis placed on the "human engineering" of controls to simplify their operation and minimize user fatigue. Among the Eclipse series features are: wide choice of equalizers, all of which are interchangeable, including two styles of graphic; solo in stereo position with echo; solo of monitor channels; monitor mute; stereo echo send; monitor echo; two pannable effects returns; two programmable mutes



on each input; stereo cue. Patching uses professional size ¼-inch jacks. Channel selectors are color coded and illuminated. Optional are light beam level displays.

CIRCLE 2 ON READER SERVICE CARD



From Spectra Sonics of Ogden, Utah comes news of its model 1100 Line/Microphone Audio Mixer which accepts six line or six microphone inputs and has a monophonic output. The device also features a monitor capability, high-and low-frequency EQ and a VU meter. Inputs and program output are trans-



former-isolated. Priced at \$800, the model 1100 may be installed in a standard rack mount. Among its important specs are: S/N ratio of 80 dB minimum for line input, and 78 dB ± 1 dB for mic input; maximum continuous sine-wave power of +24 dBm ± 0.5 dB; maximum and typical THD rated at 0.02 and 0.01 percent respectively; and equalization capability of $\pm 20 \text{ dB}$ at 20 Hz and 20 kHz, and ± 14 dB at 100 Hz and 10 kHz. CIRCLE 3 ON READER SERVICE CARD

SUPER AMP FROM SOUNDCRAFTSMEN

A specially developed circuit, said to anticipate power demands and then supply only a proportional amount of power as required by varying input signal voltages, is featured in Soundcraftsmen's new stereo "super-amp," the model MA 5002. The amp is rated to deliver 250 watts (rms) per channel, 20 Hz to 20 kHz, both channels driven into 8-ohm loads, with less than 0.1% THD. Noise is listed as better than 105 dB down, and input sensitivity for full-rated output is 1.28 volts. Slew rate is stated as better than 25; damping factor, greater than 100; response, as within 0.25 dB from 20 Hz to 20 kHz. The "vari-proportional" system, as it is called, through its continuous monitoring of output power needed, reportedly results in energy savings by reducing the amount of energy dissipated as heat loss. Yet controlled full power always is available, standing by, and supplied as needed. According to the manufacturer, this design enables a higherpowered amplifier to be sold at a lower price than class AB amplifiers since certain costs are eliminated-for instance the MA 5002 is said to need no ventilating fan even under the most severe operating conditions. Equipped with LED indicators, dual power cords for remote AC on/off, wood side panels that may be removed for rack-mounting, and switching for two speaker systems, the MA 5002 is priced at \$699.

CIRCLE 10 ON READER SERVICE CARD

NEW LINE OF MICROPHONES

Audio-Technica has added microphones to its product offerings, which up to now have included phono cartridges, headphones and record-care accessories. The new A-T mics are available in three electretcondenser and two dynamic (moving-coil) types, and each type can be had with cardioid (unidirectional) and omnidirectional patterns. Top model is the \$80 AT 813, an electret unidirectional with response rated from 20 Hz to 20 kHz, -58 dB sensitivity, and balanced 600-ohm output. Weight is 6.5 ounces less cable and



built-in protective screen with multistage filters to reduce wind noise and "pops" from close-up use.

Others in the line are the AT 811 at \$75, and the AT 801 listing for \$50. The AT801 is an omnidirectional type.

All electret models have permanently polarized diaphragms requiring no external power source. One AA-size cell is placed inside the mic to power the impedance-matching network.



The models AT 802 and AT 812 are the dynamic mics, omnidirectional and unidirectional, and priced at \$50 and at \$75, respectively. Accessories in the mic line include cables with XLR-3 connectors. snap-on stand clamps, protective carrying cases, line matching transformer, slip-on foam windscreens and a shock mount.

CIRCLE 20 ON READER SERVICE CARD



CASSETTE TAPE WINDER

Robins Industries, the accessories manufacturer, has announced a new high-speed hand-held winder for cassette tapes. Known as catalog no. 36-006, and priced at \$4.59, the device permits wind or rewind of a cassette off the deck at twice the normal rewind speed of the recorder. To use the winder, yor slip it onto a cassette and lock it in place. A hand-crank operates a gear that drives a keyed spindle which fits the cassette hub.



CIRCLE 16 ON READER SERVICE CARD


A&D PARAMETRIC EQUALIZER

The model E950 equalizer, from the British firm Audio & Design Recording Ltd., is called by its manufacturer a "paragraphic" device which is their trademark for parametric. In the E950, pre-set, color-coded positions for frequency and bandwidth enable the device to be set up in either stereo 6section format, or as a 12-section mono format, with output on either of the unit's connectors. In the 12section mode, the device can serve as an octave equalizer with two "floating" sections for use over the full bandwidth for "tight notching." According to the manufacturer, the E950 should be ideal for sound-reinforcement in tight-notching up to six feedback modes in stereo, removing less audio content than with third-octave systems, and also capable of being exactly tuneable to required frequencies. A&D Ltd. also indicates the device's applications extend to broadcast use and to the recording or sound-processing studio. Frequency is variable over a four-octave range for each section; and bandwidth may be varied down to one-eighth octave. Inputs and outputs are balanced, and the device is rated to handle overload in excess of +24dBm. Dimensions are standard rack-mount.

CIRCLE 12 ON READER SERVICE CARD



A surprise product from Advent Corp. is its new powered loudspeaker, consisting of a two-way acoustic-suspension speaker driven by an integrated bi-amplification system. Known as The Powered Advent Loudspeaker, the new product is



said to be the result of Advent's on-going investigation of the complex interaction between power amplifiers and drivers and the listening room. "Only by integrating amplifiers and speaker drivers," says Advent, "could these interactions be predicted and controlled."

Priced at \$500, the new speaker/amp system is somewhat larger than the conventional 2-cubic-foot a/s cabinet, measuring 28% by 14% by 11% inches. For additional info, write to Advent at 195 Albany St., Cambridge, Ma. 02139.

CIRCLE 1 ON READER SERVICE CARD



From the company that calls itself Fantastic Sounds, Inc. (Long Beach, Ca.) comes word of several new products. One is a microphone talk-back system, available in many configurations. It permits switching one mic signal to two inputs remotely via a switch located at the microphone. Thus, for instance, a performer can switch his mic off the house sound system and into a cue monitor, or board-operator headphone in order to communicate with his technical crew during a performance without the audience being aware of the signal-switching. Optional hardware permits the system to remotely switch other types of equipment such as lighting, cue lamps or peripheral signal-processing equipment.

Fantastic also has a dynamic equalizer offering up to 15 dB of boost or cut, in frequency ranges from 50 Hz to 1 kHz, and from 500 Hz to 10 kHz. It may be used as a simple variable frequency equalizer or—in its "dynamic" mode—to vary the EQ from flat response to the selected EQ settings automatically as the dynamics of the input signal change. The threshold at which the EQ changes begin is also variable. Suggested application is for tailoring a sound system's response to correct for a vocalist whose tonal qualities vary as his or her dynamics vary.

Another Fantastic product is a "Tri-State LED Signal Indicator" which is said to be capable of displaying both normal and overload signal conditions; it employs what Fantastic describes as "sophisticated pulse-stretching circuitry techniques" that allow the LED to show instantaneous overload not normally visible on an LED.

Finally, there's a Power Indicator module that allows continuous monitoring of bipolar power supply voltages. In this device, two LED indicators remain on continuously unless operating voltages drop below a predetermined threshold level.

CIRCLE 5 ON READER SERVICE CARD

READING ABOUT SOUND

Sometimes reading about sound can be almost as fascinating as hearing it, and a number of manufacturers know this and take seriously the matter of "literature" offered to prospective buyers. Among the spate of printed offerings that comes across my desk, I often find some of special interest and would like to recommend these recent examples.

Crown International, 1718 W. Mishawaka Road,

Elkhart, Indiana 46514, has a four-page brochure listing "preliminary specifications" for its D-440 stereo power amp, and DL-400 stereo control system which involves a three-module design. This is the one you may have heard about—it shows digital readout of each channel. Crown also has released an article on equalization that is very worth studying.

Some fascinating material is contained in a rather posh booklet on speakers published by a newcomer to the U.S. audio scene, the French company known simply as 3A. Its U.S. address is 172 Madison Ave., New York, N.Y. 10016.

A big catalogue bulging with tape, audio, record and guitar accessories has been issued by Le-Bo Products, Co., Inc., Maspeth, N.Y. 11378. It is impossible to describe all the goodies shown in this booklet—they include things from blue-denim carrying cases to splicing tape.

Switchcraft, Inc., 5555 No. Elston Ave., Chicago, Illinois 60630, has released a new catalogue, no. C-510, which describes a number of its connectors and includes a useful mating chart showing what mates with what. This company also has a one sheet release describing its own new stereo selector system, the model 640R, which is designed for handling up to 1728 combinations of stereo sources, amplifiers/receivers and speaker systems.

JVC has a paper that goes deeply into the biphonic type of sound which is an extension of binaural sound (described here in the June 1977 issue). If you're interested, contact JVC America, Inc., 58-75 Queens Midtown Expressway, Maspeth, N.Y. 11378.

SAE's full-line brochure describes it equalizers, tuner, noise-reducer, electronic crossover, etc., in addition to preamps and power amps. SAE's full name is Scientific Audio Electronics, Inc. and they are at P.O. Box 60271, Terminal Annex, Los Angeles, Calif. 90060.

An increasing number of British audio companies have indicated interest in the U.S. audio market. For information on them, write to the British Information Services, 845 Third Avenue, New York, N.Y. 10022.

Finally, there's the latest edition of that perennial electronic "dream book," the Heathkit catalogue. Write for a copy (Catalog 816) to Heath Co., Benton Harbor, Michigan 49022.



NEWSIGALS


The primary trade show of the National Association of Music Merchants was held this June 10 through 12 in Atlanta rather than in Chicago as usual. The Atlanta show included a considerable number of first-time exhibitors, although many of them were smaller companies based in the South who may not have exhibited at previous Chicago NAMM shows due to the high transportation costs involved, in addition to newlyformed companies. This year's show followed the pattern of the last several years in its increased emphasis on PA equipment. So much interesting new PA gear was shown, in fact, that it will take the better part of two columns to catch up on it all. This month, however, we'll begin by looking at the new musical instruments and synthesizer products shown in Atlanta, and we'll continue on into musical instrument amplifiers and accessories and PA equipment in the next two months' columns.

SOUND REINFORCEMENT

New from Shure Brothers Inc. (222 Hartrey Avenue, Evanston, Ill. 60204) are a pair of units which combine to form a complete room analysis and equalization system. First is the Model SR107 equalizer (\$250.00). This unit is a solid-state, active equalizer, whose ten octave-band filters have center frequencies spaced at octave intervals from 31 Hz to 16 kHz. Each of the ten filters has a ±15 dB boost or cut range at its center frequency, and was designed for minimum phase characteristics. Other features include a master level control which varies the level of the equalized output over a ±15 dB range, an LED peak overload indicator and an equalizer bypass switch. A low impedance, line-level input and a low impedance mic/line output are accessed via XLR connectors on the back panel

of the unit, and three-conductor ¼-inch phone jacks are provided for high impedance line in and line out. The SR 107 mounts in a 19-inch rack, and takes up only 1-3/4 inches of vertical rack

which is best thought of as a "window" or a "dead band," is continuously variable from 12 dB to only 2 dB in width. By starting with the "window" at its widest and progressively narrowing it



space. The other part of Shure's room equalization system is the M615AS Equalization Analyzer System (\$715.00) which consists of the ES615 omni-directional Analyzer Microphone and the M615 Equalization Analyzer (both available individually). Shure has taken an original approach to displaying data about the sound system's frequency response; rather than using the usual array of five or more indicator lamps per equalization band to display the actual signal levels, the M615 uses only two LEDs per band to indicate whether the system's response falls above or below a variable, pre-set "Hi/Lo Envelope." To use the M615 system, the analyzer's built-in pink-noise generator is connected to an input of the sound system and the ES615 or other calibrated mic is connected to the analyzer's input. The user then adjusts the equalizer's controls to extinguish the LEDs for each frequency band, indicating that the response in that band falls within the "Hi/Lo Envelope" width which has been preset. This "envelope,"

while adjusting the equalizer as necessary to keep all the LEDs turned off, it is possible to equalize a sound system's octave-band pink-noise response to within ±1 dB in a matter of minutes.

CIRCLE 18 ON READER SERVICE CARD

- ACCESSORIES -

Electronic Music Labs (P.O. Box H, Vernon, Ct. 06066), who make the Syn-Key synthesizers, have introduced the EML Poly-Box (\$475.00) which is



a device designed to give polyphonic capabilities to monophonic synthesizers. The Poly-Box is a digital/analog device which is programmed via a one-octave

keyboard to produce harmony notes or chords whenever a single note is played on the main synthesizer keyboard. The harmonic intervals of these additional notes are set via the Poly-Box keyboard, with a range of three octaves above to one octave below the original note. The Poly-Box's output precisely follows the main synthesizer's oscillator through portamento, vibrato and keyboard transpositions. Manual tuning, variable phasing and a low-pass filter are included in the Poly-Box to give maximum control and wide variability of the sounds produced. The unit interfaces directly with patchable synthesizers. and smaller, non-patchable instruments may be simply modified to interface.

CIRCLE 8 ON READER SERVICE CARD

A new graphic equalizer, the Boss GE-10, has been introduced by Beckman Musical Instruments (P.O. Box 22289, East Los Angeles, Ca. 90022). The unit is an octave band model and has a ± 12 dB cut and boost range for each band.



Each of the ten sliders has a detent in the center "flat" position, and there is a bypass switch for ease and convenience in setting up and adjusting the equalization. An input level switch is provided to match the GE-10's sensitivity with microphone, musical instrument or line level inputs for maximum versatility. The GE-10 is particularly suited for use with musical instruments because it has a remote switch jack for the bypass switch function, allowing the use of the unit like a special effect with a separate footswitch.

CIRCLE 14 ON READER SERVICE CARD

TEAC Corporation of America (7733 Telegraph Rd., Montebello, Ca. 90640) has announced the introduction of an expander unit for use with the Tascam Model 5 mixer. The Model 5EX expander (\$1300) contains eight Model 201 input modules to double the input capacity from eight to sixteen; an additional four input modules may be added as an option, bringing the total to twenty



inputs. The 5EX is self-powered, but connects into the Model 5's four output buses and cue, echo and solo buses.

CIRCLE 19 ON READER SERVICE CARD

Star Instruments, Inc. (P.O. Box 71. Stafford Springs, Ct. 06076) has an interesting product in their "Synare" Percussion Synthesizer (\$795.00). Four rubber pads are provided on the front of the unit to trigger the synthesizer; each of the four pads is individually tunable. In addition, each pad has three depth "zones" which can be set individually so that different sounds are produced from a combination of a triangle/square /pulse voltage-controlled oscillator, white noise generator and pink noise generator. The VCO signal can be processed with a ring modulator with its own triangle/ square-pulse oscillator, and the VCOplus-noise signal is processed through

designed to mount on a tom-tom stand. A lesser-known name in road cases is Bobadilla Cases (2302 East 38th Street, Vernon, Ca. 90058) who offers a full line of foam-lined fiber cases in addition to the plastic-coated plywood models for the budget-minded. The Bobadilla catalog lists an extensive selection of standard-size cases in their standard construction, which includes ABS-clad plywood in one of six colors, polyester foam lining, riveted construction and heavy-duty recessed hardware. Bobadilla's specialty, however, is their extensive custom-design program. Even for standard-size cases, custom design offers the ability to specify exactly the features and construction you want and need. ranging from extra-thick foam with crushed velvet lining in a guitar case to piano hinges and heavy-duty corners on an amplifier case. One construction detail unique to Bobadilla cases is their "Double Edge" corners. Most other road cases use butted corners which are actually held together by rivets driven through the metal edging strip and plywood at the corners. Double Edge cases use an extruded aluminum channel with an edge on the inside as well as the outside of the case; the edges of the ABSclad plywood are mitered at a 45-degree angle to fit into the groove in the edging channel, and the case is constructed by gluing the panels into the edging. This



a VCF with variable resonance and a dual VCA. The 24 dB/octave VCF is controlled by any combination of manual control, triangle/square LFO, and envelope generator with lag, and the VCF becomes a sine-wave oscillator at the maximum resonance setting. The entire unit is packaged in a compact eighteen-pound housing which is

CIRCLE 9 ON READER SERVICE CARD

type of construction is said to result in a stiffer, stronger case which is almost totally watertight if the optional watertight valence is ordered. As an additional service, Bobadilla maintains a file of dimensions for all custom cases they build so that it is a simple matter to replace or duplicate a custom design at a later date.

CIRCLE 4 ON READER SERVICE CARD

V-Fets are the new generation of transistors.



- www.emericenrediobistory.son

And you know how hard it is to understand the new generation.

Remember the phrase "generation gap"? Well it's not only true for generations of men, but generations of machines, too.

V-Fet devices are a major advancement, needing major explanation. And nobody is more equipped to offer it, than Sony.

Sony pioneered the first generation of transistors, some 25

years ago

Today, Sony is predictably innovative again, being: the first to offer V-Fet equipment commercially. And the only ones to bedazzle you with a whole line of it.

So with these credentials behind us, we will begin our explanation of the new generation.

First came the Fets.

The new generation really began many generations ago. Fets—or field effect transistors—were first conceived in the 1920's. But the concept was so far ahead of its time that nobody quite knew how to execute it.

Fet's work quite differently than the bipolar transistor; the transistor you're familiar with. The bipolar transistor works by conducting a small amount of current, which then induces a high level of current. With the Fet a small amount of voltage (rather than current) controls the high level of current.

This bestows a Fet with high speed reaction time. Regular transistors have a delay in reaction time, creating problems like notch distortion and TIM (transient intermodulation) distortion.

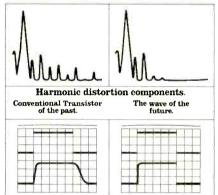
This high speed reaction means also that Fets are extremely efficient and accurate in the high frequency range. Therefore they allow more precise and stable nega-

tive feedback, and minimal distortion.

And, to heat up the argument, a Fet will never be afflicted by thermal runaway. High temperature does not induce the self-destructive current surge that you'll find in the regular transistor.

V-Fets. Or, bye, bye, bipolar.

Wondering why Fets have not taken over, with the transistor



Transistor switching lag The lack of lag with V-Fet's

One reason nearly everyone will be
switching to V-Fet's

becoming a part of history?
Well, for one reason, a Fet will not allow high currents to pass through it. And today's loudspeakers demand high currents to drive them.

Enter the V-Fet. Vertical field effect transistor. In this structure, thousands of Fets are ordered in a parallel orientation. The current passes through the silicone chips vertically.

Thus, the ability of the V-Fet to handle a lot of current is many times greater than that of small signal Fets—like the kind found in FM tuners and pre-amps.

Sony made it possible for this complex network to be mass produced, by devising the "Selec-

tive Oxidation Process." A new technology originally developed for manufacturing large scale integrated circuits.

Sony's V-Fets. A full line, from A to V.

Sony makes both integrated amps and power amps with V-Fet circuitry. The TA-4650, TA-5650, TA-8650, TAN-5550 and TAN-8550.

But if you rest your purchase decision on specs alone, V-Fets will disappoint you.

For example, Sony makes two amps, one V-Fet, one not, with identical specs. Yet the V-Fet amp costs more than a spec more.

Obviously, the true measure of V-Fets can't be measured by anything except the human ear.

Now that you've listened to us, really listen to us.

So go ahead and measure it! Bring your favorite record to your V-Fet dealer. Ask him to play it. You'll find your favorite record will become even more of a favorite, as the sound opens up to you like never before.

And, if you want to open up a brochure on V-Fets, we'll send you one. Write to SONY, 9 West 57th Street, New York, New York 10019.

We have one note to add. V-Fet equipment is not cheap. So if you've appreciated our explanation, you'll find that a little knowledge can be an expensive thing.

SONY V-FETS

© 1977 Sony Corp. of America. Sony, 9 W. 57 St. N.Y., N.Y. 10019, SONY is a trademark of Sony Corp.

A Psychoacoustic Phenomenon the

Aphex

AURAL EXCITER

By Michael Gershman

In 1956, Curt Knoppel incorrectly wired up a sound amplifier in kit form; he eventually corrected his mistake, but not before he had heard an intriguing sound, the sensation of which stayed with him for twenty years.

Over the course of those two decades, Knoppel periodically set aside inventing time (he participated in the design of the nose cone for the Discoverer satellite and various space hardware) and spent nearly \$100,000 of his own money chasing that elusive thread of sound wherever it might lead.

In 1971, Knoppel read an account of the discovery of holography and had a galvanizing brainstorm: The tantalizing distorted sound he had heard years before might be to pure sound what holography was to pure light.

His basic theory was proven correct, and subsequent research led him into the realm of psychoacoustics—the field of study that concerns itself with how the brain processes sound. Now he had the final parts of his equation: The

human brain was obviously an integral element in "hearing" sounds that could not be measured on oscilloscopes.

Based on this insight and his persistence, what is now the Aphex Aural Exciter was born in the spring of 1973.

Because of the Aphex Aural Exciter, people who buy the records of such artists as Linda Ronstadt, James Taylor, Jackson Browne and Donald Byrd, or attend the concerts of Paul McCartney & Wings, Supertramp, Kiss, Crosby, Stills & Nash and others, hear "enhanced" sound.

Record producers, engineers and recording artists use terms like "brightness," "warmth," "increased presence" and "fullness" to describe what Aphex does to sound.

Aphex—an acronym for Aural Perception Heterodyne Exciter—addresses psychoacoustic circuitry in the listener. The device gives the brain credit for what it has always done—constantly emphasize and de-empha-

Photos courtesy of Aphex, Ltd

size fragile bits of acoustic information to create individual realities for each listener. Aphex further stimulates psychoacoustic activity to enhance perception of acoustic material.

This is a revolutionary development in state-of-the-art audio. Psychoacoustics is a little-discussed (and less understood) field. Using a psychoacoustic device on commercial records is indeed a major step in the history of sound recording.

Aphex is used in music and speech applications for entertainment in combination with the mixing facility. For professional use, it is employed in a fold-back configuration like an echo unit. The instrument has standard balanced inputs and outputs and is designed for a level of $4 \, \mathrm{dBm} = 0 \, \mathrm{VU}$. It is suitable for stereo mixing; two units would be required for a quad mix.

During the mixdown, Aphex is folded back onto the main channel, at a level 20 dB lower, taking on the character of a sub-carrier. A differential input is thereby created and, upon processing by the listener's aural circuitry, creates interestingly unique and "beneficial" effects.

To achieve the optimum effect, engineers set each mix component at the desired levels and keep the Aphex mix and main return in set positions; thus, by moving the send signals up and down, the engineer controls the amount of Aphex on each track. Aphex can also be used as an "instrument" on a separate track.

There is also an application for Aphex in the mastering phase. Working with already mixed material, the mastering engineer can use Aphex in "blanket" fashion to give some punch to lifeless tracks. However, since Aphex is transient sensitive, it is quickly noticeable on percussion tracks, especially cymbals, limiting its use in mastering.

There are other drawbacks to Aphex. It will make noisy tracks even noisier; if an instrument is slightly out of tune, Aphex will make it more objectionable; it can sound harsh when applied without subtlety. Says Knoppel, "Aphex is a very dumb instrument. It simply doesn't know that noise isn't beautiful."


What Knoppel says on the plus side is, "With 30 ips tape that is clean, free of unwanted distortion and has an acceptable signal-to-noise ratio, Aphex will tend to make the sound considerably more acoustical—like the original sound source. Pieces of acous-

tic information that get lost in processing audio are resurrected and emulate their "live" ambience. Aphex doesn't create information. What it does is seek out information and make it audible. Then, the miraculous circuitry in the brain further enhances the information to give vocals, percussive instruments and acoustic instruments greater realism."

The invention of Aphex is due to a fantastic combination of coincidences

of the cables went to the wrong points and resulted in low plate voltage. (The unit was designed for 200 volts and instead got only six volts; as a result, certain tubes were starved for plate voltage.)

Coincidentally, in trying to make the amp work, he used a stereo phono cartridge as a sound source. The coil of the cartridge supplied the inductance needed under those conditions. The mis-wiring and cartridge added up to a



Aphex creator Curt Knoppel: "... I knew I was on the right track."

which occurred over a twenty-year period. In 1956, Knoppel was wiring up a stereo amplifier kit. He didn't notice that one of the coupling bridges went from left to right and the other from right to left. Consequently, a lot

fantastic coincidence leading to a revolutionary sound improvement.

Knoppel remembers the moment well. "I will never ever forget the potency of that sound. It was almost something not of this world. I was

completely fascinated with it and kept on playing with it. I tried to figure out what was what, but eventually I just put it away."

A native of Stockholm, Sweden, Knoppel moved to America two years later and was still intrigued enough to equation—the human ear. It got me looking beyond electronics for the first time and I started reading about the hearing process. When I discovered the science of psychoacoustics, I knew I was on the right track."

From that point, he had the basic

connection didn't work out, but Knoppel demonstrated Aphex for Caesar with gratifying results. The 24-year-old Caesar had both the musical interest and the business experience to fully appreciate the possibilities; his infusion of capital and energy gave the



The Aphex 402, an earlier version of the current model 602.

bring the strange amplifier kit along ... just in case.

Fully twelve years later, after a series of triumphant inventions—a plastic automobile muffler, the Discoverer satellite nose cone and NASA space suits—Knoppel decided to investigate the mystery again.

"I took it down from the attic one night and tried to recreate that incredible sound as well as I could. It didn't work until I tried a phono source again. At the time, I didn't realize how important it was."

Although he was personally stumped, his inventions had created enough capital for him to hire his own acoustic experts. From the spring of 1968 until October 1970, Knoppel poured some \$85,000 into the project. The acoustical engineers he hired could only shake their heads in bewilderment. Says Knoppel, "I was forced to accept the conclusion that the sound was created by voodoo and abandoned the project."

An account of Dr. Dennis Gabor's discovery of the principles of holography convinced him to abandon the abandonment.


"I read the account in a newspaper and a light went on in my head. It made me think that my accident could lead to a discovery in sound equivalent to what holography meant to light."

"Then I got the notion that there was still something missing in my

direction to the invention of Aphex, but there were still circuitry kinks to be worked out. He filed the first original patent in the spring of 1972, but three more years of work were required before a reliable working model was available for demonstration in April, 1975.

project a second wind.

The two formed Aphex Systems, Ltd. in March 1975 in Framingham, Mass. In less than a year, Aphex got its first break when the system was used on NBC-TV's Midnight Special. (It has been used on every broadcast since then.)



Once again, a coincidence helped Aphex along at a crucial point. Knoppel was introduced to Marvin Caesar, an accountant and land developer on another business matter. The original That April, Aphex was used by Showco, Inc. a leading sound company, for "live" performances by Paul McCartney & Wings. Record producer Peter Asher heard the Wings system



GOOGA MOOGA SPEAKS!

Come hear the final word on bass instrumental amplification and reinforcement. Listen to Googa Mooga speak at your Community dealer now.

Gommunity

Community Light & Sound, Inc. 5701 Grays Avenue, Philadelphia, PA 19143 (215) 727-0900

SPECIFICATIONS

2 CHANNELS, 35x19" RACK MOUNT

INPUT CONDITIONS
(Internal level boost switch on PC Card 620)
NORMAL LEVEL: 0 VU= +4dBm; BOOSTED: 0 VU= -8dBm,
IMPEDANCE: 20kOhms nominal: HEADROOM: 19dB.
Input control effects Aphex feed only.
CONNECTORS: XLR, pin 1 gnd, pin 2 low, pin 3 high.

INPUT INDICATOR

Bi-color LED in Aphex feed circuit.

GREEN: -15 VU; RED: +4 VU.

SOURCE SIGNAL CONDITIONS
ACTIVE BYPASS: (Mix Control at "Source") unity gain.
INTERNAL MIX: (Mix Control at 74) 6d8 loss.
SIGNAL to NOISE LEVEL: -95d8m

OUTPUT CONDITIONS
IMPEDANCE: 600 Ohms, transformer, floating,
CONTROL: Fully Clockwise (10) unity gain,
PHASE: Rear panel phase reversal switch,
CONNECTORS: XLR, pin 1 gnd, pin 2 low, pin 3 high.

DE-ESSER CONDITIONS

Gated Notch Filter for sibilance control.
CENTER FRFQUENCY: 5 kHz

NOTCH WIDTH: 1 kHz to 20 kHz

NOTCH DEPTH: (Adjustable) 0 to -14dB

THRESHOLD: (Adjustable) full range.
FUNCTION INDICATOR: LED, timer effected.
RISE TIME: 2 Microseconds.

TRIGGERING: Via 5kHz bandpass filter.
Signal path through De-esser is passive and effects Aphex feed, only.

VU METER CONDITIONS

Meter circuits are huffered.
CONTROL: Input/Output/Aphex Circuit Output
Aphex position padded 7d8 (meter protection)

POWER CONDITIONS 115V / 230V AC. 25 Watt.

Rear mounted power ground lifter switch.

and decided to use Aphex on his then upcoming album with Linda Ronstadt, Hasten Down the Wind. Aphex was also used on the floor of the Democratic National Convention at the recommendation of Republican Senator Lowell Weicker.

Since then, Aphex has been used by a full range of musical performers—MOR artists like Neil Sedaka and Johnny Mathis, rockers like Led Zeppelin and The Grateful Dead and country artists like Dolly Parton and Hank Snow.

Record producers and engineers

have been quick to recognize the utility of Aphex. Producer/engineer Val Garay, who has used Aphex on projects for Ronstadt, Eric Carmen, Andrew Gold and James Taylor, remembers his introduction to the process.

"Peter Asher was producing Hasten Down the Wind and we had already mixed four of the cuts when he heard Aphex used on the Wings tour. He called me up and told me we had to use the unit. We went to the Mastering Lab and started working with it on already mixed material. Joni Mitchell came running in when she heard it.

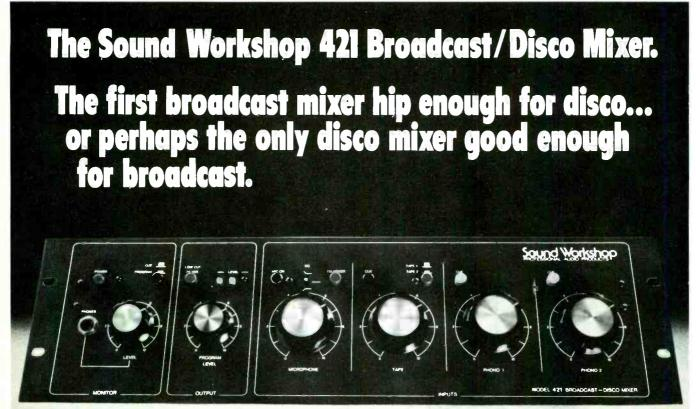
Linda went crazy for it and we used it on the rest of her album."

"In my business, the ideal of course is 100% perfect sound. When you look at it that way, a two or three per cent improvement is just incredible. When someone hands you three per cent in a little black box called Aphex, it's like a gift from God."

Other sound technicians agree, and Aphex is now a permanent fixture at studios like Wally Heider's, The Record Plant and A&M Records. Similarly, it is used "live" for all performances by America, Glen Campbell, Kiss, Crosby, Stills & Nash, etc.

The specialized unit is even marketed in a special way. Says Caesar, "We don't rent the hardware, but rather we lease it on the basis of \$30 per minute for finished product. We charge a licensing fee to reproduce our process and our effect. For the average album, it works out to be about \$1.000."

Producers, engineers and musicians all agree that \$1,000 spent on Aphex is \$1,000 well spent. Rod Stewart heard the Aural Exciter demonstrated and told his team of sound men, "Aphex is a must."



Sound Workshop
PROFESSIONAL AUDIO PRODUCTS

bringing the technology within everyone's reach

The Sound Workshop 421 Broadcast/Disco Mixer...\$500.

1040 Northern Blvd. Roslyn, New York 11576 (516)621-6710

What Every Studio Should Have In Common.



These studios are owned by businessmen who have at least one thing in common...

an unrelenting commitment to protect and build on their investment. In these times of growing competition and increased customer demands, success only comes with hard work and a uniquely developed talent.

For over two years THE EXPRESS SOUND CO. has specialized in the service and support of that talent. From the beginning, ours has been a focused effort to create and customize the kind of company these studio owners (and others like them) look to for their equipment, consultation and service needs.


If the time has come for you to join this special community of professionals, you'll have the opportunity to share in the experiences and talents common to them all...technical knowhow, seemingly endless hours applying it and, most important, profitably selling and delivering it.

AND THERE IS ONE MORE THING **EVERY STUDIO SHOULD HAVE IN** COMMON...

1833 NEWPORT BLVD. COSTA MESA, CA. 92627, (714) 645-8501







Many-perhaps even most-Modern Recording readers have been dabbling with recording long enough to have picked up at least a nodding acquaintance with general session procedures. First, you set up the microphones. Then the musicians gather round, and some time is spent experimentingpositions are shuffled, microphones are changed, and after some trial-anderror a basic "sound" is achieved. Depending on the skills of the engineer (and the group) this can take minutes or hours. Once in awhile it just doesn't "come together" for quite a long time, which can be a bit embarrassing if there are a few visitors present.

But eventually a series of "takes" does get recorded. The best ones are saved, and perhaps some editing is done. Sooner or later (often, it's later), a final master with anywhere from four to sixteen or more tracks is ready for mixdown.

The production advantages of this multi-track technique are obviouseach part can be done, and re-done, until it's perfect. And, the engineer can spend hours later on honoring that famous procedure known as "we'll fix it in the mix." But now, imagine a somewhat different kind of session, with the following conditions imposed: (1) All microphones must be set up properly in advance,

and may not be moved once the musicians show up. (2) There will be no rehearsal time. (3) All mics will be routed to a twotrack stereo output, and the entire "balancing act" must be done while the musicians are playing. (4) Re-takes are not permitted. (5) Over a quarter-ofa-million "visitors" will be judging your work. (6) The group is world famous, and so will you be if you screw things up. If this sounds like an engineer's nightmare, you may be right. But it's also a reasonably accurate description of the "live" radio broadcast featuring the group Chicago, over radio station WLIR-FM, on Friday, May 20, 1977.

The occasion is a benefit concert for the One-to-One Foundation, an organization whose purpose is to help keep retarded and emotionally disturbed children out of places like the nownotorious Willowbrook institute. So far, One-to-One's biggest fund-raising events have been concerts and minitelethons, and this Coliseum show eventually raised \$145,000 to aid them in their work.



46

musicians. But as the series expanded,

MODERN RECORDING

When the series left Ultra-Sonic 31/2

those who can't handle Colchamiro.

Console Input Assignments

	Cor	nsole	Pan
1	Inp	ut Instrument	Position
-	1	Bass drum	Center
1	2	Snare drum	Left center
1	3	Small rack tom	Left
	4	Medium rack tom	Left/left center
	5	Large rack tom 1	Left center
1	6	Large rack tom 2	Center/Right center
١	7	Floortom	Right center
	8	Roto-tom	Right
1	9	High hat	Right center
I	10	Over-all drums 1	Left center
		Over-all drums 2	Right center
	12		Center
		Instrumental sub-mix	
		Vocal sub-mix	Center
I	15		Left center
١	16	Percussion sub-mix	Left
l	17		Not used
1	18	Stage left mic	Left
	19	Stage right mic	Right
I	20	Audience left	Left center
	21	Audience right	Right center
ı			

years ago, Michael and Audio by Zimet (a retail high-end audio shop) put together the Zimet Mobile Recording Van to be used exclusively for the production of radio concerts.

Getting It Right

The Zimet van is not quite the massive tractor-trailer affair, over-



weight because of a super board and twin 24-trackers. Remember, these are "live" radio concerts, and although

"we'll fix it in the mix" still applies, the mix is not going to be done three weeks from tomorrow. It's going to be done now. The ground rules are ominously simple: Get it right the first time, or don't get it at all. This rules out the need (and the excuse) for multitrack, and forces everyone to regard the concert in musical terms and not as an exercise in data processing.

Therefore, a reliable console and some assorted odds and ends are about all that's required. At the moment, a modified Tascam Model 10 console with expander is on board. In-house modifications to the 24-input board include a solo system, which is especially vital for "live" work.

The monitor system is comprised of Dynaco amps, and Dynaco A-35 speakers modified with an additional piezo-electric tweeter and custom-built crossovers. In a somewhat unorthodox departure from conventional control room monitoring, Michael supplements the speaker monitors with a pair of Sennheiser 414 "open-air" headphones, whose foam air-cushions allow him to hear the speakers even while wearing the phones. He finds the phones help him pick out the details, and with several years worth of shows behind him, he's learned to equate this phones-plus-speaker sound with what he would hear under more traditional circumstances.

Peripheral equipment installed in the van includes a Sound Workshop reverberation system and also delay lines, dbx 160 series compressors, Soundcraftsmen 2212 graphic equalizers and custom-built distribution amplifiers. A pair of Shure M63 Audio Master control centers act as the final drive stage before the phone lines.

Getting It Through

And speaking of phone lines, they have been installed a few days in advance. As you may suspect, its not quite enough to tap into the nearest pay phone, as these lines have quite a limited response. The special lines are good up to about 15 kHz, and the first task of the day is to check them for phase, frequency response, signal-tonoise and headroom-all of which may vary depending on the conditions of the lines, and perhaps the mood of the phone company. An additional regular line is set up to the radio station for instant communication during the concert. (If disaster strikes, one doesn't

want to have to get on line at that pay phone in the lobby.)

Miking For Broadcast

For a one-shot "live" broadcast, microphone placement technique varies considerably from the usual studiotype session. Michael had never before worked with Chicago, but fortunately, Chicago had been working with Clair Brothers Audio [the sound-reinforcement company] consistently. Through discussions with Gene Clair, it was decided not to deviate from Chicago's normal stage miking.



So, the microphone set-up was a two-part mixture of educated guess-work and feeds from the Clair Brothers' P.A. set-up. The sound company had placed eleven microphones on the drums, and these were fed through custom-built mic/line split boxes so that both the console in the Zimet van and Clair Brothers' P.A. board could derive separate drum mixes. The P.A. mix would be mono, while the broadcast mix would be stereo. A direct pickup from the electric bass was also split to both boards.

To complete the pickup, Clair Brothers supplied sub-mixes of horns, percussion, vocals and "everything else." Each of these was routed through their board first, and then out to the van. Therefore, it was up to the sound company to feed a useable set of sub-mixes out to the van, and for Michael to blend them together into a satisfactory broadcast feed. Additional microphones for broadcast-only use were set up on stage left and stage right, and two microphones were placed to cap-

ture audience reaction. And as a final hedge against everything that can go wrong once you're on the air, a feed of the entire P.A. mix was also routed out to the van for emergency use. Fortunately, it wasn't needed.

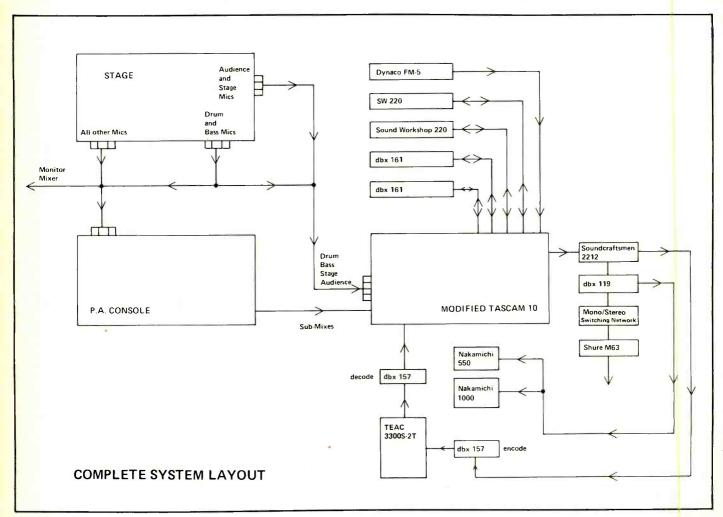
The basic drum mix in the van was provisionally established with the help of a volunteer drummer, who made the rounds of the drums before the group arrived. All other mixing was done after the actual concert began.

When trying to create a good mix, it helps to know the group's music, and

tive drum mix has been established. All sub-mix feeds from the P.A. board have been checked (only that they work has been verified, levels and "the mix" will be set after they're "on the air").

The cue is taken directly from the tuner in the van and we're "live" on the air with interviews explaining the One-to-One Foundation and Chicago's involvement. The interviews conclude and the station returns to regular programming before the concert begins. The interview segment provided an

opened strong; the tentative drum mix was right-on, and the instrument submix was quickly brought in. The first vocal entrance came in smoothly, and soon the horns and percussion followed. Not bad for flying blind. By the end of the first song all was in order, and it was time to check the EQ and compression on the phone-line feed, based on A/B comparisons between the monitor bus and the "air" (from a Dynaco FM-5 tuner). Compression was fine, but it was necessary to trim the low end "just a touch" on the Shure M63s.



although Michael is quite familiar with Chicago, he still spent a few presession hours reviewing their recent recordings. It also helps to be working with a top-notch sound company such as Clair Brothers, since their work can spell the difference between an adequate (or worse) pickup and an excellent one.

On the Air

At 7:45 P.M. the phone lines have been given their final check, a tenta-

"on the air" check for the console and phone lines. So far so good, but four Electro-Voice RE-15s placed around a conference table is a far cry from thirty-five mics and Chicago "live" on stage.

At 8:20 P.M. the cue is taken from the stage, transmitted to the van via a headset communication system, and then on to the station DJ through the extra phone hook-up to interrupt the song on the air "... and go to the Nassau Coliseum, for Chicago, "live" on WLIR-FM." The on-stage introductions were completed and the group

Mono compatibility was checked since many listeners would not be listening in stereo.

The first set was over at 9:10 P.M. and the scene switched to the interview set (beside the van) for comments from Geraldo Rivera and Chicago group members. Twenty-five minutes later we're back on the air with Chicago until the final encore is finished at 10:55.

Chicago and all involved had gotten through the "live" radio broadcast by giving a great performance.

Audio-Technica announces a creative new start toward better sound.



Every "live" recording has an excitement all its own. You must capture sound that will never be heard exactly the same again. And in some cases the recording is literally a once-in-a-lifetime chance. With no opportunity to remake the tape or disc.

Your creativity, your knowledge and experience are on the line. Now is when you appreciate the precision of Audio-Technica microphones. Performance is consistent. With results that help you extend your personal standards. Audio-Technica gives you a choice of superb new electret condenser or moving coil dynamic microphones. A choice of omnidirectional or cardioid (unidirectional) pickup patterns. With smooth, extended response that complements the finest recorders. Audio-Technica microphones look, sound, and act very, very professional.

Add more than a little creative excitement in your life, with Audio-Technica microphones, today.




audio-technica. Great sound. right from the start?

AUDIO-TECHNICA U.S., INC., Dept. 107MR, 33 Shiawassee Avenue, Fairlawn, Ohio 44313 • In Canada: Superior Electronics, Inc.

MODERN RECORDING'S

Here's A Guide To The Record Business By The Pros!





Compiled from Recording Institute of America's interviews with key executives and "hitmakers", plus Reference Directory and Dialogue's Viewpoints of industry "stars".

Listen to the industry "pros" describe the workings of the Music Business. Hear the most respected attorneys of the entertainment field define and discuss the legal terminology of Recording Contracts, Songwriter Contracts, Professional Management Contracts. Over 31/2 hours of professional reference...could be the most important 200 minutes of your life!

Plus . . . RIA Reference Directory, including sample songwriter affiliation forms, sample artist contracts, writer contracts, etc., in addition to a Directory of Record Manufacturers, Music Publishers, Personal Managers, Producers and Booking Agents. Also Record World's "Dialogues" with over 50 candid interviews from Record World magazine, and a cross-section of "star" personality interviews.

You get all the above (regularly \$49.95) for only \$39.95 for MR readers.

Home Recording Course

-a must for every creative tape recorder owner!





HOME RECORDING TECHNIQUES is three hours on two 7-inch, 71/2 ips, 4track tapes, including a booklet of

- · sample microphone placement
- instrument set-up
- console and machine patching for special effects
- and MUCH MORE!

ONLY \$15.95

ORDER FORM - MAIL TODAY MODERN RECORDING Magazine 14 Vanderventer Ave., Port Washington, N.Y. 11050 | copies of 'Music Industry Cassette Library" at \$39.95 each Please send [] copies of "Home Recording Techniques" at \$15.95. ☐ Please send [Please Print Signature Address State_ Check/ Money Order for \$ __ Total Amount 10 Day Money Back Guarantee





THIS IS WHERE TOMORROW'S GREAT MUSIC IS COMING FROM.

We think musical styles change because musical talents change.

There is hardly a musician making money today who doesn't know as much about recording music as he does about playing it. And recordists know as much about playing music as they do about recording it.

Because both know the equipment that captures music can also be used to improve it. So while musical styles may change, the interdependence of musician, recordist, and the instruments they use will not. And that is the reason for the TASCAM Series by TEAC.

For not very much money TASCAM lets both musician and recordist get their hands on mixers and recorder/reproducers that let both tailor their music their way.

The Model 5-EX shown with four Model 201 input modules. Model 5 shown with Model 204 talk back/slate modules. For every kind of music, for every kind of need, at home and on the road, by price and application, everything we make

has the same goal as everything you make—be the best.

Because it still takes great talent to make great music.

TASCAM SERIES BY TEAC

A new generation of recording instruments for a new generation of recording artists.

TEAC Corporation of America 7733 Telegraph Road Montebello, California 90640 In Canada TEAC is distributed by White Electronic Development Corporation (1966) Ltd.




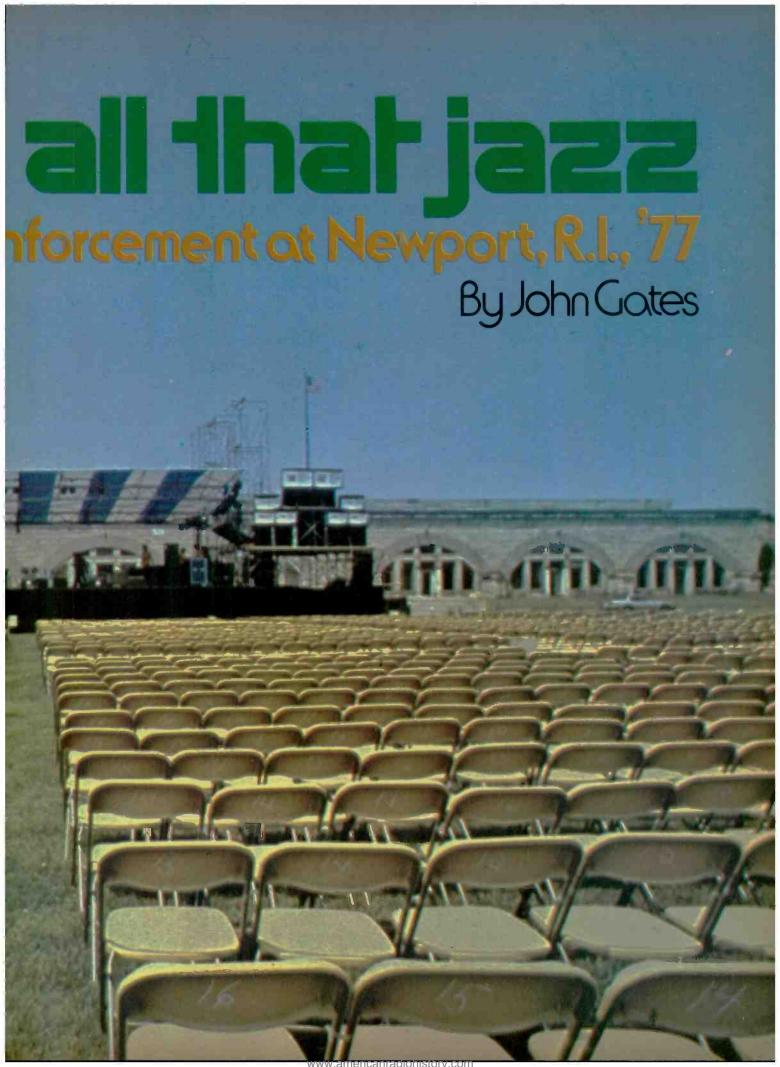
It started like a good news/bad news

GOOD NEWS: Provide a high output sound system for Woody Herman, Herbie Mann, Earl Klugh, Sarah Vaughn, the George Shearing Trio, the Thad Jones/Mel Lewis Band, the Count Basie orchestra, Ella Fitzgerald and Dizzy Gillespie. Three performers a day for three days with each concert starting at 5 P.M.

BAD NEWS: The performers would appear during the July 4th weekend (at the height of the tourist season) in the middle of Fort Adams State Park, which overlooks the America Cup Races in the waters of Newport, R.I. The event was "Jazz Returns to Newport, R.I. '77." Here's the kicker: Fort Adams dates back to the American Revolution ... You guessed it ... almost no power/electricity/AC/juice. All sound and lighting power would have to be generated, [250-300 amp. 3] phase 4 wire supplied via fullyregulated 150 kVA generator (cummins diesel powered). The generator was located outside the Fort approximately 200 feet from the stage to prevent noise interference. The security lighting power came from the limited AC power available inside the Fort so that the generator condition could not affect security lighting. Total security lighting power-100 amps.

Capron Lighting & Sound contacted Phylis Adessi, the producer of the concerts, in March. The contracts were approved and signed by early May, so we had plenty of time for planning, equipment preparation and check-out prior to the time of installation at Fort Adams. Because Capron was contracted to provide all the lighting and sound (including the security lighting and paging system), we had a remarkable degree of control over everything affecting our work during the festival.





Arrival and Set-Up

Jim Warwick, vice-president of Capron, supervised the entire Capron involvement with this festival. He selected sound system components for reliability and performance with an eye to portability and ease of set-up. Like most portable sound systems, Jim designed this system to plug together fast.

Everything in the system is packaged to travel well and withstand various weather conditions—an important consideration when doing outdoor work. The power amplifiers and longthrow horns are housed in custombuilt wood road cases. The power amplifier racks are castered; the horn and bass cabinets have to stack, so they are not castered. Custom Anvil road cases are used for all mixers, microphones, microphone cables, microphone snakes and stands for maximum protection against mechanical shock, dust, weather, etc. The mixers operate in their cases with the service areas exposed for fast and easy access. Where feasible, cables on cable reels are built into their road cases.

Jim arrived four days before the festival was to open to personally make final preparations for the sound and lighting installations and to supervise the scaffolding and staging set-up by Ocean State Rentals.

Two days before opening, the rest of the crew arrived. House mixer—Larry "Links" Faherty; monitor mixer—Al Kennedy; light board operator—Paul

Sound System Equipment List


- 1 Uni-Sync Trouper IV (house mixer)
- 28 channel with 4 submasters—1 house send, 2 monitor sends, 1 echo send & phantom power supply. Trouper IV equipped with Uni-Sync 241 dual active EQ QLM-1 four-way line amp and limiters and MA-4B LED VU Meters/Line amp package (for sub-masters)
- Uni-Sync Trouper I (monitor mixer)
 Schannel with 1 house send, 1 monitor send and 1 echo send
- 3 White 4001 1/3 octave active equalizers
- 1 White 140 real-time spectrum analyzer
- White 150 real-time spectrum analyzer hand held
- 1 White 151 pink noise generator handheld
- 11 BGW Systems 750A power amplifiers
- 3 BGW Systems 250A power amplifiers
- 2 BGW Systems 500D power amplifiers
- 1 BGW Systems 100 power amplifiers
- 4 Electro-Voice HR9040 long-throw horns
- 8 Electro-Voice HR6040 medium-throw horns
- 8 Electro-Voice HR6040 wide-throw horns
- 8 Electro-Voice TL806Q Bass Cabinets
- 8 Electro-Voice TL5050 Bass Cabinets
- 6 Electro-Voice Sentry IV B full-range speaker systems
- 2 Electro-Voice Eliminator 2A
- 8 Capron floor monitors

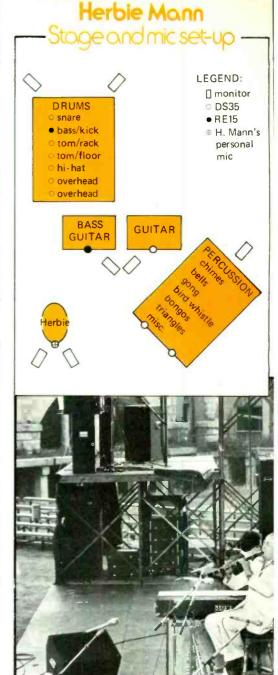
(With Electro-Voice 12L speakers— cross over at 800Hz)

Electro-Voice 1823M—high-frequency driver

Electro-Voice 8HD—high-frequency horn

1 Captron 31 pair snake

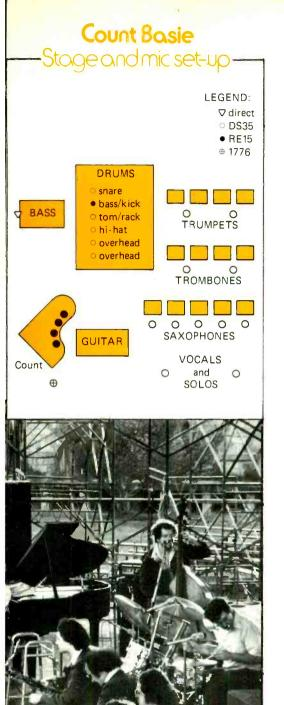




Iversen; and swing man-Paul "Buster" Horton. They arrived in convoy formation with:


- (a) A 22-foot truck with power-lift gate packed with the sound system.
- (b) A 14-foot truck with power-lift gate packed with a Hammond B3 organ, and miscellaneous sound and lighting equipment.
- (c) A 14-foot parcel van with the stage and security lighting systems.
- (d) A station wagon with crew gear in tow.
 - (e) A 20-foot mobile home.

The mobile home was our on-site command center with our only phone



to the outside world. If you've ever worked on-location, you know how important a phone in a dry place can be. At night, the mobile home doubled as crew quarters. Having the crew housed on job site saves precious time when the nearest hotel is many minutes away (or longer during tourist traffic jams).

Approximately 48 hours were allowed for the set-up and check-out of all the sound and lighting systems prior to the sound check by the first day's performers. This amount of time may seem generous, but it is necessary. This was a first time effort by the



producer, and outdoor festivals seem to be governed by Murphy's Law.

Because both entrances to the fort were designed for a horse and wagon, not a modern-day vehicle, all trucks were unloaded at the entrance and the contents were shuttled to the stage area via forklift. The house mixing system was located approximately 200 feet in front of stage left on a 12'×12'×10' high scaffolding platform. Power amplifier racks were located (in their road cases) at the base of the house speaker stacks on scaffolding wings down stage right and down stage left. The monitor mixing system and monitor power amplifier racks (in their road cases) were located down stage left.

After the equipment was placed in its operating position, the generator was turned on and checked for proper voltage and frequency. Then the power at the main (300 amp) disconnect was checked for proper phasing and voltage. The power that was run from the main disconnect to the power amplifiers and mixing boards was checked also. Then the House and Monitor systems components were connected and powered.

Jim ran pink noise thru the House system (via a mic channel on the mixing board) and the system was checked by Links and Al, segment by segment. When it was determined that the House system was working properly, the House bass amplifiers were set at 80% of maximum output. The House horns and power amplifiers were set at

pre-established settings which ranged from 50% to 80% of maximum output depending on the type of horn. Using the pink-noise generator again, the House system was EQed for flat with a reading taken from an RE20 microphone and a spectrum analyzer. After the system was EQed, Jim took spot checks of the sound pressure level at each frequency at various locations in the "house" (all over the fort) using the White 150 hand-held spectrum analyzer. (The system was EQed by ear for the performances.) Al then set the microphones on their stands while Links checked all microphone cables and the mic snake with the Capron Mic Line Tester-MLT. The remote terminator on the MLT allowed Links to check for case shorts, phase reversal, straight shorts and opens as indicated on an LED readout with only one end of the cable plugged into the hand-held tester. Finally, all channels of the House mixing board were checked

Microphone List

14 E-V 1776 condenser cardioid

18 E-V DS35 dynamic cardioid

8 E-V RE15 dynamic cardioid


4 E-V RE16 dynamic cardioid

4 E-V RE20 dynamic cardioid

Total: 44 microphones

with microphones plugged in. The Monitor system was checked with much the same procedure as the House system. Sound pressure levels were checked on stage and not in the house.

That Good Sound



More and more groups are insisting on mixers by Interface Electronics because their rugged advanced design, high quality components, modular construction, immunity to stray fields, and multiple options result in much better performance and a flexibility that allows you to have it your way, with everything in one frame including submasters, large lighted VU meters, equalizers and crossovers. Series 104/108 can handle up to 32 inputs and up to 8 stereo submasters; and we make the only professional Stage Monitor mixer, available complete with equalizers and intercom. Write for more information.

INTERFACE ELECTRONICS

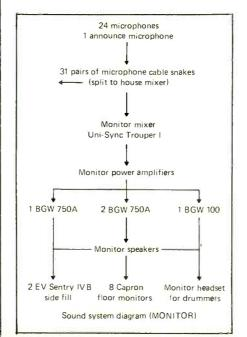
3810 Westheimer, Houston, Tx 77027 Telephone (713) 626-1190

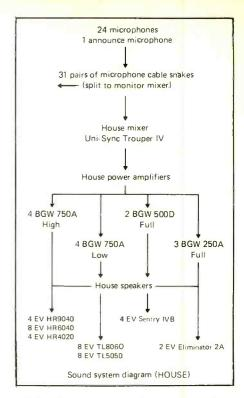
Operation

The sound system was ready to go almost 24 hours to the minute before opening. Now, they were ready to deal with the performers, road managers and assorted hangers on. Some performers had sent in microphone lists and set-ups in advance . . . and some performers hadn't.

The performers or the road managers met with Jim and Links to determine the particular requirements for each act. The list of performers indicates a wide range of requirements, music styles and tastes...that's what makes it interesting. Unlike rock or pop music groups, none of the performers carried their own sound men, so the House mix was worked out between the road manager and Links. Al worked out the monitor mix with the performers.

Herbie Mann carried a personal microphone to be used for his flute and vocals. During his set, he wanted only the flute in the stage monitors. His setup diagram shows each musician is miked and each had his own floor monitor. Herbie and his drummer had two monitors each. Contrast the Herbie Mann set-up with the Count Basie setup. The Count's nine-foot concert grand piano was miked with four RE15 microphones, and the bass (situated) behind the piano was taken direct. The guitar player next to the piano chose not to use any microphone or pickup. Look at the Count's set-up; find any monitors? The Count depends on his ears and eyes to "hear" his orchestra, so no monitors!





It's always interesting to see what seasoned musicians will do in different surroundings with new equipment. During her sound check, Ella Fitzgerald tried the relatively new Electro-Voice 1776 condenser microphone and chose to use it during her set. Both Count Basie and Dizzy Gillespie (on the same bill) took her lead and also used the 1776 for their vocal/solo microphones. During the short, sometimes non-existent sound checks, the solo bus on the Uni-Sync mixers helped Links & Al keep track of everything without potting down all other channels to isolate microphones. The real-time analyzers helped us visually keep track of just what it was we were hearing, quickly and accurately.

The pre-production checkout (before the system left the shop and after it was set-up) was thorough enough to prevent any problems from occuring. It's a very good feeling at the end of three days and over thirteen hours of good music to know that you didn't need any of the backup equipment you brought "just in case." The other half of that feeling is knowing you chose the right equipment in the first place and that you had the right crew with you.

Wouldn't you know, the system had to be struck and packed on July 4th. At least it didn't take as long to pack as it did to set-up. Everything was in the trucks, ready to go home, in just ten hours.

QUICK,

WHAT COMPANY MAKES THE MOST EFFICIENT P.A. AND DISCO SYSTEMS UNDER \$500?





WRONG, IT'S ACOUSTIC!

Introducing the Acoustic 806 and 807, two new speaker designs for maximum performance at a very modest price. Both are three way systems that cover the audio range with incredible efficiency. And efficiency means more dollars in your pocket since they don't require a monster amplifier to get the sound out. Visit your nearest Acoustic dealer, and compare the 806 and 807 to whatever you thought was the best. You'll be pleasantly surprised. Now check the price tags. When we said "Under \$500," we meant "WAY UNDER \$500." From Acoustic... the surprising company.

acoustic

professional sound reinforcement high fidelity components

7949 Woodley Avenue. Van Nuys. Ca 94106

CIRCLE 82 ON READER SERVICE CARD

Simon & By Bob Weil Signatural Si

Producer/engineer/record company vice-president Roy Halee has been integrally involved in some of the all-time classic recordings of contemporary music. He got his start engineering Bob Dylan's "Like A Rolling Stone," and moved on to engineer the Lovin' Spoonful and Blood, Sweat & Tears. But he probably is best known for his long association with Simon & Garfunkel—engineering their first few albums and co-producing their Bookends and Bridge Over Troubled Water albums.

Halee went on to head Columbia Records' San Francisco studios, where he worked with Laura Nyro and other artists

MR: Roy, how did you get started in recording?

RH: Well, I started in television at CBS and worked my way up into the control/engineering phase of TV before moving to CBS Records as an editing engineer. I spent about a year there editing nothing but classical music prior to moving into the studio end. There I was fortunate enough to start off engineering Dylan's "Like A Rolling Stone," and proceeded from there to do the Lovin' Spoonful, Simon and Garfunkel, Blood, Sweat & Tears . . . all at about the same time . . . so everything fell into place for me, engineer-wise, at that moment.

MR: What machines were you recording on in those days?

RH: Four-track Ampex machines. "Summer In The City," "Daydream," all the early Simon and Garfunkel, and Dylan stuff was four track.

MR: Tell me about the early Dylan sessions. That was a hell of a way to break in as an engineer. Those sessions have an amazing spontaneity, almost like it was a case of "let's just run it through and..."

RH: That's just about it. He'd write

before coming to ABC Records in 1975 as vice-president, A&R-Creative. Roy's recent productions have been the critically acclaimed Mark/Almond Band's To The Heart LP, and a recently released album by a new group, The Big Wha-Koo. The new group is led by David Palmer, lead singer on Steely Dan's Can't Buy A Thrill album, and also Carole King's lyricist for the Wrap Around Joy album.

When this interview took place, Halee was just beginning work on an album with a new ABC act—Blood, Sweat & Tears. The album he says is going to surprise critics of the group's recent work.

the song and we'd do it "live." Whenever Dylan was ready we'd just roll the machines because you never knew what was gonna happen. It was almost like doing a remote.

MR: Did you do any overdubbing on those sessions?

RH: None at all, really.

MR: How about the Spoonful? Who was producing when you started?

RH: That was the first thing I did after working with Dylan. Eric Jacobson was the producer.

MR: Was John Sebastian the motivating force?

RH: As I recall, they were all contributing heavily and equally, and to me that is the magical thing in the studio — when everybody's into it and it's like a mad house. If someone walked into the studio off the streets, they'd never believe anyone could work like that. But when a group is making great records, there's so much going on that it really is chaos. Jacobson, the producer, was there harnessing this energy ... trying to keep it somewhat together without holding anything back. Of course, hit records can be made by a formula too, but real-

ly creative records are made when everyone's got some input. . . . "How about this?" "Let's try that" "I wonder what it would sound like if we"

The "duh dum whack, duh dum whack" on "Summer In The City" is just a mic and a sand bag placed in a big garbage can. Crazy, but it worked.

MR: Good things seem to happen when no one's afraid to make a suggestion because they might step on somebody's toes.

RH: Right.

MR: Who was producing Simon and Garfunkel when you first started working with them?

RH: When I first started engineering them, a guy named Tom Wilson was producing the *Wednesday Morning*, 3 A.M. album. He also did the Sounds of Silence LP.

MR: As I recall, the version of the "Sounds of Silence" on Wednesday Morning didn't have any drums at all while the one on the Sounds of Silence album did.

RH: Right. The first version of "Sounds" was actually just a demo, almost an audition; with just Paul and

Artie, and Paul on guitar. We did some overdubs later, when they were out of the country. That version scored and from there on we always used outside musicians. I think Bob Johnson came in to finish up producing the Sounds of Silence album and he did Parsley, Sage, Rosemary and Thyme and started the Bookends album.

MR: So it was during Bookends that Roy Halee, engineer became Roy Halee, producer/engineer?

RH: Yes, I finished up Bookends and produced Bridge Over Troubled Water.

MR: Were you actually producing or co-producing with Paul and Artie?

Definitely RH: co-producing, especially with Paul. Realistically, if you're working with that kind of talent, there's no way it can be anything but a co-production. If the artist hears in his head exactly what he wants then the function of the producer is to get that down on tape, and no matter what the credits say, the artist is co-producing. On the other hand, some "super-stars" really don't have the slightest idea of what they want. Then the producer has to take control in order to do his job-bringing out the best in the artist.

I've never been into the head trip of putting "the Roy Halee signature" on a record. Whatever works best for the record is what's right, whatever's realistic. I really think the "star producer trip" has been blown all out of proportion.

MR: Blown out of proportion by the press? Or by producers who actually get into it?

RH: I think both, man. I think the tyrannical producer is a dying breed. Magical records are a product of mutual respect between artist and producer. I have great respect for Richard Perry-he has the knack, the personality to gain the confidence and get the most out of the artist. And he obviously maintains his objectivity. The same goes for Waronker and Titelman. Peter Asher's another guy who makes marvelously clean records. Bones Howe too; there's an example of what I'm talking about. He's made the transition from making producer's records (the early Association and Fifth Dimension were definitely "Bones Howe records"). Now, the albums he's doing with Tom Waits are fantastic in that they really capture Wait's uniqueness. I think the only great "producer's records" being made today are by the great artist/producers like Paul McCartney and Stevie Wonder. I

think Paul's the guy with the most studio chops around. He's not afraid to do whatever's necessary to enhance a record.

MR: Back to Simon and Garfunkel: was Artie doing a lot of the vocal arrangements?

RH: Well, actually, a lot of the arranging was being done by everyone in the studio. Artie, Paul, myself and the musicians.

MR: Which studio musicians were you working with?

RH: Larry Knechtel on keyboards. Joe Osborne on bass. Hal Blaine on drums-that whole crew. When you've got musicians of that caliber you're crazy not to let them work out their own parts. Like Larry has to take credit for the piano arrangement on "Bridge Over Troubled Water." He instinctively knew what to play. On "Keep The Customer Satisfied," that's basically my horn part.

MR: Can you go into the history of The Boxer? I've heard it was a long time in the making.

RH: That was my favorite record with them! I found that, as a producer, that was the most challenging and satisfying record I made; there are all kinds of strange things going on. First of all, we started with Paul's great song which truly epitomizes New York City. We cut the original tracks in New York with Fred Carter Jr., who was their guitarist at that point. Fred and Paul had a very magical thing going with their guitars, like they were made for each other.

MR: I've always thought Paul Simon to be a better guitarist than most people realize.

RH: Paul is sensational ... my favorite acoustic guitarist. I adore the way he plays. He's an even better guitarist than he knows. He has a history of listening to everything and everyone, and I think to this day he still takes classical guitar lessons. But, getting back to "The Boxer." It was a gas. After New York we went to Nashville ... did some overdubbing ... back to New York for more overdubbing ... brought in an arranger to write string parts . . . ran out of tracks ... recorded the strings and some Fred Carter dobro licks on "wild monos" to be sunk in later.

MR: Hold on. "Wild monos?"

RH: You roll a mono, record a part, and worry about putting it in later when you mix.

MR: How difficult was it to sync the parts since no two machines run at exactly the same speed?

RH: Very hard, but not as hard as dealing with the fact that we were working with an 8-track at the time, so on that song we obviously ran out of tracks early along. When I came up with the idea of those voices at the end of the song, and Artie had the brainstorm to record them in a church at Columbia University, I was left with the problem of devising a way to use two 8-tracks in sync-which, at that time, I thought was quite a technical achievement. I was able to do 16-track with two 8-track machines, by using one machine's drive system for the other machine and making sync marks on the tape. We needed at least five or six tracks to put all the voices on, so I made a guide track of the original 8track to take into this church, did the voices that way, then re-mixed it at the studio synching the two machines together. Not too easy at the time! Which is one of the reasons I think it turned out to be such a truly incredible record.

MR: How about the "bull-whip" percussive sound you got?

RH: That was Hal Blaine's snare; I think we put him in an elevator shaft to get an explosive drum sound ... sped the tape up a little bit . . . slowed it down ... heavily limited, heavily compressed-just kept trying things until we got the sound we wanted.



MR: It must be interesting working with Blood, Sweat and Tears and Bobby Colomby [drummer for Blood, Sweat and Tears | again at ABC after working with them on those wellknown albums at Columbia.

RH: The first time I worked with Blood, Sweat and Tears was while engineering their first album with David Clayton-Thomas, the one with "Spinnin' Wheel," "You've Made Me So

Very Happy" and "And When I Die." At that point, Jim Guercio was producing the group. Then I did the next three albums, and Blood, Sweat and Tears went on to work with Paul Buckmaster, Jimmy Ienner and Bob James before coming to ABC.

MR: Tell me a little about your early work with them.

RH: Well, we recorded that first one in a small room at Columbia Studios in New York. At that time, there wasn't a lot of investigation into untested techniques going on, but Blood, Sweat and Tears was very progressive. So, we started playing around with things like leading Katz's guitar through Leslie speakers, recording in phone booths, playing around with EMTs, and I think that was the first album with the drums recorded in stereo. I think Bobby will bear me out on that. And even that was such a radical departure from mono drums that we kept them right center and left center.

MR: How about the horns?

RH: Some of them were recorded right there, some were added later.

MR: So you did quite a bit of overdubbing?

RH: We overdubbed some solos and horn parts, but there were no outside players, if that's what you mean. We're striving for the same thing this time. Keeping the sound true to the band—no studio cats. I want to get the input of the band itself.

MR: Well, the new band's a really diverse group of musicians—some have big band backgrounds, some jazz ... rock ... r&b ... the whole musical spectrum.

RH: That's true, and the original Blood, Sweat and Tears were the same way-fine musicians with very different backgrounds. And we're starting to get that same excitement going that I talked about earlier-the chaos with everybody putting their own stamp on the record. If we get that, then we've accomplished something and we'll have another magical record. So far it's going really well. They started off a little tentative, but now they're really playing and saying what they feel. This album's going to have the old Blood, Sweat and Tears "feel," not like their last Columbia album. which sounds like what it is—a bunch of studio cats.

MR: How's the rapport between you and Colomby? Do you have to lay out specific roles?

RH: Definitely not. It's all very spontaneous.

MR: When you're producing do you see yourself as a member of the group?

RH: Absolutely! When you're producing, you have to become a member—a respected member—of the family. If you behave like an outsider looking in, that's what they see you as. A producer should be the group member who can also stand back and be objective. But you've got to have the respect and confidence of the musicians.

MR: Aren't you often faced with the choice between going for "perfect sound" vs. grabbing a track that feels right even if its got its flaws?

RH: Sure. The producer's perennial dilemma. Of course the ideal situation is to achieve both, and again, "The Boxer" is the closest I've ever come. Not even knowing what went into it, it just works! You know, you could make a perfect, sterile record, by overrehearsing, over-recording. Maybe on occasion I've slipped into that perfectionist producer trip, but I'm on guard against it.

MR: How about the problem of musicians losing contact—visual and musical—because of the precautions you have to take against leakage—e.g., baffles, booths, whatever?

RH: First of all, I think leakage can be put to good use. Ask Phil Spector about that. You can hear leakage and say, "Oh my God, I'm in trouble," or, you can say, "How can I use this to my advantage?"

MR: But if you're recording someone who's singing and playing acoustic guitar at the same time, and the vocal's right on but he blows a strum, you could lose a great vocal track.

RH: That's true. So you do a number of takes and splice it up if you have to. You might see fifty splices on one song. Splicing is a viable alternative to punching everything in like some producers do. I do most of my punching on the overdubs after I've spliced up a basic. As a matter of fact, I often recorded Paul's (Simon) vocal and guitar together. The leakage produces a warm interrelationship that you don't get otherwise.

MR: It seems that acoustic guitar and acoustic piano are the most difficult instruments to get a good sound on, but you seemed to get a great sound on Paul's guitar everytime.

RH: Well, with Paul's guitar, I was always experimenting. However, a lot of it is the way Paul plays. If you listen to his recent albums, he always gets a great sound; it's the musician as much as the producer or engineer. Usually I

liked using a Neumann U-87 combined with a Neumann KM84. Or if I wanted a very "stringy" sound I'd use a Sony ECM22 with an Electro- Voice RE-20.

MR: How were the mics aimed?

RH: Well, I'd really have to show you, but an example is on "A Song For The Asking." I put a KM84 about two feet back from the sound hole and a pair of U-87s on either side. Sort of like you'd record a classical guitarist to pick up the harmonic structure of the instrument.

MR: And the piano?

RH: Well, I use three mics for the piano, but a lot of people don't use a center mic. But, I like to keep the piano natural in the mix instead of spreading extreme left to extreme right.

MR: So you go for a more realistic panorama of sound—like the musicians might be set up on stage—rather than forgetting that and going for a total aural effect.

RH: Somewhere between the two really. I go for the total sound, but if there's leakage I'll place the instruments in the stereo where they were in the room. Otherwise you sometimes hear something disturbing without even knowing what it is. So, I wouldn't put a floor tom on the far right when it's also being picked up on the left overhead mic.

MR: And what is your favorite miking technique for drums?

RH: Again, whatever works, but some of my favorite mics are AKG 452s, or 451s on the overalls, a KM84, Shure SM53 or even a 452 on a snare. I like a Sennheiser MD441 for the bass drum. I like KM84s very much for the high-hats because they're so clean. Beyers on toms and Sony C500s on the big floor-toms. Just examples you understand.

MR: Do you like heavy compression on the drums?

RH: No. I don't like to use it. I love the drum sound Dudgeon [producer Gus Dudgeon] gets for Elton John's albums. I think they work incredibly well together on everything for that matter, but sometimes it bothers me that it's always the same. It works and it's great, but I like variety!

MR: That's obvious from the album you did recently with the Big Wha-

RH: Well, the group is so talented. To me, David Palmer's a star singer and writer. They've got three other good vocalists, plus Danny Douma is another incredible writer. They can do

Our amp had a few rough critics to please. Moog. Gibson. Les Paul. Ronnie Montrose. Our oscilloscopes. And you.

Nobody knows everything there is to know about amplifiers. The Lab Series engineers were ready to admit it... and do something about it. We went to several outstanding audio experts. And they helped us put more good ideas into the Lab Series than any one company could ever think of.

When you're making a guitar amp, it helps to work with an expert on guitars. So, the Lab Series engineers studied with the world's foremost experts-Gibson. And we learned the nuts and bolts, from humbucking pickups to "f" hole acoustics.

As for musical electronics, there's no better place to go than Moog." So that's where we went. And we studied with the people who have an ingenious reputation for putting electronics under the musician's control.




Then we put the Lab Series amplifiers through some heavy studio sessions. And set out to please some heavy artists, like Les Paul and Ronnie Montrose.

Next, we took it to the streets to talk to our most important critics the people we really built the Lab Series for—working musicians.

And for two years, we kept asking for criticism, until all we got were compliments.

Advancing an amplifier takes advanced technology - something that today's amplifiers haven't really enjoyed. For example, the Lab Series engineers applied new advancements

in high voltage transistor technology that let us overcome the problems of low voltage transistors. And that enabled us to create the exact sound our musician advisors





Oscilloscopes illustrate the difference between soft, uncompressed sound (left) vs. loud, compressed sound.

were after. But technology has a lot more to offer. After all, if Moog can engineer an orchestra of sounds into a small, 20 lb. keyboard, we felt an amplifier should offer more control over its voicing. Our new circuits overcame basic amp shortcomings. For example, if you like the overtones you get when you overdrive your amp, chances are you like your sound at high volume levels. But if the room is small, you're either too loud, or too lackluster. The Lab Series Compressor lets you sound great at any volume level, so you can turn on intense overdriving distortion without overpowering the room. You can even equalize your sound to help overcome poor room acoustics.

What's more, we engineered several outstanding sounds into the Lab Series. The Frequency and Midrange controls let you tune into different frequency bands and tone colors the same way you tune in stations on your radio. It also lets you overdrive sections of a chord, so you can create new chord colors that really expand your rhythm horizons.

There's more, including some guitar tricks Gibson helped develop. The Lab Series lets you match the voicing

of your quitar. Sustain notes that swell as you hold them. Vary your picking attack from a punchy delivery that explodes off your pick, to a smooth, even flowing performance. The Multi-

filter control rearranges the high harmonics to add an acoustic guitar flavor. And get rid of those transient peaks of overload that send recording meters into the red.

But technology doesn't mean much if an amp can't take the punishment of the road. Lab Series amps are rugged, reliable and lightweight. With pine sides that fingerlock at each corner. Eight steel corner caps. An



We put a lot of thought into the Lab Series. And so did a lot of other people. The result is an amp that pleases the critics, like you and your

And that's why there are only two types of amps today...the old ones, and the new one—the Lab Series.





7373 N. Cicero Avenue, Lincolnwood, Illinois 60646 51 Nantucket Blvd., Scarborough, Ontario, Canada Write for free Lab Series brochure. (Norlin)

CIRCLE 51 ON READER SERVICE CARD

rock, L.A. rock, ballads, even gospel and reggae—and do it all well. I have really high hopes for those guys.

MR: What mics do you like for vocals?

RH: Again, it depends on a lot of things—the vocalist, the part, the room, the moods, the song... a lot of things. So, I might use an E-V RE20 on one kind of voice for an uptempo rock song. Or on a lush ballad with full voice maybe a Neumann U-47. When in doubt, I'll try a good all-purpose nuc—U-47, U-87 or U-67.

MR: When you're recording do you go for the "final" sound at the time, or do you record it fairly straight and perfect it in the mix?

RH: I try to get the sound the way I want it while recording. Too many times when you say, "I'll get it in the nux," it doesn't work out, so I try to do my EQ-ing while recording. Within safe boundaries of course.

MR: Do you use a lot of EQ?

RH: You mean am I an EQ freak? If the music calls for it, I guess I'll use whatever I have to.

MR: How do you like to order your sessions?

RH: Always the basic tracks first with the vocalist singing a reference track over the headphones to the musicians. When the basic tracks have been cut and spliced together, a scat vocal goes on the tape. Then sweetening, and at some point along the sweetening process, the final vocal.

MR: Lead vocals before backups?

RH: Vocals are vocals. Usually the lead first, but sometimes all at once.

MR: How about harmonies? Does each vocalist have his own mic? Or do you like the effect of several vocalists around one mic?

RH: I like the blend you get when singers set the balance themselves, singing into the same mic—more power and better blend. Then, as the producer, I can give them some guidance like asking one to step back and another to step up.

MR: How about noise reduction?

RH: Never use it, because I feel it colors the sound. Except occasionally I'll use Dolby's for effect. Like on "Only Living Boy In New York" I put Paul and Artie in an echo chamber with Dolby, and then didn't resolve it, giving it that brittle-brassy sound.

MR: Do you feel you need a lot of engineer's chops in order to be a good producer?

RH: Absolutely not! If you have a good concept of what you want to

hear, and you can communicate with a good engineer, you'll come out with a good record. One of the most important things for a professional producer to remember is to let the engineer do his job and to make suggestions without climbing all over the engineer and the board. It's hard for me to relate to producers who do that, because I started as an engineer. If someone's going to get into that, they should engineer their own sessions altogether; which is what I do, because I love it.

MR: Do you run into problems producing and engineering at the same time?

RH: Sure. But it's worth it even though it sometimes gets hectic. Engineering's my right arm, and I particularly love to mix because I feel I can really mix up a storm. Maybe a day will come when I'll want to step back from the board, but right now I wouldn't let anybody mix my records because I think I can mix them better. I remember working in New York as an engineer with Bob Crewe producing. He told me that he usually took over from the engineer for the mix, but he said he didn't feel the need to do that with me, because he felt my mixes were as good as his. That really made me feel good.

MR: OK, tell me about mixing. How much effect do the room and the monitors have?

RH: To me that's always been frustrating man, because I get so locked into a mix in one environment that when I take it somewhere else, it drives me crazy. So I try to find a compromise, but the ideal would be for everybody to hear the record on the speakers I mix them on. And that's not even getting into the loss of transparency that occurs in mastering. The transfer from tape to disc is one of the weakest links in the chain; especially as you get in towards the center of the record and the transients start to go and you lose the top end.

I've actually heard a 12-string guitar disappear from a mix on certain speakers. I guess I do what most producers do. I have several systems at home that are a pretty good cross-section (big McIntoshes, KLHs, JBL 4310s and 10-inch Sonab cubes), so that's what I go by, but I'd still like to mix on each set.

MR: How about mixing a single?

RH: Well, I EQ differently and I mix through the small speakers. If you threw a single mix up on the big monitors, often the voice would be buried. MR: What goes into being a good engineer?

RH: To me, engineers fall into three categories: Number 1 is the musicianengineer. He takes his cues from a chart and can read music, so he plays the board like a concert pianist; Number 2 is the creative engineer who doesn't have the musical background but is extremely creative, with great instincts for remembering cues, finding the right sound, striving for different sounds and techniques-"Let's try phasing here, feeding that echo through a phaser and delay it, then combine it with a straight feed," always trying something new; Number 3 may be an electronic whiz, but he basically sits there and follows instructions. Of course, some producers prefer that kind of engineer.

MR: And, as an engineer, Roy Halee falls into which category?

RH: I hope I'm a combination of one and two. Creative engineering can snowball into magical records. Example: on "Bridge Over Troubled Water," Blaine was playing "dumdum, b-dum-dum, dum-dum, b-dumdum," and I put a combination of a 15" tape-reverb with a 7" tape-echo and all of a sudden it was "dum-dum, b-dicka-dah, dum-dum, dum-dum, b-dicka-dah, dum-dum;" and Hal's freaking out because that's what he hears in the headphones, but it's not what he's playing. So, musical ideas can come from innovative engineering. One thing we did for the first time on "Bridge" was cut a super-fast tapeecho on the voices. I'd take a vocal and re-record it going through one machine at normal speed and through the other a little out of sync. So it was like phasing without the oscillation. What's funny is that I heard that same vocal sound on a Beatles' album at about the same time, so we got to the same place at the same time—independently.

MR: When you listen to music for enjoyment, do you find yourself getting analytical? Picking the recording apart and saying, "I would have done this or that differently?"

RH: That's another pitfall I try to avoid, and I really don't let it happen very often anymore.

MR: Where do you see the future of recording going?

RH: There's digital recording and computer mixing, but I'm most intrigued by the video-disc because it opens up staging and whole new areas of production. That's really exciting to me, man. A whole new aspect.





We know

It's not hard to get into selling disco.

There are dozens of companies waiting to trade their hardware for your hard cash.

Except 'their' hardware is usually made by somebody else. And supported by who knows who.

That's why you should get your disco gear from Cerwin-Vega. We were the first responsible audio company to recognize disco as a whole new market. We're still the only one that can research, design, and build from scratch all the specialized products that great disco demands.

Products like our utterly unique DM-1 control center with its ex-

clusive "Autofade" feature. And the awesome "Super Earthquake" horns that draw crowds wherever you install them. And all our other equalizers, kilowatt amplifiers, and high-definition speaker systems that go together in enough combinations to satisfy anybody.

Speaking of combinations, we've published a new guide with a dozen "pre-engineered" systems covering just about every situation you might run into. It's available now from the people who invented Disco with a Difference—Cerwin-Vega.



Loud is Beautiful...if it's clean Cerwin-Vega!

12250 Montague Street, Arleta, CA 91331, 213/896-0777

In Canada: Cerwin-Vega! Ltd., 19 Malley Road, Scarborough, Ontario, 416/752-7530

CIRCLE 97 ON READER SERVICE CARD

Ambient Somil

BY LEN FELDMAN

Sub-Woofers or "3-Speaker Stereo"

A couple of months ago, I devoted this column to a discussion of bi-amping and tri-amping. If you recall, bi-amping and tri-amping can eliminate the need for passive crossovers in multi-way loudspeaker systems and are generally thought—despite their higher cost—to provide other sonic advantages.

This month, I'd like to take a look at another trend in speaker system design that seems to be gaining in popularity these days-the use of a sub-woofer (or even a pair of them) to augment the bass response of systems using wide-range speakers which don't quite go "all the way down." Like bi-amping and tri-amping, three-speaker stereo is hardly a new idea. I can remember back a dozen years or more when stereo first came upon the scene in a big way and the listening public's first reaction was: "What, you mean now I've got to have two of those monstrous boxes in my living room?" In those days, the typical popular speaker was a fairly large box (usually floor standing), and the prospect of having to position two of them in a listening room (and having them ideally spaced for good stereo besides) was not greeted with glee even by the most impressed stereophiles.

Two solutions to the problem appeared almost simultaneously. The first of these was the three-speaker approach. Earlier studies had indicated that below a certain frequency, most listeners could not detect direction of sound. Many reasoned, therefore, that one could assemble a satisfactory stereo speaker system by mixing together the bass from the left and right program channels and feeding it to a common low-frequency speaker. Mid- and high-frequencies were kept separated and fed to smaller speaker systems which then had to have only limited frequency response. The "side" speakers, it was reasoned, could then be relatively small units which would not pose as great a problem in positioning as would a pair of large, full-range systems.

In fact, several companies and speaker manufacturers tried just that approach. As most of us now know, the idea did not exactly catch on in those early years, and the "second solution" to the problem fared much better. That second solution, of course, was the development by Edgar Vilchur and others of the so-called acoustic suspension or air suspension speaker design which, though it sacrificed efficiency, did deliver remarkably good bass from a small box.

Why did the first versions of three-speaker stereo fail? For two reasons, I think. First, not enough work or study had been done to determine at what precise frequency we no longer require directional clues. Many people assumed (and some still do) that anything below 200 Hz or so is "non-directional." It is interesting to note that during that same period it was generally believed that high-frequencies (say, above 4,000 Hz or so) were also "non-directional" and that therefore, stereo systems might employ "mixed highs" as well as "mixed lows." At least two proponents of stereo FM broadcast systems which were tested in the late 1950s and early 1960s offered systems in which left and right channel high frequencies were in fact added together to conserve spectrum space.

Extended listening tests conducted during that period quickly revealed that stereo separation was important both at high frequencies and at frequencies well below the 200 Hz point which had previously been hypothesized as being the lower limit of directionality. Again, some of the misconceptions that earlier had been taken as gospel were the result of steady-tone testing. As we have long since learned, testing audio equipment and human hearing characteristics with sine-wave tones bears little relationship to what actually takes place psychoacoustically when our hearing mechanism is subjected to the complex signals which we call music.

Another possible reason for the lack of success of those early three-speaker systems was the failure of their designers to supply a properly designed cross-over network to go with them. In some instances, the side speaker systems (those which were fed with actual left- or right-channel information) were allowed to

"roll-off" by themselves at the bass end. While such mechanical roll-off might well provide the required flat response of the total system, with the mid-positioned speaker taking over as the side speakers roll off, power was still being fed from the driving amplifiers to the side speakers, and amplifiers were required to drive rather complex load impedances below system resonance of the side firing speakers. Amplifier power may also have been inadequate for the job and high orders of distortion were produced by the side speakers when they were fed with tones well below their low-end limits for satisfactory sound reproduction.

Coming Full Circle

Well, times have changed, and so has the technology of speaker design. Once more we see a variety of three-speaker stereo system possibilities coming to market. Perhaps the most elegant of these that I saw at the recently concluded Consumer Electronic Show in Chicago this past summer was JBL's newly designed L-212 system. This is an array in which all three speakers of the system are supplied. What's more, the sub-woofer (which has a crossover frequency of only 70 Hz), has its own built-in power amplifier with inputs from left and right channel conventional amplifiers used to drive the "side" speakers as well as the required crossover network.

One of the advantages of the three-speaker system, as pointed out in their excellent demonstration, is that because of the non-directional information produced by the sub-woofer part of the system, that sub-woofer can be placed just about anywhere in the listening room-even well behind the listener. All sound will still seem to be emanating from the plane between the two conventionally placed left and right channel side speakers, which are considerably smaller in size than they would have had to be had they been required to reproduce the full audio range. This is more than a decorating advantage, and should be of particular concern to those of you who face the problem of equipping a control room with monitor speakers or a recording studio area with playback speakers or talk-back speakers.

Conventional speaker placement for stereo has always involved two contradictory considerations. In order to achieve a balanced reproduction in the bass range, the positioning of the speaker boxes is limited by the distance between the walls of the room. The final position of any speaker is bound to affect bass response and to create "standing wave" peaks and nulls. This often leads to either overstressed bass or bass that is simply too weak at the listener's position. On the other hand, proper positioning of the speakers in terms of "stereo imaging" and high-frequency dispersion is almost always dictated by the listener's preferred position, so that mid- and high-frequency sounds radiating outward towards the listener are not

blocked in any way and so that the listener subtends the proper angle to each of the two side-channel speakers. If one tries to combine these two requirements, we see that on the one hand speaker positioning ought to be variable (for best bass reproduction) while on the other hand it should be fixed to provide a convincing stereo sound pattern.

A properly designed three-speaker stereo system can solve this problem. One can experiment with placement on the sub-woofer until bass reproduction is optimized (without regard to the sub-woofer's position relative to the listener), while the two side-channel units can be positioned for optimum stereo imaging and best dispersion. The sub-woofer, in fact, not only can be placed behind the listener (if that proves to be the optimum point) but can even be hidden behind a piece of furniture or concealed behind a curtain, since such positioning will have no effect whatever on bass energy delivered into the listening room.

Another sub-woofer recently introduced in this country is one made by Visonik, their model SUB-1. Using a 12-inch woofer, this unit crosses over at 160 Hz and is supplied with its own matrix crossover. It is intended for use with that company's D-502 side speakers, updated versions of their David 50 models.


The two companies mentioned are not alone in the re-introduction of the three-speaker stereo concept. For some years now, Janis Audio, located in New York, has been successfully marketing their Model W-1 and W-2 sub-woofer systems which also come with crossover networks and can be adapted for use with just about any high quality side speaker pairs which are then no longer called upon to deliver their very lowest bass.

Readers may also be familiar with the Infinity Servo-Statik 1A speaker system which consists of a sub-woofer cube containing an 18-inch woofer, electronic crossover, feedback sensor and a 150-watt d.c. servo amplifier plus two floor-standing electro-static mid-range modules and tweeter modules with their own built-in power supplies. An all-dynamic threespeaker system has been offered by Phase Linear for some time as well. The bass module of this system. known as the Andromeda II, contains two 12-inch woofers and measures 2' by 2' by 2' while the side speakers contain four 4-inch mid-range drivers and five 1-inch tweeter drivers. No doubt the appearance of these three-speaker systems from such better-known and highly-visible firms as James B. Lansing will prompt other manufacturers to investigate the advantages of three-speaker stereo and to introduce more models in the months ahead. It is interesting to note that while this concept is not new, its present introduction may well be much more successful than were the first attempts to market the three-speaker approach. Perhaps the idea was way ahead of its time back in the 1960s—and it is possible that now, in the 1970s, it is an idea whose time has finally come.



NORMAN EISENBERG AND LEN FELDMAN

Ashly Audio Model SC-66 Stereo Parametric Equalizer



General Description: The Ashly Audio SC-66 is a professional-grade parametric equalizer which may be used as a four-band stereo device, or cascaded to serve as an eight-band monophonic device. Its four frequency bands (per channel) cover "low" (16 Hz to 800 Hz); "low-mid" (48 Hz to 2.4 kHz); "hi-mid" (160 Hz to 8 kHz); and "hi" (480 Hz to 24 kHz). Each band is adjustable in three ways, which is to say in terms of gain or attenuation, in terms of "center frequency," and in terms of the octave-width around the center frequency. In musical terms, these three functions translate to raising or lowering the level of the signal from -15 to +15 dB; moving the center of the group of notes up or down the scale; selecting the number of notes affected from about 40 to a single tone. It is this versatility that is meant by the term "parametric" as contrasted with simpler equalizers which do not permit shifting center frequencies or the width of the band affected.

The front panel controls are logically arranged for the device's operation. Each band has three control knobs. The top knob handles levels and is calibrated from a bit beyond -15 dB through 0 to a bit beyond +15 dB. The middle knob adjusts the center frequency

for its particular portion of the total spectrum. The bottom knob adjusts the octave-width from 3.3. octaves to .05 octave, or from a relatively broad peak (or dip) to a narrow spike ("positive" or "negative") depending on how the dB knob has been adjusted. Channel 1 and channel 2 have identical controls and markings. Above each group of three knobs is an out-



Ashly SC-66: Front panel view.

in switch for that particular frequency segment so that equalization can be switched in or bypassed conveniently, as desired. Also on the front panel is the device's power off/on switch and an LED indicator. The panel itself is black; the knobs are colored differently for each frequency band.

The rear contains standard phone-jacks for left and right channel inputs and outputs, and the unit's AC power cord which is fitted with a three-prong (grounding) plug. The SC-66 may be directly rack-mounted.

The non-interacting, but continuous, range of adjustments possible with the SC-66 lend it considerable versatility. Among the suggested uses are control of troublesome acoustic phenomena such as feedback, ring modes, speaker cabinet resonances, equalizing a range of tones or a single musical note. As is true of most equalizers, and especially of parametric designs, the applications are manifold, but the owner's manual gives—as examples—instructions on feedback, correcting for a thin-sounding vocal, compensating for electric bass with poor definition, reducing 60-Hz hum or turntable rumble, correcting for speaker or room resonances and eliminating sibilance.

Test Results: In MR's tests, published specs for the Ashly Audio SC-66 were either confirmed or exceeded except for a minor difference of 2 dBV on hum and noise which could very well be accounted for in terms of differences in test gear. In any event, at -85 dBV and -93 dBV for hum and noise with equalization in and out respectively, the SC-66 certainly is quiet enough for critical applications.

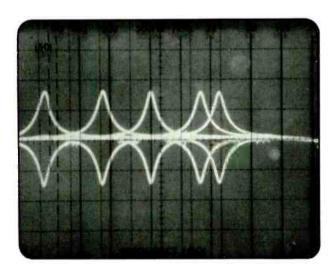


Fig. 1: Ashly Audio SC-66: Low-mid control center frequency can be varied from 48 Hz to 2.4 kHz.

The lab tests confirmed the action and range of the EQ bands and since there is overlap from one band to the next, center frequencies actually can be set anywhere along the audio spectrum so long as four are required (for stereo) or eight for mono. An example of the

former is shown in the 'scope photo of Fig. 1. The center-frequency control of the mid-low section was set to its two extremes and to three intermediate positions. Only that single band was used to create each of

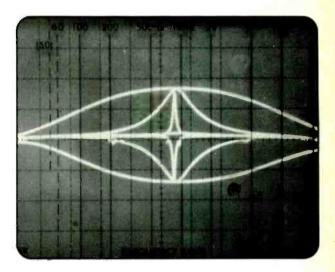


Fig. 2: Ashly Audio SC-66: Bandwidth of each equalizer control can be varied from as wide as 3-1/3 octaves to a narrow 1/20th of an octave.

the five boost/cut response patterns shown, one at a time.

For the test shown in Fig. 2, we set the center frequency at around 800 Hz (using the same low-mid band section of one channel of the SC-66), but this time we varied the bandwidth control from its widest setting (which produces a bandwidth of over 3 octaves), through a medium-width setting, and down to its narrowest setting. In the last setting it is possible to just about attenuate or boost a single note of music without affecting adjacent tones. In sound-reinforcement work this application permits higher overall system gain since specific feedback notes can be sharply attenuated without affecting overall musical response. If the system were used for nothing else, up to four acoustic feedback tones could be suppressed in this manner. And the application of this facility for recording is self-evident.

To further examine the important differences between this type of equalizer and "non-parametric" types, (including those with more bands but with fixed bandwidths and fixed centers), we set up a required response curve that might typically be needed in a large listening room in which a bit of vocalist-presence effect was required, but with attenuation below that frequency because of speaker system distortion limitations, and with removal of a severe standing wave ef-

fect at around 125 Hz (a common problem in many rooms), and finally a bit of treble emphasis to take care of a tweeter that did not quite handle the top treble range above 10 kHz in a linear or "flat" manner. How the SC-66 handled this complex problem is graphically shown in the 'scope photo of Fig. 3. We know of no conventional graphic equalizer that could have produced this overall response curve.

For monophonic applications (probably the most common would be sound reinforcement) the manufacturer states that the two four-band channels of the SC-66 may be cascaded to provide eight bands of EQ. Accordingly, we tested the device in this mode as shown in the 'scope photo of Fig. 4. In addition to suppressing two feedback modes at around 300 Hz and at 2.1 kHz, we still were able to take care of the standingwave problem, provide the needed bass-boost from 50 Hz to 70 Hz, add the presence-effect for the vocalist at about 1500 Hz and the treble emphasis required by the room. Again, and perhaps even more emphatically, no ordinary graphic equalizer could come close to providing us with this sort of complex response curve.

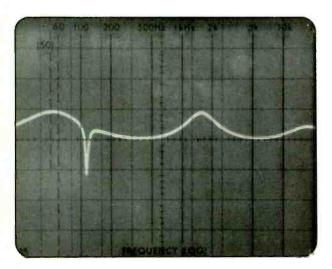


Fig. 3: Ashly Audio SC-66: No conventional graphic equalizer could ever produce this complex response curve.

General Info: Dimensions are 19 inches wide (rack-mountable); 5¼ inches high; 6 inches deep. Weight is 8.5 pounds. Price is \$599.

Individual Comment by L.F.: All in all, the Ashly SC-66 seems to be an extremely well-designed unit, precisely calibrated in all its control functions, and capable of extremely wide dynamic range. One feature that might have been useful would be a limit indicator light of some sort for each EQ band, for we did note that when input signal levels are exceeded, distortion rises fairly rapidly. Since, however, the device probably will find its greatest applications in professional sound-reinforcement and studio work, we would presume that adequate metering elsewhere in the sys-

tem will prevent users from feeding inordinately high signal input levels to the device, thereby avoiding the possibility of overload.

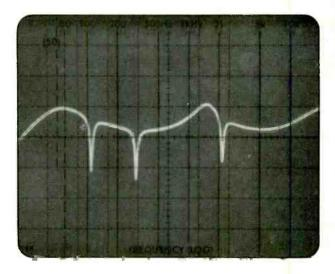


Fig. 4: Ashly Audio SC-66: Used in cascade (monophonically), the SC-66 offers eight sets of parametric controls. It can create even more complex response curves, as shown here.

Individual Comment by N.E.: The SC-66 shapes up as an eminently competent device for professional applications in which it would appear to be outstandingly good for sound-reinforcement work using it as an eight-band mono device, although even for stereo recording work using its four bands per channel, it can do "more" than non-parametric devices with more bands. The avowed intent of the manufacturer in offering this product is to provide a great measure of the versatility of parametric EQ within a format and at a price that could appeal to the budget-minded but professionally-involved sound technician, and it would appear that Ashly Audio has succeeded admirably in doing just that.

ASHLY AUDIO SC-66 PARAMETRIC EQUALIZER: Vital Statistics

PERFORMANCE CHARACTERISTIC	LAB MEASUREMENT
Amplitude range	± 15 dB
Frequency range per control:	
Low	16 Hz to 800 Hz
Low-mid	48 Hz to 2.4 kHz
Mid-high High	160 Hz to 8 kHz 480 Hz to 24 kHz
ingii	(all end-points within ± 5%).
Bandwidth range	31/3 to 1/20 octave
Maximum input level (flat)	+ 18 dBm.
Maximum input level (at max boost)	+ 8 dBm
Frequency response (flat settings)	± 0.3 dB, 20 Hz to 20 kHz
Distortion at + 10 dBm	0.015% at 1 kHz
	0.026% at 20 Hz
	0.040% at 20 kHz
Hum and noise (EQ in)	- 85 dBV
Hum and noise (EQ out)	− 93 dBV
Gain (controls flat)	Unity ± 0.2 dB
Output impedance	50 ohms; terminate in 600 ohms or more

CIRCLE 13 ON READER SERVICE CARD

Peavey CS-400 Stereo Power Amplifier



General Description: The CS-400 from Peavey Electronics is one of a series of power amplifiers designed for commercial/professional use (others in the line include the mono CS-200 and the stereo CS-800). The front panel, of rack-mount dimensions and fitted with handles, contains individual level controls for each channel, marked from 0 to 10. Above each control is an LED overload indicator and below each control is



Peavey CS-400: Rear panel view.

a "line out" phone jack. This jack (on each channel) has a 250-ohm resistor in series with it and so is suitable for driving headphones or to otherwise feed a signal-voltage to some other device. Also on the front panel is the power off/on switch (which glows when activated), and a stylistically-matched high-temperature indicator.


The CS-400 is equipped with a three-speed built-in cooling fan. The control for this feature, a three-position switch, is found on the right-hand side panel.

At the rear are double sets of outputs for each channel, including standard binding posts which also accept banana plugs, and phone jacks. There are double sets of inputs, also phone jacks, so that the amplifier may be fed from two different preamps or control consoles at once.

Rated output is 200 watts per channel for 4-ohm loads (see explanation in "Test Results" section below.

Test Results: Inasmuch as the Peavey CS-400 amplifier is intended for commercial use and is not offered as a consumer-type product, it is exempt from the requirements of the Federal Trade Commission's "power disclosure" rules. Thus, rated power—as Peavey defines it—is given as 200 watts per channel for 4-ohm loads, but the company spells out THD and IM for a 100-watt amplifier working into 8-ohm loads.

To get an insight into just what this amplifier will do, MR tested a few performance areas with both loads, and also observed its behavior at both power levels. The test results indicate that into a 4-ohm load the amplifier will not go into "clipping" until comfortably over 200 watts. Into an 8-ohm load, it clips below 200 watts (at 175 watts). Rated distortion for the 4-ohm load is well below spec for a 100-watt output level. Power bandwidth for a 200-watt level makes it to



Peavey CS-400: Internal view.

14 kHz; for a 100-watt level, to beyond 20 kHz. To those, then, who are mentally "locked into" the prevailing high-fidelity type of spec, the Peavey CS-400 may be thought of as a better than 100-watt per-channel power amp with amazing specs, or a 200-

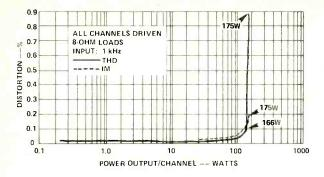


Fig. 1: Peavey CS-400: Harmonic and intermodulation distortion characteristics.

watt per-channel power amp with very good specs but with rising distortion beyond about 15 kHz. Either way, it is primarily a commercial-grade amplifier in terms of its ruggedness of design and construction, and its thermal reliability when subjected to long-term high-power output demands. From all indications, to the best of MR's testing insights, the Peavey CS-400 will fill that bill. Its three-speed built-in cooling fan (which runs silently) is effective: in our lab tests we were aware that we were "punishing" the amp to a far greater degree than would be the case in normal use, and we ran the fan at its highest speed. Even after the

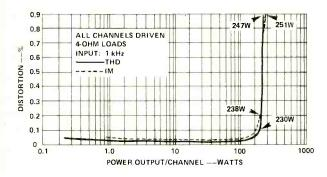


Fig. 2: Peavey CS-400: Harmonic and intermodulation distortion characteristics.

amplifier was called on to deliver near-rated output for the many minutes required to make our measurements, the heat-sink area never really got too hot to touch. And the front-panel high-temp light never had occasion to come on during any of our tests.

General Info: Dimensions are 19 inches wide (rack-mountable); 5¼ inches high; 12½ inches deep. Weight is 52 pounds. Price: \$424.50.

Joint Comment by L.F. and N.E.: It was interesting to us to note how a commercial amplifier manufacturer lists the performance specs for a product as contrasted to how a high-fidelity amplifier manufacturer must do so in the light of the recently promulgated F.T.C. rules. Were the F.T.C. to have

jurisdiction over the "disclosures" for this amplifier they might have a fit. However, they do not, which points up the difference in design philosophy between amplifiers designed for commercial use and those intended for home hi-fi systems. The latter are "spec'd" to appeal to the audiophile, and the FTC's insistence that power-output ratings be accompanied by a statement of frequency extremes over which an amplifier will deliver its rated power at no more than rated harmonic distortion has prompted most hi-fi manufacturers to shoot for a 20-Hz to 20-kHz "power band." Commercial amplifier manufacturers know full well that if THD does tend to rise at the high end (say,

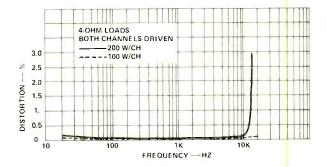


Fig. 3: Peavey CS-400: Distortion vs. frequency.

above 10 kHz), the second harmonic contribution of this distortion will be above 20 kHz, and the more significant third-harmonic THD component will be even further beyond the limits of human hearing. Thus, Peavey seems not at all concerned with the fact that, at 15 kHz, the amplifier can no longer deliver its "rated" 200 watts of power into 4-ohm loads (see Fig. 3)—and, in the case of this amplifier, we're not concerned about that fact either.

What does matter is that the CS-400 appears to be superbly crafted and amply rugged to function in its intended role, primarily as a sound-reinforcement amplifier. However, this is not to say that it could not also serve in home use for stereo systems.

PEAVEY CS-400 AMPLIFIER: Vital Statistics		
PERFORMANCE CHARACTERISTIC	LAB MEASUREMENT	
Continuous power per channel (at 1 kHz)	into 8 ohms, 175 watts before clipping into 4 ohms, 230 watts before clipping	
Power bandwidth	into 4 ohms, 200 watts, 20 Hz to 14 kHz into 4 ohms, 100 watts, 20 Hz to beyond 20 kHz	
Frequency response	either load, +0, -1 dB, 9 Hz to 30 kHz	
Damping factor	into 8 ohms, 120; into 4 ohms, 60.	
THD	into 8 ohms at 100 watts, 0.0052% into 4 ohms at 100 watts, 0.0080%	
IM distortion	into 8 ohms, 0.015% at 100 watts into 4 ohms, 0.022% at 100 watts	
Residual hum and noise	98 dB down at 200 watts output	
Input sensitivity	0.83 volt into 4 ohms for 200 watts output	
Power consumption	800 watts maximum	


CIRCLE 15 ON READER SERVICE CARD

Lexicon Model 92 Digital Delay System



General Description: The Lexicon "Delta-T" model 92 is a digital delay system housed in a low silhouette metal case suitable for rack-mounting. It has one input and two outputs. Time delay for each output is adjustable on separate front-panel controls. These are large knobs that provide stepped adjustments. Each knob is calibrated from 0 to 120 (delay milliseconds) in steps of 7.5 milliseconds. Also on the front panel are the power off/on button and its LED indicator, and an LED display of headroom (in decibels) with five indicators from 40 to 0 in steps of 10 dB. In addition to the delay-time selectors, there are in-

Basically, the model 92 is a compact, lower-cost application of larger and costlier Delta-T systems from Lexicon and is intended for use in sound-reinforcement work and in studio"/"live"-recording situations. Supplied with the device are detailed instructions and two applications booklets that delve deeply into the use of time delay for sound-reinforcement and in-studio work. Included in the former category are such topics as distributed loudspeaker systems, mic-to-talker distances, outdoor installations, etc. The latter booklet goes into time delay as applied to room acoustics, reverb, image placement, doubling, am-



Lexicon 92: Front panel view.


dividual screwdriver adjustments for input sensitivity and output level. These are accessible through small holes on the front panel. Connectors at the rear are Switchcraft XLR (three-pin) types, the input being a female and the two outputs being male. The power cord connector, also at the rear, is a three-prong grounding type and a suitable power cord is supplied with the unit.

bience enhancement, delayed echo send, flanging, etc. In addition to this generous literature offering, the device also comes with a seven-inch, 33½-rpm disc recording that contains musical excerpts demonstrating various studio application effects.

Test Results: In MR's tests, the Lexicon 92 met or exceeded its published specs, and performed very

much "as advertised" which is to say, splendidly. To check out some of the delay parameters in the lab, we introduced a tone-burst signal of suitable amplitude and frequency to the input of the model 92 and then used no delay, then a 15-millisecond delay, and then a 45-millisecond delay. The results are shown on the three 'scope photos we made at the unit's output. These, and additional, tests confirm the device's action, although if you want to be absolutely precise about delay times, add 0.17 milliseconds to the indicated settings.

To measure harmonic distortion and noise at the output, we used a spectrum analyzer which is a better procedure than using a single-meter analyzer. For this test, a l-kHz signal was applied at a level just below the "limit," (as indicated by the O-dB light on the front panel being extinguished), and swept the filters of our analyzer from 20 Hz to 20 kHz. The results are shown on the fourth 'scope photo, with the desired l-kHz output signal represented by the spike at center-screen. Each vertical division here is an amplitude of 10 dB. Thus, 2nd harmonic contribution is down about




Lexicon 92: Upper trace shows input tone burst; lower trace is output delay of 0 milliseconds.

72 dB (with respect to the fundamental), while the 3rd harmonic content is down some 64 dB (equivalent to 0.063% distortion). In MR's view that is near-amazing performance considering that the signal had been first pre-emphasized, then translated to 12-bit digital code, stored in memory and translated some milliseconds later back to analog form.

General Info: Dimensions are 19 inches wide (rack-mountable); $3\frac{1}{2}$ inches high; $11\frac{1}{2}$ inches deep. Weight is $8\frac{1}{2}$ pounds. Price: \$1560.


Individual Comment by L.F.: As I see it, Lexicon's model 92 may be regarded as their model 102's little brother. It offers only time delay and none of the

special effects (resonance, flanging, etc.). Though Lexicon mentions its possible use for echo send, ambience enhancement, and double-tracking use in studio and "live" performance situations, I suspect that the model 92 will find its greatest application in sound reinforcement where zoning of speakers is becoming



Lexicon 92: Upper trace is input tone burst; lower trace shows output delay of 15 milliseconds.

increasingly important for well-designed auditorium and concert-hall sound systems. The model 92 is, after all, a mono unit whose two outputs provide identical signal content, albeit at different adjustable time-delay increments. As such, it makes an ideal delay unit for smaller installations where two levels of delay for speaker zoning are found to be adequate.




Lexicon 92: Upper trace is input tone burst; lower trace shows output delay of 45 milliseconds.

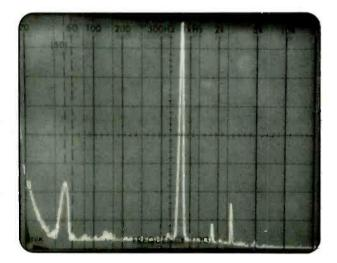
While my comments are usually confined to a device's performance. I must in this instance make mention of the extremely sophisticated circuitry used by Lexicon in this unit. Input signals are sampled

34,133 times per second, and are converted into 12-bit "floating point words" for each of these samplings. Ten bits are used for the mantissa, and the remaining two for an exponent. Had straight binary encoding

with too much input signal, things at the delayed output can "fall apart" sonically speaking. With the model 92 there is a full 40 dB of visible indication before that disaster occurs and, since you are able to



been used in the $\rm A/D$ system, 15 bits would be required to encode the same available dynamic range, and that would have necessitated considerably higher cost.



Lexicon 92: Third harmonic distortion of "delayed" 1 kHz output signal at just below "limit" was 64 dB below reference output level (0.063%); noise level was considerably lower than that.

Individual Comment by N.E.: The calibrated light indicators are a welcome feature on the front panel. If you have had some experience with digital time-delay units you know that if they are overdriven

adjust the "limit input sensitivity" over the range from +8 dBm to +18 dBm, it is possible to take full advantage of the unit's dynamic range capability without constantly worrying about possible overload.

P.S.—If you do nothing else about this unit, try to get hold of the manufacturer's Application Notes AN-2 (for sound reinforcement systems) and AN-103 (for studio applications). They contain a wealth of information about this new technique. And try to listen to that seven-inch disc recording. It's a very good demo of the technique.

LEXICON MODEL 92 DIGITAL DELAY SYSTEM: Vital Statistics:

PERFORMANCE CHARACTERISTIC

Dynamic range (ref. limit level)

THD (plus noise)
Frequency response
Delay range
Input level at limiting
Input impedance
Output impedance
Connectors

Power requirements

Power off/on muting

LAB MEASUREMENT

93 dB, ''A'' weighted; 87 dB, unweighted 0.065%

+0. -2 dB, 20 Hz to 14 kHz 0 to 120 msec, in 7.5 msec steps +8 to +18 dBm, adjustable 10 K ohm min., floating

90 ohms max., transformer coupled XLR-3

100-125/200-250 volts AC, 50/60 Hz; uses 20 watts 0.5 sec. on; 50 msec off.

CIRCLE 11 ON READER SERVICE CARD



Tangent 1202 Mixer

By Jim Ford and Brian Roth

General Description: One of the latest sound reinforcement mixers available on the market is the model 1202 manufactured by Tangent Musical Engineering. This inexpensive 12 input, stereo output unit provides on each input:

- (A) Rotary-type volume control.
- (B) A pan pot.
- (C) Effects send control with pre/post selection.
- (D) Reverb send control with pre/post selection.
- (E) Monitor send control with pre/post selection.
- (F) Three knob low-, mid-, and high-frequency equalization controls.
- (G) Input preamplifier gain control.
- (H) Peak overload indicator "LED."

The effects, reverb and monitor send controls have a detent at their mid (12:00) position. Clockwise rotation from the center point causes the send signal to be sent to the appropriate bus *after* the equalization and the volume control ("Post"). Counterclockwise rotation from the detent sends the signal to the appropriate bus



after the equalization but *before* the volume control ("Pre"). No signal is sent to the bus when a send control is in its detented position.

The microphone inputs are balanced, but no transformers are utilized. Instead, a rather novel circuit is substituted for the standard microphone input transformer. Each input also provides an unbalanced input for high impedance microphones or line level sources. Both of these inputs are affected by the input "gain" control.

The equalization circuit is a modified "Baxendall" configuration with shelving action for the high and low frequencies and a broad bell-shaped curve for the mid-



range. The equalizer is very similar to that found in top-grade stereo preamplifiers or receivers. The three equalization pots have a center detent at their "flat" position.

The output section contains the usual master volume controls for left and right outputs. Additionally, an auxiliary input control (for tape playback during intermissions, etc.), effects return control and a reverb return control are included for both outputs. The internal spring reverb circuitry features bass and treble equalization controls on the front panel.

The monitor master section provides a master monitor volume control and a five-knob, five-frequency equalizer with graphic-type equalization curves.

The headphone output phone jack located below the padded "wrist rest" can monitor the main outputs in stereo or the monitor output in mono. A rotary switch for main or monitor source selection and a headphone volume control are located on the front panel.

Metering for the left, right and monitor outputs consists of three rows of LEDs calibrated at -20, -15, -10, -5, -2, 0 and +3 VU. A power indicator is located above the meter LEDs.

The rear panel of the mixer contains all the input and output connections. The main left and right as well as the monitor outputs are available as balanced or unbalanced signals. The reverb send and return jacks will disconnect the internal reverb circuitry if an external reverb unit is patched into the mixer.

All inputs or outputs that are balanced utilize 3-pin "cannon" type connectors. All remaining connectors are quarter-inch phone jacks.

The Tangent mixer is non-modular. Each input or output is wired on a separate printed circuit board that is attached to the front panel by the various "pots" associated with that channel.



Field Test: After donning our orange Tangent T-shirts, we took the mixer to a club that featured jazz artists. The mixer was interfaced with a medium-sized tri-amped sound system.

We all agreed that the unit was very quiet (the ambient noise of the club was much greater than that of the mixer). The bass and treble controls were great; it was possible to make large equalization adjustments without the usual "peaky" sound that the majority of other mixers unfortunately provide. However, we decided that the midrange control affected too much of the upper bass region.

We were disturbed by frequent flashing of the "peak" indicator on the bass drum input, even with the input "gain" control adjusted to its minimum point. We could hear no evidence of clipping, however. Since the jazz band was playing at volume levels much softer than typical rock and roll bands, we questioned whether the mixer would be capable of handling the hot levels found in louder performances. More on this observation later.

The reverb sound was fair; this is typical of most built-in reverb units. Fortunately, Tangent included reverb send and return connectors to allow external reverb devices to be used with the mixer.

The various controls were silky smooth when rotated. Everyone loved their damped "feel." We tended to agree with Tangent's choice of good quality rotary pots rather than the small sliders found on some mixers in the lower-price class. We did miss having slider-type volume controls, but the rotary volume controls created no special operational difficulties.

The headphone output didn't provide very much volume and it seemed prone to distort easily.

The center detented controls for the reverb, monitor and effects sends proved to be rather touchy since only half of the mechanical range of the pot is used. Also, when the controls were used in the "Pre" portion of their range, some confusion was caused since the controls operated backwards from the conventional manner. We would have much preferred separate pre-post switches. We also noted that the "Gain" control was rather sensitive to only slight changes; fortunately, the well damped pots reduced what could have been a real problem.

The LED VU "meters" were interesting to watch in action. In fact, it seemed as if they were a bit hypnotic and distracted the soundman's attention. We also noted that the light-type meters tend to become "washed out" when located in bright sunlight. Maybe we are just old fashioned, but we still prefer seeing a needle swinging across a VU scale, particularly if a peak overload indicator is included.

The unit had a very clean sound overall, and we agreed that the mixer offered an amazingly complete set of features.

Back at the shop, we conducted further investigations of the input overload characteristics. We discovered that the "peak" indicators were somewhat premature when they illuminated. However, we were able to overdrive the inputs with strong signals, even with the "gain" controls at minimum. Using the equalization controls increased the overload problems. We feel that the unit should have included input pads to handle hot signals. Naturally, external in-line pads can be used to eliminate this situation.

We connected the mixer into our listening room setup to conduct further listening tests under a more controlled situation. We concluded that the Tangent was a very respectable sounding unit in terms of low noise and distortion. The performance of the mixer was excellent when its price is considered.

Lab Test: Our first test concerned itself with the input overload characteristics with the equalization controls set at their detented "flat" position; we found that input clipping occurred at +4.5 dBm (1.3 volts RMS). As we noted earlier, this will suffice except for very loud signals (particularly if condensor microphones are utilized). Since the equalizer is located in the circuit after the microphone preamp and before the volume control, any EQ boost will cause a proportional decrease in input signal handling ability. For example, if 10 dB of bass boost is applied the maximum input at low frequencies that the mixer will handle is decreased by 10 dB when compared to the "flat" setting.

The peak indicator would light at about 10 dB before actual microphone preamp/equalizer overload under flat or boost conditions. However, we noted that when the equalizers are set for a high amount of "cut" that the input overload LED wouldn't light under certain conditions, even though the microphone preamp was clipping. Thus, if the bass control was set for full cut and a high-level bass signal was fed into the mixer, the

microphone preamp would overload without any indication from the peak "LED." Although a potential problem, this condition probably wouldn't be encountered very often.

The tables give most of the details of the mixer's performance. We were extremely pleased with the noise measurements. Under all conditions the Tangent was very quiet. As before, we have included a measurement

Total Harmonic Distortion vs. Frequency

Frequency	% THD at 0 VU (+dB, 1.25 volts RMS)	% THD at $+20 \text{ dB outpu}$ (7.75 volts RMS)
20 Hz	.04%*	.02%*
l kHz	.008%	.004%
20 kHz	.05%	(see text)

*Mainly hum

Intermodulation Distortion

at 0 VU (1.25 volts) output	.0089
at +20 dB (7.75 volts) output	.0049

Maximum output levels, main outputs

	Frequency	High Impedance Load	600-ohm Load
١	20 Hz	+20 dB (7.75 volts RMS)	+16 dBm (4.9 volts RMS)
ı	1 kHz	+20.5 dB (8.2 volts RMS)	+16 dBm (4.9 volts RMS)
	20 kHz	+19.5 dB (7.3 volts RMS)	+15.5 dBm (4.6 volts RMS)

Signal to noise, main outputs, 20 Hz-20 kHz

Unweighted-figures are dB below 0 VU (1.25 volts RMS)

Master volume off	-97 dB
Master volume at normal setting	$-80\mathrm{dB}$
Typical mix (see text)	$-76\mathrm{dB}$
Microphone preamp set for 40 dB	gain on one input
	$-79\mathrm{dB}$
Microphone preamp set for 60 dB	gain on one input
	$-72 \mathrm{dB}$
Equivalent input noise	$-128\mathrm{dBm}$

for a "typical mix" situation that is representative of the noise level under actual usage with all 12 inputs activated and a variety of equalization adjustments. This figure is outstanding, indicating that our ears were telling the truth at the gig!

Distortion measurements were typically masked by the residual noise level. However, once again we were faced with the slew rate limiting phenomenon (the inability of the integrated circuit "op-amps" used in the circuitry to reproduce high frequencies at high output levels with low distortion). At 20 kHz, the maximum output level into a high impedance load with .5% THD was 6 volts RMS, or about 2 dB less output than at midrange frequencies. We didn't hear any real evidence of this high-frequency distress during our field test, but, as we've stated before, "faster" op-amps would eliminate any possibility of a problem. The 20 kHz, O VU distortion residual consisted primarily of third harmonic components.

Considering that the O VU calibration point is +4 dB (1.25 volts), we feel that the mixer could stand to

have a bit higher maximum output voltage to ensure ample headroom. We noted that a 600-ohm load would cause the output signal level to drop by several dB; this lowered the O VU voltage from +4 dB to +1.5 dBm (.92 volts).

The overall frequency response was quite good—±1 dB from 10 Hz to 65 kHz. We noticed that the equalization controls on several inputs were not quite "flat" in their detented positions; this is probably due to slight inaccuracies in the tracking of the pots.

Since the mixer doesn't use input or output transformers, the square-wave response of the mixer was superlative. No evidence of ringing or instability was observed with the square-wave test. We have seen significantly poorer square-wave respone in mixers costing much more than the Tangent. Additionally, the lack of input transformers reduces low-frequency distortion to a very minimal amount.

Service access to the mixer may be difficult due to the fact that the printed circuit boards that contain the mixer's circuitry are soldered onto the various interconnecting wires. Sockets were not used for the integrated circuit "chips," and it appears that replacing one of them could be a hassle.

The quality of components used in the mixer was adequate. We have had very good experience in the past with the particular brand of pots that Tangent uses on the 1202.

Since the mixer is new, the factory has not completed any type of operating manual; so we cannot comment on its completeness or accuracy. We examined the service information provided by Tangent, and found it to be adequate. However, no printed circuit board parts location diagrams are included (and the parts locations are not labeled on the PC boards). Of course, we are sure that the documentation problems will be solved by Tangent in the near future. It is difficult for the manual writers to keep up with the design and production engineers!

Conclusions: The Tangent model 1202 is one of the best thought out mixers we have seen in its price class. In a number of areas this unit outperforms much more expensive mixers.

Its front-panel layout is easy to deal with, and most all the controls functioned in a civilized manner.

The outstanding aspect of the unit is its sound quality. Distortion was minimal, and the mixer was astonishingly quiet. As we keep saying, the Tangent mixer is capable of higher fidelity than many more expensive devices on the market, and that in itself is an accomplishment.

Considering its overall high performance, it is unfortunate that input pad switches were not included. With this exception, we think that the Tangent 1202 represents a very good value. It includes a multitude of legitimate features and it scores very well in terms of signal fidelity. Put it all together and you have one fine instrument.

CIRCLE 6 ON READER SERVICE CARD



CURSSS

Snake and UltraSnake.

The classic connector cords especially designed for use with musical instruments and systems. The exclusive Snake cable, manufactured for Whirlwind Music by Belden, features a tough neoprene exterior lined with a unique noise-free shield. UltraSnake comes tipped with two solid brass military plugs; Snake with a pair of nickeled brass Switchcraft plugs. Both are designed to take the strain of on-stage patching without fraying at the ends. Both are available only at your Whirlwind dealer. There is no substitution.

You get the Snake, or you're left with the hiss.

WAIRLUIND CONNECTS

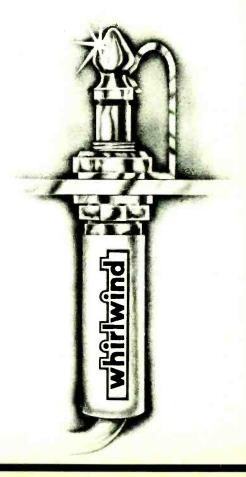
One faulty connection can put the best of sound systems on its knees.

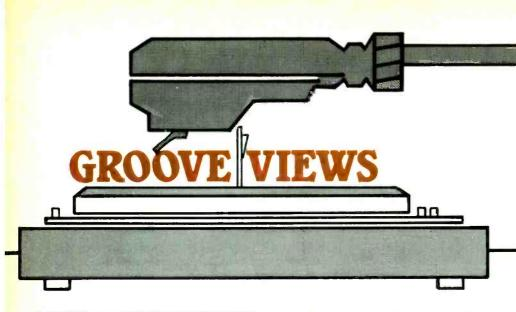
That's why the pros rely on Whirlwind Music to deliver connections that won't fall apart. Whirlwind MK and SK series Cordsets for microphones and speakers — quality interfacing for every part of your sound system, featuring the exclusive Whirlwind Tip [18]

If your dealer doesn't carry Whirlwind, the chances are he doesn't care about your sound.



P.O. Box 1075 Rochester, N.Y. 14603 (716) 663-8820





Reviewed by:
SEDGWICK CLARK
CHAS FARRELL-KIMBRELL
NAT HENTOFF
JOE KLEE
GIL PODOLINSKY
HOWARD ROLLER
RUSSELL SHAW

POPULAR

COURTIAL with ERROL KNOWLES: Don't You Think It's Time. [Bill Courtial, Steve Whiting, producers; Ken Hopkins, engineer; recorded at Wally Heiders, San Francisco, Ca.] Pipeline Records 2001.

Performance: Refreshing Recording: Well done

They're few and far between when you can find a record that features musicians who are capable of living up to their self-labeled musical style(s). Courtial with Errol Knowles can honestly lay claim to the fact that they play a hybrid of jazz, soul, Latin and funk—without turning to disco when in doubt, or more importantly, being steeped heavily in one musical approach and only flirt with the others as would a committed married man. Further, it's so nice again to hear someone sing without sounding like Mick Jagger or Stevie Wonder and singing worthwhile lyrics.

Not only is this a debut album for the group but for the label as well, which is cause for real celebration when you realize that there isn't one dog tune on the album. The success here lies totally with the elimination of musical cliches. The Rhodes electric piano is present but not overused, nor is the Elka String Choir (at last, a break from the ARP) merely thrown in to cover a hole. Bill Courtial's guitar is of the more traditional jazz style, which is great in this concept, giving the group sound that change of pace from the routine guitar effects. I especially enjoyed the recording of the con-

gas. They were brought up just right in the mix to add that percussive punch that underlines a feeling and makes the tune work. Everything about the recording was done straight ahead. No gimmickery running away with the production, no recording experimentation done at the group's expense. It is also one of the few group albums where everybody shares center stage both



COURTIAL WITH ERROL KNOWLES: A cause for celebration

equally and often. Finally, this is an album you'll be glad is in your collection to break up the daily heavy-metal assault.

G.P.

MINK DEVILLE: Cabretta. [Jack Nitzche, producer; Kim King and Ed Rak, engineers; recorded at A&R Studios, New York, New York.] Capitol ST 11631.


Performance: Average
Recording: Reproduced the era

Mink DeVille first came to the attention of vinyl collectors through a double record set issued late last year by Atlantic Records. It featured the underground punk/revival bands that frequent the CBGB club in New York and was appropriately entitled *Live at CBGB's*. The object of the recording was to see if any one of the groups garnered any favorable public reaction. Apparently, Mink DeVille attracted Capitol's eye and the result of that interest is this album

To my ear, most of these acts had their roots and inspiration in Bruce Springsteen, for the street-smart lyrics and '50's theme and production are common to all. Those who live in New York or New Jersey probably could profess a chicken-or-the-egg theory, but to the rest of us, Springsteen came first chronologically.

As to the makings of this record, when you have Jack Nitzsche and are going for that late '50's, early '60's sound, how can you miss? The recording utilizes many of the classic approaches and identifiable sounds used to make records during that period-finger snaps, the spotty use of vibes merely to accent, the use of a professional vocal group for back ups (The Immortals), the characteristic reedy sax solo, etc. The material is primarily rhythmic songs with street themes ("Venus of Avenue D," "Cadillac Walk," "Spanish Stroll") and there is much space instrumentally behind the vocals. Cabretta really reminds one of all the good things about mono recordings-tightness, simplicity and the excitement/miracle of a good take where everybody played together without mistakes.

The mix is very basic. Drums are primarily snare and high hat with no kick, very infrequent cymbals, and no rolls. The bass is without recognition, heard faintly in the background. No guitar solos to speak of. The use of piano is accidental in effect. In short, there is nothing fancy instrumentally on this record. Vocals are the main intent



CIRCLE 85 ON READER SERVICE CARD

Mix Down Like a Pro for \$20

The KIK Mixdown Box lets you Ping Pong channels easily. Transfer tracks to give your 4 Channel tape recorder a 7 Channel capacity. No channel will be more than one generation away from the original. The KIK Mixdown Box is available in 3 versions, a 10,000 Ohm model, or a 100,000 Ohm unit, or the Dual Impedance model for 10,000, and 100,000 Ohm operation. Die-cast unit construction. 4 in, and 1 out. The Mixdown Box has no active devices to generate hiss, or distortion.

The KIK Mixdown Box Warranty is for a full year against a failure of any kind, under normal usage.

To order, state which model you want:

order order willout though you want,			
Model 10K	(a)	\$20	each
Model 100K	(a)	\$20	each
Dual Impedance Model			

Send cash, check, or money order plus \$1 handling, (CA residents, add 6% state tax) to:

KIK 6620 Whitsett Ave., North Hollywood, CA. 91606

Please PRINT clearly to insure prompt shipment and allow 2-4 weeks for delivery.

CIRCLE 65 ON READER SERVICE CARD



MINK DEVILLE: Out of CBGB's and arousing curiosity

here, being clean, centered in the mix without echo or reverb, underlining the lyrical story.

Whether or not this revival sound is to be associated solely with New York or New Jersey, there are a number of groups from that area using this same style. Mink DeVille is not the best nor the worst, merely needing improvement in consistency. For a debut album, it has succeeded in arousing my curiosity to see what follows.

G.P.


DOCTOR FEELGOOD: *Malpractice.* [Dr. Feelgood and Vic Maile, producers; Doug Bennett, engineer; recorded at Canvey Island, Essex, England.] Columbia PC 34098.

Performance: **Limp as a wet noodle** Recording: **Not much better**

Musical double standards abound these days. To wit: we're all tired of so-called American boogie bands, repetitive en-

sembles doing sixth-rate garage imitations of blues standards. This direction is quite unchic.

On the other hand, when you take a bunch of incompetent, out of sync rockers, equip them with British accents, and the right type of hype, they automatically become folk heroes. I can state that back in the southern states where Ah was raised, such bands were the norm. Many aspiring fourteen year old players cut their teeth on stuff like





 Distortion free — meets recording levels for frequency response and noise.

- Shortest delay time on the market
 as short as 10ms for rich, full
 doubling effects.
- Continuously variable delay control for precision setting from 10ms up to 330ms.
- Delay only output for mixing.
- Infinity of repeats from single response to runaway.
- For live use by vocalists, amplified instrument or PA. Mono or Stereo.

FREE catalog and crazy bumper sticker
1811 Magnolia Blvd.,
Burbank Ca. 91506
(213) 843-7122


Name
Address
City
Zip
MR 77

MORLEY.

tape, digital or analog. But then, you really

wouldn't expect less than the best from Morley.

We built it failsafe because your career depends on it...and so does ours.



Power amplifiers have been the stepchildren of the electronic revolution for too long. Many so-called "power amps" are nothing more than redesigned hi-fi amplifiers. Others sacrifice sound quality to attain high volume levels. Still others risk blowing out expensive speakers every time the volume is turned up.

Tapco meets the challenge with two new stereo power amplifiers. Both are designed from the ground up. Both employ Tapco's exclusive Power Sentry ® to control clipping distortion and help protect expensive horn drivers. Both are designed to reproduce distortion-free sound at the volume levels demanded by today's professional musicians. And both are engineered and built by the most respected name in sound reproduction.



CP 500/ CP 500M

Designed for full-range sound amplification, or for bi-amp setups with its counterpart, the CP-120, this fan-cooled stereo amp is rated at 255 watts per channel in stereo, 510 watts mono. Tapco's exclusive Power Sentry® protects against prolonged clipping distortion, and consequent loss of tonal quality and danger to speakers. Output protection circuitry is safe and confident. Each of the 8 output devices per channel is rated at 250 watts, providing a total output stage dissipation of 2000 watts. An optional readout package is available (CP-500M): \$649.00



CP120

Rated at 61 watts per channel in stereo, 122 watts mono. Each output is capable of 500 watts total stage dissipation for only 61 watts of rated output power. Sophisticated protection circuitry guards against gross fault conditions without ever affecting sound quality. Power Sentry @ protects against clipping distortion, and advanced-design convection cooled heat sinks keep the CP-120 running cool even at full power. \$339.00

Tapco power ratings are in accordance with the Federal Trade Commission rulings concerning power output claims.

	Send me full information and specifications on
ı	Tapco Power Amps.
	☐ Yes, I'd also like this ad reproduced on a T-shirt. I am enclosing \$3 95 for each shirt ordered. Size: ☐ small ☐ medium ☐ large ☐ ex. large Make checks and money orders payable to TAPCO
í	NAME
ı	ADDRESS
ı	CITYSTATEZIP
	Send to: Ahmet Akimbo, Tapco, 3810 148th Avenue Northeast, Redmond, WA 98052.

CIRCLE 68 ON READER SERVICE CARD



DR. FEELGOOD: A waste of PVC

Muddy Water's "Rolling and Tumbling" (present here). Yet in almost all cases, the groups here in America do it better. That includes ensembles who never made it past legion halls.

Why this sarcastic indictment? Well, to any reasonable, non-affected auditor, Dr. Feelgood has some basic limitations which show next to zero musical ability.

The guitar and rhythm tracks are out of time; the lead singer (not identified by name) sounds like a postal worker drunk at a weekend pub, with maybe a slight swagger, but no blues or rock feel. The original compositions are among the most banal, elementary crap to cross these lobes in months. The versions of immortals like the Waters number and

the primeval rock stomper "Riot in Cell Block No. 9" convey only a surface bare urgency, not the deep conviction and powerdrive that they were meant for.

Critiquing the production and engineering on this waste of precious PVC is about parallel to issuing qualitative judgement on the performance of the foreman at the sewage treatment plant.

ASHLY P.A. PROBLEM SOLVERS

THE PROBLEMS:

Miserable acoustics, feedback, bland drum sound, hand held vocals, distortion. . . Sometimes it seems you can't win. You don't create these problems, but it's your job to solve them.


SOLUTIONS:

Model SC-50

\$299 suggested list price

Model SC-66

\$599 suggested list price



Our SC-66 Stereo Parametric Equalizer is a powerful tool to combat acoustical troubles and eliminate feedback. It lets you make things sound the way you want them to sound. Our SC-50 Peak Limiter-Compressor controls peak levels to increase loudness and prevent distortion. Both are superbly clean and quiet and will dramatically improve the quality of any sound system. Try them out at your ASHLY dealer.

ASHLY AUDIO, INC.

1099 Jay St. Rochester, N.Y. 14611 (716) 328-9560


lealer nquiries nvited

CIRCLE 86 ON READER SERVICE CARD



INTRODUCES

BI-FET TECHNOLOGY



On June 10, 1977 BIAMP introduced revolutionary circuitry to the profess onal audio industry at the NAMM Show in Atlanta, Ga. What this means to you is quieter mixers, faster slewing rates, lower distortion, greater bandwidth and improved output capability. In fact . . . a superior product!

The BI-FET operational amplifier is the state-of-the-art device which solves many audio circuit challenges. This means recording studio quality at a fraction of the cost. All BIAMP mixing consoles use BI-FET technology.

above is
our model 8802
8-channel stereo-output
mixing console. We also make
6 and 12 channel models. All BIAMP
consoles feature BI-FET technology.

WATCH THE COMPETITION FOLLOW OUR LEAD! BELIEVE IN BIAMP!

Please send me more info.

BIAMP SYSTEMS, INC. 10950 S.W. 5th, Suite 110 Beaverton, Oregon 97005


Name

Address

City

State

Zip



yall small and large, Brilliantly Ostille

By Nat Hentoff

Quintessence marks Bill Evan's return, if only on records, to a small combo setting-by contrast with the trio dates of recent years. Evans by no means dominates the proceedings, this being an egalitarian collective enterprise as befits the stature of his colleagues: tenor saxophonist Harold Land, guitarist Kenny Burrell, bassist Ray Brown, and drummer Philly Joe Jones. The result is a nearly flawless session of largely gentle, reflective chamber jazz with the musicians sounding as if they had been playing together for many months, so precisely attuned are they to each other's improvisatory sensibilities.

Although everyone involved is quite luminously inventive as they match Evan's acute sensitivity to dynamics, a special tribute is due Philly Joe Jones. A picaresque figure off the stand, Philly Joe, who has slipped in and out of the music scene in recent years, was best known for his steaming, crackling, powerfully witty drumming with Miles Davis in the mid-1950's. But there is also Philly Joe as a marvelously subtle master of graceful, dance-like brush figures -as in much of this set. And softly as he plays, his unerring pulse-the quintessence of jazz-is at the core of the proceedings.

In all, this is the warmest, most thoroughly relaxed (though never lazy) jazz set in months. And the sound of the recording matches the silvery lucidity of the music, with all the parts in delicate but firm balance. Surely much of the non-musician credit for the high standards set by this album is due Helen Keane, the producer who is also Bill Evan's manager. She may be the only jazz manager who herself is so proficient at a control board that she could authoritatively handle the engineering as well as the producing of a date. I've

watched her do just that in a mobile unit outside a New York night club.

Someday Helen should have her own label, but that's almost everybody's dream. A jazz afficionado who has actually reached that state of grace is Carl Jefferson, owner of Concord Jazz and producer of many of its albums. The catalogue so far focuses, by and large, on mainstream modern sounds, reflecting the owner's preference for resilient swinging and melodic solos. The sound in the series so far has been invariably clean, brisk and spacious. A case in point is the new Juggernaut: Frank Capp/Nat Pierce.

A big band session in the Basie lineage, but with its own distinctly flavorsome character, the arrangements are crisp, with ample space for solo flights by such robust-sounding sidemen as trombonist Buster Cooper and tenor saxophonist Plas Johnson. As a bonus, Ernie Anderson, in some of his most persuasive appearances on record so far, sings and shouts in his uniquely sly, blueslaced way of telling sensual tales. Coleaders Frankie Capp on drums and Nat Pierce on piano make it all cohere as they joyfully drive this, their very own, big band.

Concord Jazz, Inc. is at P.O. Box 845, Concord, California 94522, and I would suggest you write for a catalogue. Any other small labels that would like to be reviewed in this column can send releases to me at 25 Fifth Ave., N.Y., N.Y. 10003.

BILL EVANS: *Quintessence.* [Helen Keane, producer; Phil Kaffel, engineer.] Fantasy F-9529.

FRANKIE CAPP/NAT PIERCE: Jugger-naut. [Carl Jefferson, producer; Bill Putnam, engineer.] Concord CJ-40.

Here's

You send us the money, we ship you the product, in a box, fast.

You're looking at our beautiful showrooms. To get prices down this low, we've had to eliminate all the typical sales overhead. No demonstrations, brochures or catalogs. You know what you want. We know we can sell it to you for less.

We're one of the largest national dealers for leading lines of musical instruments. All warranties offered by the manufacturers are honored whether unit is shipped in the box or from our checkout floor.

If this unusual offer sounds good to you, all you've got to do is order.

To Order

Send a cashier's check or money order for the full amount. (Sorry, you'll have to arrange for financing on your own.) Specify exactly which item you want by brand name, model number.

We will ship immediately. Freight charges will be collect - payable by you when you receive the item.





CAT 2 Voice CAT 849.00 599.00



MOOG	List	Price	
Polymoog	4495.00	3195.00	
Micro Moog	1795.00	1088.00	
Percussion Controller	265.00	188.00	
Poly Pedals	295.00	209.00	
FENDER Rhodes Piano			
Stage 73 Piano	925.00	647.50	
Stage 88	1095.00	769.50	
Suitcase 73	1375.00	969.50	
Suitcase 88	1545.00	1088.00	
Key Bass	525.00	367.50	
Satellite Speaker Syste	em 975.00	682.50	





VAMAHA

IAMADA		
CP 70 Electronic Baby		
Grand	3100.00	†
CP 30 Electronic Piano	1295.00	†
YC 45D Most Advanced		
Dual Manual Portable		
Keyboard	2975.00 1995.0	0
YC 25D Dual Manual Organ	1375.00 949.5	0
YC 20 Single Manual	895.00 599.0	0
C 10 Starger Single Manua	al 595.00 399.0	0
SY 2 Synthesizer	995.00 588.0	0
Pedal Bass for the		
above models	200.00 134.0	10
PM-1000-32 (demo)	13,800.00 7995.0	00
PM-1000-24 (demo)	12,000.00 6995.0)0
PM-1000-16 (demo)	6950.00 3995.0	00
PM-1000-32	13,800.00 10,300.0	00
PM-1000-24	12,000.00 9000.0	00
PM-1000-16	6950.00 5200.0	0
PM-700	2695.00 2000.0	00
PM-430	1095.00 820.0	00
PM-170	495.00 369.0	

P-2200 Power Amplifier

EM-150 Mixer Amplifier


EM-80 339.00 239.00 S0-112T 225.00 159.00 265.00 275.00 265.00 27		2088 6216	u yur
SO-112T 225.00 159.00 S4115H 375.00 265.00 FARFISSA VIP 600 Two Manual 1545.00 1149.		List	Price
\$\frac{\text{FAFISSA}}{\text{VIP 600 Two Manual}}\$\frac{1998.00}{\text{S00 Two Manual}}\$\frac{1998.00}{\text{S00 Two Manual}}\$\frac{1998.00}{\text{S00 Dual Manual}}\$\frac{1545.00}{\text{S00 Dual Manual}}\$\frac{1545.00}{\text{S00 Dual Matador}}\$\frac{999.00}{\text{Mini Matador}}\$\frac{550.00}{\text{S00.00}}\$\frac{425.00}{\text{S00 Syntorchestra Stereo}}\$\frac{995.00}{\text{Syntorchestra Stereo}}\$\frac{995.00}{\text{Preset Synthesizer (demo)}}\$\frac{995.00}{\text{S86.00}}\$\frac{688.00}{\text{S86.00}}\$\text{VIP 370 Single Manual}\$\text{VIP 370 Single Manual}\$\text		339.00	239.00
FARFISSA VIP 600 Two Manual 1988.00 1498.00 VIP 500 Dual Manual 1545.00 1149.00 611 Matador (demo) 895.00 599.00 Mini Matador 5000 425.00 VIP 345 Single Manual 1245.00 869.00 Professional Piano (demo) 1050.00 735.00 Syntorchestra Stereo Preset Synthesizer (demo) 995.00 688.00 VIP 370 Single Manual			
VIP 600 Two Manual 1998.00 1498.00 VIP 500 Dual Manual 1545.00 1149.00 611 Matador (demo) 895.00 599.00 Mini Matador 550.00 425.00 VIP 345 Single Manual 1245.00 869.00 Professional Piano (demo) 1050.00 735.00 Syntorchestra Stereo Preset Synthesizer (demo) 995.00 688.00 VIP 370 Single Manual	S4115H	375.00	265.00
VIP 500 Dual Manual 1545.00 1149.00 611 Matador (demo) 895.00 599.00 Mini Matador 550.00 425.00 VIP 345 Single Manual 1245.00 869.00 Professional Piano (demo) 1050.00 735.00 Syntorchestra Stereo Preset Synthesizer (demo) 995.00 688.00 VIP 370 Single Manual			
611 Matador (demo) 895.00 599.00 Mini Matador 550.00 425.00 VIP 345 Single Manual 1245.00 869.00 Professional Piano (demo) 1050.00 735.00 Syntorchestra Stereo 995.00 688.00 VIP 370 Single Manual 688.00		1998.00	1498.00
Mini Matador 550.00 425.00 VIP 345 Single Manual 1245.00 869.00 Professional Plano (demo) 1050.00 735.00 Syntorchestra Stereo Preset Synthesizer (demo) 995.00 688.00 VIP 370 Single Manual 688.00 688.00			
VIP 345 Single Manual 1245.00 869.00 Professional Piano (demo) 1050.00 735.00 Syntorchestra Stereo Preset Synthesizer (demo) 995.00 688.00 VIP 370 Single Manual			599.00
Professional Piano (demo) 1050.00 735.00 Syntorchestra Stereo Preset Synthesizer (demo) 995.00 688.00 VIP 370 Single Manual			
Syntorchestra Stereo Preset Synthesizer (demo) 995.00 688.00 VIP 370 Single Manual			
Preset Synthesizer (demo) 995.00 688.00 VIP 370 Single Manual		1050.00	735.00
VIP 370 Single Manual			
		995.00	688.00
Urgan 1250.00 939.00	Organ	1250.00	939.00



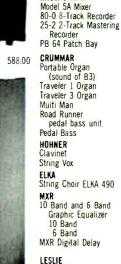
.0	Account to the second	1000
OBERHEIM		
4 Voice Polyphonic		
with Programmer	5690.00	3799.00
2 Voice with Mini-		
Sequencer	2195.00	1469.00
Digital Sequencer	1295.00	869.00
Synthesizer Expander Model	695.00	469.00
Mini Sequencer	495.00	339.00



BOSE Bose speakers 850/pair 588.00



ALTEC		2
1204B Voice of the Theater	760.00	456 00
1217A Column	560.00	336.00
1221A Stage Monitor	596.00	359.00



Model 147

Model 122

Model 760

TEAC

A-2340SX

Model 3 Mixer

TEAC TASCAM Series Model 1 Mixer Model 2 Mixer

		Half	Price
Model Model	910		



Suggested Our List

1200.00 1099.00

850.00 825.00

1650.00 1427.00

288.00 757.00

78.00

888.00

948.00

418.00

218.00

788.00

888 00

79.95 49.95

699.00

488.00

588.00 788.00

150.00 350.00

900.00

3000.00

2000.00

1195.00

1299.00

550.00

295.00

1095.00

1195.00

139.95

79.95

999.95

745.00

745.00

894.00

1882 00 1288 00

2295.00 1688.00

699.00 499.00

92.85

199.95

199.95

ELECTRO-HARMONIX Electric Mistress Maestro PS 1A Phase

Shifter (close-out)

Price

79.95

69.95

† Call for price.

Prices subject to change after 9/30/77

Limited quantities of some items. Written copies of warranties available



1015 Seventh Avenue San Diego, Calif. 92101 714/239-1979





719.00

448 00

307.00

895.00

640.00





Look at our full line of high quality, professional mixers and consoles. Write or call for details.

Quantum Audio Labs is an independent manufacturer, and is not affiliated with any retail stores, although companies bearing a similar name may appear on Q.A.L.'s authorized dealer list.



1905 Riverside Dr., Glendale, Ca. 91201 Telephone (213) 841-0970

CIRCLE 41 ON READER SERVICE CARD

Both take excrement and try to do their best with it; yet the plant has never been the beneficiary of trendy hype. R.S.

SOUTHSIDE JOHNNY AND THE ASBURY JUKES: This Time It's For Real. [Steve Van Zandt, producer; Don Meehan, Ken Robertson, engineers; recorded at Columbia Recording Studios, New York.] Epic PE 34668.


Performance: **Top notch**Recording: **No complaints**

The key to this recording is its authenticity and sincerity. With the release of the first album one came away with the distinct impression that Southside Johnny was merely riding on the coattails of Bruce Springsteen's success. He was

time friend of Johnny Lyons, having played with him in such infamous Jersey duos as "Southside Johnny and the Kid"—produced the first album as well.

This second album is different from the first, because it succeeds in establishing an identity. I think much of the difference comes from the production concept. I am very impressed that the desire for authenticity in the late '50's, early '60's approach went as far as using such vocal backups from that period as The Coasters, The Five Satins and The Drifters.

The stereo mix is fairly basic. The piano is left, the guitar right, and the vocals, horns, strings, drums and bass center. The exception is "I Ain't Got the Fever No More" where guitar one is left, echoed Rhodes centered with minute fast panning to give a slight defini-



SOUTHSIDE JOHNNY AND THE ASBURY JUKES: Establishing their own identity

accused of this more so than most because—(1) Springsteen and Southside are good friends; (2) Springsteen contributed material to the first album (as he did here); and (3) Springsteen's guitarist, Miami Steve Van Zandt—who is a longtion of movement, and guitar two right. With the exception of the slightly buried guitar solo in "When You Dance" and the sax solo on "Love On the Wrong Side Of Town," this album is void of solos. The four-piece horn sec-

MODERN RECORDING

MODERN RECORDING'S 2 Nd ANNUAL BUYER'S GUIDE Will BE ON SALE Nov. 1977 ORDERYOURS Now!

MODERN RECORDING MAGAZINE

14 Vanderventer Ave. Port Washington, N.Y. 11050

SUBSCRIBER OFFER:

1 am a current subscriber to MODERN RECORDING MAGAZINE.

Enclosed please find \$_____copy(s) of

MODERN RECORDING's "Buyer's Guide" (\$ 1.50 each - subscriber's price)

NON-SUBSCRIBER'S OFFER:

☐ I am enclosing \$______ for____ copy(s) of MODERN RECORDING's "Buyer's Guide " at \$2.50 each.

check / money order / enclosed

for the amount of \$ ______ Please Print

Name

Address

City State Zin

Date ____ / ___ / ___



Take the trouble out of tuning

Now, you can achieve instant, first-time, precision tuning of any instrument with the Korg tuner. Faster than strobes or pitch pipes, it permits both audio and visual chromatic tuning. It's easy to use and operate, and enables you to correct pitch discrepancies with your eyes or ears. Suggested list price, \$159.95, includes tuner, batteries, AC adapter and handy carrying case.

Another superştar of sound from rost Street, Westbury, N.Y. 11590

CIRCLE 62 ON READER SERVICE CARD

DON'T MISS OUT on back issues of MR!



Just send \$1.50 plus \$.25 for postage and handling per issue to:

Modern Recording Back Issues Dept. 14 Vanderventer Avenue Port Washington, N.Y. 11050

C	h	е	c	k	В	o	x	:

Check Box:	
□ Vol. 2, No. 5	□ Vol. 2, No. 8
□ Vol. 2, No. 6	☐ Vol. 2, No. 9
□ Vol. 2, No. 7	☐ Vol. 2, No. 10
Sorry! All other back	issues are out of print.
Namo	

Name		
Address		

City

Zip State

tion of the Asbury Jukes is often countered by the use of a string section. In fact, the presence of the horn section is really what gives the material character and has an effect quite similar to Van Morrison's sound when he was backed by New Caladonia. Overall, this album is very consistent, honest and enjoyable. Music-or recording-needn't be complex to be good.

FLAMIN' GROOVIES: Shake Some Action. [Greg Shaw, executive producer; Dave Edmunds, producer; engineer not listed; recorded at Rockfield Studios, Monmouth, South Wales, Sire SASD 7521.


Performance: Poignantly simple Recording: Pristine clarity

Oh, for those days of melodic, simple three-minute songs, about non-allegor-

ical teen concerns. Those mid-sixties British invasion pop hits quickly lost their chic, as waves of sociological phenomena made the message muddled and, on occasion, infused pomposity and camp artiste into a previously direct medium.

Call the Flamin' Groovies a bunch of three-chord rockers. Yet, in this instance, the description would be one of both praise and accuracy, for, in truth, this young five-man band from Wales is adept at making the brief, yet crystal-clear, statements that were responsible for the initial British musical waves over here fourteen years ago (has it been that long?).

Produced under the aegis of rocker Dave Edmunds ("I Hear You Knocking" -circa 1973) and famed record collector Greg Shaw, Shake Some Action contains fourteen little gems, only one longer than four minutes. Favorites here include the title cut, with an infectious



FLAMIN' GROOVIES: Reminiscent of the mid-sixties British invasion

hook line; "You Tore Me Down," replete with multi-cast Mersey Harmonies; and the acoustically rooted, "I'll Cry Alone."

From a technical standpoint, the production is perfect and flawless. Not that the Groovies project any kind of multiinstrumental virtuosity; three chords seem to be the extent of their active repertoire. Yet within the space of these relatively modest limitations, Shaw and Edmunds have basically followed a no frills, pedestrian approach whereby the guitars are given special emphasis. No great ornate creation, but everything is in place; drums and vocals are given the proper mix; no solos to speak of are taken; and save a muted chorus effect on "I'll Cry Alone" (the only remotely futuristic tune here), everything is translated with ultimate fealty. There's a distinct charm in that, one which makes the contents hummable to the point of occlusion of other thoughts.


BROTHER BAIT: Brother Bait. [Charles Green, producer; Phil Benton, engineer; recorded at Webb 4, Atlanta, Ga.] Tiger Lily TL 14070.

Performance: Vibrant Recording: Tight (in the good sense)

With this, their debut album, Brother Bait has started off in high gear to say the least. Despite the unimaginative title, Bait has released an album of highly imaginative material. The material, though powerful, is not lacking in commercial appeal. However, I'm sure this band could be less commercial and still have plenty of appeal (only time will tell). The band, though from Atlanta, Ga., plays nowhere near the "Southern-Country-Rock" sound associated with that area (i.e. Allmans and Lynard Skynard). The sound is more English Rock; lots of vocal harmony, classical overtones on piano and an overall clean, tight sound.

Engineering was carried out with noticeable precision. The drums were panned well with great stereo separation and the vocals were happily placed well up front so you can hear the words!! Lead guitarist, Ron Bloom, plays a custom made twin-neck guitar (6 and 12 string) designed to his specifications (at a cost of \$1,400). His guitar rides, cut through nicely with a perfect combination of guts and clearness. Bloom is also responsible for

Get your signal processed



THE TROUPER SOP-1 OUTPUT SIGNAL PROCESSOR

NINE BAND GRAPHIC EQUALIZER

±10 dB adjustment at one octave frequencies
Peak Indicator
In/Out Switch

ELECTRONIC CROSSOVER

16 Individually selectable frequencies
High Frequency Level Control Peak Indicator

DUAL LIMITER

Two Independent Peak Limiters
On Cross-Over Outputs
Input/Threshold Level Controls
Solid State LED Output and
Gain Reduction VU
Indicators

Interaction Control determines amount of cross limiting May be used to limit high and low frequency outputs of the crossover separately.

ADDITIONAL TROUPER SERIES ACCESSORIES

METER LINE AMP PACKAGE
QUAD LIMITER
DUAL 9-BAND GRAPHIC EQUALIZER
DUAL ELECTRONIC CROSSOVER
9-BAND EQUALIZER/CROSSOVER
COMBINATION

See your local dealer or write for our free catalog:



742 HAMPSHIRE ROAD WESTLAKE VILLAGE, CA 91361

CIRCLE 36 ON READER SERVICE CARD



THE **QSG** POWER STRUCTURE

At last ... a company that builds high quality components with very affordable prices. The QSC Power Structure consists of two really fine electronic crossovers (one with a built-in 65-watt high-frequency amp). The QSC power amps include a 150-watt mono amp, a 150-watt stereo amp and a soon-to-be-available 240-watt stereo job. Dollar for dollar, these components will out-perform any others on the market.

We also offer the QSC AudioRack to house our own or any other rack-mountable components.

For more information about our unique concepts in cost-effective gear, drop us a line or visit your nearby music or pro-audio dealer.



QUILTER SOUND COMPANY

1936 Placentia Ave. Costa Mesa, CA 92627 (714) 645-2540 writing all the material found on this recording. Possibly the only fault with the recording is that the bass doesn't seem to have as much bottom as one might expect from this type of band. It is a bit too high end (for my taste, anyway). However, it is full of punch, and bassist, Larry McDonald, definitely leaves no holes to be filled.

For those of you bored with bands hung up in the four-chord syndrome, an investment in Brother Bait's first album may prove to be a welcomed relief from the headaches caused from straining to hear the melody. C.F.-K.

BONNIE RAITT: Sweet Forgiveness. [Paul Rothchild, producer; John Haeny, Poger Mayer, engineers; recorded at Sunset Sound Recorders and Electra Sound Recorders, Los Angeles, Ca.] Warner Bros. BS 2990.

Performance: Still in need of good

material

Recording: How compressed can you

get?

This is Bonnie's sixth album, and I have yet to hear one that tracked 10 for 10. You'd expect someone who's re-



BONNIE RAITT: Relying on others

corded for as long as she has to find some worthwhile material. Still relying on the ideas and basic creativity of others, Raitt's and/or Rothchild's interpretations need work.

Knob wise, the major complaint with the performance turned in by the engineers is the constant use of compression and limiting. Overall, she sounds lifeless and bored throughout the album. The separations are good, but there's little excitement. The instruments keep their distance from the vocals, though the string effect in "Two Lives" is lost being so far back in the mix, and her hissing sibilants drive you up a wall. There is almost an overabundance of background vocals in group context. There isn't much musicianship in the grooves, either.

The title track suffers from the distorting guitar battling the acoustic piano for dominance. The drums throughout tend to be flat sounding, though the acoustic guitar is nice and crisp.

The disappointment lies with Raitt, although I come away with the feeling that this was an album made under duress of some sort. The fact that people keep going further and further back among the oldies for new material bothers me. When junk like Del Shannon's "Runaway" gets the nod, I begin to get nervous. Anyone for "Palisades Park?" G.P.





AZZ

NOEL POINTER: Phantazia. [Dave Grusin and Larry Rosen, producers; Larry Rosen, engineer; recorded at Camp Columby, New City, New York.] Blue Note BNLA 736 H.

Performance: Vital and electrifying
Recording: Uses all the gimmicks, but
uses them well

New York's High School of Music and Art has produced many jazz and pop musicians who've gone on to star-

dom, such as Billy Cobham and Jeremy Steig. The latest is an exciting contemporary violinist who seems more adept than most at fusing the jazz and rock idioms. Noel Pointer plays both acoustic and electric violin at different points on this recording, yet, even when he's amplified, he manages to avoid losing the characteristic string tone that makes a violin a violin and sounding like a substitute for a saxophone or lead guitar. Noel Pointer is a fiddler first and foremost. Through a varied repertoire that includes Stevie Wonder's "Living For The City," two jazz originals by guitarist Earl Klugh, a new arrangement of "Way faring Stranger" and the title song from "Fiddler On The Roof," Noel Pointer never loses the unique sound of his instrument. Of course, it helps to have players like Dave Grusin, Steve Gadd and John Tropea to work with. Also noteworthy is a flute player named Dave Valentin, who also wrote one of the songs on the album, "Rainstorm."

This certainly wasn't the kind of recording session where the engineer just opened the mics and let the guys blow. Bobby Columby of Blood, Sweat and

later in California but it still comes out a tasteful, integrated sound.

With his debut album Noel Pointer has served the public notice that he's here—and that he's a talent to be reckoned with.

J.K.

MICHAEL HOWELL: Alone. [Pat Britt, producer; Mel Ford, engineer; recorded at Perceptive Studios, San Francisco, California, on August 17, 1976.] Catalyst CAT 7615.

Performance: Brave virtuosity Recording: Soft and fluffy

In these days of electrified instruments it isn't easy to remember the time when guitars didn't have amplifiers. The acoustic Spanish guitar is an instrument nearly unmatched in its ability to communicate romantic beauty, warmth and melody. It's also amazingly self-sufficient, able to supply melody lines, bass lines and chordal harmonies. Concert guitarists such as Andres Segovia and Julian Bream have long been aware of the beauties of the unaccompanied guitar, as have such jazz greats as Eddie



NOEL POINTER: A talent to be reckoned with

Tears certainly knows the techniques that go into making a contemporary jazz/rock recording and he's capable of using them all at his studio in New City. As far as the overdubbing goes, some string and reed ensembles were added

Lang and Joe Pass. Now they are joined by Michael Howell, who plays an ambitious program which includes McCoy Tyner's "Sama Layuca" and Duke Ellington's "Sophisticated Lady," in addition to his own "Honey Chile," Harvey



SD550



TIME DELAY SYSTEM

IT DELIVERS WHAT QUAD ONLY PROMISED; AND IT DOES IT WITH ANY RECORDING OR BROADCAST.

The SD550 will peel the music off the wall and fill your room with the thrilling sounds of a live performance. It is the first and only system to combine infinitely variable control of delay and reverberation with automatic high frequency contouring for the accurate reproduction of concert hall ambience in any listening room; and unlike any other available 4CH, reverberation or ambience recovery system, the SD550 won't twang, hiss, distort, shift images or in any way affect the sonic quality of even the finest music system.

You could spend a lot more just exchanging stereo components for a little added range or clarity. Before you do, experience the breathtaking realism of total presence. Listen to an SD550. These people have.

"makes almost any stereo or mono program sound more real than 99% of the available quadraphonic programs." Julian Hirsh in Popular Electronics 6/76

"turns formerly flat recordings into gems while finally fullfilling the promise of 4CH sound." N.J. owner

Write Box 135, Brookline, MA 02146 for complete information
CIRCLE 74 ON READER SERVICE CARD

SUBSCRIBER SERVICE

CHANGE OF ADDRESS

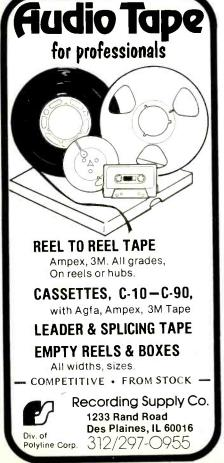
Planning to move? Please let us know six weeks in advance so you won't miss a single issue of MODERN RECORDING. Attach old label and print new address in space provided. Also include your mailing label whenever you write concerning your subscription to insure prompt service on your inquiry.

Date	City	A	Z	ſ	
te	tv.	Address	Name	4	
				New /	
				New Address Here	
				Here	Attach
				1	Label Here
		ľ			
Zip	State				
				Please print	
				prin	

MODERN RECORDING Magazine

14 Vanderventer Ave. • Port Washington, N.Y. 11050





Mann's "Song No. 3" and Stevie Wonder's "Creepin'."

It would seem easy to record such a recital by a single instrument, but, when instructions such as no overdubbing or post-recorded sweetening are imposed, it becomes more difficult. A close miking would have brought more presence and detail, but it would have brought more extraneous finger noise as well. It was a wise decision on the part of the engineer and producer to go for a diaphanous sound which is admirably suited to the music and the artist.

Howell's decisions were not always as wise. After admitting, in the liner notes, the impossibility of duplicating McCoy Tyner's piano technique on guitar he goes for the impossible. It's called taking chances. Sometimes it works, sometimes it doesn't. But, when it does work, the results justify the times that Howell gets himself too far out on a musical limb for comfort.

J.K.

THE GARY BURTON QUARTET WITH EBERHARD WEBER: Passengers. [Manfred Eicher, producer; Jan Erik Kongshaug, engineer; recorded at Talent Studio, Oslo, Norway.] ECM 1092.

Performance: **Spontaneous** Recording: **Distinctive**

As is the case with practically all ECM recordings, each is recorded "live" in the studio, in one or two takes, with the actual recording completed in a day.

results are always spontaneous and fresh.

The separations on Passengers are very distinctive, with Burton's shimmering vibraphone given the full spectrum of the mix. The concept of movement is interesting here, for while the vibraphone is basically the center of the mix, when he plays into the upper register the vibes are panned slightly to the right of the mix, and to the left for the lower octaves. Pat Matheny's guitar comprises the left of the mix along with Steve Swallow's bass, whereas Eberhard Weber's bass is to the right of the mix with the drums to the center. Drummer Gottlieb utilized his cymbals predominantly throughout this recording, which adds an odd tonal color when played against the vibes, for the resonances of the instruments are in contrast. Matheny's guitar is very cleanly recorded, with the occasional use of echo the only additive, which is a wise choice for a distortivetype effect would only muddy the overall performance.

My only problem with the recording was differentiating the two bassists, Swallow and Weber. I don't really feel that the use of two bassists added anything to the recording, with Swallow tending to be placed very much in the back of the mix. It was only through my knowledge that Weber's one-of-akind five-string bass has a high C-string that enabled me to discern the soloist.



GARY BURTON: Always spontaneous and fresh

Add mixing time and the album is done in a week. Manfred Eicher believes that is the only way to record jazz and I agree. In the case of Gary Burton the



but hard to find

Common sense also told me that since Weber's the featured guest soloist, that must be his solo. Nevertheless, this is a very pretty jazz album filled with tonal colorations and combinations rarely employed today.

G.P.

The Art of Recordin

Now!... LEARN HOW THE PRO'S DO IT! THE RECORDING INSTITUTE OF AMERICA OFFERS ON-LOCATION CLASSES IN THE LATEST MULTI-TRACK RECORDING TECHNIQUES AT A 16-TRACK STUDIO IN YOUR CITY

Today's music conscious society has made recording "the new art of self expression."

The Recording Institute of America offers a ten week course in the art of multi-track recording. The course, entitled MODERN RECORDING TECH-NIQUES, is unique in that all sessions are held on location in professional 16 Track RIA affiliated recording studios in order that the students may see, hear, and apply the techniques of modern recording. Under the guidance of qualified, professional recording engineers as instructors, the student will become familiar with modern state of the art equipment.

Selected sampling of topics covered are:

- Mono, Stereo, Multi-Track (4, 8, 16 Track) Magnetic Tape Recorders-Theory and Operation.
- •Microphones-Basic Theory and Operation.
- Control Console—Function and Operation-Record and Mixdown Princi-
- Over-dubbing Principles.
- Echo Techniques.
- Equalization and Limiting Principles.
- Multi-Track "Mixdown" Principles (16 Track to 2 Track Stereo)
- Tape Editing Techniques.

The course includes live 16 Track recording sessions offering the student an opportunity to apply the related techniques learned.

The Recording Institute of America, is the only national institute of its kind. striving to provide a higher standard of artistry within the recording industry and its related fields



RIA is looked to as the first credible and informative link between



musicians, artists, recording enthusiasts and future producer/engineers of our industry.

FOR INFORMATION IN OTHER CITIES WRITE TO:



NEW YORK, N.Y. (212) 582-0400

CHICAGO, ILL. (312) 383-7494

LA/ORANGE COUNTY, CA. HOUSTON, TEXAS United Audio (714) 542-4427

PITTSBURG, PA. Audio Innovators (412) 391-6220

NEW HAVEN CT od Nossel Productions (203) 269-4465

BALTIMORE, MD. Sheffield Rec's Ltd., Inc. (301) 252-2226

DENVER, COLO. Applewood Studios (303) 279-2500

CHARLOTTE N.C. reflection Studio (704) 377-4596

COLUMBUS, OHIO (614) 267-3133

ATLANTA, GA. Axis Sound Studios (404) 355-8680

SEATTLE, WASH. & Roberts Recording (206) 632-8300

INDIANAPOLIS, IND. TapeMasters (317) 849-0905

RICHMOND, VA. Alpha Audio (804) 358-3852

DETROIT, MICH. (313) 779-1380

DALLAS, TEXAS Sound One (214) 742-2341

Studios * Wells Sound Stu-(713) 688-8067

TULSA & OKLA, CITY, OKLA, Ford Audio and Acoustics (405) 525-3343

PHOENIX & TUCSON ARIZ (602) 792-3470

WASHINGTON, D.C. United Recording Co. * (301) 588-9090

FORT SMITH, ARK Village Recording Studios * (501) 782-5051

KANSAS CITY, MO Master Sound Recording (816) 333-9617

CLEVELAND, OHIO Agency Recording (216) 621-0810

PADUCAH, KENTUCKY Audio Creations Inc. (502) 898-6746

CANADIAN REPRESENTATIVES

OTTAWA, ONT. MARC Productions (613) 746-7523

TORONTO, ONT. Phase One Recording Studio (416) 291-9553

MONTREAL, ONT. RIA (212) 582-0400

*8-TRACK FACILITY

RECORDING INSTITUTE OF AMERICA INC. 15 Columbus Circle • New York, N.Y. 10023

DON'T SETTLE FOR LESS THAN THE BEST IN INTERCONNECTING DEVICES

- AUDIO CONNECTORS
- JACK PANELS
- SNAKE CABLES
- CABLES
- MULTISWITCHES[®]
- AUDIO ACCESSORIES
- CONNECTORS

IN DEPTH INVENTORY IMMEDIATE DELIVERY

SEND FOR FREE CATALOG



13717 S. Normandie Avenue Gardena, CA 90249 (213) 770-2333

CIRCLE 99 ON READER SERVICE CARD



CIRCLE 71 ON READER SERVICE CARD

CLASSICAL

TCHAIKOVSKY: 1812 Overture; Nutcracker Suite. [Jack Kraft, keyboards; Larry Alexander, record engineer; Kraft & Alexander, synthesizer programming; recorded at Ultima Sound Studios, Blauvelt, N.Y.] London Phase-4 SPC 21168.

Performance: **Synthesized** Recording: **Thin**

Figuring that I had spoken my peace about synthesizer versions of the classics in the April MR, I was surprised when I received this record for review. Maybe pop fans can get into this stuff, but I continue to receive negative vibes.

tion and bass response. There's no substitute for the excitement of the real thing. The Arp 2600, Odyssey and Pro-Soloist synthesizers don't even come close.

S.C.

SIBELIUS: Symphony Nos. 1 and 2; Finlandia. Boston Symphony Orchestra, Colin Davis, cond. [Vittorio Negri, producer; recorded in Symphony Hall, Boston, Mass.] Philips 9500.140 and 9500.

Performances: First, dramatic; Second, relaxed Recordings: Rich and clean

The second and third installments of Colin Davis' Sibelius cycle with the Bostin Symphony Orchestra on Philips fully live up to the initial disc's coupling of



COLIN DAVIS AND THE BOSTON SYMPHONY ORCHESTRA: Strongly characterized interpretations

The unsigned jacket notes state: "In the more densely orchestrated sections on this album, more than 200 individual tracks of synthesizer information were utilized to build a sound with a depth, power and variety of tonal textures equal to and greater than a full symphony orchestra." Nuts! Depth, power and tonal variety are precisely what one misses most of all! For the 1812 Overture, listen to Haitink on Philips for an awesomely lifelike display of these three qualities (in the recorded sound, not the staid performance) or the Ormandy on RCA, which even utilizes an electronic cannon in the cataclysmic finale. In the Nutcracker Suite, I am surprised at the lack of dynamic variathe Fifth and Seventh Symphonies (MR, Dec/Jan 1976). The brass seem not as prominent, although it is difficult to judge whether the conducting or engineering is responsible. The winds are more closely balanced in the First, less so in the Second. The overall sound remains excellent, with a definite plus once again in Symphony Hall's superb acoustics.

The First is the most impressive performance. From the moody, sensitively phrased clarinet solo of the opening to the wrenching turmoil of the close, Davis makes the music surge and seethe with passion and drama. The well-judged wind balance reveals many felicitous details usually covered by the

strings, and the harp contribution in the third movement is excitingly in focus. The only major drawbacks come in the otherwise superb final movement, where Davis holds back the first two statements of the motto theme, disrupting the line and destroying the built-in dramatic contrast with the concluding largemente treatment of the motto. Also, the broad tempo of the conclusion is not quite in the BSO's bones—the playing is not quite of one mind.

The Second Symphony may seem a bit casual in Davis' hands to those accustomed to the icily intense grandeur of Szell's classic Concertgebouw recording also on Philips. As with the First, Davis takes few liberties; tempo changes are very minor modifications of the basic pulse, with none of the passionate accelerandos or rallentandos of Bernstein or Barbirolli. But by the time Davis reaches the final three pages, he has imperceptively broadened into a tempo of extraordinary power, with the brass pealing out majestically over the solid underpinning of the glorious BSO strings.

Both recordings show occasional signs of haste: some less-than-sharp ffz attacks in the opening movement of the First, scrappy strings at one bar after letter F in the final movement, a sneeze just after the return of the allegro tempo at letter K, and a couple of bad splices; the Second contains a surprising number of almost-buried coughs. But these trifles should hardly discourage anyone from hearing Davis' strongly characterized interpretations.

SHOWS and SOUNDTRACKS

MIKLOS ROZSA: Miklos Rozsa Conducts His Great Film Music. [The Royal Philharmonic Orchestra, conducted by Miklos Rozsa; Brian Culverhouse, producer; Peter Bown, engineer; recorded in London, England.] Deutsche Grammophon 2584 013.

Performance: Quite enjoyable
Recording: Fits the lushness of the music

Miklos Rozsa has an enviable position among movie composers. He is both respected critically and popular commercially. Although his work spans roughly four decades of movie making, he was the Hollywood composer in the forties. The style and tone of movies in that

period was his. As Christopher Palmer points out in the accompanying liner notes, Rozsa certainly does not have a light touch. There are times in movies like "The Lost Weekend" and "Spellbound" when the music overwhelms the films rather disastrously—making emotional transitions for actors, doing things the images should do, leaving nothing to the imagination.

In fairness to Rozsa, he did not dictate the style, he only embodied it most completely. Interestingly enough, this recording of Rozsa film music only has one cut from "Lost Weekend" to illustrate the original Rozsa sound. Every science fiction film for the next decade overworked the theremin after Rozsa established it as the evocation of emotional disturbance.

Fortunately, there is more to his music than that style. The first side of this DG release is all forties material except the cut from "A Time to Love and a Time to Die." "The Thief of Bagdad" music is brilliant and quite enjoyable, sounding like early William Walton. It is beautifully recorded as well, reproducing splendidly the glistening instrumental detail of the work. Notable, also, is the section from "Naked City," easily the most interesting music on the album and quite unlike most of Rozsa's music in its simplicity and clarity.

Side two turns to Rozsa, the epic composer. "Ben Hur" and "Quo Vadis," two notable Rozsa epic scores, are both regrettably absent here. The epic or spectacular film is a fine genre for Rozsa since the slightly overblown style of such films fits the lushness of Rozsa's music very well. Unfortunately, the selections here aren't very distinctive and tend to blur into one.

All in all, this is a most respectable disc, cleanly recorded with a full-balanced sound. Rozsa, the conductor, acquits himself well, indeed, showing great taste and restraint in his readings of his own music. The album is attractively packaged with notes by the ubiquitous Christopher Palmer and photos from the various films. I hesitate to point out that the photo from "A Double Life" labeled as Ronald Colman and Signe Hasso is not Ms. Hasso but a young Shelley Winters. A parting thought: there is much more Rozsa material of interest to collectors-"Double Indemnity," "The Asphalt Jungle" and "The Red House," just to name a few. How about a second Rozsa album, DG?

-



OF RECORDING

By Robert Angus



The entire six-part series from Modern Recording Magazine.

Reprinted as a specially bound book for only . . . \$3.50

Send for this edition today!

Send check or money order to:

Modern Recording Magazine 14 Vanderventer Ave. Port Washington, N.Y. 11050

MODERN RECORDING

BUY · SELL · TRADE

- PRODUCTS
- EQUIPMENT
- SERVICES

Classified Rates 60c per word

Minimum 10 words. Copy must be received at Modern Recording, 14 Vandervent er Avenue, Port Washington, N.Y. 11050 by the 1st day of the 2nd month prior to cover date (for example, the Dec/Jan issue closes October 1st). Payment must accompany order. Phone numbers count as 1 word. Zip codes are

DISPLAY ADVERTISING \$80.00 per column inch



				ertiser's Inc				
Reader Service #	Advertiser	Page #	Reader Service #	Advertiser	Page #	Reader Service #	Advertiser	Page #
82 84 86 88 90 No # 32 96 92 No # 98 99 97 97 93 91 89 87 85 83 81	Acoustic Control Amcom Ashly Audio Arts Audio Marketing Audio Technica Biamp Biamp BiC BSC Carvin Calif. Switch & Sig. Cerwin Vega Community Light & Sound Crown DBX Dallas Musical DiMarzio Dolby Express Sound Forsythe	57 85 82 20 17 49 8 8 83 19 24 26 94 63 41 28 11 5 Cvr. 2	79 77 77 78 77 71 69 67 No# 66 63 61 59 55 53 51 49 47 45 43 41 39	Gallien Krueger Hammond Ibanez Interface JHD JVC K&L Pro Ken Schaeffer KIK LT Sound Lux Maxell MICA Moriey MXR Norlin Orban Parasound PAIA Peavey Polyfusion Quantum Quilter	22 69 56 94 25 20 90 79 96 15 9 8 80 Cvr. 4 4 192 2 2 24 86 89	37 35 33 31 80 78 76 74 No# No# 72 70 68 No# 66 64 62 60 36 58 58	Recording Institute Recording Supply Russound SAE Sennheiser Sony America Sony Superscope Sound Concepts Sound Workshop Sound Workshop Sound Workshop Tangent Tapeno Teec/Tascam Technics TDK Unicord Unisync Unisync Visync Visyn	93 92 17 12 27 36, 37 Cvr. 3 42 1 84 81 51 7 21 88 23 89 18



CLASSIFIED ADS



A 140-page comprehensive directory listing names, addresses, and phone numbers of every major record company, publishers, booking agents, managers and independent record producers. Also, sample contract forms for each. All for \$4.95. R.I.A., 15 Columbus Circle, New York, N.Y. 10023.

AST: THE PROFESSIONAL SOUND STORE. Full line of Altec, Cerwin-Vega, Crown, Dynaco, Electro-Voice and Telex audio equipment; factory authorized service on most speakers. Large stock of Altec diaphragms. AST, 281 Church St., New York, N.Y. 10013. (212) 226-7781.

THE INFORMATIVE SOUND People. Specialists in \$10k-\$20k studio packages and professional P.A. JBL, Altec, CL&S, Gauss, Electro-Voice, Beyer, AKG, Shure, Sennheiser, Malatchi, Yamaha, Revox, Otari, Ampex, many more. Call, write or come in. DIMENSION FIVE SOUND CO., 24 North 3rd Street, Womelsdorf, Pa. 19567. (215) 589-5312 / Philadelphia: 100 North 17th Street, third floor, 19103 (215) 568-1545.

Tascam, Teac, Sound Workshop, Nakamichi, Otari, dbx, MXR, Dynaco, ADS, Eventide, EV, Shure, Maxell, Ampex, AKG Pro, Beyer, UREI, Stax, Sennheiser, Tapco, BGW and more! Send for price quotes. ZIMET PRO AUDIO, Dept. MR, 1038 Northern Blvd., Roslyn, N.Y. 11576

If you have an 8 or 16 track studio, and are interested in becoming a licensed representative for R.I.A.'s Modern Recording Techniques courses, call or write: Mr. P. Gallo, R.I.A., 15 Columbus Circle, New York, N.Y. 10023 (212) 582-3680. A Large profit potential with low operating costs.

WASHINGTON, OREGON, B.C.—Professional and semi-pro audio equipment now available in Seattle, Washington. Names like Tascam, DBX, Eventide, Tapco, Teac, BGW, AKG, Oberheim synthesizers and more—all displayed at out new "in-store studio." ELECTRONIC MUSIC BOX COMPANY, 2320 Sixth Ave., Seattle Wash. 98121 (206) 622-6984.

TRACKS! Total recording systems specializing in semi-pro studios. Tascam, Teac, BGW, Neotek, Mic Mix, DBX, Sennheiser, MXR, Shure, Tapco, SAE, and many others. Complete studio packages available. TRACKS, 9520 Forty-Seventh St., Brookfield, III. 60513 (312) 485-0020.

REVOX Modifications: Variable pitch for A77; in-sync for A700; programmer for A77; thirty-inch echo; rack mounts; slow speed 1-7/8; full track. New machines available with or without mods at low cost. All mods professionally performed by Revox trained technicians. Entertainment Sound and Services, Inc., 78 N. Franklin Ave., Hempstead, N.Y. 11550 (516) 538-2220.

TASCAM Studio on demo at BARCLAY RECORDING & ELECTRONICS featuring 80-8, Model 5, Model 1, Model 3, Otari eight-track, Malatchi, Gauss, EMT, Neuman, AKG, Sennheiser, RTR Monitors, Crown power amp, Mic-Mix, UREI limiters, Orban Parametrics, IVIE pocket-sized spectrum analyzers. Free room tuning with purchase. All units in stock and immediate delivery shipping pre-paid, insured, 233 E. Lancaster Ave., Wynnewood, Pa. 19096 (215) 667-3048.

WANTED: Used equipment; sixteen track console; microphones; limiters and equalizers; etc. Dan Alexander, 1345 Grove St., Berkeley, Ca. 94709 (415) 232-7933 (415) 524-9590.

PRICED FOR QUICK SALE: Ampex AG-440B 4-track, \$2,950.00. Also many models of Sound Workshop and dbx equipment in stock, ready for immediate delivery. Contact Michigan's newest audio dealer, Creative Sound, 15240 48th Ave., Coopersville, Mich. 49404 (616) 837-8611.

STAGE/STUDIO/BROADCAST SYSTEMS: AKG, Allison Research, Amber, Amco, Atlas, Auditronics, Beyer, DBX, El-Tech. E.V., Eventide Clockworks, Ivie, JBL, Lexicon, MRL, Mic Mix, MXR, Nagra, Neotek. Neumann, Orban/Parasound, Orange County, Otari, Pultec, Robins, Russco, Scully, Sennheiser, Sescom, Shure, Sony, Soundcraft, Speck, Spectra Sonics, 3-M, Tascam, Technics, White, Urei. Our factory operations produce: flight cases, speaker enclosures, custom wood racks and roll around tape consoles, wiring-switching networks, and custom accessories. Dealer inquiries invited. Contact: Midwest Sound Co., 4346 W. 63rd St., Chicago, III. 60629 (312) 767-7272.

MICROPHONES: SHure SM57CN \$76.00; Shure SM58CN \$91.00; E-V 1776 \$83.00. CMG Sound, Inc. 12266 L Wilkins Ave., Rockville, Md. 20852 (301) 881-2660.

ENGINEER—I've sold my successful small studio in New England. I would like to work in a studio outside the U.S. or in Hawaii, the southwest or deep south. Some investment capital available in right circumstances. Pitt Kinsolving, 70 Turner Hill Rd., New Canaan, Ct. 06840 (203) 966-0765.

A SINGER'S DREAM!



The Thompson vocal Eliminator can actually remove most or all of a solo vocalist from a standard stereo record and yet leave the background music virtually untouched! Not an equalizer! We can prove it works on the phone. Write for a brochure and demo record. Include \$1.00 to cover costs (refundable with order). Write to: L T SOUND, Dept. M8, 1833 Second Avenue, Decatur, GA, 30032 (404)377-9595.

CIRCLE 63 ON READER SERVICE CARD

THE SUPERLATIVE SONY.

THE NEW TC-766-2 HAS THE LOWEST WOW AND FLUTTER OF ANY DECK SONY EVER BUILT.



AN INCREDIBLE 0.018% (WRMS) AT 15 IPS, AND 0.04% (WRMS) AT 7½ IPS. Closed Loop Dual Capstan Tape Drive System. One capstan extends from the motor shaft itself, eliminating intervening gears that can hamper speed accuracy. The other tape drive capstan connects through an extremely steady belt-drive inertia flywheel.

PHASE COMPENSATOR CIRCUIT. The goal of any recording is a "mirror image" of the original signal. Sony's exclusive Phase Compensator Circuit comes closest to achieving this by rectifying phase distortion and producing sound quality virtually identical to the original source.

PROFESSIONAL STUDIO STANDARD VU METERS. Illuminated, calibrated and ultra-clear for the best monitoring possible, are identical in size, shape, color and sensitivity to those on professional consoles.

SYMPHASE RECORDING. Because of Sony's outstanding

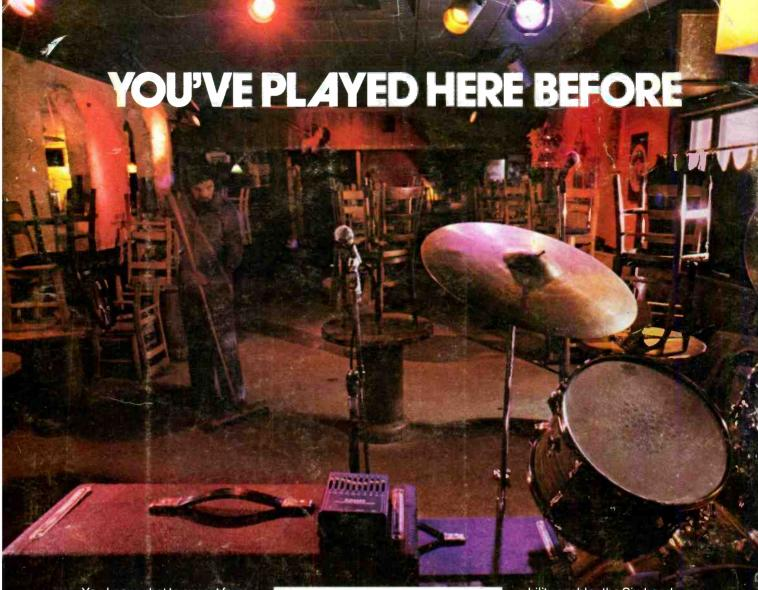
Ferrite & Ferrite Heads, plus the remarkably precise fabrication and alignment of the head gap, recordings retain exact positioning of signal throughout the stereo field. The "location" of individual sounds won't wander. There's no annoying phase shift.

MORE PROFESSIONAL FEATURES. The TC-766-2 has 4 incredibly durable Ferrite & Ferrite heads for 2-track recording and playback, 4-track playback and erase, direct-coupled playback FET amplifier, tlashing Standby Signal, Punch-In Record and solenoid-operated Logic-Controlled Transport Functions to let you move instantly to and from any mode without stopping. Standard equipment: RM-30 full-function remote control unit with record mute and hinged head cover.

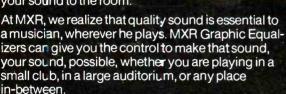
SONY®

SUPERSCOPE.

© 1977 Superscope, Inc. 20525 Nordhoff Street, Chatsworth, CA 91311, Prices and models subject to change without notice. Consult the Yellow Pages for your nearest Superscope dealer. Finished in genuine walnut veneer over plywood side panels.



You know what to expect from brick walls, low ceilings and hard floors. Your bass gets eaten by the drapes and your guitar solo echoes right back at you. The environment of a small club is designed to make it a good place to drink and dance, not necessarily a good place to perform. What you need is the ability to tailor your sound to the room.



Available in either Six or Ten-band ranges, MXR Graphic Equalizers are designed to precisely modify selected frequency ranges in order to compensate for aural discrepancies caused by the acoustical environment.

MXR's Six-band Graphic Equalizer has been designed for modification over the tonal response range (100 Hz—3.2 KHz) and is ideal for use with electric and acoustic guitar, bass and brass. Its overdrive capa-

bility enables the Six-band Graphic Equalizer to selectively distort at any given frequency. The MXR Six-band Graphic Equalizer is battery powered with battery life of up to one year in normal use.

The Ten-band Graphic Equalizer expands the capability of sound control even farther. Ten bands cover the entire frequency spectrum in octave incre-

ments that allow you to specifically boost or diminish the tonality of any part of your performance. Its frequency range (31.2 Hz-16KHz) is sufficient to allow the widest range of application, including; musical instruments such as keyboard and drums as well as PA mains and/or monitor equalization. The MXR Ten-band Graphic Equalizer is AC powered, can handle both low and high impedance signals and is extremely quiet.

Both the Six and Ten-band Equalizers are ruggedly constructed for long-term reliability. So, now you can make any environment a controlled environment with an MXR Graphic Equalizer. To hear the difference for yourself, see your MXR dealer. MXR Innovations, Inc., 277 N. Goodman St., Rochester, N.Y. 14607.



CIRCLE 53 ON READER SERVICE CARD