
REC1 11217 035122 DOUG POMEROY 193 BALTIC ST NY 9999 Pages 134-155



The 2" multi-track for those with a 1 track mind. Value.

When selecting a multi-track, it's easy to get thrown off track. Why pay for technology, for technology's sake? It contributes most where you want it the least. Cost. But for professionals who value their music as much as their money, there's



one recorder that's second to none. The new Mark III Series from Soundcraft.

Heavy Duty Value.


10

A newly developed German cap-

stan motor delivers varispeeds in excess of 45 ips with heavy duty performance. And in video applications, external frequency or voltage controllers easily interface with the Mark III.

Versatile Value.

The headblock is a precision miled, flat wired, self contained unit which simply plugs into place. Therefore, upgrading from 16 to 24 track recording can be accomplished without disturbing any head alignments, saving expensive time.



Extra Value For Nothing Extra.

Another valuable feature is its durable construction and modular

configuration allowing timely and hassle-free maintenance. We've also added new audio channels with low frequency record and replay trim, adjustable phase compensation and

available sync head transformer.

These features, coupled with our optional full function

nine memory autolocator, makes the Mark III the ultimate in appropriate tape technology.

tape technology.
Soundcraft's 760 Mark III Series.
It's everything the 2" professional needs to get back on the right track. At a price that really attracts attention.
Under \$18,000.*

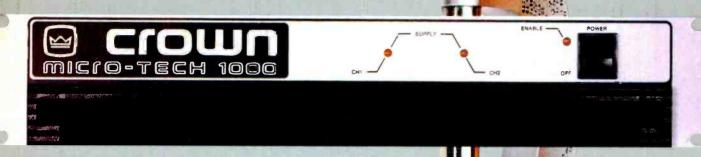
*Suggested retail SCM 762-16B. Other models up to \$24,950.

Soundcraft

Soundcraft Electronics 1517 20th Street, Santa Monica, CA 90404 (213) 453-4591 Telex: 664-923 In Metropolitan N.Y. call (212) 315-0877

Sounderaft Electronics Canada, Inc. 1444 Hymus Blvd., Dorval, Quebec, H9P 1J6 (514) 685-1610 Telex: 05-822582

Soundcraft Electronics Limited 5-8 Great Sutton Street, London, ECIVOBX, England Telephone: 01-251-3631 Telex: 21198



NICRO-TECH-NOL-O-GY

A select few amplifiers on the market today will offer 1000 watts in 3.5 inches of rack space. But do not be enticed by power ratings alone, for power is not the only measure of a successful product.

The Micro-Tech™ series has been in development for over 2 years. We would not consider its introduction until we were certain the final product would match the demanding criteria of the professional tour. With rigorous testing and evaluation, both on the bench and in the field, the Micro-Tech has proven its performance value.

1000 watts of dependable power result from an exhaustive search for excellence and efficiency. CROWN's patented grounded-bridge circuitry, reversible forcedair cocling and patented ODEP (Output Device Emulator Protection) design come wrapped in a 3.5 inch chassis with 33 years of proven dependability behind it.

The precision of Micro-Technology: It was a matter of perfecting the concept before introducing the product.





10.230

— the magazine to exclusively serve the RECORDING STUDIO and CONCERT SOUND industries . . . those whose work involves the engineering and production of commercially marketable product for:

Records and Tape

— Film

Live Performance - Video and Broadcast

— the magazine produced to relate recording $\textbf{ART}\dots$ to recording $\textbf{SCIENCE}\dots$ to recording EQUIPMENT.







Editor MEL LAMBERT

— Consulting Editors —
ROMAN OLEARCZUK . . . Technical Operations
DOUGLAS HOWLAND . . . Broadcast
LARRY BLAKE . . . Film DAVID SCHEIRMAN . . . Live Performance

Art Director HOLLY FERGUSO Production Editor ROBERT TUFFL	Υ
Advertising Manager LAUREL CAS Business Manager V.L. GAFFNE	H
Circulation/Subscription Manager BONI WIS Special Projects RHONDA KOHLE	H







"RECORDING Engineer/Producer" "RECORDING Engineer/Producer"
(ISSN 0034-1673)
is published six times a year by GALLAY
COMMUNICATIONS, INC., 1850 Whitley
Avenue, Hollywood. California 90028. and is
sent to qualified recipients in the United
States. One year (six issues) subscriptions
may be purchased at the following rates:
United States (Surface Mail)\$21.50
United States (First Class)\$23.00
Canada and Mexico \$23.00 Canada and Mexico \$23.00 (Foreign subscriptions payable in U.S. funds only by bank check or money order.







RECORDING Engineer/Producer is not RECORDING Engineer/Producer is not responsible for any claim by any person based on the publication by RECORDING Engineer/ Producer of material submitted for publication.

Material appearing in RECORDING Engineer/Producer may not be reproduced without the written consent of the publisher.

the publisher.







Second Class Postage paid at Los Angeles, California and Additional Post Offices Send address corrections to: RECORDING Engineer/Producer P.O. Box 2449 Hollywood, California 90078 (213) 467-1111

- Contents -

Production Viewpoint — Making the transition from engineer to co-producer/producer . Joe Chiccarelli . . . emphasizing the creative role in the studio, while working with Frank Zappa, Juice Newton, Poco, Red Ryder, Oingo Boingo, Robert Tepper, and many more. page 38

Interviewed by Mel Lambert

Live-Performance Sound — FLYING AN ARENA CONCERT SOUND SYSTEM The TASCO Harwell System on Tour with Judas Priest at the Long Beach Arena

by David Scheirman

page 54

Microphone Evaluations -PERFORMANCE ASSESSMENTS OF STUDIO MICROPHONES Part Two: Additional Stereo Evaluations of 15 Models at the University of Iowa School of Music page 70 by Lowell Cross

After the Mix -DISK MASTERING: THE MISUNDERSTOOD LINK by Bernie Grundman, with Denis Degher

page 86

Music Technology -AN ENGINEER'S GUIDE TO DRUM MACHINES by Quint Randle

page 94

Cassette Duplication — A CRITIQUE OF AUDIO COMPACT CASSETTE HOUSINGS Five Important Parameters to be Considered When Selecting Materials for Tape Duplication by Robert Piselli page 114

AUDIO PRODUCTION FOR BROADCAST – A Special Report -

Producing Audio for NBC Entertainment Promos by Roman Olearczuk

page 134

page 150

FACILITY SPOTLIGHT: Century III Teleproductions Designing and Equipping a new Audio-For-Video **Post-Production Sweetening Studio** by Vin Gizzi

- THE DIRECTORY -

MULTITRACK AND MASTERING TAPE MACHINES, REMOTE CONTROLLERS AND SYNCHRONIZERS

page 156

Equipment Assessment — Yamaha RM2408 Recording and Production Console Reviewed by Peter Butt

page 168

In-Use Operational Assessment — LinnDrum 9000 Digital Drum Machine and Sequencer Reviewed by Bobby Nathan

page 180

 Departments \square Letters — page 8 \square Exposing Audio Mythology. by John Roberts — page 27 \square Industry Forum: Machine Control Standards, by Steve Krampf — page 29 □ News — page 30 \square Industry Inventiveness in the Eighties , by James Riordan —page 32 □ Studio Update —page 108 □ The Final Stage — page 120 □ On The Studio Trail: Neve DSP Digital Consoles at CTS and Tape One, London, by Mel Lambert - page 126 □ New Products -page 184 □ Classified - page 194 □ Advertiser's Index page 198

the Cover —

This month's cover shows the new Audio Sweetening/Mix to Picture post-production facility at Century III Teleproductions, Boston. An article describing the room's design and construction begins on page 150.

VANNELLI ON AMEK

Getting the sound you hear in your head takes time, patience and a little sweat. Having the right console at your fingertips makes life a little

- Ginc Vannalli

Clarity, depth, resonance and full spectrum of sound is what we strive for in our recordings, that's why Gino and I chose AMEK.

- Jae Vanne'li

Joe and Gino Vannelli at their 36X24 AMEK ANGELA Hear it on Gino Vannelli's upcoming album "Black Cars"

Call or write for more information about AMEK's complete line of consoles

In the US: AMEK CONSOLES, INC.
10815 Burbank Boulevard, North Hollywood, CA 91601

Phone (818) 508-978€ • Telex 662526

In Canada: AUDIO CONCEPT

4460 Thibault, Si-Hubert, Qué, Canada J3Y 7T9
Phone (514) 445-2662 ● Telex 05-268728

In the UK: AMEK SYSTEMS & CCNTROLS, LTD.

Islington Mill, James Street, Saltord M3 5HW, England

Phone (061) 834-6747 • Telex €68127

1075 THE YEAR OF 24-TRACK ANALOG



10 YEARS AHEAD OR BEHIND?

Remember 1975? The major studios were scrambling to update to 24-track.

One thousand 24-track machines and 10 years later, the world class studios have chosen the next generation: The Mitsubishi 32-Track Digital Audio Recorder.

The only multitrack with the true competitive edge.

THE X-800 by MITSUBISHI

1005 THE YEAR OF 32-TRACK DIGITAL

DID MITSUBISHI PIONEER DIGITAL



For additional information circle #4

DIGITAL AUDIO STATIONARY HEAD RECORDING?

We pioneered practical digital audio. Complete systems that are simple to use and maintain. With practical features like razor editing and built-in SMPTE tracks. And an error-correction code specifically designed for stationary head recording and ultrareliable performance.

With over 100 Mitsubishi X-80 Digital Audio Stationary Head recorders at the finest broadcast and recording facilities throughout the world, the Mitsubishi Format is the standard.

No one can offer more expertise in Digital Audio Stationary Head Recording technology than Mitsubishi.

Call or write to find out how to join the standard digital audio format. We know because we pioneered it.

YOU BET WE DID.

DIGITAL ENTERTAINMENT CORPORATION

A SUBSIDIARY OF MITSUBISHI ELECTRIC SALES AMERICA, INC.

Headquarters: 87 Sand Pit Road, Danbury, Connecticut 06810, Tel: (203) 743-0000, Telex 703547

- New York City Suite 1530, 555 W 57th Street, New York, NY 10019, Tel: (203) 743-0000
- Nashville. 2200 Hillsboro Road, Nashville, TN 37212, Tel: (615) 298 6613 Los Angeles: 8255
 Beverly Blvd., Hollywood, CA 90048, Tel: (213) 658 6881 Canada (GERR): 363 Adelaide Street
- E., Toronto, Ont. M5A 1N3, Tel: (416) 868 0528



News Letters Views

CONCERT SOUND TRAINING

from: John Allen Lakewood, CA

Having just read David Scheirman's article on Modular Sound Reinforcement, based in Trenton, NJ, [October 1984 issue], I'm impressed with this company's diversification of system designs and industry application.

I live in Los Angeles, which is a far cry from New Jersey. The reason I state this is my interest in the desire I have in finding an apprentice program offered locally, similar to that of Modular's

engineering program.

I hope that R-e/p can suggest a similar apprentice/working program here in the L.A. basin. I am currently pursuing my B.S. degree in broadcast engineering, and would like to merge quality audio with video coverage.

Many thanks for a wonderful publication.

David Scheirman replies:

You're right, John: Los Angeles is a long ways from New Jersey. As far as I know, Modular's apprentice program is unique. However, you are fortunate to live in a geographical region that is literally crawling with individuals who are active in the sound reinforcement field.

Take the time to attend a few liveperformance events in your area, and attempt to discover what individual(s) and firm(s) are handling the live audio. There may not be an apprentice program available in your area per se, but the odds are that an aggressive search on your part for a company that is seeking ambitious, hardworking trainees just may result in a part-time job offer.

I invite responses from Los Angeles area readers who may know of a workstudy program for individuals interested in the type of career which John Allen has targeted.

REGARDING AUTOMATION

from: Doug Dickey, vice-president Solid State Logic Ltd. Oxford, England

I enjoyed your December 1984 double-feature on "Recent Advances in Servo-Controlled Console Automation Systems." Mr. Degher and Mr. Martin write impressively, and the improvements they describe are no doubt welcome news to many in the industry. Along with our congratulations on their achievements, we would like to offer some clarifications.

Both articles refer to "valid complaints with most VCA/tape-based automation," or "problems with most VCA-based systems." Because Solid State Logic is the only manufacturer of a VCA mixing system to be mentioned by name in either article, your readers may gain the mistaken impression that the SSL system suffers from the negative characteristics which both authors attribute to "most" systems using voltage control technology. We owe it to our clients and your readers to correct any such misunderstanding.

Concerning the reference to VCA "problems" including "signal degradation, noise, drift, distortion and grouping inaccuracy," we agree that certain VCAs in poorly designed circuits exhibit one or more of these problems to an objectionable degree. In fact, we acknowledge that the legacy of some earlier VCA-based systems has sometimes made it difficult for the SSL to get a fair hearing. However, when a skeptical engineer, artist or producer does take the time to audition music through an SSL and to become familiar with the system, they seldom come away unimpressed.

The myth that VCA automation inherently yields results that are either "unnatural" or "unmusical" can be laid to rest by simply listening to any of the exemplary recordings produced by some of the industry's most respected engineers and producers using SSL systems exclusively. The typical *R-e/p* reader who listens seriously to recorded music will probably find many of these recordings in their personal collections.

The old stories die hard, and after so many years it gets a little tiresome reading the "valid complaints" about VCAs that could just as honestly be made about many other components in a poorly designed signal path, including transformers, op-amps, capacitors and even meters! The fact is that gifted professionals will always differ in their opinion of what equipment combinations best achieve their concept of the "ultimate" sound. This is just one of those things which makes life interesting and serves to define recording as an art.

On to some of the more specific statements in the two articles. For the record, the SSL system does not exhibit any cumulative update error. As Mr. Degher points out, this is a problem for systems using the audio master for data storage. The SSL Studio Computer is a disk-based system, and maintains frame accuracy throughout unlimited updates and manipulations of the mix data.

I would also like to address Mr. Martin's theory that "In VCA-based systems there are really two faders in each channel" (one "real" and one "imaginary"). This analogy manages to simul-

taneously oversimplify and complicate the issue, which isn't easy to do. Nor is it particularly helpful to anyone trying to understand the real operational differences between the two approaches.

The concept of an "imaginary" fader is completely foreign to the operating philosophy of an SSL. Stated simply, the SSL system employs the fader to control a VCA, offering two basic modes of operation. When the channel is in "Absolute" mode, the computer records the exact levels and changes made by the mixer. When the channel is in "Trim" mode, the engineer uses the fader to trim the previously stored levels.

When a channel is in "Trim," the computer compares the instantaneous values of its stored mix against the physical movements of the fader, and automatically generates an "update" mix which is identical to the stored mix until a fader is moved. When the operator moves a fader, the system adds those adjustments to the stored mix.

In practice, the procedure is both natural and highly useful. Unlike some other systems, there are no read, write or update switches in the SSL system, and there is no need to use dedicated LEDs, meters or video bargraphs to match the "real" fader with the one my friend

Morgan Martin imagines.

There is a single "status" button on each SSL fader panel, which serves multiple functions defined by the system's software. For example, it may be used to request special functions such as track joining during mix edits, and to summon Total Recall displays for controls other than faders and cuts. It also allows the engineer to request special statuses, such as "Preview Absolute," which enables the mixer to listen to a level change on the monitors prior to a cue, and then to effect a precise level jump in the mix data exactly on that cue, eliminating the needing to rewind the tape after identifying the desired relationships.

Solid State Logic has a policy of continually investigating all technologies which might be helpful to our clients. We have researched the features of servo-motors, and have decided that the benefits offered by voltage-control technology outweigh these. Others are free to disagree with our conclusions. It is clearly beneficial for the industry to have a choice — but the real issues can be presented without inventing and then attacking phantoms.

We have always trusted the professional community to make its own judgements based on the overall merits of each approach. If SSL may be allowed its own brief commercial message, I would say only that we have had

... continued on page 12

Worth Its Wait In Gold.

Introducing Harrison's TV-3,

For Harrison Reliability

Sure, Harrison has waited to enter the U.S. broadcast market. When you're a stickler for precise engineering and a perfectionist when it comes to quality performance you've got to take your time to get it right. Get it just right for you.

No Compromises

It can be tough getting the right console to match your specifications. About as easy as fitting a square peg in a round hole, right? Harrison Systems has anticipated your need for versatility. A good deal of time and research goes into our consoles in order to bring you the smartest, most efficient technology and service. We've got the system that fits the size and scope of your needs, whether it be:

■ Teleproduction

 Video Sweetening and Post-Production

■ Video Edit Suite

■ Film Sound

Production

On-Air Broadcasting
 Broadcast Production

■ Broadcast Production

■ Live Sound Reinforcement

Music Recording and Scoring

At Harrison Systems, we give you choices – not excuses or unnecessary fluff. Our systems are designed to bring you long-lasting, clean performance and reliability.

Harrison Puts You In Good Company

Organizations like Swiss Broadcasting and Belgian Radio and Television have believed in the superior quality of Harrison Stereo Broadcast Audio Consoles for years and have chosen Harrison for multiple broadcast installations. Swedish Television has selected 8 TV-3 consoles and has committed to several more. This year's Winter Olympics in Yugoslavia received the main audio feed from a TV-3.

At Last

At Harrison, we take the time to listen to your needs. We design our consoles with the flexibility to fit your operation. And although our standards may be high for our consoles—our prices are very, very reasonable. We think you'll find it's been worth the wait – in golden, Harrison-true performance. Call us for a demonstration and see for yourself.

For Harrison Innovation

PRO-7 and TV-4, the broadcast consoles you've been waiting for:

TV-3 For large scale TV audio, remote production, studio production, post-production and

remote production, studio production, post-production and sweetening Adapts to wide range of tasks Available in a variety of configurations for customization Plus many options.



PRO-7 Designed for comprehensive use in broadcast, live sound, motion picture teleproduction ■ Two major configura-

tions
Simple to operate
Cost-effective Independent mix decision capability
Long-term performance achieved through thickfilm laser-trimmed resistor networks
Plus many options.

TV-4 For medium scale on-air production, remote production, studio production, sweetening and post-production ■ Three major, simplified configurations ■ Easy to install ■ Highspeed, low noise, low distortion amplifiers allow for best possible electronic performance ■ Plus many options.

Harrison's new VSI Fader Section, which allows for simultaneous interface with automation and video editor/switcher, is available for TV-4 and PRO-7 consoles.

Why wait any longer? Call or write Harrison Systems, Inc., P.O. Box 22964, Nashville, TN 37202; (615) 834-1184, Telex 555133.







Tracking Sting down to his lunchtime retreat within the maze of Shepperton Studios, where he's currently filming 'The Bride', proved to be less difficult than I'd feared.

I simply followed the long trail of glitter which led to the control room of the recording studio where he's doubling as producer for a new band called 'A Bigger Splash'.

My initial belief that Sting had succumbed to an early seventies fashion kick was dispensed only when I learnt that he'd just been filming a glitter party scene for the movie – a romantic version of the Frankenstein story said to be more in keeping with Mary Shelly's original story than the Karloffian video nasties we're all familiar with.

And there he was, lounging against the control room wall clutching a Fender bass and looking only slightly 18th century in ruffle-necked shirt, brocade waistcoat and riding breeches. His assistant Danny was despatched to make some tea.

Sting bought his Synclavier just six months ago, and like a good novel he's hardly been able to put it down since. His enthusiasm for it is impressive – a combination of reverence for its technical achievement and childlike amazement at the creative possibilities he's still discovering. Ask him to sum up its potential impact on music making and he'll come up with a modest comment such as:

"It's as radical and important an invention as the piano was centuries ago." And so, on to the first question.

MITCHELL: "What was it that first made you think this might be the machine for you?"

STING: "It was a sort of dream of mine, when I first started to actually write music down on a stave – you know it's impossible to read after half an hour – that it would be great if everything you played on a keyboard immediately transmitted into notation. I was sure one day someone would invent it. And one day I was looking at some roadie's magazine in America – and there it was! The Synclavier did it.

I was totally over the moon and it was only then that I got to find out about all the rest of the functions of this amazing machine. And it's great fun, it really is.

Now its kind of taken over my life. It takes a lot of technical application which I think is fun, because it's about learning something totally new, but there's no way you can use it the day you get it."

"It's as radical and important an invention as the piano was centuries ago"

MITCHELL: Between hurriedly gulped mouthfuls of salad – he went on to explain that he'd become very disillusioned with synthesisers and synthesiser bands "because they all sound exactly the same," and because he was inspired to write music by the sound an instrument makes, he was always trying new instruments, and that the synthesiser element of the Synclavier had "this wonderful range of warm, organic, rich sound which makes me want to play with it."

And with the computer, he says, you have a system which allows you "to compose beyond the limitations of your physical skill – in fact beyond the limitations of anyone's physical skill."

STING: "Another thing is that I've never worked with an orchestra before it would be a very expensive experiment for anyone to hire an orchestra for the day

to see what happened. But with the Synclavier I have an orchestra at my fingertips."

MITCHELL: If that sounds a mite indulgent, then don't think Sting isn't aware of it. He knows devices like the Synclavier are often branded as rich men's toys but the integral facilities and the constant updating process initiated by the Synclavier's designers convinced him that it would be a very sound investment.

STING: "It's almost the <u>responsibility</u> of those with enough bucks to invest in this kind of thing. It's like, the only people who could afford orchestras in the days of Mozart and Beethoven were the crown princes of Europe. And us rockstars 'ave taken over from that. I see myself as a kind of Medici of the Arts in the 1980's – know what I mean?" (ha-ha)

"One interesting feature of the Synclavier is that it translates tempo to frame time"

MITCHELL: "Has your experience with the Synclavier turned you on to computing generally?"

STING: "No – I'm not really into home economics!"

MITCHELL: "You don't feel the need to have a machine

MITCHELL: "You don't feel the need to have a machine that'll address a lot of envelopes for you?"

STING: "No, I've got Danny to do that!"

MITCHELL: "Can you use the computer for anything else?"

STING: "Well there's a floppy disc floating around somewhere, so you could do your accounts on it, in between scoring something."

MITCHELL: Stifling an inclination to say what a good idea it was to have a musical instrument that can tell you how much you've got left in the bank after you've paid for it, I moved on instead to raise with Sting one of the criticisms which is sometimes voiced against the Synclavier – its restriction, on the digital sampling side, to monophonic sampling.

STING: "Yes, monophonic sampling. That might be a temporary disadvantage but polyphonic sampling is only a short time away. In the meantime, if you want, er, a chord of milk bottles breaking or something, you can do it with a tape machine."

MITCHELL: "One application of the Synclavier that's bound to appeal to a man with tandem careers as an actor and musician is in the creation of film scores. Had that opportunity presented itself yet?"

STING: "Well I've been asked to do the music for this film. And one interesting feature of the Synclavier is that it translates tempo to frame time. You could have written a piece of music that lasted 30 seconds to fit a scene exactly, then the director says he's gonna cut a bit or add a bit to it, and you're stumped. What do you do? You either cut a bit off the music or re-record it. But with the Synclavier you just punch the relevant keys and the music is translated through frame time into the right length, either shortening minutely each note or lengthening it. And that is... outrageous!

I also like the idea that I can play something on the keyboard, record it on the memory recorder then translate it to screen editor so it comes up as computer language, and then you can perfect it. Using the integral recorder is so quick, you can try out things with different voices so quickly. And once polyphonic sampling comes in, you won't need a studio at all, you'll just need a Synclavier. You'll be able to make a record without using tape."

MITCHELL: Not surprisingly, Sting has no qualms at all about using the device on stage with the Police – he thinks it will be great fun. But I wondered if he'd embarked on a sampling programme, perhaps walking around Hampstead or jogging to the studio each morning, to equip himself with new and unique sounds for that purpose.

STING: "I haven't had that much time, to be honest. I'm quite interested in things I haven't got around the house, like timpani, cymbals or a snare drum. You can just hire them for the day, mess around with them and you've got the full range of what they can do at your fingertips."

MITCHELL: "Do you have the Synclavier in a music room at home?"

STING: "No, I have it in my bedroom. As I crawl out of bed in the morning, I turn it on, I plonk away, and if I hit a good chord, I carry on, and if I don't... I have breakfast.

Actually we haven't talked about the resynthesis angle, which is quite new. It basically records a sound and it comes out as a spectral display, a wave form. You can increase the intensity of it and copy it. You can do as many as 54 sections of that wave, so resynthesis is actually very, very close... and as a learning device, it's a wonderful way of finding out how sound is constructed. I haven't written any music lately, I've just been doing spectral displays!"

MITCHELL: "But getting back to your disillusionment with synthesiser music because it 'all sounds the same', don't you think there's evidence that exactly the same thing is happening even with these sophisticated sampling devices? Isn't everyone using them to make the same kind of records at the moment?"

"You can compose beyond the limitations of your physical skill-in fact beyond anyone's physical skill"

STING: "That's really where you have to bring back the human element. When the electric guitar was invented you had the same sort of thing – Oh God, everybody's going to sound the same. So you wait for the Bert Weedons to come along and show the way. You can't replace human beings. It's just gonna be different.

At the moment anybody can do it. Everybody thinks they can make a David Bowie record. It's time something new happened and that's why someone is going to have to take it somewhere else."

MITCHELL: "That's got a lot to do with current record industry attitudes – they 'sign up some haircuts and get a producer in to do the rest' syndrome."

STING: "Listen, I was signed up on the strength of my haircut. I mean, let's call a spade a spade."


MITCHELL: "I know, but you had other qualities as

STING: "Tight trousers."

For more information or a personal demonstration, please call New England Digital or one of our authorized distributors:

New England Digital White River Jct. VT 802/295-5800 Los Angeles New England Digital 213 651-4016 New York Digital Sound Inc 212 977-4510





no problem in placing SSL systems in hundreds of facilities around the world on the basis of merit.

One final point: Mr. Degher's article states that the Massenburg system can 'read data recorded on the NECAM or Solid State Logic automation systems." This statement requires some elaboration and some caution.

As I understand it, GML has accessed the portion of the SSL disk where we store fader and mute data, and has developed a scheme for "translating" that data into a form which their system can use. I am told that this feature was developed at one of their client's request.

While touting the cause of compatibility between mix systems of various manufacture, it is unfortunate that GML have chosed to proceed on this matter without so much as a word to SSL, much less any technical discussions between their programmers and ours. It is instructive to note that GML's announced data transfer process is a one-way system, and that data generated by their system remains incompatible with the SSL and other systems currently in use.

George Massenburg assures me that his process works, and I take him at his word. However, SSL is not prepared to recommend a transfer process that we know nothing about, and we cannot speculate as to the value of raw SSL data operating in any system other than that for which it was intended.

Morgan Martin, regional manager, Rupert Neve, Incorporated, replies:

I am pleased that Doug enjoyed my article on NECAM 96. I, in turn, found his letter to R-e/p interesting, and wish to respond to those comments which relate to my article.

When NECAM was developed nine years ago, our intent was to avoid VCAs and their attendant problems. True, VCAs have come a long way since then - our own VCA circuits will attest to this - but VCAs do not match the sonic performance of the NECAM conductiveplastic track.

As to my analogy concerning Real and Imaginary faders, I stand by it. To explain a bit, first consider the "Absolute" and "Trim" modes referred to by Doug. Operation in these modes is identical to the "Normal" and "Relative" modes introduced on NECAM faders at their inception nine years ago. They are both useful modes, as SSL must have realized when they designed their system later on. However, the NECAM moving-fader system is significantly more user friendly in several ways that Doug didn't mention.

Now to explain Real and Imaginary faders, let's look at Relative. On NECAM when you make a relative change, you do it by moving the fader to produce the offset desired. Subsequent moves by the fader under NECAM control reflect this offset. And since there is only one fader, the Real one, you always know how

much room you've got to the top or bottom of the scale. Neat and simple.

In VCA non-moving fader systems, the situation is different. If you want to make a relative change, you move your Real fader to produce a change in voltage (not a change in the audio level directly). This voltage is combined with that coming from the computer's Imaginary fader to finally tell the VCA exactly what the level is to be. Note that you don't see this actual level on the Real fader scale — all you know is how much you have moved your fader by. Not so neat, I'd say.

Now, to be fair, there are any number of approaches that manufacturers of VCA non-moving fader systems have devised to take care of this and other problems inherent in VCA non-moving fader systems. But all of them fall short of the simplicity and power of the approach taken with the NECAM moving-fader automation.

By the way, for those who prefer centralized group master without VCAs, remember that this option is possible with NECAM 96.

And if I might also be allowed a commercial message, I would like to point out that Neve has literally thousands of consoles in facilities worldwide, with hundreds of NECAM systems in use.

On to other matters. I would like to make a couple of comments regarding my article on NECAM 96. The new Neve flat-belt fader was said to travel from

QUIET ... PROGRAM EQUALIZATION

L-C ACTIVE 2 Channel Octave Band **Graphic Equalizer** 4100A

The model 4100A features Active, Inductor-Capacitor (L-C) Tuned Filters. The resonant frequency of each filter is derived PASSIVELY by a Tuned L-C Pair. This drastically reduces the number of active devices necessary to build a Ten Band Graphic Equalizer. Only seven operational amplifiers are in each channel's signal path: THREE in the differential amplifier input: TWO for filter summation; ONE for input level control; ONE for the output buffer. The result . . . the LOWEST "Worst Case" NOISE of any graphic equalizer in the industry ... -90dBv. or better.

THE WHITE INSTRUMENTS ADVANTAGE-CRAFTSMANSHIP

- · Hand Tuned Filters
- · Brushed, Painted Aluminum Chassis
- Captive, Threaded Fasteners—No Sheet Metal Screws
- Integrated Circuits in Sockets
- Glass Epoxy Circuit Boards—Well Supported
- High Grade Components
- Highest degree of Calibration in the Industry
- 100% Quality Control Throughout the Manufacturing Process
- Instant Above and Beyond the Call of Duty Response to Field Problems.





instruments, inc.

P.O. Box 698 Austin, Texas 78767 512/892-0752 **TELEX 776 409 WHITE INST AUS**



"WOW!"

When the boys from the engineering department walked in with their newest creation, we said: "Nice looking box. What is it?"

"This," they said proudly, "is our new MSP-126 Multi-Tap Stereo Processor. It's a stereo-tapped digital delay line with a 20kHz bandwidth, eight pre-programmed processing modes, and . . ."

"Hold the engineering jargon," we said. "Just tell us what this gizmo does."

"Oh, no problem," they said. "Basically, the MSP-126 is a signal processor that creates a whole range of interesting effects. To begin with, it produces really great balanced stereo with flat response from any kind of program material. And it also creates other kinds of effects—some of which are subtle, dramatic, or even bizarre. It's easy to fine-tune the effects you get, too. For each of the eight effects modes, there are 16 delay parameter setups and 16 amplitude variations. Okay?"

We tried to look enthusiastic. "Well, maybe it would help if you could just give us a few examples of these effects," we said.

"Good idea," they said. "One of the neat things the unit does is produce forward and backward discrete repetitions. Then there's a traditional 'comb filter' stereo synthesis. And delay-based panning. And binaural image processing for Walkman applications. And delay clusters. And concert hall early reflections."

"That's better," we said. "We've probably got enough to do a pretty good ad for you. Before we go, though, you probably ought to run us through a quick demo. That might help if we get stuck for the right word to describe what the effects sound like."

"Sure," they said. "Hope you like what you hear."

So we listened. Then we walked over to the typewriter, rolled in a blank sheet of paper, and typed a headline that seemed to say it all:

"WOW!"

If you'd like to see why we're so excited about the MSP-126, ask your nearest Ursa Major dealer for a hands-on demonstration. It's an astonishing experience.

MSP-126 STEREO PROCESSOR



URSA MAJOR, Inc.

Box 28, Boston, MA 02258 USA • Telephone (617) 924-7697 Telex: 921405 URSAMAJOR BELM

Why do the world's leading studios turn to Solid State Logic?

Every day, music of all kinds is being made on this planet. And every week, another studio somewhere in the world switches on their new SL 4000 E to record it. When so many different people agree, there has to be a reason.

Perhaps it's that Solid State Logic lets them hear the sounds and the silences that were missing before. Through short, clean signal paths that add nothing to the source unless the engineer or producer so desire.

Yet when the desire strikes, the SL 4000 E responds with musical precision and a tremendous range of creative power. Only SSL provides the easy flexibility that invites each engineer to shape the console to suit their personal style. And the natural transparency that allows each instrument to speak its distinctive voice.

From the studios of China Records in Beijing to the famed broadcast concert halls of the BBC Symphony Orchestras, Solid State Logic sets the standard for audio integrity. Study the charts. Ask the producers. You'll find SSL at the top in rock and pop, country and western, rhythm and blues, jazz and dance. The world of music turns to SSL. Because, purely and simply, SSL delivers the musicians' intent.

The Art of Technology

It's one thing to build a collection of audio electronics into a big box. It is quite another to create high technology for the recording musician. In every detail, the SL 4000 E Series supports your artistry with the experience and awareness of the world's leading console design group.

In every channel, SSL presents the tools required to perfect your sound. Superb four band parametric equalisation and filters. Versatile compressor/limiters. Noise gates, Expanders. And virtually unlimited possibilities. Because the SL 4000 E Series not only helps you shape the sound, it lets you structure the signal flow itself.

more than two dozen useful variations within each module. Six master statuses, 32 Output Groups and SSL's unique patchfree audio subgrouping direct the audio paths throughout the desk to serve your individual requirements and preferences.

Pushbutton signal processor routing provides

Making Life Easier

To give the artist and engineer complete freedom to explore these new potentials, SSL invented Total RecallTM. At the end of each session, Total Recall scans every knob and button on all Input/Output modules. Then, in less time than most people take to find a pen that works, it creates a permanent and portable record of these settings on floppy disk. Which means that you can stroll into any SSL Total Recall control room anywhere in the world and recreate last week's monitor and cue mix. or last year's incredibly complicated but not quite final version.

Control accuracy is within a quarter of a dB! Best of all, Solid State Logic has accomplished this without affecting the audio path. Providing a dynamic range and bandwidth that comfortably exceed the performance of the best 16 bit digital converters and recorders.

A Comprehensive
System

Total Recall is just one aspect of the SL 4000 E Series Master
Studio System, an integrated range of hardware and software components designed to make even the most elaborate productions more humanly manageable. Practical innovations such as the SSL Studio Computer provide the world's most versatile mixing automation. The SSL Integral Synchroniser and Master Transport Selector offer computer-assisted control of up to five audio or video transports in perfect lock.



Other system elements include events control, programmable equalisation, and a variety of mainframe and metering options to suit many different requirements and budgets.

Whatever your initial specification, all SSL systems are designed so that economical upgrades can be performed on site as your business grows and diversifies. This policy is supported by continuous software development that enables SSL studios to keep pace with an increasingly inventive clientele.

We can build an SL 4000 E Series Master Studio System for your control room in about three months. We'll be happy to assist with your technical and financial planning. We'll provide expert help with installation and training. And we'll back you up with prompt parts support and worldwide field service.

When it comes to keeping a studio booked, nothing is quite so effective as giving your clients the sound they want. And that's where SSL can help the most. Please telephone or write for further details.

Solid State Logic

Oxford

Solid State Logic Ltd Stonesheld • Oxford England • OXT 2PQ Tel (209/389) 8282 Fax (209/389) 8227 Tlx: \$37400 SSL OXG New York •

Solid State Logic Inc 200 West 57th Street New York • NY 10019 Tel (212) 315-1111 Fax: (212) 315-0251 Los Angeles

Solid State Logic Inc 6255 Sunset Boulevard Los Angeles • CA 90028 Tel. (213) 463-4444 Fax. (213) 463-6568 - continued from page 12 . .

top to bottom in about 500 milliseconds, at its fastest; actually, the figure is about 150 milliseconds. Also, the Editor's knife cut one important point. Mixing with NECAM 96 can be simple as 1, 2, 3. #1: Put up a tape; #2: Put in a disk; #3: Push the Start key. You're off! Mixing with NECAM 96 is totally transparent. You don't have to use labels, cue and the like. You just mix.

Second, regarding the excellent article on the GML system, I have three comments. First, NECAM allows use of fader and mute groups without timecode or disks or, for that matter, tape. Unlike GML, with NECAM you can have any number of groups, not just eight. Second, I would caution NECAM I and II users to take care in attempting to use their disks on the GML system. GML developed their conversion program without the knowledge and help of Neve. I have discussed this matter after the fact with GML, and must report that the conversion produces poor results. Third, NECAM 96 will operate both in the Slave and Master modes. In Master mode, the deck may be controlled by NECAM, or any other control (tape remote, the deck's own controls, etc.) at any time. In Slave, NECAM doesn't attempt to control the deck. Thus we provide either mode to the operator.

Also, it is with pleasure that I have read the interview [in the same issue] with Bob Clearmountain. One small correction I would suggest involves a comment Bob made about it being impossible to trim levels on the NECAM as you can with a VCA automation system. As I noted above, all NECAM faders, past and present, allow just the kinds of "relative ride" that Bob spoke of. All you do it flip the fader switch to "R" for Relative, and make the relative adjustment as you like.

Thanks for this opportunity to comment. As always, I'm happy to discuss this fun subject with anyone who cares to call.

George Massenburg, GML, Inc., replies:

Allow me to address Doug Dickey first as a designer. Then I have a few thoughts as either a recording engineer or an artist, depending on one's aesthetics, or sales, or both.

I agree with Doug; it is tiresome if not boring to hear of more complaints about VCAs. Rather than add to the endless VCA dialog, GML shall continue to respond to specific user needs and requests. It appears that SSL is of this same mind, as they have been looking at servo-motors for some time now. I leave the reader to speculate on exactly how they will be put to use.

GML has an open posture on its many developments. We have demonstrated our system to a great many people, including Mr. Dickey himself. Our systems accurately and regularly convert SSL data, assuming that one enters the SSL group assignments; SSL has neglected to provide for recalling this in

their software. It is important to note that our various conversion software tools were written solely in response to customer demand. SSL conversion was intended as a tool rather than a provocation.

After much research on various SSL consoles and many mixes, we have found that SSL stores fader data in 8-bit format, dB-linear (we store 10-bit dB-linear). We convert this faithfully and would be more than happy to show anyone our research data.

When we are requested to write software to convert from GML format to SSL format, we will do so expeditiously.

Now, as an engineer.

I can only add that I have made recordings on a great many consoles in the 21 odd years I have been chasing down the chimera. I honestly have no ultimate conclusions as to what electronics guarantee a great recording, and I don't trust that anyone else does, either. GML or SSL automation has made the time I spend in the control room far more productive. Just this summer I did the Philip Bailey/Phil Collins record on SSL and GML consoles; I moved SSL data to a GML console to mix two tunes. It works. Record's doing fine, thank you very much.

I think that it would be helpful to expand this concept — to move between consoles and facilities in the course of doing a record.

I can only hope that I can interest various parties to respond to my recent request for participation in an industry-wide automation seminar to be held at the Anaheim AES Convention in May. I have recently the assurances that SSL shall themselves participate.

Editor's note: The following letter arrived at R-e/p after the previous correspondence had been received. Its author is not connected in any way with either Neve or GML.

SERVO-FADER AUTOMATION

from: Michael J. Frenke Independent recording engineer

Los Angeles, CA

The December 1984 article on the GML Automation System, by Denis Degher was, in my opinion, a bit too brief compared to the article on Neve NECAM 96. It was knowledgeable reading, no doubt, yet short due to space con-

Photographic Credits and Corrections

On the opening page to "Sound for the Olympics," published in the December 1984 issue, we omitted the credit for the color photograph by Greg Morton; also, photography for the GML article was by Kathy Cotter. More seriously, we inadvertently identified the right-hand photograph on the opening page to "Nashville in the Eighties," as being Treasure Isle Studio. In fact, the photograph shows the interior of Music Mill—Editor.

siderations. Morgan Martin's article on the NECAM 96 system was also very knowledgeable, and extremely descriptive; from reading the article I actually feel that I "know" the NECAM 96 System, even though I've never used it. In an attempt at balancing the amount of information provided in both pieces, I feel justified in wanting to make (nontechnical) creative types, like myself, aware of the advantages of the GML Automation System.

As an engineer, I have experienced all types of systems (VCA-based, tape-based, moving fader, etc.) courtesy of MCI, SSL and GML; no slouches by any standards. But the amazing speed and accuracy of the GML system [installed at Conway Recorders, Hollywood] absolutely floored me. Considering the fact that I have really had no prior "computer" experience besides console automation systems, I got around that old Motorola like I really knew what I was doing. The fellows in R&D at GML did an amazing job of interfacing man with machine.

The system's main configuration is a "read mode" — pure genius from a simplicity point of view. The console (and individual channels) can be shuttled back and forth between several configurations, which allows for easy updates, punches, groups, etc. The speed of the "punch" is really mind blowing. All information is kept on-board the console, and constantly updated; no need to keep 50 mixes, because information data is kept in memory until you decide to actually go to hard disk.

The system is also idiot-proof — there is no way to wipe someone else's information because each session/client/song is clued from your personal name and password.

I've never felt so strongly about a product to write to a publication or manufacturer, but for the engineer who has yet to experience the GML Automation System, "you're not going to believe it." My special thank to Buddy Brundo at Conway for the experience, and GML for the "expertise."

QUANTEC ROOM SIMULATOR

from: Bob Hodas Sausalito, CA

I feel that I must make an addition to my Quantec Room Simulator review, published in the December 1984 issue of R-e/p. Marshall Electronic is no longer the QRS distributor in the U.S. [Distribution is now being handled by Europa Technologies, Venice, CA. Telephone (213) 392-4985 - Editor. As such, Marshall's upgrades and band selection of several analog and digital components for precision, matching, and sonic purity will no longer be performed as described in paragraph 3 of my article. The QC-3 Software Control Program for the Apple II will still be available direct from Marshall; versions for the Apple Macintosh and IBM PC are currently being developed.

Everyone Says They're Better — We Prove It!



- Time Delay
- Reverberation
- Crossovers
- Tape Noise Reduction
 Parametric EQ
- Compressor / Limiters
- Expanders
- Spectrum Analyzers

Before you purchase another piece of signal processing gear for Studio or Performance use, you would be Wise to listen to our Demo Album. Instead of merely "Saying" we're Better, we Prove it in side by side comparisons with the competition. You really can pay Less and get a Better product through our factory direct sales!

We're out to set new standards for Quality and Performance as well as dollar value. We want you to choose us for our Quality more than our Prices. Our 15 day Satisfaction Guarantee and Two Year Warranty on our Crossovers, Time Delays, Reverberation, Compressor/Limiters, Expanders, Parametric EQ, and Tape Noise Reduction, allow you to purchase with Confidence.

The Demo Album is both fun and Educational. Examples are drawn from the master tapes of Top 40 Hits and show some of the most sophisticated effects ever devised. You will hear our phenomenal MICROPLATE® Reverb with over 18 KHz bandwidth in side by side comparisons with the \$7,000 EMT® Plate on percussion and vocals. No other spring reverb would dare attempt such a comparison! The cost is incredible too, under \$600 mono and \$1,200 in stereo!

Write or call for a free 24 page Brochure and Demo Album. LT Sound, Dept.RP-1, P.O. Box 338, Stone Mountain, GA 30086 TOLL FREE: 1-800-241-3005 - Ext. 9 In Georgia: (404) 493-1258

Just The Right Mix

601R"/701R"/R6M" RACK MOUNT MIXERS

Peavey introduces the **R Series**, a professional line of Rack Mount Mixers capable of providing the musician and sound technician with performance levels that most console-type mixers costing twice the price cannot achieve.

No longer does the industry standard of 19" dictate what you get in terms of features and price. The 601R, 701R and R6M offer

versatility and choice... whether it be monaural or stereo configuration, 3 or 4 band equalization, balanced inputs, RIAA capability, outfront mixing, monitor mixing, specialized mixing such as keyboards, drums, etc. and even four track recording.

For the complete run down, write for our new Monitor magazine or contact your nearest authorized Peavey Dealer.



Some thoughts on building a better piano.

"We let machines do what machines do best, and people do what they do best. It's as simple as that. And it's made all the difference in the world."

Joe Kennedy, Quality Control Manager

Joe Kennedy's story is the Baldwin piano story. Joe joined us in 1940 at our Cincinnati plant. Today he's personally responsible for every Baldwin that comes off the line at our newest facility in Trumann, Arkansas.

And just as Joe's role has evolved, so has the way we do things at Baldwin. Nothing represents that more than our state-of-the-art plant in Trumann. This is where we feel we've finally achieved that elusive balance between man and machine.

Under aggressive new ownership, Baldwin has transformed the quality of its products from what has traditionally been termed "very good," to distinctly superior. Not only has the product improved in tonal quality, but it has also been refined and redesigned in terms of cabinet appearance, interior cosmetics, workmanship, raw materials and engineering.

In other words, there's been a complete rededication to the Baldwin heritage of quality: and a commitment to an even greater future.

Representative of this new spirit is

the major investment we've made in automated technology. This automation gives us the tooling that allows precision duplication of parts, so that each critical relationship is aligned, measured and set exactly to ensure quality that is unequaled in the industry.

The immediate benefit of this investment is the cost savings we're able to pass on to our customers. But there's another advantage automation gives us. It allows our people to do what people do best. To regulate key action or handfinish fine wood cabinets, while the machines do what machines do best.


With nine factories, more than 1.4 million square feet of plant space, and over 500 dealers,

Baldwin is America's single largest piano manufacturer.

But after all is said and done with technology and statistics, the Baldwin story is one of people. People like Joe Kennedy who have devoted their careers to making what D.H.

Baldwin dreamed of 123 years ago: "The best pianos at the best price."

So Joe Kennedy is right. Machines and people working together *are* making all the difference in the world.



"I learned 'Petrushka' on a Baldwin, and composed 'West Side Story' on a Baldwin. I have a Baldwin in my studio and play one just about everywhere I go. I guess you could say Baldwin is my piano."

Leonard Bernstein, Composer, Conductor, and Pianist

The choice of an instrument by a distinguished pianist, composer or conductor is a very personal decision. It's a choice based on professional experience, and as such represents the highest tribute an artist can pay to an instrument. This is not a commercial endorsement, it's a reflection of individual taste, because no performer in the world can afford to entrust his or her career to an instrument that doesn't meet their highest personal standards.

That's why Ba dwin takes so much pride in being the expressed and continued preference of such a celebrated group of renowned musicians. It is the single greatest testimonial that can be made in support of the principles that guide all of us at Balcwin to build the very finest pianos possible.

What is especially gratifying is that the entire spectrum of the international music community is represented by the classical, jazz

and popular pianists, conductors, composers, educators, vocalists and orchestras who request Baldwin for performance, practice and pleasure.

It's a remarkable list that's as rich in variety as it is in talent. To name only a few: Aaron Copland, Jorge Bolet, Dave Brisbeck, Billy Joel. Zubin Mehta, Marian McPartland, André Previn, Liberace, George Shearing, Ronnie Milsap. Burt Bacharach and John Williams.

But our story doesn't end on the stage. Because these artists are continually involved in the critical evaluations of our designs—being asked to judge tone quality, touch, repetition, volume of sound and other crucial factors. This regular judging by artists makes a substantial contribution to the improvement of every Baldwin made, whether it be for the Metropolitan Opera or Mister Rogers' Neighborhood.



"After a week of Pink Floyd in here, only the Baldwin is still in tune."

Rick Hart, Engineer, Producers One, Hollywood

In a recording studio only one thing is asked of an instrument. It's sound. Irrespective of brand names, that's the bottom line. But it has to be reliable sound.

If you have to tune an instrument during a session, you're losing time. And in the recording business, that means money.

That's why Baldwin has the reputation it does with both engineers and session players. Baldwin hangs in there long after the others have folded and gone home.

What makes Baldwin so stable and tunable day after day, year after year? One reason is the 41-ply pinblock in our grands. It's the pinblock that's ultimately responsible for tuning stability. So the more laminations, the more stable the piano. By comparison, a popular competitive

grand piano has a 5-ply pinblock. So just how long will *our* pinblock last? We honestly can't tell you since, to our knowledge, we've *never* had a 41-ply pinblock fail.

More reasons for our growing studio reputation are our patented strings and treble termination bars which give Baldwins such rich bass notes and clear highs. We use only the finest maple hardwood for the inner rim so the sound is reflected back onto the soundboard for better volume and sustain qualities.

Not surprisingly, those are also some of the same reasons Baldwins sometimes cost a little more. But when you get down to it, what do you really want in your studio? A delicate instrument that has to be pampered, or one that can't wait for Pink Floyd to come back next week?



"If over the years I've learned one thing about pianos, it's that the original purchase price rarely bears any relationship to the final cost."

Tommie Pardue, Music Education Consultant, Memphis City Schools

As funding for music education becomes an increasingly critical factor in school budgets, lower-priced pianos naturally become more attractive. But as is true of so many other major long-term investments, the original purchase price can be somewhat deceptive. What must be considered is the *long-term value*.

The reason Baldwins may initially cost more than other pianos is because better quality materials go into them. And in the long run they're a wiser investment because of their lower maintenance costs and longer playing life.

That's why so many teachers feel confident in recommending Baldwin to students and parents alike. They know that the tone, touch and long-term value of a

Baldwin make it the

piano without equal.

The reason Baldwin is committed to the music educators of America is because we believe the future of music is in their hands. Together with a national advisory board, we've created a *goal-oriented* syllabus to assist teachers. We sponsor the Baldwin Music Education Centers, and teachers seminars. We also co-sponsor with the Music Teachers National Association the Baldwin Junior Keyboard Achievement Awards. And look for the Baldwin-sponsored specials on the Arts & Entertainment Network this year.

They're our way of completing the circle that begins at the Baldwin plants. Which in turn has made the Baldwin Hamilton piano the most popular school piano in America for the past 40 years. And as we strive to make an even better piano, we're confident that we'll continue to be the preferred piano for the next forty as well.





"When we first introduced the SD-10, a critic wrote, 'If Beethoven had had a piano like this, the course of music would have been radically altered.' It's that kind of talk that keeps me going back to the drawing board."

Harold Conklin, Chief Piano R&D Engineer, Baldwin

For all the professional recognition that Harold's received over the years, fortunately, none of it's gone to his head. He's still hard at work trying to design the perfect piano.

Because at Baldwin we believe that perfect piano tone is an ideal we share with everyone who designs, builds, plays and services pianos. That's why tone has always been the preeminent focus of our research efforts.

An example of this philosophy is how we improved the traditional string. What we came up with was a unique way to synchronize the string's longitudinal and flexural modes. The result is the SynchroTone® string. And it's just one of the many exclusive design breakthroughs developed for our grands that's now found in every piano we build.

Another area of intense research and development is our *electronic keyboard program*. While others are dropping out of this particular market, Baldwin is actually increasing its commitment. An example of our stake in the field is the fact that Baldwin is one of the few American keyboard manufacturers with its own computer-aided design and manufacturing (CAD/CAM) capabilities.

It is in this challenging environment of invention and experimentation that people like Harold Conklin thrive. They have only one objective: to create the very finest instruments possible.

Because at Baldwin, good isn't good enough anymore. It *must* be the best. After all, that's what drawing boards are for.

"I don't know what they're doing at Baldwin, but we've never seen instruments of finer quality from anyone."

Bill Washburn, Washburn Musicland, Phoenix

If you've read this far, you probably know a little about what we're doing at Baldwin.

We're building instruments without equal.

And we're offering our dealers and their customers *America's most complete single-brand keyboard line*. Everything from portable electronic keyboards, home organs, and classical church organs to spinets, consoles, full-size uprights, grands and concert grands.

All with one name. Baldwin. All with one purpose: to be the best instruments with the best value. Period.

Because we want everyone, no matter what their budget, to have the kind of quality instruments that Baldwin makes. And we're doing everything we can to make that happen.

our customers to realize the dream of having a Baldwin, whether it's for their home, their school, or their studio.

Baldwin also has an unparalleled service system. We include a service policy with our warranty on every new piano. It pays a qualified technician \$40 toward the cost of inspecting, adjusting and tuning your piano. And we have our own fleet of trucks which speeds deliveries and service.

It all adds up to what we're doing for you at Baldwin. We're building better pianos and organs.



This is the Baldwin story. Who we are, what we're doing, and where we're going. We believe that with the right tools and the right people, you can do anything. Including making the finest instruments possible. If you have any thoughts or comments you'd like to share with us, or would like to find out more about what Baldwin can do for you, please write to either of us personally: Dick Harrison, Chairman, or Harold Smith, President, Baldwin Piano & Organ Company, 1801 Gilbert Ave., Cincinnati, OH 45202



EXPOSING AUDIO MYTHOLOGY

Laying to Rest Some of the Pro-Audio Industry's More Obvious "Old Wives' Tales"

by John H. Roberts

Since this column marks two full years of "Audio Mythology," I thought it appropriate to look back and tie up a few loose ends. In Part 2 we will delve into yet another digital topic. Perhaps we should rename this column "Digital Mythology"? (Just kidding, guys.) Now onto the re-cap.

· April 1983: It seems like vesterday, and I still recall my trepidation at committing my views to print. It's difficult to pretend you didn't say something when there are thousands of copies of R-e/p around to haunt you. Fortunately, the only thing I have to change about my first column is my bio. I resigned from Phoenix Audio over a year ago, and now am only president of one company, Phoenix Systems. I can still be reached at (203) 643-4484, but encourage open letters to the column so we can share the conversation. I don't have much to add on the subject of Absolute Polarity, other than to note that I did not get a single response from anyone claiming to hear it. Therefore I stick to my original suggestion that you watch polarity for archival purposes, but don't worry too much about your car speaker systems.

• In June '83 we described the basic limitations of PCM digital, and mentioned Companded Delta-Modulation in passing. Since then, CDM has been making waves in Satellite links, and highquality two-track recording.

It is not a coincidence that two major players in CDM — dbx and Dolby — are both firmly rooted in the companding noise-reduction market. While, for a given bit rate, Delta Modulation generally will have high-frequency performance superior to PCM, the latter contains more raw information. As information translates to dynamic range, DM is a natural for companding.

The dbx Model 700, which has been well described here (See: reference #1) and elsewhere, beats 16-bit PCM's dynamic range of 96 dB by a healthy margin. The ruggedness of the digital medium for storage or transmission makes tracking errors much less of a problem than with typical companded systems. Hybrid digital/analog techniques can even improve the transient response. Delta Modulation may not be a knock-out over PCM, but it is definitely a horse race.

• In August '83 we talked about connector polarity, distortion boxes and, in passing, the Patent System. I am pleased to note steady progress towards universal acceptance of pin #2 hot. If I could make a suggestion, let's stop calling pin #3 hot the "American" standard, because it certainly isn't any

On the subject of patents, I repeat my call to take full advantage of the system. By law, the inventor must disclose the "preferred embodiment" (best approach). By sending \$1.00 and the magic number to the Patent and Trademark Office in Washington, DC 20231, you get valuable information. And, while you cannot directly copy the technique (read the Claims carefully). often you will gain insight and knowledge about a given problem. Rather than re-inventing the wheel, you can stand on the shoulders of those who worked on a problem before you.

• October '83: On the subject of speaker wire, I would like to expand upon my original conclusion. While I still feel the dominant mechanism is wire resistance interacting with a speaker's non-flat impedance, there is another mechanism in multiway systems using passive crossovers. The wire resistance can throw off the crossover point(s), resulting in various sonic consequences; another good reason to keep those wire runs as short and low-Z as possible.

• In December '83, against good advice, I wrote of VU meters and things dB. Although I wasn't struck by lightning, I don't know that I accomplished universal enlightenment. At last count there were about a half-dozen variations on definitions for dBm, most linking zero dB to a voltage reference of 0.775 volts. Since none of these are strictly correct, I don't care which one you use. But please try to mention at least once within a given article or spec sheet exactly what you are defining your dB to mean. When specifying characteristics like maximum input or outputs, parameters that are typically voltage-limited, why not use good old volts? The dB variant of your choice could be use in parallel for convenience without any ambiguity.

Regarding the rather acrid sniping in the Letters' Column over the subject of dB. I would like to make one observation: System designers often begin and end with acoustic power. Any technique of describing intermediate equipment gains that result in correct answers is of obvious merit. However, equipment designers are not dealing with a black box connected to known input and output impedances. To the circuit designer, the black box is the entire universe, and its output is a simple function of the

input voltage. I've seen the decibel used to describe such voltage transfer functions (gains) in papers going way back. There is no historical high ground

regarding usage.

I believe that the circuit designer should accommodate the system designer, and provide whatever input/ output specification makes the job easier. Likewise, the system designer should not deny the circuit designer use of the decibel for dealing with the voltage gains inside those black boxes. Let's not lose sight of the real issue: accurate transfer of information. Use internally whatever system works for you - just take care that everyone reading a spec sheet or article can figure out what you

- In February '84 we discussed how capacitors can be non-ideal, and why they make so many different kinds.
- In April '84 we compiled a listing of how manufacturers were wiring their XLRs. I notice that at least one of the pin #3 hot companies has gone under; hopefully the new startups will take the opportunity to do it right (pin #2 hot!) Any companies that have changed from #3 to #2 hot since publication of the survey are welcome to drop me a line. I will either mention it in the column, or we can run it as a "Letter to the Editor."

In April we also looked at how negative feedback is instrumental in getting accurate performance out of audio circuits

• In June '84 we discussed amplifier slew rate, and how it alone was not adequate to characterize how well an

amplifier would perform.

- In August '84 I got back into talking about digital, and described "Gibb's' phenomenon. While I noted that the prering of some digital or time-correct filters was actually the ideal response, it is worth noting that the perfect-looking waveforms from CD players when playing back squarewave test disks are still not accounting for the time delay in the A/D anti-aliasing filters. Thus perfect playback of a test disk should show some additional lead.
- In October '84 I noted that digital isn't forever, but it is for a long time. I also talked about what DC servo amps do and do not do.
- · December '84 brought a discussion. but, alas, not an answer to the age-old question: "Is it better to turn it off or leave it on?" We also looked at impedance and interfacing.
- In February '85 we recapped the preceding two years' columns, and then started talking about ...

Hiding Behind the LSB

It is common when analysing the performance of a digital system to stop looking beyond the Least Significant Bit, assuming that the LSB is the theoretical noise floor and distortion limit. This is true enough for low-bit systems, but, as the quantization floor of a highbit system drops into the input signal's ... continued overleaf -



AMPEX GRAND MASTER 456

Success in the professional recording business comes from using the best—the best talent, the best music, and the best tape.

That's why more of today's top recording studios have the confidence to choose Ampex 2" tape over all other professional studio mastering tapes. Combined.


Confidence that comes from consistency.

Proven consistency. Proven by testing every reel of Ampex Grand Master® 456 end-to-end and edge-to-edge, to make certain you get virtually no

tape-induced level variations from reel-to-reel, or case-to-case. And we ev∋n ir clude a strip chart in every box of 2" 456 to prove 1.

With Ampex Stud o Mastering Tape you also get consistency of delivery Because we stock our tape inventory in the field, we're always there when you need us.

If the ultimate success in a studio mastering tape is measured by more hit records from more top recording stars, then Ampex professional studio mastering tape is the most successful tape in the world.



Corporation, Magnetic Tage Division, 40t Broadway, Redword City, Ch.

3, (415) 367-3809

noise, a phenomenon known as "dithering" can occur (See: reference #2). High-frequency noise riding on top of a low-level signal causes the LSB to toggle rapidly. Rather than turning low-level signals into a squarewave at the quantization limit, the LSB is duty-cycle modulated. The output anti-image filter will integrate and recover the original signal at levels well below the LSB (See reference #2 for more information about the requirements for effective dithering.)

Properly dithered, the LSB is no longer a limit to a digital system's accuracy or linearity — the limitation now is the tracking between bits. PCM's ability to compress so much information into so few bits (16 bits = 65,536 quantums) is accomplished by weighing each bit twice as heavily as its neighbor. By doubling across a 16-bit word you get a MSB (Most Significant Bit) that is 32,768 times greater than the LSB. If that ratio is off by one part in 32,000, you may as well be using a 15-bit system.

A/D convertors will not work properly if these ratios do not track better than 1 LSB. D/A convertors have no such restraint, however, and it is not uncommon to see 14-bit D/As with 12-

bit linearity, or 12-bit D/As with 14-bit linearity. Unlike dynamic range, which will be a simple function of the number of bits, linearity — and thus distortion — has no such theoretical linkage. The D/A's non-linearity will add to that of the A/D (less than 1 LSB) to determine total system non-linearity.

A circuit trick available to closed-loop designs involves the use of a very fast D/A for both output and input circuits. (A/Ds have a D/A inside.) A first-order cancellation of non-linearity will occur. Unfortunately, this technique is pushing the speed limit of present circuitry, and any digital code so generated will only benefit from playback on that one system.

What Does It All Mean?

This is a tough one to characterize. The distortion mechanism is almost exactly opposite typical analog nonlinearity, being insignificant for large signals and peaking near the quantization floor for a properly dithered signal. While I expect a severe non-linearity to be audible, I'm not even sure what to listen for. Non-linearity in analog circuitry is nice and predictable; non-

linearity in a D/A will occur at one or more bit transitions, and be expressed whenever that bit switches. Note: Measuring sinewave THD at -20 dB or -30 dB will not tell the whole story, since such a signal will not exercise every bit transition. A test more like the good old SMPTE IM distortion — but with, say, 1 kHz instead of the 7 kHz riding on top of the larger 60 Hz waveform — would be more informative since it could involve all major bit transitions.

In conclusion, a given bit rate does not predict or limit signal purity. A system can be more or less (usually less) linear than its quantization limit. While I expect consumer digital gear to be more variable, it is worth considering that all 16-bit systems are not created equal.

Reading for extra credit.

1. "The dbx Model 700 Digital Audio Processor; Design Parameters and Systems Implementation," by Robert W. Adams; R-e/p October 1982, page 150.
2. J. Vanderkooy and S.P. Lipshitz, "Resolution Below the Least Significant Bit in Digital Systems with Dither," J. Audio Eng. Soc., Vol. 32; pp. 106-113, March 1984.

INDUSTRY FORUM Professional Audio Discussion Topics

SUGGESTED AGENDA FOR A FORUM ON AUDIO POST-PRODUCTION MACHINE CONTROL STANDARDS

from Steve Krampf, VP Sales and Marketing, Otari Corporation

Editor's Note: From time to time there emerges from within the pro-audio industry certain topics of discussion that have far-reaching implications for the recording studio, audio-for-video, film post production, and related areas. One such topic is the development of a "standardized" interface for connecting audio and videotape transports to automated consoles and editing systems, to enable centralized control of all audio post production and editing functions, plus standard remote and locate capabilities. While several organizations are developing interface and connection protocol to achieve such machine control—including the Society of Motion Picture and Television Engineers (SMPTE), the European Broadcasting Union (EBU), and synchronizer manufacturers—many studio engineers are still unclear what features these interfaces will provide, and how they can be implemented. To address the problem of ensuring that any proposed standard will satisfy the current and future needs of our industry, Otari has prepared the following proposal for a Forum that, hopefully, can answer the multitude of questions relating to machine-control standardization.

The theme of Otari's involvement in this forum, and indeed a major focus in terms of product development, is to promote cost-effective interfaces which will lead to an *expansion* of the audio post-production marketplace. Our industry can indeed champion the cause of audio for all levels of picture production, not just features and expensive commercials.

If our industry can forge cost effective, supportable interfaces, then more production people could justify the investment in Audio Post Production, i.e., audio for film and video. Our feeling is that APP is still in its infancy. Currently, the interface of all necessary equipment requires a considerable amount of engineering talent. Because of this, only a small percentage of potential facilities can financially justify, or have access to, the required engineering expertise. Even if a production company can make meaningful income projec-

tions, they find it difficult to project a meaningful capital and expense budget under present circumstances.

Those facilities with in-house design engineering will always have the edge. But we believe, as noted before, the APP market is much deeper than we have all been experiencing. There are other levels of customers — such as those in the expansive industrial market — that have, in general, not included serious audio post production in their systems or productions.

Plug-compatible interfaces (known as PCM in the computer industry) can be cost effective; this level of standardization can provide the boost and incentive necessary for the remaining facilities to invest.

Proposed Questions

SMPTE/EBU Serial Interface Standard:

• Does the "evolving SMPTE/EBU serial interface standard" meet the present and future needs of the APP industry in terms of:

1 — expense per node;
2 — speed of data transfer;

3 — other considerations the industry thinks are important.

Other SMPTE/EBU interface questions:

a) What is the status of the SMPTE/EBU protocol, in your opinion?b) At what machine-command level

will you be compatible?

1. Addressing the transport (basic) functions of the machine e.g., FF, Play, etc. as a serial remote.

or
2. Addressing the "intelligent"
... continued overleaf —

February 1985 □ R-e/p 29

functions of the machine. For example: Go To a timecode address; or Chase the master.

- c) Do you believe that there should be a certification process to allow a manufacturer to claim a certain level of "SMPTE/EBU Compatibility?"
- d) Do you expect an audio machine to either self-resolve, or emulate a video machine?
- e) Are you advocating a star or buss transmission system?
- f) Do you incorporate a time line i.e., time-of-day clock? Why yes or Why no!
- g) Is timecode information distributed? If so, is it raw SMPTE/EBU LTC, SMPTE/EBU VITC, or timecode data?
- h) What is your sub-frame resolution? e.g., 1/80th, 1/100th?
- i) How do you handle multitrack channel addressing? Can additional insert edits (punch-ins) be programmed or manually entered after a given number are originally assigned?

RS-232 Questions:

- Which products utilize RS-232 interfaces? Are they supported, and is their protocol compatible with:
 - 1. Adams-Smith
 - 2. Audio Kinetics
 - 3. BTX
 - 4. CMX
 - 5. Any others
- Do these RS-232 protocols serve a valuable need today? In the future?

Suggestions for the Form of Answers:

- Basic Architecture: Provide suggested block diagrams for the interface of each manufacturer's (machine, controller inc. console mfg's., synchronizing) products in the different type of systems that they envision selling to.
- List of different interfaces available for each product. In a given case, a manufacturer's proprietary interface might be acceptable, if it is more cost effective or yields enhanced performance. We feel, however, that they should also offer industry-standard interfaces. List of existing machines with existing interfaces.

Timecode Questions:

- How should the industry handle different time bases such as film and video (EBU and NTSC)?
- How do we treat DF and NDF, even if they are in the same time base? As we discussed in our last correspondence ["Letters" page, December 1984 issue], hopefully they will be.
- How should VITC timecode be integrated into systems? Presently there is no widespread editing use for VITC, because very few audio and video editor/synchronizers contain a VITC input. Is Longitudinal Timecode conversion a good idea? Is a VITC data interface a better idea? Should that interface be parallel or serial?

System Upgrade and Flexibility:

•What are the manufacturer's function

life cycle, for machines, for editors, etc? Is there a different life cycle [depreciation schedule] for electronic hardware intensive, electronic software intensive, and electro-mechanical equipment?

News


INTERLOCKED MITSUBISHI X-800 MULTITRACKS USED ON "WE ARE THE WORLD" BENEFIT SESSIONS

At press time, the final remix of the USA for Africa "super-session" benefit song, "We Are The World," which features a literal who's who from the recording industry, was taking place at Lion Share Studios, Los Angeles, with two Mitsubishi X-800 digital 32-tracks running in SMPTE timecode interlock. Producing the session is Quincy Jones, with engineers Humberto Gatica and John Guess, plus assistants Larry Fergusson and Khaliq Glover. We understand that the final decision regarding the mastering format - either Mitsubishi X-80 digital, or analog two-track has yet to be resolved.

Royalties from record sales will be donated to charity; it is also stated that everyone involved on the project is donating their time and services free of charge.

Basic tracks for the song, co-written

... News continues on page 36 -



Timing is Everything in Life...

And, it's no different with technology. The Model 610 Dual Compressor/Expander is engineered to fulfill today's production demands by delivering the desired end result time after time.

Consider the 610's interactive Expanded Compression mode. With this method of operation, the audio signal may be compressed to reduce dynamic range, and the expander may be used to reduce the residual noise which would otherwise be "pumped up" or accentuated by the compression process in the presence of low-level passages or pauses.

Only the symmetrical release coupling circuitry employed in the Model 610 can deliver a truly imperceptible transi-

tion between compression and expansion. Devices using less sophisticated circuitry introduce "turn-on" noise at the end of the compression process or allow noise level to recover before downward expansion takes place to cancel it. Unfortunately, instead of solving a problem these devices introduce a new one.

You'll find that all operational modes of the Model 610 deliver unsurpassed, problem-solving performance. And, operation of the unit is simple and intuitive, so that you get immediate results!

Isn't it time that you own a 610?

VALLEY PEOPLE, INC.

P.O. Box 40306/2817 Erica Place Nashville, Tenn. 37204 • 615-383-4737 TELEX 558610 VAL PEOPLE NAS Export: Gotham Export Corporation, NY, NY/Telex 129269

be SYNTHABLE

stuck a 9-fock-concert grand onto a tiny silicon chip . . . a world-class speaker is the way to hear it . Because a system designed only for "traditional" sounds can't live up to the powerful levels and complex timbres of electronicallycreated music.

That's why we created the 380SE.

Total Transparency—and
Psychoacoustic Satisfaction, toe.

The 380SE is a clean and powerful three-way speaker system. Electronic reeds and strings, flutey and brassy tones, percussive accents, special effects . . . all sounds at all levels come through with exacting sonic accuracy. The 380SE illuminates subtle variations in pitch and level, whether handling one note at a time or a full synthesized chorus.

Attention to Detail

The digital wizards must master every detail of their technology. A speaker designed for electronic music gives them the freedom to concentrate on sound creation rather than sound reproduction.

So we paid attention to every detail of the sound system. That's why the 380SE is constructed entirely from our own high-quality components. With continuous power handling of 360 watts. Full range inputs. Bi-amp and tri-amp connectors. Four bridging connectors. Mid- and high-frequency level controls, flush-mounted where you can get right to them.

And as you can see, we didn't overlock the visual details. The 380SE's appearance is visual confirmation of its class. The 380SE's performance proves its ability to handle electronic music.

That's what being synthable is all about.

For complete technical data, call or write:



TOA Electronics, Inc.
480 Carlton Court
So. San Francisco, CA 94080
(415) 588-2538
In Canada: TOA Electronics, Inc.
10712-181 Street
Edmonton , Alberta T5S 1K8
(403) 489-5511

© 1984 TOA Electronics, Inc.



ETOA

Professional Music Analysis: An Evaluation Program for Engineers, Producers, and Musicians Wanting to Break into the Music Business

by James Riordan

e veryone working in the Music Business knows how hard it is to try to get your tapes heard. There are thousands of people trying to break into the industry, but very few openings. Major record labels receive better than a hundred tapes a week from artists trying to land a deal. Unfortunately, many

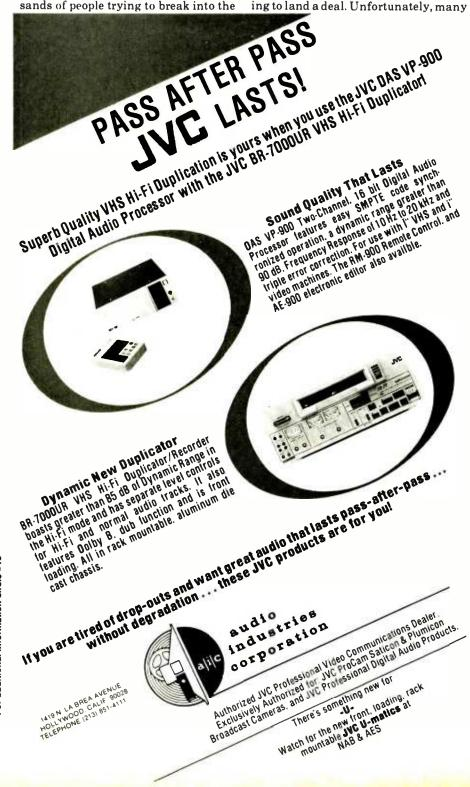
of these people have no chance at all. A high proportion of them are so far off the mark that they're wasting everybody's time, especially their own.

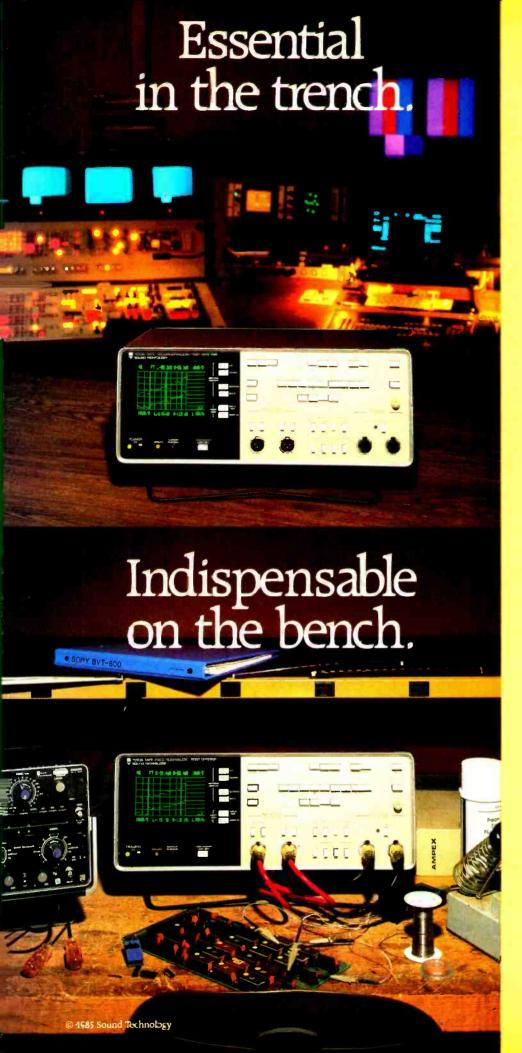
The main problem is that, by and large, there is no way for outsiders to intelligently evaluate their chances at commercial success, or to learn what they must do to improve those odds. In reality, the only people qualified to provide them that information are being smothered by demo tapes that they cannot possibly find time to listen to, much less comment on. So the tapes keep pouring into A&R departments, and sometimes the potential superstar, along with the strictly amateurs, get lost in the shuffle.

This has always been the problem in just about every area of our industry. Those who wanted a career in the music business had to be prepared to "pay their dues," and "keep knocking on doors" until they got a break. But getting that break very often meant having one person who was in position of power to take the time to sincerely evaluate what you had to offer. Once a real industry pro gave you some direction on how to better your act — in terms of performance, technique, and production things might start to become easier. Sooner or later, after enough direction and "connections" with people who could help you, something might possibly work out.

The same scenario is essentially true for a career as a recording engineer, session musician, songwriter, or the next singing sensation; there simply aren't very many ways you can go. The chief drawback to obtaining solid career advice is that the people who knew enough to give it were far too busy doing it to takeout time to instruct you. If you set your sights on becoming a top session engineer, for example, you have to get experience anywhere you can, and then wait for a chance to work with a big name who could show you the inside tips and shortcuts necessary for careersuccess. No matter what field you were interested in, there seems to be no way to really find out your potential without putting in years of dues.

Recently some well established music professionals joined forces to provide one possible solution to this dilemma. The goal of the new company, known as Professional Music Analysis (or PMA), is to provide professional input for a variety of career areas. Essentially, the new service works as follows: A tape is submitted for evaluation in any one of 12 categories, and then passed to a leading professional in that category for evaluation. The pro listens to the tape and gives his input by using an evaluation format established by PMA. The applicant then receives a copy of the evaluation, plus a personalized summary written by the evaluator. A photo and biography of the evaluator is also included in the evaluation kit.





THE SOUND TECH 1500 SERIES TEST SYSTEM

With a microprocessor-controlled Sound Tech 1500 Series test set, you can sort out the fiction from the facts—quickly and easily. Audio manufacturers the world over have come to rely on the 1500 Series. As high-tech goes higher and time seems to get shorter, the benefits of having immediate, precise and critical test data gets even greater. And that's where a Sound Tech 1510A comes in—on your bench, or in the trench.

Whether you're a design engineer or you have the technical responsibility for keeping your facilities up and running, the 1510A is designed to perform all the necessary tests for maintenance, troubleshooting and general check-out of any professional audio device like: tape recorders, film machines, mixing consoles, signal processing equipment, turntables—you name it. With the 1510A's exclusive asynchronous I/O, it's practically a mandatory piece of gear for remote location tests for satellite transmission, conventional transmitters or broadcast studio checks.

When a pro needs to know the truth. he can select from over fourteen different test programs that are stored in the 1510A. Because the instrument is modular, you can easily add options like a one-third octave spectral analysis card for noise & flutter measurements, a GPIB IEEE-488 computer communications interface, an MOL level test, and more. Much more.

With the 1510A's built-in CRT. you have easy to read and interpret alphanumeric and graphical data (on applicable tests). If you add our peripheral printer, you can have a hardcopy of anything displayed on the 1510A's CRT display—accurate, verifiable evidence.

Whether you push pencils or faders, there isn't an all-in-one audio test system around that can do everything the 1510A has been designed to do—as fast and as easy.

Contact us now for full technical and applications information. See for yourself why there are more than 1,000 users who already know something you should.

S SOUND T TECHNOLOGY

1400 Dell Avenue Campbell, California 95008 (408) 378-6540 Telex: 357445

Put The Best To Test!

Facilities courtesy of Editel Corp.

The greatest innovation in audio mixing has just gotten better: Necam 96.



The challenge: Take a technological triumph, Necam II, a computer-assisted audio mixing system, and make it better by making it faster, more informative, more intelligent and loaded with exciting features.

The result: Necam-96

- Incredible speed: Feather-touch sensitive faders eliminate hundreds of intermediate steps for lightning-fast operation.
- Total Information Color Video Display: Our high-resolution display tells where you are at a glance, including time code, mix names, event times, scene changes and more: all labels, mutes, stores and events can be rapidly changed.

• Unique Intelligent Rollback: With or without updates. The faders move to where they need to be automatically no PEC/Direct comparison needed. Sophisticated effects build up a snap.

• Smart Keys: Our human-engineered software is the fastest ever developed to eliminate repetitive keystrokes.

Technological Sophistication: Necam 96 will interface with any synchronizer as master or slave; read SMPTE time code, foot/frame counts, or even tacho pulses.

Take the next step. For further information call Neve at (203) 744-6230 or write:

Demand **Neve**

RUPERT NEVE INCORPORATED: Berkshire Incustrial Park, Bethel, CT 06801 (203) 744-6230 Talex 969638 * 7533 Sunset Blvd., Hollywood, CA 90046 (213) 874-8124 * RUPERT NEVE OF CANADA, LTD. represented by: Sonotechnique, 2585 Bates, Suite 304, Montreal, P.Q. H3S 1A9 Canada (514) 739-3368 Telex 055-62171 * NEVE ELECTRONICS INTERNATIONAL, LTD. Cambridge House, Melbourn, Royston, Hertfordshire, SG86AU England Phone (0763) 60776 * RUPLRJ NEVE GmbH: 6100 Darmstadt Bismarckstrasse 114. West Germany Phone (06151) 81764.

The key to the program is the evaluation format which, according to PMA founder Boyd Hunt, took over a year to develop. (Hunt also founded what is described as the world's largest musician referral service, Professional Musicians Referral, based in Minneapolis.) The evaluation format breaks down each major career category into several subcategories, each of which is then further defined and divided into problem areas, suggestions, and tips for improvement. Each subcategory receives an individual rating, and an overall rating is also given to each submission.

An example of the procedure might be the category of "DRUMS." Drummers who submit tapes are evaluated by top drummers, such as Ed Shaunessy of the Tonight Show Band, or Andre Fischer (formerly of Rufus). Drums are broken down into several subcategories, including Technical Ability, Continuity With Bass, Tempo, Rhythm Parts, Tonal Quality, and so on. Each of these is further divided into elements such as Dexterity, Tuning and Clarity, for example under the Technical Ability subcategory. Vocalists are rated under categories such as Articulation, Pitch, Phrasing, and so on.

The available categories include Vocals, Guitar, Drum, Bass, Keyboard (and Synthesizers), Horns & Reeds, Strings, Percussion, Original Songs, Groups, Engineers, and Producers. The engineering category was said to be one of the hardest to compile, and requires an extensive information sheet completed by the applicant. Although, material within all other categories may be submitted only on cassettes, engineers, on the other hand, are encouraged to submit reel-to-reel ¼-inch, 15 ips tapes with a full set of alignment tones.

The engineering category provides input on such subcategories as Microphone Selection and Placement, Physical Room Setup, Tape Information, Track Breakdown, Signal Processing, and more. The engineering evaluation format was created by Joel Fein, an Emmy winner and Oscar nominee who formerly served as chief engineer at The Village Recorder, Los Angeles.

Other names associated with PMA include Grammy Award-winning saxophonist Ernie Watts, former Fleetwood Mac guitarist and solo artist, Bob Welch, songwriter/producer Dennis Lambert, bassist Tim Bogert (of the Vanilla Fudge, and Beck, Bogert & Appice), Grammy Award-winning record producer Bob Monaco, songwriter John Madera, and vocalist Sylvia Shemwell. In addition, several leading record label and publishing executives from Capitol, Motown, and many other companies are also PMA Evaluators. According to Hunt, every evaluator is a well established music industry professional.

PMA stresses that they are not in the business of discovering new talent, and they do not function as an employment agency. Because of the contact between those seeking new talent and those that possess it, there is bound to be some eventual success in these areas, but that is not the thrust of the organization, Hunt stresses.

The people behind PMA feel that they provide a much needed service for all levels of talent in the music industry. According to Hunt, the company's long-range success will be based on repeat business with client following the advice of their evaluator and resubmitting another tape for further input.

PMA provides direct access to some of the top professionals working in the industry — a major achievement in itself — but the really exciting aspect of this new company, in this writer's opinion at least, is that someone is taking a step to bring some long overdue structure to the music industry.

For years I have been hearing negative comment after negative comment about the problem of too many demo tapes being submitted to record companies and publishers. (And have seen the entire corner of a room stacked halfway to the ceiling with unauditioned tapes.) At last an organization is attempting to remedy this problem in possibly the only way that it can be solved: through the formation of a profitable enterprise providing a real service, which represents a good example of Industry Inventiveness in the Eighties.



- continued from page 30 . . .

by Lionel Richie and Michael Jackson. were recorded on X-800 digital multitrack at Lion Share on January 22, with producer/conductor Jones assisted by Tom Bahler, and Gatica at the console. Musicians on the date included keyboardists Michael Boddicker and Greg Phillinganes; synthesizer players John Barnes and Michael Melvoin; bassist Lewis Johnson; and drummer John Robinson. Also on the session were Toto's Steve Porcaro and David Paich. Paulinho daCosta, Ian Underwood, Michael Omartian, and Marcus Ryles. Guide vocals on the date were by Richie and Jackson.

Six days later, following the American Music Awards ceremonies, several dozen vocalists and musicians gathered at A&M Studios, Hollywood, to record lead and backing vocals. Prior to the overdub date, Gatica and Guess had bounced over several guide/cue tracks to a second X-800 multitrack, which was taken to A&M for the "super-session." Vocalists recorded on the overdubs included Harry Belafonte, Dan Aykroyd, Lindsey Buckingham, Kim Carnes, Ray Charles, Bob Dylan, Sheila E, Daryl Hall and John Oates, James Ingram, Jackie Jackson, LaToya Jackson, Marlon, Michael, Randy and Tito



A gathering of 45 recording artists who came together on January 28 at A&M Studios, Los Angeles to record vocal overdubs for "We Are The World."

Jackson, Al Jarreau, Billy Joel, Quincy Jones, Cyndi Lauper, Huey Lewis and the News, Kenny Loggins, Bette Midler, Willie Nelson, Jeffrey Osborne, Steve Perry, The Pointer Sisters, Lionel Richie, Smokey Robinson, Kenny Rogers, Diana Ross, Paul Simon, Bruce Springsteen, Tina Turner, Dionne Warwick, and Stevie Wonder.

Returning to Lion Share with the dig-

ital multitrack tapes, Jones, Gatica, and Guess have begun the process of remixing the various tapes. Gatica says that the 25 overdubbed vocal tracks were combined and recorded on 16 open tracks on the master. During the trackbouncing stages, the engineer also points out that various drum tracks also were spun in from an interlocked analog

.... MORE NEWS on page 196 -



Introducing the 5th (9th, 17th, or 25th) track.

Orban makes an amazing little device that greatly expands your multitrack capabilities. Our new 245F Stereo Synthesizer uses a patented technique for processing mono tracks into pseudo-stereo during mixdown. So you can save tracks by recording instruments like drums, strings, synthesizer, organ, horns, or electric guitar in mono, and then expanding them into convincing pseudo-stereo during the mix rather than taking two tracks.

The 245F is particularly useful in processing intrinsically mono sources-like many electric and electronic instruments. And unlike many other ambiencegenerating techniques, our stereo synthesis is completely mono-compatible: There's no phase cancellation or comb-filtering when the stereo channels are summed.

For \$399, you won't find a better, more cost-effective way to save tracks and get more on your master. Call or write for details.

Orban Associates Inc. 645 Bryant St. **TUAN** San Francisco, CA 94107 (415) 957-1067 Telex: 17-1480

Creative choice is what TASCAM's broad line of professional mixing consoles is all about. Whether you're polishing your musical skills or polishing your fourth gold album, opening up your audio to video, or opening up your own studio, TASCAM's comprehensive mixer selection lets you focus on your specific music needs.

Starting with our M-30, we've packed more artistic choice into a modestly-priced package than any console in the industry. This versatile 8x4 is ideal for everything from basic recording to video production and comprehensive small studio applications.

Increased flexibility highlights the M-30's big brother, our M-35. This durable 8x4 combines wideranging function capabilities with operating ease. The M-35 features 4 separate sub groups, solo, independent monitoring, built-in effects loop, and much more.

For more elaborate production demands, our rugged new M-520 console gives exceptional precision and complete control of your 8 and 16 track recording, overdubbing and mix down. The M-520's creative options include multiple inputs per channel, 8 independent subgroups, stereo solo-in-place, PFL, balanced and unbalanced inputs and outputs, multiple auxiliary mixes, and lcng-throw faders.

And if you're recording needs are met by 8 tracks, our M-512 console gives you the sophisticated functions, easy operation, and technical quality of the M-520, with fewer input channels.

Tascam Recording Consoles. Mix With The Professionals.



PRODUCTION VIEWPOINT

R-e/p (Mel Lambert): How did the L.A. recording scene in the early Seventies compare with the world you were used to in Boston?

Joe Chiccarelli: Very different. Having engineered my own sessions in Boston for a lot of years, I kind of became a big fish in a small pond. Having moved to L.A., all of a sudden you're getting coffee for people! Which can be bit of a blow to your ego!

My first session at Cherokee was a demo for an unsigned band whose name I can't remember, but the drummer was Craig Krumpf. He was an incredible studio drummer from L.A.; I've since used him on a lot of sessions. And the singer was Steve Perry, now with Journey! I kind of went: "If this is the caliber of muscianship out here, this is the major leagues." Not to say there isn't any great music in Boston, but out here it was unbelievable.

R-e/p (Mel Lambert): Apart from a couple of major studios, Boston is usually considered more of a demo city, because of the music colleges, and the large number of musicians living there.

Joe Chiccarelli: Exactly. Boston's a learning ground. I was back there some months ago, and there's a lot of small record labels producing New Music. There's a lot more studios nowadays.

It's not being overshadowed by New York so much these days. When I worked there, it was very frustrating because anybody who got a record deal would move to New York to produce their record. I was pretty lucky, though, because I got to work with some really good people back there. I did some work with John Payne, who was a jazz artist and played with Van Morrison. I did an album with James Montgomery, and a lot of demos with Tom Scholz, from the band Boston. There was a lot of talent back there.

R-e/p (Mel Lambert): How did the sessions with Frank Zappa come about? Joe Chiccarelli: Working at Cherokee, I was pretty much the low man on the totem pole, in terms of all the other second engineers there. Frank booked in, and he has something of a reputation of maybe being a little bit"demanding." So they booked me on the session, figuring that since I was easy-going, which I am. I would be able to cope with the session. I can't remember the exact circumstances, but Frank had just come back from a tour in Europe. His engineer, Davey Moore, was tied up in Europe, and wouldn't be here on time. As a result, Frank initially booked in just to listen to some live tapes. When he got into the studio he was pretty pleased with them, and immediately wanted to start overdubbing.

So here I was: I had been at Cherokee for maybe six months, had done a few little engineering dates, and here was Zappa really anxious to work on his There has been a growing trend in recent years for engineers to have aspirations towards co-production and producer status. But, as many have found to their cost, numerous additional skills are required on a session, beyond the technical aspects. One engineerproducer that has met with great success since making that upward move is Joe Chiccarelli. Having begun his career in Boston, he relocated to the West Coast in the late Seventies. Formative early sessions with Frank Zappa (Sheik Yerbouti and Joe's Garage), Poco (Legend and Inanammorata), Juice Newton (Juice and Dirty Looks), and Oingo Boingo (three soundtrack albums) lead to recent assignments with Glenn Frey, Romeo Void, Van Stevenson, The Bangles, and Stan Ridgeway. Throughout his transition from engineer to producer, Joe Chiccarelli has maintained a close contact with the "essence" of producing records: to put the artist at ease, consequently establishing a cohesive identity on a track, R-e/p caught up with the engineer/producer at Sound Castle Studios, Los Angeles. during a break in sessions with Robert Tepper.



Photography at Sound Castle Studios, Los Angeles, by Kathy Cotter

Soundcraft Quality at a price that's Matchless

he Soundcraft 2400 is now the greatest value for money available in the world of mixing consoles. It comes automation ready, with 24 inputs, 24 track monitoring, and direct, independent assign to all 24 tape tracks. You get 40 channels in mixdown, and Penny and Giles faders on everything.

Six auxiliary sends

You also get 344 points of patchfield—which is about the number of 2400 consoles installed worldwide. This makes the Soundcraft 2400 one of the most desired consoles in the world. Only Soundcraft appropriate technology can bring you all this at a price level established by less ambitious designs. Under \$25,000. The Soundcraft 2400, 24/16/24.



Soundcraft Electronics 1517 20th Street, Santa Monica, CA 90404 (213) 453-4591 Telex: 664-923 In New York Metropolitan Area: Soundcraft Electronics, New York 1841 Broadway #511, New York, NY 10023 (212) 315-0877 We give you the kind of information about professional audio products you won't find in the brochures.



Hands-on experience. First-hand information. Our sales staff does more than quote brochures. Every one of us has extensive hands-on experience with the equipment we sell. And even with equipment we do not sell. We can answer your questions about the differences and provide you with comparison information you can get nowhere else.













More Professional Brands

We sell more brands of professional consoles and tape machines than any other dealer in the western United States.

Call us for a list of the more than 200 brands of professional audio equipment we sell.

Equipment Sales Factory-Trained Service Technicians Studio Design



16055 Ventura Blvd., Suite 1001 Encino, California 91436 Phone (818) 995-4175 or (213) 276-1414

"I'm sure that I have a 'sound' that is probably continuous through a lot of records that I've made. But I really hope that I'm 'invisible'in terms of the final sound of the record, and that it really sounds like the artist."

Joe Chiccarelli

material. I was, of course, very nervous. Anyway, we started doing some guitar overdubs and some vocals, and it all seemed to work out really well. We got along great.

R-e/p: Zappa is pretty technical, isn't he? He seems capable of finding his way around the equipment, and now owns a Sony PCM-3324 digital multitrack. Do you think that, because you had engineered full sessions in Boston — even though you were now seconding at Cherokee — you were able to get into the

mood more quickly?

JC: Probably the fact that at that time I wasn't a very strong force in the studio I didn't have a lot of preconceived ideas as to how I thought Zappa should sound, or how I thought his record should be produced - made it very easy for me to fit into the situation with him. He could direct me in the way he wanted the record to sound. Frank always has a certain sound in mind, and really wants to hear that. However, he does give you a lot of freedom. All artists have their own "sound," and you really cannot take that out of them. You can enhance or strengthen their weaknesses, and play up the things that make them, say, Frank Zappa, or whoever it might be, but artists do have certain things that they look for in sound.

R-e/p: Given that you had your technical chops down, I presume that there were some tricks you could pull on the tracks, without masking his characteristic sound.


JC: Absolutely. I must have done maybe five, six albums with Frank, and he gave me an awful lot of space. He's got a reputation, like I said, of being very, very tough but, with me, he was great. There were a couple of times he would have a specific sound in mind — maybe to use this mike, gate this track, or just compress the heck out of it — but overall he would give me a lot of room.

And the great thing is that he would never really want things to sound "traditional;" he would always want them to sound just a little bit off the wall. He'd always say, "Make it sound stupid," and things like that. He was experimenting with sounds and textures.

At the same time you had to give him a lot of freedom, because a lot of time during those sessions — talk about flying by the seat of your pants — he would come up with some really outrageous idea. Everybody would look at each other, going "This is never going to work; this is really out there!" But, as with any other artist, you've got to give

them their freedom and just go with it, because that's where the genius comes from. Nine of 10 times Frank would all of a sudden take a tune that was just real straight sounding, turn it inside out, and produce a masterpiece.

In that respect, it was real interesting to work with him. For exmple, when he'd start punching-in on the kick drum track I was getting very nervous you've got to have pretty quick fingers, and a quick sense of tempo. There was one tune in particular that just had a straight-ahead beat to it, with kick and snare. At one point he wanted to punch right into the kick-drum track, and overdub this huge 40-inch parade drum as the one and three. Then to put some other sound as the two and four, and turn the whole mood of the tune inside out for whatever portion of the song it was.



R-e/p: Many people are interested in making the transition from engineer, to co-producer or producer. When you are engineering, how did you relate, on a creative level, to the producer?

JC: The great thing about being an engineer was that I got to work with a lot of different producers, and learned a lot of things from every one of them. Each one has their strengths and their weaknesses, and you try to fill in the spots. Maybe one guy isn't sure at picking a tempo, or which take to go with —you reinforce those things. Other producers may not be sure what they want in terms of the sound; they know when it fits the artist and when it doesn't, but are unsure what specific kind of guitar sound, for example, they want to go for.

R-e/p: So you might offer them ideas about different textures and sound colors?

JC: Yes. You really have to listen to the song, and have some sensitivity for the material and the artist. For a particular song, or a vibe that a producer is trying to create, I might hear a flanged guitar,

or maybe the traditional Les Paul/Marshall sound — whatever it might be.

R-e/p: If we're looking at categories, many would consider that there are engineers who are non-technical but have a strong musical background, and those who have no musical background, but are strong in the technical areas. Maybe the "ideal" combination is somebody that's competent in both areas.

JC: I think I was kind of lucky in that respect, because I played bass and guitar in a bunch of bands. In some ways I wish I had more formal training but, at the same time, I think that I had just enough to the point where I'm not so picky in terms of, for example, what specific notes a player may play. I'll give him the freedom to play what he feels, and then know when it's right or when it's wrong. Some of the producers I've worked with have had a lot of formal musical training, yet sometimes they get caught up in that, and tend to want to hear every note precisely the way it should be. Sometimes you can lose the emotion in music that way.

R-e/p: You are known for being aware of the delicate balance between "mechanical" production techniques, and the "live" feeling in recording. Given the wide spectrum of musical styles you have encountered — from Juice Newton to Zappa — how do you set yourself up for a particular session.

JC: I'll do some homework, maybe listen to past records. I'd certainly sit down with the artist and find out what they want to do; what they liked and didn't like about their last record; what they want to try to do with this record. Even if I'm engineering a project, I'll always try to get to a rehearsal, or see the band live. But I'll really try to just find out who the artist is, and what they want to do on the project.

Going to see a band live or in a rehearsal is real important. Like I say, even if I'm engineering on the dates, it's very difficult for me to just walk into the session cold. More so now, because it's very important to create an "aura" for the particular artist or band, and give them a particular sound signature.

R-e/p: How do you adapt your engineering approach to different musical styles? Poco, for example, strikes me as having a highly produced, polished, "tight" sound, Juice Newton has more of a lush, gentle vocal texture. Red Ryder and Van Stephenson, on the other hand, have a more rough style. Obviously, today's engineer has so many tools at his or her disposal, that the options are practically limitless. How do you keep in mind

Joe Chiccarelli

an artist's overall "sound signature?"

JC: In the case of Juice, both [producer]
Richard Landis and Juice and Charlie
Calello, her arranger, really have a
great vision in their minds of what she
should sound like. So the parameters are
really set, and my job was to bring
things out, and to know the extremes.

R-e/p: Juice Newton's recordings have a lot of air around them. I presume that you laid off the compression and limiting, plus extremes of EQ, because her voice is reasonably subtle.

JC: Yes. It's interesting working with different singers, because you find that you have to change the arrangements, the instrumentation, your EQ and how you tune a snare drum, to fit with the voice. With Rita Coolidge, who has a really deep, husky voice, you always had to be careful where, in terms of pitch, you put the snare drum, because her vocal has a real chesty quality — a lot of that 200-cycle material. Sometimes you'd get the snare drum sounding huge, and everything was wonderful, but when you put the voice there they would be in the same register. You had to move pitches and EQs around just to make space for her.

R-e/p: Do you say to the arranger, for example, that a particular instrumentation, or a pattern playing behind a vocal isn't going to work, for technical reasons?

JC: Absolutely. Usually it comes out in the process of: "Why isn't it happening? What's wrong?" In a very diplomatic way you say, "I'm having a hard time getting the guitar sound to fit in with this track because of the drum part

that's being played," or maybe the key that it's in. "Maybe if we tried a Stratocaster instead of a Les Paul" — which obviously has a thinner sound, and takes up less room — "that might work." Or maybe that the part could just be emptied out a little bit. I find most people take that input all the time; my advice may not necessarily be right, but they'll certainly give it a try!

Like I said, one thing I really learned from the Zappa sessions is that you've got to give people the room to be who they are. The minute that you don't, it's not music. I don't know if I want to put down Phil Spector, because his records were brilliant, but they're his records. For me, there's something that is lost in them; something that's not real about those "Wall of Sound" records.

R-e/p: In recent years we've seen a trend towards a more "naturalistic" approach to recording. Maybe because people are hearing more live music, albums should bear a stronger resemblance to how the band sounds in live performance? Poco. for example, has been consistently popular during the five years you've been working with them, from The Legend in '78 to Inanammorata in 1983. Did their production techniques change during the period you worked with them, or were they after a consistency in sound? JC: When I started working with them. Poco had made a lot of records. The first record I worked on was something like their 13th or 14th album, so they had been with several different producers, and certainly worked in dozens of studios. Because the band had gone through a lot of changes they really had a lot of knowledge of studio production, and were very sure of where their limits were, and where they could stretch to on

either side of the spectrum.

The first album I did, Legend, represented a big step for them, in terms of a more "produced" sound, and it was really, really successful for them. On the next record, Under the Gun, they wanted to incorporate that more "textured" sound but, at the same time, to put a little bit more edge on it. I think they felt that maybe they had lost some of the aggressive edge they had in previous records.

R-e/p: Was that combination of texture and edge a factor you could bring out during the recording?

JC: Yes. I tended to be just a little less clean in the approach, and to leave less room in the mix. In fact, when we started mixing *Under the Gun*, I unconsciously went back to the old sound, but it wasn't right. We ended up remixing the first few things that we'd done because they were too open and lacked any punch and attack. All that tighter sort of sound that comes at you more in a wall was gone — I had gone back to a layered approach, and it just wasn't right. It wasn't what the band wanted to hear. So I tightened up the sound to give it more edge in the mix.

R-e/p: Let's move on to your coproduction duties on the Robert Williams and Willie Phoenix album sessions, plus your work with Oingo Boingo. How did that transition come about? Was it a natural progression; something you'd always wanted to do?

JC: I think that maybe I'm a creative junkie [laughter]. Although the role of an engineer is not limiting as such, you want to try more things, and expand yourself. As an engineer, in some situations you don't have as much overall input in terms of the album's big picture. I wanted to be more creative, and to have a little bit more input on the album's production.

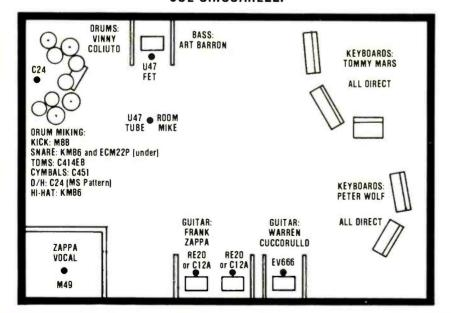
R-e/p: And also more responsibility on the session, because a lot more decisions come down to you?

JC: I enjoyed the responsibility; the pressure doesn't really bother me. I like the challenge of trying to come in under budget - which I don't always do and, being a pretty organized person, I enjoy the organizational aspects of producing. But making the transition from engineer to producer, which I'm still in the midst of, is very difficult from a lot of angles. When you're an engineer, you've got to maintain your living by engineering for specific producers or record companies. Some producers might feel threatened that you're all of a sudden maybe going to be their competition, so that's a little tricky.

R-e/p: An attitude of "Here's a guy who's looking to take over my role," and set himself up in competition?

JC: Exactly. But I certainly would

MICROPHONE AND ROOM LAYOUT FOR FRANK ZAPPA SESSIONS AT VILLAGE RECORDER, LOS ANGELES, FEBRUARY 1980. ENGINEER: JOE CHICCARELLI



Satisfying, pure digital reverb at an affordable price.

Now with Version 1.3 Software.

The 200 is the first economical generalpurpose digital reverberator designed for recording studios, musicians, film/video production houses, and broadcasters. Its versatility and high quality are matched only by its low price.

The 200's advanced technology brings you:

Affordable, natural-sounding digital reverb is not impossible—call your Lexicon dealer today.



60 Turner Street Waltham, MA 02154 USA (617) 891-6790 Telex 923468

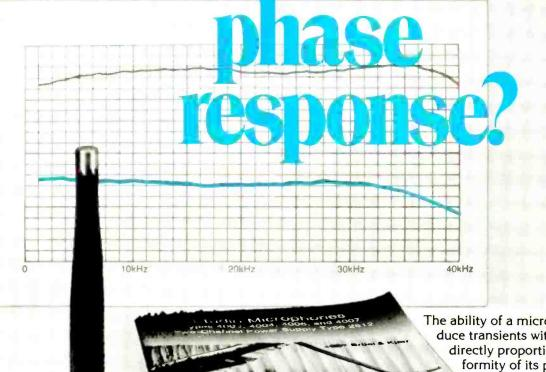
Export: Gotham Export Corporation, New York, NY 10014

F bruary 1985 | Rec p 43

For additional information circle #34



How important is microphone



The ability of a microphone to reproduce transients without smearing is directly proportional to the uniformity of its phase response.

Yet, few manufacturers measure the phase performance of their microphones, and fewer still publish these data.

Bruel & Kjaer designed its 4000 series to exhibit uniform phase response across the entire audio spectrum not only on-axis but off-axis. These phase response characteristics are matched within 10° (5° on some models) to assure a stable, undistorted image when you work in stereo. And we publish them in our brochure so you know what you're getting before you purchase.

If you like to read response curves, request our literature. If you like to hear clean transients, call us for a demonstration of B&K 4000 series microphones in your space.



Bruel & Kjaer Instruments, Inc.

185 Forest Street, Marlborough, Massachusetts 01752 ● (617) 481-7000 ● TWX 710-347-1187

Regional offices: MA-617-481-7000 ext. 139; NJ-201-526-2284; MD-301-948-0494; GA-404-951-0115; MI-313-522-8600; IL-312-358-7582; TX-713-645-0167; CA-714-978-8066; CA-415-574-8100

Joe Chiccarelli

ple, that you forget what the overall record should be like. You can get real bogged down on a smaller detail as an engineer, because it's such a precise art. But I still enjoy engineering, and it's still a challenge. I wouldn't give it up until I was definitely bored with it.

R-e/p: How do you overcome that focused viewpoint when you are both producing and engineering? Do you need to keep alternating between the two roles, to remain objective?

JC: Sometimes it feels like that, but lately I've been trying to do more and more pre-production, because in a rehearsal room I don't have to think as an engineer at all. I can get the band to a point where it feels good, and all the parts seem to be working. Then when you get in the studio you can concentrate on the sounds. You always have to work out some arrangement details, because the minute you hear the song over the monitors, things that sounded great in rehearsal might not work in the studio. There's only so much room on the VU meters, and that's it.

When I get into the studio, I spend the first few hours getting the correct sounds for the tracks, so that I can relax a bit about the engineering end of it, and sit back and go, "Yeah, that's a great take." Or, "No, this bass part needs to be changed." That sort of thing.

R-e/p: Some of your recent sessions -



Control-Room Playback (left to right): Joe Chiccarelli, Robert Tepper, studio drummer Myron Grombacher, and bass player Tim Landers (seated).

ones that you're now producing — have been with some relatively unknown artists, including Gabriel Kane, Robert Tepper, and Stan Ridgeway. How did you get involved with those projects?

JC: Gabriel Kane is a new artist for the Scotti Brothers label, who I co-produced with Craig Leon. Craig has produced The Ramones, Talking Heads, and a lot of different artists. The Stan Ridgeway sessions came about, basically, through my involvement with Oingo Boingo. Stan used to be the lead singer in Wall of Voodoo, and Wall of Voodoo and Boingo both are on IRS Records. I had been a

Voodoo fan, and I had produced some tracks for Boingo, so it just kind of happened.

We talked for a while about working together; in fact at one point Wall of Voodoo called me to engineer one of their records but, because of scheduling reasons, it never happened. The link had been made, however, and Stan asked me to produce his solo album.

R-e/p: You also remixed Romeo Void's Instincts, Bangles' All Over the Place, and the new Glenn Frey "Sexy Girl" single. Do you prefer to be involved with a project — either as an engineer or producer — throughout the entire process, from recording basics to mixdown?

JC: No, not necessarily, because I really like mixing. Tracking and mixing are certainly the most fun parts of making a record. It's really nice to come in at the end of a project. Not being involved with it for two months gives you more objectivity; again, you don't get bogged down on some particular melody line that you've heard for months, and are addicted to. It's easier for you to come up with something that is exciting and works musically.

And it's fun to work on somebody's else's tracks, because you certainly learn a lot from what they did on an engineering and production level. There's a million aproaches to making a record, and it's great to learn from somebody else. Sometimes the tracks that I mix, but don't record, come out sounding better, because they are a combination of more people's efforts and energies. The record is shaped into something that's maybe a little bit more unique than it might have been if it were just one or two people's vision.

I find that in mixing you can get more creative, with lots of different delays and textures and all. Sometimes when you work on your own tracks, you have preconceived ideas: "I'm going to mix it

RUNNING THE SESSION . . . continued —

and effects that you have at your disposal nowadays, it's really easy to use all the tricks in the book, and obscure the artist.

"Maybe I've just been very fortunate in that most of the artists I've worked with have had a really clear picture of what they are; it certainly makes my job as producer a lot easier. I like to get as much of the picture of what the record's going to sound like in the basic tracks. The earlier in production that you can put as many elements to give you the direction of where the record is going — be it songwriting demo, pre-production/rehearsal, or the basic track stage — the more it sounds real, and less mechanical.

"There have been times that I'll put a track down, the whole thing feels great, and everybody's jumping up and down, but you know in your heart that the guitar or bass sound isn't right. You try to go back and change it, but you start losing that energy and it sounds wrong. You've got to be able to say, 'Well, I've got to live with that bass-drum or guitar sound because the entire track works as a whole.'"

Do you find that your rapport with an artist continues to develop during the course of a session? That things change once you do get into the studio environment?

"You've got to really trust your instincts, and if your instincts say, 'Do another take,' you've got to do it. If everybody's getting bored, but you feel that the good take is just around the corner, you've got to be the taskmaster and just say, 'Come on guys, listen to it, it's not that far off, give it a couple more shots.' Sometimes you feel like beating people up, but you've got to follow what you believe in. I try to give people lots of space, but sometimes it's a matter of knowing when to be tough. Hopefully you can do it just before things get out of hand, just so you can turn the situation around and everything still flows smoothly.

"Making a record is about capturing that excitement and energy, and magnifying it. I don't believe it's a photograph. A record is your interpretation; you've got to take a look at it, and then amplify it even more to make it bigger than life.

"When a songwriter first comes up with a concept, he takes the idea and expands upon it. Then, when you bring the keyboard player into the picture, he takes a look at it, kind of pulls it apart, expands it and tries to widen the picture. Every person along the way, down to the mastering engineer, does that."

"You've got to give people the room to be who they are.

The minute you don't, it's not music. I don't want to put down

Phil Spector, because his records were brilliant. But they're his records.

For me, there's something that is lost in them; something that's not real about those 'Wall of Sound' records."

Joe Chiccarelli

so I'm going to put this delay on this, and that delay on that"; you close your mind off to the alternatives.

R-e/p: Three of the four Oingo Boingo sessions you produced were for sound-track albums: Fast Times at Ridgemont High, The Last American Virgin, and Surf II. Do you find there's any difference in production techniques for film soundtracks, as opposed to traditional record dates?

JC: The only thing I find different is that you go more for the energy and the attitude; you don't get as exacting in terms of sounds. Instead, you go for something that feels great, and seems to work with the picture.

R-e/p: Did you have any idea what the movies were going to be about when the songs were being recorded?

JC: In a couple of cases, I had seen the films and picked up a general attitude, in terms of maybe how off-the-wall to make it sound, or maybe how tame. But, in terms of the engineering or production approach, there wasn't much difference.

R-e/p: On the technical side, what facilities do you look for in a recording studio?

JC: Obviously it depends if you're mixing or tracking, but the first thing I check out are the monitors. Although I'll refer to a pair of Yamaha NS-10M monitors, I like to use the big monitors from time to time. It's essential that the room monitors are accurate and, more so, that you can go between the small ones and the big ones and the sound doesn't change. They're never going to sound exactly the same, but I look for a consistency in sound.

I find that the big room monitors come in handy on a tracking date, when it's real hard to bring in a handful of musicians and play back the track on a small speaker after they've been out in the studio banging away for hours at high volume levels! You want them to come in and feel that the track is bigger than life.


Obviously the extremes in sound are going to be exaggerated when you go upstairs to the large monitors, but they've got to be close enough that when you can make an adjustment on a small speaker, and then bring it upstairs, it doesn't sound like: "I just made the vocal ridiculously loud, now what do I do?"

I also use a pair of close-field Hemis-

phere speakers, which are built by a guy by the name of Jay Lewis. They tend to be almost the opposite of the Yamahas, in that they don't have a lot of upper mid-range, and they have a lower-mid/upper-bottom bump, where the Yamahas are a little recessed in that area. By going between all three sets of speakers you can really get your bass sound in shape. It has to work on all of them for me to be happy with the sound.

R-e/p: What West Coast studios do you prefer to work in?

JC: I'm a real Neve/Studer fan, so I tend to work in those type of rooms. Capitol has got two really good-sounding rooms. Sound Castle, where I'm working now, is great, and I work a lot at Conway Recording. There's something



about the bottom-end response of the Neve console that I like, and Studer multitracks always sound clean.

In the process of selecting a studio, I look for a room that sounds real live; a room in which instruments sound good, but which has controllable acoustics. I don't like drum booths—it's been a long time since I've put baffles and that sort of thing around a drum kit [laughter].

R'e/p: Do you prefer to track in one studio, overdub in another, and remix in another, or to use the same facility throughout a project?

JC: It depends on the project. Sometimes it's fun to go to another studio, because you hear things that you might have done differently in the first studio.

In a way, every piece of equipment tends to taint the sound — positive or negative — and it's interesting that different consoles give you a different sort of sound. Sometimes it's great to track on an older Neve 8068 and mix on a newer Neve 8128, or an SSL. Or to track on an API and mix on a Neve — that's a great combination to me.

Some consoles are "fatter-sounding," and some are "airier-sounding." If you record and mix on the same console, you end up with maybe double air or double fatness. You also have a tendency, because certain frequencies sound good on certain consoles, to use that same frequency twice; you might end up with a smaller sounding record than if you were on another console.

For a rock 'n' roll band, I'll go to a studio that's got a real big ambient room, and maybe a console that's a little dirtier-sounding — maybe an older, all-transformer desk. And if the date was something more techno-pop, I'd go to an SSL rom, because the SL-4000 has the gates, the compressors and parametrics on every channel. You can take a drum machine and really turn it into something else!

For mixing, I love Neve NECAM automation; that's my favorite. And the Massenburg [GML] system [recently installed at Conway Recorders] is very good. It does get a little complicated maybe I haven't had enough experience on the GML yet - but the automation can do an unbelievable amount of things at lightning speed. A movingfader system is great, because if you want to change something, you just grab the fader. Better still, when you play it back, you can see the fader move. With some of the VCA-based systems, I guess I never trust them because you cannot see the fader changes.

R-e/p: Do you try and track as many instruments as possible while recording the basics, to capture the band's energy, even though you may replace them later?

JC: Yes, I think it's important to get a picture of what the end product is going to be. It's real hard for me — and I think it's the same for most artists — to envision where the record is going if they just hear a bass and drums, or whatever. It's also difficult at times to get dynamics happening — to maybe make a chorus feel like it's sped up a little bit, or make the verses come down a little tighter — without hearing some of the other instruments. Even though, as you say, you might replace them to get maybe a better sound.

But sometimes you can get a take with the whole band out there and the whole thing feels great, and maybe you don't like the synthesizer sound, or whatever. You replace it with a better sound, but where the notes are hitting, how the sound fits in, and the energy that the player putit, just doesn't work as well as the first take. You have to trust your instincts.

... continued overleaf —



Quality in equals Quality out!

QUALITY SOUND MONITORS

T6 Sub-Compact Two-Way

Near field control room auxiliary monitor for mixdown reference, broadcast monitor, residential high fidelity system. and commercial sound distribution where space is limited. 61/2" (165 mm) polypropylene cone woofer with foam suspension; 1" (25 mm) soft dome tweeter with ferrofluid voice coil coolant; 8 ohms impedance; 80 watts program power handling; Anechoic frequency response: 60-20,000 Hz ± 3 dB; Sensitivity: 88 dB 1W/ 1M; HWD: 141/2" x 91/2" x 10" (36.8 x 24.1 x 25.4 cm); Approximate shipping weight: 36 lbs (16.3 kg) pair.

RC66 Road Cube Two-Way

Mobile and field recording and broadcast reference monitors, performer's or musician's monitors, small auditorium public address systems. Two 6½" (165 mm) polypropylene cone woofers with foam suspension, 1¼" (34 mm) soft dome midrange-tweeter; 8 ohms impedance; 100 watts program power handling; Anechoic frequency response: 55-18,000 Hz ± 2½ dB; Sensitivity: 90 dB, 1W/1M; HWD: 24½" x 14¾" x 14¾" (62.2 x 37.8 x 37.8 cm) closed; Approximate shipping weight: 70 lbs. (31.8 kg) set.

T5 Ultra-Compact Two-Way

Neutral response small system reference monitor, A & R demonstration speaker, high quality extension speaker system for home and

> commercial applications. 5¼" (133 mm) polypropylene cone woofer with foam suspension; 1" (25 mm) soft dome tweeter with ferrofluid voice coil coolant: 8 ohms impedance; 40 watts program power handling; Anechoic frequency response: 90-20,000 Hz ± 3½ dB; Sensitivity: 87 dB 1W/1M; HWD: 10½" x 7" x 73/8" (26.7 x 17.8 x 18.7 cm); Approximate shipping weight: 20 lbs (9.1 kg) pair.



QC66 Quality Control Three-Way

Control room and mobile recording reference monitor, studio playback, mastering monitor, residential and commercial sound systems. Two 6½" (165 mm) polypropylene cone woofers with rubber suspensions: 1½" (34 mm) soft dame midrange-tweeter; 3/4" (19 mm) polyamide fiber dome super-tweeter; 8 ohms impedance; 100 watts program power handling; Anechoic frequency response: 50-20,000 Hz ±2 dB; Sensitivity: 90 dB 1W/1M; HWD: 13½" x 16½" x 12½" (34.3 x 41.9 x 31.8 cm); Approximate shipping weight 35 lbs. (15.9 kg) each.

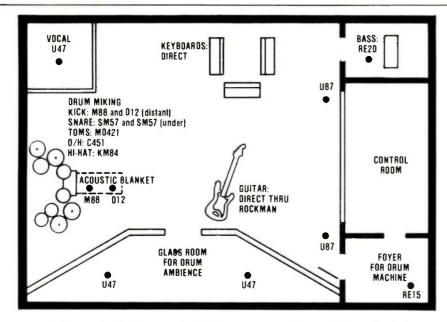
- WOOFERS. Modified polypropylene cones. Low mass, optimum stiffness, internally damped. Minimal coloration or audible distortion. Environmentally stable.
- MIDRANGE/TWEETERS. Impregnated fabric dome. Massive magnet structures. Wide dispersion. Exceptionally smooth frequency response. Powerful impulse response.
- TWEETERS. Viscous damped soft dome. Ferrofluid in voice coil gap. Minimized coloration and secondary resonances. High power handling.



Near field control room reference and mixdown monitor, broadcast monitor, sound reinforcement and sound distribution system for small and midsize auditoriums, churches, classrooms, performer's or musician's monitor. Two 6½" (165 mm) polypropylene cone woofers with foam suspension, 1½" (34 mm) soft dome midrange-tweeter; 8 ohms impedance; 100 watts program power handling; Anechoic frequency response: 55-18.000 Hz ±2½ dB; Sensitivity: 90 dB, 1W/1M; HWD: 12" x 18" x 12½" (30.5 x 45.7 x 31.8 cm); Approximate shipping weight: 33 lbs. (15 kg) each.

- SUPER-TWEETERS. Shielded 19 mm hard polyamide fiber dome. Extends three-way system power response beyond 25,000 Hz with especially low harmonic distortion.
- CROSSOVERS. Close tolerance polyester capacitors. Air core chokes. Fiberglass printed circuit boards. Controlled blending of drivers. Consistent quality.
- ENCLOSURES. Low resonance Super-Acousticwood.™ Walnut or black vinyl finish. Minimum diffraction baffles. Matched left/right pairs. Exceptional stereo imaging.

For more information, including George Augspurger's comments, see your dealer, phone (619) 297-282O, or write Dept. QSM-11



MICROPHONE AND ROOM LAYOUT FOR ROBERT TEPPER BASIC TRACKS AT SOUND CASTLE STUDIOS. LOS ANGELES JANUARY 1985, ENGINEER/PRODUCER: JOE CHICCARELLI.

Joe Chiccarelli

R-e/p: What about instrument miking and recording techniques. Let's start with the drums.

JC: I find that, in general, my miking changes a lot. There's a few mikes that I always go back to, but from project to project, and even within a project, I get bored using the same microphone every time. Maybe for a particular album, if I'm thinking of a fatter snare sound, I'll try a Neumann KM86 instead of a Shure SM57. I'll mike top and bottom. Sometimes I don't use the bottom mike, but I like to have it here just in case I need it.

R-e/p: And for kick drum?

JC: My standard miking - and again it depends on the project and the sound I'm after - is either a Beyer M88 or a Sennheiser MD421. The Beyer has got just the right amount of punch, and is not as "slappy" as a 421. It's also got a little warmer bottom end. But if the kick is really dull or not punchy enough. I tend to use the 421. I'll mount the M88 or 421 inside the kick, maybe five or six inches in from the outside rim, pointing at the skin. I also use another mike, an AKG D12, that's mounted three or four feet back from the kick. That way, you get more impact from the front mike, while the back one captures more of the 30 or 50 cycle low-frequency. I build a kind of tunnel over the back mike and the kick to keep out the sound of the cymbals, although sometimes I find I don't need it. I always end up gating that ambient mike, the one that's a little further back, because you get so much cymbal splash. But because it's a D12, it doesn't pick up a lot of top end anyway. I usually roll off the ambient mike, and

add a little bit of 30- to 60-Hz boost, to get a little bit more "puff."

I'll also put up a couple of Neumann U87s for room mikes - or, every once in a while, I'll use Neumann M49s - that are close to the back wall, facing the drums. Sometimes I put them close to the floor, if the room doesn't have a lot of bottom end. But I'll usually just put a stereo pair of 87s and then some others around the room.

Here at Sound Castle, I have an Electro-Voice RE-15 out in the hall that picks up some real trashy ambience. In the isolation booth - which is nice and live - I have two U47s that give a real bright ambient sound. For different tunes, you can have a longer room sound or a shorter room sound.

To prevent the cymbals from bleeding too much into the room-mike tracks, I'm keying the room mikes from the kick. snare, or tom tracks. By keying from a spare cue buss, I'm able to regulate what drum I want to use to open up the room mike. You've got to be gentle with the gating attack; you can't just sort of open and close it like a brick wall because it would sound very odd.

R-e/p: What mikes do you use on toms? JC: Lately, I've been using 421s, because they have a nice edge to them. For the Zappa sessions, I used AKG C414s pretty much on all the toms. I've used 57s every once in a while on toms that are a little dull, and when I want to get some more crack or snap to them. There was a period of time when I liked Neumann KM84s on toms, but sometimes if you have a lot of condensors up on a drum set, it just gets real fizzly, and you end up with phase problems, because the top-end response is so good, and the polar patterns are wider than on a



Detail of Chiccarelli's two-mike technique for kick drum, with a blanket to prevent leakage.

dynamic. Also, the cymbals were getting everywhere, and I had phase cancellation across the kit. Even if you move them around, condensors still give you that fizzly high end, so I go back to dynamics.

On snare, it really depends on the song and the sound I'm after. For ballads or songs where I want to get a fatter snare sound, I'll use either a KM86 or MD441, which are hypercardiods, and help get rid of some high-hat leakage. But, in general, I'll use a 57 on top, because it's just nice and cracky, and on the bottom either a 57, 441 or KM86.

High-hat is usually covered with a KM84; a couple of times I've used a Beyer M160 ribbon. If the high-hat is a little dull, or I can't get in at the right angle, I'll use maybe a C451 or something like that.

Choice of overheads also depends on the sound. For a lot of really tough rock 'n' roll dates, sometimes a pair of M49s sound great - they add a thickness to the cymbals that really seem to work.

R-e/p: And on guitar backline amps? JC: I usually put in a handful of mikes, including a 57, Neumann U67, maybe an M49, U87, U47, and others. I'll mount four, five, or more mikes in front of the amp, at different angles and distances. Then I'll put an 87 back about three to five feet, and another 87, or maybe a 414, way back in the room - I'll try different distances and different combinations. Depending on the sound, I like to squish guitars a lot, especially for rock 'n'roll -I like to get them where the meter doesn't move and just sits right up there!

For compression I like to use old 175Bs — which is really a tube version of the UREI LN-1176; Sound Castle has several of them. They just have a nice distortion to them; there's something about the way the 175 breaks up that sounds great on guitar. I'll also use a dbx 160 on guitar. Or, for things like muted guitar parts, or something you want to be a little cleaner, a little tighter sounding, I'll hook in a 160X.

Lately, I've also been compressing drums more than usual. Rather than leaving the kick and snare unaffected in terms of dynamics, I'll compress them a little bit. Again, I find it just brings up the sound in your face, and gives them

more power.

When I listen to a record, the first thing that I hear is the snare drum. To me, that determines how energetic the track is, how big it is, and how bright it is. These days you really have to have a happening snare-drum sound, or the track sounds wimpy. If the snare drum isn't tough, or at least unique sounding, I feel like I've been sold short on the song.

Vocals, for me, are the most difficult things to mike, because every voice is different, and you can't use just one mike on every single voice. I try out a different vocal mike every day while we're tracking. You'll find that there'll be three or four mikes that work with that particular voice; one mike might work great for the ballads, another for hard rockers, another when the singer is in the upper register, one when he's lower, and so on.

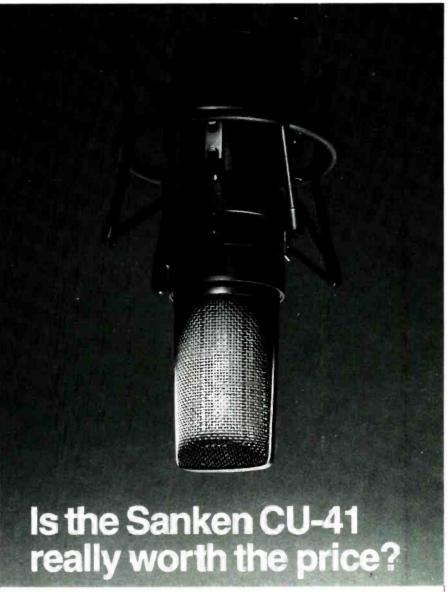
Sometimes I've actually used a combination of mikes for vocals. In fact, for Paul Cotton from Poco we used an Electro-Voice RE-20, and he sounds great. But, for me, there wasn't enough top end on it, so we put an AKG C451 or C452 right on top of the RE-20 — it kind of looked like a space shuttle - and "time aligned" it by moving the 451 back and forth until it sounded right. By just blending in a little bit of the 451 with the 20, we got the air that made Paul's voice sound great.

R-e/p: Have you had an experience with

digital recording? JC: I've mixed a lot of things to JVC VP-900, Sony PCM-1610, and the Mitsubishi X-80. Of them, my favorite has been the JVC; I found that to be a little warmer sounding on the bottom end. Actually I did some Soundstream recording, and the bottom-end response on that system is unbelievable. The Mitsubishi sounded great on tunes that were a little airier, more atmospheric, but on the songs that demanded a little bit more punch and tightness to the bottom end, I thought the bottom end kind of "loosened up," and wasn't as tight as that well-known analog compression sound.

R-e/p: Do you change your mixing techniques for digital?

JC: When you start mixing digital, you become more aware of the flaws in your mixes. Also the dynamics aren't



he Sanken CU-41 is the most expensive microphone of its kind. Its breakthrough double-condenser design gives you textbook performance: a flat frequency response from 20Hz to 20kHz; an inherent noise level less than 15dB; and a dynamic range of 125dB.

But specs alone aren't reason enough to invest in the CU-41. Neither is the fact that leading sound engineers from LA to London, including Doug Perry, Eric Prestidge, Steve Levine and Tony Faulkner, are using the CU-41 to record the likes of Dolly Parton, Anne Murray, Culture Club, and the London Symphony Orchestra.

To really evaluate and appreciate one of the word's first microphones able to capture the full potential of digital recording, you must try the CU-41 yourself. Call the Sanken dealer nearest you to arrange a free trial.

The CU-41 by Sanken. Discover the new standard,



Japan's most original microphone maker.

Exclusive CU-4I Dealers

Martin Audio Video Corp.

423 W. 55th St., New York, NY 10019 (212) 541-5900

Studio Supply Company, Inc. 1717 Elm Hill Pike, Suite B-9, Nashville, Tenn. 37210, (615) 366-1890

Audio Industries Corporation

1419 N. La Brea Ave., Hollywood, CA 90028 (213) 851-4111

Sole agent, Pan Communications, Inc. 5-72-6 Asakusa, Taito-ku, Tokyo 111 Japan Telex, J27803 HiTech/Phone: 03-871-1370

Joe Chiccarelli

squished as much by the tape as they are with analog. So I found that I've gotten a little more finicky in terms of digital mixes. Maybe in terms of making the top end a little sweeter sounding because, in a lot of cases, with digital it comes back sounding a little edgier.

But with analog, it's amazing how much top end goes away in a matter of hours, and more so after a few plays across a head — no matter how demagnatized it is. You cut a track yesterday, listen to it today, and it's not going to sound as bright.

R-e/p: When you track to analog, do you mix a little brighter, knowing that the top end will gradually fade?

JC: No, I don't find that I compensate, because right now it's something we have to live with. I've been using Agfa PEM468 for a lot of years, and I love the way the top end holds on 468 compared to other tapes. I like the sound of halfinch masters: The bottom end is more solid, and the top has a little bit more air than quarter-inch. A lot of people still like the sound of quarter-inch for rock 'n' roll. But, to me, it's just a little too small sounding, and compressed.

R-e/p: Which albums did you mix to digital?

PC: Let me think. The last Poco album, Inanammorata, we did on the Mitsubishi X-80. Ray Manzarek's Carmina Burana we mixed to Sony PCM-1610 and that, because of the dynamics, sounded great on digital. It has these huge, bottom-end synthesizer notes and kettle drums. With analog you would be made aware of the flutter and noise in the quieter passages.

R-e/p: Are there any particular items of outboard or processing hardware that you've been using recently that have impressed you?

JC: The new dbx 160 and 160X are really nice compressors. I use the Drawmer gates a lot, because they have a keying feature that's frequency selective. You can make it open up on the bottom end or on the top end, depending on how you adjust the filters on the key input. I just bought an AMS DMX15-80 digital delay that I love. Number one, it's so clean sounding.

R-e/p: Did you use the AMS to sample sounds?

JC: Yes, I use the sampling feature a lot. Many drum machines, because of their eight-bit sampling, lack of top end. When you add HF boost on the console, it just doesn't sound right. So I've done a lot of things by using a drum machine to trigger a snare or kick drum sound that we have put into the AMS. That sounds really good, because you can get pretty


close to a real tough-sounding snare drum that we've sampled into the DMX.

The AMS RMX-16 digital reverb is also great; in particular some of the ambience programs and the reverse feature. I've also been using the MXR 01A digital reverb, and there are a couple of special effects programs that are fantastic. I was really impressed with the Number 9 effects program, which is like a reverse echo, but has a weird character to it.

R.e/p: What's the memory capacity of your AMS DDL?
JC: 3.2 seconds.

R-e/p: Are you thinking of increasing that capacity?

JC: To 25 seconds? Maybe at some point, but I find that if you want to fly in a whole chorus of background vocals, for example, it's just as convenient to dump it to half-inch tape and back



again. Plus the fact that then it's a challenge to get it in time! [Laughter]

R-e/p: You don't lay it over to a twotrack with center-channel timecode and then synchronize it with the multitrack? JC: Actually, that's a great idea. I never thought of trying that. One of the new Studer A810s, Otari, or MCI two-tracks with timecode would be useful.

With two multitracks it's fun doing that. If you have a slave full of background vocals, you can easily program in an offset as you dump them back into the master tape. Like moving what's in the first chorus to the second chorus.

R-e/p: Do you do many 46-track sessions?

JC: More and more lately. It seems that with all the drum machines and synthesizers, plus wanting to record effects on tracks, and tracking more things in stereo, I can't get away from it.


It also saves wear and tear on your master when you're overdubbing. If I can, I love to record my basics on 16-track, and then sync up a 24-track for


the overdubs. The 16-track sounds great, because the extra track width gives you a tougher and quieter sound. Sometimes it's impractical to go 16, because a lot of studios don't have a 16-track, or the headstack is hidden away somewhere and they've forgotten where it was!

R-e/p: With the growing emphasis on synthesizers and drum machines, are you getting more into the using sync tracks, sequencers and things like that? JC: Pretty much on every track I'm doing now - unless it's a "feel" thing, where it can't be done to a click - I'll find the tempo and print a sync tone from the LinnDrum, plus a cowbell or whatever it is for timing purposes. Provided that the take is in time with the click track, that gives you the ability to add sequencers, or trigger things from a Linn trigger track. Or if you run a whole different drum texture for one verse of the bridge, you can easily punch in a LinnDrum with some weird sounds, or some sampled sounds from the AMS. I'm trying to get hold of the new Roland SBX-80 Sync Box, which allows everything to be triggered from SMPTE timecode. That would allow you to roll the tape to the middle of the song and just punch right in on it, as opposed to having to run from the start of the tune all the time. I would like to be able to reference the drum machines and sequencers to the SMPTE track. That way, if I put in a drum pattern in at such and such a timecode number, you just go to that location and it's all in sync in a matter of a couple of beats. The unit fires off trigger codes and MIDI pulses when the location arrives from the tape.

R.e/p: There seems to be an emphasis being placed these days on subtle "textures" and "colors" in a production. Are you a particularly visual producer? Do you have a complete "picture" of the finished product before you start a project? JC: After getting input from the artists. I try and visualize how I want the finished record to sound - how big I want it; how deep I want it; what kind of textures and instruments I want to use. But it always changes. Things that you have in your head to begin with, all of a sudden don't work, or you decide you want to take a left turn. Or maybe your picture was a little too restrictive, and you want to get a little wider with it by putting in unusual percussion sounds, or whatever it might be. But I do try to get a picture of who the artist is, and what he wants to sound like, and build the record around that.

But with all the technology available in a modern recording studio — and the ability, with drum machines, digital delay and reverb, to come up with a wide variety of textures — it is more important than ever to maintain a very clear focus on who the artist is, and what they want to sound like. That's the challenge of the creative producer.





The TASCO Harwell System on Tour with Judas Priest at the Long Beach Arena

by David Scheirman

n the early Seventies, several pioneering concert-sound companies, including Clair Bros., Showco and Stanal Sound, developed loudspeaker systems intended for use in a "flying" configuration. As large, multi-purpose convention centers and sports arenas became acceptable venues for live-performance musical events, the larger sound reinforcement systems being brought into play required specific hardware arrangements to enable the loudspeakers to hang, or fly, from the venue's ceiling.

Innovators in the field, such as Bill McManus (McManus Enterprises, Philadelphia), developed methods for using chain-motor hoists to suspend heavy lighting trusses above performance stages. Early flying sound systems used similar techniques and

hardware to suspend existing loudspeaker enclosures.

Today, many concert sound systems are deploying loudspeaker arrays that have been engineered specifically with hanging requirements in mind. And, as hanging-system technology has progressed, it has become apparent to firms involved in the field that correctly designing the array itself is perhaps of greater importance than the make-up of an individual speaker cabinet. For example, a loudspeaker enclosure that works well as a stand-alone device may not provide optimum results when used as part of a poorly designed flying system array.

One concert-sound system specifically engineered for use in a flying configuration is the Tasco Harwell

System, and named after the English engineering firm that developed it. Tasco is a British-based, full-service entertainment production company that also maintains systems in the United States, with office and warehouse space in the Los Angeles area. The Tasco Harwell System has been deployed for recent, major arena tours by such artists as Duran Duran, Diana Ross, and Judas Priest. In the Spring of 1984, this writer made a trip to the Long Beach Arena in Long Beach, California, to observe the system in action as Judas Priest played two sold-out nights at the 13,000-seat venue.

System Design Concepts

"In Britain, there are probably only a half-dozen venues the size of the

AN AUDIO TAPE MACHINE FOR BOTH SIDES OF YOUR MIND

Whether you're an engineer, an artist, or both,

ALIC

Otari's MTR-90 will satisfy your most demanding ideas of what a mu ti-chan-

nel recorder should be.

Once you, the engineer, have put its servo-contro led and pinchroller-less tape guidarce system through its paces, no other will do And when the artist in you experiences the MTR-90's sound, you'll know

its superlative electronic specifications will never compromise your recordings. And when the both of you need total session control, the MTR-90 is equipped with a full-function remote, and an optional autolocator.

Post-Production professionals will quickly discover that the MTR-90, when equipped with Otari's new EC-101 chase synchronizer, is absolutely the finest performing tape recorder in the world—nothing else even comes close.

And, of course, you're a businessman, so you'll apprec ate that the "90" is also the best bottom-line decision ... because it delivers performance without extravagance. From Otari: The Technology You Car. Trust.

Contact your nearest Otari dea er for a demonstration, or call: Ctari Corporation, 2 Davis Drive, Belmont, CA 94002, (415) 592-8311

Telex: 910-376-4390





FLYING ARENA SOUND SYSTEMS

Long Beach Arena in the entire coun-



try," notes Tasco crew chief Tony Blanc(pictured left). "Also, the typical tractor-trailer truck is of smaller dimensions. PA gear, as a general rule, tends to be smaller than it is here in the United States due to such factors. How-

ever, there is a great need in the North American market for arena flying systems. Tasco needed systems like this one to service its clients who were touring this country, including acts like Judas Priest. The Harwell design group developed this system in England, and it has seen extensive use all over the European continent. Since bringing the first Harwell system over to this country, we have been working it practically non-stop.'

Blanc feels that several features of the Harwell speaker system make it particularly innovative. "In my opinion, there are only four designers or companies that are actually working on the development of anything that is really new in concert speaker systems — [a design] that is not just a rehashing of the same old ideas that have been around for over 30 years. In Britain, you have Dave Martin of Martin Audio, the Turbosound Rentals people, and the Harwell group. Here in the U.S., John Meyer is developing some interesting new systems.




Figure 1: The Tasco Harwell system comprises three different types of enclosures (bass, low-mid and high-mid) that are combined in multiples of various configurations to form a massive flying system array. Shown here is half of the overhead system (stage right).

To me, everything else just looks and sound about the same.

Tasco's Harwell system comprises multiples of three different types of loudspeaker enclosures. "The packaging of a road system today is very important," Blanc explains. "If you put all of your components in one box, that's like putting all of your eggs in one basket, so to speak. The system will not be nearly so versatile, in terms of being able to direct different parts of the speaker system to different acoustical areas. On the other hand, having a half-dozen different types of boxes, in all sizes and shapes, makes for a very difficult truck pack,

as well as being time consuming. We feel that this system is a good compromise between the two.

Blanc also notes that the system is in a state of design evolution, and a newer version is in the works that features smaller cabinets.

Loudspeaker Cabinets

The Tasco Harwell System as supplied to Judas Priest contained three different types of cabinets. The boxes were designed with identical width and depth dimensions (40 by 40 inches). The largest box is the bass cabinet, measuring 48 inches high. Half-sized mid-bass and high-mid

Figure 2: Component layout of Harwell System loudspeaker cabinets.

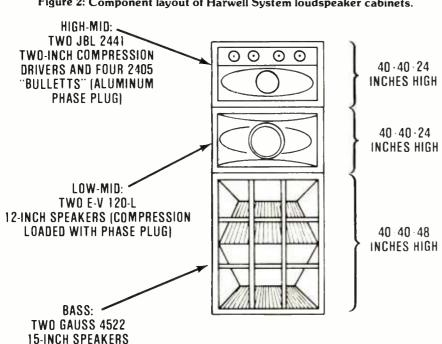



Figure 3: Tasco bass cabinets, each measuring 40 by 40 by 48 inches high, were left on travel dollies and stacked at floor level.



Three-layer mesh grille resists denting for better element protection and appearance.

High-output moving-coil dynamic cardioid capsule.

Felt dust cover protects entire element.

All grille screens soldered inot glued) to brass retaining rings for maximum strength.

Two integral shock mounts to reduce cable and handling noise.

10 reasons why you can't buy a better vocal microphone!

*We have six more very colorful reasons to choose an ATM41a: Red, White, Blue, Green, Black, and Gold! Each custom-color ATM41a comes with matchingcolor 25-foot cable, complete with connectors. Look as great as you sound!

There's one other reason why you'll put the ATM41a first in vocal microphones. Listen. Our sound blows them all away! Try it today at your Audio-Technica sound specialist.

audio-technica



AUDIO-TECHNICA U.S., INC., 1221 Commerce Dr., S. ow, OH 44224 216/686-2600

Gcing vrireless? Write to Nady Systems, 145 65th St., Oakland, CA 94608 for details on the ATM41a/Nady combination.

filter-

Precisionmachined body of materials selected for perfect balance, shaped for comfort. Aluminum'

Zinc Allov-

Rear acoustic phasing chambers for shaped low-end frequency response.

Armorized finish* resists chipping.

Professional 3pin balanced output connector connects directly to element with no heavy transformer.



Real-World Performance Is More Important Than Numbers On A Test Bench."

Patrick Quilter Vice President/Engineering. QSC Audio.

QSC is proud of the bench specs on our top-of-the-line Series Three amplifiers. We "measure well," just like other good amplifiers. But what sets QSC apart are the design

features that don't show up in the "numbers." Features like exceptional reliability,

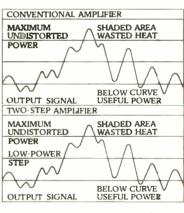


easy interface with any system, a compact roadworthy chassis and the extra audio excellence that comes from carefully selected components and an optimized circuit design. The design philosophy behind the Series Three is to provide professional, reference-quality amplifiers capable of performing flawlessly in the most rigorous applications. We started by carefully selecting components, bringing together some of the most respected electronics in the industry. This includes devices like the 5532 op amp, the complementary metal-case Toshiba transistors, and high-density filter capacitors. The best components make for great specs, of course. But it's how you assemble them that determines an amp's value in real-life applications. Our increased-efficiency linear output design



makes the Series Three a leader in the field. The Series Three combines a dual mono design with separate power supplies whose characteristics are matched with the high efficiency output stage to offer momentary power twice that of the RMS power (3 dB dynamic headroom). By using a multiple level DC power supply, which provides just the right amount of power required by any given output voltage, we've been able to dramatically reduce waste heat without sacrificing the excellent sounds of conventional linear designs. Because there is less waste heat, the need for built-in cooling fans is eliminated. This means Series Three amps are more compact than conventional amplifiers—you get more power per inch of rack space. And because heat is Public Enemy #1 for audio components, the heat-eff-cient design of the Series Three makes for a more reliable power amp. If something does go wrong, though, the modular design of the Series Three makes service easy. Each channel is built into its own front-removable mod-

ule. It can be taken out for service without having to take your entire rack apart, and a spare module can be readily slipped in. A lot of design ideas work fine on paper; but, at QSC, we build power amplifiers for real-world performance. When you dissect the Series Three, you come up with a lot more than spec sheet buzzwords. What you get along with the



"good numbers" is a carefully integrated package of features you can count on in the field. For more information contact: QSC Audio Products, 1926 Placentia Avenue, Costa Mesa, CA 92627, (714) 645-2540.

For additional information circle #42





FLYING ARENA SOUND SYSTEMS

cabinets complete the package, and each measures 24 inches high. The bass cabinet (housing two, 15-inch speakers) weighs approximately 310 pounds (Figures 1 and 2).

Loudspeakers used to handle the bass-frequency band are Gauss Model 4582s. These units are housed in a folded-horn enclosure that features extensive bracing to maintain the cabinet's structural integrity at extremely high sound-pressure levels, and are fed a signal of 20 to 200 Hz. (Figure 3).

The low-mid cabinet contains two Electro-Voice Model 120L 12-inch speakers housed in a unique enclosure that features a large foam-filled phase plug. The speakers are compression-loaded into a fiberglass horn that provides exponential flares in both the vertical and horizontal planes. These cabinets handle the 200 Hz to 1.2 kHz bandwidth.

The high-mid cabinets each contain two JBL Model 2441 two-inch compression drivers loaded via a four-way manifold throat onto a custom fiberglass horn. An aluminum phase plug also is employed. The midrange frequency bandwidth is 1.25 to 6.3 kHz, high frequencies being presented with four JBL 2405 HF radiators housed in the same cabinet and operating in the 6.3 to 18 kHz band.

For Judas Priest, Tasco supplied 30




Figure 4: Subwoofer cabinets were arrayed on the floor behind the sound wings, pointing straight up. A narrow-bandpass signal of 20 to 80 Hz was passed through them.

bass cabinets, 32 low-mid cabinets, and 28 high-mid cabinets. Additionally, 12 bass cabinets were supplied for use as subwoofers. Positioned on the floor behind the sound wings, six per side, these bins were fed a narrow-bandpass signal of 20 to 80 Hz (Figure 4)

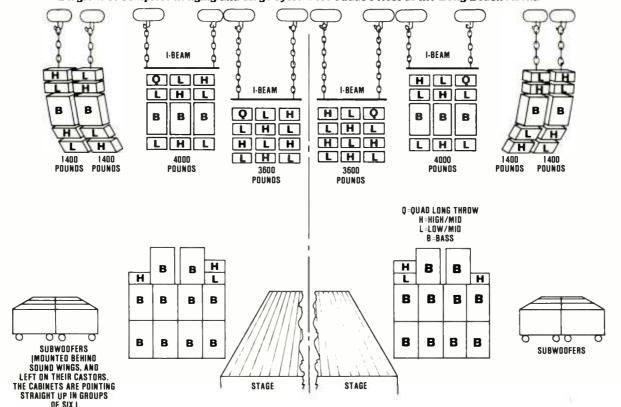
For long-throw high-frequency coverage, four cabinets were also supplied, each housing four JBL Model 2441 drivers mounted on long-throw fiberglass horns. These boxes were positioned in the hanging array so as to point towards the parts of the arena that were farthest from the loud-speaker system.

All told, the loudspeaker system contained a total of 84 15-inch speakers, 64 12-inch speakers, 72 two-inch compression drivers, and 112 high-frequency "bullets." The majority of the bass enclosures stayed on the ground (10 in the air, and 32 down, including the subwoofers), while a majority of the low-mid and high-mid cabinets were flown (Figure 5).

Flying the Sound System

Rigging requirements for the sound system in the Long Beach Arena total 12 individual hanging points. Each "point" comprised a spot in mid-air to which a single chain-motor hoist

Figure 5: Block Diagram of complete hanging and stage system for Judas Priest at the Long Beach Arena.



Eventide's Newest Harmonizer® Bursts Upon The Audio Scene



The H969 is coming through to deliver...

The Cleanest Audio

The H969's new ProPitch™ digital electronic-splicing algorithm gives you the cleanest, most glitch-free pitch change ever. Deglitching is active over a wider bandwidth, too — a full octave wider. And Eventide has employed 16 bit linear PCM circuitry in the H969 for the first time in a Harmonizer, for superb audio performance in all modes.

The Easiest To Use

We know that you don't always think in terms of "pitch ratios". Sometimes, you simply want to go up a major third, or down a fifth. So to make things easy, the H969 gives you twelve "instant" pitch change presets. Setting a precise major third, minor third, fifth, seventh or octave of pitch change is a cinch — just push one button. Each interval can be selected as a sharp (increase pitch) or flat (decrease pitch). There are also instant presets for sharp and flat micro-pitch change, for vocal doubling and effects.

You choose from two ways to select pitch ratios and delay times on the H969 — positional and auto incremental. Individual coarse and fine adjust controls make it a snap to get exactly the pitch ratio you want. And once you choose your settings, the digits are rockstable. Unless of course, you ask the H969 to automatically vary the pitch ratio — up or down, at your choice of speed.

To make the H969 as easy to use in live performance as it is in the studio, we've included a front panel preamplified input, in addition to the usual XLR-type studio level input. Just plug in your instrument. There's a companion front panel output jack, too. The H969 also has remote line in/out switching capability, plus remote pitch ratio/delay time set provisions. A keyboard can also be accommodated.

The Widest Delay Range . . . And More

With the H969, you get much more delay than we've ever put into a Harmonizer before — 1.5 seconds at full bandwidth (40Hz - 15kHz ± 1 dB). Need even more? Just hit the "double mode" button and you can extend delay range to over 3 seconds, with 8kHz bandwidth. For added convenience, you can choose and save any five delay times for instant recall. Delay time and pitch ratio are each displayed on an independent readout.

The Broadest Array Of Effective Features

The H969's full 1.5 / 3 + second digital memory is available in Infinite Repeat as well as Reverse Audio modes, dramatically increasing the versatility and usefulness of these effects. You can also vary the length of the reversed or repeated audio segment after capture. Pitch change, Flange and Doppler effects can be used in tandem with Reverse and Repeat modes.

Flanging on the H969 Harmonizer offers unlimited options. Flange sweep rate can be varied over a very wide range, or you can sweep manually. You can freeze the flange sweep at any point you select, and you can preset the point at which the flange sweep begins. We've also added a new Doppler mode.

The Best Harmonizer Ever

The H969 is an addition to Eventide's full line of Harmonizer special effects units. Our industry standard H949 is still going strong. The H969 ProPitch Harmonizer maintains Eventide's leadership position. For your most demanding applications, the H969 represents the state-of-the-art in pitch change technology. Hear it at your Eventide dealer soon.



One Alsan Way Little Ferry, N.J. 07643 (201) 641-1200

FLYING ARENA SYSTEMS

could be attached. Double-bridled half-inch steel cable was used to support each point.

"In England, there are very strict laws concerning the hardware and methods that may be used to suspend anything above the general public," Blanc notes. "Half-inch steel is mandatory, and the nylon span-set straps that are commonly used over here in the U.S. have traditionally not been allowed."

Two-ton, CM-Lodestar chain-motor hoists lifted the weight of the loud-speaker system off the ground and into the air above the performance area. Rigid I-beams attached to two motors supported four sets of speaker enclosures, with each set weighing up to 4,000 pounds, including hanging hardware. Additionally, four sets of enclosures were single-hung (one motor), with each set weighing approximately 1,400 pounds, including cable.


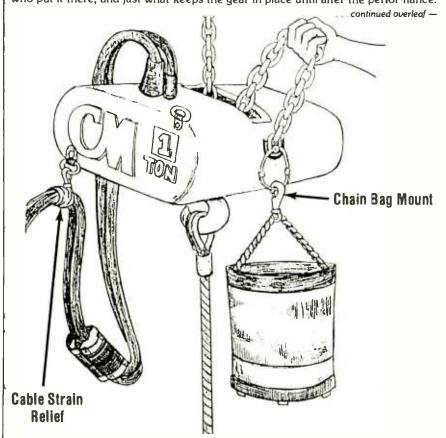


Figure 6: For Judas Priest, Tasco supplied a total of 42 bass cabinets, 32 low-mid cabinets, 28 high-mid cabinets. Ten bass bins were stacked per side on the floor, with an additional six cabinets per side used as subwoofers.

HANGING SOUND SYSTEMS Keeping the Hardware in the Air

any a concert-goer has enjoyed the sound of shows presented with hanging arena systems. Since the early Seventies, sound-system rental firms have been faced with the challenge (and responsibility) of hoisting thousands of pounds worth of loudspeaker cabinets into the air above the performance area.

Chances are that few audience members actually stop to consider exactly how that ponderous black mass of sound and lighting equipment was suspended in mid-air, who put it there, and just what keeps the gear in place until after the performance.



A total of 12 motors and four Ibeams kept a total of 68 cabinets, weighing approximately 20,800 pounds, suspended for the duration of the performance event (Figure 6).

"The system configuration that you see in use here is what has worked out to be the best-sounding and most

practical method of using this system with Judas Priest," explains Gordon "Gungy" Patterson (pictured right). "I have experimented with using it in a variety of different setups; it has worked out best to leave most of the



system's low end down on the deck, and to get the high-frequency components up in the air. Since the speaker system is laid out in a modular fashion, I am able to pick and choose just how much of each frequency bands I want to stay down, and how much to go up in the air.

The system, as you see it here, is set up in pretty much this same configuration in every venue that we play. That gives me a very consistent audio system to work with for presenting the band's music. The variable, of course, is the particular acoustics of each hall."

Amplification and System Front End

BGW and Crown amplifiers powered the Judas Priest system, bass cabinets being driven by BGW Model 750-B and 750-C units, bridged mono, with four, 15-inch speakers connected to



Does More for You Every Day, And Sounds Better Doing It.

Day after day, as the studio calendar shows, our incredibly versatile Generation II software package fulfills the promise of the Eventide SP2016 Effects Processor/Reverb. Each SP2016 is shipped with all of the effects shown, already installed and ready to use.* And Generation II software puts you in control of a wide variety of parameters for each program. What's more, there are even more programs to come.

Program software is supplied data-compressed onto 11 ROM chips.

But what the calendar photo can't convey is the noticeably superior audio quality of our effects. Especially on the most critical reverberation programs, our proprietary SP2016 hardware and advanced Generation II software designs make a difference you can readily hear. So let your ears decide. The SP2016 is available from a very select group of Eventide dealers. To arrange for a demo by an SP2016 dealer, just call Eventide at (201) 641-1200.





In the early evening of Sept. 17, 1973, Jay Barth was at the wheel of a 22 ft. utility truck that was loaded with sound equipment. Just south of Benton Harbor, MI an oncoming car crossed the center-line; fortunately Jay steered clear of the impending head-on collision. Unfortunately, a soft shoulder caused the truck to roll two and one half times. Exit several Crown DC-300A's through the metal roof of the truck's cargo area.

The airborne 300A's finally came to rest—scattered about in a muddy field, where they remained partially submerged for four and a half hours.

Jay miraculously escaped injury; the amplifiers apparently had not.

Unbelievably, after a short time under a blow-dryer all the amps worked perfectly and are still going strong.

The rest - and the truck, is history.








Figure 7: Representative power amplifier racks housed BGW-750s and Crown DC-300A models.

each single amplifier. The bass cabinets used as subwoofers were driven by Model 750-As run in stereo mode, with one cabinet driven by each

FLYING ARENA SOUND SYSTEMS

amp side. BGW Model 250s powered the low-mid cabinets in bridged mono, with each amplifier driving four loudspeakers.

Crown DC-300As powered the highmid boxes, two cabinets containing four, two-inch compression drivers being driven by each channel. In addition, eight high-frequency "bullets" were connected to other channels. The long-throw horn cabinets were powered by BGW Model 250 amplifiers with four drivers per amp channel (Figure 7).

"The power section of this system is undergoing changes right now," explained Tasco's Tony Blanc. "The company recently bought out all of the amplifier racks that were used by an East Coast sound company; that is where all of these older DC-300As came from." ... continued overleaf —

HANGING SOUND SYSTEMS . . . continued

The universally accepted method of hanging today's sound systems from the ceiling beams of arenas makes use of electric chain hoists, such as those manufactured under the name C/M Lodestar. A typical arena tour travels in a self-contained fashion with one or two dozen motors, along with steel shackles, bridles in assorted lengths, and nylon Span-sets (endless-loop, high-capacity load-bearing straps) for use in lifting and suspending the sound and lighting systems. Typically, this hardware is overseen by high-climbing, strong-backed individuals known as "riggers."

Most major touring sound companies maintain their own stock of rigging gear for use with arena sound systems. Chain motors are also a common sight at large outdoor festival sites, where they are used to construct "elevators" for assembling the towering stacks of loudspeaker cabinets.

Rigging as a Service Industry

Oftentimes, sound (and lighting) firms will find the rental of rigging gear to be more cost-effective than actual purchase, an economic fact that has led to the development of specialized rigging companies, formed to serve the touring entertainment industry.

Stage Rigging, Inc. (P.O. Box 95, San Carlos, CA 94070) has grown from humble beginnings (six hoists) in 1977 to now being one of the nation's largest specialty rigging firms for touring shows. Under the direction of Rocky Paulson, the firm's working stock of more than 150 chain motor hoists has recently serviced such arena tours as Huey Lewis and the News, Barry Manilow and Neil Diamond.

"Sound companies often come to us because they do not want the responsibility of owning, maintaining, and inspecting rigging gear," explains Paulson. "Sound engineers would usually rather be digging into an amplifier than an electric motor!"

C/M Lodestar hoists are commercially available with rated capacities ranging from \(\frac{1}{8}\)-ton [250 pounds] to two tons. One-ton and two-ton motors are by far the most popular sizes for hanging sound gear. A hoist with a one-ton rating is able to dead-lift 2,000 pounds of speaker cabinets, steel shackles and cabling into the air, and hold it there indefinitely (at least until the concert is over!).

"The load rating is a bit misleading," notes Paulson. "There is actually a 5-to-1 safety factor built into every part of a C/M hoist. A clutch prevents the unit from actually lifting more than 125% of its rated capacity, but it can actually bear a standing load five times that weight before you would see hoist failure or broken parts. But it is very important to not exceed the rated load capacity of a given hoist."

Most users of rigging systems rely on 220V AC models of the chain-motor hoists. However, occasionally a sound company will opt for the 110V version. Paulson feels that the 220V is the best choice: "Each 110V unit draws up to 15 amps when operating," he points out. "But, when you have initial start-up of the motor, you have three times the current draw, and that takes a pretty heavy-duty power-distribution system to run on 110 volts."

Q: What 3 things are in every top recording studio?



A:

- leading musicians
- state-of-the-art equipment
- staff trained at the Institute of Audio Research

Learn Multi-track Recording Technology in our own professional recording studio and fully equipped labs.

> Register Now.

Call or write for information.



Institute of Audio Research

64 University Place Greenwich Village New York, N.Y. 10003

Established

(212) 677-7580

Licensed by N Y State Dept of Education Approved for Veterans Training

HANGING SOUND SYSTEMS . . . continued

Strapping Up the Sound System

Once upon a time, component sound systems were piled and strapped onto cumbersome platforms or "baskets" that had hook-up points for attaching steel cables and the chain motor. Today, most touring arena sound systems are set up with simple I-Beam or bar hardware. Nylon straps with safety clips are often used to assemble modular speaker cabinets in vertical columns. Each cabinet will typically have integral stress-rated hanging points.

"There are now some excellent synthetic materials for use as rigging gear, including nylon," explains Paulson. "We have available to us a wide range of hooks and fitting made from many different synthetic materials — far more items than are supplied in steel. However, steel cable is still a very big part of what goes into putting a sound system into the air."

Even with laboratory-tested hardware and conservatively rated load capacities, proper operation and maintenance techniques are a critical part of using chain motors to suspend sound systems above performers and audiences. As with a chain, any technical system is only as strong as its weakest link.

"Constant, regularly scheduled maintenance is important," advises Paulson. "Many sound companies may own motors and rigging gear, but it can be expensive to keep somebody on full-time to stay on top of it all the time and assume responsibility. Lives can depend on the proper or improper use of rigging hardware."

Stage Rigging, Inc. maintains expensive liability insurance coverage, as do other reputable rigging firms and sound companies involved in hanging systems. Fortunately for the touring entertainment industry, rigging accidents are few and far between. "Ultimately, the overall responsibility rests with the act, and the show's promoter," says Paulson. "We like to think that touring acts use our services because they know they are getting well-maintained rigging gear set up by knowledgeable, competent technicians. It helps to minimize their risk."

Hanging an arena sound system is a bit more complicated than hanging a picture or chandelier. Before attempting a first-time involvement in these highly specialized techniques, sound company personnel would do well to thoroughly research the subject.

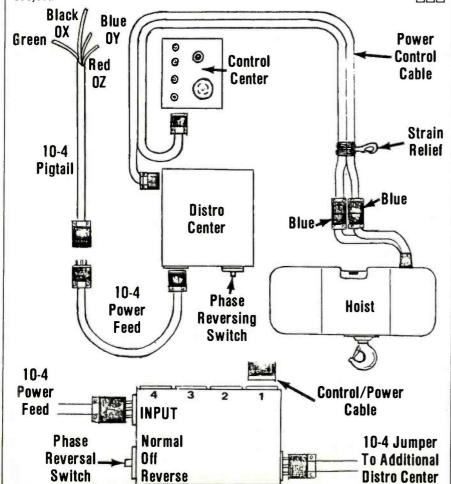




Figure 8: Two Midas 32-input consoles provided a total of 64 input channels. The console at left was used as a submixer for drum channels, and to service the opening act.

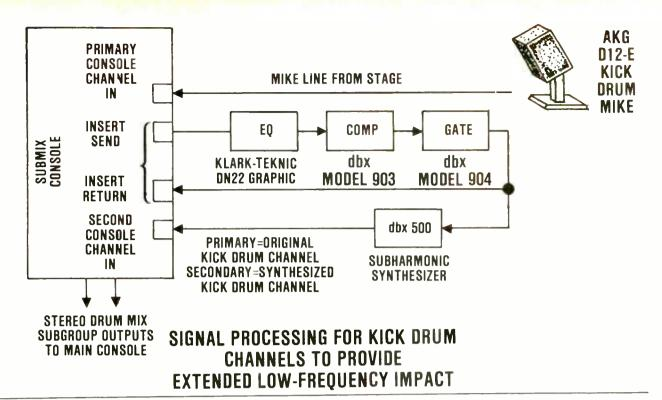
A Midas 32-by-8 main house console equipped with Pro-4 modules and auxiliary effects busses was supplemented with a Midas 32/8 submixer to provide a total of 64 inputs (Figure 8).

"The desk that I am using as a submixer has Pro-5 modules," notes Patterson. "The basic difference there is the parametric mid-band. I am taking three stereo pairs from it into the main board: two pairs give me the tom-tom and overhead drum mike submixes; then a stereo pair from the master of the submix board is injected into the main board."

Main left and right output signals from the Midas console pass through Klark-Teknik Model DN27A thirdoctave graphic equalizers, and then passed through dbx Model 165 Overeasy compressor/limiters. Model SFX-MP electronic crossovers are manufactured by Tasco London. "These crossovers were put together and modified specifically for the Harwell System," explains Patterson. "They can be used either as a mono, six-way crossover, or as three mono, two-ways. Obviously, they work well for multiple-mix stage monitoring applications as well as for the main drive crossover in the house system."

Additional dbx Model 162 stereo compressor-limiters were provided for use on the midrange and high-frequency bands of the crossover outputs. A Klark-Teknik Model DN60 real-time analyzer provided graphic visualization of the system's frequency response in the room. The system's main drive components were housed in one of three matching electronics racks (Figure 7).

Additional signal-processing and special effects devices included a Roland SRE-555 Chorus Echo, a Lexicon Prime Time, Eventide Harmonizer, and a Lexicon Model 224X digital reverb. An additional rack housing dbx 900 Series compressors and noise gates was used for channel-insert applications on vocal, drum and




instrument microphones.

Heavy-Metal Kick Drum

To give Judas Priest's heavy-metal fans the full benefit of the subsonic impact of a bass drum unleashed on an unsuspecting arena, Patterson uses an interesting set of processing devices, as shown in the accompanying block diagram. The channel-inserted chain of devices includes a Klark-Teknik Model DN22 graphic equalizer, a dbx Model 903 compressor module, and a 904 noise gate

module. The processed signal is then passed through a dbx Subharmonic Synthesizer ("Boom Box"), returned to the submix console channel, and eventually finds its way into the main console.

"The really deep, heavy bass drum



It speaks for itself.

We thought about hiring an expensive superstar to extoll the virtues of the famous Orban 622B Parametric EQ. After all, there are 622B's backing up superstars worldwide in recording studios, arena shows, broadcast facilities...you name it! But we decided not to. Because ultimately, the Orban 622B speaks for itself—it's the most widely used, popular professional Parametric in the world.

The 622B combines full, four-band Parametric equalization with tunable notch filtering to offer extraordinary versatility and control. Our "constant-Q" design provides -40dB attenuation while allowing gentle, musically-useful broadband EQ too. This makes the 622B ideal for critical sound reinforcement chores as well as studio production work.

Call your local Orban dealer for further information.

orpau

Orban Associates Inc. 645 Bryant St. San Francisco, CA 94107 (415) 957-1067 TLX: 17-1480

FLYING ARENA SOUND SYSTEMS

sound is an important part of Judas Priest's concert sound," notes Patterson. "Just putting the mike up there by itself doesn't really get me the desired effect without low-end feedback. It may seem like a lot of trouble just for the sound of the kick, but it works."

Microphones and Inputs

"With the high stage-level soundthat we are dealing with, the noise gates are important, particularly on the drum microphones," explains Patterson. "This show would be much more difficult to mix without them."

Two bass drums, the rack and floor toms, and a snare top and bottom mike are all gated with dbx Model 904s. A double-neck bass (four- and eight-string) took up two inputs, and other devices included Moog Taurus bass pedals and stereo guitar cabinet microphones, as well as special echo effects guitar pedalboard. Nady wireless units were used for the electric bass and guitars.

"I keep half of the submix console—16 inputs— open for use by the opening act on the show," comments Patterson. "That way, their sound-



Figure 9: Three matching electronics racks housed a variety of signal processing gear. The main drive rack, at left, contains a Klark-Teknik DN60 real-time analyzer and DN27A graphic equalizers, two dbx 165 compressor-limiters, and Tasco SFX6-MP electronic crossovers.


man can set up his mix on that desk, and it doesn't affect what I have set up on my inputs. It works out well for both of us."

The crew chief finds that setting up the house mix position in an arena such as the one in Long Beach requires some forethought. "If you put yourself too far back in the reverberant field, you will have a tough time mixing the show," he offers. "However, being too close to the stage will actually put you underneath the throw of the flying system, so you don't get an accurate idea of what is happening behind you in the room. I use some gear down on the deck, at stage level, but I like to be able to hear the entire system, not just *part* of it. Generally, about a hundred feet back in an arena this size will work well for me."

Stage Monitoring

Stage monitor sound for Judas Priest is handled by Tasco's Martin Rowe. An active splitter system feeds a Midas stage console equipped with Pro-4 EQ modules. Six Klark-Teknik graphic equalizers and six Yamaha Q1027 equalizers provides graphic

Figure 10: The monitor mix position, overseen by Martin Rowe. A 12-mix Midas stage console is augmented with Yamaha Q1027 and Klark-Teknik DN27A graphic equalizers.



MONITOR YOUR STEREO SOUND WITH STEREOSCOPE™



AM and FM stereo broadcasters, cassette duplication facilities, television and film post production houses, and recording studios can verify stereo phase and separation, VU levels, peak levels, and time code phase with AM-1 and AM-2 StereoScope Audio and Time Code Monitors.

- CRT DISPLAY OF STEREO AUDIO
- X/Y DISPLAY FOR STEREO PHASE AND SEPARATION
- TIME CODE DISPLAY OF PHASE AND GENLOCK
- VU METERS FOR LEFT AND RIGHT CHANNELS
- LED PEAK DISPLAYS SHOWING HEADROOM AVAILABILITY

See us at NAB Booth # 1336 or call or write us.

B & B SYSTEMS, INC.

28111 N. Ave. Stanford Valencia, CA 91355 (805) 257-4853



Figure 11: A variety of floor slant monitor speakers were provided, featuring JBL, Cetec-Gauss and Electro-Voice components.

controls for each of the 12 outputs (Figure 10).

A variety of slant floor monitors were provided, with components by Cetec-Gauss, Electro-Voice and JBL. One pair of slants targeted for the guitarist featured Electro-Voice EVM Series 12-inch loudspeakers, the same as used in the guitar amplifier cabinets (Figure 11).

The massive side-fill monitor stacks included Martin bass bins, Community Light & Sound mid-bass flares, and JBL horns and lens units (Figure 12).

Subjective Comments

While walking throughout the seating areas of this cavernous venue, I noticed a fairly high reverberance factor when the room was empty. 120 dB bursts of pink noise used to adjust the system's crossover levels were quite irritating in the vacant hall. Playback music was difficult to listen to.

Figure 12: Massive sidefill monitor stacks included Martin bass bins, Community Light & Sound mid-bass flares, and JBL horns and lenses.



However, with live program material in the sold-out arena at showtime, it was a different story. At the console and throughout the floor seating area, full-frequency sound was presented with a very clear mix. The subwoofer section enhanced the performance with a tremendous boost in the lower register.

In the uppermost regions of the arena, the system had a very warm characteristic, with mid-bass frequencies overshadowing the higher frequencies. This situation was reversed when one listened to the system on-axis with the high-frequency cabinet arrays from the seating areas

level with the hanging components.

Variances in predominant frequencies were seemingly due to the physical construction of the arena itself, as opposed to this particular system and its method of deployment. A centrally located single point-source cluster would have its obvious advantage in such a setting. However, flying concert-sound systems such as this one have made possible the presentation of high-level contemporary musical events, with a maximum number of seats available to the public due to the clearer lines of sight than if the same amount of loudspeaker enclosures were stacked on the stage.

At Last, a 200 Watt Coax!

Everyone knows the benefit of a well designed coaxial loudspeaker... a single-point sound source. Until now, the most popular coaxials presented severe power limitations...had to have "trick" crossovers... and needed time compensation. Gauss technology has changed all that.

The new Gauss 3588 is the first computer designed coaxial. But, we know computers can't hear, so we used a panel of 'golden ears' at the fall AES to help determine the final sound of the loudspeaker. This combination of computer design and great ears gives you a coax with the sound and the power you want!

With a conservative power rating of 200 watts RMS, this new Gauss coaxial has been tested to 750 watts delivering clean sound...and can "coast" along at control room levels still delivering great sound. Metric sensitivity is 95dB for the low frequency and 109dB HE.

Because of our proprietary design parameters, both drivers are virtually in the same acoustic plane, eliminating the need for costly time compensation networks. For bi-amp operation, you can use any standard professional quality crossover.

The unique cosh horn was designed using Gauss's exclusive Computer Aided Time Spectrometry (CATS™) program. This design provides an extremely stable image... reduced second harmonic distortion... and virtually no midrange shadowing.

For additional information on the new Gauss coaxial loudspeaker, call or write Cetec Gauss, 9130 Glenoaks Blvd., Sun Valley, CA 91352, (818) 875-1900. Or better yet, hear it at a selected sound specialist soon.





For additional information circle #49

he first part of this article, published in the December 1984 issue, concluded with a description of stereo monitoring conditions prevailing throughout our listening sessions, which made use of JBL 4310 and 4320 monitor loudspeakers, as well as AKG K-141 stereo headphones.

Before proceeding with the actual evaluations of the various stereo techniques and the individual microphones themselves, I would like to acknowledge again the presence of subjective factors in this process. One example is the problem of separating stereo qualities from microphone qualities. For this reason, our 20 participating auditioners in this round of evaluations were asked to concentrate upon their perceptions of the qualities of the individual microphones themselves. The evaluations of the stereo techniques that now follow are those of the author.

Stereo Techniques

The real winner here was the surround-sound representation of the musical performance in the recital hall, recorded in the single-point Calrec Soundfield technique. The Ambisonic sound image as reproduced over four discrete, matched channels was spectacular in effect, yet completely natural. This mode of reproduction via four loudspeakers was accomplished by matrixing the X, W, and Y horizontal B-Format signals within the Neve console, through proper selections of channel assignment, level, and signal polarity. In the absence of a B-Format surroundsound decoder, it is possible to use the following arrangement with a conventional console to convert the threechannel horizontal B-Format signals into appropriate loudspeaker feeds, in a process that is very similar to deriving left and right signals from MS recordings.

Having selected four appropriate bus outputs to represent the four-channel surround-sound sends — for example, #1 as left-front, #2 as right-front, #3 as left-rear, and #4 as right-rear — the B-Format W signal, representing an omnidirectional microphone, is connected to an input channel and routed to all four busses, as shown in the accompanying diagram. The X signal, representing a forward-facing figure-of-eight, is connected to two console inputs, one of which is routed equally to bus #1 and #2, and the other to bus #3 and #4.

To preserve directionality, the phase of the input to the second "X-channel" must be reversed relative to the first; the same concept can be achieved via

a phase-reverse patch cord if the console does not offer phase-reversal switching. In the same way the Y signal, representing a side-facing figure-of-eight, is connected to two more inputs — with phase reversal on the second channel — and routed equally to busses #1 and #3, and #2 and #4. By balancing the channel faders carrying the X and Y signals to be 6 dB down in level relative to the W or omni signal, a faithful reproduction of an Ambisonic horizontal sound field can

be achieved.

The remaining, two-channel choices, listed in order of my personal preference, simply could not be expected to approach the aural excitement of Ambisonic surround sound. I hope that the availability of the Soundfield system, despite its considerable expense, will motivate a resurgence of interest in Ambisonic recording and reproduction among audio engineers and the general public.

. . . continued overleaf -

PERFORMANCE ASSESSMENTS OF STUDIO MICROPHONES

Additional Stereo Evaluations of 15 Models at the University of Iowa School of Music: Part Two

by Lowell Cross, Professor of Music and Director of Recording Studios



Photography by James J. March, Linda Bourassa and Steven Sergean

SYNCON series B

Shopping for a Desk these days can be a chancy business. Limited budgets all too often mean limited equipment, limited performance - and limited potential for future expansion. It's a story that many smaller studios know to their cost.

Enter the SYNCON Series B-a mixer of unrivalled flexibility, designed by AHB to grow with your studio but with a minimum upfront capital

outlay.

The in-line modular concept of the SYNCONB means that you can start with a basic 8 or 16 track configuration and, without factory modification, expand to a 44 input, fully automated console with patchbay. And even the patchbay is totally modulartotally expandable.

For more than 10 years AHB has earned the confidence of the World's audio fraternity. With the SYNCON Series B we have proved that it is possible to build a low-cost desk with a performance equal to one twice its price. With a sound-handling capability unmatched in the price range.

So we can confidently claim that the Series B represents one of the best deals going in today's



Allen & Heath Brenell (USA) Ltd. Five Connair Road Orange Connecticut C6477 Tel: (203) 795-3594

MICROPHONE ASSESSMENTS

1. Slightly spaced or nearcoincident cardioid pair, including ORTF.

It is my firm belief that if one sets out to make a stereophonic recording, clarity of musical texture, precise stereo imaging (including depth perspective), and spaciousness (even ambient "warmth") are paramount considerations, while monaural compatibility assumes a position of only secondary interest. If one wants to make a monaural recording, let him (or her) do so; my own preferences are for true stereophonic reproduction (or if available, surround sound), providing that the music itself remains the end of all such means. There is no doubt, of course, that stereo recordings destined for disk mastering, broadcasting, etc., should avoid any exaggerated random phase differences between channels: Not only is monaural

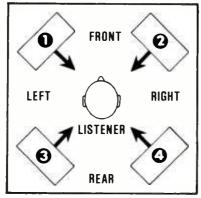
compatibility seriously degraded, but also (and more importantly) the stereo qualities of the recording are severely compromised.

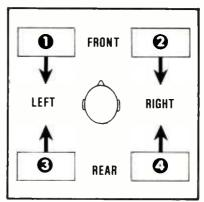
Since we hear with two ears that are slightly spaced, it follows that accurately recorded time-difference cues between channels can greatly enhance stereo perspective. My experience has been that a carefully chosen near-coincident microphone technique will satisfy all of the goals of proper stereo reproduction more successfully than the strictly coincident ones, which project the stereo illusion primarily from intensity cues. (The obvious exceptions are the coincident Ambisonic and "perisonic" techniques, which offer very convincing illusions of depth perspective.) In summary, a near-coincident recording appears to have more depth than one made with a coincident technique; a coincident recording appears to be two-dimensional by comparison (that is, existing on a line between the

two loudspeakers rather than occupying the space between and behind the loudspeakers). These perceptions were evident throughout all of the listening tests, no matter which near-coincident pairs were being auditioned at a given moment.

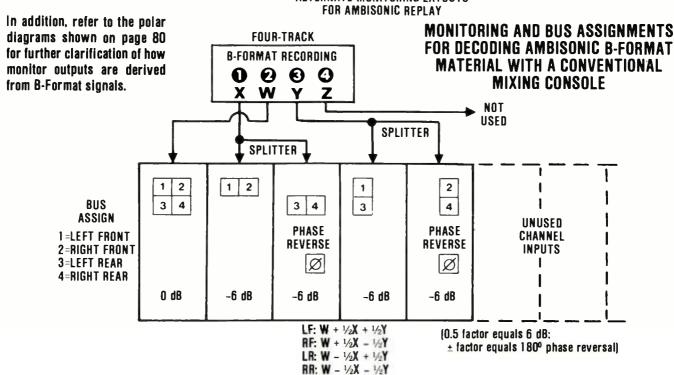
An RTW Model 1260 stereo correlation meter, with memory, was used to monitor the phase conditions between channels in the various stereo techniques. (Readings in the range of 0 to +1 indicate "proper" stereophony; excessive out-of-phase information is present when readings move consistently into the -1 to 0 range.) The worst-case reading for our nearcoincident pairs was -0.1, remaining in the 0 to +0.9 range most of the time (ORTF range: -0.1 to +0.8).21 These are absolutely correct readings for proper two-channel stereo.

All of my criteria for good stereo reproduction were satisfied by the near-coincident microphone placements. Furthermore, near-coincidence





ALTERNATE MONITORING LAYOUTS



The unique Calrec Soundfield Microphone MK IV

THE FEATURES

- Totally steerable both vertically and horizontally in POST PRODUCTION, off tape.
- ☐ Variable stereo capsule angle and polar pattern in POST PRODUCTION, off tape.
- ☐ Variable zoom, both forwards and backwards, in POST PRODUCTION, off tape.
- ☐ The only truly coincident stereo microphone in the world.

Very low noise performance for the digital era.

- Separate outputs for Ambisonic surround sound.
- Level frequency response both on- and off-axis.
- The most accurate polar patterns in the world.
- Maximum input for less than 0.5% THD 140 dB SPL.

THE FACTS

The spherical threedimensional pick-up of the Soundfield Microphone is such that the phase errors introduced by the capsule spacing in normal microphones are effectively eliminated and the resulting stereo output of the control unit has virtually perfect image placement at all frequencies. The

placement at all frequencies. The differing frequency responses of the pressure and gradient components of the signal are also corrected, thus giving an equally flat response to both on- and off-axis sounds. These two facts make it possible, for the first time ever, not only to generate exactly signals envisaged by A. D. Blumlein when he first proposed the M/S system, but to extend them into three dimensions.

This spherical representation of the original soundfield allows a stereo signal to be extracted pointing in any direction and of any first order polar diagram. The angle between the two microphones may be varied between 0° (mono) and 180° and the apparent proximity to the original sound sources may also be adjusted.

The control unit also provides a four-channel output signal, known as "B format," which exactly represents the first order characteristics of the soundfield. Recordings stored in "B format" allow the POST SESSION use of all the aforementioned controls. The advantage of being able to set such critical parameters as image width, direction of point and tilt, polar patterns and distance — all in the peace and quiet of the dubbing studio — cannot be over-emphasised. "B format" is also the professional signal format for Ambisonic surround sound and may be encoded directly to domestic transmission and consumption formats.

For further information, please contact your local dealer, national distributor or:-



Calrec Audio Ltd., Hangingroyd Lane, Hebden Bridge, West Yorkshire, England. Telephone: 0422 842159. Telex: 51311 Relays G.

U.S.A. & CANADA

Audio and Design, Inc., P.O. Box 786, Bremerton, WA 98310 Telephone: 206275 5009 Telex: 152426 ADR USA.

For additional information circle #51

MICROPHONE ASSESSMENTS

is quite flexible, easy to set up, and generally less expensive than techniques requiring costly stereo microphones. Two Neumann KM84s or two AKG C460Bs, which can also be used for coincident XY stereo, panpot stereo, etc., are far less expensive than either one SM69fet or one C34.

2. Binaural dummy head (Kunstkopf).

I preferred the stereo image produced by the re-engineered KU81 dummy head to that of the coincident methods, for the very same reasons as those just given above. Here is another near-coincident system, using omnidirectional pressure transducers that take on certain directional properties owing to the head construction. In fact, the KU81 may indeed approach an "ideal" stereo technique - but it has at least three significant drawbacks: expense (approximately \$2,500); lack of flexibility for other uses of the microphone transducers: and a real problem with physical appearance. It is unlikely that Kunstkopstereofonie will ever find much favor in "live" recording, especially of stage events where the "head" can be seen by the audience and/or the performers. The range registered on the correlation meter for the KU81 was -0.1 to +0.8; a quite acceptable figure for good stereo.

3. Coincident MS, matrixed to left and right channels.

With good equipment, proper room acoustics and microphone placement, and an understanding on the part of engineers of matrix techniques, MS recording can yield predictable and generally satisfying results. One investigator refers to a "lack of intimacy" in MS recordings.22 I prefer MS to "normal" coincident XY because the phenomenon of "center buildup" is minimized. The tendency for nonmatrixed XY recordings to emphasize the center of the stereo sound field, owing to the overlap of the cardioid patterns, becomes very noticeable when the two channels are summed to a single monaural channel. In-phase mixing of the left and right channels of recordings which began with M (middle) and S (side) components yields only the M component back again; S drops out and there is no center over-emphasis remaining, only an excellent mono resultant.

The MS technique is an especially attractive method for use with solo instruments and voices in multichannel recording; much more spaciousness is heard "around" the soloists than ever available from panned



Photo detail of mike arrays for second evaluation session (above), and third session (top).

mono channels. Stereo microphones such as the AKG C34 and C422, Neumann SM69fet and USM69, and Schoeps CMTS501U are very flexible: each has multiple polar patterns per capsule; the capability for rotating one of the capsules through 180 degrees or more; and applications to both the XY and MS techniques. These microphones are expensive, however, and a successful MS technique is invariably dependent upon good acoustical surroundings. The correlation meter range for our MS recordings (matrixed to left and right) was 0 to +1; an appropriate figure for stereo and indicative of the high degree of monaural compatibility available from this technique.23

4 and 5: Coincident cardioid XY and coincident bidirectional XY (Blumlein).

Coincident cardioid XY and bidirectional XY rate about even in this ordering. Cardioid XY microphones exhibit the "center buildup" problem just mentioned; the Blumlein method minimizes this effect but picks up more reverberation. The latter is therefore more dependent upon good room sound. While the cardioid XY technique may be "safer" in many reverberant environments, we should not forget that the figure-of-eight patterns of microphones required for the Blumlein technique are usually more frequency-independent than their cardioid counterparts. Correlation meter ranges were within +0.4 to +1 for both XY techniques, indicating the presence of more in-phase information between channels than found in any of the other methods.

6 and 7: Widely-spaced omnidirectional or boundary layer microphones.

Likewise, these two techniques rate about even, since they both present real problems of stereo imaging and monaural compatibility, at least in the opinion of this author. (See also

Bruce Bartlett's remarks quoted in Part One, published in the December issue; reference #10.) Closely-spaced omnis and PZMs offer little, if any, stereo separation or imaging. However, it is possible, by the ingenious use of large boundary surfaces, to emulate the "classical" coincident and nearcoincident techniques with PZMs.24 But one must really grapple with the problems of stereo recording using omnidirectional microphones. The use of a three or even fivemicrophone, equally-spaced omni technique, in which a good center-fill or monaural-only pickup is present, is one approach.

The three-microphone method (left, center, right) was in widespread use in the late Fifties and early Sixties, when record companies were selling mono and stereo versions of the same release; three-channel half-inch mastering recorders were built especially for this purpose by Ampex and other manufacturers. Nevertheless, an equal or nearly-equal mix of widely spaced microphones of any configuration, to achieve a two-channel result, will still present phase-cancellation problems.

As noted earlier, Bruel and Kjaer is committed exclusively to the manufacturing of recording. The booklets that accompany the 4000 Series contain application notes and drawings that relate only to monaural (single-microphone) recording and broadcasting — no mention of stereo can be found.

Consequently, I decided to contact the person in charge of the 4000 Series B&K, Henning Moller, to seek his views on the proper stereo technique for 4007s under the conditions prevailing for this evaluation. On two occasions, he suggested that I try a separation of "four to five meters" [italics mine]. ²⁵ He also advised that I should listen to the Denon phonodisk No. OF-7013-ND(a digitally-mastered recording of Beethoven's Symphony

... continued overleaf -



NEW! Right Angle PC Connectors... for greater PC board density

Designed for mass production operations employing automated assembly and wave-soldering techniques, Switchcraft's new right angle connectors mount directly into the PC board with two self-tapping screws, totally eliminating costly hand-wiring. Flexible and versatile, these right angle connectors minimize height above the PC surface permitting greater PC board density. Escutcheons trim panel holes allowing the PC board mounted connector to be removed without unfastening it from the panel.

SWITCHCRAFT INC.

A Raytheon Company

5555 N. Elston Ave., Chicago, Illinois 60630 (312) 792-2700

Available in 2 and 3 pin configurations, with detent latching, the new RAPC Series reduces production and labor costs. Optional snap-in housing protects connections and reduces PC board stress. All plastic housing also eliminates the possibility of ground loops.

Save time, money and space. Switchcraft's got the angle you've been looking for.

For further information, fill in the coupon below or call Randy Opela at (312) 792-2700.

Please send me □san Series Connectors.	nples of or □literat	ure about RAPC
Name		
Address		
City	State	Zip
Phone		

MICROPHONE ASSESSMENTS

No. 5, performed by Staatskapelle Berlin, Otmar Suitner, conductor), since the overall stereo pickup in this recording was from widely-spaced B&K 4000-Series omni microphones. (B&K has sent notices about this recording to persons on its mailing list.)

I have auditioned this disk and can confirm that it is a well-engineered recording. But I should report that a photograph of the recording session, reproduced in the program notes, reveals several "spot" microphones (U87s?) distributed among the various instrumental choirs of the orchestra. Therefore, the recording

does not enable the listener to listen to widely-spaced B&K omni microphones in isolation, or as the sole contributing factors to the stereophony of the recording.

A four- to five-meter (13- to 16-foot) separation proved to be unacceptably wide for our recording, so the 4007 microphones were moved to within 2.8 m (9 feet) of each other. Even this distance yielded a -0.7 to +0.7 range of readings on the phase correlation meter, indicating the presence of more random-phase components than are generally considered tolerable for accurate stereo reproduction.

Bruce Bartlett of Crown International suggested six feet as a "typical" spacing for floor-mounted PZMs.²⁶ Again, the distance was

found to be too wide, so the separation was adjusted to four feet, resulting in a -0.4 to +0.6 range of correlation readings. The stereo imaging obtained from either the 4007 pair or the PZM pair can best be described as "amorphous."

At this point, I would like to return the favor to Mr. Moller (and his colleagues at B&K) by offering some thoughtful advice of my own: The company should consider marketing its truly excellent pressure transducers in a dummy head, so that wide spacing is not required for stereo applications. Equalization characteristics for free-field, diffuse-field, or "in-between" uses could even be made switchable. While I am aware that the installation of two 4000-Series transducers in an artificial head might compromise their phase and frequency response characteristics, at least a choice would be available to those of us who are concerned with the coherence of the stereo image.

Microphone Evaluations

These tests were conducted in a manner that offered no deliberate advantages or disadvantages to any of the microphones. There was no intentional sequential ordering during the playback of the multichannel tape; individual models were simply announced as "no. 1," "no. 2," etc., with as much skipping around and returning to requested units as time would permit.

Following are composite ratings of the microphones, averaged from questionnaires received from the 20 participants in our second and third experiments. Listeners were asked to rank the units from 1 (least favored) to 10 (most favored); it was possible to give the same score to two or more microphones.

TITLE TO THE TOTAL HEAD AND A SOCIAL
EVALUATION #2, MAY 9, 1984
Calrec MkIV Soundfield 8.02
Neumann SM69fet
Neumann TLM1707.62
Schoeps MSTC54 (ORTF)7.58
Neumann KU81 7.56
Schoeps CMC54U7.34
AKG C347.22
Neumann KMF46.80
AKG C414EB
AKG C460B 6.59
Bruel & Kjaer 4007 6.43
Calrec CM2050C 6.04
EVALUATION#3, JUNE 13, 1984
Neumann SM69 (tube) 7.56
Neumann TLM1707.31
Milab XY-827.12
Milab LC-25
Milab DC-96B 6.86
G PRIVAGE


By comparison, the composite

TABLE 3: STEREO MICROPHONE TECHNIQUES UTILIZED DURING CURRENT EVALUATIONS

Stereo Technique*	Microphones	Evaluation Number (2) = May 9, 1984 (3) = June 13, 1984
Coincident MS, Matrixed to Left and Right Channels	AKG C34 Calrec MkIV Soundfield* Neumann SM69fet Neumann SM69 (tube)	(2) (2) (2) (3)
Coincident Cardioid XY	AKG 460B Calrec CM2050C Calrec MkIV Soundfield* Neumann KMF4 Schoeps CMC54U Milab XY-82	(2) (2) (2) (2) (2) (2) (3)
Coincident Figure-of-Eight (Bidirectional) or Blumlein XY	Calrec MkIV Soundfield*	(2)
Slightly Spaced (1 ft., 30cm or less) Cardioid Pairs, approx. 45 ^o toed-out angle	AKG C414EB Neumann TLM170 Milab DC-96B Milab LC-25	(2) (2) and (3) (3) (3)
ORTF	Schoeps MSTC54	(2)
Widely-spaced (9 feet/2.8m) Omnidirectional Pair	Bruel & Kjaer 4007	(2)
Widely-Spaced (4 feet/1.2m) PZM pair, on floor	Crown PZM-31S	(3)
Binaural Dummy Head	Neumann KU81	(2)
Single-point Ambisonic Surround-sound	Calrec MkIV Soundfield**	(2)

*Note: All microphones were located approximately 7 to 8 feet (2 to 2.5m) above the floor of the stage on a line about 4 feet (1.2m) downstage from the singer, except the B&K 4007s and the PZM units. The 4007s were on 6 feet (1.8m) stands, on the same line as the cluster of microphones, spaced 9 feet or 2.8m [!] apart. The PZMs were on the floor, on a line approximately 3 feet (90cm) from the singer, spaced 4 feet or 1.2m apart. See photographs of the recording sessions, and Figures 1 and 2.

Note: In addition to recording the stereo output from the Soundfield system onto the Studer/telcom 15 ips 24-track tape during the May 9 evaluation, its B-Format outputs were simultaneously recorded by a four-channel Ampex ATR-100, operating with Dolby A-Type noise reduction systems (15 ips, Ampex 456 Grand Master half-inch tape). The Ampex/Dolby B-Format recording provides the recovery of all four techniques () shown above (Matrixed MS, Cardioid XY, Blumlein XY, and Single-point Ambisonic), as well as others beyond the scope of this project. I am indebted to Steven Sergeant, our audio engineer, for his assistance with the Soundfield B-Format recording.



JBLs unique titanium diaphragm and "Diamond Surround" bring new purity and consistency to high frequency response.

IT TOOK JBL SCIENCE, A NITROGEN EXPLOSION, AND PURE TITANIUM TO GIVE YOU PERFECTED HIGH FREQUENCY SOUND.


High frequency sound has always fought with the technology that brings it to the ear. The driver diaphragm has been most vulnerable, pushed to the breaking point, unable to hold uniform frequency response.

JBL scientists decided to fight back. They exploded nitrogen into a remarkable metal, pure

titanium, encircling their unique diaphragm with a vibration-absorbing "Diamond Surround," so revolutionary it warranted its own patent.

The result? A diaphragm that delivers and sustains a power and purity to high frequency response never before approached in the industry.

Perfecting titanium technology is just one of innumerable ways in which JBL science is re-shaping the quality of sound. From ultimate accuracy in laying down your initial tracks, to capturing the full power and subtlety of your final mix, JBL audio systems are focused on the most exacting demands of the recording studio professional. To find out which system is designed to meet your specific requirements, contact your authorized JBL professional products dealer today.



JBL Incorporated. 8500 Balboa Boulevard P.O. Box 2200, Northridge, CA 91329 U.S.A.



JBL /harman international JBL INCORPORATED, 1984

MICROPHONE ASSESSMENTS

scores for the "control" microphones (SM69fet and TLM170s) were respectively 8.00 and 7.44 in the December 1983 evaluation.

As before, one must proceed with caution in interpreting the outcome, since these orderings are the results of listening tests, during which subjective factors could, and probably did, influence the responses of the participants. For example, the Schoeps microphones were preferred by most of our auditioners in the ORTF configuration (over the XY setup), even though exactly the same capsule types (Mk 4) were used in both cases. We asked the listeners to concentrate on their perceptions of microphone quality over stereo quality, but clearly the latter exerted a strong influence. (This preference for ORTF over cardioid XY is a minor, yet interesting, revelation.) In this same context,

there is the very strong possibility that the B&K 4007s and Crown PZMs would have found more favor if each had been represented by a single microphone, placed closer to the singer, recorded in mono, and assigned to both monitoring channels during playback.

Table 4 lists the composite rankings if the results from all three evaluations, in which a total of over 50 listeners participated, are interpolated.

TABLE 4: SUBJECTIVE RANKINGS OF ALL MICRO-PHONES FROM THREE EVALUATION SESSIONS

Ra	ank Microphones	Stereo Technique	Composite Score	Evaluation Number	
1.	Calrec MkIV Soundfield	Stereo output, similar to	8.02	2	
2-	3. Neumann SM69fet	matrixed MS MS, matrixed	7.62	2	
	Neumann TLM170	Slightly-spaced cardioid	7.62**	2	
4.	Schoeps MSTC54	ORTF: 110°, 17cm cardioid	7.58	2	
5-		MS, matrixed	7.56	3	
	Neumann KU81	Binaural dummy head	7.56**	2	
7-	8. Neumann U89	Slightly-spaced cardioid	7.38	1	
	Neumann U47 tube	Slightly-spaced cardioid	7.38**	1	
9.	Schoeps CMC54U	XY coincident cardioid	7.34	2	
10	. AKG C34	MS, matrixed	7.22	2	
11	. Neumann U87	Slightly-spaced cardioid	7.13	1	
12	. Milab XY-82	XY coincident cardioid	7.12	3	
13	. Milab LC-25	Slightly-spaced cardioid	6.91	3	
14	. Milab DC-96B	Slightly-spaced cardioid	6.86	3	
15	. Neumann KMF4	XY coincident cardioid	6.80	2	
16		Slightly-spaced cardioid	6.75	2	
17	. Neumann KM84	Slightly-spaced cardioid	6.72	1	
18		XY Coincident cardioid	6.59	2	
19	. Crown PZM-31S	PZms, on floor (4 feet)	6.57	3	
20	. AKG C452EB	Slightly-spaced cardioid	6.54	1	
21.	. Neumann KM86	Slightly-spaced cardioid	6.50	1	
22	. Bruel & Kiaer 4007	Widely-spaced omnis (9 ft.)	6.43	2	
23		Slightly-spaced cardioid	6.38	1	
24.	. Calrec CM2050C	XY coincident cardioid	6.04	2	
25.		Slightly-spaced cardioid	5.75	1	
26.		Slightly-spaced cardioid	5.38	1	
27.	. Sennheiser MKH405	Slightly-spaced cardioid	4.27	1	
1					

*(1) = Dec. 14, 1983; (2) = May 9, 1984; (3) = June 13, 1984.
**Indicates a Tie

CONCLUSION: A Personal Evaluation of 27 Microphones

For the second time in less than a year, I find myself advancing a set of personal opinions about a group of microphones. And again, I admit to the presence of subjective elements in this process, certainly including my own ears and modes of listening, my previous auditory experiences, and the manner in which I relate to our Control Studio A equipment.

The following microphones all deserve highest praise: they are superior examples of today's "state of the art" microphone technology (9+ or 9, note ordering). Neumann TLM170 and U89 (still my personal "favorites" in this application, in terms of sheer opulence of sound and elusive "musicality" — discussed in the earlier article), Schoeps MSTC54 and CMC54U, Calrec MkIV Soundfield, Neumann KU81, and Bruel & Kjaer 4007.


All but the B&K Model 4007 have some kind of directional capability; the last named may therefore have fewer applications. It should be reported, however, that we made excellent use of a single Model 4007 to record solo flugelhorn in a recent multitrack jazz session; at the same time a Model 4006 (larger diameter capsule) was used on piano. As solo microphones, the B&K microphones come into their own. Both were brought into extremely close proximity to the musical instruments with absolutely no overload or frequency-emphasis problems. I regard the addition of one of the 4000-Series microphones to our collection as an attractive prospect; I do not anticipate buying two for stereo.

Schoeps microphones are eminently deserving of their reputation for maintaining the highest standards. Uniformity of response (with only a trace of "condenser-sound" brightness), very high level signal outputs, and transformerless design characterize these elegantly conceived units.

The Calrec Soundfield system can hardly be faulted, either in brilliance of design concept or quality of sound. It does have a bit of the "bright" quality of many condenser units (more than a TLM170, for example). Calrec should make available a balanced-

Small niverse





Create space The DN780-Reverberator/Processor

Klark-Teknik's ongoing investment in research leaps into the age of variable space with the new DN780 reverseration simulator. Its Very Large Scale Integration technology and a superfast Digital Signal Processor (DSP) allow the world's first practical application of specifically developed algorithms, creating "added density" of reverberation: reflections with much smaller intervals between them.

The result is simply - greater realism.

From natural concert hall reverberation through remarkable small room and plate sounds to an impressive "infinite space" effects programme, the DN780 will uncannily place you in the musical environment of your choice.

For additional information circle #54



British designed, British made Trusted throughout the World

REAL PROS KNOW QUALITY

Thanks for Setting the Trend Paul Anka Show

Glenn Campbell Ent.
Fleetwood Mac
Jean-Luc Ponty
Jeff Porcaro
Smoketree Ranch
Universal Studios





Model CB-4 Headphone Cue Box System

Follow the Leaders to Success

SIMON SYSTEMS



14201 Foothill #29 Sylmar, CA 91342 (818) 362-4000

- dealers -

Eastern U.S.: Martin Audio Video, New York City; Professional Recording & Sound, Boston; 21st Century Sound, Pinellas Park, FL.

Central U.S.: Hy James, Farmington Hills, MI; Valley Audio, Nashville; Milam Audio, Pekin, IL; L.O. Systems, Houston,

Western U.S.: AIC Systems, Pleasant Hills, CA; Everything Audio, Encino, CA; Professional Audio Services, Burbank, CA; Audio Engineering Assoc., Pasadena, CA; Shepard Pro Audio, Burbank, CA; New World Audio, San Diego, CA.

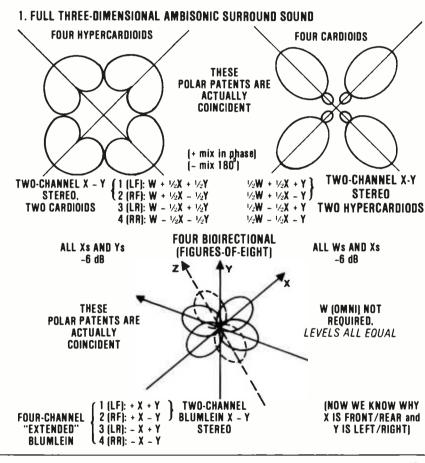
MICROPHONE ASSESSMENTS

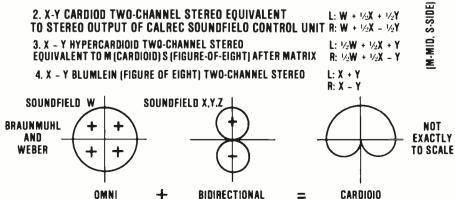
output option for the control unit, either with or without transformers; and more thought could have gone into designing a less imposing exterior appearance for the microphone itself. These observations cannot possibly detract from the significant development that the Soundfield system exemplifies in the historical evolution of microphones. Now all that is needed is for the price to come down.

I became quite fond of "Fritz II," the Neumann KU81, whose ears have remarkable hearing acuity. Stereo headphone listening and loudspeaker reproduction are indeed compatible. The overall effect is an exceptionally ingratiating aural "view" of the musical performance as perceived through Fritz' ears. This system has dispelled my previous bias against the use of pressure transducers for stereo recording.

The next category of microphones is only slightly less favored than those just discussed. Rating between 8+ and 8- in this scheme, all of the following are recommended as excellent pieces of equipment: Neumann U87, AKG C34, Neumann SM69fet and SM69 tube, AKG C414EB, Neumann KM84 and KM86, AKG C460B, Milab XY-82, LC-25, and DC-96B, and

DERIVATION OF AMBISONIC SURROUND-SOUND PLAYBACK FROM B-FORMAT SIGNALS AND FIRST-ORDER MICROPHONE CHARACTERISTICS





NO DROPOLITS

Samson's "Phase-Reflex" technology solves wireless' biggest problem.



The total freedom of movement promised by wireless mic and instrument systems is a very attractive option for most modern musicions and singers. Unfortunately, the stratospheric prices of the more "professional" systems exceed their ability to eliminate problems like drift, interference and dropouts—so many of the most adventurous performers have gone back to messy cabling.

Samson's Broadcast Series "Phase-Reffex" Wireless System finally solves the big problem of dropouts, and other types of interference, by incorporating the most sophisticated wireless technology available into a versatile and surprisingly costeffective package.

We've combined the most refined "true diversity" receiving system operating at a Hi-Band VHF/FM frequency range to insure full-fidelity wireless performance with no unexpected interruptions or surprises.

The system consists of a full-frequency response microphone (with a choice of the Shure SM58 Dynamic or SM85 Condenser capsule) or "belt-pack" instrument/lavalier transmitter and Samson's PR-50 30 Channel FM Digital Receiver. These elements working together result in a frequency response of 20 Hz to 18 kHz, extremely low

harmonic distortion and excellent signal-

to-noise specs for the strongest, most uncolored and "natural" sound possible. The system's range is a full 300 ft. under the most adverse conditions and 1500 ft. line of sight.


To offer greater performance, the Samson PR-50 receiver features an exclusive three-parameter "Auto-Mute" (patent pending) function to mute off-station noise when the mic is off; a streamlined and compact 19" rack-mountable housing and balanced line outs and a line level out for recording and mixing. Samson's HT-20 microphone transmitter uses a standard 9V battery and has no protruding antenna to get in your way.


And when it comes to the bottom line, Samson's Broadcast Series System is priced at \$1,295 U.S. (w/Shure SM58 mic cartridge), \$2,000 less than our closest performing competitor. In fact, competitive units at twice the price don't offer all of these features. We've created the system that solves your biggest problems with wireless. The Samson Broadcast Series "Phase-Reflex" Wireless System is the first real step towards experiencing the ultimate freedom of wireless.



WE TOOK THE WORRY OUT OF WIRELESS.

Somson Music Products, 124 Fulton Avenue, Hempstead, New York 11550 516-489-2203 TLX 510 222 1630





Close-up detail of various microphones utilized in the second evaluation session, May 9, 1984 (left), and the third evaluation session, June 13, 1984 (right). Annotated drawings of the mike arrays can be found on pages 100 and 102 of the December 1984 issue.

MICROPHONE ASSESSMENTS

the Neumann U47 tube.

With the exception of the SM69 tube model, all of the Neumanns were discussed in the previous article. Since Carol Meyer's voice could not have overdriven the electronics in either of the SM69 versions, I doubt if anyone would have been able to distinguish between the two; I know that I could not. According to Gotham's Russell Hamm, writing in a JAES article,

"The basic cause of the difference in tube and transistor sound is the weighting of the harmonic distortion components in the amplifier's overload region."²⁷ Under the conditions of these experiments, we essentially could hear "through" the very transparent electronics of either SM69 system—tube or transistor—back to the properties of the capsules themselves as they behaved in the reverberant environment of the concert hall. The transducer design of both SM69 systems results in a "condenser sound,"

with characteristic emphasis in the 8 to 10 kHz portion of the spectrum. I repeat my admonition to Neumann to start building "SM89" stereo microphones using the TLM170/U89 capsules.

The AKG C34 is a very impressive microphone. While possessing "crispness," its tendency toward highfrequency emphasis is well under control. In fact, all of the AKG models in the second experiment appear to have undergone something of a metamorphosis in comparison to previous generations of AKGs, known for their brightness. The C414EB and C460B have only a slight high-frequency emphasis; both have audibly quieter electronics than the C450 Series. Current pricing of the AKG line is quite competitive; serious potential purchasers take note.

The three Swedish Milab microphones all made a very positive impression. Like Volvos and Saabs, they are just designed "differently" from average, everyday products and accordingly, they may be able to establish a loyal following. Each of the three is somewhat brighter than a TLM170; the LC-25 is characterized by slightly more upper midrange emphasis (3 to 8 kHz) than either the DC-96B or the XY-82. Milab's direct competitor to the TLM170, the VIP-50, will soon be imported into North America - it is a transformerless studio microphone with five polar patterns and specifications which would indicate a very wide dynamic range. I look forward to the opportunity to compare the VIP-50 and the TLM170 to each other.

The Neumann U47 tube microphone (see previous article) is in a special category all of its own, and deserves to be mentioned again if for no other reason than to acknowledge its position of honor in microphone history.

The foregoing group of Neumann,

Your Recordings Can Only Sound as Good as the Cables Used to Record Them



Introducing Prolink - High Performance Studio Cables by Monster Cable:

Many people in the recording business used to think that cables were just cables. And in fact, many of us still do.

A Sound of their Own.

Many engineers have found that the opposite is true. They are discovering that ordinary cables have "a sound of their own" and distort music recording and reproduction in ways that we were never even aware of. Critical areas such as clarity, depth of bass response, quickness

of transients, and the "naturalness" and "presence" of voices and instruments, are all lost through conventional cables.

A Monster New Technology in Cable Design. Monster Cable has shown music *listeners* worldwide that the sound of their playback systems could be significantly improved simply by changing their cables to the Monster. Now you can

obtain an improvement in

and playback that will sur-

the sound of both recording

prise the most critical and skeptical of engineers, simply by switching from your current connecting cables to Prolink by Monster Cable,

Come Hear the Monster.

We invite you to hear our entire line of microphone, speaker, and studio hookup cables. Put them through your most critical listening and durability testing. You'll discover just how good your recordings can really sound.

Prolink

For your free brochure please call or write Unit Stubblebare. For tessional Product - Division Manager Monster Cable Products The 101 Townsend, San Francisco CA 94107 41 777 1355 Telex 470, 44 MCSVU



The MASTER



When it comes to record mastering, Bernie Grundman wrote the book.

Over the years Bernie has cut the masters for many of the world's best selling albums, including the phenomenally successful 'Thriller' by Michael Jackson. What loudspeakers does Bernie rely on to monitor the quality of his output?

I've mastered successfully on Tannoy for 17 years. For my new facility I chose Tannoy again.



6054 Sunset Blvd. Hollywood, California 90028

(213) 465-6264

Rely on TANOY. The Name for Loudspeakers

Tannoy North America Incorporated, 97 Victoria Street North, Ritchener, Ontario, Canada, N2H 5C1, Telephone (519) 745-1158, Telex; 06955328

Schoeps, Calrec, Bruel & Kjaer, AKG, and Milab microphones were a pleasure to use; I considered it a privilege to become acquainted, or re-acquainted, with them all. Each one can make a significant contribution to the art, and science of recording when used in a manner that is in accordance with its design criteria.

The Neumann KMF4 achieves a 7 in this ranking. Granting that it was introduced primarily to fill the need for a concealable, miniature cardioid unit, it lacks the low-frequency performance of the more impressive studio microphones; it simply did not do justice to the lower registers of the Steinway Model D grand piano.

For different reasons, the Calrec CM2050C and Crown PZM-31S each receive a 6-. The CM2050C emphasizes the upper mid-range portion of the spectrum more than the other studio models under discussion. It also exhibits a bit of "roughness" in this region (2 to 10 kHz), detracting somewhat from the enjoyment of the vocal quality and the piano sound. PZMs have many useful applications, especially those associated with concealment when used on a surface, but floor-position stereo recording of a vocalist with piano accompaniment is not one of them. Unless the engineer is willing to go to the trouble of dealing with large movable boundary

constructions, PZMs are unlikely to be chosen for stereo use over pairs of studio microphones or MS/XY stereo models. Furthermore, the sonic properties of the PZM-31S units, while certainly acceptable, have a bit of "edge" in the sound that becomes evident when they are directly compared to the finer studio microphones already mentioned.

Others rating a 6 or 6- are the AKG C452EB and Shure SM81, followed by the Electro-Voice RE15 (5-), Sennheiser MKH405 (3), and RCA 77-DX (3-); all have been discussed in the previous article. However, the 77-DX, like the U47 tube, deserves special mention because of its long and honorable career in the audio industry.

This personal form of evaluation has involved opinions: mine, and those of about 50 other collaborators. Some previously held views were reinforced, and certain prejudices were dispelled. If opinions can be changed through direct, tangible forms of experience, then one can learn in the process. These actual, practical recording sessions gave those of us involved a chance to develop educated opinions about selecting microphones, even if the application is limited to recording a soprano with piano accompaniment, in stereo, in a reverberant environment.

We did learn something: about microphones — and significantly, about our own recording capabilities.

Notes and References For a listing of references #1 through #20, see the December 1984 issue of $R \cdot e/p$.

21. For additional information about stereo correlation meters, see John Eargle, Sound Recording, 2nd ed., pages 70-73. New York, Van Nostrand Reinhold, 1980.

22. "... we note that the general agreement of the audience to distinguish the lack of intimacy of the MS system and to select the ORTF system as a best overall compromise is surprisingly high." Ceoen, op. cit., page 26.

23. It should be noted that Soundfield recordings — representing a logical extension of MS sum-and-difference matrixing techniques — also mix correctly to mono with no objectionable "center buildup" effects.

24. See Lamm and Lehmann, op. cit. Unfortunately, time constraints prevented the loan of Mike Lamm's L²MicArray for use with the PZMs in this experiment.

25. Telephone conversations, April 2 & 3, 1984, Henning Moller and the author.

26. Bruce Bartlett, note to the author, June 7, 1984.

27. Russell O. Hamm, "Tubes vs. transistors — is there an audible difference?" Journal of the Audio Engineering Society, Vol. 21, No. 4 (May 1973), page 272.













What Happens When A Handful of Hot Pro Audio People Get Together?

They acquire a company that for years had pioneered major developments in the electronic signal processing industry.

They combine their knowledge and experience and use their expertise in engineering, marketing and manufacturing.

They select the best products and make them even better.

They develop a company that's on target with prompt products for today's professional audio needs.

A commitment to quality, reliability and affordability in high technology without compromise.


Applied Research & Technology Inc.

215 Tremont Street Rochester, New York 14608 (716) 436-2720

- 191 01A DIGITAL REVERB
- 190 1500 DIGITAL DELAY
- 172 1/3 OCTAVE EQUALIZER
- 171 DUAL 2/3 OCTAVE EQUALIZER
- PRO PITCH TRANSPOSER PACKAGE

For additional Information circle #59


CM4400 DIGITAL ROUTING SYSTEM



Announcing the Soundtracs CM4400 mixer.

From today conventional mixers with analogue switching are redundant!

With pre-programmed muting, trip facility and external synchronisation to time codes the applications in recording, broadcast, theatre, video production and television are endless. (The CM4400 is also very very quiet with no discernible digital noise!)



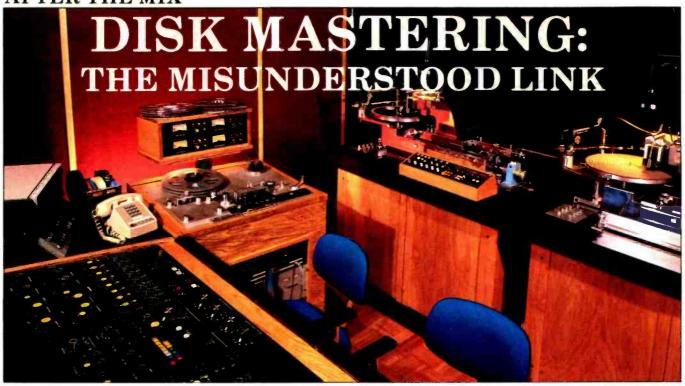
THE CM4400 BY



"In terms of most performance parameters the complete unit is excellent and there is little adverse comment—".

Hugh Ford Studio Sound Review, November 1984





by Bernie Grundman, with Denis Degher

ossibly one of of the most difficult procedures to fathom in modern recording is what happens in the disk mastering suite. and beyond. Since many knowledgeable producers and engineers do not fully understand the disk cutting process, they take their mixes to a trusted mastering engineer, more or less hoping that it transfers well to this different medium, and that their work can even be enhanced by the engineer's skill. No longer are we dealing strictly with magnetic waveforms or digitized bytes on tape, but with an electromechanical process; a process in which pure electronic energy must be converted into electro-mechanical energy.

A good disk cutting engineer can be extremely valuable to the producer or mixer, because he is capable of offering and objective ear on a project to which the producer may have become too close. A mastering engineer, by the nature of his work, is involved in many different projects within a short period of time. The better cutting engineers have the possibility for developing true objectivity regarding any particular poject. He has access to the newest sounds, the latest trends, and a practical overview of the state-of-the-art in production techniques. This background and experience naturally provide a benchmark for the cutting engineer to use when he hears a tape for the first time.

When a master is first played for him the mastering engineer and producer or mixer can make various judgments about the recorded material in light of what they feel will enhance the product and bring it to its full potential.

Is the disk mastering process as completely incomprehensible as many experienced industry people perceive it? Not necessarily - the basic mechanics of a modern album are based on a very simple principle. Picture it this way: The cutting head mounted on a disk cutting lathe is basically two miniature speakers, with a chisel-shaped stylus connected to the coils instead of a loudspeaker cone. When cutting a disk, we are reproducing in miniature the precise movement that the replay speaker will duplicate in a larger way. For example, if we have X Hertz on the disk in a particular part of the program materrial, X Hertz will then be transferred to the speaker cone, and that sound will be transferred into pure acoustic energy in the form of sound waves into the atmosphere.

Although the tenets are basically simple, designing a high-quality stereo cutting system with a wide frequency response and low distortion can be very difficult.

Transfer Losses

The transfer of taped program material to analog disk can have a dramatic effect on the final outcome of the product. The philosophy and problem-solving ability of the mastering engineer can either perpetuate the ebullience of the mixdown sessions, or generate newfound anxiety. During the first mastering session, a reference disk should be cut that the client can take to several familiar listening environments for evaluation. In this way it is possible to determine how the material transfers to lacquer, and how certain inherent characteristics and/or losses affect the project.

The physical process of disk cutting will introduce certain inherent losses that are intrinsic to the medium. Number one is a generational loss, and number two the loss of highfrequency content as the diameter decreases towards the center of the record. Even though all parts of the record are traveling at the same number of revolutions per minute, because of the reduced "writing velocity" at smaller diameters, there will be a loss of high-frequency material above approximately 10 kHz. The third major loss is an increase in distortion as the circumference decreases towards the inner grooves. Because the same amount of information in the groove must be packed into an ever-decreasing diameter, there will be greater signal density than in a comparable area at the outside of the record. Finally, there will be a loss of stereo separation, particularly above

... continued overleaf -

JVC Digital Audio. The artist's editing system.

Digital audio editing takes on new speed, simplicity, and flexibility with JVC's 900 Mastering System. Anyone with a trained ear can learn to operate it in minutes and be assured of professional results of outstanding fidelity, accuracy, and clarity. And while sonic excellence is surely the 900's most persua-

sive feature, flexibility runs a close second; for not only will the 900 operate with $34^{\prime\prime\prime}$ VCR's, but with VHS cassettes, too, with total safety and confidence, making it ideal for mastering digital audio discs and the increasingly popular hi-fi video discs.

The DAS-900 consists of four principal components.

VP-900 Digital Audio Processor.

Two-channel pulse count mode processor. Several 16-bit microprocessors make it compatible with other professional production equipment such as cutting lathes, synchronizers, and encoders.

Dynamic range of more than 90 dB. Frequency response from 0 to 20,000 Hz (± 0.5 dB), and-low recording bit rate of 3.087 Mbits/s at 44.1 kHz. Transformer-less analysis. log I/O circuits further :mprove sound quality, and the analog-to-digita, digital-to-analog converter reduces cisto tion to less than 0.02 per cent, while an emphasis circuit improves signal-to-noise ratio. Logic circuit uses CMOS_SI chips for high reliability compact-ness, light weight (48.6 lbs) and low power consumption.



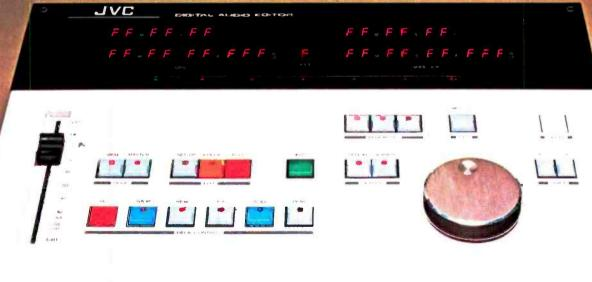
Audio Editor Control Unit.

Electronic governor for routing coordinating, and executing all edit functions, both automatic and manual. All commands, from digital dubbing of original to master for continuous programs, to repetitive point-to-point manual cueing are regulated here.

TC-900V Time Code Unit. Actually two time code units in one, this unit reads and generates SMPTE standard time code and synchronizes the JVC exclusive BP (bi-parity) time code. Thus, the DAS-900 will operate effectively with both time codes; a necessity wher the System is to be synchronized with video equipment.

AE-900V Digital Audio Editor. Simplicity itself to operate, this little number puts editing right in the hands of the artist, if need be Precise to within microsecond accuracy, edit search can be carried out by manual cueing, automatic scan, or direct address. 1 will confirm cut-in, cut-out points in dependently by recalling signals stored in memory Digital fade control for adjusting relative levels

between original and master tape. Shift function for changing edit points backward or forward in 2-ms steps for super-fine adjustment. And variable-gradient cross-fading function for smooth continuity at the edil point, variable in C, 10, 20, and 40 microsecond steps. Auto tape locate function enables the user to locate the desired address on the original tape, automatically



For a demonstration of the DAS-900 Digital Audio System, a Spec Sheet, or JVCs complete catalogue, call, toll-free

1-800-JVC-5825

JVC COMPANY OF AMERICA. Professional Video Communications Division, 41 Slater Drive. Elmwood Park, N. J. 07407

1985 : VC Company of America For additional information circle #61

JVC COMPANY OF AMERICA

Professional Video Communications

Let Telex Bankroll You to a Tape Duplicating System

For only \$268.50* a month you can own a basic Telex 6120 system, without interest or finance charges.

Basic monaural cassette-to-cassette system \$385.00 down and 12 monthly payments of \$268.50.

As you may know, the Telex 6120 is considered to be the most advanced and reliable in-cassette tape duplicating system on the market. To make this system affordable, we have a special, time limited offer to non-profit and commercial organizations. So even if your budget is small, or your funding is limited or you rely on donations, you probably qualify to buy a state-of-the-art Telex tape duplicating equipment now. Here is how it works. You select the 6120 system of your choice. Make a 10% downpayment and pay the balance in up to 12 months, without interest or finance charges. For example, the downpayment for a basic monaural cassette-to-cassette duplicating system is \$358.00 with a monthly payment of \$268.50. If you duplicate tapes as a commercial service, you'll pay for the system with just a few hours of operation. If you're non-profit

and send out for your duplicating, you can do it yourself and save more than enough to buy the equipment. Either way, within a year you'll own the system outright. Of course, you can select system configurations

for reel-to-cassette or reel-to-reel duplicating.

Mono or stereo systems are available. And
because the Telex 6120 is based on the
building block principle, you can expand a
basic system when needed.

This special offer is based on two conditions:

 Your purchase is subject to credit approval by a participating dealer.
 This offer expires December 31, 1984.

Please contact us now. We'll send you complete

technical information about the system. You'll get the names of participating dealers. We'll include our price list. We'll even provide you with a chart that lets you determine how quickly a basic system can pay for itself.

Remember, • Minimal Investment up front
• Pay as you go for up to 12 months • No interest or finance charge • This offer expires December 31, 1984

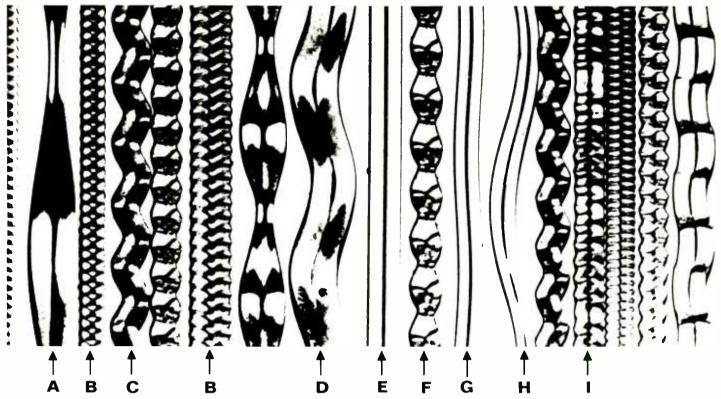
You must act now. Write to Audio Visual Department, Telex Communications, Inc., 9600 Aldrich Avenue So., Minneapolis, MN 55420 U.S.A. or call us toll free during business hours at 800-828-6107. In Minnesota call 612-887-5531.

*Payments are based on the suggested list price of \$3580.00 for a basic monaural cassette-to-cassette high speed series 6120 tape duplicating system with a 10% downpayment of \$358.00, and 12 monthly payments of \$268.50. Offer available only through participating dealers and does not include state or local taxes. Offer expires December 31, 1984.



TELEX COMMUNICATIONS, INC.

One of many system configurations available for cassette-to-cassette, reel-to-cassette, reel-to-reel dublicating.



TYPICAL GROOVE APPEARANCE ON LP RECORDS

KEY: A = Out-of-phase low-frequency material; B = Two examples of high-frequency material; C = In-phase mid-frequency material; D = In-phase low-frequency material; E = No signal; F = Out-of-phase mid-frequency material; G = Low-level signal; H = Ultra-low-frequency material; I = Typical complex groove with program material.

The figure reproduced above was taken, with permission, from Basic Disc Mastering, by Larry Boden, and published by Swordsman Press, Inc., Woodland Hills, CA. Photography by Dave Hernandez.

DISK MASTERING: THE MISUNDERSTOOD LINK

15 kHz.

Any inherent losses or weaknesses transferred to the cutting lacquer will be magnified during the actual pressing process, and several others will be added. Transient losses caused by the manufacturing stage result in reduced high-end attack on most instruments. manifesting itself as a lack of clarity. Another disturbing and littleunderstood phenomenon is the loss of echoes and/or ambience, a general shrinkage of sound, and the introduction of boundaries to the sound. Again, this latter effect can be attributed partially to a loss of transients causing reduced definition.

Another reason for this loss is the inability of the playback stylus to reproduce some of the finer delineations in the groove. As can be seen from the accompanying photographs, higher frequencies are represented by finer groove excursions, while the lower frequencies, having a longer wavelength, are manifested by larger sweeping excursions.

Lastly, an increase in noise caused by vinyl composition and assorted other reasons can take place during the manufacturing process. (The causes for manufacturing degradation will be examined later.)

Role of the Cutting Engineer

The mastering engineer's philosophy can play a vital part in the preparation of the final product. As with the selection of the recording engineer for a particular project, a concerted effort should be made to define audio terms so that technical adjustments can be made to realize the client's aural goals. It is not always easy for a mastering engineer to know what the producer or artist is looking for, because the client usually has an aesthetic idea about how he (or she) wants the record to come across to the listener. Music can be examined in two ways: technically, and subjectively or aesthetically. If a mastering engineer is unfamiliar with the artist or project, he will usually strive for technical perfection from the purist's point of view - that is, to make the record as clean, clear, and "large" as possible. By doing so, however, the chosen approach might adversely affect the client's aural interpretation of how the final product should sound. As a result, the mastering engineer

will have to back-track and go for the more "subjective" sound, although this orientation might go against the grain from a technical point of view.

Perhaps the client wants the disk to sound very "hot," a decision which in itself will introduce a certain amount of distortion. Maybe this is what the client is looking for — a hotter, more aggressive sound — and distortion per se is not necessarily bad. To some people, distortion can be a desired sound, and fill a certain psychoacoustic need. Increasing the level can also give the record a more compressed or processed sound, akin to electronic limiting or compression. Certain instruments and voices lend themselves very well to signal processing, and there is certainly room in the marketplace for a wide variety of different kinds of sounds.

Since the disk-mastering suite is the last controlled link in the recording chain, it is the cutting engineer's ultimate challenge to try and realize the final degree of sound that the client is striving for to fulfill his or her artistic statement.

Preparation for the Mastering Process

Certain positive and definitive steps

should be taken before a producer or engineer enters a cutting studio. Master two-track alignment tones for the entire album project are imperative, and particularly important when moving from one remix studio to another. Another very important factor when moving between studios is correct azimuth adjustment. If certain tracks are mixed at a different studio and the azimuth is not checked. it is impossible for the mastering engineer to optimize the sound of those tracks using azimuth tones aligned to another facility. So long as we're assured of having accurate tones and azimuth settings, the main difference in subjective sound from studio to mastering suite can be attributed to the control-room monitoring.

Problems can also arise when various producers and engineers are working on a project. Since there can be many variations of format, recording level, tape speed, and noise-reduction alignment, whenever possible these factors should be agreed upon in advance. Otherwise it may become necessary to transfer the entire project down one generation, so that the album sides can be cut continuously.

Certain negative factors should be avoided before the mastering stage.




The custom-designed disk mastering console at Bernie Grundman Mastering is built entirely from discrete components. Tape replay is from a rebuilt Scully deck; playback from Sony PCM-1610 and Mitsubishi X-80 two-track is also available.

One of the greatest causes of an otherwise good sounding tape transferring to disk badly is the problem of sibilance. Certain sounds — including "esses" — contain a very intense, short burst of energy; the more top end that is added to a vocal track, the more pronounced this phenomenon becomes. Since recording tape can

handle an "S" sound better than vinyl, it may not be apparent in the recording studio. The problem of sibilance is a function of the replay stylus, not the inability of the lathe to cut the sound.

De-essing or sibilance correction should be performed during the mixdown session, and applied to the specific tracks requiring it. When radical de-essing of the composite mix is performed during the disk-mastering stage, it also affects all other highfrequency elements in the mix, and



COMPLETE ANALOGUE & DIGITAL MASTERING SERVICES

FOR COMPACT DISC, RECORD & CASSETTE MANUFACTURING

3475 CAHUENGA BLVD. WEST. HOLLYWOOD. CALIFORNIA 90068 (213) 876-8733



the Author

Formerly the cutting engineer for A&M Records, Los Angeles, Bernie Grundman now heads his own mastering facility based in Hollywood. His numerous credits include Michael Jackson's Thriller, Prince's Purple Rain, The Jacksons' Victory, Steely Dan's Aja, Supertramp's Breakfast in America, Herb Alpert's Rise, Donna Summer's She Works Hard for the Money, and the majority of Windham Hill releases.

BBE IF YOU HAVEN'T HEARD IT YET...WHY NOT?

is engineered and market tested: ten years in development.

is patented technology: forty-two claims applied for, forty-two claims granted.

applications: dramatically improves sound quality in recording studios, motion picture production, live concerts, TV and radio broadcasting, motion picture theatres...anywhere amplified sound is used commercially. We said anywhere!

But don't take our word for it. Take theirs:

"I can't imagine working on another album without BBE. This is particularly true for digitally recorded masters where the use of equalizers tends to create more problems than they solve. BBE is the missing link."

STEVE LEVINE, PRODUCER OF CULTURE CLUB, 1984 BPI PRODUCER OF THE YEAR, PRODUCER OF THE NEW DIGITAL BEACH BOYS ALBUM

"We find BBE to be an extremely useful tool in the handling of problem TV and film production soundtracks."

JOHN BONNER, CHIEF ENGINEER, GOLDWYN SOUND FACILITY

"Everyone in broadcasting looks for the ultimate in signal clarity with as much definition as possible. BBE accomplishes this without compromise."

PAUL SAKRISON, CHIEF ENGINEER, KIK-FM

"In my opinion, BBE is an indispensable tool in live sound reinforcement. Use of the device at the Pacific Amphitheatre and with tour groups proves that BBE really makes live amplified sound, sound live. That's what it's all about."

MICHAEL ADAMS, SOUND IMAGE (SOUND REINFORCEMENT CONTRACTORS)

"Our company, which deals in theater sound installations and service, was asked to evaluate the BBE 202R audio processor. We were very impressed. The need for this product in theaters can only increase due to the public's demand for better motion picture sound."

James T. Wardd. THEATER SOUND CONTRACTOR

"I'm a perfectionist not only when I play music but in the recording process as well.

BBE makes the recording sound live and that's what I want. No more sessions
without it."

BILL SHIELDS "ALL STAR BAND," PRODUCED BY STANLEY CLARKE



Barcus-Berry Electronics, Inc. 5381 Production Drive Huntington Beach, CA 92649

PROVE IT TO YOURSELF.

Ask for a hands-on demonstration Call any authorized BBE dealer or sales representative shown here Or call us direct.

SEAWIND SOUND CO. 2861 Saturn St., Suite A Brea, CA 92621 714-961-8870

TERRACE ENTERTAINMENT SYSTEMS PO. Box 264, 3328 Acapulco Dr. Dana Point, CA 92629 714-496-1305

WESTLAKE AUDIO INC. 7265 Santa Monica Bl Los Angeles, CA 90046 213-851-9800

PRO-TECH MARKETING 13031 San Antonio Dr., #211 Norwalk, CA 90650 213-929-8868

LEO'S AUDIO AND MUSIC TECHNOLOGIES 5447 Telegraph Ave. Oakland, CA 94609 (415) 652-1553

SOUND IMAGE, INC. 1945 Diamond St., Suite A San Marcos, CA 92069 619-744-8460

AUDITIES 2001 2377 E. Mississippi Ave. Denver, CO 80210 303-777-4595

LISTENUP AUDIO/VIDEO 999 S. Logan St. Denver, CO 80209 (303) 778-0780

JOHN B. ANTHONY CO. 992 High Ridge Rd. Stamford, CT 06905 203-322-9202

ELREP SALES CO. 4508 Bibb Bi, B-4 Tucker, GA 30084 404-938-7108

NEW HORIZONS ELECTRONICS MARKETING INC. 2211 Lakeside Dr. Bannockburn, IL 60015 312-234-5911

YORE COMPANY 3564 Rolling View Dr White Bear Lake, MN 55119 (612) 770-9760

ALLEN COHEN SALES ASSOC. Old Hinsdale Rd Ashuelot, NH 03441 603-239-6284

METROREP SALES 57 South St. Freehold, NJ 07728 201-462-1221

DARMSTEDTER ASSOC. 41 R Oswego St Baldwinsville, NY 13027 315-638-1261

BOB WHITE & ASSOC. 34325 Lakeview Solon, OH 44139 216-248-1317

SOUTHWEST PRO AUDIO, INC. 1500 Summit St Austin, TX 78741 512-443-4567

SOUTHWEST PRO AUDIO, INC. 3341 Towerwood, #205 Dallas, TX 75234 214-243-4477

NORTHSHORE MARKETING INC. 11000 Lake City Way N.E. Seattle, WA 98125 206-364-5444

Inquiries orders will be handled on a first come, first served basis.

TOLL FREE NUMBER


1-800-854-6481

In California, Hawaii, and Alaska, call (714) 898-9211 can create a drop-out effect or pumping sound that can have an overall negative impact on the final product. Phase used to be a problematic factor in the past, but has been eradicated almost completely through the use of new computerized cutting systems that allow the lathe to cut even grossly out-of-phase material.

Manufacturing Degradations

Because of the mass-production techniques used to manufacture a modern album, there is great room for quality variation. After the master lacquer has been cut, the album goes through four more generations before an album arrive in the record store. From the master lacquer, a reverse "metal master" is made, followed by a metal "mother" and a metal "stamper" from which the vinvl is pressed. After the master lacquer has been cut, each step of the process requires a reverse image of the step before it, until the final stamper that is the image of the master lacquer. With so many generations involved, it is pretty easy to see why the final product may not sound quite as good as the master two-track tape.

Other variables in the manufacturing process can also add subtle changes to the final record, including too many mothers being taken from the metal master; too many stampers off the mother; and too many records off the stamper. Because of these limitations in the manufacturing process, it becomes necessary to remaster after approximately 75,000 records sold. (You can imagine how many master lacquers were cut for Michael Jackson's *Thriller* album.)



One of the two tandem Scully lathes, refitted with phase-locked motors, Sontec Compudisk computer control, and customized cutter-head suspension. The cutting head combines a Haeco magnet assembly with Westrex drive coils.

There are other variations that can occur in manufacturing; some pressing plants just seem to sound better than their corporate counterparts. Variations in the vinyl blend also can have its effect. Is the record company still sending the master tape for mastering, or are they sending a degraded tape copy? All these factors can enter into the mass production of the modern analog album, and can create quality control problems during various stages of a record's lifespan.

State-of-the-Art Disk Mastering

There is a great deal of variation beween one disk-cutting system and

another. While there may not be much room for "hot-rodding" tape machines, the same cannot be said for the cutting system. State-of-the-art, computer-assisted lathes make it possible to cut disks that are virtually too hot to play back on any home system. Once the depth and width of groove are programmed into the computer, the lathe will usually maintain these parameters regardless of level, although sometimes at the expense of replay time per side. In this respect, today's cutting systems have far outstripped the systems of yesterday. If all steps are done correctly, many would argue that the analog disk still represents the highest quality audio available to the consumer.

Compact Disc: The Wave of the Future

While the Compact Disc is certainly garnering a great deal of attention, is it really better than the analog disk? We've all heard about the poor quality of digital tapes that have been sent to the CD mastering facilities. However, Grundman Mastering has cut analog albums from the same digital twotrack that was later digitally copied and sent to the Compact Disc plant for mastering and production. To our surprise, quality-oriented experts at the label were decidedly in favor of the album's quality over that of the CD. It has taken the mastering industry many years to define and remedy the problems of the analog disk, and we are only in the infancy of the Compact Disc.

Many questions remain unanswered with the CD, as well as with digital in general. According to the manufac-

... continued

COMPACT DISC MASTERING

Today, many disk mastering studios are becoming involved in the production of submasters for cassette duplication and Compact Disc release. Oftentimes the submasters now being employed for cassette duplication are digital tape copies, to help reduce the inherent noise in audio cassettes. For the most part cassette duplication submasters are straightforward copies of the master tape used for album manufacturing, with little EQ or level change. Submasters for Compact Disc manufacturing, on the other hand, must be dealt with differently, since they have special requirements.

The CD submaster must be made with continuous program and uninterrupted SMPTE timecode, with at least two minutes of timecode before and after the program material. The majority of CD manufacturing plants specify that the CD submaster should be Sony PCM-1610/U-Matic format, although certain plants will accept Mitsubishi X-80 and/or JVC VP-900 formats. Program level must be between +18 and +20 dB, approaching the headroom limitations of the PCM processor. Reference tones are not necessary because production of the CD submasters involves a digital-to-digital transfer.

Since off-tape monitoring normally cannot be performed during the re-recording stage, the CD submaster must later be scrutinized for drop-outs or any other sounds that could be misinterpreted as part of the original music source. If any sounds or noise of this nature are detected, they must be documented on a comment sheet, so that the CD manufacturing plant is aware of it and production can proceed as planned.

Each song selection must be timed individually, and the start and end time documented accurately. When the digital master reaches the CD plant, the access points will be entered into the PQ Subcode CODER, which automatically encodes the timings at the beginning of the CD side before the start of the program material. This PQ Subcode data enables a CD player to instantaneously locate song selections on command.

turers, there can be no loss in digitalto-digital transfers, but several experts have testified that this is not the case, and that there can be a definite generation loss during D-to-D transfers. Whether or not there is a quality loss during the transfer from digital copy to glass master at the CD plant remains an unanswered question. And, assuming that the PCM digital signal has made it onto the CD, is a relatively inexpensive consumer playback system capable of retrieving the information? These questions will have to be answered if the CD is to be named champion in the ensuing battle for aural supremacy.

While all the facts are not in regarding the question of audio quality, the Compact Disc does offer some distinct advantages over the analog disk. The CD is quiet; it does not wear out; it provides continuous music for up to 60 minutes; players can be automated; CDs are of consistent quality throughout the entire manufacturing process. With digital you are more or less dealing with a known commodity; good or bad, the digital information is designed to stay the same from plant to manufacturing plant. Sound changes or losses are immediate — you either notice it or not. With analog, however, there is great potential for manufacturing inconsistencies.

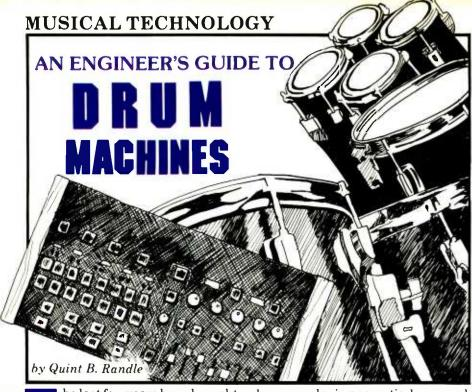
Who will be the winner of this high stakes competition? For sure, the manufacturer will be a winner because the Compact Disc is a marketing person's dream. Imagine every owner of a standard turntable forsaking the old medium, purchasing a Compact Disc player, and then rebuilding their record library with CDs. The chances are that the consumer will also be a winner at some point in the future, when all the idiosyncracies of the CD production and reproduction systems are fine-tuned to their maximum. In the meantime, the traditional analog disk will remain a viable medium for many years to come, offering highquality audio at a very affordable price.

DIRECT-TO-DISK SESSION FROM THREE LOCKED MULTITRACKS

At press time we heard that Bernie Grundman Mastering was recently involved in a direct-to-disk session for a 12-inch single release of Supertramp's song "Cannonball," using three synchronized 24-tracks at Ocean Way Studios. Having set up a mix on the GML Moving Fader automation system fitted to Ocean Way's custom console, the stereo output was carried via permanent tie lines to Grundman Mastering for the cut. Bernie Grundman is also setting up with Allen Sides, president of Ocean Way, a new custom label, Ora, for direct-to-disk productions







he last few years have brought a near rainfall of electronic drums and drum machines to the recording industry. Everyone from Mattel to the manufacturers of more traditional drum kits, like Tama and Gretsch, have produced electronic drums of one form or another. Despite the fact that drummers at first thought these intimidating little machines were going to put them in the unemployment line, many have now become experts at using them to compliment the sound of acoustic drums. And who better to program a complex pattern into a drum machine than a drummer?

Early on in the development of electronic drumming, the sounds of the various drums were synthesized. Today, however, virtually every serious rhythm machine uses digital PCM technology to capture and store the sound of a real drum or other percussion instrument on a read-only memory (ROM) chip. Modern drum machines are, in essence, ultraspecalized computers capable of reproducing sampled drum sounds that additionally can be sweetened synthetically. While writers, producers and artists are using drum machines in songwriting and pre-production processes, many are finding such devices to be an integral part of the 24-track product. Drum machines are not replacing drummers, but are saving time, hassles and money as well as helping to create a drum sound which, in many instances, is hard to

As the sampling and programming qualities of such devices improved — along with the ability of engineers and producers to manipulate them — it has become increasingly more difficult to distinguish between a live

drummer playing acoustic drums and the so-called "fake" sounds of a drum machine. Long gone are the days of the generic synthesized drum sound, classically recorded on Linda Ronstadt's "Poor, Poor Pitiful Me," and many a disco tune.

For the purposes of this series of articles, electronic drumming will be divided into two main categories: drum machines, and electronic drums. Drum machines, as previously explained, are computers that execute programmed rhythm patterns of real drums captured in ROM. Electronic drums, on the other hand, producer synthesized or sampled sounds in response to the striking of a contact pad. A third category can be created by combining categories one and two through the use of sequences, triggers, mixing and other techniques.

Part One of this series deals specifically with drum machines; Part Two, to be published in a future issue of *R-e/p*, will examine electronic drums and interfacing.

While, other than sound preference, there are not always a whole lot of differences from an engineer's standpoint, each product has its useful and lacking idiosyncracies. Programming is a totally different ball game and should be left up to a talented drummer. While the following comments on different drums machines are arranged by manufacturer, most of the techniques discussed can be applied to all devices listed here.

ROLAND TR-909

The main difference between the TR-909 and its immediate predecessor, the TR-808, is that the 909 is truly tap programmable through the use of

its tap buttons, and the cymbal sounds are digitally sampled. Patching the unit to the console is fairly basic, says Frank Heller, chief engineer at Unique Recording in New York, and who recently engineered albums by Melba Moore, James Brown, Freez, and LaToya Jackson. His credits on the Jackson session also included drum programming.

"I go right into the mixer," Heller explains, "I patch through direct boxes straight into the microphone inputs. There's enough signal level [-10 dBv] on the individual outputs to put them right into the mike prereturns on our MCI console."

If the situation calls for it, Heller says he'll use the TR-909's two stereo mix outputs. The problem with this scheme, however, is that the user is forced to use Roland's concept of what stereo should be: one tom is panned left, another right, with bass and snare drums in the middle, etc. Since the unit has no internal pan controls, you're "pretty much stuck with it," Heller says.

Moving on to producing sounds from the unit, Heller is quick to point out that, invariably, it is not the engineer's job to make sound selections, although sometimes you can become producer by proxy. But, one of the basic things he does with the 909 is limiting. "If there isn't enough attack on the drums, EQ doesn't necessarily bring out snappiness in a lot of cases." Sometimes, he says, a fair amount of limiting will add a certain kind of "snap" to the drum. The initial attack passing through a limiter set to react relatively slowly adds more bite, creating a "Ppunnch" rather than a "Boooom." Heller either puts the limited signal directly to tape on the same track as the 909, or prints it on a separate track that will be mixed in later. In addition to basic limiting, Heller finds it practical to gate every output channel from the 909.

While the various manufacturers don't always point to the clocking and triggering capabilities with other companies' products, Heller says that in most cases the electronics can communicate if the signal is gated correctly. "I don't think there's one [drum machine] on the market made right now that allows there's an incredible integrity of crosscommunication between different drum machines. There are, however, devices from Garfield Electronics, various J.L. Cooper Electronics products, and MARC's MX1, that address themselves to the particular problems of re-triggering."

The 909's cymbal sounds are most pleasing to Heller. (It should be pointed, however, that the cymbal sounds are sampled recordings, while

Composition without Compromise.

You need to finish the music today. You've got all those boxes spread out all over the studio. They're supposed to work together, but they don't . . . Why?

Because musical instrument manufacturers refuse to build one instrument that will do

everything you need. Is this really the future?

Finally, the needs of composers, arrangers, performers, producers, songwriters and studios are being met head-on with a product that is expandable, interfaceable and presents a clear vision towards the future of music composition. The Linn 9000.



Everything you've ever Dreamed of in a Drum Machine

All the sensitivity of a real drummer is here: velocity sensitive programming for dynamics, exacting hi-hat decay amounts for every note, programmable tempos, mix, and tuning for each of the 100 sequences. The 9000 also offers 18 of the longest and highest fidelity digitally recorded sounds yet to date. If you need alternate sounds, load them in from cassette, the optional 3.5" disk drive, or maybe you might want to sample your own sounds using our optional user sampling card. User sampling, the disk drive, and SMPTE interlock will be available Spring 1985.

Everything You'll ever Need in a MIDI keyboard controller

The ability to compose 32 different tracks on 16 assignable MIDI channels with all the expression and nuance of your performance is now possible. This MIDI sequencer integrates perfectly with the drum machine in the 9000 yet it's easier to use than a multi-track tape machine. The beauty is in the simplicity of the operating system; punch-in and out, auto-locate, fast forward, rewind, insert a part, copy another, merge them all. The 9000 operates the way you've always wanted to — simply, yet without compromise.





For detailed information and full color brochure please send \$1.00 to:

Linn Electronics, Inc. 18720 Oxnard St., Tarzana, CA 91356 (818) 708-8131 telex #704197 LINNELEC UD "From the inventors of the Digital Drum Machine."



16-TRACK REALITY

Don't just dream about owning your own 16-track. Now you can get all that extra flexibility for a whole lot less than you might think.

With models starting as low as \$5900*, each Fostex B-16 ½" 16-track recorder is complete with:

- Dolby + C noise reduction circuits (defeatable) on individual record/reproduce cards
- rock stable 3-motor transport mounted on a ¹/₄" machined alloy plate
- 15 ips with ± 15% variable speed operation
- multi-pin connector for video interlock synchronizers
- Killer Sound

Why even consider a re-built old 2" machine? At two, three, even four times the price, it won't sound as good as the B-16. And it won't even perform as well as the B-16, configured with some of the options.

For example, the model with independent tape monitoring is really a whole package:

- direct drive capstan motor with phase locked loop speed control
- 7" rack mount unit with 16 independent channels of decode & reproduce (defeat switch)
- remote control unit with individual track select buttons, headphone jack and level control, line out jack and a VU meter for fast alignment

You'd have to pay almost ten times the price of a B-16 to get this kind of dedicated monitoring function. Tape reproduce is entirely separate from the record/sync electronics.

Which makes the compact B-16 perfect for live audio and video remotes. It even has handles

And it's as easy to use as it is to own. You can expect nice user-friendly touches like:

- blinking track numbers for record ready status
- real time tape counter with search-to-zero from either direction
- servo control over reel rocking in edit mode
- spot erase capability
- coarse and fine pitch controls with blinking LED for ON status
- optional full function remote control and auto locator

Increase your audio production capability while decreasing your costs. You'll not only save on your initial investment, but operating costs as well — both tape and maintenance.

Right now, the B-16 is the smart move in 16-track hardware. Let your Fostex Professional Multitrack Dealer° prove it. For real.

- Suggested retail
- + Dolby is a registered trademark of Dolby Labs, Inc
- Just call us for the nearest one

FOSCEX®
PROFESSIONAL MULTITRACK

FOSTEX CORPORATION OF AMERICA 15431 Blackburn Avenue, Norwalk, CA 90650 (213) 921-1112


DRUM MACHINES

the remaining sounds are synthesized within the drum machine). Heller usually combines the best sounds of several different drum machines to create the perfect set. In such situations, the Roland can produce a timing discrepancy because of the unit's processing speed. According to Heller, "If you hooked up three machines [Roland, Linn, and Oberheim] at the same time, you'd find that the Roland would be running behind.'

To solve such lag-time problems, Heller's favorite gadget is the Roland SBX-80 Sync Box. First, he stripes the multitrack tape with SMPTE timecode and a 4-note click for more than the length of the song. These two signals are then fed into the SBX-80, which internally records the location of every click against the corresponding timecode. The unit can then output everything from MIDI clock pulses and Roland Sync Code, to 24, 48, 96 and 120 per ¼-note pulses.

"The SBX-80 is a brilliant piece of gear for drum machines." Heller confides. "Now that you have a song relating to a number code, you can interface any drum machine with this unit, and move it forward or backwards into time. If you stop at any given point on the tape, there will be a SMPTE number on the SBX-80 readout. You can then call up an offset function (to take care of processing time lag and simply retard or advance the triggering codes by a few bits."

Roland has just released the TR-707 drum machine, which contains both digitally sampled drum sounds and cymbals; further details of this new



— ROLAND TR-909 —

unit are included in an accompanying sidebar.
For additional information circle #200

LINN ELECTRONICS LINNDRUM

"It's very flexible, easy to work with and, number 1, always shows up on time," is how veteran engineerproducer Bruce Swedien describes the LinnDrum. Swedien has worked with the machine extensively on the latest releases from Michael Jackson, Sergio Mendez, and Missing Persons.

Many studio engineers and producers consider that the original LM-1, LinnDrum, and new Linn9000 (reviewed elsewehere in this issue), which also features a multitrack digital MIDI keyboard recorder, were the first "serious" digital drum machines, and now are probably the most widely used in studios around the world. The company boasts users ranging from techno-poppers like Prince and The Cars, to country boys like Willie Nelson and Ronnie Milsap.

To hook up the LinnDrum, Swedien says that generally he uses the transformerless microphone inputs on the Harrison board at Westlake, the Los Angeles studio where he does a lot of his session work. Although such an interconnect scheme works well, "In some cases I'll run straight into the tape machine, usually via a direct box to isolate it for hum or noise," the engineer savs.

Depending on the year of manufacture, the replacement chips being used, and so on, virtually every Linn-Drum machine has a different sound. So, Swedien says, there's no set approach for getting the best sound. He uses his "less is best" philosophy, and does no limiting and as little equalizing as necessary on the Linn-Drum's output, which seems to say something for the general quality of the unit's drum sounds.

According to Swedien, the most effective way to take care of any lagtime problems when connecting other machines, synthesizers, and sequencers, to the LinnDrum is as follows: Lay down a quarter-note click in real time from a rhythm source, such as a Garfield Electronics Dr. Click, in a time base that is compatible with the LinnDrum. Then route the click through a 100 millisecond delay, and use the delayed signal to clock the Linn and lay down its sync code. Now

THE PERFECT DRUM MACHINE

Ithough several drum machines are equipped with just about every desirable feature, to many users the "perfect" electronic drum machine has not yet been marketed. And while less expensive units do not offer everything an engineer producer/artist may need, some of them do contain features not found on the more expenseive models. If $R \cdot e/p$ was to attempt to create the "perfect drum machine," shown below are some of the primary features it might include:

- 32 Internal sounds: four bass-drum sounds, ranging from a "Linn-type" to a heavy-metal sound; six different snare sounds; four separate tom outputs (high, middle, low, and floor); open (loose and tight) and closed high-hat (the latter with light and heavy sounds); side stick; three ride cymbals; three splash cymbals; two cowbells; clave; tambourine; two congas; and a shaker.
- 15 Programming buttons/pads.
- 16 Individual outputs.
- Stereo and mono mixed outputs.
- User-programmable panning (preferably with pots or faders.)
- · Output mixing with faders.
- All drums capable of being tuned.
- Replacement cards/chips should be Drumulator- and/or Linn-compatible.
- Clock output/input: 24, 48, 96 pulses per quarter-note.
- Six separate trigger inputs for external triggering of internal sounds, with high processing speed to prevent time delays.
- •Software and interfaces available for Apple and IBM on-screen drum programming.

We would be interested in feedback from users of drum machines regarding other features that they look for in electronic percussion.

any delayed outputs from other devices, caused by slower microprocessor speeds, will be in sync with the Linn.

"If you went ahead and just played the LinnDrum and hoped that everything would fly, you'd get into all sorts of trouble, like [having to] flip the tape over, etc. [Flipping the tape over to enable the lagging signal to become an early trigger signal is considered by most engineers to be an archaic technique. All those things I have done, but it's such a pain in the neck. The 100 millisecond window allows me some leeway; if the slaved unit's] microprocessor has a little bit more lag in its response than the LinnDrum, I can then shorten that delay and make it play in time with

On Missing Persons' album Rhyme and Reason, Swedien mixed the Linn-Drum's bass with drummer Terry Bozzio's Simmons electronic kickdrum sound. The weight of the Linn kick, combined with the snap, presence and mid-range of the Simmons kick, is what ended up on the record. The individual bass drum output from the LinnDrum was used to trigger the kick sound of the Simmons, he explains.

The Jacksons' tune, "State of Shock," features several LinnDrum sounds, along with some hand claps. To achieve a monstrous snare sound, Swedien gated the Linn snare to open and close the return from an EMT 251, so that the added reverb lasts for the exact duration of the snare hits. "It gets really big, and then instantly small. To add a little space to that, and to keep it from getting too drastic, I just put in a little normal reverb sound."

Another little trick that, on occasion, has worked for Swedien is to feed the LinnDrum snare sound through a



- LINNDRUM -

speaker, place it face down onto a real snare drum, and then mike it normally. "You get a little rattle and acoustical effect," he explains.

The engineer has only one minor complaint about the LinnDrum: "I wish the kick drum was tunable," he offers. Well, in direct response to this

MODEL	Int. Sounds	Outputs	Stereo Outs/ User Panning	Level Mixing	individual Tuning	Plug-In Sounds	MIOI	Cloc Input	k Output	Computer Interface	Note/Song Capacity	Recent Session Examples
TR909-		11	Yes/No *	Pots	Kick, snare toms, ride, crash	Yes	Yes	Roland co slaving MIDI		No	896 Measures (about 10 saves)	High-hat, cymbals some snare on LaToya Jackson's album Heart Don't Lie
Linn- Drum	15	15	Yes/Yes*	Fad- ers	Snare, toms, congas	Yes	No	Anythin MIDI	g 48 MIDI	No	99 songs 250 steps per song 99 segments	Al Jarreau High Crime; Hall and Oates Big Bam Boom
Linn 9000	18	18	Yes/Yes	Fad ers	All	Yes	Yes	Anythin MIDI	g 48 MIDI	"To Come Soon"	50 songs 50 sequences "multitrack recorder"	"Too New"
DMX	24	8	Yes/No	Fad- ers	Ail	Yes	No	96	96	No	100 songs 256 steps per song 200 sequences	Steve Perry's single "Foolish Heart"
DX	18	6	Yes/No	Fad- ers	All	Yes	Yes	24 48 96 MIDI	24 48 96 MIDI	No	50 songs 256 steps per song 100 sequences	"Too New"
Drum- ulator	12	9	No	Pro- gram	No	Yes	Yes	24 MIDI	24 48 96 MIDI	Apple II/IIc, Mac	64 songs 99 steps per song 36 segments	"China Town" from Chaka Khan's album <i>I Feel</i> For You
RX11	29	12	Yes/Yes	Pro- gram	No	No	Yes	24 48 96 MIDI	24 MIDI	"Not Yet"	10 songs 255 steps per song 100 segments (patterns)	"Too new"
RX15	15	None	Yes/Yes	Pro- gram	No	No	Yes	24 48 96 MIDI	24 MIDI	"Not Yet"	10 songs 255 steps per song 100 segments (patterns)	"Too New"
Drum- tracks	13	6	No	Pro- gram	All	Yes	Yes	24 48 MIDI	24 48 96 MIDI	No	About 10 songs 99 steps per song 99 segments	"Too New"

LATE NEWS: Oberheim has unveiled the DX Stretch, which provides an additional four rows of three drum voice; Sequential Circuits now offers the TOM digital drum machine — for full details, see the "New Products" item elsewhere in this issue.

* Also see accompanying sidebar description of the new Roland TR707 with full digitally sampled sound.

CLICH to the BEAT

The original Doctor Click has been used to create countless innovative hit records, TV and film scores, and special effects, and has spawned a whole new generation of imitators (the sincerest form of flattery, you know).

Now, you can get more of the good Doctor's medicine for a lot less.


price of the original. Twice the machine at half the price!

MASTER BEAT — The Ultimate Studio Interface.

At the request of many studios and top musicians, Garfield Electronics

DIN sync formats, and MIDI. Click and trigger outputs also.

- A "Doctor Click facility" enabling sync to click tracks, live tracks, MIDI, and all tape sync codes for total compatability.
- High resolution programmable "timing map" allowing any beat interval sequence to be stored.



DOCTOR CLICK 2 — More of the Doctor, for half the price.

DOCTOR CLICK 2—This new Studio Quality synchronization system from Garfield Electronics has the features and performance that made the original Doctor Click the standard of the industry, and more. DOCTOR CLICK 2 synchronizes to click tracks, live tracks, the 5 syncto-tape codes, both DIN Sync formats, and MIDI clocks for unsurpassed adaptability. From any of these sources, DOCTOR CLICK 2 generates, simultaneously, 6 timebase clocks, the 5 sync-to-tape codes, the DIN Syncs, MIDI clocks, click and trigger outputs. Additionally, a variable clock channel provides 22 triggering rates including syncopated rhythms for step sequencers and arpeggiators.

Best of all, DOCTOR CLICK 2 incorporates new technology that enables us to give you the DOCTOR CLICK 2 for half the

has developed the only true openended code interface system, MASTER BEAT, a studio system so versatile that the only limit is your imagination. This features list gives a glimpse of the performance control horizons possible with MASTER

The Only SMPTE Synchronizer With All These Features:

- Sync generation in beats per minute, 24, 25, or 30 FPS film/video calibrated tempos from ALL SMPTE/EBU formats: 24 and 25 frame, 30DF and NDF. Produces all 4 codes as well.
- Simultaneous production of all sync formats: 6 fixed clocks, 1 variable arpeggiator/step sequencer clock, the 5 sync-to-tape codes, 2

edited, and offset under SMPTE control for complete adjustment of rhythmic "feel."

- Six multi-programmable SMPTE controlled event gates, each with 5-volt and contact closure outputs for synchronized sound effects and control triggering!
- Live tracking mode creates sync from pulse information in real time for live performance!
- Advanced production features include: RS-232 computer interface, code regenerate and conversion, jam sync, SMPTE from neopilot, remote control inputs, non-volatile memory, and save-to-tape!

 Now third generation sync technology is yours. Total compatability... total versatility... total creativity...

 MASTER BEAT.

For a demonstration of the amazing capabilities of DOCTOR CLICK 2 and MASTER BEAT, call or write for the location of your nearest dealer.

Garfield Electronics

The Home of DOCTOR CLICK

P.O. Box 1941, Burbank, CA 91507

(818) 840-8939

Our Only Business Is Getting Your Act Together. —

question, a technician at Linn says that, by going inside the machine, the entire array of sounds are capable of being tuned up or down in pitch. While the company doesn't advertise this fact, in theory it is possible to tune the bass and other drum sounds.

E-MUSYSTEMS DRUMULATOR

One of the more cost-effective machines on the market, the E-mu Systems Drumulator has several features offered by more expensive units. One feature not found in the Drumulator, however, is composite stereo outputs. According to George Johnsen, chief engineer at EFX Systems. Burbank, the mono combined output isn't particularly useful. Instead, he utilizes the individual drumsound outputs because the mono-mix out just doesn't do the trick, even when sweetening. (In fairness, the facility's unit was purchased several years ago, and was one of the first available models.)

EFX recently finished recording a film soundtrack for *First Strike*, a promotional video for the movie *Dune*, along with a commercial for Dole Pineapple.

Johnsen says that, again, patching



— E-MU SYSTEMS DRUMULATOR —

the machine is fairly basic; there is enough output level available to connect directly to a console patch point. "To clean up some noisy channels we connect the output through a gate before it passes into the console," he points out. The bass drum channel, in particular, produces some digital noise after the sound itself has ended.

A factory modification available for the older models reduces the output noise, and the problem has been alleviated in newer models. There is still some crosstalk or bleeding of the various drum sounds into other individual outputs, Johnsen points out. "For instance, if you had an entire drum set programmed on the Drumulator, but were only outputting the kick sound, you would still hear some snare and other things on that output."

In terms of processing, the engineer uses a lot of digital reverb to build a "room" around the kit. "The Quantec Room Simulator works real well to get the Drumulator sounding like a real drum set. I don't like it when people use different echoes on each drum, because they do not sound like they are in the same room. Once the Drumulator has been 'set up' in a particular room, you can then add more reverb to individual drums — perhaps the snare — to get a classic sound."


Johnsen feels that, compared to other units, the Drumulator has the best rhythm programming capabilities. "The only drawback to the machine is there's no tuning. The best way to tune the Drumulator is to go ahead and print a sync code on tape, and record the sounds for which you are not going to change the pitch. Then go and varispeed the recorder to move the sync speed up and down, so you can change the pitch of a drum. The unit will track the off-speed sync code, and lay the new tracks right in tempo.

"For example, to achieve the sound of 'Thunder Toms,' just speed the machine up a bit when recording the toms. Using a VSO during the record process provides more control; you can pitch the sound by semi-tones, half-tones, and standard musical intervals."

Like other drum machines, the Drumulator is able to act as master while driving, via the unit's clock out-



THE dbx 700 DIGITAL AUDIO PROCESSOR IS HERE!



Celebrate the Triumph of Music & Song. Now there's a digital audio processor for people who'd rather listen to music. The day 700

The dbx 700.

The dbx 700 and a professional-quality VCR let you reproduce sound that's more musical than any other digital system. And you can buy it for a song.

The secret? A new technology called Companded Predictive Delta Modulation (CPDM)—a digital encoding technique that solves the problems inherent in existing digital systems. What's more, the dbx 700 has an incredible 110 dB dynamic range.

Of course, the only true test is how the 700 sounds to you. We invite you to visit your nearest dbx digital dealer. And let your ears decice.







OBERHEIM DMX —

OBERHEIM DX —

put, other slave drum machines. Johnsen likes the Drumulator's programming features, kick and snare sound, and then triggers the toms on a LinnDrum slave. "A lot of people are coming into the studio with material they've composed on a Drumulator, and they're looking for 'that' kick sound." He also points out that the range of Drumulator replacement chips made by Digidrum sounds good.

Overcoming sync time anomolies that can be encountered when triggering different drum machines or synthesizers is a big problem, says Johnsen, but easily solved. "We have been experimenting with using SMPTE and sync codes printed on a separate piece of tape, and simply offsetting the sync signal forward, using a timecode synchronizer."

For additional information circle #202

OBERHEIM DMX and DX

Of Oberheim Electronics' two drum machines, the DMX incorporates

additional features, such as an alpha/numeric display, and more precise, longer sounds, than those available on the DX.

Niko Bolas, staff engineer at Val Garay's Record One Studio, Sherman Oaks, California, recently engineered albums for Toto, Don Henley, Steve Perry, and Karla DeVito. The engineer explains that he doesn't use direct boxes when patching the DMX, because "they tend to soften the sound a little bit, and we have [Valley People TransAmps in the front-end of our board [a custom API]. The slew rate can't be beat through these transformerless inputs." Alternatively, the DMX outputs can be patched into the EQ-in, avoiding the Transamps. "But I usually go into the mike pre so I can have some control over the level," he

While some engineers find a mixedmono output to be not very useful, Bolas sometimes prefers to use the DMX's built-in mixer, along with the individual mono outputs. "It sort of

Niko Bolas serves as session engineer at Record One Studio, and recently engineered sessions for Toto, Don Henley and Steve Perry.



S.S.L. TOTAL RECALL

3M DIGITAL STUDER ANALOG

ECHO SYSTEMS

Lexicon 224-XL Digital reverb Lexicon 224 Digital reverb AMS RMX 16 Reverb System Echo plate II (2)

DELAY SYSTEMS

AMS DMX 15-80
w/3.2 sec. delay
Lexicon Super Prime Time
Lexicon Prime Time
Lexicon PCM 42's (2)
Yamaha D 1500
Dig. Delay w/MIDI

OTHER OUTBOARD GEAR

AMS DMX Harmonizer
ADR F 769 X-R
Vocal Stressor (2)
KEPEX II Gates (4)
Scamp mini rack
Scamp 526 Mini PSU
Scamp 504 Para EQ (2)
Scamp 525 Stereo Deesser
Trident stereo limiter
LA 1176 Limiters (2)

MONITOR SYSTEM

JBL 4430LR Biradial Yamaha NS10/JBL/ Auratone 4B Bryston/ Yamaha 2201-2100 & BGW Amps. White 4400 EQ

INSTRUMENTS

FAIRLIGHT CMI II-X Yamaha DX-I & DX-7 Synth. Roland Jupiter 8 Simmons Drums (7 piece) SDS-6 Simmons Sequencer Oberheim DMX drummachine Roland TR 808 Pearl Drumset Sequential Circuits PRO-I Bösendorfer Grand Piano Hammond B3/Leslie organ Tack piano Fender Rhodes

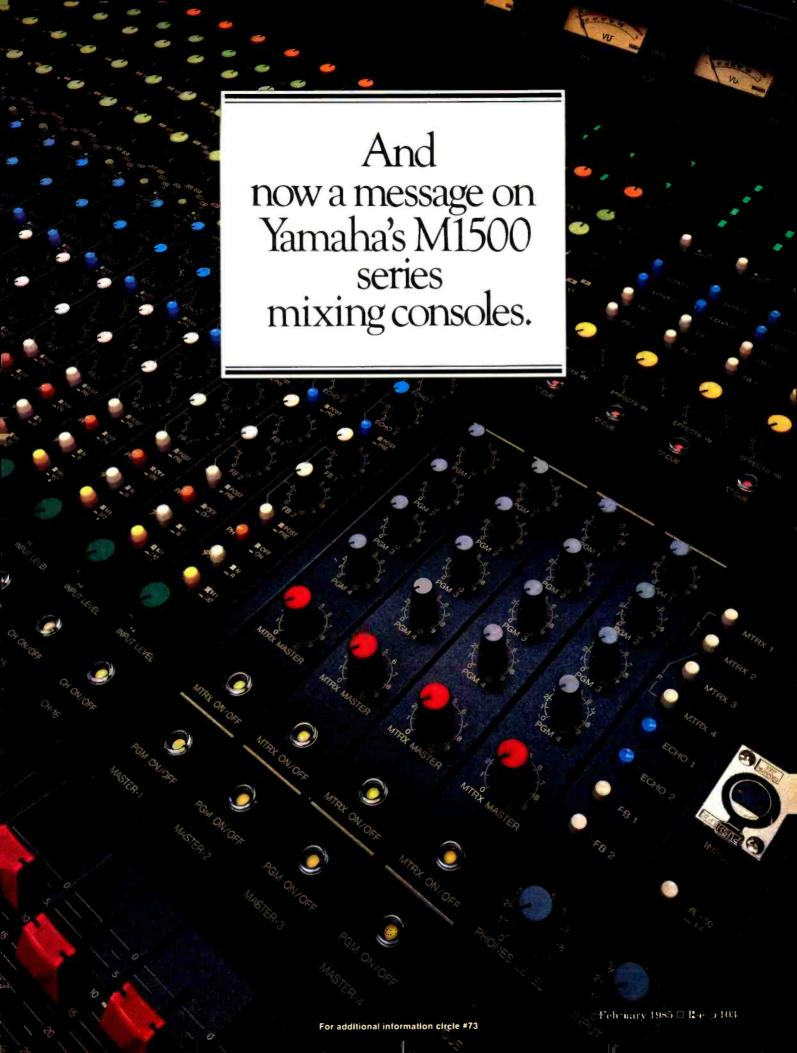
MICROPHONES

Assortment of NEUMANN AKG, SHURE, Sennheiser NEUMANN TUBES Etc.



RECORDING STUDIO INC

Old Hillsboro Road • Rt 11 • Franklin, TN 37064 - Tel. 615 791-0810 Telex 750471







M1516A

GENERAL SPECIFICATIONS

FREQUENCY RESPONSE +0, -3dB, 20Hz to 20kHz; +0, -0.5dB, 30Hz to 15kHz.

TOTAL HARMONIC DISTORTION (THD)*

Less than 0.5% @ + 10dB, 20Hz to 20kHz. Less than 0.1% @ + 20dB, 50Hz to 20kHz.

HUM AND NOISE* (20Hz to 20kHz, 150 Ω source, Input Selector set at "-60")

- 128dBm Equivalent Input Noise (EIN);

-95dB residual output noise with all Faders down.

-73dB PROGRAM OUT (77dB S/N); Master Fader at nominal level & all Input Faders down.

-64dB PROGRAM OUT (68dB S/N); Master Fader and one Input Fader at nominal level.

-73dB MATRIX OUT; Matrix Mix and Master controls at maximum, one PGM Master Fader at nominal level, and all Input Faders down.

-64dB MATRIX OUT (68dB S/N); Matrix Mix and Master controls at maximum, one PGM Master Fader and one Input Fader at nominal level.

-70dB FB or ECHO OUT; Master level control at nominal level and all FB or ECHO mix controls at minimum level. (Pre/Post Sw. @ PRE.)

-64dB FB or ECHO OUT (68dB S/N); Master level control and one FB or ECHO mix control at nominal level. (Pre/Post Sw. @ PRE.)

MAXIMUM VOLTAGE GAIN (Input Selectors set at "-60" where applicable)

PROGRAM & MATRIX 84dB; Channel In to the corresponding output. EFFECTS 20dB; Effects In to PGM Out. FB & ECHO 94dB; Channel In to FB/ECHO Out. SUB IN 10dB; Sub In to PGM Out.

EQUALIZATION (± 15 dB maximum)

LOW: 50, 100, 200, 350, 500Hz, shelving. HIGH MID: 1.2, 2, 3.5, 5.7kHz, peaking. LOW MID: 250, 350, 500, 700, 1000Hz, peaking. HIGH: 10kHz, shelving.

HIGH PASS FILTER 18dB/octave rolloff below 80Hz.

PHANTOM POWER For remote powering of condenser microphones, +40V DC can be switched on via a rear panel Master phantom power switch. When an individual Input Phantom switch is also On, voltage is applied to pins 2 and 3 of that input's balanced XLR connector.

DIMENSIONS/WEIGHT M1516A 34" W x 36 $^{1}/_{2}$ " D x 14 $^{1}/_{2}$ " H 147 lbs. M1524 55 $^{3}/_{4}$ " W x 36 $^{3}/_{4}$ " D x 14 $^{1}/_{2}$ " H 213 lbs. M1532 55 $^{3}/_{4}$ " W x 36 $^{3}/_{4}$ " D x 14 $^{1}/_{2}$ " H 231 lbs.

*Measured with a 6dB/octave filter @12.47kHz; equivalent to a 20kHz filter with infinite dB/octave attenuation.

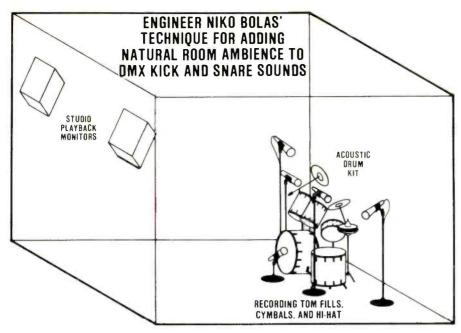
The specs shown are for the 16-channel M1516A console. When you need the same outstanding performance but more channels, there's the 24-channel M1524 and the 32-channel M1532. All three mixers have remote rack-mounted power supplies and are ideal for just about any fixed or portable sound reinforcement or broadcast application.

Of course, all three M1500 consoles have legendary Yamaha quality, reliability and craftsmanship. Which explains why you see Yamaha mixers wherever you look. Studios. Concert halls.

Clubs. Theatres. Churches. We could go on, but you get the message.

For more information, write: Yamaha International Corporation, Combo Products Division, P.O. Box 6600, Buena Park, CA 90622. In Canada, Yamaha Canada Music Ltd., 135 Milner Ave., Scarborough, Ont. MIS 3R1.





meshes the sound together, and then I put an old tube limiter over the whole thing to make it a rhythm sound, rather than a drum set."

Like several other drum machines, the DMX features user-replaceable sound cards, a feature that can be important for building a specific sound. "Generally the pre-packaged snare just doesn't sound like a drum," Bolas offers. "But if you fire a DMX tom tom, side-stick and snare, along with a Linn and Simmons snare — all on the same beat — and then mix it all together, you can build an incredible snare sound.

Response-time problems can be avoided by laying sync codes onto tape first, and overdubbing everything off the code. "All you really want to do, no matter how you do it—and the means isn't really the question—is to get everything in time with everything else. How you do it comes down to whatever is easiest, with whatever gizmos you've got."

Continuing with his "patch-it-in-'tilit-works" philosophy, Bolas says he gets the best ideas from listening to an artist's demos. Sometimes, he offers, cheaper ways to do things sound better.

On Don Henley's album, Building the Perfect Beast, the song "Driving With Your Eyes Closed" includes an eighth-note that runs throughout the whole tune. "What that is," continues Bolas, "is the snare at that tempo from a drum machine, Y'd with the output of a [Yamaha] DX7 that had a matchbook stuck in the actual key of the song's basic primary note. Both of the outputs went into [an MXR] noise rate.

"Every time the snare drum was fired, it would open up the noise gate and you'd get that along with the note off the DX7. The snare drum was the only thing strong enough to key the MXR noise gate, so it would immediately close.

"That's stuff you can do in your bedroom, yet it sounded better than anything I've tried to do with the fancy sequencers!"

Combining the DMX with the sound of a real drummer creates "kind of a weird cross-breeding between a machine and a human," Bolas says. "On the Karla DeVito album, I sent the sound of the DMX kick and snare through monitors out into the studio room, where drummer Craig Krampf was playing live tom fills, cymbals, and high-hat."


By opening up a room mike placed above the kit, and playing back the DMX kick and snare sound — "which would be blasting through the monitors" — it's possible to achieve more ambience. "You wind up with a little bit more of a human sound than a very non-ambient drum signal," he confides.

For additional information circle #203

YAMAHA RX11 and RX15

Session musician Rick Marotta was the drummer who created and played that Syndrum sound on "Poor, Poor, Pitiful Me," mentioned earlier in this article. "It still haunts me," he says with a chuckle. In addition to his acoustic Yamaha and electronic Simmons kits, Marotta now uses a Yamaha RX11 as a player/engineer/producer. The unit's smaller brother, the RX15, is similar, yet lacks individual drum sound outputs and has 15 drum sounds instead of the 29 available on the RX11.

While the RX11's 29 internal drum




STOP PRESS: ROLAND DEBUTS TR-707 DRUM MACHINE WITH SAMPLED SOUNDS

The new TR-707 Rhythm Composer offers 13 digitally recorded sounds. Each drum sound has its own audio output, in addition to master stereo outputs. Up to 64 individual patterns can be created and used to write complete rhythm tracks with a total memory capacity of 998 measures. Once completed, the pattern and track data can be stored externally in two formats: audio tape, or Roland's M-64C Memory Cartridge, which serves to double the instrument's immediately available memory.

An LCD provides a beat-by-beat readout for graphic editing. Individual drum scoring, accents, measure numbers, track numbers, tempo, and operating modes also are all displayed.

The TR-707 is equipped with MIDI, Sync 24, programmable Trigger Out, and full Tape Sync facilities. Complete dynamics can be programmed with any dynamic MIDI controller or sequence controller.

For additional Information circle #204



INEXPENSIVE SOUND SAMPLING HAS ARRIVED

Now you can digitally record and play back any sound musically with an Apple II computer! The DX-1 Sound Sampling System turns an Apple into a sound source for any musical instrument — or a sound effects machine capable of recording and reproducing any natural sound in many creative ways.

- Plays effectively ANY sound musically over at least five octaves
- Samples sounds from external sources
- Easy menu driven software provides many modes of control
- Play DX-1 "live" in two basic modes
- Allows creation of intricate programmed sound sequences
- Select drum rhythms drum and cymbal sounds included
- On-board high fidelity pre-amp lets you record any signal source
- Excellent for musical and sound effects applications



DX-1 System Price: \$349.00 Requires a 48K Apple II+,//e,///, or Franklin, and one disk drive CALL OR WRITE FOR MORE INFORMATION

Decillionix

P.O. Box 70985 Apple is a trademark of Apple Computer Inc

Sunnyvale, California 94086

(408) 732-7758



Drummer/producer Rick Marotta has wide experience with digital drum machines.

sounds put it ahead of other drum machines, it does suffer from the drawback that other voices cannot be added through the use of additional chips, cards, etc. However, according to Marotta, the sounds loaded into the RX11 compare favorably with those available from other drum machines.

"Before I got my RX11," the engineer explains, "I played an RX15 through an R1000 [Yamaha reverb unitl side by side with two different machines. And, for my money, it was amazing; the sound of the bass drum and snare drum blew the others away.'

When processed through high-end gear, such as AMS and Lexicon delays and reverbs, "the RX11 sounds as good to me as anything I've heard on anybody's record." Marotta says.

After patching the unit to a console's mike pre-amp input, the only general equalization required "is perhaps a little bottom end to further beef-up the kick or snare. Sometimes

- YAMAHA RX11 —



— YAMAHA RX15 —



if you add a little reverb, you'll have to EQ out some of that tone. But, basically, that's all you really have to do."

While the RX11 may be lacking when it comes to changing its internal sounds, the unit's MIDI capabilities potentially make up for the deficit, "One good thing about MIDI." Marotta continues, "is that it enables you to interface the unit with, let's say, a DX7, or any other MIDIequipped keyboard. The RX11 or 15 then become sequencers of musical notes, instead of drum sounds." The number of separate notes that can be triggered externally is limited to 12, the unit's number of individual outputs

For additional information circle #205



- SEQUENTIAL DRUMTRACKS -

tors was pretty astounding," he recalls.

One potential complaint, Rockliff says, is that "the toms come out of the same output. There is no way to pan

two toms, or however many toms you are creating, unless you do it one by one while overdubbing.

Another function lacking on the Drumtracks is a trigger input, a function that is useful "when you want to 'repair' a real snare drum, for instance, by adding a snare sound from the drum machine. Without a trigger input, it's impossible to get a drum machine to be fired from a snare track."

For additional Information circle #206

In Part Two, to be published in a future issue, we'll move on to consider electronic drums and percussion.

SEQUENTIAL CIRCUITS DRUMTRACKS

About a year ago, Tony Rockliff, engineer/writer/producer at Classic Sound in Hollywood, sold the studio's existing drum machine and picked up a Drumtracks. "The snare and cymbal sounds are very good," he confides. "Although the bass drum may not sound as good as other drum machines, adding a lot of 5k on the Drumtracks' kick will dramatically

improve the sound."

Rockliff has the Drumtracks patched into a Hybrid Arts 16-track polyphonic MIDI sequencer and, in some instances, does not record the Drumtracks' output to 24-track tape. Instead, the Drumtracks, as well as other MIDI keyboards, are sequenced in real time by the Hybrid Arts. During mixdown their outputs are fed into a 20-channel Biamp submixer, and then into the studio's Soundcraft console. This "direct-to-master" technique adds clarity to the drum sounds, he says, by eliminating the multitrack tape stage.

Classic also owns one of the new Simmons SDS-1 electronic drum units. On several occasions, Rockliff has used the output from the Drumtracks, both directly from the machine and from tape, to trigger the Simmons. This technique, the engineer says, "adds depth to the Drumtracks' snare sound. Or, I'll put the snare through an old Pultec tube equalizer to get a very, very fat sound.'

In a recent session, during which the producer wanted a heavy-sounding kick, Rockliff came up with the follow patch: "The Drumtracks' bass drum was set up to trigger the Simmons kick sound which, in turn, was set up to trigger a Linn bass drum. These signals were then sent out into some PA monitors and miked from a distance. The combination of the direct outputs and the PA moni-



For additional information circle #77

FACILITIES EQUIPMENT (1921) FINE PEOPLE

Northeast:

□ MASTERDISK (New York City) has purchased a Mitsubishi X-80 digital two-track. Until now the facility was able to satisify customer demands for digital equipment through Audioforce, a rental agency for Mitsubishi digital products on the East Coast. "We simply reached the point where it made sense for us to buy one," says mastering engineerBob Ludwig, who explains that nearly 25% of the studio's "major mastering projects" involve digital masters. Ludwig believes that this trend supports the notion that studios the world over are phasing out analog recording in favor of digital techniques. Clientele will also be able to take advantage of some of the X-80's latest accessories, chief among them a variable pitch playback ability. Using a DEC-VCO unit manufactured by Digtal Entertainment Corporation, Mistubishi's U.S. marketing outlet, a mastering engineer can alter the pitch of a master tape. The DEC-VCO, developed to provide an interface for post-production synchronization with the BTX, Audio-Kinetics, and Adams-Smith systems, in this mode actually replaces the master clock of the recorder with a variable signal, thus affecting the playback speed. This facility is also claimed as the first to utilize a new autolocator, a software controlled device that operates under TACH or SMPTE timecodes, and provides a number of search-to points and autolocation, simplifying the repeated mastering of album sides. 16 West 61st Street, New York, NY 10023 (212) 541-5022.

□ NUTMEG RECORDING (New York City) has renovated and expanded its facility. Studio A is now remodelled with an enlarged control room, plus the addition of a video interlock system comprising a Sony 5850 ¾-inch video machine, a BTX Softouch/Cypher system, a Lexicon model 200 digital reverb, and a Tascam 8516 16-track recorder for interlock. The B room is said to be geared for high-tech sound processing by utilizing a Tascam 58 eight-track recorder, a Lexicon Prime Time digital delay, an Eventide Harmonizer, along with an Oberheim OB8 music system (including the DSX Sequencer and DMX digital drum machine), which will be used throughout the studio in general. 45 West 46th Street, New York, NY 10036 (212) 921-8005. □ TRACKMASTER AUDIO (Buffalo, New York) has added to Studio A an EMT 140 tube plate reverb and WBI stereo plate reverb to its exisiting equipment array, which includes a fully-automated, 32 channel Auditronics 532 console, 24-track MCI recorder with auto locator, MCI JH-110B two-track and Scully 280 two-track recorders for master work. The monitoring system includes customized speakers made from UREI and JBL components. Studio B and C, described as broadcast rooms, noew house two Otari MX5050 Mk III eight-track recorders, and two Yamaha R1000 digital reverbs, which are linked to a customized 18-channel MCI JH-416 and a 16-channel Audio-Technica console, respectively. One Franklin Park North, Buffalo, NY 14202 (716) 886-6300.

□ KAJEM RECORDING (Philadelphia) has installed a Solid State Logic 4000E computerized console. According to Kurt Shore, studio manager, the facility is the first studio in the region to offer such a 48-channel SSL system. Additionally, Kajem is redesigning the control room with acoustical design by Acoutilog's Al Fierstein, New York. The SSL will be supported by Studer recorders, and Kajem's assortment of special effects gear which includes an EMT 251, Sony DRE 2000, digital delay lines by Eventide, Lexicon, Deltalab, Ursa Major, and MXR. Outboard equipment comprises Pultec, API, Audioarts, Valley People Gain Brain, and Kepex products. 1400 Mill Creek Road, Gladwyne, PA 19035 (215) 877-2513.

□ BEARSVILLE STUDIOS (New York City) has renovated its 24- and 48-track Studio A, featuring a rare Neve 8088 40-mike/80-line desk, formerly utilized at Ramport Studios, England. Console modifications include 80 line inputs for mixing, EQ on either monitor or fader, fader clip, pre- and post-auxiliary sends on either fader, two stereo mix busses, and 48-track recording. The studio features a Studer A800 24-track recorder, UREI 813A monitors, and many pieces of outboard gear including AMS delay, Lexicon 224X with Larc, and Drawmer noise gates. In addition, owner Albert Grossman announced the appointment of Steven Bramberg as studio manager. P.O. Box 135 Speare Road, Bearsville, New York, 12409 (914) 679-8900.

□ JOHN HILL MUSIC (New York City) is expanding its headquarters with the addition of a new 16-track recording studio opening in mid-March. Among the equipment to be offered in the new studio will be: a Sound Workshop console, Auto-Tech 16-track two-inch recorder, Lexicon PCM 42 digital delay and Model 200 reverb, Eventide H-910 Harmonizer, Orban 622, Electro-Harmonix sampler, Valley People Series 800 gates, and Yamaha NS-10M monitors. The electronic music list to be housed in the studio includes a Prophet V, Yamaha DX7 and PF15, Korg Poly 800, Hohner electric pianos, Yamaha RX-11 drum machine, LinnDrum 9000 drum machine, and Roland MSQ 700 sequencer. 116 East 37th Street, New York, NY 10016 (212) 683-2273.

□ BREWSTER SOUND & VIDEO (Lynchburg, Vermont), formerly known as Turnkey Audio Visual, recently installed an Otari MX-5050 MkIII eight-track with eight channels of dbx noise reduction. The facility also purchased an Otari MX-5050 MkIII two-track, an Otari Autolocator for both tape machines, a pair of Shure SM-81 microphones, an Yamaha DX-7 synthesizer, and several additional pieces of audio/video gear. According to J. Troy Jones, studio manager, "The new equipment will give the

PDS — new PPG digital synthesizer

studio and our clients a new flexibiltiy in all types of recording, such as demos, sound tracks, A/V narration, voiceovers, audio-for-video, and master recordings." The facility also opened studio B, which Jones says is "our dubbing room and helps us free up Control Room A from video and audio dubbing. We can now do video format transfers or video sweetening while at the same time doing high speed or real time audio dubs in the same room, and not conflict with any work being done in room A." The new A/V equipment purchase includes two **Kodak** 16mm and 35mm projectors, a **Sharp** 19-inch monitor, a **Sony** ½-inch VCR, and a 12-foot by 12-foot **Daylite** projection screen. 2532 Langhorn Road, Lynchburg, VA 24501 (804) 528-4448.

☐ PHILADELPHIA DIGITAL SOUND (Philadelphia) is reported to be the area's first computer music and sound synthesis studio to acquire a new PPG Computer Music System and a variety of analog and digital synthesizers, including a Yamaha DX7, Ober-

heim Expander, and Prophet synth. Says co-owner John Hodian, "Using a combination of MIDI interfacing, variable clock devices, and SMPTE synchronizers, we can lock up the computers and music system, and all the synthesizers, drum computers and sequencers. We can create huge, complex, multi-timbral pieces using all of our different synthesizers, and by-pass our multitrack facilities by going direct to digital master." According to engineer/producer Michael Aharon (pictured left with Hodian) the PPG allows the studio to achieve virtually any sound or any type of synthesis: digital, analog, additive, sound sampling, or FM. 210 Church Street, Philadelphia, PA 19106 (215) 922-1340.

EQUALITY





In the past, low price has often been equated with low quality. No longer!

DOD's R-830B and R-831B EQ's feature computer aided design, low noise, high slew rate, low distortion, and extremely accurate controls. Add to this DOD's low prices, and the result is two of the most popular EQ's on the market today.

- Modular PC board construction
- Center detented, linear potentiometers
- All metal chasis
- Four-level LED output indicators
- Low cut filter

- Bypass switch
- 12 dB boost or cut
- Signal to noise greater than 95 dB
- IM distortion less than 0.01%
- One year warranty

If you haven't yet discovered the true equality, you owe yourself a visit to your nearest DOD dealer for a demonstration.



5639 South Riley Lane Salt Lake City, Utah 84107 Telephone (801) 268-8400

□ QUADRASONIC SOUND SYSTEMS (New York City) has taken delivery of a 40-input Solid State Logic 4000E console and computer, which will be linked to its existing Studer A-80 24-track, Studer A80 two-track, and Ampex 440 and 350 two-track recorders. Outboard gear additions include an Orban 662 parametric EQ, an AMS digital delay, an AMS digital reverb, and a Lexicon PCM-42 digital delay processor. In addition, the facility also purchased three sets of keyboards: a Steinway grand and baby grand piano, and a fully programmable, eight card Yamaha DX7; a Garfield Electronics Dr. Click was also added. 723 7th Avenue, New York, NY (212) 730-1035.

Midwest:

□ STUDIOMEDIA (Evanston, Illinois) has added a customized, 32-input Trident Series 80 console, Threshold S-100 power amplifiers, and a Lexicon 200 digital reverb. Studio B expands from eight to 16 tracks with the acquisition of a Tascam MS-16 one-inch machine, a Trident Series 65 console, UREI 811 monitors, and aLexicon PCM 60 digital reverb. 1030 Davis Street, Evanston, IL 60201 (312) 864-4460.

□ SWEETWATER SOUND (Fort Wayne, Indiana), has added to its synthesizer array with the purchase of a Roland MKS-30, which utilizes 16 MIDI channels, a Yamaha KX5, and a Yamaha RX-11 digital rhythm programmer. In addition, Sweetwater Sound has added Craig Voekler to regular staff personnel.2350 Getz Road, Fort Wayne, IN 46804 (219) 432-8176.

□ JOR-DAN, INC. (Wheaton, Illinois), previously known as a cassette duplication facility and media studio, has extended its capabilities with the inauguration of Studio A. Designed by George Augspurger and John Edwards the new room is said to feature the first Studer A80 VU MkIV 24-track delivered in the U.S., along with a vintage, all-discrete 28-input Neve 8058 console modified under the personal supervision of Rupert Neve, with Neve compressors, 31102 EQs, 16 added subgroups, and four wild-grouping faders accessible through the patchbay. Other equipment in the studio includes Studer A810 and B67 two-track recorders, UREI monitors, Hafler amplifiers, plus reverberation and signal processing by EMT, Lexicon, and Aphex, among others. The facility also offers a large stock of micophones by Neumann, Sennheiser, AKG, and Beyer; instruments include keyboards from Yamaha, and drums from Sonar. 1100 Wheaton Oaks Court, Wheaton IL 60187-1043 (312) 65-1919.

□ STREETERVILLE STUDIOS (Chicago) has expanded its audio-for-video post-production capabilities. According to chief engineer Steve Kusiceil, the remix room at the five-studio complex opened in late February with a new SSL 6000E Series Stereo Video System, which will be equipped with SSL's Integral Synchronizer and Master Transport Selector. "We will be using the system to control a Sony BVU-800 VTR, twin MCI 24-track recorders, and an Otari MTR-10 four-track, and an MCI one-inch audio layback machine," explains Kusiceil. "The SSL display shows what every machine is doing, so we'll be able to keep them in a separate area adjacent to the control room." At Steeterville, the SSL will allow producers to mix as many as 64 sources into standard or "split" stereo and mono formats. The split formats permit separate stereo music, effects, and dialog submixes to be created at the same time as the main stereo or mono program mix. The system is also said to be one of the first in the world to be fitted with SSL's programmable EQ, providing two channels of dynamic parametric EQ and panning automation for dialog, EFX matching and special effects. 161 East Grand Avenue, Chicago, IL 60611 (312) 644-1666.

Southeast:

□ HIDDEN MEANING STUDIOS (Warner Robins, Georgia) has installed a new Tascam M520 console, Tascam 85-16B 16-track recorder, an Eventide Harmonizer, an AKG C414 mike, a Yamaha digital reverb, JBL 4312 monitors, a set of Simmons electronic drums, and a Roland guitar preamp. The control room also have been remodeled. 1134 Watson Blvd., Wanter Robins, GA (912) 923-5507.

□ FLOOD ZONE STUDIOS (Richmond, Virginia) has expanded from an eight- to a 16-track facility. Installed into a newly acquired 16-foot, control-room trailer, the added equipment includes a Soundcraft 1600 Producer Series console (24 × 8× 24), a Studer A80VU MkIV 16-track, Studer B-67 and Revox A-77 two-track machines, Hafler powered JBL 4430, 4411, and Auratone 5C monitors, Lexicon digital reverb and delay lines, MXR digital delay line, U.S. Audio Gatex, and compressor/limiters by UREI and dbx, according to owners/engineers Bruce Olsen and Steve Payne. P.O. Box 7105, Richmond, VA 23221 (804) 644-0935/224-8993.

□ STRAWBERRY JAM (West Columbia, South Carolina) has upgraded to an automated 24-track facility with the installation of a new MCI JH-24 multitrack, supplied by Studioworks of Charlotte, North Carolina. The new equipment has been intergrated into a new control room designed by Tom Irby of Studio Supply Company, Nashville. 3964 Apian Way, West Columbia, SC 29169 (803) 356-4540.

□ NEW RIVER STUDIOS (Fort Lauderdale, Florida) claims to be the first studio in Florida to take delivery of an AMS RMX16 digital reverb. Other equipment purchases include several Valley People Kepex IIs and Gain Brain IIs, a UREI 1176 LN, and and a pair of Schoeps M221B tube microphones. 408 South Andrews Avenue, Fort Lauderdale, FL 33301 (305) 524-4000.

South Central:

□ SUMET-BERNET SOUND STUDIOS (Dallas) has completed a total renovation of its Studio A's headphone/foldback system, with redesigned headphone stations containing selectable XLR or quarter-inch headphone jacks, switchable stereo/mono function, and individual high-power level controls. Headphone amplification is provided by Crown. A pair of JBL 4311 speakers on roll-around stands were added for live orchestra/chorus foldback. Also added to Studio A, to compliment it four natural chambers, are an AKG BX20, EMT plate, MICMIX XL515, and the new, four-program Lexicon Model 200 digital reverb. 7027 Twin Hills Avenue, Dallas, TX 75231 (214) 691-0001.

□ MUSIC RESOURCES (Franklin, Tennessee) is the name of a newly opened recording facility that is reported to be Nashville's only recording studio geared exclusively for computerized and electronic music production. Designed and built by owner/musician Steve Schaffer, the studio features a Synclavier computer synthesizer system along with a Tascam 85-16B multitrack machine, which utilizes dbx noise reduction, a Tascam M-15-B console, a dual keyboard Sequential Circuits Prophet 10, a Lexicon Model 200 digital reverb, and a Sony PCM-F1 digital two-track recorder for mixdowns. The facility also offers a digital effects library which Schaffer has named "Real Sounds," consisting of musical notes and figures stored on floppy disk ready to load and



play on a computer connected keyboard, with a 25 kHz bandwidth. The library also is said to cut costs and offers a great variety of sounds, in addition to giving producers enormous flexibility for replacing or repairing tracks by enabling quick and easy synchronization in video or film work.3524 West End Avenue, Nashville, TN 37205 (605)

269-5296

☐ THE CASTLE RECORDING STUDIO (Franklin, Tennessee) now offers a keyboardsynthesizer room for audio pre- and post-production. Complimenting the existing Yamaha DX-7 and DX-1 is a new Fairlight CMI Series IIX digital synthesizer with, a Jupiter 8 synthesizer, Simmons drums and SDS 6 sequencer, Oberheim DMX drum machine, Roland TR808 drum machine, and a Yamaha RM1608 console linked to a Studer A80 MkIII. According to owner Joseph Nuyens, the room, designed and built by staff personnel, was established mainly for production and publishing of demos in conjuction with Castle Productions and Five Tower, a division of Castle Publishing. "The new synthesizer room makes demos easier for the artist," Nuyens says, "and it gives our clients an alternative to the main studio, which lately is pretty booked." In addition to equipment upgrades, new staff MUSIC RESOURCES - new synth studio acquisitions include Chuck Ainly as chief engineer, Keith Odle as second enginner, Giles Reaves as synthesizer programmer/-



engineer, and Tommy Dirsey as synthesizer programmer/arranger. Old Hillsboro Road, Route 11, Franklin, TN 37064 (615)

☐ HOYT & WALKER PRODUCTIONS (Little Rock, Arkansas) has opened a new eight-track facility designed specifically for broadcast production. The equipment list includes a custom Neotek Series I console, Otari MX5050 eight-track recorder with dbx, autolocate and remote, an Otari MTR-10, and Valley People Gain Brain and Kepex processors, Orban compressor and de-esser, EXR EXIV psychoacoustic enhancer, Eventide 949 Harmonizer, Symetrix telephone patch, Fostex and Auratone

H&W — broadcast eight-track studio

monitors powered by QSC and NAD amps, Lexicon Model 200 digital reverb, and microphones which include Neumann U-87s and EV RE20s. The facility, which was designed by Steve Blake of PRS, Boston, measures as follows: control room -18 by 20 feet; and studio 15 by 20 feet. According to business manager Jeff Hoty, the "Live-end/Dead-end"-type studio design is said to be the first in Little Rock. "Comments from local broadcast producers have been astonishing," Hoyt notes. "Their commercials now have a cleanliness and a 'bite' that really make them stand out on the air." 3422 Old Cantrell Road, Little Rock AK 72202 (501) 661-1765.

☐ SOUND STAGE RECORDING STUDIOS (Nashville) has installed two Mitsubishi X-800 32-channel digital recorders, according to president Ron Kerr. Says MCA-Nashville president Jimmy Bowen, who has worked at the Sound Stage's second room, The Backstage, for a number of years, "I had the opportunity to use both the Mistubishi and the Sony

multitracks while on the West Coast, and have recently recorded a couple of projects on the 3M DMS. I found the operation of the X-800 transport to be more efficient than the 3M, and much closer to the feel of an analog recorder. Our decision to commit to Mitsubishi was also based on its full 32-track capability and sound quality." he added. "We plan to use the X-800s on all projects from now on, and I am encouraging other producers that MCA works with to do the same." The first Mistubishi was delivered in early January, and began its recording chores almost immediately at Emerald Studios, on a project with vocalist Reba McIntre. The sessions are being produced by Bowen with the assistance of engineer Ron Treat. The second unit arrived shortly thereafter, and was also put to service on Bellamy Brothers projects at The Castle, Nashville. After the completion of these projects, one of the decks will return to The Sound Stage for in-house sessions, while the other will float for a while among Bowen's Nashville-area projects. The acquisition also means that Sound Stage will be able to join New York's Clinton Studios and San Francisco area's Fantasy Studios in offering 64-track digital recording. 10 Music Circle South, Nashville, TN 37203 (615) 256-2676.

☐ WORD OF FAITH TELEVISION MINISTRIES (Dallas) has installed a 40-input SSL 6000E Series Stereo Video System, reportedly the first in Texas according to president Robert Tilton. The facility, utilizing its own satellite facilities to distribute closed-circuit programming to over 1,200 churches in the U.S., says that the system is capable of handling up to 80 simultaneous inputs, and is equipped with SSL's Studio Computer Integral Synchronizer, and Master Transport Selector. This configuration claims to provide dynamic dynamic mixing automation as well as complete machine control over the facility's complement of Otari MTR 90 and MTR 12C audio and Ampex VPR-3 video transports. The facility's SSL 6000E is also fitted with Total Recall to facilitate changeover between live- and post-production projects. P.O. Box 819000 Dallas, TX 75381.

Northern California:

☐ THE BANQUET STUDIOS (Santa Rosa) recently added a UREI 521 electronic crossover and additional power amps by Nikko and SAE to bi-amp its JBL 4430 monitors to provide a tighter-end response and additional headroom (250W/side low end and 125W/side top end). The facility has also mounted an additional pair of JBL L-112s in a closer field array for a third monitoring perspective. 540 B East Todd Road, Santa Rosa, CA 95407.

☐ BEAR WEST STUDIOS (San Francisco) has remodeled and upgraded its 24-track and 16-track recording facilities with a redesigned control room and monitor system. Studio A features a new 28-input Sound Workshop Series 34 console to accompany the MCI 24-track recorder, and MCI and Ampex two-track mastering recorders. New outboard gear includes a Lexicon 224XL digital reverb and PCM-41 digital delay. Studio B, a 16-track room, has been outfitted with a Tascam M-520 console and a one-inch Tascam recorder. In addition to remodeling the building and studio interiors, Bear West has added an upstairs lounge. Also recently added to the staff as assistant manager is Fran Feldstein, who was formerly night manager at Record Plant Studios in New York, and The Automat, San Francisco. 915 Howard Street, San Francisco, CA 94103 (415) 453-2125.

Australia:

☐ AUSTRALIA BROADCASTING CORPORATION (Sydney, Australia) has placed an order for 46 Otari MTR-10 twotracks for use in its production areas in Melbourne and Adelaide. Australian distributor Klarion Enterprises reports that some of the Otari MTR-10s will also be used in the ABC's new Radio Australia complex in the Melbourne suburb of Burwood. In addition,

the ABC has also recently purchased over 170 Otari MX-5050 full-track recorders for use in both radio and television facilities throughout Australia. Sydney, Australia.

☐ McLEAN HANNAH STUDIOS LTD. (Hamilton) has added an new Tascam 85-16B 16 track tape machine to its existing eight-track studio. The machine will be linked to a Synchronous Technologies SMPL System, a timecode-based computer editing system said to be the first mating of such equipment in Canada. Company owners Dan McLean and Paul Hannah say that the studios produce radio and television commercials, industrial presentations, album and seven-inch projects, and audio-for-video works. 154 Sanford Avenue, Hamilton, Ontoario, Canada L8L 5Z5 (416) 526-0690.

□ AMBER STUDIOS (Toronto, Canada) has added a Mistubishi X-800 32-channel recorder, reportedly the first digital multitrack at a Canadian facility. "The trend in Canada has been, for more successful acts, to do substantial recording and mixing in New York or Los Angeles, because of limited availability of advanced recording equipment in Canada," explains owner George Semkiw, (pictured here with Tore Nordahl and George Eschweiler of GERR Electro, representatives of DEC in Toronto). "Now that Amber has the latest in digital audio recording systems, I am sure we are about to reverse that trend. All of the major Canadian studios have been sitting back with a 'wait-and-see-attitude' about digital audio recording system. But before committing to digital recorders, we considered installing a newer and bigger analog console, but after thorough technical and operational evaluation, I concluded that the Mistubishi digital recorders would provide us with more versatility, much improved AMBER — new Mistubishi digital X-800



sound performance, 32 tracks and much greater competitive edge in the marketplace." The facility's monitor design is by George Augspurger, containing JBL components in a three-way system with extended low-frequency response. Toronto, Canada (416) 868-0528.

United Kingdom:

□ STEWART COPELAND (England), drummer The Police, recently purchased a Harrison MR-4 console for his personal-use 24-track studio. His decision to purchase a Harrsion board was said to have been made after experience with a number of Harrison mixing consoles in America during recent tours, and most recently, at Surrey Sound Studios, which were the first commercial studio in the U.K. to re-equip with the MR-4.

To be included in future issues of "Studio Update," send details of equipment, services, and personnel changes to R-e/p, P.O. Box 2449, Hollywood, CA 90078.

A WORLD CLASS SOURCE FOR PRESTIGE **EQUIPMENT**

Ocean Audio is a world class source for prestige used equipment. We carry an extensive inventory — from rare condenser microphones to top-of-the-line automated consoles. Because we buy our equipment from a worldwide network, our inventory consists of the most desirable equipment at the most competitive prices.

We are more than brokers who simply "list" availabilities: we purchase and stock much of the equipment we sell.

You owe it to yourself to check with us before you make that expensive equipment purchase. We can help you beat the high cost of high tech.

Contact us now for that specific piece you want to buy or self.

Ocean Audio International

A World Class Source for Prestige Equipment

Tel: (213) 454-6043

Telex: 316706 OCEANAUDIO



A CRITIQUE OF AUDIO COMPACT CASSETTE HOUSINGS

Five Important Parameters to be Considered When Selecting Materials for Tape Duplication

by Robert L. Piselli

t is common knowledge that the use of audio Compact Cassettes has grown in recent years, beyond the popularity of the LP record. The cassette's portability, compactness, and ease of use are a few of the reasons that account for this tremendous growth; audio cassette tape has come a long way since the early days of the Sixties when Philips first introduced the Compact Cassette format in Europe. Enormous sums of money have been spent on research and development by various tape manufacturers - literally millions of dollars have been poured into tape formulas, oxides, and binder systems that attach the dispersion to its carrier, commonly referred to as the polyester film. Today's tape formulas of chromium dioxide, and cobalt-doped ferrics by far exceed the quality performance originally intended by its inventor. Even high-speed tape duplicating systems used by the major record labels are now capable of recording high frequencies up to 18 to 20 kHz. In terms of the audio quality delivered to the consumer, it is fair to say that the majority of improvements have resulted from enhancements in both tape and professional high-speed duplicating systems.

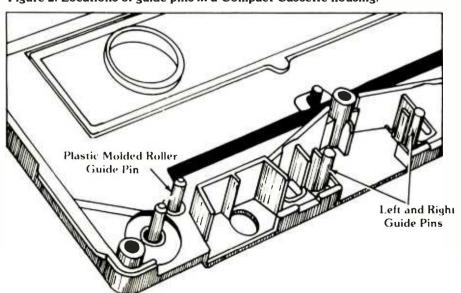
But what about the cassette housing itself? After all, the tape, advanced recording techniques, and the plastic cassette housing are integral parts of the finished product. If a high-quality

-the Author-

Bob Piselli is the southeastern regional sales manager of IPS, Inc., a supplier of both audio and video cassettes. Prior to joining IPS, Piselli served for seven years as national sales manager of professional products at BASF.



Figure 2: Locations of guide pins in a Compact Cassette housing.



tape is used in a poor-quality cassette housing, it will yield much the same results as a poor-quality tape in a high-quality housing. This article will consider some of the factors affecting the performance of a plastic-molded audio cassette housing.

Azimuth/Tape Alignment

Azimuth and tape alignment are, by far, the most important parameters in the reproduction of highfrequency information; a useful definition of azimuth would be "the physical position of the tape head gap in relation to the magnetic lines of force on the tape." Ideally, the reproduce head gap should be set at 90 degrees to the magnetic print on the tape (Figure 1). Important elements influencing tape azimuth alignment in the cassette housing are the left and right guide pins, as illustrated in Figure 2. If these plastic pins are not molded perpendicular to the horizontal plane of the cassette housing, the tape, as it travels across the head, will skew or literally move across the head at an angle other than 90 degrees (Figure 3). Depending upon the amount of skewing, the loss of highfrequency output can be as much as 12 dB. (Tests have shown that an azimuth error of 0.2 degrees will result in a 12 dB drop at 15 kHz.)

To dramatize this effect, use an open reel-to-reel tape recorder and record a 15 kHz signal. While monitoring the playback output on a VU meter, place your forefinger against the oxide surface of the tape at a 90-degree vertical axis to the tape path.

Figure 3: Tape Skew resulting from misaligned guide pins.

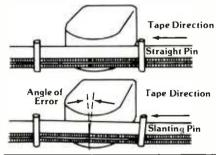
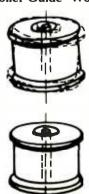


Figure 4: Roller Guide "Wobble."



The Professional Cassette Decks



andberg's new Series TCD 900 is a superior and cost-efficient aternative to the (unprofessional). practice of using inferior home tepe decks for Professional applications These new Professional Cassatte Decks offer unparalleled sound capability. advanced mechanical and electron c desan, plus extraordinary control flexibility based on an &-Bit microprocessor with 32K of EPROM memory. These are the type of quality products for which Tandberg is well known, and are designed and built in keeping with the company's more than 50-year reputation for quality, performance and long-term owner lovalty.

TCD 910 Master Cassette Recorder

TCD 910 is designed to replace both reel-to-reel and cartridge machines in many applications, and is capable of producing tapes at sound and silence levels beyond that required by broadcast and studio requirements.

Combined with its extremely

accurate real time counter and sophisticated autolocator functions, this machine is truly a multipurpose cassette recorder.

Features include:

- High prec sion, rugged 4 motor tape transport with direct load, instart access cassette positioning.
- Discrete three head system with built-in record azimuth adjustment is combined with Tandberg's proprietory Active Phase Correction Circuitry, exclusive discrete, wide band electronics, plus the highly regarded Actilinear II and Dynec systems. In addition, the latest generation Dolby B and C noise reduction processors are utilized.
- All audio circuitry uses high spec polypropylene capacitors and metal film resistors.
- Built-in autolocator with 10 cue points in real time, auto cut search and cue/review.
- · Auto stop and/or rewind after cut.
- Electronically balanced XLR input/output connectors.
- Front panel bias and record

- current adjustment, with built-in oscillators
- Optional RS 232 computer interface, infrared wireless and harc wire remote with facer start.
- Wide range or options and accessories.

TCD 911 Cassette Playback Deck

The TCD 911 offers the same quality of construction and design as the TCD 910. Its special features include:

- Playback pitch control.
- External playback azimuth control, for optimum performance from any pre-recorded cassette.

In a multi-deck studio situation, the TCD 910, combined with the TCD 911, makes for the ideal match of performance, reliability and price.

TANDBERG TCD 900 SERIES PROFESSIONAL CASSETTE DECKS

TANDBERG OF AMERICA

Professional Products Division • One Labriola Court • P.O. Box 58 • Armonk, NY 10504 • (914) 273-9150

Roller Guides

Of equal importance in controlling azimuth and tape alignment are the roller guides. Most manufacturers of cassette housings utilize steel pins for the roller-guide axis. Such steel pins are inserted by pressure fit into onehalf of the housing, and the roller guides then inserted onto the appropriate pins. Until recently, it has been determined that the runout, or diameter difference, between the roller guide and the steel pin have caused serious azimuth errors. Referring to Figure 4. the roller guide, due to these differences in the axis runout, creates a "wobble" effect of the guide itself. The molding tolerance of a steel pin roller guide is very difficult to maintain because of its small size opening. Recently, it has been determined that molding a roller guide with a larger opening, and supporting it with a plastic pin, will reduce azimuth errors

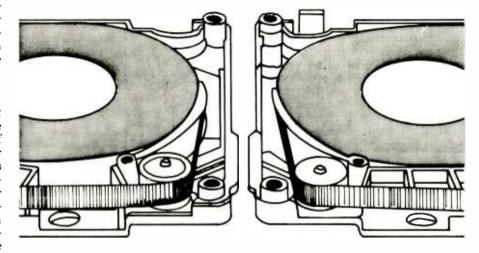


Figure 5: Differences in appearance between steel axis pin and roller (left) and plastic molded roller guide and axis pin (right).

considerably. Bear in mind that this plastic pin is now molded into the cassette housing, just like the guide pins, so that perpendicularity of the axis is assured, and the roller guide itself has a larger axis hold reducing molding dimensional variances (Figure 5).

A very simple test to determine runout of a cassette's roller guide, is to fast forward or rewind the cassette. The chattering noise heard during high-speed winding is related, in most cases, to the roller guide wobbling on its axis. This effect, in turn, will contribute to aximuth errors during normal play speed.

Pressure Pad

Another component affecting the performance of a cassette is the pressure pad which, because it exerts force and ensures intimate head-to-tape contact, is essential for good highfrequency response. The most important function of the pressure pad is that there be sufficient play in its movement to allow it to self-seat. By seating correctly, an evenly distributed pressure is applied as the pad contacts the wide variety of head shapes in use today. Because of the various head configurations used on many different cassette players, a large pressure pad is desirable, to more evenly distribute this pressure over a larger area.

Cassette Moulding and Liner

Of course, the guide pins, roller guides, and pressure pad all contribute to improved azimuth alignment and tape guidance. But of greater importance are the two molded halves of the cassette housing itself. The type of plastic used must withstand temperatures of up to 80 to 85°C, without warping, for a period of not less than 24 hours. (After all, the

When Your Reputation Depends On It, There's Only One Choice

IAN COMMUNICATIONS GROUP, INC.

Cassette, Open Reel, & Video Tape Duplications.

- Otari MTR-10 Mastering, Dolby HX-Pro, Digital Mastering!
- Otari DP-7000 Duplication
- In-House Printing & Packaging
- Full Line of Studio Supplies
- Agfa & 3M Audio/Video Tapes

Call us. You should hear what you're missing!





Communications Group, Inc.

10 Upton Drive

Wilmington, MA 01887

(617) 658-3700

For additional information circle #83

temperature in an automobile, with the windows closed and in the heat of summer, can reach as high as 160° F.) If warpage of the cassette occurs, misalignment will result due to the deformed contact points between the housing and the recorder player itself. Thus, the head-to-tape contact becomes misaligned, not to mention jamming of the tape, which will occur during play, fast-forward, or rewind modes.

The last item of importance that ensures proper operation of the cassette is the liner, also referred to as the "slip sheet." The liner is a thin piece of plastic film, or paper, inserted into each half of the cassette housing, with the supply and take-up hubs sandwiched between each liner. The liner's function is to exert a slight pressure to the edges of the tape during the play, rewind or fast forward modes: this edge pressure guides the tape onto the hub, resulting in a smooth, even wind.

Some of the most commonly used liners are: Polyolifin; paper impregnated with graphite; PVC coated with graphite; and uncoated PVC (clear).

It is debatable as to which type of liner is most effective; however, the configuration of the liner, not the material, has proved to be of greater importance. Rather than having a flat, smooth surface, the liner is crimped in two opposite directions along its length. If viewed from a cross section, the liner would appear to look like the letter "Z"; thus, the name "Z liner" is given. The crimping gives the liner a spring effect, creating a gentle, more efficient guiding action onto the edges of the tape. resulting in a superior wind.

The criteria listed above are just a few of the important developments made in recent years to provide the end user with an efficient, smooth operating cassette housing.

As molding techniques improve and the materials used refined, the quality of the cassette performance will continue. The record industry, together with the manufacturers of blank tapes, have made significant progress toward the development of audio cassettes. Teams of engineers meet on a regular basis to discuss new ideas and how to implement them into the manufacturing process. Without this consciencious effort on the part of the manufacturer, there is little doubt that the audio cassette would not be as popular as it is today.



Send For Your Free Copy Of This Brochure Before You Have Any More Cassettes Duplicated

You really owe it yourself and to your budget to find out how competitive Eva-Tone can be on your next audio cassette order.

We're the people who've been producing high quality, low cost Soundsheets for more than 20 years. Now we've added high speed, high quality audio cassette duplication to our line, along with custom printing, complete mailing services -- even computer list maintenance for qualified customers.

Your copy of "Cassette Talk" has everything you need to know to help you make an ordering decision. Information on tape, shells, labeling, shrink wrapping and pricing. And of course you can call or write your Eva-Tone representative for answers to any other question you may have.

If you want an answer faster than through the mail, call us toll-free at 1-800-EVA-TONE. (In Florida call 813-577-7000.) You're going to like what you hear.

TELL ME MORE ABOUT EVA-TONE: Cassettes Soundsheets Printing Mailing			
NAME:	TITLE:		
ORGANIZATION:			
ADDRESS:			
CITY/STATE/ZIP:	PHONE:		
EVATORE	4801 ULMERTON RD. / P.O. BOX 7020 CLEARWATER, FLORIDA 33518-7020	RE/P2-3/85	

THE LEADING SOURCE FOR-

RECORDING STYLI MASTER **RECORDS**



Largest Manufacturer of Recording Styli...World Wide. Over 70% of U.S. Studios Use Micro-Point Styli and Lacquers. Leader in Research and Development to Improve Mastering Quality by Matching Styli to Lacquers.

NEW **CASSETTES**



Full Line of C-O Cassettes and Cassette Boxes From Duplication Grade Sonics, to 5-Screw Models, to Premium, Patented Models for 1 to 1 Duplicating.

COMPLETE **TECHNICAL** SUPPORT



Fully Equipped Test Facilities to Provide Free Technical Support to Assist Customers With Disc Mastering and Cassette Product Questions.



45 Kensico Drive, Mt. Kisco, New York 10549 (914) 241-4439 •Telex 353664

Northeast:

AAA RECORDING STUDIO 130 W. 42nd St., Rm. 552 New York, NY 10036 (212) 221-6626 DM. PL, PR. PK

ANGEL SOUND 1576 Broadway New York, NY 10036 (212) 765-7460 TD

APON RECORD CO.. INC P.O. Box 3082 Steinway Station Long Island City, NY 11103 (718) 721-5599 DM. TD. PL. PR, PK

ASR RECORDING SERVICES 21 Harristown Rd. Glen Rock. NJ 07452 (201) 652-5600 TD. PK

AUDIO DIGITAL INC. 12 Long Island Ave. Holtsville. NY 11742 (516) 289-3033

BEE-VEE SOUND, INC. 211 East 43rd St., #603 New York, NY 10017 (212) 949-9170 TD

BESTWAY PRODUCTS, INC. 1105 Globe Ave. Mountainside, NJ 07092 (201) 232-8383 PR, PK

BURLINGTON AUDIO TAPES. INC. 106 Mott St. Oceanside, NY 11572 (516) 678-4414 TD

DICK CHARLES RECORDING 130 W. 42nd St. #1106 New York, NY 10036 (212) 819-0920 DM. TD

COOK LABORATORIES, INC. 375 Ely Ave. Norwalk. CT 06854 (203) 853-3641 DM, TD, PL, PR, PK

The R-e/p Buyer's Guide of Cutting and Mechanical Services

MASTERING • PRESSING • TAPE DUPLICATION • PACKAGING •

R-e/p's Unique Directory Listing of Disk Cutting and Tape Duplicating Services — the kind of services all recording and production facilities require as the "Final Stage" in the preparation of marketable audio product.

Key to Services:

DM = Disk Mastering

TD = Tape Duplication

PL = Plating

PR = Pressing

PK = Packaging

CD = CD Preparation

To be included in the next edition of "The Final Stage" send details to Rhonda Kohler. **RECORDING Engineer/Producer**, P.O. Box 2449, Hollywood, CA 90078. (213) 467-1111.

CREST RECORDS. INC. 220 Broadway Huntington Station. NY 11747 (800) 645-5318 DM. TD. PL. PR. PK

CRYSTAL CITY TAPE DUPLICATORS, INC 48 Stewart Ave. Huntington, NY 11743 (516) 421-0222 TD

CUE RECORDINGS. INC 1156 Ave. of Americas New York. NY 10036 (212) 921-9221 TD

THE CUTTING EDGE P.O. Box 217 Ferndale, NY 12734 (914) 292-5965 DM. TD. PL. PR, PK

DIGITAL BY DICKINSON Box 547. 9 Westinghouse Plaza Bloomfield. NJ 07003 (201) 429-8996 CD

2 iskmakers

RECORD PRESSING CASSETTE DUPLICATION SEND FOR OUR PRICE LIST CALL TOLL FREE 1-800-468-9353

925 N. 3rd St., Phila., PA 19123

DYNAMIC RECORDING 2846 Dewey St. Rochester, NY 14616 (716) 621-6270 TD, PR




Eastern Standard Productions, Inc. 26 Baxter Street, Buffalo, NY 14207 AUDIOPHILE CALIBRE REAL TIME CASSETTE DUPLICATING COMPREHENSIVE PACKAGING COMPETITIVE PRICING

(716) 876-1454

We Listened To You...

For years, through our customers and market research, we have been listening in order to find out what you like and what you dislike about your tape duplicating equipment (ours or theirs) and to know what features you would include in the tape duplicator of your dreams.

The result is the 7000 Series by Magnefax



but don't take our word for it.

Listen To Us

0	•			
Name	Company		magne	Stox.
* dd	Ç	7.		
Address	State	Zip.	International, Inc.	
			Route 1, Rogers,	
Phone ()			(501) 925-1818	TELEX 53-6433 AIOC LRK

R-e/p 118
February 1985

EUROPADISK, LTD. Europadisk, Ltd 75 varick Street New York, NY 10013

Audiophile pressing
Exclusively on imported
TELDEC vinyl
Licensed for DMM Central
Plating and Pressing

EXECUTIVE RECORDING, LTD 300 W. 55th St.

New York, NY 10019 (212) 247-7434 DM



PHILADELPHIA

NEW YORK

FRANKFORD/WAYNE

MASTERING LABS

Computerized Disc Mastering

(215)561-1794 (212)582-5473

FRANKFORD/WAYNE MASTERING LABS, INC. 134 N. 12th St. Philadelphia, PA 19107 (215) 561-1794 DM, PR





Agfa Magnetite 12 cassette duplicating tape delivers true master quality sound. Outstanding high and low output combines with the lowest noise floor available to provide unmatched versatility and tremendous enhancement capabilities. Magnetite 12 fulfills the needs of the most demanding master. You spend too much time perfecting your master recording to trust its sound to an unfaithful cassette duplicating tape.

Trust Agfa Magnetite 12.

It gives as good as it gets.

For additional information circle #87



FORGE RECORDING STUDIOS. INC. P.O. Box 861 Valley Forge. PA 19481 (215) 644-3266. 935-1422 TD



GEORGE HEID PRODUCTIONS [412] 561-3399

Otari Mastering and Bin Loop duplication. AGFA 611, 612, Magnetite and 627 BASF True Chrome Pro II We're dedicated to the finest stereo duplication at truly competitive prices

HUB-SERVALL RECORD MFG Cranbury Rd. Cranbury. NJ 08512 (609) 655-2166 PL. PR

IAN COMMUNICATIONS GROUP. INC. 10 Upton Drive Wilmington. MA 01887 (617) 658-3700 TD

MARK CUSTOM RECORDING SERVICE 10815 Bodine Rd. Clarence. NY 14031 (716) 659-2600 DM. TD. PR. PL. PK

MASTER CUTTING ROOM 321 W. 44th St. New York. NY 10036 (212) 581-6505 DM

MASTERDISK CORPORATION 16 West 61st St. New York, NY 10023 (212) 541-5022 DM

PRC RECORDING COMPANY 422 Madison Ave. New York, NY 10017 (212) 308-2300 DM, PL, PR, PK PETER PAN INDUSTRIES 145 Kormorn St. Newark, NJ 07105 (201) 344-4214 DM, PR. PL

THE FINAL STACE

QUIK CASSETTE CORP. 250 W. 57th St., Rm. 1400 New York, NY 10019 (212) 977-4411 TD

RESOLUTION. INC. 1 Mill St. — The Chace Mill Burlington. VT 05401 (802) 862-8881 TD. PK

SOUND TECHNIQUE, INC 130 W. 42nd St. New York, NY 10036 (212) 869-1323 DM

> SPECTRUM MAGNETICS, INC. 1770 Lincoln Highway, East P.O. Box 218 Lancaster, PA 17603 (717) 296-9275 TD, PK

Toll-Free 800-441-8854 BASF CHROME a specialty Your audio cassette company!

SUNSHINE SOUND, INC. 1650 Broadway New York, NY 10019 (212) 582-6227 DM, PL

TRACY-VAL CORPORATION 201 Linden Ave. Somerdale, NJ 08083 (609) 627-3000 PL

Masters at Work Extensive Quality Control From any master D Fast turn around* D No minimum runs Custom printing D Lowest prices Give your demo the best shot Resolution duplicates cassettes for some of the most demanding producers and labels in the country all in real-time, all on time, phone rearune, an on time 11 wine now toll free 1-800-862-8900 and ask about our special test RESOLUTION PRODUCTION and as and free Catalogue. additional information All Work 100% Guaranteed ru work 100% oudlanieed 24 hour service available For

TRUTONE RECORDS 163 Terrace St. Haworth, NJ 07641 (201) 385-0940

State of the art Neumann or Westrex disk mastering labs, featuring creative engineering, outstanding service, competitive pricing. Top quality record production packages also available.

VARIETY RECORDING STUDIO 130 W. 42nd St., Rm. 551 New York, NY 10036 (212) 221-6625 DM, PL, PR, PK

VIRTUE RECORDING STUDIOS 1618 N. Broad St. Philadelphia. PA 9121 (215) 763-2825 DM. TD. PL. PR

East/Southeast:

ALPHA RECORDS 1400 N.W. 65th Ave., Plantation Fort Lauderdale, FL 305-587-6011 PL, PR, PK

AMERICAN MULTIMEDIA Route 8, Box 215-A Burlington. NC 27215 (919) 229-5559 TD

PAT APPLESON STUDIOS INC. 1000 N.W. 159th Drive, Miami, FL 33169 (305) 625-4435 DM, TD, PL, PR, PK

COMMERCIAL AUDIO 77 S. Witchduck Rd. Virginia Beach. VA 23462 (804) 497-6506 TD

CUSTOM RECORDING AND SOUND, INC. 1225 Pendleton St., P.O. Box 7647 Greenville, SC 29610 (302) 269-5018 TD

EVA-TONE SOUNDSHEETS, INC. P.O. Box 7020 Clearwater, FL 33518 In Florida: (813) 577-7000 (800) EVA-TONE DM, TD, PL, PR, PK

GEORGIA RECORD PRESSING 262 Rio Circle Decatur, GA 30030 (404) 373-2673 PR. PK

MAGNETIX CORPORATION 770 West Bay St. Winter Garden, FL 32787 (305) 656-4494 TD, PK

MIAMI TAPE, INC. 8180 N.W. 103 St. Hialeah Gardens, FL 33016 (305) 558-9211 TD, DM, PR, PL, PK

NATIONAL CASSETTE SERVICES 613 N. Commerce Ave., P.O. Box 99 Front Royal, VA 22630 (703) 635-4181 TD, PK

PROGRESSIVE MUSIC STUDIOS 2116 Southview Ave. Tampa, FL 33606 (813) 251-8003 TD, PK

South Jentral:

A&R RECORD & TAPE MANUFACTURING 902 N. Industrial Blvd. Dallas. TX 75207 (214) 741-2027 DM, TD. PL. PR. PK

ARDENT MASTERING, INC. 2000 Madison Ave. Memphis. TN 38104 (901) 725-0855 DM

CASSETTE CONNECTION 41 Music Square East Nashville, TN 37203 (615) 248-3131 TD

MANNY'S PROFESSIONAL AUDIO DIVISION

NEW YORK CITY'S LARGEST MUSIC DEALER HAS EXPANDED TO INCLUDE A FULLY OPERATIONAL PRO AUDIO DIVISION. COMPLETE WITH DEMONSTRATION FACILITIES AND OUR SPECIALIZED SALES STAFF, WE CAN ASSIST YOU IN SELECTING ANYTHING FROM MICROPHONES TO A COMPLETE MULTI-TRACK RECORDING STUDIO. WE SHIP WORLDWIDE. WE'RE JUST A PHONE CALL AWAY.

MANNY'S MUSIC

156 WEST 48th STREET NYC, NY 10036 212 819-0576 Poly Gorp.

REELS & BOXES
FOR AUDIO AND VIDEO TAPE
PROFESSIONAL QUALITY
PROFESSIONAL SIZES

information circle #90

additional

10

Shipped from Stock
(312) 297-0955
(312) Rand Road
1233 Rand Road
Des Plaines, IL

CREATIVE SOUND PRODUCTIONS 9000 Southwest Freeway. Suite 320 Houston. TX 77074 (713) 777-9975 TD

THE FINAL STACE

DISC MASTERING, INC. 30 Music Square West Nashville, TN 37203 (615) 254-8825 DM

DUPLI-TAPES. INC. 4545 Bissonnet. Suite 104 Bellaire. TX 77401 (713) 432-0435 TD

HIX RECORDING CO. INC 1611 Herring Ave. Waco. TX 76708 (817) 756-5303

MASTERCRAFT RECORDING CORP. 437 N. Cleveland Memphis. TN 38104 (901) 274-2100 DM

MASTERFONICS 28 Music Square East Nashville, TN 37203 (615) 327-4533 DM, CD

MUSIC SOUARE MFG. CO. 50 Music Square West, Suite 205 Nashville, TN 37203 (615) 242-1427 CD, DM, TD, PR, PL, PK

NASHVILLE RECORD PRODUCTIONS 469 Chestnut St. Nashville. TN 37203 (615) 259-4200 TD. DM. PK, PL. PR

TRUSTY TUNESHOP RECORDING STUDIO Rt. 1. Box 100 Nebo. KY 42441 (502) 249-3194 TD Midwest:

A&F MUSIC SERVICES 2834 Otego Pontiac. MI 48054 (313) 682-9025 TD

AARD-VARK RECORDING, INC. 335 S. Jefferson Springfield, MO 65806 (417) 866-4104 TD, PK

ACME RECORDING STUDIOS 3821 N. Southport Chicago, IL 60613 (312) 477-7333 TD. PK

ARC ELECTRONIC SERVICES 2557 Knapp N.E. Grand Rapids. MI 49505 (616) 364-0022 TD

AUDIO ACCESSORIES CO. 38W515 Deerpath Rd. Batavia, IL 60510 (312) 879-5998 TD. Pk

AUDIO GRAPHICS 13801 E. 35th St. Independence, MO 64055 (816) 254-0400 TD. PK

BODDIE RECORD MFG. & RECORDING 12202 Union Ave. Cleveland, OH 44105 (216) 752-3440 DM, TD, PL, PR

ELEPHANT RECORDING STUDIOS 21206 Gratiot Ave. East Detroit, MI 48021 (313) 773-9386 TD

HANF RECORDING STUDIOS. INC. 1825 Sylvania Ave. Toledo. 0H 43613 (419) 474-5793 TD

INDUSTRIAL AUDIO. INC 6228 Oakton Morton Grove. IL 60053 (312) 965-8400 TD

JRC ALBUM PRODUCTIONS 1594 Kinney Ave. Cincinnati. OH 45231 (513) 522-9336 DM. PR. PK

KIDERIAN RECORDS PROD. 4926 W. Gunnison Chicago, IL 60630 (312) 399-5535 DM. TD. PL. PR. PK

MAGNETIC STUDIOS. INC 4784 N. High St. Columbus. OH 43214 (614) 262-8607 TD

MEDIA INTERNATIONAL. INC 247 E. Ontario Chicago. IL 60611 (312) 467-5430 TD. PK

MIDWEST CUSTOM RECORD PRESSING CO. P. O. Box 92 Arnold, MO 63010 (314) 464-3013 TD, PL, PR, PK

MUSICOL, INC. 780 Oakland Park Ave. Columbus, OH 43224 (614) 267-3133 DM, TD, PR, PK

NORWEST COMMUNICATIONS 123 Sount Hough St. Barrington, IL 60010 (312) 381-3271 TD

PRECISION RECORD LABS. LTD. 932 West 38 Place Chicago. IL 60609 (312) 247-3033 DM. TD. PR. PL. PK

O.C.A. CUSTOM PRESSING 2832 Spring Grove Ave. Cincinnati. OH 45225 (513) 681-8400 DM, TD, PL, PR, PK

RITE RECORD PRODUCTIONS. INC. 9745 Mangham Drive Cincinnati. OH 45215 (513) 733-5533 DM, TD, PL, PR, PK



RECORD PRESSING **CASSETTE DUPLICATION**

money.

We press 7" and 12" records.



Custom leaded blanks at factory direct prices.

High speed dupli-

cation saves you

Large & small guantities duplicated.

12" jackets always in stock. White, blue, red and black.

DISKMAKERS INC. Philadelphia Plant

925 North 3rd Street, Philadelphia, Pa 19123 212-966-3185 215-627-2277

CALL TOLL FREE 1-800-468-9353

For additional information circle #91

R-e/p 122 □ February 1985

SDLID SOUND, INC. P.O. Box 7611 Ann Arbor, MI 48107 (313) 662-0669 TD

STORER PRDMOTIDNS P.O. Box 1511 Cincinnati. DH 45202 (513) 621-6389 DM. TD. PR. PL. PK

STUDIO PRESSING SERVICE 320 Mill St. Lockland. OH 45215 (513) 793-4944 TD. DM. PR. PL

SUMA RECORDING STUDIO 5706 Vrooman Rd. Cleveland. OH 44077 (216) 951-3955 DM. TD. PL. PR. PK

TRIAD PRODUCTIONS 1910 Ingersoll Ave. Des Moines. IA 50309 (515) 243-2125 TD

Mountain:

BONNEVILLE MEDIA COMMUNICATIONS 130 Social Hall Ave. Salt Lake City. UT 84111 (801) 237-2677 TD

> DIGITAL AND REAL-TIME CASSETTE DUPLICATION BY

> > GRD

FOR TRUE REALISM AND PURITY PHONE

602-252-0077

P.O. BOX 13054 PHOENIX, ARIZONA 85002

MIRROR IMAGE 10288 E. Jewell Ave. . #45 Denver. CO 80231 (303) 751-2268 TD

M00NVALLEY CASSETTE 10802 N. 23rd Ave. Phoenix. AZ 85029 (602) 864-1980 TD. PK

RAINBOW CASSETTE STUDIO P.O. Box 472 Taos. NM 87571 (505) 776-2268 TD

RAINBOW VENTURES STUDIO 2219 W. 32nd Ave. Denver: CO 80211 (303) 433-7231 DM. TD. PL. PR. PK

ROCKY MOUNTAIN RECORDING 8305 Christensen Rd. Cheyenne. WY 82009 (307) 638-8733 DM. PL. PR

SOUNDMARK, LTD. 4950-C Nome St. Denver, CO 80239 (303) 371-3076 TD

> TALKING MACHINE 6733 N. Black Canyon Highway Phoenix. AZ 85015 (602) 246-4238 DM, PK

- Ortofon Cutting System
- Zuma Computer-Controlled Lathe
- Consumer Digital Formats Transferred Direct to Disk VHS. Beta. U-Matic Video

THE FINHAL STACE

UNIVERSAL AUDIO SALES CORP. 6540 East Lafayette Blvd. Scottsdale. AZ 85251 (602) 994-5528 TD. PM. PK

Southern California:

ALSHIRE INTERNATIONAL, INC. 1015 Isabel St., P.O. Box 7107 Burbank, CA 91510 (213) 849-4671 DM, TD, PL, PR, PK

ARTISAN SOUND RECORDERS 1600 N. Wilcox Ave. Hollywood. CA 90028 (213) 461-2751 DM

AUDIO CASSETTE DUPLICATORS 5816 Lankershim Blvd.. #7 North Hollywood. CA 91601 (818) 762-2232 TD

AUDIO VIDEO CRAFT, INC 7000 Santa Monica Blvd, Los Angeles, CA 90038 (213) 466-6475 TD

AWARD RECORD MFG., INC. 5200 W 83rd St. Los Angeles, CA 90045 (213) 645-2281 DM, TD, PL, PR, PK

BAMCO RECORDS 1400 S. Citrus Ave. Fullerton. CA 92633 (714) 738-4257 PF

BUZZY'S RECORDING SERVICES 6900 Metrose Ave. Los Angeles. CA 90038 (213) 931-1867 TD

CMS DIGITAL RENTALS. INC 453-E Wapello St. Altadena. CA 91001 (818) 797-3046 CD





VERTIGO BURNISHER AND VERTIGO INJECTOR RESTORE ORIGINAL PERFORMANCE TO YOUR PATCH BAYS VERTIGO 1/4"TRS AND IT BURNISHERS:

Each eliminates noise in main contacts under normal patching situations.

VERTIGO 1/4"TRS AND TT INJECTORS:

Each injects cleaning solvent to eliminate intermittents in breaking contacts (normals) when patch cord has been removed

ONLY \$29.95 EA. Please write for additional information and order form today.

VERTIGO RECORDING SERVICES

12115 Magnolia Blvd. #116 North Hollywood, CA 91607

FINALLY! A CASSETTE DECK FOR BROADCAST!!



TANDBERG TCD 900 SERIES

SO MANY FEATURES: MICROPROCESSOR CONTROL, AUTOMATIC CUE, DYNEQ, ACTILINEAR, REAL TIME COUNTER, DIRECT LOADING, 1% TOLERANCE COMPONENTS, FADER START, RACK MOUNTING, REMOTE CONTROL, RS-232 INTERFACE, BUILT IN OSCILLATORS, BAL XLR CONNECTORS, DOLBY B & C, ACCURATE TAPE SPEED.

A TAPE MACHINE DESIGNED TO REPLACE BOTH REEL-TO-REEL AND CARTRIDGE MACHINES.

Call or write for a full brochure 1-800-331-0405, 215-935-1422 or 644-3266



FORGE RECORDING STUDIOS, INC. P.O. BOX 861, VALLEY FORGE, PA 19481

ALSO AVAILABLE - DUPLICATION, SUPPLIES, SYNDICATED PROGRAMS

circle

information

additional

For

THE FINIAL STACE



Authorized Dealer Scotch Audio Tape

Exceptional sound quality and consistent performance make

Scotch Audio Tapes

favorites among professionals.

Call TOLL FREE for our complete catalogue of audio products

1-800-854-1061

In California call

1-800-858-1061

ADVANCE RECORDING PRODUCTS

7190 CLAIREMONT MESA BLVD. SAN DIEGO CALIFORNIA 92111

(619) 277-2540



CAPITOL RECORDS STUDIOS 1750 N. Vine St. Hollywood, CA 90028 (213) 462-6252 DM, TD

CASSETTE PRODUCTIONS UNLIMITED 46 S. DeLacey St., Suite 24 Pasadena, CA 91105 (818) 449-0893

DYNASTY STUDIO 1614 Cabrillo Ave. Torrance, CA 90501 (213) 328-6836



FUTURE D

COMPLETE ANALOGUE & DIGITAL MASTERING SERVICES FOR COMPACT DISC, RECORD & CASSETTE MANUFACTURING

> 3475 CAHUENGA BLVD. WEST. HOLLYWOOD, CA 90068 (213) 876-8733

BERNIE GRUNDMAN MASTERING 6054 Sunset Blvd. Hollywood, CA 90028 (213) 465-6264 CD, DM

HITSVILLE STUDIOS 7317 Romaine St. Los Angeles. CA 90046 (213) 850-1510 DM,

JVC CUTTING CENTER 6363 Sunset Blvd., #500 Hollywood, CA 90028 (213) 467-1166 DM, (



6550 Sunset Boulevard Hollywood, California 90028 (213) 466-1323

26000 Spring Brook Ave. Saugus, CA 91350 (805) 259-2360 DM, PL, PR, PK

K.M. RECORDS 2980 N. Ontario St. Burbank, CA 91504 (818) 841-3400 DM, PL, PR, PK

LIGHTNING CORP 7854 Ronson Rd. San Diego. CA 92111 (619) 565-6494 TE TD. PK

MCA WHITNEY RECORDING STUDIO 1516 W. Glenoaks Blvd. Glendale. CA 91201 (213) 245-6801 or (818) 507-1041 DM. TD

ML TAPE DUPLICATING 6935 Valican Van Nuys, CA 91406 (818) 988-2737 TD

MASTER DIGITAL, INC. MASTER 5.3. 1749 14th St. Santa Monica, CA 90404

R/E



WOLFF associates

API products

WOLFF associates is:

- a dealer for API audio products.
- •a repair facility for API modules.
- on location console update and repair.
- •new modules, console expansion & rebuilds.
- •a source for new or used API consoles.
- new ideas for studios and broadcasting.

1378 Northgate Sq., Reston, VA 22090 703-689-0448



THE MASTERING LAB



213-466-8589 LOS ANGELES

mirror-image

MIRROR IMAGE

CASSETTE COPIES

- Highest Quality
 Fast Delivery
- · Real Time
- · People Who Care
- · High Speed
- Personal Service

6605 W. Sunset Blvd. Los Angeles, CA 9002B (213) 466-1630

MONARCH RECORD PRESSING 9545 San Fernando Rd. Sun Valley. CA 91352 (818) 767-8833 TD. PR. PL. PK

OPHARION RECORDINGS P.O. Box 91209 Long Beach, CA 90809 (213) 438-4271 TO

PRECISION LACQUER 1008 North Cole Ave. Hollywood, CA 90038 (213) 464-1008



Cassette Bi

R-e/p 124 □ February 1985

For additional information circle #96

QUAD TECK STUDIOS AND F.D.S. LABS 4007 West 6th St. Los Angeles. CA 90020 (213) 383-2155 TD. I TD. DM

RAINBO RECORD MFG. CORP. 1738 Berkeley St. Santa Monica. CA 90404 (213) 829-0355 DM, TD, PL, PR, PK

RECORD TECHNOLOGY. INC 486 Dawson Drive Camarillo, CA 93010 (805) 484-2747 TI TD. PL. PR

SOUND MASTER AUDIO/VIDEO 10747 Magnolia Blvd. North Hollywood, CA 91601 (213) 650-8000 DM

STUDIO MASTERS 8312 Beverly Blvd. Los Angeles. CA 90048 (213) 653-1988 DM

TAKEDA RECORD SERVICE 11542 Burbank Blvd. #2 North Hollywood, CA 91601 (818) 760-6644 TD. DM, PR. PL. PK

TAPELOG 10511 Keokuk Ave. Chatsworth. CA 91311 (818) 882-4433

TRAC MARKETING **2015 BRUNDAGE** BAKERSFIELD, CA 93304 (805) 323-0713

We duplicate the spoken WORD in sermon and in song Gospel Tape Duplicating Only Blank Tapes and Supplies Direct Mailing Available

VIRCO RECORDING. INC. 700 S. Date Ave. Alhambra, CA 91803 (213) 283-1888 DI DM, TD, PL, PR

Northern California:

2732 Bay Road Redwood City. CA 94063 (415) 369-7348

AUDIODYNE P.O. Box 825 San Jose, CA 95106 (408) 287-3520 T

KENNETH BACON ASSOC., INC 24 Commercial Blvd.. Suite E Novato. CA 94947 (415) 883-5041 TD. PK

DAVKORE COMPANY 1300-D Space Park Way Mountain View, CA 94043 (415) 969-3030 TD. PK

FANTASY STUDIOS 10th and Parker Berkeley. CA 94710 (415) 549-2500

BILL RASE PRODUCTIONS. INC. 955 Venture Court Sacramento. CA 95825 (916) 929-9181 TD.

SHUR-SOUND & SIGHT, INC. 3350 Scott Blvd. #5 Santa Clara, CA 95054 (408) 727-7620

THE FINAL STAGE

SONIC ARTS/MASTERING ROOM 665 Harrison St. San Francisco. CA 94107 TD. CD. DM. PR. PL. PK (415) 781-6306

Northwest:

AMERICAN TAPE DUPLICATING 7017 15th Ave. N.W Seattle, WA 98117 (206) 789-8273

AUDIO PRODUCTION STUDIO 7404 Sand Lake Road Anchorage, AK 99502 (907) 243-4115 TD, PR, PK

CAPITOL CITY STUDIOS 911 East 4th Ave. Olympia, WA 98506 (206) 352-9097 TD, DM, PR, PL, PK

CASSETTE TECHNOLOGIES 5722 Swan Creek Drive. E. Tacoma. WA 98404 (206)472-2740 TD. PK

NORTHWESTERN, INC 1224 S.W. Broadway (503) 226-0170

Canada:

McCLEAR PLACE MASTERING STUDIOS 225 Mutual St. Toronto, Ontario M5B 2B4 (416) 977-9740

WORLD RECORDS P.O. Box 2000, Baseline Road West Bowmanville, Ontario L1C 3Z3 (416) 576-0250 DM, TD, PL, PR, PK



1,000 pure vinyl records in paper sleeves

One color printed labels

All metal parts and processing

Mastering with Neumann VMS70 lathe & SX74 cutter

7" 45 RPM | 12" Album Package Record Package | Records and Printed Covers

\$399.

\$1372. (FOB Dallas)

(To recieve this special price, this ad must accompany order)

12" 33-1/3 Album Package includes full color stock jackets or custom black and white lackets

> Package includes full processing. Re-orders available at reduced cost.

We make full 4-color Custom Albums, too

For full ordering information call DICK McGREW at 1-800-527-3472



record manufacturing corp. 902 Industrial Boulevard, Dallas, (214) 741-2027

Scotch cording Scotch 226

3M Audio Tape LOW FACTORY PRICES

SCMS <u>*</u>

800/438-6040

February 1985 - R-e/p 125

additional information circle #98

For

ON THE STUDIO TRAIL

Mel Lambert reports on the Neve DSP Digital Consoles at CTS Music Center and Tape One, London

uring a recent trip to England, I had the opportunity to visit and talk with the users of Neve Digital Sound Processing (DSP) consoles installed at CTS Music Center, Wembley, north west London, and Tape One, an independent disk and CD mastering facility based in central London. Many R-e/p readers already will be aware that digital technology is, without doubt, a primary wave of the future. Currently, our control rooms are considered incomplete without the ubiquitous array of digital delays, sampling devices, reverbs and pitch shifters - to say nothing of the virtual arsenal of digital synthesizers, drum machines and computer-controlled sequencers and composition software. And, now that digital multitracks and mastering machines are being used routinely throughout the record, film, and audio-for-video industries, many studio owners are preparing for the inevitable final element in an all-digital studio: the digital

Although the majority of engineers and producers would consider some form of "computer literacy" to be essential for an understanding of today's recording and synthesizer technology, there is no denying that the internal workings and operational flexibility of an all-digital console can be somewhat intimidating at first encounter. Also, it can take a long time to develop the hardware and software necessary to at first mimic - so that we can at least operate the board in a way with which we are familiar - and then offer all the additional features that could never be made available on an analog console. To say nothing of having to debug the system so that reliable and consistent operation can be taken for granted.

Early in November last year, the DSP at CTS Music Center Studios finally found a permanent home in the facility's new Eastlake Audio-designed Studio A. As many of you may already be aware, following the original DSP delivery at CTS last summer, one or two software problems necessitated the console's temporary removal to a nearby room, so that the final debugging process could be carried out without disrupting sessions. According to CTS managing director Peter Harris, by running buffered mike lines to the DSP's input racks studio staff were able to make full use of the temporary downtime by familiarizing themselves with the console's myriad features, while the last few system bugs were resolved.

Following return of the DSP to Studio A control room, the console saw its first commercial digital session with senior engineer Dick Lewzey recording and mixing Maurice Jarre's orchestral score for the film *The Bride*, with the Royal Philharmonic Orchestra. Other sessions slated for the first few

months of this year included the recording of a Carl Davis soundtrack for the film King David, and Paul Stillwell recording a music album.

The DSP console at CTS is set up for tracking to and remixing from a Studer A800 analog 24-track or Sony PCM-3324 digital 24track, and is configured to accommodate up to 48 input channels and 32 group outputs. To enable first-time users of the DSP to feel more comfortable in making the transition from analog to digital operation, the console is laid out ergonomically in a "split" configuration, with an additional bank of 32 faders mounted to the left of the central mixing position. At normal system setup (more on this later) the DSP's internal software remember that routing and bus assignment 'switch" and "fader" in the DSP is microprocessor controlled — the board is configured with 48 mike/line inputs routing to 32 output/multitrack every busses, these latter outputs appearing as the inputs to the monitor bank.


As can be seen from the accompanying photographs, physically the DSP comprises a console "control surface," video display, plus an ASCII keyboard for labelling various functions, and effecting data storage and recall. A single fiber-optic cable connects the control-room hardware with a bank of six, 8-foot high racks that house the various analog mike/line pre-amps, digital signal processing, analog-to-digital and D-to-A converters. As well as "conventional" analog inputs and outputs, the DSP will accept 16-bit/48 kHz digital inputs and outputs, and is designed for direct connection via an AES/EBU interface to the facility's PCM-3324 multitrack. (A Studer

Sampling Frequency Converter also is on hand for direct digital connection to a Sony PCM-1610 processor, which operates at a sample frequency of 44.1 kHz.)

Since every function of the digital console, including fader levels, cue/effects assign and level, EQ parameters, routing, etc, is under direct software control, the DSP also features "Total Reset," which enables the entire control-surface configuration to be stored on floppy disk. In addition to the console's servo-controlled faders, there are future plans to add expanded NECAM automation to provide real-time storage and recall of EQ, aux sends, pans, and compressor-limiter dynamics.

Each input channel features a servo-driven fader, plus a four-segment LED window that enables each strip to be labelled with an input designation from the ASCII control keyboard. (The same labels appear on remote microphone input panels in the studio, enabling unambiguous assignments to be made during session setup.) Similar LED windows can also be toggled to display the groups and monitors to which a particular input fader is routed internally.

A separate pair of equalization and dynamic adjustment sections can be assigned to individual inputs, outputs, monitor channels or auxiliary busses. These controls allow precise changes to be made, and then assigned to a selected section of the signal path. The two EQ sections — to enable a pair of channels to be adjusted simultaneously —provide a high- and lowpass shelving filter sweepable from 25 to 280 Hz, and 2.0 to 15.7 kHz, respectively. A four-band parametric






Quantec Room Simulation

Quantec heralds a new era. A revolution in acoustic versatility. Every sound environment is obtainable at the push of a button.

Acoustics are no longer bound by the specific configuration of a room, but can be used to emphasize a scene, enhance or improve a sound or enrich a musical composition.



Programs

Reverberation program

Room size Decay time Decay time at low frequencies Decay time at high trequencies Reverbration density Density of resonance Reverto 1st Reflection

Enhance program Freeze program O.1 sec to 100 sec (up to 400 sec at 40 Hz)
Coefficient of 0.1 to 10 with 11 steps related to selected decay time
Coefficient of 0.1 to 2.5 with 8 steps related to selected decay time
More than 10.000 per sec depending on room size
Max 3 per Hz of bandwidth depending on room size
Prereverb delay 1 ms - 200 ms in steps of 1 ms, level —30 dB to 0dB in steps of 1 dB 'OFF' Function
1 ms - 200 ms in steps of 1 ms, level —30 dB to 0dB, 'OFF' Function
Simulation of rooms without perceptible reverberation
Special loop program with infinite decay time to add any number of acoustical entries

More than just a Reverberator.

for further information call

Martin Audio in N.Y. (212) 541-5900

Westlake Audio in C.A. (213) 655-0303

Or call our distributor Europa Technology, Inc. in C.A. (213) 392-4985



porary home, prior to its recent return to Studio A's control room - enables all

EQ bank supplies up to 18 dB of cut and boost at center frequencies between 30 and 600 Hz (low), 100 Hz and 1.2 kHz (low-mid), 600 Hz and 12 kHz (high-mid), plus 1 and 15 kHz (high). Since EQ control is effected digitally, the cut/boost and center-frequency controls are covered by 21 discrete steps, rather than continuously; bandwidth "Q" is also variable in four steps from 0.5 to 2. The dynamics section features a pair of limiters, compressors, expanders and noise gates; each section is provided with full control of threshold, attack and release times, plus compression ratio.

A total of 48 simultaneous EQ, dynamics and filter settings can be assigned to various sections of the console, and inserted into the digital signal path in any order - one configuration might be a dynamics module, followed by the filter section, and then the four-band equalizer. In addition, a delay module can be insterted between the mike/line gain control (-26 to +80 dBu, in two-dB steps) and the EQ, filter or dynamics section. A total delay of 2.4 seconds is available per 24 channels of signal processing, and can be allocated in 20microsecond steps up to 400 microseconds, 100-microsecond steps up to 2.5 milliseconds, and in one-millisecond steps thereafter. (The distributed delay also can be inserted as the first function block in a group return.) One application for the assignable delay would be to phase/time compensate a multimike array, to ensure indentical arrival times.

A central bank of eight auxiliary send masters can be assigned under software control to the appropriate foldback or effect bus outputs, routing to individual aux busses being controlled from a pair of assignable controls per input channel

A second series of assignable pushbutton controls provide the digital equivalent of Solo in Place, Pre-Fade Listen, and a function called SOFT (standing for "softkey") that can be set up from the central control panel to effect filter in/out, mute, auto-fade, insert in/out, and numerous other functions. Two additional controls located in the center of the input-fader bank are also softwaredefinable switches; on the CTS console, the

upper control can be switched between input gain, stereo width, delay, and the oddnumbered auxiliary sends, while the lower knob switches between pan, monitor level, fade, and even-numbered sends.

Level monitoring is provided by 32, 100segment bargraph meters, whose response can be switched between VU and peakreading ballistics. A four-element LED window below each meter can be used to identify group output/multitrack assignments. Because of the enhanced dynamic range offered by digital technology, the metering range extends from -36 to +24 dBu.

And just when you might have thought that the DSP's features were becoming a touch complicated, a central color video display enables the console routing and current status to be interogated from a central position. By way of an example, the VDU will display the routing assignments to and from the various groups, as well as the configuration of the six internal subgroups. The insertion order and signal flow through the dynamics, filter and EQ sections within each input, monitor and output strip can also be displayed.

To simplify the setting up of commonly encountered console configurations, various input/output routing and assignment topologies have been programmed into the CTS digital console. For example, Mode #1, "Laydown," sets up the console as a 48-input/32bus tracking board, with full EQ, dynamics, and filter sections inserted into the first 40 input channels, with eight spare inputs to be re-assigned as required. Mode #2, "Multitrack Mixdown," resets the board to accept

VDU/keyboard (above left). Shown right are digital processing racks.


24 inputs from a multitrack, plus 20 spares, and provides a stereo group master and three "spare" output groups (possibly for simultaneous three-stripe film mixes). For added convenience, the 48 channel strips are laid out left to right as follows: stereo master (one fader controlling both left and right levels), three spares output groups, 24 multitrack returns, and the 20 unassigned inputs. According to various engineers I spoke with at CTS, this particular console configuration enables the off-tape track levels to be monitored on the bargraphs located directly above the appropriate channel fader.

Mode #4, "Minimum Hardware System" (#3 had yet to be defined at the time of my visit) is intended to provide a basic setup in the rare event of a partial hardware failure, and configures the DSP with full EQ and dynamics on 24 inputs routing to 16 outputs. Mode #5 retains the current system configuration in non-volatile CMOS memory, and enables the console to be returned quickly to the format utilized on a previous day's session. Upon initial power-up of the console, a set of built-in diagnostic utilities checks the status of all input and output processing hardware, and reports any problems.

With such operational flexibility available to a recording engineer, Peter Harris readily concedes that it will be a while before the staff at CTS Music Center can take full advantage of the DSP's capabilities. However, having gained sufficient day-to-day experience with the console system, staff and visiting session engineers will be able to develop new production techniques based on the practically limitless circuit topographies of a truly reprogrammable control surface. As Harris points out, "Effectively, each operator can customize the desk his own way for his preferred method of working, whether in music recording or film work. It is this flexibility which allows the DSP to offer more sophisticated capabilities in the same space as a conventional console."

And if the new music-recording DSP at CTS Music Center might be described as possibly offering the ultimate in console technology, the smaller Compact Disc Mastering DSP installed at Tape One is no less

BEYER RIBBON MICROPHONES AND



THE DIGITAL RECORDING PROCESS

Digital technology holds forth the promise of theoretical perfection in the art of recording.

The intrinsic accuracy of the digital system means any recorded 'event' can be captured in its totality, exactly as it happened.

Naturally, the ultimate success of digital hinges on the integrity of the engineer and the recording process. But it also depends on the correct choice and placement of microphones, quite possibly the most critical element in the recording chain. This can make the difference between recording any generic instrument and a particular instrument played by a specific musician at a certain point in time.

The exactitude of digital recording presents the recordist with a new set of problems, however. The sonic potential of total accuracy throughout the extended frequency range results in a faithful, almost unforgiving, recording with no "masks" or the noise caused by normal analog deterioration. As digital recording evolves, it places more exacting demands on microphones.

Ribbon microphones are a natural match for digital because they are sensitive and definitively accurate. The warm, natural sound characteristic of a ribbon mic acts as the ideal "humanizing" element to enhance the technically perfect sound of digital.

Beyer ribbon mics become an even more logical component of digital recording due to an exceptional transient response capable of capturing all of the nuances and dynamic shifts that distinguish a particular performance without the self-generated noise and strident sound generally attributed to condenser mics.

Beyer is committed to the concept of ribbon microphones. We manufacture a full range of ribbon mics for every vocal and musical instrument application.

The Beyer M 260 typifies the smoothness and accuracy of a ribbon and can be used in stereo pairs for a "live" ambient recording situation to record brass and stringed instruments with what musicians listening to a playback of their performance have termed "frightening" accuracy.

Because of its essential doubleribbon element design, the Beyer M 160 has the frequency response and sensitive, transparent sound characteristic of ribbons. This allows it to faithfully capture the sound of stringed instruments and piano, both of which have traditionally presented a challenge to the engineer bent on accurate reproduction. Axis markers on the mic indicate the direction of maximum and minimum pickup. This allows the M 160 to be used as a focused "camera lens" vis a vis the source for maximum control over the sound field and noise rejection.

Epitomizing the warm, detailed sound of ribbon mics, the Beyer M 500 can enhance a wocal performance and capture the fast transients of "plucked" stringed instruments and embouchure brass. Its diminutive, durable ribbon element can also withstand extremely high sound pressure levels.


The Beyer M 130's bi-directional pattern enables the engineer to derive maximum ambience along with clean, uncolored noise suppression. Two M 130s correctly positioned in relationship to each other and the source can be used as part of the



Mid-Side miking technique. The outputs from the array can be separated and "phase-combined" via a matrix of transformers to enable the

From left to right: M 500, M 160, M 260, M 130

most honest spatial and perceptual stereo imaging — sound the way we hear it with both ears in relationship to the source.



Given the high price of critical hardware used in digital recording, the relative price of microphones is nominal. Realizing that microphones are the critical sound "source point," no professional can allow himself the luxury of superficial judgements in this area. Especially when one considers the value of ongoing experimentation with miking techniques. For this reason, we invite you to acquaint yourselves with the possibilities of employing Beyer ribbon technology to enhance the acknowledged "perfection" of digital recording technology.

Beyer Dynamic, Inc., 5-05 Burns Avenue, Hicksville, New York 11801

For additional information circle #101

impressive in its features. (The CD console was scheduled to be joined in late January by a companion DSP Disk Mastering Console; I hope to provide a full description of the facility's latest addition in a forthcoming issue.)

Designed to enable level, EQ and dynamics changes to be made entirely in the digital domain, Tape One's DSP is configured with a pair of stereo inputs and outputs that accept BNC composite-video signals from a companion Sony PCM-1610 digital processor. The sampling frequency currently is set at 44.1 kHz, although later units from Neve will be designed for 48 kHz operation. According to the facility's managing director, Bill Foster, the EQ section is identical to that provided on the CTS console, except that the cut/boost range is restricted to 10 dB to enable more precise adjustment. "We are currently evaluating the standard DSP EQ section to see if we need extended high-frequency ranges for mastering," he says. "We may change the settings via software at a later date." Also provided is a standard DSP lowpass/highpass filter section, plus switchable de- and pre-emphasis on the inputs and outputs, respectively. The console also features the standard dynamics section; in addition, the distributed delay can be set up in a feedforward limiting mode, if required.

At the time of my visit, Foster was also contemplating the purchase of a second DSP CD mastering console, designed for direct connection via an AES/EBU interface to a Studer D820 digital two-track operating at a sampling frequency of 48 kHz; a Studer SFC

The Tape One DSP Compact Disc Mastering console (shown left in close-up) enables EQ and dynamics changes to be made entirely in the digital domain.

To put the recent digital-hardware invest-

would be made available for use with 44.1 kHz PCM-1610 processors. Under further consideration was a purpose-built F-1 Editing Suite, possibly based around an HHB/Amek CLUE system. "Lots of smaller studios in England are mastering to F-1, and then transferring to 1610 format for editing," he offers. "Our planned facility will allow transfers to and from various formats to be made digitally, and without loss is audio quality."

To put the recent digital-hardware investment at Tape One into a wider perspective, Foster relates that since installing the Compact Disc DSP, his facility has been mastering in excess of 10 CD releases per week, and

that over 5% of the world's CD titles have

been mastered at Tape One.

Both Peter Harris at CTS Musc Center and Bill Foster at Tape One would appear to have an inside track — from the recording and mastering ends of the production spectrum — on the growing impact that digital technology is having on our industry.

DIGITAL IS HERE.

Audio Services and SONY are proud to offer Digital Audio at a price you can afford.

SONY PCM-501 ES DIGITAL AUDIO PROCESSOR

- Digital audio means wide dynamic range, ultra-low harmonic distortion, and undetectable wow & flutter.
- Both units have selectable 14 or 16 bit quantization.
- Compatible with any VCR including Beta, VHS, and U-Matic.
- Special modifications available for professional applications.

SONY PCM-F1
DIGITAL AUDIO PROCESSOR




IN STOCK FOR SALES OR RENTAL





4210 Lankershim Boulevard North Hollywood, California 91602 1-818-980-9891







High Definition Audio For the complete picture


The new 300 Series Audio Production Console has been specifically designed to complement the latest audio and video technology. It's the only console in its class, offering mono or stereo inputs each available with or without equalization, output submastering, audio-follow-video capability; a comprehensive user-programmable logic system, and a wide range of accessories for custom tailoring to your specific requirements. Available now. Call us collect for further information.



auditronics. inc.

3750 Old Getwell Rd. Memphis,TN 38118 USA Tel: (901) 362-1350

For additional information circle #102



AUDIO POST PRODUCTION FOR NBC ENTERTAINMENT PROMOS

by Roman Olearczuk

In this information age, the television viewer is being presented with a vast array of program choices, and there exists fierce competition for his or her leisure viewing time. Down through the years, television networks have discovered that, in order to inform the public about upcoming programs, announcements over title cards or end credits are not enough to grab the viewer's attention. Today the promo has evolved into a slick, information-packed, short video that utilizes many of the same effects found in other visual media.

To complement these exciting video images, promo audio has adopted several techniques found in the recording and film industries. This article will attempt to provide an

overview of how various promotional spots are created at NBC, Burbank. Specific details of the process, ranging from off-line editing, through audio sweetening and mixing, hopefully will provide a useful insight into the diverse elements of audio production of NBC entertainment promos.

Audio Transfers and Scheduling

A promotional spot is scheduled for production by the Network On-Air Promotion department approximately two weeks in advance of its air date, when the Network Promotion Schedule arrives from the Media Planning department. At that time each promo producer receives his or her assignment, and then proceeds with an edi-

tor to view the show episode or movie to be promoted in one of four viewing rooms.

At NBC Burbank each viewing room is equipped with similar equipment: A Sony BVU-200 ¾-inch U-Matic video-cassette with remote control; a Sony CVM-1900 19-inch color monitor; and an audio monitoring system.

It goes without saying that before a show can be viewed it has to be transferred to ¾-inch U-Matic and one-inch videotape for promotional production. The On-Air Promotion Acquisitions department is responsible for obtaining and scheduling the viewing dubs. Show reels arrive daily from various production companies, in both 35mm film and one-inch video formats, and



Only If You're Serious! EFFECTRON II & III

by DeltaLab


"For years the EFFECTRON®, ADM 1024, has provided quality sound with sound quality to become the standard effects unit of the pro's. While others offer you fancy lights & displays, we continue to offer the best sounding systems at any price. After all, you can't hear lights & displays, and sound is what it's all about ... isn't it?

Now, we have made the best ... better. DeltaLab offers you a choice of high quality units. The EFFECTRON II continues the tradition, while the EFFECTRON III offers the same "good" sound with "common sense" programmability featuring total access for live performances . . . All of the controls are programmable and each program is instantly and independently accessible.

If you're serious about your sound, visit your local dealer and compare...you will be













PRODUCING AUDIO FOR NBC ENTERTAINMENT PROMOS

can range in content from safety video masters to unsweetened film dailies and video iso shots. Depending upon the original format, dubs are fed by either the Telecine or Video Tape department. Each set of ¾- and one-inch video dubs includes matching SMPTE timecode and duplicate ID numbers. Upon completion, these show dubs are made available for promotional use.

The promo producer and his editor first watch the show in its entirety, after which the video is scanned through different segments and notes taken by the producer. These remarks would include timecode numbers where dialog and eye-catching visuals occur, as well as the initial concept of a promo script. When the viewing is completed, the promo producer books

off-line video editing time.

Off-Line Editing: Audio Considerations

Off-line video editing is the starting point for the cutting of all NBC promos, with four edit rooms having been designated for the off-line production of such spots. Each room includes a CMX 340 editing system equipped with a five-by-one video/audio switching interface; a Conrac 13-inch text monitor; three Sony BVU-800 3/4-inch videocassette recorders with CMX I2 interfaces: one Sony CVM-1900 19inch color monitor for record preview; three Sony CVM-1750 17-inch color monitors for program viewing; an RCA MTC-551 timecode generator; a Yamaha M508 eight-in/two-out console: two Marantz MS-10 speakers, a Shure 561 dynamic microphone; plus an audio monitoring panel and video and audio patch bays.

During off-line editing, the spot's promo producer can develop his ideas with the editor at a significantly lower cost than in the on-line editing bay. The producer uses notes taken

Author Roman Olearczuk at the Quad-Eight/Westrex console in NBC's PPS-2 post-production facility.

from the viewing session to put together a concept for the promos. He then provides the editor with time-code locations needed to locate the different video segments, and previews the pieces in different sequences until an aesthetically pleasing spot emerges.

The editor builds the spot by recording onto a rough (work) videocassette loaded in one of the Sony BVU-800 U-Matic recorders. The ¾-inch rough cassette contains previously recorded timecode on audio track #2 for location address, and black-burst video to ensure clean edits. The promo video and audio is assembled from the same show cassettes used in viewing, and which are played back on the two remaining Sony BVU-800 VCRs.

Audio from the pair of playback video decks is routed to two audio channels of the mixing board. At present, the off-line editing rooms are configured for use with only track #1 audio from the VCR, track #2 audio being dedicated for SMPTE timecode. In the near future, software updates will allow the time-code to be placed on a third audio track - or address track - enabling the editor to place audio edits across both audio tracks. With the present system, however, the editor must provide notations under each audio edit for correct track placement in the on-line bay.

By using the console faders and some minor equalization, the editor adjusts the audio from the playback machines and then routes the signals to the CMX switcher, which automatically routes the audio to follow the video as the record edits are being assembled. The output of the switcher is brought back through another console fader for additional level adjustment, and assignment to track #1 audio of the record VCR.

An Edit Decision List, or EDL, is generated for the final sequence of video and audio edits, and provides the online editing bay with detailed editing information for compiling the

MULTITRACK ASSIGNMENTS USED IN NBC's PPS-2 POST-PRODUCTION FACILITY


It should be noted that the track layout below differs from that shown right, since tapes generated in PPS-2 seldom leave the room, and therefore can be considered to conform to an "internal" format: Shown below is the more "standardized" multitrack layout adopted by the majority of Hollywood studios, including NBC's PPS-1 post-production facility:

1 = Sound Effects	13 = Music Track A	1 = SPARE	13 = Sound Effects
2 = Sound Effects	14 = Alternate Music Track	2 = DIALOG SUBMIX	14 = Sound Effects
3 = Sound Effects	15 = Music Track B	3 = MUSIC SUBMIX	15 = Sound Effects
4 = Sound Effects	16 = SPARE	4 = EFFECTS SUBMIX	16 = SPARE
5 = Sound Effects	17 = SPARE*	5 = SPARE	17 = Music Track A
6 = Sound Effects	18 = FINAL MONO MIX	6 = FINAL MONO MIX	18 = Music Track B
7 = Announcer	19 = SPARE*	7 = FINAL MONO MIX	19 = SPARE
8 = Alternate Announcer	20 = SPARE	(backup) 8 = SPARE	20 = Alternate
9 = Alternate Announcer	21 = MONO MIX- MINUS* Without An-	0 0	SOT/ Production Sound
	nouncer and "windows"	9 = SPARE	21 = Main/SOT Production
10 = Alternate SOT	22 = SPARE	10 = Sound	Sound 22 = Alternate
11 = VCR Lay- over #1	23 = SPARE	Effects	SOT/ Production
(SOTs +	24 = SMPTE		Sound
Main Dialog) 12 = VCR Lay-	Timecode	11 = Sound Effects	23 = SPARE
over #2		12 = Sound	24 = SMPTE
(SFX +		Effects	Timecode
BG Dialog)			

*For a "Three-Stripe" mix of music/effects/ dialog, Track #17 would hold the Announcer Submix, #19 the SOT/Effects Submix, and #21 the Music Submix. Obviously, alternative track assignments will be found at other post houses, particularly those mixing for stereo release.

February 1985 □ R-e/p 137

LOCK AROUN



LONDON NEW YORK

HECLOCK.



LOS ANGELES



he ability to synchronise video and audio recorders is an increasingly vital facility required in studios all over the world. As much as three-quarters of today's audio recordings involve a visual aspect, and recording is more international than ever before. Basic tracks in New York, string and brass overdubs in London, dubbing in Los Angeles ... modern international productions need an international standard for machine synchronisation, and there's really only

one: Q-Lock by Audio Kinetics.
It's the same all over the world. The simple, uncluttered controls. The custom interfaces that suit your machines. The remarkable software capability. The integrated system with built-in expansion possibilities. It all adds up to accuracy and ease of use, and that means speed and creative flexibility. It means Q-Lock. If you're looking for an international standard, you've found it.

Now, more than ever, you need to keep in sync with the times. Lock around the clock - with Q-Lock.

Audio Kinetics Inc., 4721 Laurel Canyon Boulevard, Suite 209, North Hollywood, California 91607, USA Tel: (818) 980 5717 Telex 230 194 781.





PRODUCING AUDIO FOR NBC ENTERTAINMENT PROMOS

promo from the show's master oneinch video reels onto a one-inch video submaster. The off-line editor also provides notes along with the EDL to aid the on-line editor in identifying video segments and audio dialog. Notations are made as to whether the audio edit is assigned to audio track #1 or #2 of the final submaster. On the one-inch video masters, track #1 audio is generally reserved for upfront dialog, with track #2 being used primarily for sound effects, music, and background dialog.

Once the video EDL for the working version of the promo has been stored on a floppy disk, a viewing version of the spot is generated for management approval. A dub, without timecode, of the producer's work videocassette, along with a reading of the script, is recorded onto the daily viewing cassette. (It should be noted that this cassette contains all the spots completed in the off-line edit rooms for that day.)

The promo producer reads his script as he watches the completed promo. Audio is routed from a pre-amp through a remaining console fader, and level and minor equalization adjustments made prior to assignment of announce to audio track #1 of the viewing cassette. If music edits are generated during off-line editing, this audio can be mixed along with the S.O.Ts (Sound On Tape) on to audio track #2, to present the full concept of the promo. Once approved, a series of promos, based on this rough cassette version, is scheduled for online editing.

On-Line Editing: Audio Considerations

The next step in promo production is the on-line video editing process. NBC's Edit 8 is a dedicated facility

PPS editor Jerry O'Neill cues a sequence of sound-effects carts during a sweetening session for "V — The Series."





Announcer Danny Dark (left) reading a promo script, while producer Steve Domier checks the timing against video script cues.

staffed by a four-person production team consisting of producer, video editor, an assistant editor, and Chyron character-generator operator. Two production teams, working successive shifts, are required to complete the large volume of promos requested daily.

The on-line edit bay houses a Grass Valley 1600-3K video switcher with memory; an Image Video routing switcher; a Quantel 5000 Plus digital effects generator; a CMX 340X editing system with a Conrac text monitor; five Sony BVH-1100 one-inch C-Format VTRs with CMX I² interfaces; five Conrac 13-inch color monitors for playback program viewing and two 19-inch color monitors for assembled and record preset viewing; a Quantum 12-in/four-out console; two dbx Model 160 limi-ters; a URIE Model 535 dual graphic equalizer; two Broadcast Electronics Model 3200-PS NAB cartridge machines; two JBL Model 4311B speakers; and an audio control panel.

The room producer details the production sequence to the technical staff on a priority basis. The editor loads the off-line EDL for a particular spot into the CMX 340X system and, by scanning through the EDL, can inform the assistant editor which master video reels are needed for assembly; up to four different oneinch playback reels can be accommodated at any given moment on four C-Format VTRs. The promo under assembly is recorded onto a predesignated submaster reel threaded on the remaining VTR, and used to generate all the "day-of-the-week" versions of the same promo — these spots all have the same video and audio as the submaster, except for different titles and "windows." The titles, generated on a Chyron Model 4100 MGM-EX system, visually announce the show's name, air time, and air day. The "windows" are pre-built video inserts with stars from the NBC series shows, announcing short on-camera tag lines

such as "Tuesday!", "Tonight!", or "Let's All Be There!". (The inserts are referred to as "windows," because the overlaid border around the star's cameo resembles a person looking through a window.)

These three elements — the promo submaster, titles, and "windows" — are combined to make up each unique master promo. The increased production efficiency, with the elimination of redundant edits, far outweighs the additional generation loss in dubbing video and audio from the submaster.

Both audio tracks from the four playback VTRs are routed to eight of the Quantum console's line-input channels, program busses #1 and #2 being the designated feeds to the record VTR's audio tracks #1 and #2. During recording, the on-line editor has a choice of either manually assigning the audio via the program busses or, preferable, by switching the audio automatically via the Grass Valley audio switcher.

Input to the audio switcher is CMX-selectable between audio track #1 or #2 to follow video from any playback VTR; the switcher also allows the editor to program fixed-rate crossfades between any two audio sources. In addition, while shuttling to a particular timecode location, audio from the playback VTRs is muted by the switcher logic until each machine goes on-line, a feature that frees the editor from constantly having to disengage bus assignment switches during cueing.

The editor assembles the audio edits according to the spot's EDL, and adjusts audio levels so that the discrete segments are recorded at full level. Upfront dialog is placed on audio track #1 of the master VTR, while effects and music edits are assigned to track #2; each individual track is monitored by feeding the audio to a separate JBL 4311B loud-speaker. If the EDL contains overlapping audio edits, the editor has to place these pieces back and forth across both audio tracks in a "checkerboard" fashion. Generally, any

On-line editor Richard Russel adjusting incoming audio levels from one-inch video source reels, prior to EDL assembly of a promo.



R-e/p 140 □ February 1985



tight audio editing, equalization, processing, or limiting of these segments is dealt with later in the audio sweetening room. After the spot is assembled, the editor records a 1 kHz reference tone at zero VU (+4 dB) over the video slate, appearing 10 seconds before the promo begins.

Audio Sweetening of Promos

After the promotional spots have been assembled in the on-line video edit bay, they are brought into post-production sound room 2 (known as PPS-2) for audio sweetening. The facility accommodates a three-person, dual-shift production team consisting of a producer, an audio mixer, and an editor. [An article describing the design, construction and equipping of NBC's latest post-production sound room, PPS-1, can be found in the December 1984 issue of R-e/p — Editor.]

The producer and announcer work closely in a defined production work space located on the left-hand side of the room, equipped with a writing table, a Panasonic CT-110 11-inch color monitor, an RCA 19-inch color

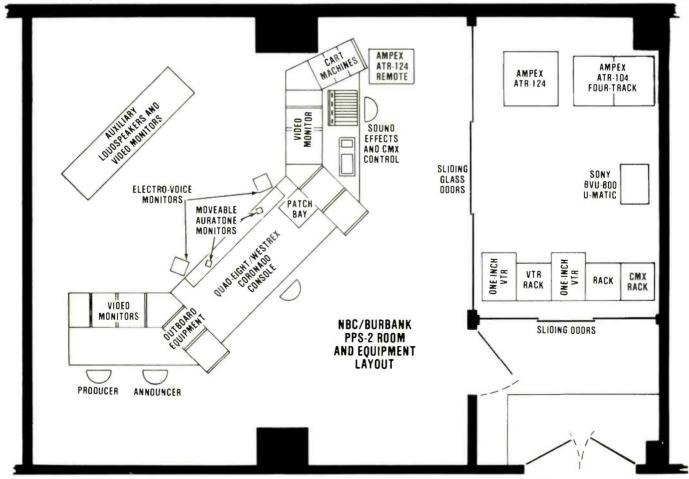
receiver, and AKG C414-P48 microphone, an AKG K-141 headset, two Auratone Sound Cubes, communication and headset controls, and Sonex acoustic foam paneling. The work space also has an unusual design feature - since there is no announce booth, the announcer is recorded right there in the control room. To prevent acoustic feedback the loudspeakers are muted during recording, and the narration tracks carefully monitored during playback; close-miking techniques help ensure minimal background noise pickup. In operational terms, the inconvenience of not being able to monitor the announcer during recording is far outweighed by the speed of communication between the announcer and the production team.

The audio console located in the center of the room is 28-input Quad-Eight/Westrex Coronado equipped with 24 group outputs. Monitoring is handled primarily by Auratone Sound Cubes and Electro-Voice Sentry 100A loudspeakers. Outboard equipment includes a Quad-Eight Model 5 reverberation unit; a UREI Model 537 graphic equalizer and Model 565 filter set: a Orban Model 526A desser; and Eventide H949 Harmonizer; EXR IV Exciter; Dolby CAT43A film processor; two dbx Model 165A limiters; two MICMIX Dynafex D-2B noise reduction units; a Technics SL-1600 MkII direct-drive Turntable equipped with a RTS pre-amp and KLH TNE 7000A Transient Noise Eliminator; and two Sony PVM-1900 color monitors.

On the right side of the room, the editor controls all tape transports, plus NAB sound-effect cartridge machines. Equipment located in this area includes a CMX 340X editing system with a Conrac text monitor; a Panasonic 11-inch color monitor; seven ITC 3D playback and two WP playback/record cart machines; a Yamaha M508 eight-in/two-out auxiliary console for off-cart sound effects pre-mixing; a Tascam 122B cassette deck; an Ampex ATR-102 with VSO; two Auratones; a video monitor switcher; and communication controls.

The CMX 340X editing system allows the editor to synchronize up to six different audio and videotape machines, and also to start eight audio carts under SMPTE timecode address. The remotecontrolled machines comprise an Ampex ATR-124 24-track; two Sony BVH-1100A one-inch VTRs; two Ampex ATR-104 four-tracks; and a Sony BVU-200 34-inch VCR. All remoted transports are housed in a soundproofed machine room directly behind the editor.

The daily production schedule revolves around the promo routine ship list. In general, production is com-





pleted reel by reel on an availability basis from Edit 8, immediate attention always being given, however, to spots scheduled to air the same day. For example, there have been occasions when a promo has aired within minutes of completion. Although this situation can result in many tense and pressured moments, it becomes the perfect opportunity to instantly evaluate the audio being transmitted to millions of households on a nearby office television!

Shown on this page is a sample production rundown of the work undertaken in PPS-2. The routine lists the video reel number and the number of promotional spots scheduled for completion, each promo being numbered and titled. The duration, version, show description, and individual air date is also provided, along with the spot producer's initials. As an example, promo #27 on video reel #756K is titled as a "COSBY/TIES" spot. The N:30A symbol signifies a network promo of 30-second duration. jointly promoting "The Cosby Show" and "Family Ties" episodes, airing on October 25, 1984. A station promo of this same spot, if requested, would have an "S" prefix, such as; S:30A. (Station spots closely resemble network promos, except that they are



TO: THOSE CONCERNED

From: BRAD SCOTT

Date: FRIDAY, OCTOBER 19, 1984

Subject BURBANK PRODUCTION RUNDOWN EDIT 8 ON LINE FRIDAY

DANNY DARK: PPS FRIDAY PROJECTED

COMPLETION:10/19 12:00a FEED/SHIP

TIME CODE		NET A&P PROD. #756K BB CVT: 10/19/84		PROMO AIR	SHOW AIR
	PROMO #25 N20:A PROMO #26	COSBY/TIES	ВС	10/21	10/25
	N:20B	COSBY/TIES	ВС	10/25	10/25
	PROMO #27 N:30A	COSBY/TIES	ВС	10/21	10/25
	PROMO #28 N:10A	THE CITY KILLER	EJ	10/22	10/28
	PROMO #29 N:10B	THE CITY KILLER	EJ	10/28	10/28
	PROMO #30 N:20T	SHATTERED VOWS	RS	10/22	10/29
	PROMO #31 N:20A	SHATTERED VOWS	RS	10/29	10/29

Typical Network Promo Production Rundown Schedule

locally customized by the NBC network affiliates. Versions of these promos can vary from complete video and audio inserts added locally, to just a few lines of an additional station announce over the premixed audio tracks.) Coded suffixes, like the "A" in N:30A example above, denote different announce versions, and include: "A" — day of the week; "B" — tonight, "Q" — next; "T" — next (day of the week); "X" — exact date of show air, and "Y" — tomorrow.

As will be explained later, such information allows the mixer to uniquely set up the audio tracks to

Length N:20A/B

accommodate multiple audio versions of the same video spot.

Multitrack Audio Assembly

The first stage in the audio sweetening process is layover of audio tracks #1 and #2 from the videotapes onto tracks #11 and #12 of an Ampex ATR-124 multitrack. Also, regenerated SMPTE DF timecode (via the CMX I² machine interface) is patched from a Sony BVH-1100A one-inch C-Format VTR to track #24. Initial layover levels are set with the promo slate tone that was recorded earlier in the online edit bay. As the audio layover is monitored, the mix engineer re-adjusts and relays the tracks for any large variations in level, equalization, and program content.

The script (a copy of which also is shown here) is consulted for direction in separating the elements onto various audio tracks. The basic technique here is to place all the "up-front," message-carrying SOTs onto track #11. (Note: SOTs are dialog bits from the show used to play off the announcer's copy.) Background dialog and show sound effects go to track #12. Any sound inserts that have unwanted "blips" from on-line editing are cleaned up with either one- or two-frame edit trims, or with quick console fades and mutes during re-layover.

MICMIX Dynafex noise reduction is used on all these layovers to reduce tape noise. Also, a Dolby Cat 43A Film Processor, a single-ended, fourband noise reduction processor, is inserted to reduce background noises, such as hum, wind, and traffic, from production dialog.

On all these layovers, audio starts 15 frames into the actual video spot

On-air promotional script for a 20-second spot promoting both "The Cosby Show" and "Family Ties."

ON-AIR PROMOTION		Spot I.D. COSBY/TIES Alrdate 10/25/84 Producer_BC			
Au	dio	Video	Length	Sound EFX	Chyron
ANNC:	THURSDAY/TONIGHT! ON THE COSEY SHOW! COS IS FIGHTING FOR CONTROL ESPECIALLY WITH A HEADSTRONG DAUGHTER!!			fight efx	
sot:	"You go or you die!"	-Cosby			
ANNC:	THE COSBY SHOW! THEN ON FAMILY TIES! WHEN MALLORY'S JOB IS ON THE LINE, WILL ALEX SAVE IT?			store efx	
sot:	"You can be really cunning wanna be!" "Stop trying to butter me up!"	-Mallory -Alex			
SOT: ANNC:	FAMILY TIES!	,			
sot:	"Thursday/tonight!"	-Alex (window)			
				Music	
	1			Show	
Data	Codes Submissed.				

NBC

```
TITLE: FPS MUSIC EDITS FOR "V/SERIES" N:30 PREMIERE 01 VER 01 BIBB/JH ISC SUPER EDIT MODEL 31 SN 818 NBC BURBANE
DROP FRAME CODE
     060 A C 01:03:42:1
25 FRAMES AFTER FIRST VIDED
001 060
                         01:03:42:13 01:03:50:13 10:00:00:25 10:00:08:25
OT: CROSSFADE WITH EDIT 002 AT CYMBAL CRASH ON DIANA'S I.D.
002 060 A C 01:05:17:26 01:05:28:05 10:
IN: CROSSFADE WITH OUT OF EDIT 001 (SEE NOTE ABOVE)
OT: FADE ON SHOT OF ALIEN EYES
                         01:05:17:26 01:05:28:05 10:00:06:11 10:00:16:20
003-060 A
                         01:03:28:24 01:03:36:06 10:00:13:25 10:00:21:07
IN: BEGIN TO FADE ON SHOT OF ALIEN EYES
                         01:03:27:09 01:03:34:22 10:00:21:07 10:00:28:20
004 060
LOOP CONTINUES
OT: NATURAL, OR FADE IF TRACKS IN NEXT EDITS OVERRIDE
005 060
                         01:06:58:29 01:07:04:16 10:00:22:23 10:00:28:08
FANFAIR OVER FISS
IN: NATURAL
DT: NATURAL
                         01:06:10:07 01:06:13:02 10:00:26:20 10:00:29:15
STINGER FOR CLOSING TITLE
IN: NATURAL
OT: NATURAL
```

Music Edit Decision List for "V — The Series" promo (title-card version).

and ends 15 frames early, such blank areas being necessary for switching purposes during transmission (i.e., relay closures, etc.) to prevent audible glitches whenever the spots are programmed for air. (Audio blanks also are inserted during other stages of sweetening.)

Next, the number of versions of the same video spot are considered. Primetime series promos with a duration of 20 seconds or longer will usually have "windows" at the end of each spot. As explained earlier, these "windows" are specially-built video inserts, with electronic graphics, that have a series star announcing when his or her show will be aired. For example, the Thursday night "COSBY/TIES" 20second promo is frequently routined in three different announce versions (A, B, and Q) with three corresponding "window" tags. A "Thursday" announce at the top would have a matching "Thursday" window; the same is true for the "Tonight" and "Next" announces. Even though it represents three different on-air video promos, this set would be treated as a single spot from an audio point of view, the main body of the spot being exactly the same. Audio for each alternate "window" is laid onto discrete tracks, at the same time reference corresponding to the original window. Only during playback do the unique versions surface. (This technique will be explained in greater detail later.)

Following these layovers are the music transfers, the script again being consulted for music direction. A library of series show themes recorded in mono is maintained on half-inch, four-track reels, the themes having

been transferred from original music scores or, at worst case, from the shows' sweetened air masters. The editor keeps detailed notes of which re-occurring musical cues work for the different length versions. Edit overlaps of two to four frames are used for music transitions in block promos, such as A Team/Riptide/Remington Steele, where each of the three themes is placed on a separate track.

In addition, a library of Network Production Music is also available. As new disks arrive, transfers are made to half-inch four-track tape and %-inch VCR. [The promo producers use these latter videocassettes to pick music cues for their spots during off-line editing.] Once determined, the cues are noted on the script or stored on an EDL floppy disk. With an EDL the post-production editor can call up complex music edit notes on the spot for assembly onto the multitrack tape.


Audio Edit Decision List

An example of detailed music edit notes is shown on this page. The promo, titled "V" The Series (Title Card Version), was conceived to have a Fifties "B-Movie" trailer look. Specially designed graphic titles pop up over the visuals, promoting the action, romance, and mystery of the new television series. Six music edits were called for, as shown on the EDL.

The two rightmost columns of SMPTE timecode numbers included on the EDL indicate the record-in and -out times of a particular edit. (It should be noted that these times refer to the SMPTE timecode address for the case of the video located on the

The Affordable Way to Eliminate Audio System and Room Drift

The GOLDLINE Model 30
Digital, Real-Time, Spectrum
Analyzer is the affordable and easyto-use instrument that takes the
guesswork out of audio system
calibration including frequency
response measurement of consoles
and tape machines, as well as
monitor system calibration



■ Full 30 Bands ■ Six Memories ■ Quartz Controlled ■ Switched Capacitive Filtering to Eliminate
Drift ■ Ruggedized for Road Use ■ Microprocessor Controlled ■ Built-in Pink Noise Source ■
Filat, "'A," or "User Defined" Weighted Curves may be employed ■ ROM User Curves Available ■
Learn how easy the Model 30 is to use a Polyment to source below as sized the search as a sized of the search as a

Learn how easy the Model 30 is to use. Return the coupon below, or circle the reader service number to receive the Goldline catalog of products.

GO	LD	L	N	П	
30x 115 • V	Vest Re	-ddi	na	$\overline{\alpha}$	16

P.O. Box 115 • West Redding, CT 06896 (203) 938-2588

NAME		
COMPANY		
STREET		
CITY		
STATE	ZIP	



PRODUCING
AUDIO
FOR NBC
ENTERTAINMENT
PROMOS

rough cassette. On the final one-inch video master, for this EDL to make any sense, timecode numbers must be updated for all the edits on the list shown here. To do this, the editor simply has to enter the new record-in offset number and the CMX will automatically update all the edit numbers. For the sake of this example, the reader should assume that the record-in/out numbers already correlate to the final spot numbers.)

For the first music edit, record-in starts at 10:00:00;25 and record-out stops at 10:00:08;25. The length of this edit is the difference between these two timecode numbers: eight seconds. The remaining set of numbers provide start and stop times of the playback music reel, the difference between these two sets of numbers also being eight seconds. In all cases, the durations of the playback edits and record edits should be equal.

The second edit has a duration of 10 seconds and nine frames. However, the record-in time of 10:00:06;11 occurs before the record-out time of 10:00:08;25 of the previous edit. This is the area where the off-line editor wants an audio crossfade to occur, as noted in the comments directly below edit #001.

To preserve audio tracks, these edits were transferred onto tracks #13 and #15 in a "checkerboard" fashion. For example, edit #1 is placed on track #13, while edit #2 would go to #15; the next sequential edit would then go back to #13. However, before edit #3 is laid in, edit #5 on track #15 must first be recorded. The engineer has to hear this edit in order to fade the loop of

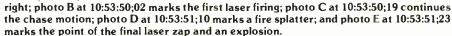
TIMECODE CLARIFICATION

In the past, there has been some ambiguity regarding the correct way of writing timecode locations, the traditional technique being to use colons to separate hours, minutes, seconds, and frames - for example: 10:34:53:11, to designate a timecode location of 10 hours, 34 minutes, 53 seconds and 11 frames. Confusion can arise, however, when only the minutes, seconds and frames data is provided - and, since few audio reels run longer than one hour, the leading digits are seldom necessary. To uniquely identify a timecode location, R-e/p has adopted the format of using a semicolon to mark the transition from seconds to frames, so that even a shortened-form timecode number can be written unambiguously. In the example quoted above, the new format would read: 10:34:53;11. We would be interested in receiving comments from R-e/p readers regarding the proposed timecode format





This sequence of photos, A through E, shows a chase scene from "V—The Original" that was used in numerous promotional spots. Marc Singer, playing the resistance fighter Mike Donovan, runs away from an attacking alien Visitor spaceship. Five overlapping laser sound effects carts were added in sweetening to match the video. Also, a large explosion cart was used near the end of the sequence when one of the lasers hits a parked car. During the mix, each effect was mixed at increasing levels at the chase progressed. In photo A, at timecode 10:53:49;13, Donovan and the alien spaceship start to cross from left to



edits #3 and #4 (being built on track #13) under edit #5. Edits #5 and #6 are laid in with naturally occurring fades on both the in- and out-points. In actual practice these last two edits would be smoothed out, if needed, with additional fader moves.

Sound Effects and Announce

After the music layover, the producer, mixer, and editor jointly decide whether the production effects are usable. Sound effects that are noisy, poorly recorded, or mixed with music, are erased from the audio tape and rebuilt with library 1/4-inch sound-effects cartridges. Additional sound effects (as requested on the script, or needed by visual action in the spot) are layed down on tracks #1 through #6.

With the CMX system, the editor runs the videotape at one-sixth play speed, to mark the record-in and -out times on an audio track for a particular effect to match video. The recordin SMPTE timecode locations derived from the marking session are also used to program the CMX General







Purpose Interface to trigger the start of an audio cart. A 10- to 15-frame offset is added to the start times to allow for the cart to cue up to speed.

Action videos, such as car chases, crashes, shootouts, and comedy promos with missing laughs, need numerous sound-effects carts to make the sound believable. Shown on this page is an example of a three-second, five-frame video sequence from a promo to V-The Original, which required six sound carts to make it work. The editor can preset any combination of up to eight carts to triggerin a programmed sequence of events, such carts being routed via a small Yamaha mixer to the main Quad-Eight console.

At this point the mix engineer determines the track assignment, level, and equalization for the effect. If audio tracks are readily available, each effect would be assigned to one track at a time. In a more complex action spot, however, to save tracks a combination of sound carts are premixed onto one track. MICMIX Dynafex noise reduction also is used

on all of the effect layovers to keep cumulative tape noise under control. If required, audio fades are built in, while an Eventide 949 Harmonizer can be used to change the pitch of a sound to match video, as necessary. For example, a water hose cart can be used to give the illusion of the sound of a fire hose when set at a lower pitch. Or a fast moving conveyor belt can be made to sound slower through the Harmonizer. Echo and recirculating delays are also used to extend any short-duration effects.

Ideally, the announcer is scheduled to record his lines after the promos have been prepared with music and effects tracks. The announcer is recorded dry with essentially no equalization and no limiting, track #7 through #9 being reserved for the different announce versions. A complete reading of the script is recorded on track #7, while different announce opens and closes would be placed on the remaining tracks. For the alternate versions, the announcer reads the top copy until the first SOT sequence occurs. For the bottom tag, a punch-in recording is made during this last SOT and the announcer finishes the promo with the alternate closing copy. Later, the mix engineer can pick up the announce sections to assemble the correct versions during the mix and layback by switching tracks during the time the SOTs are replaying. On days when 28 promos are scheduled for announce, this technique not only saves time but also helps to preserve the quality of the announcer's voice!

Multitrack Remix and Layback The final stages in sweetening are

. . . continued overleaf —

VIDEO MUSIC EDITING

A Contrast In Styles: Conversations with editors James Howard and Duke Kullman, and producer Lew Goldstein

Video editors James Howard and Duke Kullman have both been involved with on-going projects that require intricate editing of videos and music. For the past year, James Howard has been editing V promos, for the two original mini-series and the weekly series premiere, which include specially scored music that is edited to fit the video images. Duke Kullman is the editor responsible for the series of Miami Vice promos that feature multitudes of flashy images cut quickly to the beat of contemporary songs. The style of these spots is reminiscent of the rock videos currently being shown on MTV, and other cable music outlets.

Both editors achieve highly visual and sonically exciting spots, yet the editing styles are truly opposite to one another. James Howard cuts music to fit the video, while Duke Kullman cuts video to fit the music.

"V — The Mini-Series": Cutting Audio to Match Video

"Special music was scored for the promotion of the science fiction mini-series V," Howard recalls, "what we now call V — The Original. For the sequel, V — The Final Battle, we needed additional music based on The Original theme. Bob Bibb, the promo producer for V's on-air promotion, went back to the composer with the assignment to open up the existing theme by giving it a fuller, more orchestrated sound. The resulting package gave us three major themes, and a group of 'stingers' and 'fantares.' 'Stingers' and 'fanfares' are short bursts of music that have a finality to them: just three or four notes pulled from the master themes. Also, since we were going to do lots of editing to conform the music to an existing video cut, we especially required the tempo and pitch to be consistent. The completed music mix was delivered to NEC on half-inch, four-track format, and dubbed to $\frac{1}{2}$ -inch video cassette for off-line editing. Both copies shared the identical drop-frame timecode reference.

"I indexed the music using the timecode numbers displayed as video characters on the %-inch cassette. The exact in and out points for each major theme, stinger, and fanfare were located. The major themes were broken down into shorter sub-themes, making it possible to go in at specific points and pluck out shorter elements. The indexing resulted in 28 segments pulled from the five-minute score." Examples of Howard's timecode sequences are shown below:

Cut	Code In	Duration
	(H:M:S;F)	(S;F)
"ROBIN'S THEME"	01:07:28;10	10;08
"LOVE THEME"	01:02:14;15	23;00
(with soft trumpets)		
"MUSIC BOX"	01:07:14;00	08;05



VIDEO MUSIC EDITING . . . continued —

"STINGER 2"

01:06:10;07

09;00

(sharp kick — ominous tag) "DOWNBEAT GONG"

01:01:08:13

03;05

"Names were assigned to the cuts to help in writing edit notes," Howard continues, "and in communicating with Bob and PPS, although the machines prefer the numbers.

"The off-line editing process began with a video cut of a 10-, 20-, or 30-second promo containing dialog, sound effects (if they were clean on the film print) and, in some cases, a scratch announce track. Existing audio tracks were important, because a transition from one music cut to another would be less obvious, if it occurred under a laser gun sound effect or dialog.

"Bob and I worked with the video and music in an ISC off-line 'cuts only' editing bay. I was able to move tapes on the record and playback machines frame by frame to achieve the perfect video-to-music and music-to-music match. The weakness of the system was the availability of only two audio record channels. Often a new recording wiped a previously laid track, and listening to a completed off-line 'mix' required some imagination.

"A single edit consisted of the 'in' and 'out' timecodes for the desired music cut, as referenced to the promo's video record 'in' time." Below is an example edit:

 Play In
 Play Out

 01:01:08;13
 01:01:11;18

Record In 10:00:02;15

Duration 00:00:03;05

As can be seen, the music desired was loaded on the playback reel at a timecode of one hour, one minute, eight seconds, and 13 frames; this is the Play In time. The start of the promo video on the record cassette was at 10 hours even. The music edit began two seconds and 15 frames from first video or at 10:00:02;15; this is the Record In number. The edit Duration for the video and music equalled three seconds and five frames. The Duration time also equals the difference between the Play Out and Play In times.

Each music edit was followed by notes for the mix engineer, which included the descriptive name for the cut ('Downbeat Gong'), a reference to the video it played with ('at shot of mothership over neighborhood'), and instructions if a crossfade or other transition into and out of the edit was necessary. The mixer, using these notes as a guide, would then determine points and durations of crossfades and the balance between SOTs (Sounds On Tape), voiceover, effects and music.

"Typically, a 20-second promo contained four to six music edits," Howard continues. "This data was delivered to PPS [one of NBC Burbank's post-production studios] on CMX-Format eight-inch floppy disks called Edit Decision Lists, along with printouts of the numbers and notes. Once the EDLs were loaded into the on-line computer, the PPS editor guided the CMX Auto Assembly program in building the selected music cuts at specific points on a 24-track machine. The mixer would determine track assignments aided by the

Promo producer Bob Bibb (*left*) pointing out the video cut point to editor James Howard, where a music edit would occur during a recent "V" promo off-line editing session.





PRODUCING AUDIO FOR NBC Entertainment Promos

mixing and layback, the promos being mixed according to the routine needs. To ensure synchronism with the various multitrack elements, a mono mix (minus any "windows") is recorded on track #18 in Sel-sync mode. In addition, a mono mix-minus (final mix minus announcer and "windows") is simultaneously recorded on track #21. In multiple version spots, the promo with the closest air date is mixed onto track #18. The remaining versions of the same promo are put together in layback with the mix-minus, announce pieces, and "windows.

All of the sound elements that comprise the final mix are sent through a dbx Model 165A limiter (set to 6:1 compression ratio) for some added "punch" prior to being layed down. The mix-minus track, however, is not limited. Group assigns are used to regulate the level into the Model 165A, so that limiting occurs around the limiter's threshold. The output of the limiter is then adjusted to provide an average zero-VU recording level on the mix track. Grouping also allows the mixer the flexibility to raise or lower entire mix elements as required.

The final mix is monitored on an Auratone Sound Cube speaker, and checked on the producer's RCA domesticstyle TV receiver. Ideally, everything should be heard in the mix, but the main focus is the message. When audio levels for the announce and SOT are balanced and properly equalized, music and effects can be brought up. Effects that play in the clear, or are low frequency, are mixed at maximum levels. An EXR Exciter IV processor is utilized to improve clarity of the announce and production audio tracks. In addition, quite often the mix requires dynamic fader movements - if necessary the trailing ends of the announcer's words and SOTs are boosted with quick 3 to 5 dB moves. This technique yields an understandable message, without the reduction of the music and effects levels.

The audio layback process to the edited one-inch videotape is straightforward. Each promo is adjusted for average zero-VU record levels to both audio tracks on the one-inch VTR, the same master mono mix being fed to track #1 and track #2 for backup. If required, "window" tags are added to the mixed tracks during layback. Alternate announce versions, as mentioned earlier, are assembled with

pieces of different announce takes across several tracks. Great care is taken in level matching and equalization to achieve a smooth sounding spot. For these alternate versions, the non-limited mixminus, announce, and "windows" are routed through the limiter, its output —unlike the mix mode — being fed directly to the one-inch VTR during layback. After this procedure is complete, all spots are checked against each slate reference tone. If incorrect, the tone is immediately replaced.

These techniques work quite well for short spots of up to one-minute in duration. For longer mixes, such as two-minute movie fills and 10-minute affiliate convention presentations, the mix has to be broken up into three individual submixes of music, SOTs plus effects, and announce. This mix, analogous to the film industry's three-stripe dub, allows the engineer to break down a complex mix into smaller submixes, and to easily accommodate the inevitable script changes.

The music submix is recorded first, onto track #21. Even though all tracks are being monitored in Sel-sync mode, and at zero setting on each input fader, only the music edits are adjusted for levels, crossfades, and equalization. When the music submix

VIDEO MUSIC EDITING . . . continued —

notes

"The promo, V: 30-second Title Card Version, is a good example of how the catalog of score segments was used to match the video pacing. Designed to have the look of a Fifties movie trailer, the promo contained 'bigger than life' clips that served as background for the bold title graphics. The music had to change texture as the video transitioned through three phases; in other words, when video and titling said 'ALL THE ACTION,' the music track had to have high energy. We chose a 'soft' music bed as the two main characters embraced, and the title card read 'ALL THE ROMANCE.' 'ALL THE SUSPENSE' required using the stinger called 'Downbeat Gong' as the title swung into view, and the sharp kick of 'Stinger 2' when Diana placed her weapon to Donovan's neck. Twelve music edits were used for the Title Card promo."

"Miami Vice": Cutting Video to Match Music

"Lew Goldstein [on-air promo producer] and I are somewhat limited in the music we can choose for our spots," says editor Duke Kullman, "because we have to use music that's in the show. Before we start editing a song, we look for something that has a real driving rhythm — enough so that when we do cut to that rhythm, it accentuates the video as much as possible. It can't be too slow, although if we cut on downbeats or intermediate beats, we can use slower pieces of music. In our shorter promos we can't really use vocals; 10 seconds just isn't enough time to establish them. So for the shorter promos, we primarily look for instrumentals with a strong rhythm. This usually turns out to be the intro into a song, part of the bridge, or instrumental later in the music.

"For the premiere promo of *Miami Vice*, we used the Phil Collins' piece 'In the Air Tonight' as the music. The 30-second version had five music edits in it. We knew we wanted a strong opening, and the dynamic drum fill from the middle of the song fit the bill. We had an idea of what video we wanted to use, but we weren't sure if it would work.

"I must say that once we had the music edits done, the opening shots from the climactic gun battle in the show fell in relatively easily. Often times when we're trying



VIDEO MUSIC EDITING . . . continued —

to put motions or gunshots on certain beats, a number of times we have to move the video around by a few frames before the video and music elements complement each other to our satisfaction.

"The chances of getting a drumbeat and getting shots out of a show with gunflashes going off in the same rhythm as the music is slim — they're never going to match up perfectly, but after some minor adjustment, this one did. Sometimes you get lucky.

"For the next music edit we chose the music with the title lyrics as the body of the promo. The third edit was taken from some lyrics later in the song that we knew we had video for. We wanted to end the promo with the lyric 'When I Remember,' so that became the fourth edit.

"But musically those two adjoining edits didn't really work: They were from completely different areas of the song, and contrasted too much; one was loud, and the other was soft. To cover those two pieces of music, we found a descending guitar slide and put it over the top. These edits were done on a multitrack tape and mixed together, which covered up the music contrast on that edit.

"As for the video, we were looking for a visual that would work over that long bending guitar, and luckily we found it. A guy had been shot and propped up against a wall. Just as the main characters, Sonny Crockett and Ricardo Tubbs, locate their man, the body falls over towards the camera. This shot worked perfectly with the descending guitar slide.

"Sometimes we spend hours and hours — more hours than I even like thinking about — doing the music, and sometimes it all falls in place quickly. Even a few edits can take a long time to sound right musically, depending on how drastically you change a song. It's not hard to cut something to a beat, or to cut off a phrase, or move a phrase to a different place in the music. What is hard is to make the edited song sound decent musically! I don't want to offend the artists and/or record companies who are kind enough to let us use their music and/or property.

"When we get the music for a show, one of the first things we do is find out the time between the beats. We'll lay over all the music onto a \(\frac{4}\)-inch videocassette with SMPTE timecode. Then, I'll mark in and out times, using a CMX editing system, to the syncopated beat on the machine as music is rolling by. Most songs are 4/4, so a quarter-note is one beat. Instead of counting from one quarter-note to the next, I'll count between the eighth-notes, which are twice as fast as the quarter-beats, to see how many frames there are between these notes. Usually that'll remain constant throughout the piece.

"For most compositions that we use, it seems to turn out to be somewhere between eight and 10 frames [260 to 330 milliseconds] between the eighth-notes. If I only counted between quarter-notes, we wouldn't have enough flexibility in putting video to the music. Once I find what the magic number is, we'll try to utilize that as a reference to place the video shots all the way through the spot; it makes things considerably easier.

"For the *Hit List* episode we used a number of shots that were eight to 10 frames long. In most other types of editing, 10-frame shots are just too quick, but once a

Editor Duke Kullman (right) and promo producer Lew Goldstein discussing concepts and ideas for "Miami Vice" promo during off-line editing session.





PRODUCING
AUDIO
FOR NBC
ENTERTAINMENT
PROMOS

is satisfactorily completed, the engineer then begins to record the SOTs and effects submix on track #19. During this stage, the announce track and the completed music submix are being monitored, a technique that enables the mix engineer to use the overall sound to balance the SOTs and effects submix.

Now only the announce track is left to be mixed onto track #17, while the previous music and SOTs/effects submixes are being monitored. In this way, the engineer can ride the announce track, and change equalization between punch-ins, without having to concentrate on the other elements in the over-all balance. Once the announce submix is finished, the complete mix can be retrieved from a combination of these three tracks, by setting to zero their respective input channel faders. During layback, a group-assign fader is used to balance all three tracks for overall level to oneinch master VTR.

On-Air Audio Considerations

The finished promos for the day are simultaneously transferred to two composite reels, a procedure that frees up the individual video reels for future promo production, and also enables the videotape operators to satellite feed a continuous set of priority promos to NBC's New York headquarters. In addition, one of the composite reels is shipped immediately to New York, where it becomes the primary air copy. The satellite transmission is mainly used to deliver promos airing in the next 24 hours.

In both network centers, the composite reel is used to make a pair of duplicate two-inch video cartridge copies of each promotional spot. Audio on all cart dubs is recorded at a -3 dB level, referenced to the source video's line-up tone; this reduced level compensates for the difference in loudness between commercials and network programs. The promo carts are loaded, along with commercials and public service announcements. into two RCA TCR-100 videocart machines as they are schedules throughout the day. (Note: The system format for this machine is the two-inch, reel-to-reel quadraplex video standard, with one audio track, running at 15 ips.) Both copies of each promo are placed into the two cart machines, one serving as the on-air version, and the other as backup protection. The cart machines are then remote controlled for program air by a Control Data 636 computer located in Switching Central.

* * *

Audio production of NBC Entertainment Promos is as challenging as it is fast-paced. The process has to be efficient and streamlined, with little time for experimentation, in order for both sound crews to produce over 100 promotional spots a week. Yet, at the same time, there is a never-ending search for new techniques, new equipment, and new ideas to make future promos attract the attention of television viewers. With the advent of Stereo Television, it will be interesting to see and hear how each of the networks make use of this technology in their respective promotion departments.

In addition to those individuals already mentioned in the text and photographs, I would like to thank the following people for their assistance in the preparation of this article: Craig Curtis, Jim Keller, Al Kennedy, Peggy Keppel, Dave Klandrud, Rick Rettig, and Stowell Werden. I would also like to acknowledge the efforts of audio mixer Bud Stalker and editor Dave Dunlap, who make up the other half of the NBC PPS-2 production team — RO.

VIDEO MUSIC EDITING . . . continued —

rhythm is established between the music and the video, certain visuals can play very well in that length of time. This also means a *lot* of edits — we probably average between 25 to 35 edits in a 20-second spot."

"What's interesting is that a lot of times we put these short images in and they don't work until we see everything else around it," concedes producer Lew Goldstein. "For example, in the promo we cut for the *Miami Vice* episode *Hit List*, we had a guy with a sniper rifle looking through a scope for eight frames, then the next shot was a tight shot of the trigger. The video only works with both shots, because the action continued into the next shot and, logically, your mind processes the visual information. If you only saw the video of the guy with the rifle by itself, you're going to wonder, 'What was that?'

"Miami Vice" is a unique, stylized show. Not only does the cinematography set the mood, the musical score by Jan Hammer is also outstanding. Anthony Yerkovich and Michael Mann Productions had set the tone for this show. We capsulized the same style and pacing through our promotional spots, and portrayed the elements of Miami Vice by utilizing a kind of Music Video approach to tell a small story in 30 seconds or less, with quick video cuts to music, and only minimal announce copy; i.e., 'Miami Vice ... Friday!'

"For the series premiere promos we decided, as Duke has mentioned, to use as our theme Phil Collins' recording of 'In the Air Tonight.' We emphasized the theme with slick video images: two vice cops driving their black Daytona Ferrari convertible through the dark shadowed streets of Miami, with the wind blowing in their hair. When you think of darkness and people lurking in the shadows, evil and death immediately comes to mind. In this particular show, evil and death are prevalent throughout.

"Early research sampling of the Phil Collins' promo indicated that younger people in the 25- to 35-year-old age group were able to understand what the show was about from the short brief cuts contained in the promo. The research group knew the actors were cops; they knew there was lots of danger, intrigue, some sex, and lots of action. When combining these terrific visuals and great music, you end up with a very exciting promotional piece!"

CHICAGO NEVER SOUNDED SO GOOD!

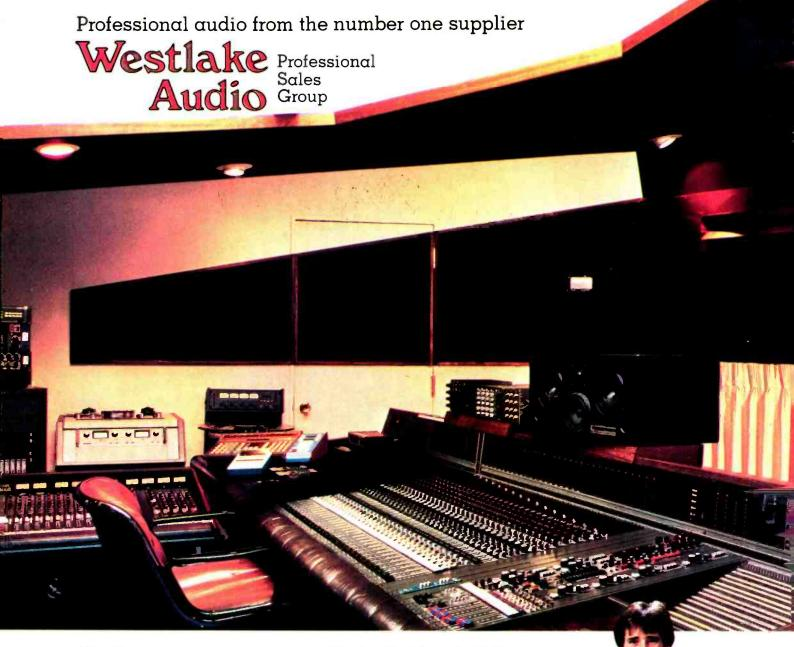


6 STUDIOS • NEVE NECAM • SSL • HARRISON AUTO SET
Q-LOCK AND BTX SYNCHRONIZER • LEXICON 224X W/LARC
48 TRACK RECORDING • VIDEO SWEETENING AND MIXING • SONY MCI 1" LAYBACK
NATIONWIDE SATELLITE RECORDING SERVICE (UPLINK & DOWNLINK)
COMPLETE SUPPORT SERVICES

STREETERVILLETHE SOURCE OF SOUND IN CHICAGO.



Streeterville Recording Studios • 161 E. Grand Avenue • Chicago, IL 60611 • (312) 644-1666



Sales:

Westlake's sales staff is ready to supply you with up-to-date information regarding new equipment, its features, availability and competitive prices.



Demonstration Facilities:

Unequaled in the industry are Westlake's demonstration facilities—from Audio/Video sweetening to demo production, broadcast to world class studio equipment.

Service:

Before and after the sale, Westlake's technical staff is at work to assure a professional interface of the equipment to your system. Our staff is familiar with all of the various technologies in use today.





FACILITY SPOTLIGHT: CENTURY III TELEPRODUCTIONS Designing and Equipping a New Audio-for-Video Post-Production and Sweetening Studio

by Vin Gizzi

entury III Teleproductions, currently New England's largest video production and post-production facility, contacted this writer in Fall of 1983 to discuss the design of a new audio-for-video suite. At that time, Century III was already one of the major East Coast video operations, and growing rapidly. It had become aware, as have many video companies, that audio mixing services beyond the capabilities of a typical video edit room increasingly are being requested by its clientele. While video editing has become more sophisticated, and user friendly, the lack of equally sophisticated sound completion capabilities has come to stand out more clearly as a distinct problem for many video post-production companies.

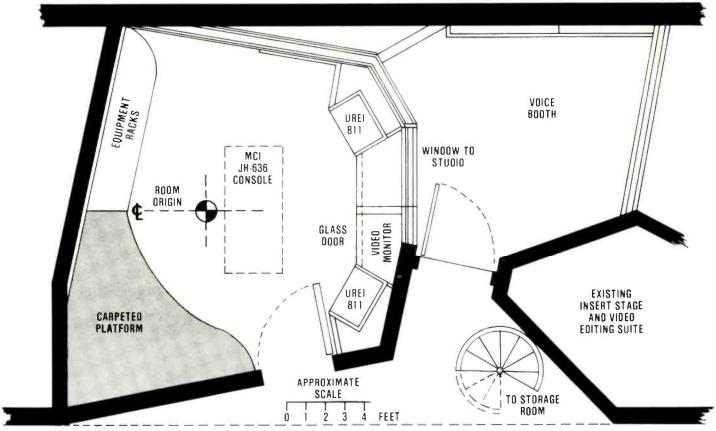
This article describes the design and equipping of Century III's recently completed Audio-Sweetening/Mix to Picture studio.

According to Century III president Ross Cibella, "We had been pioneers in many areas of the production and post-production business, and wanted to lead the way in audio as well. We were as much concerned with design as with equipment in this project, because we had to have a room quantitatively capable of very high-level work."

Defining that "high level of work" and deciding how it would be accomplished was the first order of business in the design process.

The type of sound work required in a facility is determined very much by the character of the company itself and, in that regard Century III has an interesting history. In 1977 a young. ambitious entrepreneur named Ross Cibella opened an audio studio in Boston that was geared toward the advertising market. Above and beyond running a successful company, he hoped to accomplish two things: to develop strong relationships with the people producing commercials; and to establish himself in the eyes of the local financial community as an adept businessman. He reasoned that if clients, investors, and bankers were impressed by the performance of his audio company. they would follow, and support him in a larger and more comprehensive video facility.

His instincts proved to be right, and in 1979 Cibella opened Century III



LAYOUT OF CENTURY III TELEPRODUCTIONS' NEW "AUDIO SWEETENING/MIX TO PICTURE" ROOM

Teleproductions. Starting with one video editing room and a staff of six, the facility grew very rapidly. Today Century III includes four video edit suites, two sound-mixing rooms, a film-to-tape transfer suite utilizing Bosch and Dubner equipment, and such special effects devices as the Quantel Paintbox and Ampex ADO. In addition, Century's facilities also are made available to corporate as well as commercial clients, through a new division whose orientation is more towards the sales and marketing presentation needs of larger organizations.

The company is active in shooting and completing television comercials, both on film and videotape. A popular and cost-effective hybrid is to shoot on 16mm and 35mm film, transfer the camera negative to tape, and then edit and release the commercial on video. Century III also turns out television entertainment programming, a recent example being *Healthbeat* for Metromedia.

Such a wide variety of work, and the lure of that new field called Music Video, indicated the necessity for a sound-mixing installation of considerable sophistication and flexibility.

Design Concepts

An audio-for-video mixing facility must satisfy several requirements that are not usually met in a single R-e/p 152 \square February 1985

audio control room. The audio monitoring system must be equal to that of a state-of-the-art recording studio. The reason for this is not only because any particular project may involve mixing or remixing a program destined for a "Hi-Fi" video release format (videodisc, Beta Hi-Fi, FM simulcast); virtually every project edited in the facility passes through the mix room for some form of correction or processing. As a result, such a room function as the final quality-control check for audio tracks. For this reason, it was considered important that the new room should comprise an extremely accurate monitoring environment, much like the situation required for disk mastering.

Mixing capabilities must also match those of a recording studio, since audio post sessions may involve the remixing of music multitrack tapes to picture. Consequently, the console must be equipped with comprehensive signal-routing capabilities to handle the elaborate "ping-ponging" and track layering used while building up elements for a video mix. Audio processing gear also must run the gamut — from digital reverb and effects devices, to notch filters and noise gates needed to clean up noisy dialog tracks.

Audio/video synchronization capabilities should also equal those provided in the video edit rooms since

clients often move directly from the edit room to a mix session, and expect equivalent performance. The mix session may also require the replacement and re-editing of a great deal of audio material to match video edits. It is not uncommon during a complicated video editing session to pass certain scenes through many recorded generations to accomplish a variety of optical effects. And while modern VTRs can maintain excellent quality and signal-to-noise, the re-recorded video signal, degradation of audio material during the transfer is a different story altogether.

Multiple audio generations become quite obvious even on Dolby-encoded one-inch videotape. It is common practice, therefore, to replace all or most of a program's audio track in a separate audio sweetening session, scheduled after the edit is complete. This procedure implies the use of an audio editing system that offers most of the features and flexibility found in a good video editing system.

Of course, the audio tape machines used in an audio-for-video mix room must be state-of-the-art to preserve quality during transfers, and allow noiseless and gapless punch-ins. The ability to punch-in or "pickup" on an audio track is an important feature to have available during a mix because usually it is impossible to mix an entire program in just one pass. It is

YOUR PRODUCTION DESERVES NEOTEK QUALITY

Modern broadcast production facilities have the same high demands for audio performance, flexibility, and sophisticated functions as do music recording studios. Broadcast oriented engineers also expect their own range of familiar features and the durability necessary to withstand the demands of the broadcast environment.

Now you can have the best of both worlds in the same console:
The NEOTEK Production console.

Designed with the circuits that make NEOTEK recording consoles the industry standard for sonic quality, they produce outstanding technical specifications:

Distortion below .005%
Bandwidth greater than 40kHz
Output Noise less than -96dB
Crosstalk less than -80dB

Combine this performance with features essential to the broadcast environment: mic/line input modules with live mic sensing and individually programmable studio/control room mute, automatic start pulses, and overpress cue; stereo line input modules with remote logic interface; and a master section with cue, solo, headphone amp, twelve stereo inputs, slate, oscillator, talkback, and a host of additional functions. Complete balancing, P & G faders, and high resolution meters are

and there is an extensive list of accessories and options including audio follows video interfaces.

standard, many frame formats are available.

NEOTEK manufactures console systems for recording, broadcast production, theater effects and sound renforcement. Each is built to individual order in the United States. Engineers at the factory are available to custom tailor a NEOTEK to your most demanding installation.

Choose NEOTEK

LET OTHERS COMPROMISE

NEOTEK

1154 West Belmont Avenue

Chicago, Illinois 60657 U.S.A. 312-929-6699

often impractical to mix more than a minute or so of program at a time, because of the number of adjustments and changes needed in an active or heavily edited scene.

Lastly, an audio-for-video mix room must be capable of accommodating fairy large groups of people (there are a lot more cooks involved in a television show or commercial than in a record project); all of them need to see and hear what's going on during the session.

Recording Equipment Selection


Century III's VP of audio, Rob Hill, had strong feelings about the production equipment needed for the new Mix to Picture room: "The equipment selected was based on projected trends in audio-for-video, and the advent of Stereo TV. We chose a [Sony] MCI JH-636 board with 32 inputs, and we're retrofitting every input with custom parametric equalizers from Troisi Engineering. These have a high-pass filter that is continuously variable from 31 Hz to 16 kHz — that's a big help in cleaning up location tracks."

Hill had been an engineer at Century III Audio, and later at Intermedia Studios, a Boston recording facility that Cibella purchased in 1978. Intermedia was also a success but, knowing that his future lay in the television business, Cibella sold it in 1983, bring in Hill over to Century III Teleproductions to run the new audio-

for-video department.

The final equipment package includes the JH-636 console with automation, Otari MTR-90 24-track, Studer A810 and Otari MX-5050 MkIII 1/4-inch stereo machines, the former with center-track timecode. A BTX Softouch SMPTE synchronizer runs all the audio transports, in addition to RCA 800 one-inch and Sony BVU-800 34-inch video machines, and remote Magna-Tech Model 636 35mm mag transport. Outboard equipment is extensive, featuring the now-common array of digital processors, including a Lexicon 200 reverb, 1200 Time Compressor, and Prime Time II, as well as a bank of compressors, limiters, and noise gates. Monitoring is via UREI 811 Time-Align loudspeakers and Auratone Sound Cubes, powered by Bryston 4B and Crown D75 amplification. A motorized Kloss Novabeam projection screen is available for lowering between the UREI monitor speakers.

"The Mix to Pix suite had to interface with five video edit suites, two stages, radio production and our duplicating center," Hill points out. "When you consider that interfacing includes audio, video, and control lines you get some idea of the complexity and scope of this project."



A space had already been designated for the audio suite, and Century III management decided to sacrifice some noise isolation in favor of retaining maximum floor space for the rooms. Very little music recording at high levels was planned for the studio, and the function and location of adjacent offices and facilities presented no leakage problems.

After examining the site, I decided that I could meet most of my design criteria for a control room by adding one new side wall that would produce left-right symmetry without eating up too much floor space. The existing walls were solidly constructed of two layers of gypsum on each side of twoby-six wood studs, and would be adequate for noise isolation and would be stiff enough to provide a foundation for the subsequent acoustic treatment. A new front wall was needed in the control room, in addition to extensive work in the studio area. Although the isolation requirements for neighboring rooms were relaxed somewhat, it was important that the mix room be isolated from mechanical noise generated by equipment elsewhere in the building.

The new audio suite, which is located on the second floor of the building, would lie directly beneath

— the Author — Vin Gizzi is a principal of Benchmark Associates, a New York City firm specializing in the design of technical facilities.

the 30-ton air conditioning units - all of Century III's rooftoop system. The units produce a great deal of noise, most of it low-frequency, and much of it was finding its way into the proposed building area. I specificed new spring mounts for all air-conditioning units which, combined with resilient couplings installed on each section of duct leaving or entering a unit, eliminated structure-borne noise problems. Acoustic noise was another matter, however, and an additional ceiling was needed in the mix suite to control it. In order to retain maximum headroom, new ceiling joists were resiliently hung from the existing structure, and faced with two layers of %-inch gypsum board.

Another troublesome source of noise proved to be the main electrical service panel for the building, which was located in the area intended for the voice studio. Since the relocation of hundreds of electrical cables was considered completely impractical, provisions had to be made to deal with the abundant 60 Hz hum radiating from the service boxes, while still allowing regular access to them. The solution was to close off as much of the service area as possible with a heavy wall. To effect the required sound isolation, doors made of a sandwich of chipboard and sheetrock were then fitted to the openings. The doors are hung from piano hinges along one side, and close against wood stops faced with neoprene seals.

Because of the limited depth available in the room, it was decided to lay out the control room with a client area located to the left of the mixing engineer, rather than in back of him. This layout resulted in a room similar to many recording studio control rooms, with tape machines being situated to the engineer's left, and outboard equipment behind him.

I knew immediately that, in order to fit all necessary elements into such a small space, it would be necessary to combine architectural, acoustic and mechanical functions in a complex way. Overhead polycyndrical diffusers in the mix room double as membrane absorbers, controlling the reverberation time of the room in the 100 to 200 Hz range. The diffusers also house low-voltage spotlights, mounted in small sealed cavities, that provide illumination at the console. The geometry and finish of the diffusers random-width oak boards with a high-gloss varnish - also provide a visual focus for the room's interior design.

A suspended ceiling panel over the room's central area conceal airconditioning ducts, and holds recessed lighting for the client area. The panel is faced top and bottom with two inches of Owens Corning 703 rigid fiberglass, covered with stretched fabric.

The overall acoustic design was aimed at keeping the amount of absorptive material to a minimum by placing it carefully. This was done for two reasons: the need to conserve every inch of space; and to keep the room as diffuse and live as possible. Most of the sound absorption material is located in the ceiling to eliminate disturbing overhead reflections originating from the monitor speaker positions. Ray diagrams were used to locate areas of the side walls that could be sources of early reflections at the mixing position; these are also covered with absorbent material. A small section of the rear wall is also treated to prevent flutter echoes between it and the control-room window.

The front wall features a large arched window divided functionally, but not visibly, in two; the left side looks conventionally into the studio, while the right side forms the face of a blacked-out cavity that holds the video monitor. The actual division of space happens behind the glass, so that no seam or mullion is visible from the front. If the recording studio is not in use and lights are off there, the observer sees only a large tinted

panel with the video monitor "floating" behind it.

The Acid Test

Thanks to the high level of craftsmanship practiced by Century III's own building crew, the operating staff considers that the project turned out beautifully. Sessions in the room have been described by clients as smooth and remarkably free from the usual start-up bugs. Synchronizing audio tape machines to remote VTRs and even remote film dubbers is now a routine procedure.

The facility has been very heavily booked since it opened, and it looks as if Century III's assessment of its market was correct. Client reaction has been very good, says Cibella. "We're especially pleased with the acoustic performance of the mix room. Mixes relate very well to the real world, which our clients consider very important. Clients also appreciate the quality of the product they're getting, and the speed with which it's produced.

"Of course the real measure of a room's success is in its popularity," he continues. "Mix to Picture is in use about 16 hours a day, which is terrific. But it's very gratifying to use — having tried to be relatively visionary in planning this room — to have our instincts proved out, not only about our marketplace, but also the design we thought would work for it."



Users already selected telcom c4 as the most suitable NR System for type C VTRs. The new telcom c4 units are now designed to improve the sound of type C VTRs. telcom c4 creates lower distortion from tape, better crosstalk attenuation, improved headroom plus a 25 dB gain in dynamic range. No line-up procedures, telcom c4 units for VTRs

Contact

Solway Inc., P.O. Box 7647, Hollywood, FL 33081 Phone (305) 962-8650, Telex 467257 are available for 1, 2 (stereo) and 3 channels, for simultaneous encode/decode and automatic switching.

Furthermore, telcom c4 is used in connection with ATRs, line and satellite transmission. Don't you also need super sound for stereo or copying?

Just contact us for further information.

Telecommunications
ANT Nachrichtentechnik GmbH
Lindener Str. 15 D-3340 Wolfenbüttel
Phone (05331) 83-0 Telex 95651 ant d

Authorized Desiers: Commercial Electronics Ltd., Vancouver, B.C., Everything Audio, Los Angeles; Hy James, Michigan; J.Mar Electronics Ltd., Toronto, Ontario; Martin Audio/Video Corp., New York, NY; Milam Audio, Illinois; Prol. Recording & Sound, Boston; Sound Genesis, San Francisco; Straight Wire Audio, Virginis; Valley Audio, Neshville

Hear it to believe it at NAB Booth "H" 2345. .

The Directory

R-e/p's Product Listing of TAPE MACHINES AND SYNCHRONIZERS

Even though the company's products are no longer being manufactured, listings are provided for Ampex Corporation and Soundstream, to provide suitable information for purchasers of used equipment.

A.C.E.S. U.S. Distributor: Mammoth Marketing P.O. Box 6493 Thousand Oaks, CA 91359 Phone: (805) 496-2969

TR-45

Tracks/Speeds: Four-track; 15 and 30 ips. Formats: Half-inch.

Frequency Response: 20 Hz to 20 kHz, ±3

Distortion: 0.8% (tape).

Signal-to-Noise Ratio: -62 dB A weighted. Wow and Flutter: 0.04% typical at 30 ips. Selected Standard Features: Switchable EQ; remote return to zero.

Price Range: \$6,450.

TR-24, TR-16

Tracks/Speeds: 16- and 24-track; 15 and 30

Formats: Two-inch.

Frequency Response: 44 Hz to 18 kHz, +1.5

dB/-1 dB (record/play).

Distortion: 0.8% (tape) at 320 nWb/m. Signal-to-Noise Ratio: -64 dB average; 60

dB A weighted.

Wow and Flutter: 15 ips = 0.06% maximum; 30 ips = 0.04% maximum DIN weighted.

Selected Standard Features: Remote standard, nine-memory auto locator optional; EQ switching follows tape speeds. Price Range: TR-16: \$14,950; TR-24: \$18,950; (Remote Auto Locator: \$1,000).

TR-25, TR-225

Tracks/Speeds: Two-track; 15 and 30 ips. Formats: Quarter-inch and half-inch. Frequency Response: 20 Hz to 20 kHz, ±1.5 dB (record/play).

Distortion: 0.8% (tape).

Signal-to-Noise Ratio: O.O3% typical at 30

Wow and Flutter: 15 ips = 0.06% maximum; 30 ips = 0.04% maximum DIN weighted. Selected Standard Features: Auto-switch-

ing EQ; remote zero return.

Price Range: \$4,900.

1610, 1610/8

Tracks/Speeds: Eight- and 16-track; 15 and

Formats: One-inch.

Frequency Response: 45 Hz to 21 kHz, +2

Distortion: 0.8% (Tape).

Signal-to-Noise Ratio: -64 dB at 15 ips; -69

dB at 30 ips.

Wow and Flutter: 0.05% at 30 ips.

Selected Standard Features: Nine-memory Autolocator; auto switching EQ.

Price Range: 1610: \$11,950 including locator remote; 1610/8: \$9,950 including locator remote.

TR-532

Tracks/Speeds: Eight-, 16-, 24-track

Formats: One- and two-inch. R-e/p 156 □ February 1985

Frequency Response: 30 Hz to 20 kHz, +1 dB/-3 dB at 15 ips (record/play); 50 Hz to 20 kHz, +1/-3 dB at 30 ips.

Distortion: 0.8% (Tape).

Signal-to-Noise Ratio: -63 dB at 30 ips A

weighted (24-track). Wow and Flutter: 0.04% weighted.

Selected Standard Features: ATC 35 memory locator.

Price Range: TR-24: \$39,550; TR-16:

\$29,200; TR-8: \$25,950.

AKAI U.S. Distributor: IMC 1316 E Lancaster Fort Worth TX 76102 Phone: (817) 336-5114

MG1212

Tracks/Speeds: 12 audio plus two datacontrol

Formats: Custom half-inch cassette.

Frequency Response: 50 Hz to 20 kHz, ±3

Distortion: 0.5% 0 dB, 1 kHz; -3% +12 dB, 1

Signal-to-Noise Ratio: -94 dB (NAB auto),

reference 3% THD at 315 Hz. Wow and Flutter: 0.03% WRMS.

Selected Standard Features: Built-in 12channel mixer; digital bussing; auto punch in/out; auto mute; auto location; dbx noise reduction.

Price Range: \$6,995.

AMPEX CORPORATION 401 Broadway Redwood City, CA 94063

Phone: (415) 367-2011

ATR-116/124

Tracks/Speeds: Eight-, 16-, 24-track; 7½, 15 and 30 ips.

Formats: One- and two-inch.

Frequency Response: Operating level 370 nWb/m using Ampex 456 tape. At 30 ips: ±2 dB, 40 Hz to 30 kHz; at 15 ips: 25 Hz to 20 kHz.

Distortion: (Applies to overall record/reproduce distortion, reference 370 nWb/m.) Even-order distortion is less than 0.1% at 1 kHz; third harmonic distortion at 1 kHz less than 0.3%; SMPTE IM distortion less than 4% of 740 nWb/m for NAB equalization; less that 3% at 740 nWb/m for IEC/AES equalizations.

Signal-to-Noise Ratio: Unweighted. 16track: at 30 ips, -72 dB; at 15 ips NAB, -69 dB. 24-track: at 30 ips, -69 dB; at 15 ips NAB. -66 dB.

Wow and Flutter: Unweighted. 30 ips NAB

0.03% RMS; at 15 ips 0.04%.

Selected Standard Features: Single point search-to-cue; variable speed shuttle, monitor memory function; four switchable EQs: 16-inch reel capacity; variable speed operation; auto-bias (optional). Price Range: Not applicable.

ATR-100

Tracks/Speeds: Full-, two-, and four-track; 3¼ to 30 ips.

Formats: Quarter- and half-inch.

Frequency Response: Operating level 370 nWb/m using Ampex 456 tape: ±2dB, at 30 ips, 35 Hz to 28 kHz; at 15 ips, 20 Hz to 20 kHz.

Distortion: (Applies to overall record/reproduce distortion.) Even-order distortion 1 kHz at 370 nWb/m is less than 0.1%; third harmonic distortion at 1 kHz less than 0.3% at 370 nW/m; SMPTE IM distortion less than 1% at 370 nWb/m.

Signal-to-Noise Ratio: Unweighted. Fulltrack: at 30 ips -77 dB; 15 ips NAB -73 dB. Two- and four-track 30 ips: -72 dB; at 15 ips NAB -69 dB.

Wow and Flutter: NAB RMS unweighted 30 ips 0.03%; at 15 ips 0.04%.

Selected Standard Features: Optional version for disk mastering; half-inch, twotrack mastering operation (option); multior single-point search-to-cue (option); variable speed operation; selectable fourspeed operation; 14-inch reel capacity; rack mountable.

Price Range: Not applicable.

ATR-800

Tracks/Speeds: Full-, two-, and four-track; 7½, 15 and 30 ips.

Formats: Quarter-inch and half-inch.

Frequency Response: Operating level 370 nWb/m using Ampex 456 tape, ±2 dB; at 30 ips: 50 Hz to 24 kHz; at 15 ips: 30 Hz to 20 kHz.

Distortion: Record/repro: Even-order distortion 1 kHz at 1,040 nWb/m is less than 0.2%; third harmonic distortion at 1 kHz less than 0.3% at 370 nWb/m; SMPTE IM distortion less than 1.5% at 370 nWb/m.

Signal-to-Noise Ratio: Unweighted. Fulltrack: 30 ips: -73 dB; 15 ips NAB: -70 dB. Two- and four-track 30 ips: -68 dB; 15 ips: -66 dB.

Wow and Flutter: Unweighted: 30 ips NAB RMS 0.03%; at 15 ips 0.04%.

Selected Standard Features: Single point search-to-cue; variable speed shuttle, monitor memory function; four switchable EQs; 16-inch reel capacity; variable speed operation; auto-bias (optional).

Price Range: Not applicable.

COMPUSONICS 323 Acoma St. Denver, CO 80223 Phone: (303) 698-0060

DSP-2002

Tracks/Speeds: Two-track; digital recording/editing system.

Formats: Hard-disk based; 48 kHz sam-

The RPG™ Acoustical Diffusor







Acorn Sound Recorders

There has always existed a need in architectural acoustics for an attractive, modular surface treatment which would efficiently diffuse, i.e. uniformly distribute rather than absorb or attenuate, the acoustical energy in an enclosed space. RPG Diffusor Systems has recognized this need and pioneered the development of the RPG Acoustical Diffusor, which provides a highly diffusing surface that efficiently backscatters sound over a broad range of frequencies, with uniform wide-angle coverage. These desirable diffusive properties cannot be obtained to the same degree with conventional surface treatments, which employ geometrically irregular shapes, polycylindrical columns an/or alternating reflecting and absorbing panels. Many years of theoretical research and development, experimental testing and psychoacoustical evaluation have verified the effectiveness of the RPG Diffusor System. RPG Acoustical Diffusors consist of a series of wells of different depths, based on quadratic residue sequences, and are constructed from hand-rubbed lacquered hardwood and anodized aluminum for a truly handsome appearance.

The RPG Diffusor represents an acoustical design component which was formerly unavailable. Architectural acoustic designers now have at their disposal all of the required acoustical ingredients (absorption, reflection and diffusion), for exemplary and reproducible room design. Virtually any critical listening or performance environment can be enhanced by appropriate use of the RPG Acoustical Diffusor.

- Auditoriums
- Rehearsal Spaces
- Churches
- Orchestral/Choir Shells
- Theaters
- Concert Halls
- Mobile Studios

- Recording/Broadcast Control Rooms
- Disc Mastering Control Rooms
- Audio/Video Recording Studios
 Film Mix/Editing Control Rooms
 - Exhibit Demo Rooms
 - Acoustical Ceiling Systems

Below we have listed a few of the growing number of users who have joined the RPG Diffusor System:

ACORN SOUND RECORDERS Hendersonville, TN ASTORIA MUSIC New York, NY CHICAGO RECORDING CO. Chicago, IL

MASTERMIX Nashville, TN NEW AGE SIGHT AND SOUND Atlanta, GA OTIS CONNER PRODUCTIONS Dallas, TX RCA DIGITAL EDITING SUITE New York, NY SIGMA SOUND New York, NY JIMMY SWAGGART WORSHIP CENTER Baton Rouge, LA TELE-IMAGE Las Colinas, TX TRC STUDIOS Indianapolis, IN WFMT RADIO Chicago, IL

All $2' \times 4'$ modular models are now in stock. For more information write or call:

RPG DIFFUSOR SYSTEMS, INC. 12003 Wimbleton Street Largo, Maryland 20772 301-249-5647

RPGTM is a registered trademark of RPG Diffusor Systems, Inc.



The Directory

pling frequency.

Frequency Response: 0 Hz to 20 kHz. Distortion: Less than 0.01% third harmonic

at 1 kHz 10 V peak to peak.

Signal-to-Noise Ratio: Better than -90 dB. Wow and Flutter: "Ummeasurable."

Selected Standard Features: Computer audio console; recording and signal processing, and SMPTE timecode interface, editing facilities; menu-driven software environment; stereo/mono audio under software control; random access and playback in programmable sequence (no tape rewind or cueing); optional data reduction for increased storage.

Price Range: \$34,000.

dbx, INCORPORATED 71 Chappel Street Newton MA 02195 Phone: (617) 964-3210

Model 700

Tracks: Two-track, stereo.

Formats: NTSC standard video format on half-inch VHS or ¾-inch U-Matic; Companded Predictive Delta Modulation.

Frequency Response: (Sinewave or pink noise, 100 millivolts input, reference record position) 20 Hz to 20 kHz, ±0.5 dB.

Distortion: Total harmonic distortion 1 volt input, 1 kHz: less than 0.05%.

Signal-to-Noise Ratio: Dyamnic range (maximum RMS signal at 1 kHz to A-weighted noise, 20 Hz to 20 kHz: 110 dB, typical.

Wow and Flutter: Less than 0.01% unweighted; less that 0.006% weighted RMS.

Selected Standard Features: Microphone gain selectable from 20 to 60 dB; input gain control; pre- and post-clip LEDs indicate overload before or after gain adjustment on each channel; main output signal switch selectable between digital decoder and VCR analog audio output (analog scratch track synced to the digitized signal); switch-selectable meter for each channel; headphone jack with volume control; plus video lock, LED standby, LED video unlock, and error correct LED. Price Range: \$4,600.

FOSTEX CORPORATION 15431 Blackburn Avenue Norwalk, CA 90650 Phone: (213) 921-1112

Model 250

Tracks/Speeds: Four-track; 1% and 3¾ ips; built-in mixer.

Formats: Compact cassette.

Frequency Response: 20 Hz to 18 kHz (40 Hz to 14 kHz, +2 dB/-3 dB at 0VU).

Distortion: Mixer section: better than 0.05% at 1 kHz nominal level; Recorder section: 1.5% at 315 Hz, 0VU overall.

Signal-to-Noise Ratio: Mixer overall -75 dB weighted; recorder -71 dB weighted with built-in Dolby C.

Wow and Flutter: 0.07 weighted peak (IEC/ANSI).

Selected Standard Features: Four input,

four-track portable studio. Price Range: \$1,300.

Model A-2

Tracks/Speeds: Two-track; 7½ and 15 ips. Formats: Quarter-inch.

Frequency Response: 40 Hz to 22 kHz, ±3 dB at 15 ips; 40 Hz to 20 kHz, ±3 dB at 7½ ips NAB equalization.

Distortion: THD less than 1% at 1 kHz 0VU. Signal-to-Noise Ratio: -63 dB at both speeds, referenced to 1 kHz, 3% THD level. Wow and Flutter: ±0.06% peak (IEC/ANSI) weighted at 15 ips, 0.10% peak (IEC/ANSI) at 7½ ips.

Selected Standard Features: Port for auto switching of noise reduction; fully remotable.

Price Range: \$850.

Model A-4

Tracks/Speeds: Four-track; 7½ and 15 ips.

Formats: Quarter-inch.

Frequency Response: 40 Hz to 22 kHz, ±3 dB at 15 ips; 40 Hz to 20 kHz, ±3 dB at 7½ ips NAB equalization.

Distortion: THD less than 1% at 1 kHz 0VU.



Signal-to-Noise Ratio: -63 dB at 15 ips, and -60 dB at 7½ ips referenced to 1 kHz, 3% THD level.

Wow and Flutter: ±0.06% peak (IEC/ANSI) weighted at 15 ips, 0.10%; peak (IEC/ANSI) at 7½ ips.

Selected Standard Features: Noise reduction can be auto switched using rear port; full IC logic transport.

Price Range: \$1,450.

Model A-8/A-8LR Tracks/Speeds: Eight-track; 15 ips. Formats: Quarter-inch.



Frequency Response: 45 Hz to 18 kHz, ±3 dB.

Distortion: THD less than 1% at 1 kHz 0VU.

Signal-to-Noise Ratio: -7 dB weighted, referenced to 1 kHz, 3% THD level.

Wow and Flutter: ±0.06% peak (IEC/ANSI) weighted.

Selected Standard Features: IC logic servocontrol transport fully remotable; threemotor transport with DC servo capstan; integral Dolby C noise reduction; auto sync switching.

Price Range: A-8: (records four tracks at a time) \$2,000; A-8LR: (records eight tracks simultaneously) \$2,500.

Model B-16 Tracks/Speeds: 16-track; 15 ips.

Formats: Half-inch.



Frequency Response: 40 Hz to 18 kHz, ±3 dR

Distortion: THD 1% at 1 kHz.

Signal-to-Noise Ratio: -80 dB weighted, -60 dB unweighted with built-in Dolby C. Wow and Flutter: ±0.05% peak (IEC/ANSI) weighted.

Selected Standard Features: SMPTE ready; integrated Dolby C; real-time counter; IC logic transport; available with half-inch eight-track playback and 30 ips speed. Price Range: B-16: \$5,900; B-16D: \$6,800.

Model B-16DM

Tracks/Speeds: 16-track; 15 ips.

Formats: Half-inch.

Frequency Response: 40 Hz to 18 kHz, ±3

Distortion: THD 1% at 1 kHz.

Signal-to-Noise Ratio: -80 dB weighted, -60 dB unweighted with built in Dolby C. Wow and Flutter: ±0.05% peak (IEC/ANSI) weighted.

Selected Standard Features: Direct-drive, PLL capstan motor; integrated Dolby C; synchronizer ready; real-time tape counter; three-head machine; 16 independent channels of monitoring; remote including headphone amplifier.

Price Range: \$9,600

JVC COMPANY OF AMERICA 41 Slater Drive Elmwood Park, NJ 07407 Phone: (210) 794-3900

VP-900

Tracks: Two-track; PCM digital processor Formats: Three-quarter or half-inch videotape.

Frequency Response: 10 Hz to 20 kHz, ±0.5 dB

Distortion: Less than 0.02% at 1 kHz, 19 dBm output.

Signal-to-Noise Ratio: Better than -90 dB. Wow and Flutter: "Below measurable limits."

R-e/p 158 □ February 1985

Price Range: \$20,400.

LYREC U.S. Distribution: Mammoth Marketing P.O. Box 6493 Thousand Oaks, CA 91359 Phone: (805) 496-2969

TR-55

Tracks/Speeds: Two- and four-track; 15 and 30 ips.

Formats: Quarter- and half-inch.

Frequency Response: 30 Hz to 19 kHz, ±2

dB at 15 ips (record/play). Distortion: 0.8% (tape).

Signal-to-Noise Ratio: -68 cB A weighted at 15 ips.

Wow and Flutter: 0.04% maximum RMS weighted.

Price Range: TR-55 2/2 half-inch stereo two-track \$11,350; TR-55 2/2.5 quarterinch stereo two-track \$7,950; TR-55 4/5 half-inch four-track TBA.

TR 532

Tapes/Speeds: Eight-, 16-, and 24-tracks; 15 and 30 ips.

Formats: One- and two-inch.

Frequency Response: 30 Hz to 20 kHz, +1 dB/-3 dB at 15 ips; 50 Hz to 20 kHz, +1 dB/-3 dB at 30 ips.

Distortion: 0.8% (tape).

Signal-to-Noise Ratio: -63 dB, A weighted

at 30 ips, 24-track.

Wow and Flutter: 0.4% weighted. Selected Standard Features: ATC 35

memory locator.

Price Range: TR-24: \$39,000; TR-16: \$29,200; TR-8: \$25,950

MITSUBISHI ELECTRIC CORPORATION

U.S. Distributor: Digital **Entertainment Corporation** 87 Sand Pit Road Danbury, CT 06810 Phone: (203) 743-0000

Mitsubishi X-800

Tracks/Speeds: 32 tracks; 30 ips.

Formats: One-inch.

Frequency Response: 20 Hz to 20 kHz, ±1 dB; 50 Hz to 20 kHz, +1 dB/-0.5 dB.



Distortion: Less than 0.05% Signal-to-Noise Ratio: Better than -90 dB. Selected Stadard Features: Full autolocate unit including: operation by int/ext SMPTE code or TACH; memory for up to 99 takes times/events; memory for fourchannel groups; memory for four channel setups; variable operation of ±10%; automatic punch-in and -out; 99 take time memories; search-to-zero; search stop; search play; "auto-mark" memory; 9.6 kHz SMPTE input; digital ping-pong panel; and razor editing.

Price Range: List \$170,000.

Mitsubishi X-80

Tracks/Speeds: Stereo 15 ips, digital mastering machine.

Formats: Quarter-inch.

Frequency Response: 20 Hz to 20 kHz, ± 1 dB; 50 Hz to 20 kHz, +1 dB/-0.5 dB.

Distortion: Less than 0.05%.

Signal-to-Noise Ratio: Better than -90 dB. Wow and Flutter: "Immeasurably low." Selected Standard Features: Cut and splice

editing; error-correction; VU and peak metering; synchronizable with DEC VCO (option); analog cue track; SMPTE channel; monitor outputs; XLR input/output; remote autolocater unit (option); portable console configuration (with studio-cart option); varispeed.

Price Range: List \$27,000.

NAGRA MAGNETIC RECORDERS, INC. 1147 North Vine Street Hollywood, CA 90036 Phone: (213) 469-6391

IV-STC

Tracks/Speeds: Two audio and one SMPTE

SPEND MORE TIME MAKING:

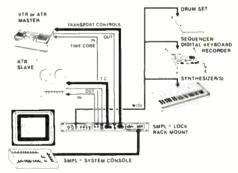
MUSIC FOR AUDIO MUSIC FOR VIDEO MUSIC FOR FILM MUSIC FOR MONEY! SMPI T.M.

Get the most complete synchronizer system on the market today! You'll spend more time making music while the SMPL System's 10 point autolocator quickly locates audio, video and MIDI tracks and synchronizes audio/audio, audio/video, MIDI/time code.

SMPL supports all North American and European video and film formats.

Automatic punch in and punch out, time code metronome, recorder remote control and many more user friendly production tools are at your fingertips.

And, all this costs a lot less than you ever imagined.



E CEL LES



option...at your local music or pro audio dealer.

P.O. Box 14467 • 1020 W. Wilshire Blvd. • Okla. City. OK 73113 • (405) 842-0680

February 1985 □ R-e/p 159

The Directory

timecode.

Formats: Quarter-inch.

Frequency Response: 30 Hz to 20 kHz, ± 1

dB.

Distortion: At MPL below 1% third harmonic



Signal-to-Noise Ratio: -74 dB at 15 ips NAGRAMASTER; -71 dB at 7½ ips NAB. Wow and Flutter: ± 0.05% at 15 ips. Selected Standard Features: Center-track SMPTE/EBU timecode. Price Range: \$7,932.

OTARI CORPORATION 2 Davis Drive Belmont, CA 94002 Phone: (415) 592-8311

MTR-10, -12

Tracks/Speeds: Two- and four-track; 3¾ to 30 ips.

Formats: Quarter- and half-inch.

Frequency Response: 18 Hz to 27 kHz, +5 dB/-2 dB at 15 ips.



Distortion: Less than 0.15% 1 kHz referenced at 250 nWb/m.

Signal-to-Noise Ratio: -73 dB, 3% third harmonic noise floor, 18 Hz to 30 kHz unweighted.

Wow and Flutter: Less than 0.04% DIN 45507.

Selected Standard Features: Microprocessor controlled transport; selectable calibration; full-function auto locate and remote available; optional MTR-10/12 quarter-inch, center-track head module for SMPTE/EBU tracking; MTR-12 handles 12-inch reels, and is optimized for 15/30 ips

speeds.

Price Range: MTR-10-2: \$6,450: MTR-10-4: \$8,450; MTR-12-2: \$6,800; MTR-12-4: \$8,800.

MTR-20

Tracks/Speeds: Two- and four-track; 3¾ to 30 ips.

Formats: Quarter- and half-inch.

Frequency Response: 35 Hz to 28 kHz, ± 2 dB at 30 ins

Distortion: 0.2% 1 kHz referenced at 250 nWb/m.

Signal-to-Noise Ratio: -75 dB 3% third harmonic noise floor, 18 Hz to 30 kHz unweighted.

Wow and Flutter: 0.03% 30 ips NAB unweighted.



Selected Standard Features: Auto alignment; four programmable speed/EQ combinations; R\$-232/422 port (option); extensive programmable functions; optional center-track SMPTE timecode. Price Range: \$11,000 to \$13,000.

MTR-90

Tracks/Speeds: Eight-, 16-, and 24-track; 15 and 30 ips.

Formats: One- and two-inch.

Frequency Response: 20 Hz to 20 kHz, +1.5 dB/-2 dB at 15 ips.

Distortion: Less than 0.015% 1 kHz referenced at 250 nWb/m.



Signal-to-Noise Ratio: -74 dB at 30 ips, 3% third harmonic noise floor, 18 Hz to 30 kHz unweighted.

Wow and Flutter: Less than 0.04% DIN 45507.

Selected Standard Features: Pinch-roller-less PLL capstan/microprocessor controlled servo DC transport; RS-232 interface; transformerless input/output.

Price Range: 24-channel: \$38,950; 16 channel: \$27,000; Eight-channel: \$21,950; 16/24 (prewired for 24): \$31,650.

MX5050B-II

Tracks/Speeds: Two-track; 7½, 15 and 30 ips.

Formats: Quarter-inch.

Frequency Response: 30 Hz to 20 kHz, \pm 2 dB at 15 ips.

Distortion: Less than 0.05% 1 kHz referenced at 250 nWb/m.

Signal-to-Noise Ratio: -72 dB at 30 ips, 3% third harmonic noise floor, 30 Hz to 18 kHz unweighted.

Wow and Flutter: Less than 0.04% NAB weighted.

Selected Standard Features: Transformerless balanced; +4 or -10 dBu operating level; microprocessor controlled real-time counter; three speeds with switchable pairs.

Price Range: \$2,295 (also available in full-track and quarter-track formats).

MX5050BQ-II

Tracks/Speeds: Four-track; 7½ and 15 ips. Formats: Quarter-inch.

Frequency Response: 30 Hz to 20 kHz, \pm 2 dB at 15 ips.

Distortion: Less than 0.07% 1 kHz referenced at 1 kHz 250 nWb/m.

Signal-to-Noise Ratio: -66 dB 3% third harmonic noise floor, 30 Hz to 18 kHz unweighted.

Wow and Flutter: Less than 0.04% NAB weighted.



Selected Standard Features: Mike/line mixing; selectable headphone monitoring; microprocessor-controlled counter-LED display.

Price Range: \$2,295.

MX5050 MARKIII-8

Tracks/Speeds: Eight-track; 7½ and 15 ips. Formats: Half-inch.



Frequency Response: 40 Hz to 25 kHz, ±2 dB at 15 ips.

Distortion: Less than 0.07% 1 kHz referenced at 250 nWb/m.

Signal-to-Noise Ratio: -68 dB at 30 ips, 3% third harmonic noise floor, 18 Hz to 30 kHz

unweighted.

Wow and Flutter: Less than 0.06% NAB weighted.

Selected Standard Features: Exterior oscillator input; dump edit; cue mode; CB-116 Autolocator and CB-110 remote controller available; also available in four-track, halfinch and two-track, quarter-inch versions. Price Range: \$5,295; CB116: \$695; CB110: \$650 (four-track: \$3,895; two-track: \$2,795).

MX-70

Tracks/Speeds: Eight- and 16-tracks; 71/2,

15, and 30 ips.

Formats: One-inch (half-inch optional.) Frequency Response: 55 Hz to 22 kHz, ± 2 dB at 15 ips



Distortion: Less than 0.2% referenced at 1 kHz at 250 nWb/m.

Signal-to-Noise Ratio: -68 dB one-inch 16track; -72 dB one-inch eight-track. Wow and Flutter: Less than 0.04% DIN

Selected Standard Features: Four models: one-inch 16-track; one-inch eight-track; one-inch eight-track prewired for 16 tracks; any of three models convertible to half-inch eight-track.

Price Range: One-inch 16-track \$14,950; eight-track (prewired for 16-tracks) \$13,500; one-inch eight-track \$12,000.

L.I. SCULLY 138 Hurd Street Bridgeport, CT 06644 Phone: (203) 368-2332

LJ-12

Tracks/Speeds: Two- or four-track; 3¾, 7½, 15, and 30 ips.

Formats: Quarter- or half-inch.

Frequency Response: 40 Hz to 12 kHz, ±1.5 dB at 3¾ ips; 35 Hz to 18 kHz, ±1.5 dB at 7½ ips; 30 Hz to 22 kHz, ±1.5 dB at 15 ips; 40 Hz to 28 kHz, ±1.5 dB at 30 ips.

Distortion: Less than 1% THD at 250 nWb/m at 15 ips.

Signal-to-Noise Ratio: -68 dB at 15 ips, unweighted 30 Hz to 18 kHz reference 510

Wow and Flutter: Less than 0.04% at 15 ips (DIN 45507 weighted).

Selected Standard Features: Four speed, microprocessor controlled.

Price Range: \$7,000+

SONY PROFESSIONAL **PRODUCTS COMPANY**

Sony Drive Park Ridge, NJ 07656 Phone: (201) 930-1000

MCI/JH-24 Tracks/Speeds: Eight-, 16-, and 24-track; 15 and 30 ips.

Formats: One- and two-inch.

Frequency Response: 30 ips AES 36 Hz to 26 kHz, +1.5 dB/-3 dB; 15 ips NAB 30 Hz to 26 kHz, +1.5/-2 dB.



Distortion: Reference fluxivity 510 nWb/m 1kHz: fundamental third harmonic distortion: 30 ips AES less than 0.35%; 15 ips NAB less than 0.5%

Signal-to-Noise Ratio: Reference 510 nWb/m unweighted 20 Hz to 20 kHz: 30 ips AES -67 dB; 15 ips NAB -63 dB.

Wow and Flutter: 15 ips less than 0.04% DIN 45507 weighted; 30 ips less than 0.03% DIN 45507 weighted.

Selected Standard Features: Full function remote control.

Price Range: Eight-track: \$17,000; 16track: \$22,685; 24-track: \$33,729.

MCI/JH-110C-8

Tracks/Speeds: Eight-track; 71/2, 15, and 30

Formats: One-inch.

Frequency Response: 30 ips AES 40 Hz to 28 kHz, +0.75 dB/-2 dB; 15 ips NAB 30 Hz to 24 kHz, +0.75/-2 dB; record/reproduce 71/2 ips NAB 30 Hz to 20 kHz, +0.75 dB/-2 dB. Distortion: Reference fluxivity 510 nWb/m 1kHz fundamental third harmonic distortion: 30 ips AES less than 0.35%; 15 ips NAB less than 0.52%; 71/2 ips NAB less than 1.6%. Signal-to-Noise Ratio: Reference 510 nWb/m unweighted 20 Hz to 20 kHz: 30 ips AES-66 dB; 15 ips NAB-64 dB; 71/2 ips NAB

Wow and Flutter: 7½ less than 0.03% DIN 45507 weighted; 15 ips less than 0.20% DIN 45507 weighted; 30 ips less than 0.15% DIN 45507 weighted.



Selected Standard Features: Full function remote control, 10 memory autolocator included.

Price Range: \$11,470.



MCI/JH-110C-2

Track/Speeds: Two-track: 3¾, 7½, 15 and 30

Formats: Quarter-inch.

Frequency Response: 30 ips AES 40 Hz to 28 kHz, +0.75 dB/-2 dB; 15 ips NAB 30 Hz to 24 kHz, +0.75/-2 dB; record/reproduce 71/2 ips NAB 30 Hz to 20 kHz, +0.75 dB/1.5 dB. Distortion: Reference fluxivity 510 nWb/m 1kHz fundamental third harmonic distortion: 30 ips AES less than 0.35%; 15 ips NAB less than 0.52%; 71/2 ips NAB less than 1.6%.



Signal-to-Noise Ratio: Reference 510 nWb/m unweighted 20 Hz to 20 kHz: 30 ips AES -66 dB; 15 ips NAB -64 dB; 71/2 ips NAB

-63.

Wow and Flutter: 7½ less than 0.03% DIN 45507 weighted; 15 ips less than 0.20% DIN 45507 weighted; 30 ips less than 0.15% DIN 45507 weighted.

Selected Standard Features: All DC transport; built-in autolocator.

Price Range: \$5,400.

PCM-3324

Tracks/Speeds: 24-track, PCM DASH-

format.

Formats: Half-inch; 15 ips.

Frequency Response: 20 Hz to 20 kHz, +0.5

dB/-1 dB.

Distortion: Less than 0.05%.

Signal-to-Noise Ratio: Better than -90 dB. Wow and Flutter: "Undetectable."

Selected Standard Features: Complies with DASH format, switchable 48 kHz and 44.1 kHz sampling frequencies; autolocate at any cue point.

PRICE RANGE: \$133,600.

PCM-3102

Tracks/Speeds: Two-track, PCM DASH-

format.

Formats: Quarter-inch.

Frequency Response: 20 Hz to 20 kHz.

Distortion: Less than 0.05%.

Signal-to-Noise Ratio: Better than -90 dB. Wow and Flutter: Equal to crystal accuracy

Selected Standard Features: Switchable 44.1 and 48 kHz sampling frequencies; built-in timecode generator. Price Range: "Call for price."

PCM-1610

Tracks/Speeds: Two-track, PCM digital

processor.

Formats: U-Matic digital audio recording

Frequency Response: 20 Hz to 20 kHz.



Distortion: Less than 0.05%.

Signal-to-Noise Ratio: Better than -90 dB. Wow and Flutter: "Undetectable."

Selected Standard Features: Instant VTR interfacing; synchronized operation; digital editing; built-in SMPTE timecode generator.

Price Range: \$25,000.

SOUNDCRAFT ELECTRONICS 1517 20th Street Santa Monica, CA 90404

Phone: (213) 453-4591

Series 20

Tracks/Speeds: Two-track; 15 and 30 ips. Formats: Quarter- and half-inch. Frequency Response: 50 Hz to 24 kHz, ±1 dB at 30 ips; 30 Hz to 20 kHz, ±1 dB at 15 ips. Distortion: 0.08% at 0VU.



Signal-to-Noise Ratio: -66.5 dB at 15 ips; -69 dB at 30 ips referenced at 510 nWb/m. Wow and Flutter: 0.04% DIN.

Selected Standard Features: Microprocessor control; programmable audio.

Price Range: \$6,500 to \$7,600.

SCM-760 MkIII

Tracks/Speeds: 16- and 24-track; 15 and 30

Formats: Two-inch.

Frequency Response: ±2 dB, 40 Hz to 20 kHz at 15 ips; ±2 dB, 50 Hz to 24 kHz at 30

Distortion: 0.08% at 0VU.

Signal-to-Noise Ratio: -63 dB replay; -64 dB sync with transformer.

Wow and Flutter: 0.04% DIN.

Selected Standard Features: Noise reduc-



Whether it's a solo instrument or a complex mix, the AN-1 Stereo Simulator will do amazing things to your sound!

- · Restores natural timbre of acoustic instruments - adds warmth and reality to synthesized ones.
- . Simulates the sound of a spaced pair of microphones without loss of mono compatibility.
- · Adds "air" and "definition" to mix. reducing the need for equalization.
- · Completely mono-compatible no fade outs or phase problems.
- Simulates space without reverberation by using random, non-recursive filter techniques.
- Variable width control allows "spread" and "size" of image to match sound.

Hear why we say the AN-1 is the best sound modifier in the business.

Get a free demo tape by contacting your dealer or Studio Technologies, Inc. 7250 North Cicero Avenue Lincolnwood, IL 60646 312/676-9177





tor: frequency or voltage external reference capstan PLL motor

Price Range: \$17,950 to \$24,950.

SOUNDSTREAM 2505 Parley's Way Salt Lake City, UT 84109 Phone: (801) 486-4701

Soundstream Digital Recorder

Tracks/Speeds: Eight-track PCM digital

transport; 30 ips Formats: One-inch

Frequency Response: DC to 21.5 kHz.

Distortion: Less than 0.25% at all frequencies less than at 20 kHz and below, and

levels up to +20 dBm.

Signal-to-Noise Ratio: Better than -90 dB. Wow and Flutter: "Unmeasurable."

Selected Standard Features: None, all machines are the same

Price Range: "Negotiable."

STEPHENS ELECTRONICS 2025 North Lincoln Burbank, CA 91504 Phone: (818) 842-5116

Model 821B 104A QII

Tracks/Speeds: Four-, eight-, 16-, 24-, 32-,

and 40-track; 15, 30, 60 ips.

Formats: Half-inch

Frequency Response: 15 ips: ±1 dB from 25 Hz to 18 kHz; 30 ips: ±1 dB from 30 Hz to 25

Distortion: At 1 kHz less *han 0.8% refer-

ence to 200 nWb/m.

Signal-to-Noise Ratio: 1040 nWb/m (3% THD) unweighted, wideband. Tape Stopped: -80 dB at four-, eight-, and 16-track; –77 dB at 24-track; –76 dB at 32-track: –75 dB at 40-track. 15 ips: -74 dB at four-, eight-32-track; -69 dB at 40-track. 30 ips: -75 dB at four-, eight-, and 16-track; -72 dB at 24-track; -71 dB at 32-track; -70 dB at 40-track.

Wow and Flutter: 15 ips 0.03% WRMS filter: 30 ips 0.02% WRMS filter.

Selected Standard Features: Autolocator, interfaces to BTX Shadow, CMX 300, 340, etc. Capable of handling 14-inch reels.

Price Range: Four-track \$16,000, to 40track \$64,000.

> STUDER REVOX 1425 Elm Hill Pike Nashville, TN 37210

Phone: (615) 254-5651

Tracks/Speeds: One- or two-track. Type

A: 7¹2, 15, 30 ips; Type B: 3¾, 7½, and 15

Formats: Quarter-inch.

Frequency Response: 15 ips: 30 Hz to 18 kHz ,±2 dB.

Distortion: Maximum 1%.

Signal-to-Noise Ratio: 15 ips two-track -62

dB above 185 nWb/m.

Wow and Flutter: 0.06%, weighted at 15 ips. Selected Standard Features: Adjustable tape tension; locking tape tension arms: selectable NAB or CCIR EQ; optional Pilottone versions.


Price Range: Two-track portable: \$4,800.

Tracks/Speeds: One- or two-track; 3¾,

714, and 15 ips.

Formats: Quarter-inch.

Frequency Response: 30 Hz to 22 kHz at 15



Distortion: Maximum 0.3% at 255 nWb/m at $7^{1}z$ ips.

Signal-to-Noise Ratio: -66 dB ASA-A weighted, 7½ ips at 510 nWb/m.

Wow and Flutter: 0.08% at 7½ ips (DIN 45507).

Selected Standard Features: Real-time counter; autolocate; zero locate; varispeed; balanced inputs and outputs. Price Range: \$2,230.

A800 MkIII

Tracks/Speeds: Eight-, *6-, and 24-track; 15 and 30 ips.

Formats: One- or two-inch.



Frequency Response: 30 Hz to 20 kHz, ±2

Distortion: 1% maximum

The art of shaping sound.

SONEX is a high-performance acoustical foam that upgrades your studio inexpensively. Ideal for a temporary isolation booth, it can also eliminate slap echo and harsh resonances in the main room or silence noisy tape equipment in the control booth. Write for our color brochure today.

2049 West Broad St. • Richmond, VA 23220 • (804) 358-3852

TAPE SYNCHRONIZERS!

SYSTEM 2600 "Building Blocks"







PLAY-SPEED SYNCHRONIZING

- lock ATRs together
- lock ATRs to video sync
- ■lock ATRs to projectors
- lay back audio to video



CHASE SYNCHRONIZING

- sweeten audio-for-video
- add ATRs to video editing systems
- synchronize to automated mixers
- slave VCRs for digital audio



REMOTE TRANSPORT CONTROL

- ours, yours or theirs*
- our modular remote (to 500') control panels
- your computer, terminal or keyboard
- their* edit controllers or mixers
- * CMX, Solid State Logic, Calaway, others



FULL-FUNCTION AUDIO FOR-VIDEO EDITING CONTROL SYSTEMS

cueing, trimming, looping, displaying, jogging, rehearsing, recording, audio event editing, and lots more



FOR DETAILS ABOUT SYSTEM 2600 BUILDING BLOCKS, CALL, WRITE OR WIRE:

ADAMS•SMITH



34 Tower Street Hudson, MA 07149 USA Tel.: 617-562-3801 NYC.: 516-352-2341

TWX: 710-347-0096

The Directory

Signal-to-Noise Ratio: -74 dB (30 ips at +6 dB, unweighted).

Wow and Flutter: Maximum 0.04% at 30

Selected Standard Features: Microprocessor transport control; 14-inch reel capacity; timecode channel; master bias control. Price Range: \$38,590 to \$69,500.

Tracks/Speeds: One- or two-track; 71/2 and

Formats: Quarter-inch.

Frequency Response: 20 Hz to 20 kHz at 15

Distortion: 0.06% maximum.



Signal-to-Noise Ratio: -71 dB ASA-A weighted at 15 ips.

Wow and Flutter: Maximum 0.05% at 15

Selected Standard Features: Microprocessor control of transport and electronics; center-track SMPTE timecode option; programmable features; four tape speeds. Price Range: \$5,990 to \$9,700

A80VU MkIV

Tracks/Speeds: Two-, four-, eight-, 16-, 24track; 3¼, 7½, 15, and 30 ips.



Formats: Quarter-, half-, one-, and two-

Frequency Response: 50 Hz to 20 kHz, ±2

Distortion: 1% maximum (via tape at 1 kHz, NAB equalization, at 510 nWb/m).

Signal-to-Noise Ratio: -68 dB (24-track at 30 ips); -74 dB (half-inch two-track at 30

Wow and Flutter: Maximum 0.04% maximum at 30 ips, IEC 368/DIN 45507.

Selected Standard Features: Tranformerless in/out; Dolby HX Pro compatible; 20address memory auto locator.

Price Range: \$10,500 (two-track) to \$35,000 (24-track with auto locator and remote).

> TANDBERG OF AMERICA P.O. Box 58 Labriola Court Armonk, NY 10504 Phone: (914) 273-9150

TCD 910

Tracks/Speeds: Two-track; 7½ and 15 ips. Formats: Quarter-inch.

Frequency Response: 20 Hz to 20 kHz.

Distortion: Less than 1%.

Signal-to-Noise Ratio: -73 dB. Wow and Flutter: 0.1%.

Selected Standard Features: 8-bit, 32 EPROM microprocessor; full auto locator system; RS-232 interface; vari-spool; real time/mode counter.


Price Range: \$1,795.

TASCAM 7733 Telegraph Road Montebello, CA 90604 Phone: (213) 726-0303

42-NB

Tracks/Speeds: Two-track; 7½ and 15 ips. Formats: Quarter-inch.

Frequency Response: 30 Hz to 25 kHz, ±2 dB at 0VU.



Distortion: 0.08% at 0VU 1 kHz, 250 nWb/m reference.

Signal-to-Noise Ratio: -65 dB unweighted (0 to 100 kHz).

Wow and Flutter: 0.05% NAB weighted. Selected Standard Features: Response in sync equal to repro, +4 dBm XLR in/out; single connector for SMPTE timecode edit systems.

Price Range: \$2,295.

44-OB

Tracks/Speeds: Four-track; 15 ips.

Formats: Quarter-inch.

Frequency Response: 40 Hz to 25 kHz, ± 2 dB at 0VÚ.

Distortion: 0.08% at 0VU 1 kHz, 250 nWb/m reference.

Signal-to-Noise Ratio: -64 dB unweighted (0 to 100 kHz).

Wow and Flutter: 0.05% NAB weighted. Selected Standard Features: +4 dBm XLR Price Range: \$2,995.

48-OB

Tracks/Speeds: Eight-track, 15 ips.

Formats: Half-inch.

Frequency Response: 40 Hz to 25 kHz, ±2 dB at 0VU.

Distortion: 0.08% at 0VU 1 kHz, 250 nWb/m reference level.

Signal-to-Noise Ratio: -64 dB unweighted (0) to 100 kHz).

Wow and Flutter: 0.05% NAB weighted. Selected Standard Features: +4 dBm XLR in/out; equivalent response in sync or repro mode; single connector for SMPTE timecode edit systems.


Price Range: \$4,495.

52-NB

Tracks/Speeds: Two-track, 71/2 and 15 ips. Formats: Quarter-inch.

Frequency Response: 30 Hz to 26 kHz, ± 2 dB at 0VU.

Distortion: 0.08% at 0VU 1 kHz, 250 nWb/m reference level.



Signal-to-Noise Ratio: -70 dB unweighted (0 to 100 kHz).

Wow and Flutter: 0.04% NAB weighted. Selected Standard Features: +4 dBm XLR in/out; equivalent response in sync or repro head; single connector for SMPTE timecode edit systems. Price Range: \$3,495.

58-OB

Tracks/Speeds: Eight-track, 15 ips.

Formats: Half-inch.

Frequency Response: 30 Hz to 26 kHz, ±2 dB at 0VU.



Distortion: 0.08% at 0VU 1 kHz, 250 nWb/m reference level.

Signal-to-Noise Ratio: -70 dB unweighted

(0 to 100 kHz).

Wow and Flutter: 0.04% NAB weighted. Selected Standard Features: +4 dBm XLR in/out; equivalent response in sync or repro head; single connector for SMPTE timecode edit systems.

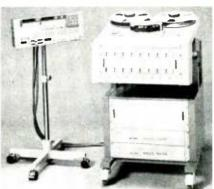
Price Range: \$5,995.

Tracks/Speeds: 16-track; 15 ips.

Formats: Half-inch.

Frequency Response: 30 Hz to 25 kHz, ±2

dB at 0VU.



Signal-to-Noise Ratio: -70 dB unweighted (0 to 100 kHz).

Wow and Flutter: 0.04% NAB weighted. Selected Standard Features: +4 dBm XLR in/out; equivalent response in sync or repro head; single connector for SMPTE timecode edit systems. Price Range: \$8,995.

Portastudio 244 Tracks/Speeds: Four-track; 3¾ ips. Formats: Standard compact cassette. Frequency Response: 20 Hz to 20 kHz, ±1

Distortion: THD 0.05% at 1 kHz nominal

Signal-to-Noise Ratio: One mike-in to line-out: -68 dB (IHF, A weighted); -76 dB

(unweighted). Selected Standard Features: Four-input,

four-track portable studio.

Price Range: N/A

AEG TELEFUNKEN Bucklestrasse A-5 D-7750 Konstanz, West Germany Phone: (011) 4975312370

M15A

Tracks/Speeds: Two-, four-, eight-, 16-, 24-32-tracks; 71/2, 15, and 30 ips.

Formats: Quarter-, half-, one-, and







Bryston's 2B-LP

Bryston has been known and respected for years as the manufacturer of a line of amplifiers which combine the transparency and near-perfect musical accuracy of the finest audiophile equipment, with the ruggedness, reliability and useful features of the best professional gear. Thus, Bryston amplifiers (and preamplifiers) can be considered a statement of purpose to represent the best of both worlds - musical accuracy and professional reliability to the absolute best of our more than 20 years' experience in the manufacture of high-quality electronics.

The 2B-LP is the newest model in Bryston's line, and delivers 50 watts of continuous power per channel from a package designed to save space in such applications as broadcast monitor, mobile sound trucks, headphone feed, cue, and any installation where quality must not be limited by size constraints. As with all Bryston amplifiers, heatsinking is substantial, eliminating the requirement for forced-air cooling in the great majority of installations. This is backed up by very high peak current capability (24 amperes per channel) and low distortion without limiting. regardless of type and phase angle of load. In short, the 2B-LP is more than the functional equivalent of our original 2B in spite of the fact that it occupies only half the volume, and will fit into a single 1.75" rack-space.

The usefulness of the 2B-LP is extended by a long list of standard features, including: Balanced inputs; female XLR

input jacks; dual level-controls: isolated headphone jack; and individual two-colour pilot-light/clipping indicator LEDs for each channel. In addition, the channels may be withdrawn from the front of the amplifier while it is in the rack, vastly facilitating any requirement for field-service, including fuse-replacement

Of course, in keeping with Bryston's tradition of providing for special requirements, the 2B-LP can be modified or adapted to your wishes on reasonably short notice, and at nominal cost.

Best of all, however, the 2B-LP is a Bryston. Thus the sonic quality is unsurpassed. The difference is immediately obvious, even to the uninitiated.

Other amplifiers in Bryston's line include the model 3B at 100 watts per channel, and the model 4B at 200 watts per channel. All ratings continuous power at 8 ohms at le is than 01% IM or THD.

IN THE UNITED STATES

II VERMONT RFD=4, Berlin, Montpelier Vermont 05602 IN CANADA

- : ILI MARKETING LTD 57 Westmari-Dr. Rexdale. Ontario Canada M9V 3Y6

The Directory

Frequency Response: 30 Hz to 18 kHz, ±1.5 dB at 15 ips.

Distortion: Maximum 0.4% referenced to 400 nWb/m.

Signal-to-Noise Ratio: -66 dB RMS, A weighted, referenced to 400 nWb/m.

Wow and Flutter: Maximum 0.04% at 15

Selected Standard Features: N/A Price Range: N/A

M21

Tracks/Speeds: Two-track; 7½, 15, and 30

Formats: Quarter-inch.

Frequency Response: 20 Hz to 20 kHz, ±1.5 dB at 15 ips.

Distortion: Maximum 0.4% referenced to 400 nWb/m.

Signal-to-Noise Ratio: -73 dB (stereo 0.75mm) RMS, A-weighted, referenced to 1,020 nWb/m.

Wow and Flutter: Maximum ±0.04% at 15 ips.

Selected Standard Features: Ultra long-life heads.

Price Range: \$6,500 to \$8,000.

UHER OF AMERICA 7076 Vineland Avenue North Hollywood, CA 91605 Phone: (818) 764-1120

4000 Report Monitor AV Tracks/Speeds: 71/2, 31/4, 11/8, 15/16 ips. Formats: Mono (half-track) guarter-inch. Frequency Response: 20 Hz to 25 kHz at 71/2 ips; 20 Hz to 16 kHz at 31/4 ips; 25 Hz to 13 kHz at 1% ips; 25 Hz to 6 kHz at 15/16 ips. Distortion: Unspecified.

Signal-to-Noise Ratio: Better than -66 dB at 7½ ips; better than -64 dB at 3¾ ips; better than -57 dB at 1% ips.

Wow and Flutter: (DIN 45507) less than 0.15% at 7½ ips; less than 0.20% at 3¾ ips; less than 0.25% at 1% ips

Selected Standard Features: Portable and mains operation; certain models with built-in monitoring capability; built-in phantom powering; five-inch reel capacity. Price Range: \$1,620.

4200 Report Monitor Tracks/Speeds: Same as above. Formats: Stereo (half-track) guarter-inch. Frequency Response: Same as above. Distortion: Unspecified. Signal-to-Noise Ratio: Same as above. Wow and Flutter: Same as above. Selected Standard Features: Same as above. Price Range: \$1,772.

4400 Report Monitor Tracks/Speeds: Same as above. Formats: Stereo (quarter-track) quarter-

Frequency Response: Same as above.

Distortion: Unspecified.

Signal-to-Noise Ratio: Better than -64 dB at 7½ ips; better than -62 dB at 3¾ ips; better than -56 dB at 1% ips.

Wow and Flutter: Same as above.

Selected Standard Features: Same as above. Price Range: \$1,772.

TIMECODE SYNCHRONIZERS AND REMOTE CONTROLLERS

ADAMS-SMITH 34 Tower Street Hudson, MA 01749 Phone: (617) 562-3801

System 2600

Timecode Types: LTC/VITC/SMPTE/EBU standards.

Lock Accuracy: 1/1000 TV frame.

Memories: Up to 120 timecode addresses. Transport/Control Commands: FF; RW; play; stop; pause; record-in; recordout; for one master and up to eight slave transports.

Other Primary Features: Modular-based and may be configured to exactly fit user requirements.

Price Range: \$3,000 to \$25,000 depending on modules selected.

> **ALPHA AUTOMATION** 2049 West Broad Street Richmond, VA 23220 Phone: (804) 358-3852

The Boss 8400 Timecode Types: SMPTE/EBU/LTC/VITC: 24, 25, 30, Drop frame Lock Accuracy: 1/300 of a second, ±50 microseconds

Memories: See below.



Transport Control Commands: Full remote transport commands

Other Primary Features: Auto editor based on BTX Shadow synchronizer; up to four Shadows can be connected to the system, to provide control of four audio transports; 54 scratch pad registers; 81 location registers; sychronizer expandable to 16 devices.

Price Range: \$16,900.

APPLIED MICROSYSTEMS LTD. Town Mill, Bagshot Road Chobham, Woking, Surrey, England Phone: (09905) 6267

I-CON Timecode Types: SMPTE and proprietary



Lock Accuracy: ±2 milliseconds. Memories: 9 cue storage points. Transport/Control Commands: Controls record selects (on Tascam 85-16, 58 and 48; Fostex B16), and normal tranport controls Other Primary Features: RS-232 interface.

Price Range: Approximately \$2,800.

AUDIO KINETICS 4721 Laurel Canyon Blvd. #209 North Hollywood, CA 91607 Phone: (818) 980-5717

O.Lock 310 C

Timecode Types: SMPTE/EBU 24, 25, 30

Drop frame.

Lock Accuracy: 50 microseconds.

Memories: 10.

Transport/Control Commands: Full remote transport commands.

Other Primary Features: Auto Record, dedicated application S/W, option 64. Price Range: 310.2: \$11,950; 310.3: \$14,450.

THE BTX CORPORATION

75 Wiggins Avenue Bedford, MA 01730 Phone: (617) 275-1420

Shadow II Plus Synchronizer Timecode Types: SMPTE/EBU/LTC/VITC; 24, 25, 30 Drop frame.

Lock Accuracy: 1/3000 of a second, ±50 microseconds.

Memories: 16 general purpose memories ("Scratchpad").


Transport/Control Commands: All controls available via RS-232/422 interfaces. Other Primary Features: Performance improvements over Shadow II; variable park tolerance.

Price Range: \$5,595.

The System Synchronizer/Controller Timecode Types: SMPTE/EBU/LTC/VITC 24. 25, 30 Drop frame.

Lock Accuracy: 1/3000 of a second, ±50 microseconds.

Memories: 16 "Scratchpad" registers.



Transport/Control Commands: Play; fast forward; rewind; loop; record in; record out; goto; chase.

Other Primary Features: All functions of Shadow and Shadowpad in one compact

Price Range: \$5,595.

Softouch Controller

Timecode Types: SMPTE/EBU/LTC/VITC 24. 25, 30 Drop frame.

Lock Accuracy: 1/3000 of a second, ±50 microseconds.

Memories: 16 general purpose; also 99 loops.

Transport/Control Commands: Play; fast forward; rewind; loop; record in; record out; goto; chase.

Other Primary Features: 16 programmable softkeys; pre-programmed loops and records.

Price Range: \$6,500 to \$20,000.

Shadowpad Controller

Timecode Types: SMPTE/EBU/LTC/VITC 24, 25, 30 Drop Frame.

Lock Accuracy: 1/3000 of a second, ±50 microseconds.

Memories: 16 "Scratchpad" memories. Transport/Control Commands: Play, Fast Forward, Rewind, Loop, Record In, Record Out, Goto, Chase.

Other Primary Features: Pre-programmed, subframe-accurate loops and records.

Price Range: \$2,500

OTARI CORPORATION 2 Davis Drive Belmont, CA 94002 Phone: (408) 438-0598

EC-101

Timecode Types: SMPTE/EBU/LTC/VTC. Lock Accuracy: 50 microseconds over ±50% play speed.

Memories: N/A (see CB-121).

Transport/Control Commands: See reference CB-121.

Other Primary Features: Chase synchronizer plug-in module for MTR-90 transport offset storage in 1/80th frame increments; R\$-232/422 port (option).

Price Range: \$3,295 (retrofit kit necessary for existing MTR-90s).

CB-121

Timecode Types: SMPTE/EBU and LTC/VTC. Lock Accuracy: 50 microseconds over ±50% play speed.

Memories: N/A.

Transport/Control Commands: Enabledisable synchronizer; select display mode; hold or run display; enter oftsets; capture offsets; and trim offsets up or down.

Other Primary Features: Remote controller for EC-101.

Price Range: \$495

SONY PROFESSIONAL AUDIO PRODUCTS CO.

Sony Drive Park Ridge, NJ 07656 Phone: (201) 930-1000

AVSP-500 SYNCMASTER

Timecode Types: SMPTE/SMPTE Drop frame/EBU.

Lock Accuracy: ±50 microseconds.

Memories: 200-event EDL.

Transport/Control Commands: Depends on interface chosen, and machines in network.

Other Primary Features: Multi-format code generator, complete display facilities. Price Range: \$12,000 to \$15,000.

STUDER REVOX 1425 Elm Hill Pike Nashville, TN 37210 Phone: (615) 254-5651

TLS 4000

Timecode Types: SMPTE/EBU, video composite, pilot frequencies 20 Hz to 20 kHz. Lock Accuracy: 40 microseconds.

Memories: 10 address and offsets.

Transport/Control Commands: Lock; wait lock; instant lock; lock plus pilot; slew mode; resolver pilot mode; loop; cue and goto (autolocate).

Other Primary Features: Modular system for easy expansion; RS-232/422 interface for external control; two local control unit options.

Price Range: \$3,800 to \$5,390.

SYNCHRONOUS TECHNOLOGIES 1020 West Wilshire Boulevard Oklahoma City, OK 73116 Phone: (405) 842-0680

SMPL Lock

Timecode Types: Drop- and non-drop frame: 24 and 25.

Lock Accuracy: 1/80th frame.

Memories: 12.

Transport/Control Commands: Locate, full remote.

Other Primary Features: Autolocates and

controls MIDI-equipped units; automaticpunch, eight-point event sequencer; timecode generator; timecode reader;



metronome. Price Range: \$2.000

TIMELINE, INC. 458 Minneford Avenue City Island, NY 10464 Phone: (212) 431-0330

LYNX Timecode Module Timecode Types: 30 Drop Frame, 25, 24 (accepts mixed codes). Lock Accuracy: 50 microseconds Memories: Contained in external controller.



Transport/Control Commands: Selfcontained "chase" mode. Other modes from external controller.

Other Primary Features: Contains timecode generator and wideband reader. Price Range: \$2,990, pro net.



EQUIPMENT ASSESSMENT

he Model RM2408 is the latest recording mixer to be introduced to the American market by Yamaha, and features 24 input/ output channels that drive a direct out, eight assignable mix busses with odd/even panning, two echo sends, and stereo monitor panning. Each of the eight mix busses and echo sends features a bus master control, plus ports for insertion of outboard signal processors by way of normalled phonotype jacks. Echo may be returned to the stereo mix and/or to any of the eight mix busses by either assignment switching or by panpot. Each major output bus is metered by a buffered analog VU. The eight Program bus outputs may be directed to either "A" or "B" output ports, allowing a 16-track tape machine to be unambiguously assigned from the RM2408 mix assigns. A 6-by-24 tip-sleeve 1/4inch patch bay provides access to the pre-fade, post EQ insert/return points for each I/O channel.

As might be assumed, the smaller Model RM1608 embodies the same features as the RM2408 reviewed here, with the exception that it has only 16 I/O channels compared with the 24 of the larger model, and a

smaller patch bay.

The RM2408 functions in any of three basic modes, each of which may be selected by activating one of three corresponding illuminated switches located on the Talkback module. In MULTI mode, the mike or line input of all I/O modules is assignable to the eight Program Mix busses, as for session tracking and overdubs. In 2TRK mode, the mike or line inputs of all I/Os are pannable to the Stereo program busses. In addition, assignments to the eight Program mix busses are available via the bypassed stereo level control in either MXD or 2TRK modes of operation; the resultant ability to use the Mix assignments as additional effects or subgroup sends should prove valuable to an inventive mixer. In MXD mode, the inputs of all I/O channels are connected to the tape-machine outputs, and the I/O outputs pannable to the Stereo program busses.

The Control Room monitor module permits monitoring of the Stereo program bus outputs; a two-track tape playback input to the console; Echo Return 1 or 2; or an adjustable Solo. The Studio Monitor output may access either the Stereo program busses; the two-track tape return; or be muted. (The Studio Monitor muting does not override talkback to the studio.) The Solo pick-off point is the same signal as appears at I/O Direct Out: that is, post-fade, post-EQ, post-insert.

The I/O Monitor mix insertion is pannable to the Stereo Program busses



YAMAHA RM2408 RECORDING AND PRODUCTION CONSOLE

Reviewed by Peter Butt



connector line table and used as stereo monitor mix in *MULTI* mode for Control Monitor, and may be selected as either pre- or post-fade origin. Only Echo Send 1 may be selected as pre- or post-fade, while Echo Send 2 is selectable as a post-fader or I/O center Stereo Monitor send.

The console is powered by a separate power-supply assembly that may be rack mounted in a 5.5-inch panel space. Since the nearest EIA rack panel sizes are 5.25 and 7.00 inches, some filling of a panel gap will be necessary for the fastidious. Power connection to the consoles is made via a multiconductor cable having multipin, metal-shell connectors with threaded retaining bushings for mechanical security. The supply and system run cool to the touch, rising only a few degrees above ambient temperature.

Microphone inputs are via the conventonal three-pin XL-type connectors, with pin #2 to be taken as the HI signal terminal. [Pin #2 is live or "hot" in accordance with IEC 268-12, the standard for XLR-3-style connectors — Editor.] Internal +48 VDC phantom power may be enabled to individual microphone ports, via the

PH switches on each input channel; a single switch located on the rear connector panel removes phantom power from all inputs. Polarity inversion of the microphone signal only is accomplished by the traditional PH switch activation.

The I/O modules includes a threeband peak/notch equalizer allowing a maximum of about ± 15 dB of boost or cut in a fairly symmetrical manner. I/O input may be selected as either mike- or line-level input. While the microphone input features a switchable 20 dB pad variable pre-amp gain that is adjusover a nominal 60 to 20 dB range, the input port is passed through a phono and is not gain trimmable. I/O module patch insertions are at a nominal -10 dBv level, and are accessed through the patch bay. A channel mute switch located near the I/O fader serves to enable or disable the channel signal feed, and causes the illumination of a tally LED when the I/O channel signal is enabled. The Post-Fade, Pre-Pan output of each module is available at another rear-panel phono connector designated as Dir Out.

The PGM Mix outputs 1A through

. . . continued overleaf —

R-e/p 168
February 1985



A BIG PART OF OUR MICROPHONE TEAM COMES IN EACH BOX

Most companies concentrate their resources on innovative hardware and elaborate processes in an effort to achieve the "ultimate" product.

At Crown, we believe a product can be no better than the people who create it. Sounds trite, but it's true.

By focusing our attention on bringing together some of the finest creative minds in the industry, we've been successful in developing a long list of highly innovative products. Products such as the DC-300A, D-75 and D-150A.

These products and others have firmly established our reputation for quality, reliability and innovation in the field of electronics.

Expanding our emphasis on "human technology" to microphones, Crown has assembled a team of research and development engineers who are among the most respected leaders in the field of electro-acoustics.

While the industry is already enjoying the initial fruits of their efforts (PCC™-160 and PZM® microphones), you can expect to see many more of their product innovations in the months to come.

It's the inevitable result of human technology.

Where people are the driving force behind technological achievement.

For your information packet on Crown's latest microphone products please write us in care of Dept. B.



Elkhart, IN 46517 (219) 294-8000

YAHAMA RM2408 CONSOLE REVIEW

8A are available to those respective I/O channel monitor feeds, while PGM Mix 1B through 8B are available to I/Os 9 through 16 monitor feeds, respectively. PGM monitor feeds for I/Os 17 through 24 are said to be inactive in the User Manual, where in fact they connect to the respective line input. Another error in the documentation appears in the single-line block diagram shown on Page 13 of the manual. Access to the Mix bus summation output is indicated on the drawing, labeled PGM SUB IN 1-8. It is just as well that these do not exist, since the signal polarity at these points relative to PGM OUT A and B would necessarily be inverted. There is nothing illegal or immoral about accessible inverting signal ports, but they can cause confusion and frustration far beyond what their conceptual simplicity might imply.

System Assessment

The RM2408 microphone input port is an active differential transformerless pre-amplifier, the port input impedance magnitudes of which are shown in Figure 1. The signal source impedance for all data shown for this test series is 150.0 ohms, a commonly encountered source resistance for most microphones and many other signal sources. A microphone connected to the RM2408 input would be "looking" into a load impedance magnitude of only about 205 ohms at 1 kHz; this could be a higher value to the advantage of microphone transient response, frequency response, distortion, and noise performance. I feel that this

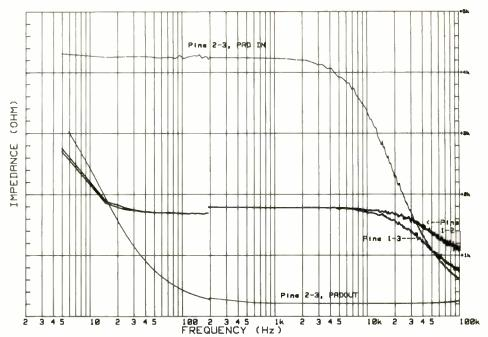


Figure 1: Microphone input port impedances. Driving generator source resistance is 150.0 ohms.

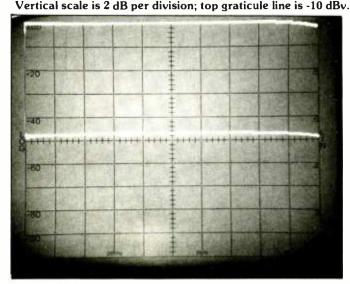
unusually low mike input port impedance is a major contributing factor to the marginal equivalent input noise performance observed (see Table 1). A microphone load impedance of about 1,200 ohms through most of the audio spectrum below 20 kHz should be achievable without extreme design or cost measures being taken.

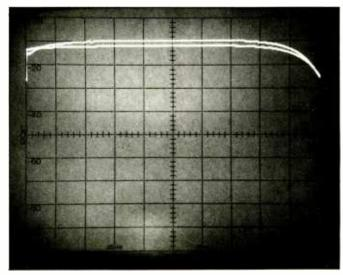
Insertion of the 20 dB input pad raises the microphone load impedance to about 4,120 ohms at 1 kHz. The wide difference in microphone loading between a padded and unpadded condition would result in very perceptible differences in microphone signal coloration; this is espe-

cially the case of a dynamic mike. The rise in unpadded terminating impedance magnitude in the region below about 200 Hz implies that there would be a roll-off in low-frequency response in the unpadded case, yet no such radical change in impedance for the padded case.

The microphone input circuit is very well balanced below about 10 kHz. The impedance curves for pins 1-2 and 1-3 match very closely in magnitude, and this balance is confirmed by the common mode rejection ratio data shown in the sweep photograph of Figure 2: The microphone input circuit CMRR holds at about 47

Figure 2: (left) Microphone input port common mode rejection. The top trace is the normal mode response as observed at the I/O insert send. The bottom trace is the response at the same output port under common mode input drive conditions; vertical scale is 10 dB per division, and horizontal scale log 20 Hz to 43 kHz. Top graticule line reference is -10 dBv. Figure 3: (right) Logarithmic 20 Hz to 43 kHz frequency sweep of microphone input at extremes of pre-amp gain settings.







Recorder/Reproducer \$11,950.00

■ 1" 8trk., pre-wired \$9,950.00

BOTH TAPE MACHINES FEATURE:

+4dBm IN/OUT • 15/30ips

- Full-function 9 cue position remote-autolocator • stand
 - 50% range vari-speed

■ ACES TR-24: 2" 24 track

Recorder/Reproducer

\$19,950.00

2" 16trk., pre-wired 24 trk

\$14,950.00



► ACE\$ ML24:

I/O console, 32 in x 24 buss,

Integrated wired patch bay

\$17,025.00

■ ACES \$M16: Split console,

32 in x 16 buss \$15,665.00

POTH CONSOLES FEATURE: Fully modular construction

- Audiofad long-throw conductive plastic faders
 5 Aux
- sends 5 band switchable EQ Input LED PPM's Stand
- +48v phantom power LED display (optional) Two year parts
- warranty Other frame sizes available Many options available



YAHAMA RM2408 CONSOLE REVIEW

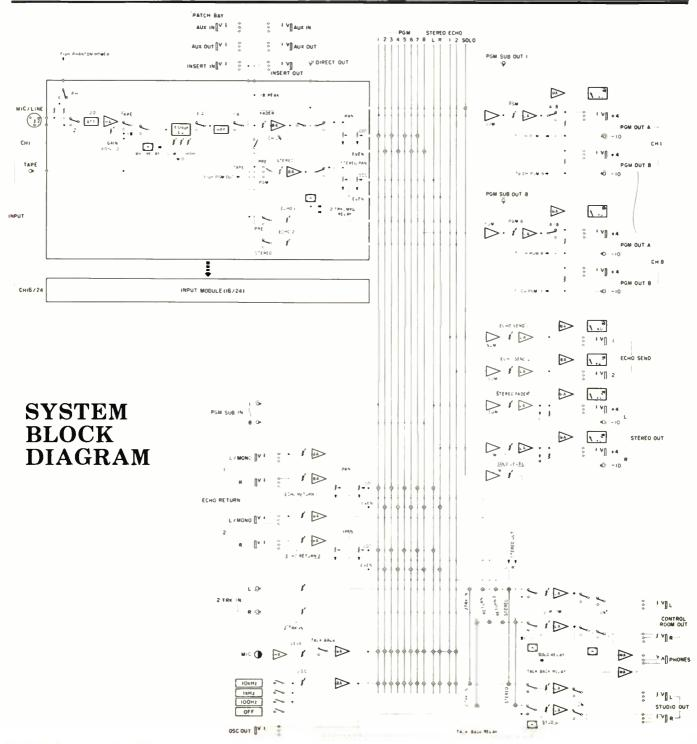
dB or better over the 20 Hz to 43 Hz range of the logarithmic sweep. Stability of microphone circuit frequency response over a similar frequency range is shown in Figure 3; the upper trace is the I/O Insert Send response for an indicated unpadded pre-amplifier gain of 60 dB, while the lower trace is the result for a pre-amplifier gain of 20 dB. The frequency sweep is logarithmic, 20 Hz to 43 kHz, and the vertical scale 2 dB per division. The top graticule line represents -10 dBv.

It can be seen that the differences between the two extremes of gain setting are fairly minor.

The complex transfer function of the microphone input circuit for several cases of input channel configuration are shown in Figure 4. One will first notice the difference in low-frequency response between the condition of a padded and unpadded microphone pre-amplifier input port. We inferred that this might be the case from the impedance magnitude traces of Figure 1. There is about 7 dB greater relative response at 2 Hz for the padded case compare with the

straight input. The severe cusp of the unpadded mike input absolute phase curve implies that a leading phase (not polarity) shift occurs somewhere slightly below 2 Hz.

In the padded case, this amount of phase shift is not approached until a considerably lower frequency. The magnitude response curve lying between the two mike circuit responses is the I/O module response for a padded Mic Input signal as observed at the I/O Insert Send port with the Equalizer circuit IN, and the EQ setting at their null positions. Insertion of the Equalizer results in a slightly



SUMMARY OF YAMAHA RM2408 SPECIFICATIONS			High Pass Filter:	12 dB per octave; 80 Hz HP	-3 dB at 74 Hz; 10 dB per octave.
Description	Quoted	Observed	Talkback:	Mike, pre-amp, level control;	Yes (No remote).
Frequency Response:	0, ±3 dB, 20 Hz to 20 kHz; 0, ±0.05 dB, 30 Hz to 15 kHz.	6 Hz to 90 kHz;	Oscillator:		f(Hz) Level(dBv)
Total Harmonic Distortion:	Less than 0.1% at +4 dBv; 20 Hz to 20 kHz.			100 Hz, 1 kHz, 10 kHz.	107 -9.0 1042 -9.9 9692 -9.6
		0.018% at 10 kHz; 0.020% at 15 kHz; (all for +4 dBv lHF load, Mix Bus output.)	VU Meters:	12 Illuminated meters; PGM Bus 1 thru 8, Stereo L and R	Confirmed
Microphone Equivalent Input Noise:	-128 dBv EIN 150 ohm Rs, Max; Input Grain "-60"; 20 Hz to 20 kHz.	-126.3 dBv to -126.9 dBv, range of four mike inputs, taken at channel	Deal Indiana	(0 VU = +4 dB), Echo Send 1 and 2 (0 VU = -10 dB).	Confined
		20 Hz to 20 kHz bandwidth.	Peak Indicators:	LED on channel strip lights when Pre-fader level reaches 3 dB	Confirmed.
Residual Output Noise:	-95 dB; All Faders Down (Parameters as- above.)	-78.5 dBv Stereo Bus High-level output; pan center; all 24 channels assigned; 20 Hz to 20 kHz; 150 ohm Rs.		below clipping; LED on PGM meter lights when Post-Master Fader level reaches 6 dB below clipping.	
Hum and Noise:			Phantom Power:		
PGM Master at Maximum; one channel fader	-64 dB (Parameters as above)	-72.7 dBv; Bus Out.	Dimensions:	pins 2 and 3; pin 1 returns.	Master switch selects all channels.
at Nominal Stereo Master at Maximum; Channel Stereo Sends at Minimum:	-70 dB (Parameters as above)	-72.4 dBv; Stereo Bus Out.	$(\mathbf{W} \times \mathbf{H} \times \mathbf{D})$	1301 × 279.6 × 769mm (51.25 × 11 × 30.25 inches).	
Stereo Master at Maximum; one channel Stereo Send at Nominal:	-64 dB (Parameters as above)	-72.5 dBv; Stereo Bus Out.	Weight: Power Requirements:	55kg 121.3 pounds. 120 V, 60 Hz; 150 W.	Confirmed. Fixed Utype grounding AC
Echo Send Master at Maximum; Channel Sends at Minimum:	-76 dB (Parameters as above)	-80.8 dBv; Low-level Echo Send Out	Power Supply Dimensions: (W × H × D)	480×140×300mm (18.875×11 ×11.75 inches)	AC power cord.
Echo Send Master at Maximum; one channel Stereo Send at Nominal:	-75 dB (Parameters as above)	-75.1 dBv; Low-level Echo Send Out.	PSU Weight: ADDITIONAL Polarity:	8kg/17.6 pounds	XL pin #2 High; All
Crosstalk:	-70 dB at 1 kHz; adjacent input. -70 dB at 1 kHz; input to output.	-78 dB at 1 kHz adjacent input; Maximum gain, mike- in to direct-out. -80 dB at 1 kHz into direct-out; fader minimum (see text).			other input ports and all output ports are single-end, ungrounded condition "HI." A postive-going transition at any input port HI yields a positive-going transition at all accessible output ports, monitors.
Equalization:	Peak/Notch High: 2 kHz to 20 kHz	Peak/Notch Center- Frequency 35 Hz to 22 kHz (See figures	RM1608 \$6,600.	-	g PSU: RM2408 \$9,900;
,	Mid: 0.35 kHz to 5 kHz Low: 50 to 700 Hz.	11A and 11B).		Box 6600 B	ernational Cor- Buena Park, CA

higher magnitude drop at the highand low-frequency extremes of the microphone input function, relative to the padded microphone function with the Equalizer OUT. Its absolute phase companion is also shown. The magnitude and absolute phase response functions for the case of unpadded, minimum-gain microphone input with the High Pass filter IN should be obvious by casual inspection. The nominal 80 Hz break occurs at about 75 Hz in this case, and the roll-off slope approaches about 10 dB per octave in the 10 to 20 Hz range.

High-level input port impedance magnitudes are shown in Figure 5; the I/O module Tape input impedance plateau resides at about 7.2 kohms in the mid-band region, rising below 10 Hz and shelving to about 1.5 kohms above 100 kHz. The typical I/O insert return impedance magnitude is about 9.7 kohms, showing a slight rise to about 14 kohms below 50 kHz. The typical Mix insert return impedance measures about 22.4 kohms, declining to about 12.5 to 13 kohms at the high end of the band.

The major output port source impedance magnitudes are shown in Figure 6; the highest source impedance

YAMAHA 2408
MICROPHONE INPUT/DIRECT OUTPUT
TRANSFER FUNCTIONS
MAGNITUDE NORMALIZED

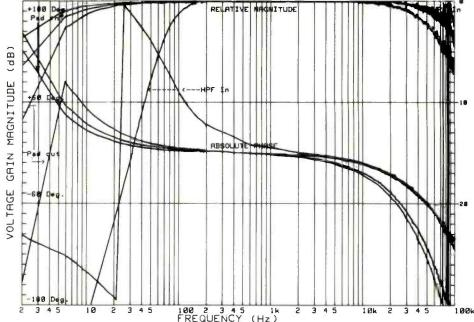


Figure 4: Transfer functions, microphone input driven by a 150.0 ohm generator. Output port is Direct Out with indicated features activated as indicated.

measured was about 800 ohms for the I/O Direct output port, while Insert sends and Mix outputs measured 400 to 500 ohms. The rise in source impedance magnitude at the low end of the

band shown indicates that the driver output DC blocking capacitor reactance becomes significant below 20 Hz in all cases. The interface of devices having fairly high input impedances is definitely indicated, whether the low-level phono outputs or the ¼-inch phone jacks are used as sources. Any load less than about 5 khoms would tend to unacceptably degrade the RM2408's performance. Obviously, the higher the load impedance, the better will be frequency response and low-end distortion performance of the console in actual application.

The only way MAGNETIC SCIENCES to master analog in the 80's...1/2 inch-2 track!

Announcing JRF/Magnetic Sciences' complete Conversion Retrofit Assembly for Ampex ATR Series Tape Machines. Engineered and precision manufactured to offer optimum performance and long term reliability.

Features include . . .

- Smaath, easily accessible adjustments far:
 - ✓ Ázimuth
 - ✓ Head Wrap
- Ceramic Tape Guidance
- Lang life SAKI magnetic heads



Also available are 1/2 inch-2 track conversion packages for MCI Model JH110A or JH110B, Ampex 440, or 3M Tape Machines. If you have a custom application - we'll be glad to furnish technical and design assistance as needed.

Remember . . . There's only one way to master analog: The 1/2 inch - 2 track way by JRF MAGNETIC SCIENCES.

JRF/Magnetic Sciences, Inc.

101 LANDING ROAD, LANDING, NJ 07850 • 201/398-7426

TABLE 2: VU METER CALIBRATION VERSUS FREQUENCY

Frequency	Meter Reading		
(Hz)	(dB)		
5	-0.75		
10	0.0		
20	-0.1		
40	0.0		
50	0.0		
100	0.0		
200	0.0		
500	0.0		
1k	0.0		
2k	0.0		
4k	0.0		
8k	+0.2		
10k	+0.2		
12.5k	+0.6		
16k	+0.9		
20k	+0.8		
25k	+0.6		
30k	+0.6		

Note: The metered channel output was adjusted to constant level versus frequency as indicated by external standard meter.

YAHAMA RM2408 CONSOLE REVIEW

The response of the non-program ports is an important, although infrequently emphasized, aspect of mixing console performance. Upon reflection, one can easily understand that if the monitor, effect, cue and foldback sends alter the nature of the primary signal characteristics, the perception of the program performance will be altered accordingly. Even if a recording console's main program channel is impeccably transparent, this virtue will be of little practical importance if the mixer perceives it to be distorted, or of non-ideal magnitude or phase response. Attempts to correct the perceived defects will result in the degradation of the erstwhile impeccable signal in a manner that approximates reciprocation of the imperfections

judged to exist by the engineer, producer or artist.

Figure 7 shows the unpadded, minimum-gain microphone signal transfer function as observed at the Echo Send, Bus #1 and Control Monitor ports. The Bus #1 trace is the reference against which we shall compare the Monitor and Echo send functions in judging the acceptability of the nonprogram signal ports. Bus #1 passband (+0, -3 dB) extends from slightly below 5 Hz to about 60 kHz. This passband is restricted further from about 8 Hz to about 30 kHz, as observed at the Control Monitor and Echo send ports. By the previous argument, a broader Monitor and Echo response would enhance the quality of the RM2408's performance, both as perceived and realized. We would also prefer to have as little phase shift as could be managed through the system in all respects.

A multiple overlay of the console's transfer function absolute group delay characteristics is shown in Figure 8; group-delay plateaus for each of the paths are substantially flat and have values less than 10 microseconds for cases except for the Stereo Mix bus. The program channels do not show the drop in signal delay time commonly observed in many audio signal devices at high frequencies.

Declining group delay with rising frequency is a result of rates of phase-shift lag versus frequency that deviates from a linear relationship within the band of interest. Such a situation is called a "non-linear system phase response," and explains why systems having linear phase response behavior display the constant group delay over large portion of their passband. The audible consequences of this kind of phase response is conducive to more accurate reproduction of tran-

Figure 5: Magnitude impedance of three high-level inputs. Generator source impedance is 5,047 ohms.

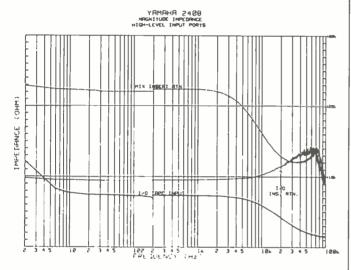


Figure 7: Microphone input transfer functions as observed at various non-program output ports. Driving source resistance is 150.0 ohms; all loads are 10 kohms.

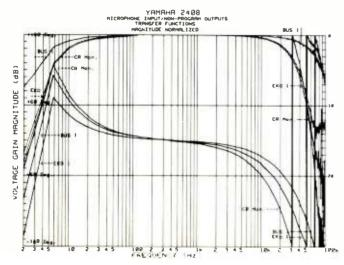


Figure 6: Magnitude of impedance of high-level (+4 dBv) output ports. Driving generator source resistance is 150.0 ohms.

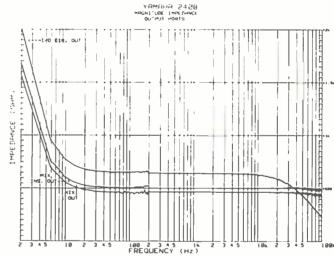
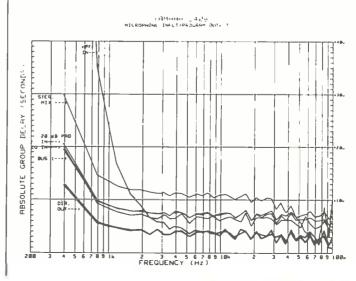
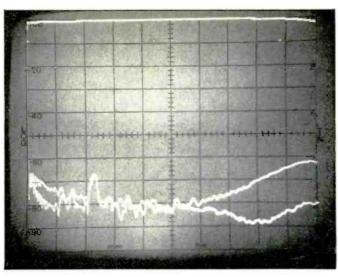


Figure 8: Group delay performance of various ouptut channels as driven from a microphone input.





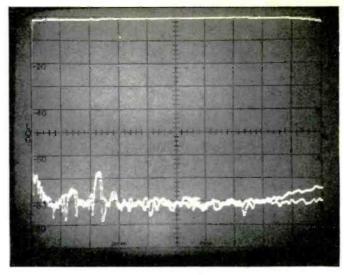


Figure 9A: (left) Crosstalk between adjacent I/O channels, microphone pre-amps set to their maximum gain. Top trace is the Direct Output of the center channel. The lower traces are the Direct Outputs of the flanking I/O channels, their microphone inputs loaded by shielded 150 ohm loads. The sweep is the log 20 Hz to 43 kHz range; vertical scale is 10 dB per division. Top graticule reference is 0 dBv.

Figure 9B: (right) Identical data as in Figure 9A, for a different set of I/O modules.

YAHAMA RM2408 CONSOLE REVIEW


sient signal components, and to the more precise imaging of sound sources within the stereo panorama. The data shows that the RM2408 displays linear phase characteristics in many of its signal paths, a highly desirable feature that is not often observed in lower-priced mixing systems. Indeed, I have not observed it in many topline designs.

One means of achieving this desirable linear phase property in a multi-stage signal channel is to design each succeeding stage of the system so that the upper and lower band

edges are determined by single-pole networks that coincide in frequency. The single-pole lowpass characteristic is a degenerate case of all linearphase transfer functions. If this is done for a number of cascaded stages, without regard for the gain of each stage, the resulting system phase response will approach that of a Bessel-Thomson (constant delay, maximally flat) filter. Such a design adds substantially nothing to the cost of a unit, since the objective can be achieved merely by determining and specifying the proper values of resistive and capacitive components for each cascaded stage; it seems as though someone at Yamaha may be aware of this design technique.

The deparature of the stereo mix bus group delay response from its fairly flat 10 to 12 microsecond plateau below 20 kHz may be an oversight on the part of some member of the RM2408 design team, or it may be that the limit of that design philosophy had been reached and could not be carried further than the primary program signal paths within the physical and budget restraints of the system. Whatever the reason, the effort is worthwhile as far as it goes.

The ability of a console to route signals to their proper destination is only one measure of its effectiveness as a signal manipulation tool; another is its ability to prevent the appearance of signals where they are not wanted. Figure 9A shows crosstalk data for I/O 23 flanked by I/Os 22 and 24, each with their microphone pre-amps set for maximum gain. The sweep is logarithmic, 20 Hz to 43 kHz, 10 dB per division, vertical. The top line is the driven channel, I/O 23, direct output, 0 dBv reference level; the bottom



trace I/O 22's direct output; and the center trace I/O 24's direct output. Crosstalk rejection at about 1 kHz runs about 80 dB for both adjacent channels, rising to a worst case of 64 dB for I/O 24.

Figure 9B presents the same sort of data as that shown in 9A, but for the case of I/O 22 driven, I/Os 21 and 23 idle at maximum pre-amp gain.

Panpot leakage for extreme pan to odd PGM Mix bus for a single I/O channel feed is detailed in Figure 10, again showing the log frequency sweep and 10 dB per division vertical scale. The top trace is the panned PGM Mix bus #1 output, +4 dBv reference level; the center trace shows bleed through the bus #1 assign switch with the bus panpot set to full clockwise, odd bus pan; and the two lower traces that appear to be overlaid as one are the signal bleed to bus #2 with the bus assigned and not assigned for the full clockwise panpot position as before. The rated 1 kHz crosstalk attentuation for each of the three conditions is in the range of 84 to 86 dB.

The I/O equalizer peak/notch curves are represented in Figures 11A and 11B; the sweep is again log frequency and the vertical scale 2 dB per division. The maximum peaking settings for various frequency settings

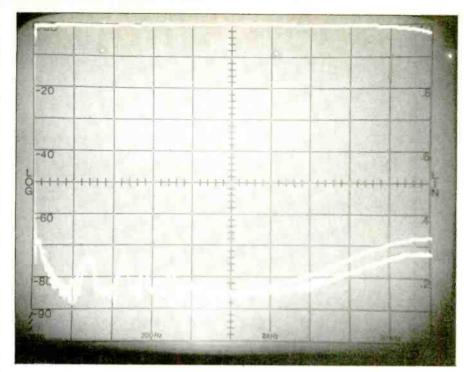


Figure 10: Signal leakage through panpot and Program Mix bus assigns. Top graticule line is 0 dBv. Vertical scale is 10 dBv per division; sweep log 20 Hz to 43 Hz.

are given in Figure 11A, while the maximum notching settings are shown in Figure 11B. The relatively flat trace shows the I/O channel

response with the equalizer set for what was taken to be a null position. The curves appear to be fairly symmetrical and well-behaved through-



The Incomparable Direct Box

Bruce Swedien—1984 Grammy Award winning engineer of Michael Jackson's "Thriller" album; and engineer for Quincy Jones, James Ingram, Sergio Mendez, Missing Persons...on the DI-100 Direct Box:

"The DI-100 has a very warm sound...very rich. It sounds just great to me!"

"I like to use it with synthesizers. What I do is take an output from the synthesizer, and because the DI-100 is capable of Line Level, I run it right into the tape machine...straight through...by-pass the console totally! It works great! Oh...and you know what else I really like about It?...that little gain control...that's handy!" The DI-100... "it stays right with me, I won't give it up!!!"

We appreciate the support of our users...thanks again to:

BRUCE SWEDIEN
DAN WALLIN
GLEN GLEN SOUND,
PARAMOUNT PICTURES—LOS ANGELES
DISNEY STUDIOS—LOS ANGELES

EFX STUDIOS—LOS ANGELES WONDERLAND STUDIOS—LOS ANGELES RECORD PLANT—LOS ANGELES ABC-TV CLAIRE BROS.—MANHEIM, PA SWEDISH RADIO & TELEVISION CENTRE CULTURAL—MANITOBA, CANADA ANN-MARGRET SHOW SHIRLEY MacLAINÉ SHOW WAYNE NEWTON SHOW ENGELBERT HUMPERDINK SHOW CAESAR'S PALACE-LAS VEGAS HARRAH'S-ATLANTIC CITY, NJ

CALL US AND ASK ABOUT OUR NEW RACKMOUNT DIRECT BOXES!

ALASKA
Anchorage Alaska Stage Craft
ARIZONA
Phoenix Ear Audio
CALIFORNIA
Burbank Studiobuilders

Studiobuilders
Sound Genesis
Whittier Music
Goldie Libro Music


New Haven Soldie Libro Music Stamford Audiotechniques W Hartford La Salle Music FLORIDA Jacksonville New Hope Sound Miami Harris Audio Tampa Paragon Music GEORGIA

Smyrna The Music Mart INDIANA Evansville Dallas Music Pro Shop Indianapolis Indy Pro-Audio MASSACHUSETTS
Boston E.U. Wurilitzer, Inc.
Brockton Scorpio Sound
Dalton Berkshire Pro-Audio
Waterlown La Salle Music

Dation Berksnire Pro-Audio
MICHIGAN La Salle Music
MICHIGAN Saginaw Watermelon Sugar
MINNESOTA
Savage La Vonne Wagener Music
NEVADA
Las Vegas Celestlal Sound/Light
NEW HAMPSHIRE
Hempstead NEAT

OREGON Portland Portland Portland Music **RMS Sound** PENNSYLVANIA Tekcom Corp SOUTH CAROLINA Fox Music TENNESSEE Valley Audio TEXAS Xeno Sound, Inc. Austin Dallas Dallas Gemini Sound WASHINGTON Guitars Etc. RMS Sound Spattle WEST VIRGINIA Appalachian Sound WISCONSIN





San Francisco


CONNECTICUT

ARTISTS X-PONENT ENGINEERING

BOX 2331 RP • MENLO PARK, CA 94025 • (415) 365-5243

©1984 AXE

Flanners Pro-Audio



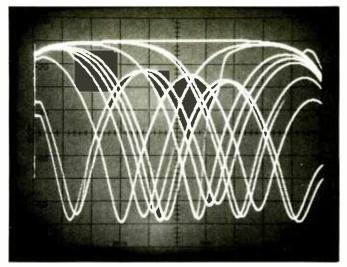


Figure 11A: (left) I/O channel equalizer peaking at maximum boost for various frequency settings. Vertical scale is 2 dB per division; sweep logarithmic 20 Hz to 43 kHz. Bottom trace is the equalizer response with controls set to a nominal "null"

Figure 11B: (right) I/O channel equalizer notching at maximum cut for various frequency settings. Vertical scale is 2 dB per division; sweep logarithmic 20 Hz to 43 kHz. Top trace is the equalizer response with controls set to a nominal "null" position.

YAHAMA RM2408 CONSOLE REVIEW

out their ranges, although there does seem to be a slight variation in the maximum peak/notch height/depth with changes in center frequency.

Table 2 gives the response of a typical PGM bus VU meter response for a constant signal level as observed at

the output of the relevant program feed, for a constant reading as indicated by a standard meter. The absolute calibration of all of the meters was about $0.5 \, dB$ below a true $(\pm 1\%) + 4$ dBv (average) output level into a 10 kohm load. The slight rise in meter indication at higher frequencies should be corrected, since the +0.9 dB error around 16 kHz at times could be

misleading.


Summary

The Yamaha RM2408 is clearly a significant advance in the field of inexpensive, lightweight audio mixers. It is ruggedly constructed of what appear to be quality components. The change to an in-line monitoring system enhances the flexibility of the mixer over what was possible with the previous PM-1000 and PM-2000 units. Buffering of the VU meters is a step that has helped yield the excelled THD performance quoted in the Specification tabulation of Table 1. Microphone pre-amp equivalent input noise ratings could not quite be observed. perhaps because of the relatively low pre-amp input impedeance that results in what is substantially a terminating load for the microphone. I do object to the radical difference in microphone loading with insertion of the 20 dB pad. This is another matter where simply designing the pad for the proper input/output impedances would have resulted in the desired attenuation without so significant a change in either microphone loading or apparent pre-amp source impe-

The choice of single-ended highlevel input ports is one that I would only grudgingly accept were I to choose components for a prospective system installation. Obviously, cost is an important factor in the design and marketing of a console in this price range; I fully recognize that frills cannot be suffered without consequence of the market place. After all, how many musicians and smallstudio operators will pay out any hard-earned cash for something so exotic as a "differential input"? I will candidly admit to prejudice in this

ATTENTION MCI 500C/D OWNERS: Your mic-inputs will sound much better with the MPC-500C/MPC-500D mic-preamp cards!

- 990 OP-AMP offers higher slew rate and output current, lower noise and distortion, and better sound than stock 5534.
- IE-16B MIC-INPUT TRANSFORMER provides one-third the distortion, 15 dB higher input levels and better sound than stock JE-115-KE.
- SERVO/DC COUPLING eliminates coupling and gain-pot capacitors resulting in much better sound without DC offset problems.
- ON-CARD REGULATION eliminates the need for the MCI "swinging transistors." Reduces crosstalk and improves sound quality. And more!



THE HARDY CO.

BOX AA631 EVANSTON, IL 60204

(312) 864-8060

matter, but only due to very bad past experiences.

It is possible to configure a very quiet, buzz- and RFI-free system of large proportions centered around a console having differential high-level input ports, even though the highlevel output ports may be singleended. Such is not the case for even a medium-scale, totally single-ended console that is the center of even a fairly small installation. Often, liberties must be taken with the grounding system to obtain initial operation of such a system. Reliability of the system, when new components are added, becomes problematical as the number of current-carrying shields and returns grows with the number of AC power cords and, presumably, ground lifts. The existence of even one device having high primary-to-secondary power transformer capacitance can upset the delicate balance that may have been previously achieved by painful trial and error. The potential for unpleasant electrical shocks to unwary personnel is always a risk in that kind of situation.

The earlier Yamaha PM-1000 consoles featured balanced, floating input and output ports through use of transformers, and it was this detail that made them so widely accepted by the sound-reinforcement fraternity. Single-ended signal ports are deadly in a hostile environment where power grounding merely conforms to local safety ordinances.

The use of phono-type connectors is another matter I have been conditioned to regard with distaste. I have had many problems with the reliability of phonos, especially where they are often connected and disconnected - gold plated or not. This is true of my home sound system, and is doubtless true of the reader's experience as well. Convenience is a marketing factor, so I will rant no more on this subject.

The clipping levels at the +4 dBv output ports was observed ranging from +20.3 to +20.6 dBv into a unit IHF load of 10 kohms: this is inadequate headroom (16 dB) for live acoustical instrument recording that is at all demanding. Because the low-level phono output ports are derived from resistive dividers, the margin before clipping is not enhanced by the dropping of the phono port output level to -10 dBv; the same 16 dB of headroom applies.

The relatively high source impedances of 430 to 600 ohms make the driving of any but high input impedance ports risky, as mentioned above. The still higher phono port source impedance, listed by Yamaha as 2,000 ohms calculated at about 4,700 ohms, bodes ill for lengths of commonly used cable that are longer than about 30

feet. Assuming the use of conservative 30 pF per foor (100 pF per meter) cable, a 30-foot (10m) run would rolloff at about 37 kHz when driven from a 4,700 ohm source.

The Yamaha RM2408 represents a degree of external beauty and a measure of fairly reasonable performance within the limits of its price. This writer's paranoia and insecurity aside, it will likely serve the moderate scale needs of a home recordist or small commercial recording facility in a cost-effective manner.

MANUFACTURER'S REPLY:

Yamaha International Corporation, Combo Products Division, replies as follows:

As pointed out in Peter's review. the RM2408 compares very favorably with the much more expensive consoles that he is accustomed to in his daily work. At just \$9,900 suggested retail, the RM2408 has a wide range of uses, including recording and many broadcast production applications. The review does not contain Peter's specific test procedures, so it is difficult to comment on his observed specs. The RM2408's hum and noise are measured with a -6dB per octave filter at 12.47 kHz; equivalent to a 20 kHz filter with infinite dB per octave attenuation.

Now an Aural Exciter for Every Audio Channel!

Now you can add the psychoacoustic exc tement of an Aural Exciter to every audio channel without filling your entire rack with stereo Aural Exciters. The new Modular Aphex Aural Exciter is designed to fit in the popular Aphex R-1 Rack System. Ten across! Or nine across in the dbx F900 Rack System.

This new modular versior restores natural brightness and presence... improves intelligibility... increases perceived loudness...and generally improves acoustic performance. All without the

unnatural distortion which car be caused with other signal processing.

See the Modular Aural Exciter at your sound professional's soon. And, while you're there, sheck out the modular Aphex EQF-2 Equalizer/Filter and the CX-1 Compressor/ Expander. For the name of your cealer, call 1-800-76-APHEX (in

California, 1-818-765-2212).



Aphex Systems Limited 13340 Saticoy St. North Hollywood, CA 9-605 (818) 765-22⁻2 TWX: 910-32⁻-5**7**62



IN-USE OPERATIONAL ASSESSMENT



LINNDRUM 9000 DIGITAL DRUM MACHINE AND SEQUENCER

Reviewed by Bobby Nathan

o many studio engineers and producers, one of the most exciting new MIDI-equipped products to be launched recently is an improvement on a drum machine that was not only considered to be the first, but is still regarded by many to be the best. The original Linn Drum LM-1 was feared by all who could not master it. Drummers found it easy to have mixed emotions about its place in the recording studio. Engineers, who had built reputations on the strength of their trademark "drum sound," also were not too thrilled about the drum machine's existence. While users felt drum machines could never replace the live drummer, nevertheless the drum machine did find a home in the studio. It has spawned many imitations — some with less features and a lower price, and others with new features. The existence of drum machines has created a staggering amount of interface problems and, of course, with these problems came an even more staggering array of devices to solve them.

Although the LM-1 was first on the market, it was not until Roger Linn introduced the LinnDrum — for almost half the price of the original LM-1 — that the drum machine era had been truly established. And Linn Electronics' newest entry, the LinnDrum 9000,

is now twice the price of the "industry-standard" LinnDrum.

At a time when the quality and advanced features of today's drum machines seem to be costing less, one would ask why Roger Linn has taken the gamble to market the LinnDrum 9000 expressly for the recording studio and financially secure producer/artist/session players? At first glance the 9000 is just another drum machine but, after a closer look, it is clear that it is no ordinary drum machine.

Front-panel Features

The LinnDrum 9000 has 18 velocity sensing pads to enable drum patterns to be programmed. Each pad (or instrument) has completely independent tunable pitch, velocity, volume and panning controls. Each sequence/pattern will remember all pitch tunings, velocity, volume and panning settings. As a result, if you append sequences, the pitch, velocity, volume and panning will switch automatically. The 9000 is the first velocity-recording drum machine equipped with only one pad for highhat, but with a most clever slider (or optional foot pedal) to enable every high hat nuance between open and closed to be duplicated. To me, a highhat sound is an immediate giveaway that you are listening to a drum

machine on a particular record. After hearing the LinnDrum 9000's high hat playing a pattern, with not only velocity and dynamics but all the open and closed timbres, it's pretty hard to tell you're listening to a machine — it sounds like a drummer with great time.

The same also holds true for the digitally recorded sounds of kick, snare, claps, two congas, sidestick, cabasa, cowbell, tambourine and, especially, the four tom-toms. Unlike the Linn-Drum, on the LinnDrum 9000 it is possible to play all four toms and the two congas simultaneously. There is also a "Tap" button which will allow you to listen to, for example, a cassette in the control room and, by tapping in two 1/4-note taps (in time with the cassette), to read the bpm (beats per minute) of the cassette's tempo and simultaneously set the LinnDrum 9000's tempo.

Another interesting little button is labelled "Repeat." When activated, the repeat button will allow you to press any of the 18 pads and have a repeating trigger for the instrument chosen. The rate is set by the error correction amount (¼ note thru 1/32-note triplet). An example would be programming in a press roll on the snare pad for as long as you hold the snare pad, with the loudness of the press roll being determined by how hard you press the pad.

A back-lit Liquid Crystal Display (LCD), which can be read easily in low light environments, shows pattern and measure numbers. The 9000 also features a "Help" button that causes the LCD to display the appropriate help message for whatever function you're currently working with.

Erasing an instrument, measure or pattern/sequence is easy: you simply press "Erase," and the LCD prompts you. For example, the display reads "Erase measure," "1 or all" and you enter the currect info. Future software updates will allow the LCD to display various screen editor functions.

There is no song mode as we have come to know it, with part numbers and corresponding pattern numbers; instead, there are only sequences. To write a song, you would append various sequences onto the end of an existing one. Instead of the display showing part numbers, it reads measure numbers. This latter feature I find to be most suited to the needs of a composer. You can also insert or delete different sequences via "Measure Number In-point" to "Measure Number Out-point" style editing. There is also a scratch-pad built into the software to aid in programming a sequence into a song.



AUDIO & DESIGN IS THE INDUSTRY LEADER IN AUDIO PROCESSING TECHNIQUES AND TECHNOLOGY. YOU'LL FIND OUR EQUIPMENT IN SUCH DIVERSE APPLICATIONS AS BROADCAST. SATELLITE UPLINKS. RECORDING. FILM. VIDEO AND EVEN SOUND REINFORCEMENT AFTER ALL. AUDIO & DESIGN OFFERS THE BEST AND MOST COMPLETE LINE OF PROCESSING GEAR IN THE WORLD WITH PRODUCT RELIABILITY AND CUSTOMER SUPPORT SECOND TO NONE.

BE READY FOR TOMORFOW'S CHALLENGES BY MAKING THE RIGHT EQUIPMENT DECISIONS TODAY CONTACT AUDIO & DESIGN FOR ALL THE DETAILS.

AUDIO & DESIGN RECORDING, INC.

P.O. Box 786 Bremerton, WA 9831C Phone 206-275-5009, 206-275-5010 Telex 15-2426 AUDIO & DESIGN RECORDING, LTD.

Unit 3 Horseshoe Park Pangbourne. Reading RG8 7TH Berkshire. England Phone (0734) 53411 UK Telex 848722

Audio+Design

THE HIT SOUND IN AUDIO SCIENCE.

Manufacturer of: Compex* and Vocal Stresser* compressor-limiters/SCAMP* modular products/Transdynamic* tri-band processor/PROPAK* EIAJ interface/Expanders/Gates/AGC amps/EQ and Filters/De-Essers/Preamps/D.A.'s/SMPTE & EBU time code products/Effects units and other accessories.



Punch...

It's the sound that every drummer desires and a goal for every recording engineer to achieve. Unfortunately, drummers are only human and drum sets aren't perfect. Thus, the need for Gatex.

With its **Program Dependent Attack**, Gatex eliminates turn-on "pop",

while maintaining attack times sufficiently short to accommodate all percussion instruments. **Program Controlled Sustain** automatically lengthens the release time as dictated by program content. To the engineer, this means short release times may be employed without creating

unwanted distortion, while the drummer hears the natural decay of his instruments preserved.

Gatex delivers the punch!

USAudio

USAudio Inc./P.O. Box 40878/NASHVILLE, TN 37204/(615) 297-1098

The new LinnDrum 9000 did not forget the live drummer either, since patterns played by a live drummer on either Simmons or compatible pads

can be recorded, as well as real drums with sensors attached. The unit comes with six trigger ins and outs; additional trigger inputs can be purchased

SUMMARY OF
LINN 9000 DIGITAL DRUM
MACHINE SPECIFICATIONS

Footswitches:
dently programma
start/stop, record

Number of sounds: 18, including bass, snare, hi-hat, four toms, two congas, two ride cymbals (regular and bell), two crash cymbals (standard and splash), cowbell, claps, cabasa, sidestick, and tambourine.

Sequences: 100 drum and 100 synth. Note capacity (keyboard recorder): Over 7,000 (expandable).

Note capacity (drums): Over 24,000 (expandable).

Internal memory: 64K (expandable).

Storage media: cassette or optional installed 3.5-inch disk drive.

Cassette interface: Mike-in, line-in, line-out.

Sync-pulse rate: preset at 48 cycles per quarter note.

Tempo range: 48 to 250 bpm.

Audio outputs: Mix outputs line level, +4 dBm VU, +14 dBm peak with all drums playing at maximum volume level into 20 kohm line input. Direct outputs — line level, typical 0 dBm VU.

External audio inputs: Line level, 2K ohm impedance. 20 Hz to 28 kHz.

Power requirements: 110V or 220V AC; 50 or 60 Hz.

Size $(H \times W \times D)$: 6 by 24 by 14 inches. Weight: 29 pounds.

MIDI-In, MIDI-Out, and MIDI-Thru

Trigger In: Six dynamic-sensitive for internal drum pads or virtually any audio source. (Expandable to 12 inputs.)

Trigger Out: Two independently programmable jacks provide an electrical trigger pulse (+5V) suitable for sychronization with external gear.

Footswitches: Two inputs independently programmable for hi-hat open/close, start/stop, record punch-in and out, erase, repeat, error correct defeat, tap tempo, or sequence increment/ decrement.

Cassette: Intended for loading and controlling data from a cassette recorder, the MIC OUT is specifically designed to accommodate cassette players with microphone input only.

Sync: During playback, the 9000 will sync itself to tape by the OUT sending a tone that can be recorded onto one track of the tape machine.

High-Hat Pedal: This feature allows the voltage control pedal to remotely control the hi-hat decay.

Click: Separate output for recording click.

Individual Outputs: Direct outs for all drum and percussion voices, thereby allowing individual signal processing of each ouput desired.

Audio Out: Left and right outputs for stereo mix.

Audio In: Two general purpose inputs to the mixer may be used for outboard gear. **OPTIONS:**

Audio input card for sampling (recording) your own sounds.

3.5-inch on-board **disk drive** to store/reload sequences and/or sounds.

64K or 128K static RAM memory expansion, up to 256K.

SMPTE reader and generator card.

Additional six trigger input card (total:

Price: \$4,990 retail for basic machine without options listed above.

Linn Electronics, Inc., 18720 Oxnard St., Tarzana, CA 91356. (818) 708-8136. as an option. Unlike the LinnDrum, the 9000's trigger inputs respond virtually instantaneously; they can also read analog triggers, allowing audio from tape with dynamics to also trigger the unit.

Data storage is by means of a new design in cassette-dump technology. In contrast to many other units, the cassette dump accepts a very wide range of level from tape. A 31/2-inch Sony disk drive is available as an option for memory storage. Unlike the LinnDrum, the 9000 enables new, alternate sounds to be loaded from cassette or floppy disk. Sound good so far? The LinnDrum 9000 will also include, as an optional extra, a sampling card that enables the user to sample up to four drum sounds at one time, and to store the samples on cassette or disk. Obviously, you could program a song and choose between hundreds of stored samples at any time during the project.

The LinnDrum 9000 now incorporates a programmable metronome that is variable from ¼-note to 1 32 triplet; the tempo of each pattern is also programmable. When merging two patterns together of different tempos — for example 124 to 117 bpm —the number of bars it will take to change tempo can be programmed, making severe changes a smooth affair. The 9000's sync tone is still a standard FSK 48 beat per ¼-note tone, but the unit will be able to read its own FSK and output all industry standard clocks: ¼ note thru 1 64-note triplets.

Future options include a sort of MIDI Clock/SMPTE-type of sync tone. Once the master multitrack tape has been striped with the sync tone, you can fast-foward, rewind, and drop

the multitrack into play anywhere on the tape, and in song mode the 9000 will act like a SMPTE transport by follow-chasing the multitrack tape and be perfectly sync with the tape every time. This is a real track saver for an eight-track studio, since the drums do not have to be printed on tape, and the latter does not have to be started from the top of the tune every time for the drums to synchronize.

MIDI Sequencer

As if all these features weren't enough, the LinnDrum 9000 is not just a drum machine. Instead, it should be considered as a multitrack tape machine for MIDI-equipped synthesizers. The sequencer section includes 99 sequences, each with 32 tracks, and features Copy a Track, Append a Track, Copy a Sequence, and Append a Sequence functions. Error correction must be determined before recording, but with the punch in/over modes, you can change the error correction for different riffs. A method you might like to try to error correct after the fact would be by patching a MIDI cable out of the MIDI-Out jack and into the MIDI-In jack, and bounce your first track to another track with error correction selected for the new track. In this way you can record in real time and choose to quantize a track later. Or you can save various performances on different tracks and then choose which track to use; you can mute playback of any track or solo it; you can either overdub on an already existing track or erase it by recording over it; you can change the MIDI channel status of any given track after it has been recorded; and so on.

The way the built-in sequencer records the data is more like a drum machine, than other sequencers. You start off by pre-determinating how many bars your sequence will be. Then, when recording on a track in that particular sequence, that track will stay in record and loop. For example, if you are trying to record a four-bar pattern that has a pickup on the 3-and of bar #4, you can start playing there, and keep recording until the 3-and of bar #4 comes around again. If you stop playing there you will hear what you just played in. If you missed a note you can add it the next time it comes around. You can even overdub pitch bend, or modulate the next time it comes around. Or you can punch-in on any track anytime without erasing what was there, unless you choose to do so. Oh, I forgot to tell you, the sequencer also records velocity. And, depending on how you compose, you can record a sequence or sequences

assembled into a song first, and then program the drums to your sequences, or vice-versa.

The controls for the sequencer are more like those of a tape recorder—you have Fast Forward, Rewind, Play, Record, and Stop. There is even a programmable autolocate button to search out a particular measure number from which to start. While listening to any sequence, you can punch-in, record, punch-out, or fast foward/rewind to a particular place (measure number) in the sequence.

The 9000's MIDI capability is totally together, since it works extremely well with the Yamaha DX7 (possibly the true test of a unit's versatility). A MIDI Echo function is provided - not to be confused with digital delay or tape slap — an example of Echo use would be the setting up of a DX7 as a master MIDI keyboard to write a bass line onto track #2A the 9000's sequencer. Track #2 is set to MII)I channel #3. A Roland Super Jupiter synthesizer controller is then plugged into the sequencer's MIDI-Out jack, and set to receive only data on MII)I channel #3. The MIDI Echo feature allows the user to monitor the sound of the Super Jupiter, while playing the DX7 keyboard during record and playback. (In fact, this topic deserves

a separate article of its own, which I will try to cover in an upcoming issue of R-e/p.)

Because the 9000 is a drum machine and a sequencer built into one unit, the need for an interface box is nonexistant. The inside of the 9000's mainframe is laid out in a similar way to the IBM PC, with extra slots for memory expansion, printer interface, monitor interface, and a modem option that would allow for a musician in L.A. to compose songs with another composer in New York. (In essence, a studio musician at home with his 9000 could download a song from the studio, add his part, and then upload it back to the studio via modem and then to tape.)

The biggest frustration with all drum machines/sequencers has been getting them to interface with other devices. The next biggest problem that has plagued us is that, up to now, sequencers have not been user friendly. The set-up time required to establish a sequencer/drum machine interface has been most time consuming. Now, with the first stand-alone drum machine/sequencer available for what I consider to be a reasonable price, it remains to be seen what affect it will have on the ever-changing recording studio industry.



Compare the Isomax II to any other microphone. Even though it measures only ⁵/₁₅" x ⁵/₈" and costs just \$189.95,* it equals *any* world-class microphone in signal purity.

And Isomax goes where other microphones cannot: Under guitar strings near the bridge, inside drums, inside pianos, clipped to horns and woodwinds, taped to amplifiers (up to 150 dB sound level!). Isomax opens up a whole new world of miking techniques – far too many to mention here. We've prepared information sheets on this subject which we will be happy to send to you free upon request. We'll also send an Isomax brochure with complete specifications.

Call or write today.

* Pro net price for Omnidirectional, Cardioid, Hypercardioid, and Bidirectional models.



COUNTRYMAN ASSOCIATES INC. 417 Stanford Ave., Redwood City, CA 94063 • (415) 364-9988

New Products

NEW SERIES 600 RECORDING CONSOLES FROM SOUNDCRAFT

Responding to the upsurge in 8- and 16-track recording facilities, the Sound-craft Series 600 is available in 16-, 24-, and 32-channel input mainframes, and features eight group outputs paralleled for 16-track operation. The standard console is fitted with a full 16-track monitor section. In addition, added flexibility is offered by means of direct channel outputs.



LED bar graph metering is standard, and the console is switchable for -10 dBv or +4 dBm operation to interface with the majority of tape machines. Six aux sends are provided, with the capability of each pair to be used either pre- or post-fader, or pre- or post-EQ on each input module. Stereo input modules are also available for audio/video post production.

The Series 600 is priced as follows: 16-channel \$6,950; 24-channel \$8,750; and 32-channel \$10,950.

SOUNDRCRAFT ELECTRONICS, INC.

For additional information circle #143

MODEL 1772 CONDENSER CARDIOD MIKE FROM ELECTRO-VOICE

Designed for use in problem sound reinforcement systems where reflection and speaker placement demand high gain-before-feedback, according to Jim Edwards, E-V's market development



manager, the new Model 1772 "maximizes gain-before-feedback through a smooth, peak-free frequency response, a fine-tuned cardiod pick-up pattern which

reduces room reverberation and rejects unwanted background noise, and innovative transducer positioning for exceptional sensitivity."

With wide dynamic range and 137 dB headroom, the new mike is said to reproduce the highest sound pressure levels without overload or distortion. Condenser design and internal LF filters minimize handling noise, and an intergral pop filter protects against wind, breath and pop.

Weighing less than 11 ounces, the 1772 features a durable Memraflex grille and a zine diecast case with non-reflecting epoxy finish. Battery or phantom power (24 to 48V) options are available.

ELECTRO-VOICE, INC.

For additional information circle #144

AXE ANNOUNCES DI-400 FOUR-WAY DIRECT BOX

The DI-400 Quad Direct Box is an AC-powered, rack-mounted version of the DI-100 direct box, and contains four separate line-level DIs with variable gain. Because the unit is capable of sending a +4 dBm signal, with plenty of headroom, direct to a multitrack, it can eliminate the need for the mixing console altogether. The rack-mounting capability eliminates cables and boxes on the floor when recording synthesizers in the control booth.



The unit can also be wall mounted in the studio's main room, or located on the floor for easy access whenever multiple direct boxes are needed in a central area — such as rhythm section or synthesizer dates, as well as live concerts.

Suggested retail price of the DI-400 is \$900.

ARTISTS X-PONENT ENGINEERING

For additional information circle #145

SCV MODEL PC-80 PHASE MEASUREMENT SYSTEM

The Model PC-80 is a portable, absolute phase measuring system allowing the checking of any audio system, including microphones, loudspeakers and loudspeaker systems, console patch points, plus studio wiring.

The system, which consists of a generator and a detector, allows measurement to be made eithe acoustically, by generating and sending a 1 kHz special wide-band pulse to a self-contained speaker and reading it with the detector's built-in microphone, or electrically through standard XLR-type connectors. In the latter mode, the generator features an output level control of 0 to 1 VRMS at 1 kohm load impedance for measurement of wired sys-

tems. Modes are switchable from internal mike, line or external mike. LEDs are provided to indicate in-phase (green), reverse phase (red) as well as power on (vellow).





The frequency spectrum is as follows: electrical mode — 1 Hz to 20 kHz (generator and detector); acoustical mode — 200 Hz to 5 kHz (generator) and 100 Hz to 15 kHz (detector). The two separate units each accept standard 9-volt batteries allowing operation of up to 50 hours each.

Suggested list price of the PC-80 is \$299.

SCV INC.

For additional information circle #146

NAKAMICHI INTRODUCES THREE-HEAD PROFESSIONAL CASSETTE DECK

The MR-1 features a unique Asymmetrical dual-capstan diffused-resonance transport, which is said to be so accurate that no pressure pad is required to maintain tape-to-head contact. A discrete three-head configuration provides perfectly accurate azimuth alignment, extended bandwidth and exceptional






dynamic range, according to Nakamichi.

Front-panel 1/4-inch, balanced line-input jacks simplify temporary connection, while rear-panel balanced XLR-type input and outputs provide permanent connection. The balanced input are 600-ohm impedance and rated input level is +4 dBm with 16 dB of headroom; minimum input level is rated at -6 dBm. Balanced line ouputs are designed for termination in a standard 600-ohm load, and have a source impedance of 100 ohms (balanced). Nominal output level is identical with nominal input level (+4 dBm), with 16 dB headroom to saturation. Also, a frontpanel headphone jack drives up to 100 mW into a four-ohm load, and is provided

SERIES 65

THE MIXER THAT DOESN'T LIVE UP TO EXPECTATIONS



If you're looking for a compact, economically priced mixer that will grow with your needs for 4, 8 or 16 track operation, you've probably been disappointed with the lack of 'Big Studio' facilities they have to offer. Series 65 is a 'Big Studio' mixer in a compact frame at a very economical price. Fully modular, these are just some of the stunning features: Four band E.Q. (incorporating 2 swept mid ranges), eight auxiliary sends (balanced), separate mic and line inputs (balanced), stereo solo, auto-mute, monitor equalisation (three band incorporating a swept mid range and routable to group or monitor), four echo returns and unique 'Group assignment' which allows 8 or 16 track recording without the need for cross patching or paralleling outputs. Technically the console offers the same sonic quality that has made TRIDENT a legend among world class recording studios around the world. Check out the SERIES 65 today. In a world where you'd expect alternatives.

Everything Audio Southern California (818) 995-4175

Ear Pro Audio Arizona (602) 267-0600 Leo's Professional Audio Northern Callifornia (415) 652- 1553 RMS Sound Northwest (503) 239-0352 Comcast Indiana (317) 849-7050 Southwest Pro Audio Texas (512) 443-4567 Trackside Engineering Southeast (404) 436-3024

Audio Techniques New York City (212) 586-5989

TRIDENT U.S.A. INC.

280 Mill Street Ext, Lancaster, Mass 01523 U.S.A. Tel: (617) 365-2130/(617) 368-0508 Telex: 951546 TRIDENT



SIL

PRECISION MAGNETIC TEST TAPES

Introducing two NEW SERIES of test tapes manufactured to IEC and NAB equalization standards with extended frequency range and using international test frequencies.

Hz		SEC.	
	1/4"	1/2"	1" & 2"
1000	30	40	60
4000	10	12	20
8000	15	20	30
16000	20	25	40
1000	10	12	20
31.5	10	12	20
40	10	12	20
63	10	12	20
100	10	12	20
125	10	12	20
250	10	12	20
500	10	12	20
1000	10	12	20
2000	10	12	20
4000	10	12	20
8000	10	12	20
10000	10	12	20
12500	12	15	25
16000	12	15	25
20000	12	15	25
1000	12	15	25

Program used on new series of test tapes at 7½, 15 & 30 IPS.

Send for free catalog.

STANDARD TAPE LABORATORY, INC.

26120 Eden Landing



Road #5, Hayward, California 94545 U.S.A. (415) 786-3546

New Products

with a headphone volume control independent of the line-output level control.

The unit features Dolby B and C noise reduction and provisions for external NR processors via phono jacks. Dual 16-segment, peak-reading meters with an attack time of 100 milliseconds and a decay time of 2 seconds indicate recording/playback levels in 2-dB steps from -20 dB to +10 dB, re: nominal level.

Frequency response is a quoted 20 Hz to 20 kHz, ±3 dB, at the -20 recording level. The geometry of the Crystalloy playback-head core is said to virtually eliminate contour effect ("head bumps") for smooth bass response; the head's submicron gap resolves wavelengths that correspond to recordings at 20 kHz and above. Wow and flutter is a quoted 0.027 WRMS, ±0.048%, weighted, peak.

The MR-1 carries a suggested retail price of \$895

NAKAMICHI U.S.A. CORP.

For additional information circle #148

WHEATSTONE MTX-80 LIVE/RECORDING CONSOLE

The latest addition to the Audioarts Engineering line of recording and sound-reinforcement consoles, the MTX-80 features continuously variable gan, phantom power, mike phase reverse, three-band semi-parametric EQ, channel on/off, direct outs, and assignable sends on all input modules.



The eight sub-groups include group on/off switches and 11-by-8 matrix outputs to provide a multitude of send for video, multitrack recording, and remote sound-reinforcement feeds. The group and master left and right modules include auxiliary inputs; the master left and right also include sweepable highpass filter and talkback.

All input and output modules utilize the company's long-throw M-104 fader and include highpass filters, patch in/out, a comprehensive solo system, and peak indicators. The console comes standard with master effects send module, effects return module, and control room module.

WHEATSTONE CORPORATION

For additional information circle #149

SHURE SM98 INSTRUMENT MICROPHONE

Described as the first professionalquality miniature unidirectional condenser

microphone designed specifically for instrument and amplifier miking, the new SM98 combines the convenience and adaptability of small size with professional performance capabilities. Reporting on the early professional acceptance of the SM98, Sandy Schroeder, Shure marketing manager/professional entertainment and general audio products, remarked: "Soundmen found placement of the SM98 quick and uncomplicated, especially around a drum set. Musicians commented on the SM98's 'natural' clean sound, and the freedom afforded by its undistracting small size. Compared with widely used, high-performance conventional instrument microphones, the SM98 offers the positioning and performance advantages of miniaturized components. and advanced condenser technology which has generally higher performance than dynamic microphones.

The mike utilizes advanced technology in its low-noise, low-distortion pre-amp, allowing it to withstand close miking of drums, brass instruments, amplifiers, and other high SPL sources without distortion. It features a flat frequency response with switchable low-end rolloff. Due to its small size — half-inch diameter, 1½ length — the SM98 is said to offer a near-perfect cardiod polar pattern at all frequencies.

Included is a unique swivel adapter that allows the microphone to be used with all standard stands, booms, and goosenecks. Specialized mounting kits for Shure's SM83 are easily adapted to the new model, as is Shure's Z-bracket for amplifier miking.

The pre-amp is powered by two standard 9-volt transistor batteries or a Simplex (phantom) power source, and features on/off and a low-end rolloff switch.

User net price on the SM98 is \$250. SHURE BROTHERS, INC.

For additional information circle #151

AUDIO+DESIGN/CALREC ANNOUNCES COMPEX 2 COMBINED LIMITER, COMPRESSOR, EXPANDER/GATE

Like the original Compex, the new model offers separate compression and expansion/gating, as well as overall peak limiting. In contrast, the dynamics control is effected with an extension of softer ratios and thresholds to -60 dB below normal operating levels — thus wide dynamic programs can be processed in a subtle manner throughout the program with ratios as low as 1.25:1, A+D/C claims



Other features include a choice of Log/Lin compressor release times, plus a unique AGC auto release characteristic. In the expander section, the ratio may be continuously varied from 1:1.2 plus auto mode for use with wide-band material. A

further function of the expander/gate section is the Gate-Hold circuit, which can be triggered to delay the selected release time by anything up to two seconds, to allow a fast release to be used and a selected beat sequence to be repeated through the rating window.

AUDIO+DESIGN/CALREC, INC.

For additional information circle #152

EAW ANNOUNCES FR-102 FULL-RANGE LOUDSPEAKER SYSTEM

Offering "high efficiency and wide coverage in a ultra-compact package," the FR-102's wide horizontal coverage and extended HF bandwidth are attributed to its new RCF N-252F compression tweeter. The N-252F utilizes magnetic dampening fluid, polymer film diaphragm, and constant horizontal geometry horn, to provide "exceptionally smooth response" up to 18 kHz with coverage greater than 120 degrees. The advanced high-temperature magnetic dampening fluid is said to significantly lower distortion at high sound pressure levels, while increasing long-term power handling.

While the small size of the FR-102 limits LF response to 70 Hz, active equalization is said to enable the useable response to be extended to 50 Hz. Additionally, the unit can be used with an optional subwoofer for applications where low bass is required.



Unusually smooth transition response $-\pm 1.5$ dB, 150 Hz to 12 khz - is claimed to be achieved through the use of a third-order equalized crossover network with large air-core inductors and 5% toleranced resistors and custom capacitors that provide 18 dB per octave slope.

The FR-102 is described as being ideal for close-field playback applications where space is limited; highly portable sound reinforcement systems, under-balcony fill systems; and, with a subwoofer, small high-level dance systems.

EASTERN ACOUSTIC WORKS

For additional information circle #153

NEW OPTIONS FOR THE KURZWEIL 250 DIGITAL SYNTHESIZER

The options include a user sampling program, an expanded 8,000-note sequencer memory, and a new block of preset sounds that triples the number of instrument voices pre-programmed into the keyboard. Also announced is a new personal computer interface for the Model 250 that enables users to store musical creations onto floppy disk.

The new Sound Modeling Program, designed for use with the Apple Macintosh personal computer, allows the sound of any acoustic instrument to be recorded, and played back on the 250 keyboard. The 250's resident programming features then can be used to modify the sampled

sounds in a variety of ways. The Sound Modeling program allows from 20 to 100 seconds of sound to be sampled, at a rate ranging from 5 to 25 kHz.

The 250's 12-track sequencer is now expandable to a total of 8,000 notes — more than twice the memory available in the standard unit. The expanded sequencer accesses board editing capabilities that allow a single track, a single note, or an entire recorded sequence to be modified, and can also be used to automatically transpose the stored sequence to a different music key, or to speed it up or slow it down.

The 250's initial 30 instrument voices are now supplemented by a new Sound Block of 15 voices, provided in the form of a ROM board that is retrofitted to the



unit. Sounds now available through the Sound Block include a choir of human voices, woodwinds, harp, and electric bass.

The new computer interface enables the memory storage capacity of the instrument to be expanded using an Apple Macintosh. Known as the MacAttach Communications Package, the interface consists of a cable and disk file management program, and allows sampled sounds, keyboard setups, sequences, or lists of setups to be stored and called from the Mac's memory.

KURZWEIL MUSIC SYSTEMS, INC.

For additional information circle #174

IMS INTRODUCES SERIES 400 AUDIO ROUTING SWITCHERS

Built-in GPIB, RS-232, and RS-422 interfaces allow an audio synchronizer, event controller, or video computer editor to control the Series 400 Smart Switcher and its functions. The unit provides up to 1,024 crosspoints in only 10½ inches of rack space, and is field-expandable to virtually any matrix size.

The Series 400 memory capability is said to speed up the process of patching and mixing audio effects, by allowing a microcomputer to access any number of tape machines and special effects sources. The operator can check on routing status from a read-out of the source and destination of all connections.


"More and more, the market is demanding increasingly sophisticated audio effects, especially in audio-for-video applications," says Jerry Kearby, IMS president. "Recording studios and video post-production houses are looking for routing switchers for their audio chains that are as flexible as their video switchers."

INTEGRATED MEDIA SYSTEMS

For additional information circle #156

SPANTA MODEL SLC-1 SOUND LEVEL CALIBRATOR

The Model SLC-1 is a pocket-size, battery operated unit that provides direct calibration of SPL level meters and other sound measuring systems, and is designed to fit one-inch and half-inch microphones. Calibration frequency is 1 kHz, providing the same value for A, B, C, D and linear weighting networks. The excitation SPL is 94 dB.



Calibration is effect by fitting the unit snugly over the microphone, pressing the pushbutton and adjusting the sensitivity of the sound measuring equipment until the meter indicates the correct SPL. Calibration accuracy is a quoted ±0.3 dB.

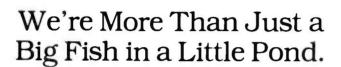
SPANTA, INC.
For additional information circle #157

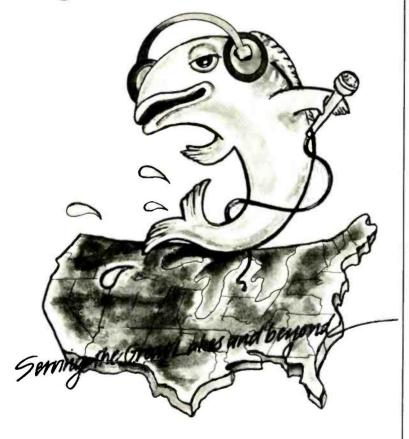
MODEL EQ213 STEREO EQUALIZER FROM SCV

The Model EQ213 2/3-octave, 13-band, stereo equalizer is intended for disk mastering, broadcast, TV and motion picture post-production, control room and PA applications. The unit features minimum phase active networks that are interally frequency adjustable, and ultra-low-noise integrated circuitry resulting in a quoted THD and IMD of 0.01%, and a SNR of 94 dB/

Each band provides a cut and boost of 12 dB (24 dB total) via long-stroke, center-detented controls. In addition, each channel features a level control that allows adjustable gain from infinite attenuation to an overall increase in 6 dB, with unity gain at the center-detent position.

Inputs are 100 kohm electronically balanced, and outputs 600-ohm balanced.





For the ultimate in professional audio and audio post-production equipment and consultation.



24166 Haggerty Road Farmington Hills, MI 48018 (313) 471-0027 994-0934 - Ann Arbor

audio professionals

Other features includes a ground lift switch, and a security cover to protect all controls against inadvertent disturbance. The unit's frequency response is 20 Hz to 20 kHz, 0, -1 dB with 3 dB down points at 10 kHz and 28 kHz. Center frequencies range from 63 Hz to 16 kHz with better than 2% accuracy. Maximum output level is +20 dBv at 1 kHz, 600 ohms. The unit's suggested list price is \$843.

SCV INC.

For additional information circle #158

SHURE RE-INTRODUCES MODEL 520D "GREEN BULLET"

First introduced over 40 years ago, the "Green Bullett" has become the preferred microphone choice of contemporary harmonica players. In addition to fitting comfortably into the harmonica player's palms without obstructing his playing technique, the 520D's specially controlled frequency response — 100 Hz to 5 kHz — is said to be ideally suited to the harmonica; it delivers the optimum amount of distortion necessary to produce the "dirty" sound that blues, rock, and country players desire.



The 520D is a controlled magnetic, omnidirectional dual-impedance microphone. In addition to hand holding, it can be mounted on a microphone stand, boom, or gooseneck. The microphone has been completely retooled and revitalized to guarantee its original performance and dependability.

User net price of the Model 520D "Green Bullett" is \$91.75.

SHURE BROTHERS INC.

For additional information circle #159

STANDARD TAPE INTRODUCES NEW SERIES OF TEST TAPES

The first new series is manufactured to international (IEC) frequency characteristics, and the second to domestic (NAB and AES) frequency characteristics. STL will continue to manufacture its existing series of NAB characteristic test tapes utilizing STL original programs.

STANDARD TAPE LABORATORY, INC.

For additional information circle #160

MODEL 525 DUAL-GATED COMPRESSOR/LIMITER FROM SYMMETRIX

Applications for the Model 525 are said to include any situation where dynamic-

range controllers are presently found—that is, anywhere there is a need for automatic gain control. The manufacturer claims that the 525 will excell in sound reinforcement applications where the expander/gate circuitry will aid in feedback suppression, and in studio vocal

proprietary fast RMS level detection circuitry, which is said to offer the best of both RMS and peak level sensing. Also featured are newly developed program-dependent attack and release circuits in both the comp/ limit and expand/gate sidechains, which provide instantaneous



tracking where the units' freedom from pumping and distortion will be greatly appreciated.

Two channels are featured in a 1%-inch rack package; the unit is capable of simultaneous compress/limit and expand/gate functions. Symetrix has incorporated its

automatic adjustment of attack and release parameters.

By arrangement with Valley People, the unit incorporates that company's TA-104 VCA.

SYMETRIX, INC.

For additional information circle #161





Aspen Audio Recording Institute Aspen, Colorado

Summer 1985 • 4 Sessions

July 1-July 14 July 15-July 28 July 29-August 11 August 12-August 25

In the splendor of the Rocky Mountains, the Aspen Audio Recording Institute offers 4 intensive hands-on workshops in live recording techniques. Faculty is drawn from noted professionals of the recording industry. Using State-of-the-Art equipment, students record daily rehearsals and concerts of the Festival presenting a full range of recording experience from orchestra to opera, contemporary to jazz.

For further information write

The Aspen Audio Recording Institute

The Aspen Music Festival 1860 Broadway Suite 401 New York New York 10023

The Aspen Music School admits students of any race color hat onal or ethnic origin.



New Products

NIKKO AUDIO ALPHA 650 POWER AMPLIFIER

The Alpha 650, which features "Exclusive Terada Circuitry," is rated at 300 watts per channel (minimum RMS, driven into eight ohms, 20 Hz to 20 kHz, with less than 0.08% total harmonic distortion). In a strapped mono mode, using a built-in bridging line transformer (BLT) circuit, the amp is rated at 500 watts RMS at eight ohms.



Designed for commercial applications, the 650 offers XLR inputs, RCA outputs, banana plugs, and ¼-inch mono phone jacks. The amp is said to be stable down to two ohms, and featuers a two-speed thermal controlled fan, responding to microprocessor commands.

NIKKO AUDIO

For additional information circle #166

SEQUENTIAL UNVEILS TOM DIGITAL DRUM MACHINE

A fully programmable drum machine featuring eight digitally recorded instrument sounds, the new unit provides programmable volume, tuning and stereo pan individually for each drum and cymbal sound.



Up to 99 rhythm patterns can be programmed, and each one can be from one to 99 measures long. Total memory capacity is more than 3,000 notes. Once a number of rhythm patterns have been recorded, the user can link them together (up to 99 different patterns) to create a whole song. Songs can be edited, copied, and appended in the same manner as patterns. Memory contents is retained even when power is off thanks to a backup battery.

TOM can be interfaced with almost any basic sequencer system through its multimode clock input and output. The unit also features MIDI, which enables volume and tuning to be programmed in real-time from any velocity-sensitive keyboard instrument.

SEQUENTIAL

For additional information circle #167

COMPLEMENTARY PHASE PARAMETRIC EQUALIZER FROM MEYER SOUND

The CP-10 is a 10-band stereo parametric equalizer featuring five bands of equalization per channel, with an additional high and low shelving cut filter for each channel. Front panel controls include boost or cut (±15 dB); center frequency selection (10:1 range), bandwidth control (0.1 to 1.1 octave); and individual in/out switches for each frequency band.

The Complementary Phase design is said to ensure that phase shift due to equalization is predictable and minimal. In fact, one side of the equalizer can be used to correct a curve set up in the other side, the manufacturer claims, and the net result is not only a flat response, but also a time delay of less than 1 millisecond.

Any frequency between 60Hz and 6 kHz can be controlled by two equalization circuits per channel (or four EQ circuits in mono operation); 20 Hz to 60 Hz and 6 kHz to 20 kHz are controlled by two EQ circuits and two shelving cut filters (or four and four in mono operation).



The cut and shelving high- and low-pass filters are so described because as each is turned from flat to maximum cut the turn-over frequency shifts and the slope steepens, providing the user with a flexible tool for house-curve tailoring or bandwidth limiting. (Using the shelving cut filters at maximum attentuation reduces the bandwidth of the equalizer to approximately three octaves between 5 kHz and 500 Hz, with a filter slope of 6 dB per octave above and below those frequencies.)

MEYERSOUND LABORATORIES, INC.

For additional information circle #168

DELTALAB MODEL CE-1700 COMPUEFFECTRON® FROM ANALOG & DIGITAL SYSTEMS

An improved version of the CompuEF-FECTRON microprocessor-controlled, real-time processor, the new Model CE-1700 adds a non-volatile memory and the capability of more than 100 user—programmable effects to the 128 pre-set programs currently available.

According to Dick DeFrietas, who will become ADS VP for professional products following the establishment of DeltaLab as a division of Analog & Digital Systems, the improved CompuEFFECTRON was developed in response to requests in the field for more programmable flexibility in digital delay effects. "With the CE-1700 NVM, the operator can create his own effecs, call up the presets when desired and sequences more

than 100 programs in multiple sequences, recalling them via the front-panel touch controls or remotely with an external foot switch. For studio use, the user can override the program mix for an 'effects-only' output."



A user can program new effects through a keypad, which are retained in the non-volatile memory until erased or re-programmed. The 128 pre-set programs include "patches" for flanging, doubling, chorusing and echoing, as well as custom patches for more unusual effects.

The unit features a quoted 20 kHz bandwidth at all delays up to 1.7 seconds, and a dynamic range of up to 90 dB with less than 0.2% distortion. Delay range is from 1 to 1,723 milliseconds, and modulation is greater than 100-1 with a speed ranging from 0.05 to 10 Hz. The sampling feature will record and store up to 1,700 milliseconds, and either play it back or repeat it on command.

ANALOG & DIGITAL SYSTEMS, INC.

For additional information circle #169

DX-1 SOUND SAMPLING SYSTEM FROM DECILLIONIX

Designed as a digital sound sampling system for Apple II series computers, the DX-1 allows any sound to be entered and played back ina variety of ways, including musically over at least a five-octave range. Software is provided for sequencing sounds under program control, or the DX-1 can be played "live" on the computer keyboard in several modes.

Menu formatted for ease of use, the software includes features for triggering and external synchronization to other electronic musical instruments and devices. User-recorded sounds can be saved to diskette.

The DX-1 system, which includes a PCB, software manual, connnecting cable, and other accessories, sells for \$349.

DECILLIONIX

For additional information circle #170

SYNCHRONOUS TECHNOLOGY UNVEILS VIDEO/AUDIO/MIDI CHASE-LOCK SYSTEM

The new computer-based system integrates several Audio/Video/MI functions which, in the past, have been performed



by separate components. Functions include chase-lock and 10-point autolocator for audio/audio or audio/video transports; digital drum set/sequencer synchronizer; SMPTE timecode readers; timecode generator with house sync; and timecode derived metronome.

keyboard recorders. When SMPL-Lock sends autolocate information to the tape transports, similar data is sent along the MIDI bus so that these instruments are "parked," waiting for the system to start them and keep them in sync with the tape transports at their new location.



The looping mode and Automatic Punch In/Out are said to simplify over-dubbing and sound editing and assembly for film or video frame rates, and drop frame or non-drop formats.

The device also allows MIDI control of digital drum sets, sequencers and digital

Owners of the SMPL System can upgrade with the addition of the multi-machine interfacing panel. Total system cost is under \$2.000.

SYNCHRONOUS TECHNOLOGIES

For additional information circle #171

Finally! A replacement for the legendary Sony TCD 5M . . . the

MARANTZ PMD 430

PORTABLE 3-HEAD CASSETTE DECK with Dolby B™, and dbx™ noise reduction

Other Outstanding Features

Pitch Control ± 6%

 3-Position Tape Selector (metal, CrO2, normal)

• 3-Position Mic Attenuator (-0, -15, -30dB)

- Bias Fine Adjustment
- Auto Shut Off
- Memory Rewind
- Auto Replay
- Limiter
- Illuminated VU Meters
- 3-Digit Tape Counter
- Impact Resistant Lexan™ Case

 4-Way Power Supply: 120VAC, 4.5VDC, 3 'D' Cells, Optional Rechargeable RB430 Battery Pack

- Built-in Speaker
- Headphone Output Jack

\$399.90

At the Stereo Department of either of our locations, or send cashiers check or money order (California residents add \$25.99 sales tax) for freight collect delivery, to:

-ADRAYS-

5575 Wilshire Boulevard Los Angeles, CA 90036 (213) 936-5118

6609 Van Nuys Boulevard Van Nuys, CA 91405 (818) 908-1500







- Frequency response: 20 Hz to 20 kHz $\pm .5 dB$
- .5mv to 6 volt RMS capacity without clipping or distortion
- •.05% THD

Whirlwind TRSP-1 transformer for signal isolation and splitting with uniform response (single secondary)

Whirlwind TRSP-2 transformer for signal isolation and splitting with uniform response (dual secondary)

Whirlwind TRHL-M transformer for Hi to Lo signal conversions and signal isolation.

The best specs in the business ... for half the price. From The Interface Specialists



THE INTERFACE SPECIALISTS

Whirlwind Music, Inc., P.O. Box 1075 Rochester, New York 14603 (716) 663-8820

Vew Products

MARSHALL ELECTRONIC ANNOUNCES AMBIENCE EFFECTS SYSTEM

The new AES-357 is said to utilize new technology to make possible true room simulation, ambience generation, stereo field generation, and related effects. The unit has a large display which shows the parameters for the 1,000 rooms and ambient environments that it is capable of generating, combined with two multifunction, high-resolution bar displays. The unit is claimed to exhibit a true 20 kHz frequency response, with resolution exceeding 16 bits.

The unit's processing technology was developed to overcome an important limitation of conventional digital systems, the company says. Other systems must time share a D-to-A converter for all output taps, severely limiting any specialized processing on any one tap. In the AES-357, each tap is converted to audio with its own circuitry; allowing specialized processing to be dedicated to each one. This facility is said to allow unprecedented control over frequency response, frequency curves, panning, amplitude and transient power responses. Further, relative and absolute phase relationships of each of these outputs is controlled to a resolution exceeding anything previously possible.

Still another new applied concept is the selection of a fully processed, amplitude, phase and frequency tailored output matrix being re-injected into another matrix not at one point, but at several chosen points simultaneously. This capability is said to allow generation of the smoother, softer reflections experienced in actual rooms.

The device also can be used alone for ambience generation, room simulation, stereo imaging manipulation and stereo synthesis; or in a special mode that will add room simulation to a current digital reverb unit.

MARSHALL ELECTRONIC

For additional information circle #175

ART UNVEILS DR2 DIGITAL REVERB

The new unit features three user presets along with front-panel KILL that mutes the reverb output; three room choices, a plate, a medium-size room and a large hall; four pre-delay settings of 0, 25, 50 and 75 milliseconds; three high-



frequency damping settings; three settings of room position (this acts like the blend on the Model 01a, controlling the mix between early reflections and later reverberation); and six settings of decay time per room. (Decay time may vary from 0.1 8 seconds, depending on the room and RT60 setting.)

In addition to the balanced mono input and stereo output facilities (as in the 01a), the DR2 also has a mono mixed output with a front-panel reverb level control, which allows it to be used in-line where normal reverb send/return adjustments are not available. The DR2 also has a level switch to allow signal level matching at lower levels. A dry kill switch is provided for the mono output, to allow external mixing to be used with the mono output.

Suggested retail price of the DR2 Digital Reverberation System is \$1,095.

APPLIED RESEARCH & TECHNOLOGY INC.

For additional information circle #176

OBERHEIMANNOUNCES "STRETCH" FOR DX DRUM MACHINE

The new add-on provides space for four rows of three drum voices each, which can be selected from the existing catalog of DX voices. The Stretch also features a MIDI Out port, to allow increased interface possibilities. Other features includes Punch In/Punch Out. Cue Tempo, Record Countdown, Drum Output Enable/Disable, Programmed Click, and Selective Loading of Songs and Sequences via an improved cassette interface

OBERHEIM ELECTRONICS

For additional information circle #177

TANNOY NFM8 CLOSE-FIELD MONITOR

The NFM8 is a ducted-port system employing an all-new eight-inch, dualconcentric driver. The unit consists of a polyolefin copolymer LF unit and a nitrogen-blown one-inch HF dome coupled to a compression horn lens. The HF unit is further cooled by ferro fluid for high power reliability. The concentrically mounted diaphragms are precisely phasealigned by Sync Source, which ensures total phase coherency at all angles.

The cabinet is constructed from MDF. the same high-impact material used in the company's live-performance systems. MDF was chosen to ensure a solid enclosure to prevent any interference with the low-frequency response. The enclosures are finished in a suede black epoxy; in addition, two sides of each cabinet employ acoustic isolation pads that provide a non-slip finish to all console surfaces while in the horizontal or vertical position. The pads also isolate the monitor from the console in order to eliminate all buzzing or rattling.

TANNOY NORTH AMERICA, INC.

For additional information circle #178

AUDIO PRECISION UNVEILS SYSTEM ONE **AUDIO TEST EQUIPMENT**

The new computerized System One is said to perform tests three to 10 times faster than the fastest equipment previously available. Nearly all common audio tests are run automatically by simply selecting the test from a menu. results being graphed while the test is Comprising a computer interface card and software designed to run on an IBM PC or Compaq, the unit provides automated or semi-automated frequency response, wow and flutter, distortion and SNR measurements. Residual noise is quoted at less than 1.5 microvolts, distortion less than 0.001%, level measurement accuracy 0.1 dB, generator output level 26.6V open-circuit, (+30 dBm into 600 ohms), and 0.05 dB flatness.

The modular system can be ordered in a large number of different configurations, and modules and options can be added later by the customer. Price of a typical configuration, including high-level balanced generator and measurement modules for level, frequency, noise, and harmonic distortion is \$5.225.

AUDIO PRECISION, INC.

For additional information circle #179

NEW SERIES OF SONY CASSETTE COPIERS FROM EDUCATIONAL ELECTRONICS CORPORATION

The Models CCP-110 and 112 are oneto-one and two-slave add-on versions, respectively, and duplicate audio cassettes at 16 times normal speed; they record both sides of a C-60 monaural cassette in approximately two minutes.

Features include the Sony-developed brushless and slotless (BSL) motors for capstan drive, channel-select, audio end and short tape indicator, auto rewind, and built-in erase head. As with all other Sony copiers, the units carry an industry-

exclusive two-year head wear warranty. **EDUCATIONAL ELECTRONICS CORP.**

For additional information circle #180

URSA MAJOR MSP-126 DIGITAL STEREO PROCESSOR

The MSP-126 perfoms a multitude of stereo processing functions, including stereo synthesis from monaural sources, precise image manipulation, ambience simulation, plus individual and cluster repeats. Applications include music recording, film and video soundtrack production, electronic music synthesis, and broadcasters that need to produce high-quality stereo source material. By utilizing PCM technology, the MSP-126 is said to deliver uncolored response over a 20 kHz bandwidth.

- Pan pot, which places the apparent location of a source anywhere in the stereo field using time delay; position and overall image width are adjustable.
- Binaural manipulation, which is similar to pan pot, but in the binaural mode for headphone applications, and adds frontto-back depth to the image via digital "reflections."
- Room generates the early reflections of a room or concert hall, with adjustable delay and dry/wet mix.
- Delay cluster generates a cluster of signal repeats, with adjustable pre-delay and mix.
- Repeats generates from two to 10 equally spaced repeats, alternating between channels, with adjustable overall length, and rising or falling gain.



The unit contains eight pre-programmed modes, each of which can be adjusted with two 16-position controls. The eight modes are as follows:

- Multi-tap stereo processing, which creates a streo image from a mono source with flat response and complete mono (left, right, and left-plus-right) compatibility, adjustable from mono to full-width.
- Comb filter stereo processing, which creates stereo using comb filters, with leftplus-right compatibility, adjustable from mono to full width.
- Scale provides a stereo comb filter whose "teeth" are at precise musical intervals, adjustable up a chromatic scale from unison to an octave plus a minor third.

Because the MSP-126 is totally software driven, new programs can be developed for it at any time.

Pro-user price for the MSP-126 Multi-Tap Stereo Processor is \$2,500.

URSA MAJOR, INC.

For additional information circle #181

SMPL[™] SMPTE Synchronization — \$2,000



- Integral SMPTE generator and reader
- Dual machine auto locate and record control
- MIDI port, metronome and pulse slave to SMPTE code
- Slave capstan may be DC or frequency servo control
- Cables for many popular machines available



Call AEA, the synchronizer specialists for your audio post production needs.

(213) 684-4461

or


(818) 798-9127

contact:



1029 N. Allen Ave. Pasadena, CA 91104

For additional information circle #183



available. Discover what thousands already know. The GT-4 works better than any gate at any price.

For complete details call or write:



Preston Wakeland

OMNI CRAFT, INC.

Rt 4 Box 40/Lockport IL 60441 (815) 838-1285

The Department of Music Pro-

duction and Engineering is now

MUSIC PRODUCTION: Applicants

must have professional experience

records, jingles, etc.) and the music

business. Appropriate degrees or

perience is desirable but not re-

quired. Teaching responsibilities

will include production courses in

records, TV, film, jingles, etc. Salary

RECORDING ENGINEER: Appli-

cants must have extensive pro-

fessional experience in the re-

cording industry (film, records,

TV, etc.), must be active

recording engineers having

recorded various musical

styles and combinations

(vocal, solo, orchestra,

and rank commensurate with

qualifications.

equivalent professional training

required. Previous teaching ex-

in music production (film, TV,

accepting applications for two

positions in its department.

assifie

RATES \$82 Per Column Inch $(2\frac{1}{4}" \times 1")$ —

One-inch minimum, payable in advance. Four inches maximum. Space over four inches will be charged for at regular display advertising rates.

EQUIPMENT for SALE

FOR SALE

Sound Workshop Series 30: ARMS automation with Super-Group. Custom redwood console w/ prod. desk. Full 336 pt. "vertical" TT patch bay. 28 I/Os. IMMACULATE CONDITION! \$15 K.

(209) 431-5275.

FOR SALE

2 Audicon Plates: \$3K ea. \$5K pr. 1 Lexicon 224 Dig. Rev. Version 4.2 \$6K

1 Sony BVU 200A \$4K 2 White EQ 1/3-oct. #4001 \$1K pr.

2 White EQ 1/6-oct. #4303 \$1.5K pr.

CONTACT: Marty Newman at (212) 687-4180

EQUIPMENT FOR SALE

10 brand-new JBL 2365 60-degree by 40degree Constant Directivity Horns. Never used, 1/3 off list price. For information call Dana Yuricich or John Ruck at Showscan Film Corp., Marina Del Rey, Ca.

(213) 827-7541.

FOR SALE

AMPEX ATR 102 w/VS0 \$6.000; UREI 811's \$1,400/pair: 30 channels Roland VCAs: make offer; Altec 729 Dual 1/3-octave EQ; Ampex/GRT 1/2-inch bin loop cassette duplicator, four slaves, all new heads: \$15,000; 4 RE-20s: \$175/each. Call David or Roger: (415) 328-8338

FOR SALE

Gotham Audio Corp. is disposing of used & demonstrator equipment. Neumann tube mike systems, fully reconditioned and guaranteed; Telefunken M15A 24/32-track and 14-inch master recorders; VMS-80 disk mastering lathe; Telcom c4D cards; and Danner faders. Call for equipment list today: Contact Russ Hamm (212) 741-7411, 10-5 EST.

EQUIPMENT FOR SALE

NEOTEK SERIES III: 28×24 with 16 busses, six echo returns, custom "pre-return" submaster fader, extra patch bay, producer's desk, leg set, patch cords, spare parts, exc. cond. Also: White 32-band EQs, \$550 ea. (312) 864-4460.

FOR SALE

Model 4-trk MCI JH-110, Ruslang cabinet, two Scully 280 2-trk, Ruslang cabinets, TEAC Model 5 console, Ampex 351 mono w/autotech C-7 electronics, Sound Workshop Series 30 16 × 8 console. Make offers. Soundhound, Inc.

45 W. 45th St. New York, NY 10036. (212) 575-8664.

ABSOLUTE PHASE?

It's possible now with the SCV absolute phase checker! Available for only \$299, with case. Exclusively from:

414 N. Sparks St. Burbank, CA 91506



Dealer and rep inquiries welcome.

tical background or equivalent professional training required. Previous teaching experience is highly desirable. Teaching responsibilities will include courses in mix, multitrack recording, etc. Salary and rank commensurate with qualifications.

etc.) Appropriate degrees, theore-

Berklee College of Music is a private four-year institution with an educational mission of practical career preparation in the various contemporary styles of today's professional music world. The 200 or more internationally respected faculty work with 2,500 students from over 75 countries and the U.S.

Please send resume, letters of reference, and supportive background materials to:

The MP&E Search Committee Office of the Dean of Faculty Berklee College of Music Dept. REP

1140 Boylston Street Boston, MA 02215

Berklee College of Music An Equal Opportunity Employer.

В

For additional information circle #184

XT-24's FOR SALE

AUDIO KINETICS has a limited number of XT-24's available. Machine interfaces are for 3M M79 and Ampex MM1200. Price is \$1.500. Phone (800) 423-3666, or (818) 980-5717.



For additional information circle #185

BUSINESS OPPORTUNITY

BUSINESS OPPORTUNITIES

Retiring: Small, complete record manufacturing plant for sale; label and jacket printing, pressing, matrix and mastering. Write to: R-e/p, Box LP, P.O. Box 2449, Hollywood, CA 90078.

STUDIO for SALE

STUDIO FOR SALE

Tulsa "LANDMARK" Studio, 24-track capacity, MCI recording equip., 60' × 40' recording floor, isolation booths, ideal for video, excellent mixing room, all in 10,000 sq. ft. bldg. Lots of offices for extra income. \$275,000. Serious buyers only:
(918) 587-1515.

MISCELLANEOUS

NEW YORK



NASHVILLE

"The Audio Rental People"

DIGITAL RECORDERS • CONSOLES

TIMECODE • WIRELESS MIKES

SYNTHESIZERS • EFFECTS

1619 Broadway, NY NY (212) 582-7360

5 albums of 180 crisp stereo sound effects grouped by category Under 50 cents a cut

Get your free demo of Write EFX, 2325 Girard S. Minneapolis, MN 55405



PRODUCTION [LIBRARY

For additional information circle #186

please mention . . . YOU SAW IT IN R-E/P

RAWLSTON RECORDING STUDIO BROOKLYN'S NEWEST AND BEST RECORDING COMPLEX

FEATURING 64-INPUT NEVE 8068 CUSTOM CONSOLE ◆ STUDER A 80 MULT ◆ A810 ¹ ₂ TK ◆ UREI 8138 ◆ CROWN PSA 2 5 ◆ CROWN 150 5 ◆ EMT 140 ◆ 2 LIVE ECHO ROOMS ◆ LEXICON PRIME TIME II ◆ EVENTIDE DIGITAL PROCESSOR ◆ DBX, NEVE, UREI COMPRESSORS ◆ API, UREI, PULTEC EGUALIZERS ◆ NEUMANN TUBES, ELECTRO VOICE, AKG, SENNHEISER, SHURE MICROPHONES ◆ YAMAHA C7 GRAND ◆ PF15 ELECTRONIC PIANO ◆ FENDER RHODES ◆ YAMAHA CUSTOM RECORDING DRUMS ◆ DX7, MINI MOOG, OBS SYNTHESIZ-ERS ◆ LINN, DMX DRUM MACHINES ◆ SVT BASS AMP ◆ ROLAND JAZZ CHORUS GUITAR AMP ◆ SIMMONS SDS7 ◆ YAMAHA NS10 ◆ AURATONES ◆ MSQ900 ◆ EMULATOR



1271 FULTON STREET, BROOKLYN, N.Y.11216 (212) 622-0010, 622-0216

— The R-e/p Library —

The following books are available from R-e/p. To order any titles listed here, simply check the appropriate box to the left. complete the coupon provided, and send this page (or photocopy), with the correct amount in U.S. currency to the address below. Allow six weeks for delivery.

☐ Handbook of Multichannel Recording	
by F. Alton Everest	\$11.50
☐ Master Handbook of Acoustics	
by F. Alton Everest	\$15.00
☐ How to build a Small Budget Recording Studio	
by F. Alton Everest	\$13.50
☐ The Platinum Rainbow	
by James Riordan and Bob Monaco	\$11.50
☐ The Musician's Guide to Independent Record Production	
by Will Connelly	\$9.50
☐ Sound Recording	
by John Eargle	\$26.50
☐ How to Make and Sell Your Own Record	
by Diane Rappaport	\$14.50
☐ Microphones, 2nd Edition	***
by Martin Clifford	\$11.75
☐ Practical Techniques for the Recording Engineer	***
by Sherman Keene	\$31.25
☐ The Microphone Handbook	*22 F0
by John Eargle	\$33.50
☐ The Recording Studio Handbook	£ 44 00
by John Woram	\$41.00
☐ Building a Recording Studio	t24 F0
by Jeff Cooper	\$31.50
☐ Acoustic Techniques for the Home and Studio	\$17.00
by F. Alton Everest	\$1 7. 00
☐ Modern Recording Techniques	\$16.45
by Robert Runstein	р 10.43
☐ Film Sound Today	\$10.00
by Larry Blake	p 10.00
Name:	
Address: City:	
State: Zin:	

All prices include postage for mailing in the United States. For all orders outside the U.S., including Canada and Mexico, please add \$5.00 per book for postage.

Total Amount Enclosed \$

Mail completed coupon to: R-e/p Library, P.O. Box 2449, Hollywood, CA 90078.

For additional information circle #18



Eastman School of Music of the University of Rochester

Analog/Digital Professional Facilities

Basic Recording Techniques June 24 - August 3

Advanced Recording Techniques July 15 · August 3


instruction by leading audio engineering professionals in: basic electronics applied to audio digital technology; acoustics; microphones; tape and disc recording; studio, remote and classical recording; signal processing; maintenance; etc.

Labs, recording sessions, mixdowns. Credit and non-credit.

Coordinator: Ros Ritchie, director of Eastman Recording Services

For further information and applications write: Summer Session, Dept. L, Eastman School of Music, 26 Gibbs St., Rochester, N.Y. 14604

Eastman School of Music of the University of Rochester provides equal opportunity.



News

- continued from page 36 . .

multitrack because of the "unique" sound texture offered by analog.

Gatica estimates that a total of approximately 115 tracks were recorded during the project, and that prior to the final mix he had 62 simultaneous digital tracks on the pair of X-800s, leaving two open tracks for the final mix.

A video shot at the A&M vocal session is scheduled to be premiered at the forthcoming Grammy Awards. The single, "We Are The World," is scheduled for imminent release; a benefit album containing various songs donated by the artists involved is also currently under consideration.

FIRST COMPUSONICS DIGITAL SYSTEM INSTALLED AT VITELLO AND ASSOCIATES

Utilizing computer technology to digitize and manipulate audio information, the new recording and playback system enables up to 30 minutes of stereo material (or 60 minutes of mono) to be sampled at a 50 kHz sampling frequency, and stored on a 140 Mbyte hard disk. According to company president Paul Vitello, the DSP-2000 currently is being used at his North Hollywood facility to produce stereo sound effects for 125 episodes of *Voltron*, a new animated television series that will feature a stereo soundtrack.

Digitized and stored sound effects can be edited by the system, and replayed against a SMPTE timecode tracks to an accuracy of 33 milliseconds (1/30 frame); future enhancements will provide synchronization accuracy to the data-block level of 1/13th of a frame, a capability considered essential for dialog editing. Also under development is a complete digital editing and mixing system for video and film soundtrack post production.

Further details from: Vitello and Associates, (818) 505-0061.

"PRO-AUDIO UPDATE" WEEKLY ELECTRONIC NEWSLETTER NOW AVAILABLE ON IMC

R-e/p is now providing a weekly electronic newsletter on the IMC EMail Service, titled "Pro-Audio Update." Compiled by editor Mel Lambert, the new service can be accessed from any IMC command-level prompt by typing "REP."

Currently, the newsletter comprises five regular categories: Latest News Items; Equipment Deliveries; People on the Move; Convention/Exhibition Schedule; and Coming in the Next Issue. Additional pages are added as necessary; recently the service was augmented with exclusive details of the Quad-Eight/Westrex business disruption, full details of which can be found elsewhere in these News pages.

For further information about the IMC EMAIL Service, contact International Management Communications at (212) 757-0347, or (213) 937-0347. To be included in future editions of "ProAudio Update" message IMC822/REP-US.

OTARI ORGANIZES MTR TECHNICAL PROGRAM

The week-long MTR User Training Technical Program will be held at the Howard Johnson Resort Lodge, North Hollywood, CA, March 3 thru 9. The seminar program comprises three days devoted to the MTR-90 Series I and II multitracks; and two days covering the MTR-10/12 two- and four-tracks.

More details from Barry Ross at Otari Corporation: (415) 592-8311.

The new Compusonics DSP-2000 digital system at Vitello and Assoc. (L to R) chief engineer Gary Simpson, Compusonics' John Stoutner, and Paul Vitello.



The company will unveil a new generation of MCI analog tape machines at the forthcoming AES Convention, Hamburg. The APR-5000 Series is based on the same transport featured in the PCM-3102 DASH-format digital two-track, and is available in mono/full-track formats (APR-5001), plus stereo two-track with and without center-channel timecode (APR-5002 and -5003, respectively); half-inch two-track headblocks and guides also will be available.



Separate 16-bit and 8-bit microprocesssors handle tape transport logic and control, plus communications with external synchronizers and editing systems. Built-in, non-volatile memory can be used to store a variety of tape-type and EQ settings, and allows various function controls to be re-assigned under softkey designations. The transport features a ceramic capstan, constant tension, a built-in SMPTE time-code reader, and will accommodate 12-inch reels.

NEW AUDIO TEST EQUIPMENT COMPANY FORMED

Audio Precision, Inc., was formed recently in Beaverton, Oregon, by four former Tektronix engineers and managers, Bob Metzler, Dr. Richard Cabot, Bruce Hofer, and Bob Wright. While not yet ready to disclose full details of its first product, the company says that their first offering will provide "significant advancements in ease of use, measurement speed, performance levels, and cost-effectiveness over anything presently available."

By focusing purely on pro-audio markets, and using the latest high technology tools and concepts, the company expects to offer instruments of direct practical relevance to the recording and production industries.

AUDIOFORCE NOW RENTING MITSUBISHI X-800 DIGITAL MULTITRACK

The recent acquisition by Audioforce, Inc., New York, brings to three the number of rental agencies offering Mitsubishi X-800 recording systems; also included are Audio Affects, Los Angeles, and Nashville's Digital Associates.

"We always buy the equipment that people ask for, and they ask for digital all the time," says Sid Zimet, Audioforce president. When not booked on sessions, the X-800 will be housed at New York's Clinton Studios, which also owns a Mitsubishi multitrack.

The new X-800 was first installed at Chicago's Audio Media Studios in late December, with Zimet supervising the delivery and instructing the client in the machine's operation. "And that took less than an hour, which is a remarkable thing about digital — it's easy to use. To say it's reliable is frankly an understatement," he adds. "We've rented out the Mitsubishi X-80 two-track for over four years, and now have three of them in service. My experience is that with a few minutes of simple instruction, they're all set — I never get a call until the project's finished. In the equipment rental business I couldn't ask for more."

With an introductory rate that

Classic Audio Consoles Trident A Range VG 40/24/24 [ex Chateau, L.A.] Trident TSM VG 40/24/40 [ex Vineyard, U.K.] Neve B078 A II Mint 40/24/32 [ex. EMI, Aust.] Neve B038 VG 36/16/24 1074 EQ Extra .55k Neve 8108 Ex 48/48/48 Necam I 190k Neve 8048 VG 30/16/24 1081 EQ [Polygon, France] Neve B10B VG 56/48/56 (ex. Abbey Road, London) 155k NEVE 510 NO 3 9/43/30 (EX. AUBEY NOW). COUNTY NEVER 16/24 Auto [Studio 70. Munich] MCI 542C LM Ex 42/32/42 Auto MCI 528 B LM Mint 28/32/28 Auto MCI 536 VU Ex 28/24/28 Auto. 28 param. 60k 40k SSL 4000E Ex 40/32/40 Auto no recall [Richlarm, U.K.] Harrison MR-2 Ex 48/32/4B Auto 145 Auditronics 501 G 18/16/18 1B mon · 8 pre's add'l Quad Eight Coronado 36/24/36 Auto discrete Soundcraft IIIB 32/24/24 4 Band EQ. TX less 101 221 Tape Transports-MCI JH 24/24T - 16T Loc III 22k MCI JH 16/24T Loc III. MCI JH 114/24T Loc III. 19k 194 Ampex ATR 104 Ampex ATR 102 6.5k Telelunken M15A 32/24T MCI JH 110B 2T 4.2k MCL.IH 110B 4T 7K 22k Ampex MM 1200 New Head 24T - 16T - Unique Processing Gear Eventide 949 Harmonizer Param EQ 40 Channel programmable 30k Necam II 40 Channel retrolit Neve. Trident. API .45k eve EQ 4 Band 1095 1 2 k Neve EQ 3 Band 1064, 1073 EC EMT 140 ST [Tube] Stereo .75k 5.5k EMT 250 21k EMT 251 Lexicon 224 XL 9.5k Teletronics LA-2a Quad Eight System 5 Olgital Reverb (15k bandwidth) 4.5k Aphex 602B Exciter Dolby M24H 13k Eventide 1745M pitch control Variety of tube Mikes available NOW!!

Variety of tube Mikes available NOW!!
Call for information on other pieces not listed in ad. or to list your used equipment for sale by Ocean Audio Call (213) 454-6043;
Telex 316706 (Ocean Audio)

WORLD FAMOUS PIANO BAG

Made only by A.A.C



For more information call Gary at (818) 506-7490

ALPHA ACOUSTIC CONTROL, LTD.



Try the refined classic VOX AC 30
Class A all tube amp and the
new VOX Venue solid state
new VOX And get back to
amps. And get back to
where you belong.



Distributed exclusively in the USA by Primo, Inc., 50 Brigham Street, Marlboro, MA 01752. (617) 480-0300. For new VOX color data sheets send \$2.00, Attn: V-1.

© 1984 PRIMO, INC.

News

includes the free use of an X-80 twotrack, Zimet expects to keep the system busy on extended projects much of the time. Housing the deck at Clinton Studios should help, he offers.

"We couldn't be more pleased with the arrangement," explains Clinton president, Bruce Merley. "We've had a great deal of interest in 64-track ability from our commercial clients. With two Mitsubishi X-800s here we can offer greatly enhanced digital service."

UNIVERSITY OF LOWELL ADDS RECORDING COURSE

The university's College of Music has introduced a Minor in Sound Recording Technology for Electrical Engineering Majors, to complement the complete revision and upgrading of its recording degree, the Bachelor of Music: Emphasis in Sound Recording Technology. The revised curriculum for primary study in SRT includes intensive work in musicianship; sound recording technology with hands-on production experience; video production; electrical engineering; acoustics; physics; mathematics;

and directed general education. The BM: SRT degree is said to prepare students for entry-level positions in all disciplines of the recording industry requiring musical abilities and critical listening.

The new Minor in SRT emphasizes repair and maintenance techniques; equipment functions and operation; aural perception of equipment functions; and research and development.

Full details from: College of Music, University of Lowell, Lowell, MA 01854. (617) 452-5000.

SMPTE OFFERING STEREO TELEVISION SEMINAR

"Stereo for Television — A Whole Different Ball Game," a one-day seminar focusing on stereo parameters for production in film and tape, jointly sponsored under the auspices of the School of Cinema-Television, University of Southern California, and the Society of Motion Picture and Television Engineers is scheduled to take place at the USC campus on Saturday, May 11.

The one-day seminar will include production and post-production considerations for film and tape, and a technical overview of system requirements. Seminar sessions, conducted by experts in their field, will also explore aspects of stereo perception, dynamic range, presentation environment, etc., as well as how to convert existing Music Videos and theatrical programs for Stereo Television.

Enrollment fee for the seminar is \$45 (including luncheon); to register call (213) 743-7469.

STOP PRESS: QUAD EIGHT/ WESTREX BUSINESS DISRUP-TION; BTX CORPORATION TAKE-OVER BY CYPHER DIGITAL

• At press time, the following statement was received from Cam Davis, president of Quad Eight/Westrex, regarding the current status of the company's business disruption:

"Quad Eight/Westrex has temporarily shut down its United States manufacturing operations while discussions regarding its possible acquisition are pending. It is anticipated that U.S. manufacturing operations will resume next week. Operations in the UK continue as normal."

The company would neither confirm nor deny rumors that current overtures are being made by Mitsubishi for the purchase of Quad Eight/Westrex. As a result of the failure of another recent acquisition attempt, Davis says, the company is "experiencing difficulties with its primary lending institution."

• On Monday, February 11, the BTX Corporation was acquired by Cypher Digital, manufacturer of a wide range of timecode products. The BTX product line, including timecode synchronizers and controllers, will be absorbed into the Cypher manufacturing capability, according to a company spokesman.

THIS ISSUE OF R-E/P IS SPONSORED BY THE FOLLOWING LIST OF ADVERTISERS A&R Record Manufacturing Co. 125 AXE 177 Jensen Tranformers 189 AXE 177 JRF Co. 174 Advans Smith 164 JVC Company of America 87 Advans 101 Klarace 101 Advans 1

Adams Smith	AXE
Adrays 191 Advance Recording 124 Agfa Gevaert 119 AKG Acoustics 111 Allen & Heath Brenell 71 Alpha Acoustic Control, Ltd. 197 Alpha Addio 163 AMEK 26 Ampex Corporation 26 ANT Telecommunications 155 Aphex Systems Ltd. 176 Applied Research and Technology 84 Aspen Music Festival 190 Audio+Design Recording 81 Audio+Design Recording 81 Audio Digital 192 Audio Engineering Associates 193 Audio Industries Corp. 32 Audio Services 138-133 Audio Services 138-133 Audio Technica US 57 Audiotec, Inc. 190 Barcus-Berry Electronics 194 Bab Systems 66 Baldwin Piano and Organ Co. 19-26 Barcus-Berry Electronics 194 Beyer Oynamic 130-131 Bruel & Kjaer 46 Bryston 165 Calrec Audio 73 Capitol Magnetics 135 Carvin Manufacturing Co. 147 Casite Recording 102 Cetec Gauss 69 CMS Digital Rentals 105 Countryman Associates 183 Crown International 3.64-169 dbx. Inc. 101 Decillionix 106 DeltaLab Research 107 Diskmakers. Inc. 107 Decillionix 106 DeltaLab Research 107 Diskmakers. Inc. 107 Decillionix 106 DeltaLab Research 107 Decillionix 106 Decillionix 106 Decillionix 106 Decillionix 106 Decillionix 107 Decillionix 107 Decillionix 108 DeltaLab Research 108 Decillionix 108 Decill	Adams Smith 16
Agra Gevaert AKG Acoustics AIlen & Heath Brenell 71 Alpha Acoustic Control, Ltd. 197 Alpha Adoio 163 AMEK 55 Ampex Corporation 22 ANT Telecommunications 155 Aphex Systems. Ltd. 175 Applied Research and Technology 84 Aspen Music Festival 196 Audio+Design Recording 191 Audio+Design Recording 191 Audio+Design/Calrec. Inc. 73 Audio Oigital 192 Audio Engineering Associates 193 Audio Industries Corp. 32 Audio Kinetics 138-138 Audio Services 132 Audio Technica US 55 Audiotec. Inc. 190 Auditronics 133 Auratone 49 B&B Systems 68 Baldwin Piano and Organ Co. 19-26 Barcus-Berry Electronics 91 Berklee College of Music 194 Beyer Oynamic 130-131 Bruel & Kjaer 46 Bryston 165 Calrec Audio 73 Capitol Magnetics 135 Carvin Manufacturing Co. 147 Castle Recording 102 Cetec Gauss 69 CMS Digital Rentals 105 Countryman Associates 183 Crown International 3.64.169 dbx. Inc. 101 Decillionix 106 Decillionix 106 Decillionix 106 Decillionix 106 Eva-Tone 117 Eventide Clockworks 61.63 Everything Audio 40 Eva-Tone 177 Eventide Clockworks 61.63 Everything Audio 40 Eva-Tone 177 Eventide Clockworks 61.63 Everything Audio 40 Everything Audio 60 E	Adrays
Agra Gevaert AKG Acoustics AIlen & Heath Brenell 71 Alpha Acoustic Control, Ltd. 197 Alpha Adoio 163 AMEK 55 Ampex Corporation 22 ANT Telecommunications 155 Aphex Systems. Ltd. 175 Applied Research and Technology 84 Aspen Music Festival 196 Audio+Design Recording 191 Audio+Design Recording 191 Audio+Design/Calrec. Inc. 73 Audio Oigital 192 Audio Engineering Associates 193 Audio Industries Corp. 32 Audio Kinetics 138-138 Audio Services 132 Audio Technica US 55 Audiotec. Inc. 190 Auditronics 133 Auratone 49 B&B Systems 68 Baldwin Piano and Organ Co. 19-26 Barcus-Berry Electronics 91 Berklee College of Music 194 Beyer Oynamic 130-131 Bruel & Kjaer 46 Bryston 165 Calrec Audio 73 Capitol Magnetics 135 Carvin Manufacturing Co. 147 Castle Recording 102 Cetec Gauss 69 CMS Digital Rentals 105 Countryman Associates 183 Crown International 3.64.169 dbx. Inc. 101 Decillionix 106 Decillionix 106 Decillionix 106 Decillionix 106 Eva-Tone 117 Eventide Clockworks 61.63 Everything Audio 40 Eva-Tone 177 Eventide Clockworks 61.63 Everything Audio 40 Eva-Tone 177 Eventide Clockworks 61.63 Everything Audio 40 Everything Audio 60 E	Advance Recording
AIDEM AUDIO AMEK AMEK AMEK AMEK AMEX Corporation 2E ANT Telecommunications Aphex Systems. Ltd. 379 Applied Research and Technology Aspen Music Festival Audio+Design Recording Audio+Design Recording Audio Digital Audio Engineering Associates 400 Audio Engineering Associates 401 Audio Engineering Associates 402 Audio Engineering Associates 403 Audio Services 403 Audio Services 404 Audio Fechnica US 407 Audiotec, Inc. 408 Audiotec, Inc. 409 Auditronics 409 Bab Systems 60 Baldwin Piano and Organ Co. 407 Barcus-Berry Electronics 91 Berklee College of Music 194 Beyer Oynamic 130-131 Bruel & Kjaer 40 Bryston 165 Calrec Audio 73 Capitol Magnetics 135 Carvin Manufacturing Co. 47 Castle Recording 102 Cetec Gauss 69 CMS Digital Rentals Countryman Associates 83 Crown International 40 dbx. Inc. 40 Decillionix 40 Decillionix 40 Decillionix 40 Decillionix 40 Decillionix 40 Decillionix 40 Forge Research 40 Busic 40	Agia Gevaert
AIDEM AUDIO AMEK AMEK AMEK AMEK AMEX Corporation 2E ANT Telecommunications Aphex Systems. Ltd. 379 Applied Research and Technology Aspen Music Festival Audio+Design Recording Audio+Design Recording Audio Digital Audio Engineering Associates 400 Audio Engineering Associates 401 Audio Engineering Associates 402 Audio Engineering Associates 403 Audio Services 403 Audio Services 404 Audio Fechnica US 407 Audiotec, Inc. 408 Audiotec, Inc. 409 Auditronics 409 Bab Systems 60 Baldwin Piano and Organ Co. 407 Barcus-Berry Electronics 91 Berklee College of Music 194 Beyer Oynamic 130-131 Bruel & Kjaer 40 Bryston 165 Calrec Audio 73 Capitol Magnetics 135 Carvin Manufacturing Co. 47 Castle Recording 102 Cetec Gauss 69 CMS Digital Rentals Countryman Associates 83 Crown International 40 dbx. Inc. 40 Decillionix 40 Decillionix 40 Decillionix 40 Decillionix 40 Decillionix 40 Decillionix 40 Forge Research 40 Busic 40	AKG Acoustics 11
AIDEM AUDIO AMEK AMEK AMEK AMEK AMEX Corporation 2E ANT Telecommunications Aphex Systems. Ltd. 379 Applied Research and Technology Aspen Music Festival Audio+Design Recording Audio+Design Recording Audio Digital Audio Engineering Associates 400 Audio Engineering Associates 401 Audio Engineering Associates 402 Audio Engineering Associates 403 Audio Services 403 Audio Services 404 Audio Fechnica US 407 Audiotec, Inc. 408 Audiotec, Inc. 409 Auditronics 409 Bab Systems 60 Baldwin Piano and Organ Co. 407 Barcus-Berry Electronics 91 Berklee College of Music 194 Beyer Oynamic 130-131 Bruel & Kjaer 40 Bryston 165 Calrec Audio 73 Capitol Magnetics 135 Carvin Manufacturing Co. 47 Castle Recording 102 Cetec Gauss 69 CMS Digital Rentals Countryman Associates 83 Crown International 40 dbx. Inc. 40 Decillionix 40 Decillionix 40 Decillionix 40 Decillionix 40 Decillionix 40 Decillionix 40 Forge Research 40 Busic 40	Allen & Heath Brenell 7
AMEK Ampex Corporation ANT Telecommunications Aphex Systems. Ltd. AT Telecommunications Aphex Systems. Ltd. Ty Applied Research and Technology Aspen Music Festival Audio+Design Recording Audio+Design Recording Audio+Design/Calrec. Inc. Ty Audio Oigital Audio Engineering Associates Audio Industries Corp. Audio Services Audio Services Audio-Technica US Audio-Technica US Audio-Technica US Audiotec. Inc. Bab Systems Baldwin Plano and Organ Co. Barcus-Berry Electronics Barcus-Berry Electronics Berklee College of Music. Beyer Oynamic Bryston Calrec Audio Toster Recording Coetec Gauss Carvin Manufacturing Co. Toster Recording Cetec Gauss Countryman Associates Bobx Inc. Dob Electronics	Alpha Acoustic Control, Ltd
Audio Oigital 92 Audio Engineering Associates 193 Audio Industries Corp. 32 Audio Kinetics 138-139 Audio Services 138-139 Audio Technica US 57 Audiotec, Inc. 90 Auditronics 33 Auratone 49 B&B Systems 68 Baldwin Piano and Organ Co. 19-26 Barcus-Berry Electronics 91 Berklee College of Music 194 Beyer Oynamic 130-131 Bruel & Kjaer 46 Bryston 65 Calrec Audio 75 Capitol Magnetics 35 Carvin Manufacturing Co. 147 Castle Recording 90 Cetec Gauss 65 CMS Digital Rentals 95 Countryman Associates 183 Crown International 3.64.169 dbx. Inc. 90 Decillionix 100 DeltaLab Research 136 Digital Entertainment Corp. 6-7 Diskmakers. Inc. 101 Decillionix 96 Eva-Tone 17 Eventide Clockworks 61.63 Everything Audio 40 FCC Fittings 90 Forge Recording 22 Garfield Electronics 99 GML. Inc. 53 Goldline 35 Gotham Audio Corp. 43 Hardy Company 178 Harrison Systems 93 Future Disc 90 Garfield Electronics 99 GML. Inc. 53 Goldline 35 Gotham Audio Corp. 188 HRC Magnetics 124 Hy James 188 HRC Magnetics 124 Hy James 188 HRC Communications Group. Inc. 166	Alpha Audio
Audio Oigital 92 Audio Engineering Associates 193 Audio Industries Corp. 32 Audio Kinetics 138-139 Audio Services 138-139 Audio Technica US 57 Audiotec, Inc. 90 Auditronics 33 Auratone 49 B&B Systems 68 Baldwin Piano and Organ Co. 19-26 Barcus-Berry Electronics 91 Berklee College of Music 194 Beyer Oynamic 130-131 Bruel & Kjaer 46 Bryston 65 Calrec Audio 75 Capitol Magnetics 35 Carvin Manufacturing Co. 147 Castle Recording 90 Cetec Gauss 65 CMS Digital Rentals 95 Countryman Associates 183 Crown International 3.64.169 dbx. Inc. 90 Decillionix 100 DeltaLab Research 136 Digital Entertainment Corp. 6-7 Diskmakers. Inc. 101 Decillionix 96 Eva-Tone 17 Eventide Clockworks 61.63 Everything Audio 40 FCC Fittings 90 Forge Recording 22 Garfield Electronics 99 GML. Inc. 53 Goldline 35 Gotham Audio Corp. 43 Hardy Company 178 Harrison Systems 93 Future Disc 90 Garfield Electronics 99 GML. Inc. 53 Goldline 35 Gotham Audio Corp. 188 HRC Magnetics 124 Hy James 188 HRC Magnetics 124 Hy James 188 HRC Communications Group. Inc. 166	Amery Co-postion
Audio Oigital 92 Audio Engineering Associates 193 Audio Industries Corp. 32 Audio Kinetics 138-139 Audio Services 138-139 Audio Technica US 57 Audiotec, Inc. 90 Auditronics 33 Auratone 49 B&B Systems 68 Baldwin Piano and Organ Co. 19-26 Barcus-Berry Electronics 91 Berklee College of Music 194 Beyer Oynamic 130-131 Bruel & Kjaer 46 Bryston 65 Calrec Audio 75 Capitol Magnetics 35 Carvin Manufacturing Co. 147 Castle Recording 90 Cetec Gauss 65 CMS Digital Rentals 95 Countryman Associates 183 Crown International 3.64.169 dbx. Inc. 90 Decillionix 100 DeltaLab Research 136 Digital Entertainment Corp. 6-7 Diskmakers. Inc. 101 Decillionix 96 Eva-Tone 17 Eventide Clockworks 61.63 Everything Audio 40 FCC Fittings 90 Forge Recording 22 Garfield Electronics 99 GML. Inc. 53 Goldline 35 Gotham Audio Corp. 43 Hardy Company 178 Harrison Systems 93 Future Disc 90 Garfield Electronics 99 GML. Inc. 53 Goldline 35 Gotham Audio Corp. 188 HRC Magnetics 124 Hy James 188 HRC Magnetics 124 Hy James 188 HRC Communications Group. Inc. 166	ANT Telecommunications 15
Audio Oigital 92 Audio Engineering Associates 193 Audio Industries Corp. 32 Audio Kinetics 138-139 Audio Services 138-139 Audio Technica US 57 Audiotec, Inc. 90 Auditronics 33 Auratone 49 B&B Systems 68 Baldwin Piano and Organ Co. 19-26 Barcus-Berry Electronics 91 Berklee College of Music 194 Beyer Oynamic 130-131 Bruel & Kjaer 46 Bryston 65 Calrec Audio 75 Capitol Magnetics 35 Carvin Manufacturing Co. 147 Castle Recording 90 Cetec Gauss 65 CMS Digital Rentals 95 Countryman Associates 183 Crown International 3.64.169 dbx. Inc. 90 Decillionix 100 DeltaLab Research 136 Digital Entertainment Corp. 6-7 Diskmakers. Inc. 101 Decillionix 96 Eva-Tone 17 Eventide Clockworks 61.63 Everything Audio 40 FCC Fittings 90 Forge Recording 22 Garfield Electronics 99 GML. Inc. 53 Goldline 35 Gotham Audio Corp. 43 Hardy Company 178 Harrison Systems 93 Future Disc 90 Garfield Electronics 99 GML. Inc. 53 Goldline 35 Gotham Audio Corp. 188 HRC Magnetics 124 Hy James 188 HRC Magnetics 124 Hy James 188 HRC Communications Group. Inc. 166	Anhay Systems Ltd 17
Audio Oigital 92 Audio Engineering Associates 193 Audio Industries Corp. 32 Audio Kinetics 138-139 Audio Services 138-139 Audio Technica US 57 Audiotec, Inc. 90 Auditronics 33 Auratone 49 B&B Systems 68 Baldwin Piano and Organ Co. 19-26 Barcus-Berry Electronics 91 Berklee College of Music 194 Beyer Oynamic 130-131 Bruel & Kjaer 46 Bryston 65 Calrec Audio 75 Capitol Magnetics 35 Carvin Manufacturing Co. 147 Castle Recording 90 Cetec Gauss 65 CMS Digital Rentals 95 Countryman Associates 183 Crown International 3.64.169 dbx. Inc. 90 Decillionix 100 DeltaLab Research 136 Digital Entertainment Corp. 6-7 Diskmakers. Inc. 101 Decillionix 96 Eva-Tone 17 Eventide Clockworks 61.63 Everything Audio 40 FCC Fittings 90 Forge Recording 22 Garfield Electronics 99 GML. Inc. 53 Goldline 35 Gotham Audio Corp. 43 Hardy Company 178 Harrison Systems 93 Future Disc 90 Garfield Electronics 99 GML. Inc. 53 Goldline 35 Gotham Audio Corp. 188 HRC Magnetics 124 Hy James 188 HRC Magnetics 124 Hy James 188 HRC Communications Group. Inc. 166	Annied Receased and Technology
Audio Oigital 92 Audio Engineering Associates 193 Audio Industries Corp. 32 Audio Kinetics 138-139 Audio Services 138-139 Audio Technica US 57 Audiotec, Inc. 90 Auditronics 33 Auratone 49 B&B Systems 68 Baldwin Piano and Organ Co. 19-26 Barcus-Berry Electronics 91 Berklee College of Music 194 Beyer Oynamic 130-131 Bruel & Kjaer 46 Bryston 65 Calrec Audio 75 Capitol Magnetics 35 Carvin Manufacturing Co. 147 Castle Recording 90 Cetec Gauss 65 CMS Digital Rentals 95 Countryman Associates 183 Crown International 3.64.169 dbx. Inc. 90 Decillionix 100 DeltaLab Research 136 Digital Entertainment Corp. 6-7 Diskmakers. Inc. 101 Decillionix 96 Eva-Tone 17 Eventide Clockworks 61.63 Everything Audio 40 FCC Fittings 90 Forge Recording 22 Garfield Electronics 99 GML. Inc. 53 Goldline 35 Gotham Audio Corp. 43 Hardy Company 178 Harrison Systems 93 Future Disc 90 Garfield Electronics 99 GML. Inc. 53 Goldline 35 Gotham Audio Corp. 188 HRC Magnetics 124 Hy James 188 HRC Magnetics 124 Hy James 188 HRC Communications Group. Inc. 166	Asnen Music Festival
Audio Oigital 92 Audio Engineering Associates 193 Audio Industries Corp. 32 Audio Kinetics 138-138 Audio Services 138-138 Audio-Technica US 57 Audiotec, Inc. 90 Auditronics 33 Audio-Technica US 57 Audiotec, Inc. 90 Auditronics 33 Auratone 49 B&B Systems 68 Baldwin Piano and Organ Co. 19-26 Barcus-Berry Electronics 91 Berklee College of Music. 194 Beyer Oynamic 130-131 Bruel & Kjaer 46 Bryston 65 Calrec Audio 73 Capitol Magnetics 35 Carvin Manufacturing Co. 147 Castle Recording 02 Cetec Gauss 65 CMS Digital Rentals 05 Countryman Associates 183 Crown International 3.64.169 dbx. Inc. 101 DeltaLab Research 136 Digital Entertainment Corp. 6-7 Diskmakers, Inc. 102 DOD Electronics 90 Eastman School of Music 196 Eva-Tone 17 Eventide Clockworks 61.63 Everything Audio 40 FCC Fittings 90 Forge Recording 22 Garlield Electronics 99 GML. Inc. 53 Goldline 35 Gotham Audio Corp. 43 Hardy Company 178 Harrison Systems 93 FRC Magnetics 124 Hy James 188 IAN Communications Group. Inc. 166	Audin+Design Recording 18
Audio Digital Audio Engineering Associates Audio Industries Corp. 32 Audio Kinetics 33-34 Audio Services 33 Audio-Technica US 57 Audiotec, Inc. 39 Audiotec, Inc. 39 Audiotec, Inc. 30 Audiotec, Inc. 30 Audiotec, Inc. 31 Auratone 32 Bab Systems 33 Auratone 34 Bab Systems 36 Baldwin Piano and Organ Co. 39 Berklee College of Music. 39 Berklee College of Music. 39 Beryer Oynamic. 30-131 Bruel & Kjaer 39 Beryer Oynamic. 30-131 Bruel & Kjaer 30 Bryston 30 Carvin Manufacturing Co. 31 Carvin Manufacturing Co. 35 Carvin Manufacturing Co. 36 CMS Digital Rentals 36 Crown International 36 Crown International 36 Crown International 36 Crown International 36 Digital Entertainment Corp. 36 DOD Electronics 30 DOD Electronics 30 Eva-Tone 31 Eventide Clockworks 31 Everything Audio 47 Forge Recording 42 Forge Recording 53 Forge Recording 64 FOC Fittings 65 Forge Recording 67	
Audio Industries Corp. 32 Audio Kinetics 138-139 Audio Services 138-139 Audio Technica US 57 Audiotec, Inc. 90 Auditronics 33 Auratone 49 B&B Systems 66 Baldwin Piano and Organ Co. 19-26 Barcus-Berry Electronics 91 Beyer Oynamic 130-131 Bruel & Kjaer 46 Bryston 65 Calrec Audio 73 Capitol Magnetics 35 Carvin Manufacturing Co. 147 Castle Recording 02 Cetec Gauss 65 CMS Digital Rentals 05 Countryman Associates 183 Crown International 3.64.169 dbx. Inc. 101 DeltaLab Research 36 Digital Entertainment Corp. 6-7 Diskmakers. Inc. 102 DOD Electronics 90 Eastman School of Music 96 Eva-Tone 17 Eventide Clockworks 61.63 Everything Audio 40 FCC Fittings 90 Forge Recording 23 Fostex 96 Full Compass Systems 93 Future Disc 90 Garlield Electronics 99 GML. Inc. 53 Goldline 35 Gotham Audio Corp. 35 Hardy Company 178 Harrison Systems 93 Hardy Company 178 Harrison Systems 94 Hy James 188 IAN Communications Group. Inc. 186	Audio Oigital
Audio Industries Corp. 32 Audio Kinetics 138-139 Audio Services 138-139 Audio Technica US 57 Audiotec, Inc. 90 Auditronics 33 Auratone 49 B&B Systems 66 Baldwin Piano and Organ Co. 19-26 Barcus-Berry Electronics 91 Beyer Oynamic 130-131 Bruel & Kjaer 46 Bryston 65 Calrec Audio 73 Capitol Magnetics 35 Carvin Manufacturing Co. 147 Castle Recording 02 Cetec Gauss 65 CMS Digital Rentals 05 Countryman Associates 183 Crown International 3.64.169 dbx. Inc. 101 DeltaLab Research 36 Digital Entertainment Corp. 6-7 Diskmakers. Inc. 102 DOD Electronics 90 Eastman School of Music 96 Eva-Tone 17 Eventide Clockworks 61.63 Everything Audio 40 FCC Fittings 90 Forge Recording 23 Fostex 96 Full Compass Systems 93 Future Disc 90 Garlield Electronics 99 GML. Inc. 53 Goldline 35 Gotham Audio Corp. 35 Hardy Company 178 Harrison Systems 93 Hardy Company 178 Harrison Systems 94 Hy James 188 IAN Communications Group. Inc. 186	Audio Engineering Associates
B&B Systems 68 Badwin Piano and Organ Co. 19-26 Barcus-Berry Electronics 91 Berklee College of Music 194 Beyer Oynamic 130-131 Bruel & Kjaer 46 Bryston 165 Calrec Audio 73 Capitol Magnetics 135 Carvin Manufacturing Co. 147 Castle Recording 102 Cetec Gauss 69 CMS Digital Rentals 105 Countryman Associates 83 Crown International 3.64.169 dbx. Inc. 101 Decillionix 106 Decillionix 106 Decillionix 106 Deptalab Research 136 Digital Entertainment Corp. 6-7 Diskmakers. Inc. 122 DOD Electronics 196 Eva-Tone 117 Eventide Clockworks 61.63 Everything Audio 40 Forge Recording 123 Forge Recording <td>Audio Industries Corp</td>	Audio Industries Corp
B&B Systems 68 Badwin Piano and Organ Co. 19-26 Barcus-Berry Electronics 91 Berklee College of Music 194 Beyer Oynamic 130-131 Bruel & Kjaer 46 Bryston 165 Calrec Audio 73 Capitol Magnetics 135 Carvin Manufacturing Co. 147 Castle Recording 102 Cetec Gauss 69 CMS Digital Rentals 105 Countryman Associates 83 Crown International 3.64.169 dbx. Inc. 101 Decillionix 106 Decillionix 106 Decillionix 106 Deptalab Research 136 Digital Entertainment Corp. 6-7 Diskmakers. Inc. 122 DOD Electronics 196 Eva-Tone 117 Eventide Clockworks 61.63 Everything Audio 40 Forge Recording 123 Forge Recording <td>Audio Kinetics</td>	Audio Kinetics
B&B Systems 68 Badwin Piano and Organ Co. 19-26 Barcus-Berry Electronics 91 Berklee College of Music 194 Beyer Oynamic 130-131 Bruel & Kjaer 46 Bryston 165 Calrec Audio 73 Capitol Magnetics 135 Carvin Manufacturing Co. 147 Castle Recording 102 Cetec Gauss 69 CMS Digital Rentals 105 Countryman Associates 83 Crown International 3.64.169 dbx. Inc. 101 Decillionix 106 Decillionix 106 Decillionix 106 Deptalab Research 136 Digital Entertainment Corp. 6-7 Diskmakers. Inc. 122 DOD Electronics 196 Eva-Tone 117 Eventide Clockworks 61.63 Everything Audio 40 Forge Recording 123 Forge Recording <td>Audio Services</td>	Audio Services
B&B Systems 68 Badwin Piano and Organ Co. 19-26 Barcus-Berry Electronics 91 Berklee College of Music 194 Beyer Oynamic 130-131 Bruel & Kjaer 46 Bryston 165 Calrec Audio 73 Capitol Magnetics 135 Carvin Manufacturing Co. 147 Castle Recording 102 Cetec Gauss 69 CMS Digital Rentals 105 Countryman Associates 83 Crown International 3.64.169 dbx. Inc. 101 Decillionix 106 Decillionix 106 Decillionix 106 Deptalab Research 136 Digital Entertainment Corp. 6-7 Diskmakers. Inc. 122 DOD Electronics 196 Eva-Tone 117 Eventide Clockworks 61.63 Everything Audio 40 Forge Recording 123 Forge Recording <td>Audio-lechnica US</td>	Audio-lechnica US
Bab	Auditorio
B&B Systems 68 Badwin Piano and Organ Co. 19-26 Barcus-Berry Electronics 91 Berklee College of Music 194 Beyer Oynamic 130-131 Bruel & Kjaer 46 Bryston 165 Calrec Audio 73 Capitol Magnetics 135 Carvin Manufacturing Co. 147 Castle Recording 102 Cetec Gauss 69 CMS Digital Rentals 105 Countryman Associates 83 Crown International 3.64.169 dbx. Inc. 101 Decillionix 106 Decillionix 106 Decillionix 106 Deptalab Research 136 Digital Entertainment Corp. 6-7 Diskmakers. Inc. 122 DOD Electronics 196 Eva-Tone 117 Eventide Clockworks 61.63 Everything Audio 40 Forge Recording 123 Forge Recording <td>Augstone</td>	Augstone
Beyer Dynamic	
Beyer Dynamic	Raldwin Piano and Orman Co. 10.9
Beyer Dynamic	Barcus-Rerry Flectronics 9
Beyer Dynamic	Berklee College of Music 19
Bruel & Kjaer 46 Bryston 165 Calrec Audio 73 Capitol Magnetics 135 Carvin Manufacturing Co. 147 Castle Recording 102 Cetec Gauss 69 CMS Digital Rentals 105 Countryman Associates 183 Crown International 3.64.169 dbx. Inc. 101 Decillionix 105 DeltaLab Research 136 Digital Entertainment Corp. 6-7 Diskmakers. Inc. 122 DOD Electronics - 105 Eastman School of Music. 196 Eva-Tone 117 Eventide Clockworks 61.63 Everything Audio 46 FCC Fittings 196 Forge Recording 123 Fostex 96 Full Compass Systems 95 Future Disc 96 Garfield Electronics 99 Garfield Electronics 99 Garfield Electronics 99 Gotham Audio Corp. 35 Hardy Company 176 Harrison Systems 188 HRC Magnetics 124 Hy James 188 IAN Communications Group. Inc. 116	Bever uvnamic
Bryston 165 Calrec Audio 73 Capitol Magnetics 135 Carvin Manufacturing Co. 147 Castle Recording 102 Cetec Gauss 69 CMS Digital Rentals 105 Countryman Associates 83 Crown International 3.64.169 dbx. Inc. 101 Decillionix 106 DeltaLab Research 136 Digital Entertainment Corp. 6-7 Diskmakers. Inc. 122 DOD Electronics 109 Eastman School of Music 196 Eva-Tone 117 Everything Audio 40 FCC Fittings 196 Forge Recording 123 Forge Recording 123 Fostex 96 Full Compass Systems 93 Future Disc 90 Garlield Electronics 99 Gotham Audio Corp. 35 Hardy Company 178 Hardy Company 178	Bruel & Klaer
Carriec Audio 73 Capitol Magnetics 135 Carvin Manufacturing Co. 147 Castle Recording 09 Cetec Gauss 69 CMS Digital Rentals 95 Countryman Associates 183 Crown International 3.64.169 dbx. Inc. 91 Decillionix 106 Decillionix 106 Dejital Entertainment Corp. 6-7 Diskmakers. Inc. 122 DOD Electronics 99 Eastman School of Music 196 Eva-Tone 117 Eventide Clockworks 61.63 Everything Audio 46 FCC Fittings 99 Forge Recording 123 Fostex 96 Full Compass Systems 95 Future Disc 96 Garfield Electronics 99 GML. Inc. 53 Goldline 95 Gotham Audio Corp. 35 Hardy Company 178 Harrison Systems 99 Harrison Systems 99 HRC Magnetics 124 Hy James 188 HAN Communications Group. Inc. 166	Bryston 16
Castle Recording 02 Cetec Gauss 69 CMS Digital Rentals 105 Countryman Associates 183 Crown International 3.64.169 dbx. Inc. 101 Decillionix 106 DeltaLab Research 136 Digital Entertainment Corp. 6-7 Diskmakers. Inc. 122 DOD Electronics 109 Eastman School of Music. 196 Eva-Tone 117 Eventide Clockworks 61.63 Everything Audio 40 FCC Fittings 196 Forge Recording 123 Fostex 96 Full Compass Systems 93 Full Compass Systems 93 Full Compass Systems 93 Goldline 43 Gotham Audio Corp. 35 Hardy Company 178 Harrison Systems 94 HRC Magnetics 124 Hy James 188 IAN Communications Group. Inc.	Calrec Audio 7
Castle Recording 02 Cetec Gauss 69 CMS Digital Rentals 105 Countryman Associates 183 Crown International 3.64.169 dbx. Inc. 101 Decillionix 106 DeltaLab Research 136 Digital Entertainment Corp. 6-7 Diskmakers. Inc. 122 DOD Electronics 109 Eastman School of Music. 196 Eva-Tone 117 Eventide Clockworks 61.63 Everything Audio 40 FCC Fittings 196 Forge Recording 123 Fostex 96 Full Compass Systems 93 Full Compass Systems 93 Full Compass Systems 93 Goldline 43 Gotham Audio Corp. 35 Hardy Company 178 Harrison Systems 94 HRC Magnetics 124 Hy James 188 IAN Communications Group. Inc.	Capitol Magnetics
Cetec Gauss 69 CMS Digital Rentals 105 Countryman Associates 183 Crown International 3.64.169 dbx. Inc. 101 Decillionix 106 DeltaLab Research 136 Digital Entertainment Corp. 6-7 Diskmakers. Inc. 122 DOD Electronics 109 Eastman School of Music 196 Eva-Tone 117 Eventide Clockworks 61.63 Everything Audio 40 FCC Fittings 190 Fostex 90 Full Compass Systems 90 Full Compass Systems 90 Full Compass Systems 90 Gotham Audio Corp. 35 Hardy Company 178 Harrison Systems 90 HRC Magnetics 124 Hy James 188 IAN Communications Group. Inc. 106	Carvin Manufacturing Co
Countryman Associates	Catao Cause
Countryman Associates	CMS Digital Rentale
dbx. Inc. 101 Decillionix 106 DeltaLab Research 136 Digital Entertainment Corp. 6-7 Diskmakers. Inc. 122 DOD Electronics 105 Eastman School of Music 196 Eva-Tone 117 Eventide Clockworks 61.63 Everything Audio 40 FCC Fittings 196 Forge Recording 127 Fostex 96 Full Compass Systems 90 Full Compass Systems 90 Future Disc 90 Garfield Electronics 90 GML. Inc. 50 Goldline 143 Gotham Audio Corp. 35 Harrison Systems 144 HRC Magnetics 124 Hy James 186 IAN Communications Group. Inc. 116	Countryman Associates 18
dbx. Inc. 101 Decillionix 106 DeltaLab Research 136 Digital Entertainment Corp. 6-7 Diskmakers. Inc. 122 DOD Electronics 105 Eastman School of Music 196 Eva-Tone 117 Eventide Clockworks 61.63 Everything Audio 40 FCC Fittings 196 Forge Recording 127 Fostex 96 Full Compass Systems 90 Full Compass Systems 90 Future Disc 90 Garfield Electronics 90 GML. Inc. 50 Goldline 143 Gotham Audio Corp. 35 Harrison Systems 144 HRC Magnetics 124 Hy James 186 IAN Communications Group. Inc. 116	Crown International 3.64.16
Decillionix	dbx. Inc. 10
DeltaL ab Research 136 Digital Entertainment Corp. 6-7 Diskmakers. Inc. 122 DOD Electronics - 105 196 Eva-Tone 117 Eventide Clockworks 61.63 Everything Audio 4 FCC Fittings 196 Forge Recording 122 Fostex 96 Full Compass Systems 93 Future Disc 96 Garfield Electronics 95 GML Inc. 53 Goldline 143 Gotham Audio Corp. 35 Hardy Company 176 Harrison Systems 124 HRC Magnetics 124 Hy James 186 IAN Communications Group. Inc. 116	Decillionix 10
Diskmakers. Inc. 122 DOD Electronics - 109 Eastman School of Music. 196 Eva-Tone 117 Evenythide Clockworks 61.63 Everything Audio 40 FCC Fittings 196 Forge Recording 12 Fostex 96 Full Compass Systems 93 Future Disc 90 Garfield Electronics 99 GML. Inc. 53 Goldline 14 Gotham Audio Corp. 35 Hardy Company 178 Harrison Systems 12 HRC Magnetics 124 Hy James 186 IAN Communications Group. Inc. 116	DeltaLab Research
Diskmakers. Inc. 122 DOD Electronics - Eastman School of Music. 198 Eva-Tone 117 Eventide Clockworks 61.63 Everything Audio 40 FCC Fittings 199 Forge Recording 12 Fostex 96 Full Compass Systems 97 Future Disc 99 Garfield Electronics 99 GML. Inc. 55 Goldline 14 Gotham Audio Corp. 35 Hardy Company 176 Harrison Systems 18 HRC Magnetics 124 Hy James 186 IAN Communications Group. Inc. 116	Digital Entertainment Corp 6-
Eastman School of Music 196 Eva-Tone 117 Eventide Clockworks 61.63 Everything Audio 4 FCC Fittings 190 Forge Recording 123 Fostex 96 Full Compass Systems 9 Future Disc 9 Garfield Electronics 95 GML Inc 53 Goldline 143 Gotham Audio Corp. 35 Hardy Company 176 Harrison Systems 18 HRC Magnetics 124 Hy James 186 IAN Communications Group. Inc. 116	Diskmakers, Inc
Eva-Tone 117 Eventide Clockworks 61.63 Everything Audio 4 FCC Fittings 196 Forge Recording 123 Fostex 96 Full Compass Systems 93 Future Disc 90 Garfield Electronics 95 GML Inc. 53 Goldline 43 Gotham Audio Corp. 35 Hardy Company 176 Harrison Systems 124 HRC Magnetics 124 Hy James 186 IAN Communications Group. Inc. 116	DOD Electronics 10
Everything Audio	Eastman School of Music
Everything Audio	Eventide Cheliuselle
FCC Fittings 190 Forge Recording 122 Fostex 96 Full Compass Systems 93 Future Disc 90 Garfield Electronics 95 GML. Inc. 53 Goldline 143 Gotham Audio Corp. 35 Hardy Company 176 Harrison Systems 184 HRC Magnetics 124 Hy James 186 IAN Communications Group. Inc. 116	Everything Audio
Fostex Full Compass Systems 95 Future Disc 95 Garfield Electronics 95 GML. Inc. 55 Goldline 145 Gotham Audio Corp. 35 Hardy Company 176 Harrison Systems 5 HRC Magnetics 124 Hy James 186 IAN Communications Group. Inc. 116	FCC Fittings 10
Fostex Full Compass Systems 95 Future Disc 95 Garlield Electronics 95 GML. Inc. 55 Goldline 145 Gotham Audio Corp. 35 Hardy Company 176 Harrison Systems 5 HRC Magnetics 124 Hy James 186 IAN Communications Group. Inc. 116	Forne Recording 19
Future Disc 90 Garfield Electronics 99 GML. Inc. 53 Goldline 144 Gotham Audio Corp. 35 Hardy Company 178 Harrison Systems 5 HRC Magnetics 124 Hy James 188 IAN Communications Group. Inc. 116	Foster
Future Disc 90 Garfield Electronics 99 GML. Inc. 53 Goldline 144 Gotham Audio Corp. 35 Hardy Company 178 Harrison Systems 5 HRC Magnetics 124 Hy James 188 IAN Communications Group. Inc. 116	Full Compass Systems 9
GML Inc. 53 Goldline 44 Gotham Audio Corp. 35 Hardy Company 178 Harrison Systems 5 HRC Magnetics 124 Hy James 188 IAN Communications Group. Inc. 116	Future Disc 9
GML Inc. 53 Goldline 44 Gotham Audio Corp. 35 Hardy Company 178 Harrison Systems 5 HRC Magnetics 124 Hy James 188 IAN Communications Group. Inc. 116	Garfield Electronics 9
Goldline 143 Gotham Audio Corp. 35 Hardy Company 178 Harrison Systems 5 HRC Magnetics 124 Hy James 186 IAN Communications Group. Inc. 116	GML. Inc. 5
Gotham Audio Corp. 35 Hardy Company 178 Harrison Systems 5 HRC Magnetics 124 Hy James 186 IAN Communications Group. Inc. 116	Goldline 14
Hardy Company 178 Harrison Systems 5 HRC Magnetics 124 Hy James 188 IAN Communications Group. Inc. 118	Gotham Audio Corp. 3
HAC Magnetics 124 HY James 186 IAN Communications Group. Inc. 116	Hardy Company 17
Hy James 188 IAN Communications Group, Inc. 116	Harrison Systems
IAN Communications Group. Inc. 116	HHU magnetics
Institute of Audio Records	TAN Communications Court Inc.
	IAN Communications Group, Inc

THE FULLUWING LIST OF ADVERT	19FH9
Jensen Tranformers	189
JRF Co. JVC Company of America	174
JVC Company of America	87
Klark-Teknik La Salle Music	79
La Salle Music	107
Lexicon. Inc.	43
Linn Electronics	95
LT Sound	17
Magnefax International, Inc.	118
Magnetic Reference Labs	145
Manny's Music	121
Micropoint. Inc.	117
Monster Cable	82
Neotek	153
Rupert Neve, Inc.	34
New England Digital	. 10-11
Ocean Audio	113,197
Omni Craft. Inc.	194
Orban Associates	. 36.67
Otari Corporation	
Peavey Electronics	18
Polyline Corp.	122
Primo Inc. Professional Audio Services	19/
Professional Audio Services	1/1
QSC Audio Products	. 58-59
Quantec	128
Rane Corporation	187
Rawlston Recording	195
Resolution, Inc	120
Rocktron Corp RPG Diffusor Systems. Inc	190
RPG Ulliusor Systems. Inc	15/
Saki Magnetics	Ib!
Samson	ği
Sanken	51
SCMS	125
Shure Brothers, Inc.	202
Simon Systems	80
Solid State Logic	
Sonic Arts Mastering	100
Sound Technology	33
Sound Workshop	40
Soundcraft	2.39
Soundtracs, Inc	00
Sprague Magnetics. Inc.	100
Standard Lape Laus	100
Standard Tape Labs Streeterville Recording Studios Studer Revox/America	149 197 201
Studio Technologica	167.201
Studio Technologies	
Switchcraft	75
Synchronous Technologies	150
Tandhorn of America	115
Tandberg of America Tannoy North America. Inc	93
TASCAM Division/TEAC Corp.	37
Telex Communications	88
TOA Electronics	31
Trident U.S.A.	185
Trutone Records Disc Mastering Labs	93
URSA MAJOR	
U.S. Audio	182
Valley People	30
Valley People Vertigo Recording Services	123
Westlake Audio	150
Whirlwind	192
White Instruments	12
Wolff Associates	124
Yamaha	103.104
Yamaha	



This is our newest multitrack. It is also the most affordable multitrack in Studer history.

For the fourth time since its inception, we've changed the A80VU. We've improved the sonic performance, tape handling, and durability. And we've substantially lowered the price.

Same outside, changes inside. In keeping with the Studer tradition, we made no superfluous cosmetic changes. We're not going to tell you this is an "all new" recorder. It isn't. It is a proven, legendary recorder incorporating several significant improvements.

Uh-oh. Something Is Missing. Yes. The transformers are gone. They've been replaced in the input and output stages with new high performance active balancing circuitry. Other MKIV improvements include a new master bias oscillator, extended record headroom, and a new record and bias driver compatible with all present and future high-bias requirements. Record electronics are now fully compatible with Dolby HX Pro* requirements.

Smoother Shuttling. Hardier Heads. The MKIV's new tape tension control system provides smoother tape

handling, while a new extended wear alloy for record and play heads greatly increases head life.

Never Lower. The list price of the A80VU MKIV 24-track is lower than any of its predecessors. And that's in straight dollar figures, without adjusting for inflation. What's more, the A80VU MKIV now has a list price lower than most of its competition.

No Hocus-Pocus. How could we make the A80VU MKIV better and lower the price at the same time? Simple. We make it in Switzerland, and you pay for it in dollars. The favorable exchange rate does the trick. That means you get advanced electronics, Swiss precision, and low price. If you act now, This can't go on forever.

Your Time Has Come. If you've always wanted a new Studer multi-track but thought you couldn't afford one, your time has finally come. Call today and find out why the A80VU MKIV is one of the most advanced recorders available at any price. And then ask about our new lower prices. Be prepared for a pleasant surprise.

For more information, call or write: Studer Revox America, 1425 Elm Hill Pike, Nashville, TN 37210; (615) 254-5651.

*Dollw HX Pro is a trademark of Dolby Laboratories.

STUDERREVOX





Great performers have one thing in common.

Mick Jagger, Pete Townshend, Tina Turner, Ronnie Milsap, Brian Wilson, Randy Owen—great performers know their legendary stature depends on the quality of their voices. That makes the purity of vocal reproduction critical.

That makes rugged, reliable Shure mics essential.

Shure mics have been the number one choice of top professionals for many years from the legendary SM58 dynamic to Shure's newest trailblazer, the SM87 condenser.

Whether you're on your way up, or you've already made it, don't trust your great performances to anything less than the best—
Shure mics.

THE SOUND OF THE PROFESSIONALS...WORLDWIDE.