


PRODUCING AUDIO FOR ● TAPE ● RECORDS ● FILM ● LIVE PERFORMANCE ● VIDEO 🐼 BROADCAST

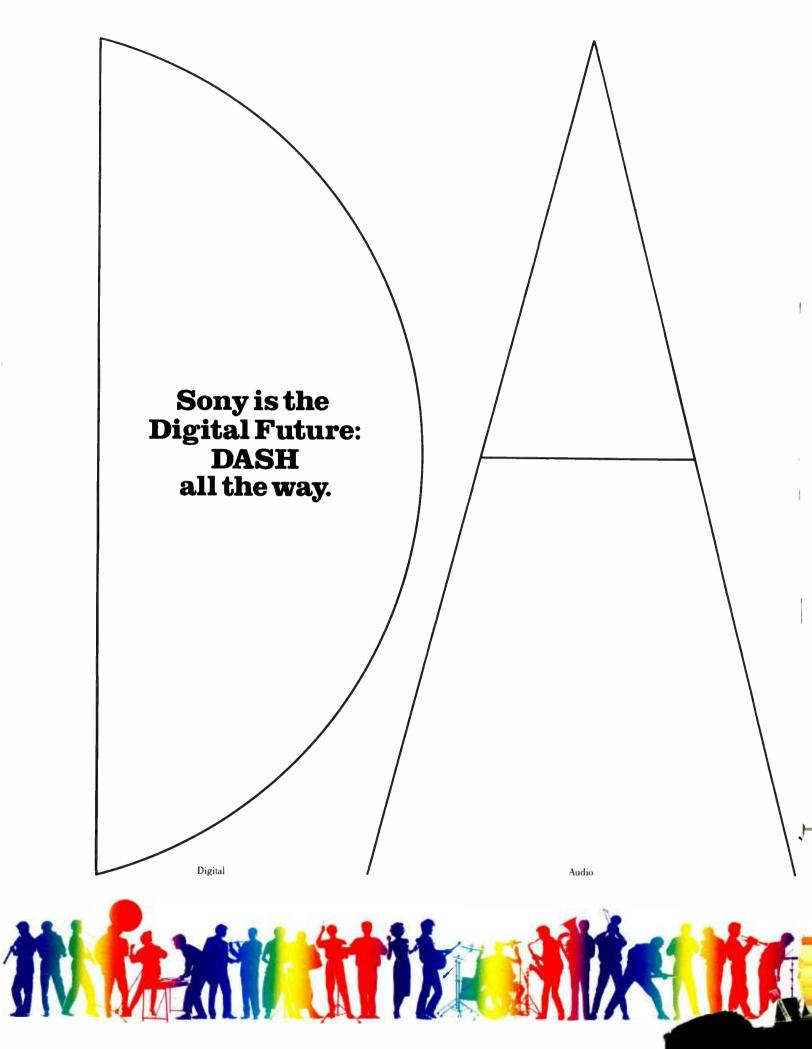


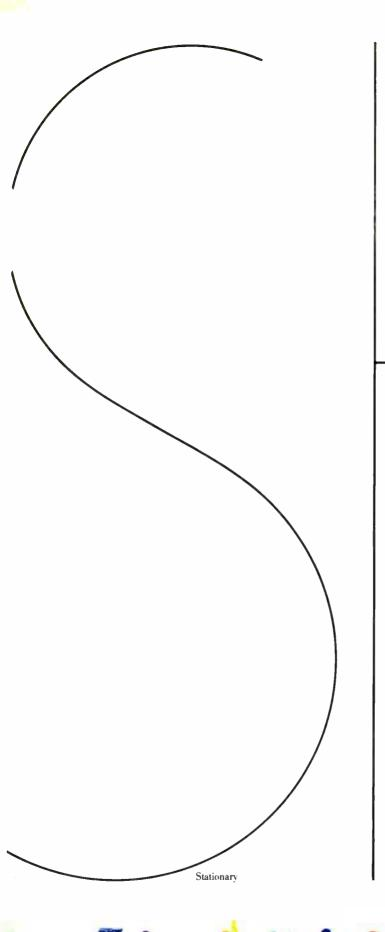


CITEMENT – page 46



THE CROSSOVER HIT - page 30





From 2 to 48-channel, the industry is going our way.

Tomorrow's recording studios will all be digital. In fact, the digital revolution is well under way. So what's the best way to get started now? With Dash, you know you'll be ready for whatever the digital future may bring. Dash has the technical advances and the compatibility you're looking for. That's why so mary more of the major manufacturers are backing it. Dash offers up to 48 channels to meet the most demanding recording requirements, and because so many studios are turning to Dash, you'll have the confidence that your masters conform to the industry standard format. And that's a comforting fact.

And no one knows Dash like the people who started the whole digital revolution in the first place — Sony. We've got the PCM-3324 multi-channel recorder ready to go right now and soon we'll be offering the PCM-3102 2-channel recorder. In fact we've got more than 100 PCM-3324s already in the market. When you choose Sony Dash multi-channel recorders and digital audio equipment, you're making a sound investment in the digital future. We're in the Dash all the way.

DASH Digital Audio Stationary Head



SONY

Head

VANNELLI ON AMEK

Getting the sound you hear in your head takes time, patience and a little sweat. Having the *right* console at your fingertips makes life a little easier. — *Gino Vannelli*

Clarity, depth, resonance and full spectrum of sound is what we strive for in our recordings. that's why Gino and I chose AMEK.

– Joe Vannelli

at their 36X24 AMEK ANGELA Hear it on Gino Vannelli's

Joe and Gino Vannelli

Re

0.985

June

upcoming album "Black Cars"

Call or write for more information about AMEK's complete line of consoles.



In the US: AMEK CONSOLES, INC. 10815 Burbank Boulevard, North Hollywood, CA 91601 Phone (818) 508-9788 • Telex 662526

1-12-27-27-17- 1980

Jn Canada: AUOIO CONCEPT 4460 Thibault, St-Hubert, Qué., Canada J3Y 7T9 Phone (514) 445-2662 • Telex 05-268728

In the UK: AMEK SYSTEMS & CONTROLS, LTO. Islington Mill, James Street, Salford M3 5HW, England Phone (061) 834-6747 ● Telex 668127

PRODUCING AUDIO FOR • TAPE • RECORDS • FILM • LIVE PERFORMANCE • VIDEO & BROADCAST

– June 1985 Contents –

Volume 16 — Number 3

- Production Viewpoint -

Producing Crossover Hits... Dennis Lambert... writing, arranging and working in the studio with the Commodores on the hugely successful album, *Nightshift*, and on Dennis Edwards' *Don't Look Any Further*... defining the essence of studio creativity and the role of the songwriter/producer. *Interviewed by Mel Lambert and Ralph Jones* page 30

- Live-Performance Sound -

SOUND ON STAGE USING THE POWER PHYSICS FLOWN LOUDSPEAKER SYSTEM On The Road With Huey Lewis and News by David Scheirman

– The Creative Edge –

RECORDING AND PRODUCTION APPLICATIONS OF NOISE GATES AND EXPANDERS The Use of Gates and Keyed Expanders to Reduce Sound Spillage and to Create Special Effects *by Denis Degher*

page 62

page 46

- Audio-Video Fusion -

- Film Sound -

SOUND FOR THE VISUAL AGE Diversifying from Traditional Recording Sessions to the Specialist Audio Requirements of Video and Film Post Production (Customized Software for the IBM PC – page 74)

by Doug McKenzie and Bob Predovich

page 70

MIXING TECHNIQUES FOR DOLBY STEREO FILM AND VIDEO RELEASES (Rock Music and the Dolby Stereo Matrix - page 102)

by Larry Blake

page 94

- Broadcast Production -

STEREO TELEVISION AUDIO Operational Factors Affecting the Major Networks, Public Broadcasting and Independent Production Facilities (The Zenith/dbx Transmission System - page 114)

by Ralph Jones

page 108

- THE DIRECTORY -

Recording, Production and Live-Performance Consoles Part Two page 121

— In-Use Operational Assessments —

YAMAHA REV-1 DIGITAL REVERBERATION SYSTEM Reviewed by Bobby Nathan page 134 MARSHALL ELECTRONIC AR-300 TAPE ELIMINATOR Reviewed by Bob Hodas page 140

Departments –

- □ Letters to the Editor page 6 □ News Developments page 14
- **Exposing Audio Mythology,** by John H. Roberts page 17
- □ Travels with the Editor: Digital Developments at the

West Coast AES Convention, Anaheim, by Mel Lambert – page 23

□ Studio Update – page 84 □ Final Stage – page 89 □ New Products – page 144 □ Classified – page 154

□ People on the Move – page 158 □ Advertiser's Index – page 158



 the magazine to exclusively serve the RECORDING STUDIO and CONCERT SOUND industries . . . those whose work involves the engineering and production of commercially marketable product for:

- Records and Tape
- Film
- Live Performance
- Video and Broadcast

- the magazine produced to relate recording ART... to recording SCIENCE... to recording EQUIPMENT.





responsible for any claim by any person based on the publication by RECORDING Engineer/ Producer of material submitted for publication. Material appearing in RECORDING Engineer/ Producer may not be reproduced without the written consent of the publisher.



Second Class Postage paid at Los Angeles, California and Additional Post Offices. Send address corrections to: RECORDING Engineer/Producer P.O. Box 2449 Hollywood, California 90078 (213) 467-1111

News Letters Views

TRADEMARK CLARIFICATION

from: Edward M. Long E.M. Long Associates Oakland, CA

I just wanted to express my appreciation to R-e/p for its care in making sure that the Time Align[®], which is presently licensed to UREI/JBL, Calibration Standard Instruments, and Modulaar Sound for use on certain qualified models, is clearly labelled as such.

I am not certain whether UREI/JBL has notified you yet that the trademark Time Align[®] is registered and should be used with the "R" in a circle. Some of their literature still uses the "TM" to indicate the trademark, but they will be changing over.

In some studio information, I have seen the unauthorized use of our trademark and it is possible that they don't realize that they need to meet certain standards to be granted a license for their "custom time aligned" monitors. The only studio which has the right to do this at present is Criteria Studio, of Miami, which has two custom Time Align[®] systems, designed and qualified by us to use the trademark.

Recently, I have seen a number of small monitors which are using our Nearfield Monitor[™] trademark. The only monitors which can legitimately use this trademark at present are the MDM-4 and MDM-TA3, manufactured by Calibration Standard Instruments.

As I have always done with our Time Align[®] trademark, I am continuing to contact companies and studios who use the trademarks without a license.

MICROPHONE ASSESSMENTS

from: Adrian Weidmann, Marketing consultant/ recording engineer **Bruel & Kjaer** Copenhagen, Denmark

Let me begin by saying how much we here in the Electro-Acoustic Group enjoy your publication. It provides us with tremendous insights to the people and products in the professional audio industry, and hence are able to gear our research and development of new products and support material accordingly.

As a recording engineer myself, currently working with Bruel & Kjaer in conjunction with the Series 4000 Micro-



phones, I would like to expand upon the article written by Professor Lowell Cross entitled "Performance Assessments of Studio Microphones," which appeared in the February 1985 issue of $R \cdot e/p$.


First let me correct Professor Cross' presumption that "Bruel & Kjaer is committed exclusively to the manufacturing of pressure transducer [omnidirectional] microphones for audio recording." I would like to reassure Professor Cross and your readership that Bruel & Kjaer is committed to the research and development of "B&K quality" products which address the trends and needs of the entire professional audio industry, now and for the future. We here at B&K are well aware of the fact that the pressure transducer (omnidirectional) microphones alone is not the panacea for all the problems encountered during the audio recording process, just a wonderful beginning.

Secondly, due to the tremendously coherent phase response of the B&K Series 4000 microphones, it is in fact possible to get an excellent stereo image, not to mention the extended flat frequency response, utilizing a "closelyspaced" microphone technique. Any type of symphonic, chamber ensemble. choral, organ or recital (the type of format used for Professor Cross' microphone assessment) recording will benefit from a "closely-spaced" (A-B, 20 to 50cm) microphone technique using the B&K Series 4000 Microphones.

A variation on this technique is achieved by the use of the "Jecklin-Disk." Mr. Jecklin and many other European recording engineers have used this disk in conjunction with B&K microphones with tremendous results.

Since the Bruel & Kjaer Series 4000 Microphones have a frequency and phase response well beyond those of other commercially available microphones, the recording engineer is presented with an added dimension of sonic quality which in turn provides a r.ew aural experience, and is many times criticized as being "harsh and lacking a warm feeling." I remember similar remarks were made about the digital recording process, and yet the current and projected future demand for the Compact Disc speaks for itself.

I would like to add that many of our customers, including CBS Records, Denon, Telarc and many other worldclass recording studios, have found that by experimenting with non-traditional miking techniques, and changing some traditional recording philosophies, they have been able to fully capture the "ideal" balance between the recorded and actual-acoustic event for truly wonderful recordings. I invite recording ... continued on page 11 -



An age old question that can now be answered in literal terms; the people are Showco, the answer is Crown. Consider the major tour. Each move a major task. Truckload after truckload of sound and lighting equipment must be put up and torn down, more often than not, overnight. In most cases the awesome responsibility for a successful technical performance rests squarely on the shoulders of Showco.

A tour company with a client list that reads like Billboard's Top 100, Showco has been at the forefront of this highly specialized field for years. Their reputation stems from a finely tuned marriage of technology and sweat. We are proud of the many years we have been involved in Showco's efforts and our new MicroTech^{**} 1000 power amplifier dramatically illustrates the value of this relationship.

Innovative Crown technology shaped by advice from Showco has produced a more powerful, lighter and smaller amplifier ideal for the touring professional. Higher power, less weight and less rack space translate into critically needed efficiency on the road.

Currently on tour with the largest system ever designed for indoor arenas, Showco once again relies on the power and dependability of the Crown product. 134 Crown PSA-2s and 28 new Micro-Tech 1000s supply the power -- in excess of 200,000 watts to drive over 16 tons of loudspeakers. The performance of the new MT-1000 further strengthens the dependability of Crown amplifiers. The only reason Showco has had to touch their new amps is to move them. And move they have, 78 shows in 52 cities without a failure of any kind. Not surprising for a Crown product but unheard of in any product fresh from the assembly line. Months of Showco's heavy duty field testing has established the MT-1000's reliability even before it hit the market.

At your next concert take a look beyond the performers; chances are you will find Showco and the driving force of Crown.

Crown International, Inc., 1718 West Mishawaka Road., Elkhart, Indiana 46517. (219) 294-8000



The Digital Decision: Three Choices

1. You can choose to wait. But waiting could be a costly mistake. Digital audio is here now—and growing. Your clients will be using digital soon. Will they have to go elsewhere?

2. You could buy a 24-channel "Dash" machine. This is the one that claims compatibility with the other two Dash supporters as well as with future 48-channel. But neither of these other supporters has yet to make a 24 or 48-channel digital machine. One of them, in fact, has proposed a 32-channel format. Since that proposal, the price of the 24-channel Dash machine has dropped frequently and regularly. Many in the industry are now uncertain about the future of the Dash format.

• Look at Mitsubishi Digital 32. This is the professional **O** digital format standard–unchanged since its introduction. This format is the product of many years of pioneering research, conducted with special emphasis on the professional applications of digital audio. That's why the Mitsubishi format is better sounding, more reliable, and more tolerant of tape abuse. Just introduced is the new 32-channel Mitsubishi X-850 digital audio recorder, available now with cut-andsplice editing and the most sophisticated error-correction system in digital audio.

Call or write us to talk about your Digital Decision. Find out all the many reasons why your best choice is The new cut-and-splice Mitsubishi X-850 32-channel digital audio recorder

Mitsubishi Digital 32



Headquarters: 225 Parkside Drive, San Fernando, CA 91340 • Phone (818) 898-2341 • Telex 311786 New York: Suite 1530, 555 W. 57th Street, New York, NY 10019 • Phone (212) 713-1600 • Telex 703547 Nashville: 2200 Hillsboro Road, Nashville, TN 37212 • Phone (615) 298-6613 Canada: 363 Adelaide Street E., Toronto, ONT. M5A 1N3 • Phone (416) 865-1899 United Kingdom: 1 Fairway Drive, Greenford, MIDDX UB6 8PW • Phone (01) 578-0957 • Telex 923003

"Let there be time" A VISION OF THE FUTURE.



DeltaLab's All New CompuEFFECTRON®

We took our time and did our homework before we decided to introduce a unit with spiffy lights and displays. The reason ...? Lights and displays, in and of themselves, do not improve sound quality or performance. So, before we could justify it, we made sure that our "new concept" of fancy features made a significant contribution to the overall sonic performance.

The result ... the CompuEFFECTRON. It is the first digital delay unit whose microprocessor actually operates directly on the signal in "real time", to create effects once considered impossible.

Just look at some of what you get!

- Touch Panel Controls everything at your finger tips
- 20kHz Bandwidth at all Delays (up to 1.7 seconds)
- 128 Preset Programs (Effects) with instant accessibility
- Sequence Programming with remote accessibility
- Record, Play and Repeat with "full" edit capability
- Over 100-to-1 flange ratio (virtually unlimited)

Real time processing also allows you to switch from effect to effect with no annoying "glitches"... instantaneously, upon command. And, it is possible to set up a new effect while using another. No one else offers such capabilities. The CE 1700 is truly a "vision of the future".

Hear one for yourself ..., Visit you local dealer and check it out!



R.c. p 10 🔿 June 1985

Music & Electronics . . . Naturally!



— continued from page 6...

engineers who are dedicated to improving the quality of their audio recordings, be it rock, pop, classical or jazz, to use and experiment with B&K Series 4000 Microphones to truly evaluate and hear for themselves the added dimension in audio quality which these microphones reveal.

Thank you for the opportunity to add to Professor Cross' comments, and I trust that $R \cdot e/p$'s readership has gained further insight into the use of B&K Series 4000 Microphones.

from: Mr. Wuttke Schalltechnik Dr. – Ing Schoeps GmbH Karlsmike 41 West Germany

We read with much interest the articles by Professor Lowell Cross, "Performance Assessments of Studio Microphones," published in the December 1984 and February 1985 issues of $R \cdot e/p$. In the belief that theory and practice may not be separated, and with a deep interest in music, for a long time we have been investigating different recording methods and the use of different microphones.

As Professor Cross has said himself, we acknowledge that there is of course a presence of subjective factors and, furthermore, things cannot be generalized. Music recording is a profession and cannot be based on one method or microphone type only.

Without contradicting his article, we want to add some comments which may be of interest to Professor Cross:

1. Colette series. The Schoeps' Colette series is by far the most extensive modular system: it includes not only 12 different capsules to correspond to all applications, but even allows the use of the same capsules for miniaturized microphones using the active cable. Even elements for stereo and monomics can be exchanged, such as capsules, elastic suspensions, windscreen, and so on.

2. Same playback level of different recordings. If comparisons are made, it is of extreme importance that the level is identical; otherwise the judgement of the louder recording will be influenced in a positive way. This seems to be simple and not worth mentioning, but we have the experience that, depending on the music and the mikes used, it can be hard to fullfill this [requirement]. If the spectrum of the music changes, the frequency response of the mike has an important influence on the transmitted sound level.

3. Mounting of Microphones. We know about the problems of placing a group of microphones so that they will pick up the same image, but have found that neither this nor the more important influence of the microphone stands and other reflecting objects is essential. However, we[ensure that] the mikes are not mounted too close together. If microphones are mounted in a way that they touch, there will be an influence on the diffraction around the capsules. This and other effects will in fact change the characteristics of the capsule. If four capsules are taped together, the central ones will be most influenced, of course.

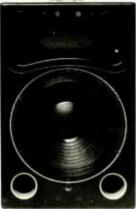
4. Lowest possible change of parameters. As Professor Cross explained, it is difficult to separate between microphone quality and stereo quality. If the same capsules (MK 4) were preferred in the ORTF configuration, compared to the XY setup, the method of mounting may have had some influence (see #3 above).

5. Calrec Soundfield technique. Professor Cross' positive comments about this system is not surprising. Theoretically, it is the best principle. However, the four-channel playback cannot really be compared to stereo. We have heard other four-channel systems, and the improvement over stereo had always been impressive.

6. Stereo with omnis. We agree with most of Professor Cross' ranking for the stereo techniques. For his sessions and many others, this can be considered to be right. However, if the music had contained more deep bass, and precise stereo imaging not be so important (e.g.

LESS THAN ONE PERCENT FAILURE!





Meyer UPA-1 Loudspeaker System, U.S. Patent 271967

We were pleased, but not surprised, when our distributors and dealers told us that buyers of Meyer Sound equipment reported less than a one percent failure rate in the new gear they purchased.*

At Meyer Sound we take extraordinary precautions to ensure that **all** the components used in our systems are of the highest quality obtainable. All the parts in each piece of Meyer equipment are **100 percent tested** to guarantee reliability and consistent performance. Each assembled unit is thoroughly tested again before leaving our factory.

At Meyer Sound reliability isn't just a word to sell loudspeakers—it's the philosophy on which our reputation is built. If you've heard about Meyer, but you haven't *heard* Meyer, call or write us. We'll give you the name of a dealer who can arrange a demonstration.

* Figure includes warranty and non-warranty repairs on an annual basis.



Meyer Sound Laboratories 2832 San Pablo Avenue Berkeley, CA 94702

(415) 486-1166



organ), you would get better results for the omnis.

We would also like to mention in this context the compromise between widely-spaced omnis and the dummy heads using an absorbing screen between two near-coincident omnis. This method (Jecklin) is famous in Europe.

7. Large-diaphragm capsules. Concerning their ranking, we are surprised. In general, we try to get a flat and smooth frequency response in [both] the direct and diffuse soundfield. Our MK 41 hypercardioid capsule is even better concerning this than our cardioid MK 4.

As the user can easily find out, all large-diaphragm capsules have substantial deformations of their frequency response and polar diagram. We are very interested to get more knowledge of which "colorations" are preferred for what application. We do not believe that there is a general requirement.

8. Another new comparison. Professor Cross mentioned the paper of Mr. Ceon. Now another paper will appear on the subject of comparison of recording methods and microphones. It has been written by Mr. Wohr at Bayerischer Rundfunk (Bavarian Broadcasting Corp.), using different music and a 24channel digital tape recorder. Two thousand judgements are now [stored] in the computer. A first report [written in German] is given in *Bericht zur 13. Tonmeistertagung 1984.* We hope that one day there will also be an English paper available, for deep-going reflections have been added by IRT (Institut fur Rundfunktechnik).

Lowell Cross replies:

I am gratified that such respected manufacturers as B&K and Schoeps have taken an interest in our evaluation process.

At least for the time being, it would appear that Bruel & Kjaer *is* (present tense) committed exclusively to the *manufacturing* of omnidirectional microphones. In advertising copy and in articles written by the B&K staff, the promotion of omnidirectional microphones is obvious (ads with the headlines "... but why an Omni?" etc). If microphones with other patterns are manufactured by B&K in the future, I am sure that they will receive a great deal of attention.

All of the emphasis on the phase response of individual microphones cannot mitigate a legitimate concern for the problems of phase relationships *between channels* in stereo recording. If omnidirectional microphones with excellent axis characteristics, such as the B&K 4000 Series, are placed 20 to 50cm apart for "stereo" (eight to 20 inches), the most significant differences between



THE HIGH COST OF VHF WIRELESS IS NOW HISTORY

Samson VHF wireless systems have established a reputation for superior performance, innovative design and proven reliability in a wide variety of commercial sound applications. We offer a full line of VHF wireless systems from *\$475 to *\$1474 to fit the most cost-conscious budget. More proof that professional VHF wireless doesn't have to cost what it used to.

WE TOOK THE WORRY OUT OF WIRELESS



Samson Music Products, 124 Fulton Avenue, Hempstead, New York 11550 (516) 489-2203 TLX 510 222 1630 In Canada: Omnimedio Corporation, Ltd., 9653 Côte de Liesse, Doival, Québec H9P 1A3 514-636-9971 *U.S. Suggested Retail channels will be time or phase differences, and not differences in intensity (from amplitude) or directivity (from patterns).

The Jecklin-Disk technique makes use of an absorptive barrier 30cm in diameter, located between two omnidirectional microphones spaced 17.5cm apart. (See: Martin Dickreiter, Mikrofon-Aufnahmetechnik, pp. 102-103.) As in the case of an artificial head, directional properties are imparted to the microphones owing to the barrier placed between the pressure-transducer elements. The close proximity of the absorptive disk will alter the carefully designed phase- and frequency-response characteristics of the individual microphones. The Jecklin-Disk technique, as highly regarded as it may be, reintroduces directionality at the expense of time and frequency-response aberrations. Are we not back to Square One?

As mentioned in the December 1984 article, the Schoeps Colette Series offers a comprehensive set of choices, including the only boundary-layer pickup known to the author in a modular "family" of microphones.

Extreme care has been taken in all of our listening sessions to maintain matched, broadband playback levels between the various microphone types. All 24 channels are metered simultaneously with both VU and PPM characteristics. Of course, the comparison of audible differences among microphones in *level* versus *frequency* has formed the very basis of our evaluations.

If microphones are mounted at the same distance and angle, they will by necessity be placed very close together. However, I appreciate Mr. Wuttke's concurrence in recognizing the problem and in ascribing the preference for the ORTF configuration to the characteristics of that technique, and not to any possible deficiencies in the mounting arrangements of the XY coincident cardioid pairs.

The ranking of the Calrec MkIV Soundfield microphone came only as the result of auditioning its normal stereo output via the 24-channel tape on which it occupied two (2) tracks. As stated in the February 1985 article, its multichannel "ambisonic" capabilities were heard independently from a separate four-channel [B-format] recording made at the same time 13 the 24-channel evaluation tape.

Our fourth evaluation session was recorded on May 13, 1985, including Schoeps MK 41 hypercardioid capsules, many "vintage" large-diaphragm microphones, and contemporary models from AKG, Coles, Milab, Neumann, and Sanken. Even though I am preparing descriptions and evaluations of these microphones for a future issue of R-e/p, I can anticipate that discussion, and wrap up this one, by advancing one more opinion. Absolute accuracy (if attainable at all) is an admirable goal in recording, and its quest should remain our collective point of departure. How-

THE NEW 252: Introducing the <u>Affordable</u> Reverb Unit with EMT performance.

It's no secret that the "EMT sound" is a key ingredient of many hit records. It's been that way for over 25 years.

Our very first unit, the 140, is *still* used by major studios. And the sound of our big digital units, the 250 and 251, is legendary.

Now EMT introduces their new concept of digital reverb—the EMT 252. It offers *more* programs and features than the 250 and 251. Here's what we mean...



□ Functionally clear, easy to operate control panel.

EMY 252 3 REMOTE CON

- Non volatile storage for 128 groups of parameter settings.
- □ Noiseless recall and sequencing of
- settings during audio programs.
- with 16 bit A/D converters yields 15kHz bandwidth and full dynamic range. The original EMT 250 reverb program
- for superb sound at short decay settings.
- The EMT 252 linear reverb program for perfectly natural sound at longer decays.
- Chorusing, delay, echo loops, doppler reverb, and non-linear reverb programs.

The affordable 252: The superb EMT sound will not surprise you... the price will!

Call today for a complete information package. 1(800)437-8272.



741 Washington Street New York, NY 10014 Telephone 212 741-7411 Telex 236779 West Coast Office 818 785-2211

Letters

ever, the *ultimate* goal of recording (the means) is to serve music (the end of all such means). If colorations, processing, time- and frequency-response shaping, etc., are appropriate to achieve that end (the serving of music), then so be it.

In conclusion, I must report that I am delighted to learn that such august institutions as Bayerischer Rundfunk and Institut fuer Rundfunktechnik are engaged in similar evaluations of microphones. I trust that these organizations will utilize all of the considerable resources at their disposal during the course of their investigations.

CONCERT LOUDSPEAKER DESIGN

from: Michael Waldegrave The Soundman (Hire Services) Christchurch, New Zealand

I own and run a small sound hire company in Christchurch, New Zealand, and am writing to inquire about composite box speaker design for concert use.

Presently, I supply six local bands that play in clubs for audiences up to 600 persons. Occasionally we do outdoor concerts using four-way JBL-type systems, including W-bins, 4560 cabinets, horns and "bullet" tweeters.

These bands like a good low "thump" for kick drum at about 80 Hz. A manageable size for a new box would be no more than five by three by two feet. What results do American firms get when using folded-horn cabinets in this situation? Would a bass-reflex design better suit my needs? Also, should the speaker and horn drivers be in the same vertical plane?

David Scheirman replies:

Since you apparently intend to build your own enclosures to fit a specific need, you will be doing some experimenting. There are several books available regarding the design and construction of loudspeaker enclosures. One of these is *How to Build Speaker Enclosures* (A. Badmaieff & D. Davis, published by Howard W. Sams Co., Indianapolis, Indiana).

Some of these books are dated, however. A good way to stay on top of contemporary speaker system design for live-performance use is through magazine publications. Regarding foldedhorn technology, many American concert sound reinforcement firms rely on vented, direct-radiating low-frequency enclosures. A few utilize folded-horns. The folded horn offers relatively high sound-pressure levels with a minimum amount of power amplification, and fewer actual loudspeakers than would be found in an equivalent direct-



radiating system. Folded-horn systems are therefore less expensive to build. Comparing the sound quality of the two different types of enclosures is an altogether different subject. (See: "Recent Developments in Concert-Sound System Design and Operation," R-e/p, June 1984, page 54.)

Addressing your question regarding vertical alignment of the low- and highfrequency drivers, I would suggest that a basic study of the history of alignment (in time) of the various components in a multi-way speaker system should be undertaken. (See: Pat Maloney's excellent article, "Time Alignment of Sound Reinforcement Equipment," $R \cdot e/p$, December 1980, page 52.)

I hope the above information will be useful to you.

Editor's Note: Photocopies of these two articles are available from the address given on the Contents page; price is \$2.00 each, including postage.

News

HARRISON AND WESTLAKE RENEW DEALER RELATIONSHIP

Harrison Systems, Inc. and Westlake Audio Professional Sales has announced the re-establishment of the dealer relationship that proved so successful for both companies in the past. According to Claude Hill, VP of marketing at Harrison, "The synergistic nature of the Harrison/Westlake agreement provides both companies with the opportunity to focus the most advanced American technology in studio design and audio console systems for the benefit of Westlake's high-end client base."

Westlake will represent Harrison's full range of 16 application-specific audio console systems from its Hollywood facilities.

As a result of the recent agreement, Westlake Audio's new Studio "D," which is scheduled for completion in June, will be Harrison equipped. The Westlake Studios have also ordered and will receive delivery this Fall of the first of Harrison's Series Ten, totally-automated console systems.

- NEWS NOTES -

• NBC TELEVISION has ordered three Solid State Logic SL 6000 E Series Stereo Video Systems as part of its conversion program to full stereo television sound capability. One of the new SSL systems will be installed at the network's Brooklyn stage(production venue for the "Cosby Show"), while two others are scheduled to be installed on Stages 2 and 4 at its Burbank production center. NBC announced recently that it will be starting network satellite distribution of true stereo programming to its affiliates during the first week in July. One SL 6000 E Series system has been in

... NEWS continued on page 26 -

Advanced recording equipment demands advanced recording tape. Which is why fcr ten years Ampex has continued challenging machine capabilities. Through a decade of technological improvements, Grand Master* 456 remains an audio tape of unequalled sophistication and consistency. Which is why mcre top albums are recorded on Ampex tape than any other tape in the world. For Grand Master 456, the beat goes on. Ampex Corporation, Magretic Tape Division, 401 Broadway, Redwood City, CA 94063, 415/367-3809 Ampex Corporation - One of The Signal Companies

FINEST

AND THE BEAT GOES ON

20 10 6

3 1 0 1



"WOW!"

When the boys from the engineering department walked in with their newest creation, we said: "Nice looking box. What is it?"

"This," they said proudly, "is our new MSP-126 Multi-Tap Stereo Processor. It's a stereo-tapped digital delay line with a 20kHz bandwidth, eight pre-programmed processing modes, and ..."

"Hold the engineering jargon," we said. Just tell us what this gizmo does."

"Oh, no problem," they said. "Basically, the MSP-126 is a signal processor that creates a whole range of interesting effects. To begin with, it produces really great balanced stereo with flat response from any kind of program material. And it also creates other kinds of effects—some of which are subtle, dramatic, or even bizarre. It's easy to fine-tune the effects you get, too. For each of the eight effects modes, there are 16 delay parameter setups and 16 amplitude variations. Okay?"

We tried to look enthusiastic. "Well, maybe it would help if you could just give us a few *examples* of these effects," we said.

"Good idea," they said. "One of the neat things the unit does is produce forward and backward discrete repetitions. Then there's a traditional 'comb filter' stereo synthesis. And delay-based panning. And binaural image processing for Walkman applications. And delay clusters. And concert hall early reflections.''

"That's better," we said. "We've probably got enough to do a pretty good ad for you. Before we go, though, you probably ought to run us through a quick demo. That might help if we get stuck for the right word to describe what the effects sound like."

"Sure," they said. "Hope you like what you hear."

So we listened. Then we walked over to the typewriter, rolled in a blank sheet of paper, and typed a headline that seemed to say it all:

"WOW!"

If you'd like to see why we're so excited about the MSP-126, ask your nearest Ursa Major dealer for a hands-on demonstration. It's an astonishing experience.

MSP-126 STEREO PROCESSOR



R-e∕p 16 □ June 1985

For additional information circle #9

EXPOSING AUDIO MYTHOLOGY

Laying to Rest Some of the Pro-Audio Industry's More Obvious "Old Wives' Tales"

by John H. Roberts

Before I get into my discussion of specifications, I'd like to pass along a few observations about console automation and VCAs. As recently as 10 years ago, VCAs could be the limiting factor in a recording console's noise/ distortion performance. Thankfully, the newer parts are much improved; I give thanks, because VCAs are used extensively in modern equipment.

Not unlike negative feedback, the sonic ills of VCAs are much exaggerated. While the modern VCA is less linear than the proverbial piece of wire, noise and distortion are 70 to 80 dB below the signal level. With the possible exception of fader automation, it is very difficult to audition a VCA by itself. When embedded within a compressor or noise-reduction unit, the sound will be dominated by artifacts of the gain manipulation circuitry.

The paramount difference between moving-fader and VCA-based automation is not sound quality, but the user interface. Moving-fader designs are elegantly simple to use, while VCA-based systems trade some of that ease for more powerful capabilities. Choices between the two should be based upon ergonomic considerations.

Specifications

While I don't expect performance specifications to be fertile ground for uncovering Audio Myths, there are enough subtleties to the use of even the most common specifications that some discussion is warranted. As space allows, and current events dictate, we will take a look at the more interesting aspects of audio "specmanship."

This month we will start out with the very basic parameters of "Signal-to-Noise Ratio" and "Dynamic Range." As we all know, S/N is simply the ratio between some nominal signal level and a system's inherent noise floor. Dynamic Range, on the other hand, is defined as the ratio between the largest and the smallest signal levels that a system can handle. Both specifications seem to provide us with almost identical information about a given channel's signal handling capacity. However, just adding a headroom figure to the S/N ratio will not always add up to the Dynamic Range number quoted. To see why, let's look a little closer at both.

S/N Ratio. The basic problem with maintaining consistency of S/N measurements is that we are, essentially, comparing apples to oranges: a simple signal (usually a sinewave) is being compared to a complex waveform (usually wideband noise). When measuring wideband noise, the reading will be affected by the frequency response of the system; the frequency response of the system; the frequency response (bandwidth) of the meter; the meter's ballistic (peak, average, RMS, etc.); and the frequency-weighting curves used (IHF "A," CCIR, etc.).

Dynamic Range has its own wild card in the method you choose to define "minimum acceptable level." In a digital system, the minimum might be defined by a certain amount of quantization-induced distortion. Most measurement systems choose a minimum equal to or above the noise floor, since it is difficult to resolve signal levels below the noise floor. For convenience and some semblance of compati-... continued overleaf —



The Incomparable Direct Box

Bruce Swedien – 1984 Grammy Award winning engineer of Michael Jackson's "Thriller" album; and engineer for Quincy Jones, James Ingram, Sergio Mendez, Missing Persons...on the DI-100 Direct Box:

"The DI-100 has a very warm sound...very rich. It sounds just great to me!"

"I like to use it with synthesizers. What I do is take an output from the synthesizer, and because the DI-100 is capable of Line Level, I run it right into the tape machine...straight through...by-pass the console totally! It works great! Oh...and you know what else I really like about it?...that little gain control...that's handy!" The DI-100..."it stays right with me, I won't give it up!!!"

©1984 AXE

We appreciate the support of our users...thanks again to:

	UND, PICTURES-LOS ANGELES	EFX STUDIOS-LOS ANGELES WONDERLAND STUDIOS-LOS ANGELES RECORD PLANT-LOS ANGELES ABC-TV	SWEDISH RADIO & TELEVISION CENTRE CULTURAL—MANITOBA. CANADA ANN-MARGRET SHOW SHIRLEY MacLAINE SHOW	WAYNE NEWTON SHOW ENGELBERT HUMPERDINK SHO CAESAR'S PALACE-LAS VEGAS HARRAH'S-ATLANTIC CITY, NJ
DISNEY STUDIOS-LOS ANGELES		CLAIRE BROSMANHEIM, PA	CALL US AND ASK ABOUT OUR NEW RACKMOUNT DIRECT BOXE	
LASKA		MASSACHUSETTS	OREGON	
Anchorage	Alaska Stage Craft	Boston E.U. Wurlitzer, Inc.	Portland Portland Music	
RIZONA		Brockton Scorpio Sound	Portland RMS Sound	
hoenix .	. Ear Audio	Dalton Berkshire Pro-Audio	PENNSYLVANIA	
		Watertown La Salle Music	Philadelphia Tekcom Corp.	STATISTICS. STATISTICS.
urbank	Studiobuilders	MICHIGAN Saginaw Watermelon Sugar	SOUTH CAROLINA	THE R. LEWIS CO., LANSING MICH.
an Francisco	Sound Genesis	Saginaw Watermelon Sugar MINNESOTA	Charleston Fox Music	
hittier	Whittier Music	Savage LaVonne Wagener Music	TENNESSEE	
ONNECTICUT		NEVADA	Nashville Valley Audio	
lew Haven	Goldie Libro Music	Las Vegas Celestial Sound/Light	TEXAS	
tamford	Audiotechniques	NEW HAMPSHIRE	Austin Xeno Sound, Inc.	
V. Hartford	La Salle Music	Hempstead NEAT	Dallas Avrom	
LORIDA		NEW YORK	Dallas Gemini Sound	
acksonville	New Hope Sound	New York Audiotechniques	WASHINGTON	
liami	Harns Audio	New York Martin Audio Video	Bellevue Guitars Etc.	and the second division of the second divisio
ampa	Paragon Music	New York Night Owl Music Supply	Seattle RMS Sound	
EORGIA	The Mourie Mant	NORTH CAROLINA	WEST VIRGINIA	A DESCRIPTION OF A DESC
myrna	The Music Mart	Granat Falls Fantasy Music	Charleston Appalachian Sound	and
DIANA	Dellas Music Des Shop	OHIO Cleveland Central Music Exchange	WISCONSIN	
vansville	Dallas Music Pro Shop		Waukesha Flanners Pro-Audio	
ndianapolis	Indy Pro-Audio	Dayton Hauer Music	Haukesha Haillers Florkoulo	

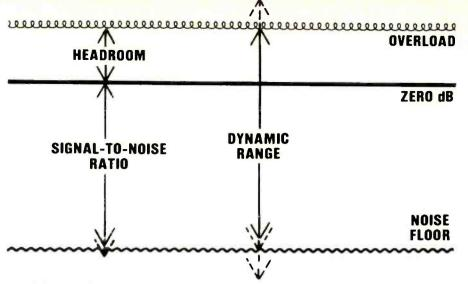
BOX 2331 RP • MENLO PARK, CA 94025 • (415) 365-5243

bility, most analog system designers choose a minimum signal level equal to the noise floor.

I have recently become aware of an interesting divergence from the standard practice taking place among some of the anti-digital lobby. At least one writer — and he has been quoted by others — has chosen a minimum acceptable signal level of 16 to 25 dB below the noise floor! You can appreciate that an extra 20 dB makes analog look quite good (on paper) when compared to digital's paltry theoretical dynamic range of 96 dB. While I don't know anyone who prefers digital's noise floor (even dithered) to that of analog, most prefer silence to hiss.

Properly specified Dynamic Range is redundant to a S/N +Headroom specification. If the signal minimum is fixed arbitrarily or ambiguously, then the Dynamic Range specification will be all but useless.

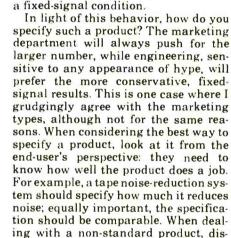
As with the decibel's many variants, I don't really care which parameter you favor, just as long as you avoid confusion by clearly qualifying your numbers. S/N ratios should be accompanied by a bandwidth or weighting curve for the noise measured. It is even useful when making unweighted measurements to name the equipment used, since the meter's bandwidth will affect the results. Likewise, it is useful when specifying a limited bandwidth, such as 20 kHz, to



Relationship Between Signal-to-Noise Ratio and Dynamic Range

note the order of the filter used) — loworder bandpass filters require more bandwidth in the following meter to give results comparable to the steeper laboratory bandpass filter sets.

Now that we've got Dynamic Range and S/N all figured out, here comes another curve ball. How do you specify the performance of a dynamic signal processor? Most (all?) processors that use variable-gain elements have a noise floor that changes with the signal and the gain commanded. Companding noise-reduction systems take advantage of signal masking, and structure



the circuit so that the gain element is

noisiest when the signal is loud, and

quiet when the signal is quiet. In this

way, a compansion system under vary-

ing signal conditions can deliver a

dynamic range 20 to 30 dB more than for

cient to facilitate comparisons. To specify a companding noisereduction system, I favor a total Dynamic Range figure that compares the loudest loud sound to the quietest quiet sound. A companion but secondary specification could be instantaneous or static S/N, which would tell you how much noise is present simultaneous to a signal being present. Such a number will be much less spectacular, but useful when comparing like systems.

closure of the test set-up should be suffi-

Other processors, such as compressors and gate/expanders, should be specified in a manner that is consistent with how they are used. A compressor could spec a total input dynamic range, while an expander could spec a total output dynamic range; again, a static or instantaneous S/N would be useful in comparisons.

As usual, we invite comments on this topic, as well as suggestions for other specifications that warrant amplification. Incidentally, I have recently relocated my base of operations to Stone Mountain, GA, and can now be reached at (404) 934-9626.



From initial tracking ... to the finished CD

4th Annual Synclavier[®] Summertime Seminar

August 26-31, 1985

Hosted by Dartmouth College, Hanover, New Hampshire Sponsored by New England Digital Corporation

Lectures • Private Instruction • Workshops

The Recording Industry is Changing . . . Learn and be part of that change!

New England Digital is sponsoring its 4th annual Synclavier Seminar at Dartmouth College. Enjoy the surroundings of this beautiful New England campus while learning about the most advanced computer technology in the recording industry from some of its leading professionals.

This year promises to be better than ever due to the recent introduction of exciting new Synclavier options such as Polyphonic Sampling, the Velocity/Pressure Sensitive Keyboard, and others.

As a seminar student, you will receive daily small group and private instructions. N.E.D.'s staff will be on hand to lecture on advanced hardware and software developments. There will also be a special Owners Exchange Forum, at which current owners can exchange sounds and ideas.

To complete the curriculum, you will attend daily lectures and hear prominent Synclavier owners describe how they use the Synclavier to realize and implement their creative ideas. Plus, there will be special musical events. Attendance is strictly limited and all participants must have a basic knowledge of synthesis or computers. New England Digital Corporation reserves the right to select all seminar students.

Lecturers:

Oscar Peterson Renowned jazz planist and composer

Trevor Horn, Producer Steve Lipson, Engineer Producer/Engineer for Frankie Goes to Hollywood and many other highly successful pop groups.

The lecturers listed are currently scheduled to attend. Due to unforeseen schedule conflicts, it is possible that there may be a substitution or cancellation.

Synclavier Is a registered trademark of New England Digital Corporation. © 1985 New England Digital Corporation

Denny Jaeger

Movie and television soundtrack synthesist and composer. Original consultant on Synclavier II development.

Kashif Recording artist and producer for George Benson, Melba Moore, Hall & Oates and others.

Please remit \$400.00 tultion and a brief resume with your return address and phone number to: Jack Nitzsche Composer of major film scores: Starman, Cuckoo's Nest, Razor's Edge and others.

Brian Banks and Anthony Marinelli Composers and synthesists for films, TV and commercials. Programmers for Quincy Jones, Jack Nitzsche and others.



New England Digital Corporation Dept. SEM P.O. Box 546 White River Juction, VT 05001 June 1985 \Box R-e/p 19

For additional information circle #15



The TS24 is the first in-line console from Soundcraft. And it represents a major breakthrough in in-

line technology, because it now makes the console far easier to understand and operate.

Believe us, this is no hollow promise. Our argument is built around two rock solid foundations. Firstly, a new concept in console layout so logical, engineers used to split or in-line consoles can start work from day one. And secondly, a set of master conditions so advanced they'll amaze you.

STATUS.

One touch of the status button will configure the whole console for each particular stage of recording, mixing, broadcasting and video post production without sacrificing any flexibility whatsoever. In other words, one touch and you're off and running.

NEW DESIGN.

Conventional in-line consoles suffer from the limitations of one long travel fader and one equaliser being shared by two signal paths. With the engineer fader reversing and moving the equaliser back and forth throughout the recording, overdubbing and mixing process to optimise the situation.

The TS24 eliminates these shortcomings, thanks to its logical design. The long travel fader is in the section called MIX, which is the signal path for both monitoring and mixing. The equaliser moves between the MIX and CHANNEL signal paths automatically by use of the master status switches. 'Soft' switches may locally move EQ and AUX sends between the two signal paths but are also automatically reset.

When mixing, the Channel sections become available as additional inputs or effects sends without the limitations imposed by more conventional designs.

DROP-IN. BOUNCE.

Drop-ins are made easy by the use of the TAPE and GROUP button (T & G). Tape and Group enables you and the musician to monitor the original track and the overdub simultaneously.

The Bounce button facility enables you to take any combin ation of channels with their fader and pan settings directly to the routing matrix giving you instant bounce down.

SOUND AND VISION.

To create perfect sound, you also need perfect vision. With the TS24, that's exactly what you get. Separate scribble strips are provided instead of the usual confusing double one, and the Mix and Channel controls are in clearly defined areas for easier use.

AUTOMATION.

Soundcraft have developed a unique interface to the disc based MASTER MIX automation system, which enhances its operational flexibility by totally integrating the full extent of the console muting.

One feature of this system enables you to by-pass the Channel VCAs, thereby

optimising the original recording quality.


Surprisingly enough, all this practical technology, combined with sleek good looks doesn't carry a huge price tag. So our doors are open to practically everybody.

Which only leaves us with one thing to say: if you want to keep your finger on

the button in the most up-to-date mixing console design available, contact us.

Soundcraft TS

Soundcraft Electronics Ltd., 5-8 Great Sutton St. London EC1V OBX. Tel: 01-253 6988. Telex 21198 SCRAFT G. Soundcraft Electronics USA, 1517 20th. St, Santa Monica, California 90404. Tel: (213) 453 4591. Telex: 664923. Soundcraft Canada Inc. 1444 Hymus Blvd., Dorval, Quebec, Canada H9P 1J6. Tel: (514) 685 1610. Telex: 05 822582.



Professional audio from the number one supplier

Westlake Audio Professional Sales Group



Re me me me me me mit Rit

Westlake's sales staff is ready to supply you with up-to-date information regarding new equipment, its features, availability and competitive prices.

Ampex, 3M, MCI/Sony, Otari, Soundcraft, JBL, U.R.E.I., Westlake Audio, Aphex, AKG, Neumann, Sennheiser, Shure, White, Eventide, Lexicon, Crown, BGW, A.D.R., Yamaha, BTX, Valley People, DBX, Bryston, Studer/ReVox and many other professional lines.

Demonstration Facilities:

Unequaled in the industry are Westlake's demonstration facilities-from Audio/Video sweetening to demo production, broadcast to world class studio equipment.

Service:

Before and after the sale, Westlake's technical staff is at work to assure a professional interface of the equipment to your system. Our staff is familiar with all of the various technologies in use today.

from acoustic design

Audio

Westlake

Professional Audio Sales Group 7265 Santa Monica Boulevard Los Angeles, California 90046 (213) 851-9800 Telex: 698645

TRAVELS WITH THE EDITOR

Digital Developments at the West Coast AES Convention, Anaheim

by Mel Lambert

W ith the digital mastering and multitrack markets apparently set to warm up over the next several months, the recent West Coast Audio Engineering Society Convention, held during early May at the Disneyland Hotel, Anaheim, produced several items of news for the digitally-minded recording and production community. On the hardware front, both Sony and Studer are continuing to actively push their respective DASH-format transports, while Mitsubishi is set to launch new two- and 32-track hardware.

The Mitsubishi Pro-Audio Group — a new company formed by the amalgamation of Digital Entertainment Corporation and Quad-Eight/Westrex — announced that the current X-80 digital two-track will be replaced in the very near future with the new X-86. In addition, existing X-80 transports — of which, at the time of writing, 12 were still available — are to be sold at a "close-out" price of \$16,999 (a drop from \$27,000). Enhanced features of the new X-86 two-track include serial-interface capability for improved and augmented machine control, and other enhancements which, according to Cary Fischer of Mitsubishi, will "exceed DASH format [two-track] capabilities." Because of slight differences in track configurations, tapes recorded on an X-80 can be played on the new X-86, but not vice versa, Fischer says.

Also launched at the Anaheim Convention was the new X-850 digital 32track, an upgraded version of the X-800 that offers full razor-blade editing and complete compatibility with existing X-800 tapes. Packaged with a new cosmetic appearance and slim-line cabinet, the X-850 will retain the X-800's list price of \$170,000. I understand that the first X-850 will be installed at Lion Share Studios, Los Angeles, during mid-June. The facility already operates two X-800 multitracks, plus two X-80 mastering machines.

Sony Corporation announced that well in excess of 100 PCM-3324 DASH-

format digital 24-tracks have now been sold into recording and production facilities around the world, and that the PCM-3202 Twin-DASH 15 ips two-track will be available by the fourth quarter of this year at a pro-user price of \$19,000. In addition, Sony stresses that the company still plans to market the 7.5 ips PCM-3102 DASH-format two-track by the fourth quarter of 1985, at a pro-user price of \$17,500. However, according to Curtis Chan, the company's senior engineering manager, "prospective customers need to realize that tapes recorded on the -3102 will be incompatible with Twin-DASH material. Presently, we will not be making available a retrofit option to convert the machine to 15-ips operation." By mid-1986, Chan added, Sony plans to unveil a dual-speed (7.5/15 ips) DASH-format two-track that will offer enhanced electronic editing capabilities.

Studer Revox America announced that production of the new D-820X Twin-DASH 15 ips digital two-track begins next month, and that the unit will be available in the U.S. by early 1986. According to David Walstra, digital audio product line manager at the company's Swiss manufacturing headquarters, because the D-820X is designed to accommodate 14-inch tape reels, the machine will provide a maximum recording time of two hours and 10 minutes at a 48-kHz sampling frequency, and 142 minutes at 44.1 kHz; scheduled

The Aphex Compellor. Invisible Compression in Stereo or Mono.

The Aphex Compellor is the most acclaimed compressor/leveler/peak limiter ever made With cood reason you simply can't hear it work. It doesn't add *any* color or other sonic effects. Best of all, the Compellor is easy to use. Set it once and it goes to work automatically... inaudibly controlling your dynamics.

Ask your professional sound dealer for a demonstration of the remarkable Aphex Compellor. Available in monaural and stereo versions. Or write us for the name of your nearest dealer and more information on the full line of innovative Aphex products.



Aphex Systems Ltd. 13340 Saticoy St., N. Hollywood, California 91605 (818) 765-2212 TWX: 910-321-5762

Compellor is a trademark of Aphex Systems Ltd.

© 1985 Aphex Systems Ltd.

Digital Developments

pro-user price will be in the region of \$25,000, dependent on system options.

A 7.5-ips transport will also be made available "if sufficient market demand exists," Walstra explained. So far, the pro-audio industry "has shown a greater interest in the 15-ips version. The same market forces will dictate whether or not Studer develops a twin-speed [7.5/15 ips] DASH-format two-track. We predict that there will not be a high demand for a 7.5-ips machine, but we still plan to wait and see if we need to market a switchable transport. To us, a 15-ips tape speed makes sense even without the ability to perform cut-and-splice editing, because of the enhanced robustness against drop-outs and tape damage

offered by the Twin-DASH [matrixed, double-recording] data format."

An electronic editing system for DASH-format transports is currently under development, Walstra added, and will connect to either speed two-track via an AES/EBU digital in/out bus.

Although it had been announced at the recent European AES Convention, held in Hamburg during March, that two more companies had joined the DASH Group, there was still no official release of their names at the Anaheim show. Despite a great deal of industry speculation, the requested anonymity of the two latest members was being honored by representatives from Sony and Studer — currently the only two members of the Group manufacturing DASH-format hardware — and Matsushita, which appears to be concentrat-

AUDIOPAK AA-4.

For stations who care

A Realists R.


how they sound.

CAPITOL MAGNETICS PRODUCTS

6902 Sunset Blvd.

(213) 461-2701

Los Angeles, CA 90023



RADIJ A/C ADUL N/BLACK GOLD SPANISH BAND CHR JAZZ BEAUTIFUL RIENTED RADIO A/C URBAN/BLACK SPAN

VTRY

ing solely on the development of thinfilm recording-head technology rather than transports.

And in response to the rapid acceleration of digital recording, Ampex Corporation recently launched a new digital multitrack mastering tape, Ampex 467, which will be made available in half- and one-inch configurations and from 4,600- to 9,200-foot lengths. According to Ed Engberg, the company's audio tape marketing manager, "467 is designed to match the electrical and mechanical requirments of multitrack stationary-head recording formats, and does not require individual adjustments." Each reel of tape is 100% tested from end to end for drop-out performance, Engberg says, by being recorded and replayed on a stationary-head transport, such as a Mitsubishi X-800 or Sony PCM-3324.

Turning to the lower end of the digital recording market, Electric Valve **Communication** Corporation provided latest details of pre-production versions of the Editing Co-Processor designed by David Smith for use with digital material recorded with an EIAJformat 14/16-bit processor, such as the Sony PCM-F1/701/501, Nakamichi DMP-100, or Sansui X-1. (By the way, EVC Corp. is the name of a new company that was set up recently to develop and market Smith's hardware.) Connected to a modified digital processor, the unit is said to be capable of performing frame-accurate edits entirely in the digital domain, and can be controlled with any editing system capable of handling video transports. "All a person needs to do," Smith says, "is to use a conventional frame-accurate video editing system or timecode-based synchronizer to work out and then execute their edit points — the co-processor will then take care of the actual audio edit points necessary to accommodate the 'unconventional' data block per video-frame format of the replayed F1-type material, to produce a drop-out-free edited master." Scheduled for market availability by late June, the Editing Co-Procesor is priced at \$1,200.

JVC was showing a production version of the new FX-900 Transfer Processor for converting between 14/16-bit EIAJ-format digital material and the 16-bit VP-900 format. EIAJ-to-VP-900 transfer is effected from composite NTSC video input to 16-bit digital output, while the reverse involves conversion from VP-900 composite video to EIAJ composite video. During transfers, the following functions can be achieved: addition of a copy-inhibit bit to the data stream; pre-emphasis on/off; and left/ right channel reverse. Pro-user price of the new FX-9000 is \$2,000. Also to be seen: the new VP-101 14-bit EIAJ digital audio processor that is capable of replaying both 14- and 16-bit material. and which also features a direct external sync input for locking the unit's timebase to any video signal or house sync; price is \$915.



If you're reaching for Gold or Platinum, first reach for AGFA PEM 469

Because there's never been a mastering tape like it. Agfa PEM 469 captures your sound perfectly in its complete dynamic range. It's everything you've always wanted. Reach...and you'll succeed...with Agfa PEM 469. The only thing standard is the bias.

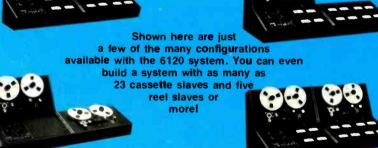


AGFA-GEVAERT (Agto) 275 NORTH STREET, TETERBORO, N.J. 07608 (201) 288-4100

You can take up to 12 months to pay for your Telex duplicator and start saving money immediately



For as little as \$271.13 a month and 10% down you can own a basic 6120 system, without interest or finance charge.



Build a system—build a payment plan.

For a limited time, participating Telex dealers are extending these very special financing terms to qualified buyers. That's right, choose the system that fits your duplicating needs and begin making or saving money immediately. Write or call Telex today and we'll send you system prices, technical specs, the name of a participating dealer and a chart that lets you determine production capability. See for yourself how quickly a 6120 system can pay for itself — while you take up to 12 months to pay for the system! And, remember no interest—no finance charges.



News

— continued from page 14 ...

operation at NBC's Burbank Stage 11 for the last nine months.

• DOLBY LABORATORIES has announced the sale of the 100th SP-24 multitrack noise-reduction system in the U.S. to Digital Dispatch, the rental group of Soundcastle Recording Studios, Los Angeles. The SP-24 rack features 24 channels of Dolby A-Type noise reduction; currently, 350 such systems are in use at recording and production facilities around the world.

• ARTISAN SOUND RECORDERS, the Hollywood music recording and disk-mastering facility of Kendun Recorders-Burbank, was purchased recently by the LATORRE FAMILY, of El Paso, Texas. According to Fernando Latorre, spokesman for the family, and himself a recording engineer and musician, "We intend to continue the tradition established by Artisan's founder, Bob MacLeod, and previous owner, Kent Duncan - excellence in engineering, state-of-the-art equipment and the best possible service for our clients." Following the takeover, William Rogers has been named general manager, and Greg Fulginiti as director of mastering for the new company, which will continue to operate under its old name; both individuals were previously employed by the Kendun/Artisan Group in similar capacities.

• COMPUSONICS CORPORATION recently completed the first longdistance demonstration of its Telerecording digital music recording and transmission system. The Telerecording process allows music to be transmitted digitally between remote data bases. using special telephone lines. In late April, the company transmitted digital audio data over a 100-mile circuit, utilizing AT&T's Accunet Switched 56 Service, which permits voice, data and video information to be carried at 56 kilobits per second. Telerecording is an optional feature of the company's hard disk-based digital audio recording and replay system. For the recent demonstration, a song by the Glenn Miller Orchestra was digitally recorded onto a 54-inch floppy disk using the Compu-Sonics system, transmitted over the Accunet line, and then re-recorded on a second floppy disk.

• In response to increasing demands from artists and producers to digitally master their material, and supported by a decrease in the costs faced by studios wishing to convert from analog to digital technology, the professional studio industry will be virtually digitized by 1993, predicts Ed Engberg, audio marketing manager at AMPEX CORPO-RATION's Magnetic Tape Division. "Over the last eight years, a profound change will occur in the professional recording studio," Engberg advises. "Digital will become a fact of every day

R-e/p 26 🗆 June 1985

JVC Digital Audio. The artist's editing system.

Digital audio editing takes on new speed, simplicity, and flexibility with JVC's 900 Mastering System. Anyone with a trained ear can learn to operate it in minutes and be assured of professional results of outstancing fidelity, accuracy and platity. And while sonic excellence is surely the 900's most persua-

sive feature, 1exibility runs a close second; for not only will the 900 operate with ¾"VCR's, but with VHS cassettes, too, with total safety and confidence, making it ideal for mastering digital audio discs and the increasingly popular hi-fi video discs. The DAS-900 consists of four principal components.

VP-900 Digital Audio Processor. Two-channel pu se count mode processor. Several 15-bit microprocessors make it compatible with other professional production equipment such as cutting lathes, synchronizers, and encoders. Dynamic range of more than 90 dB. Frequency response from 10 to 20,000 Hz (± 0.5 dB), and low recording bit rate of 3.087 Mbits/s at 44.1 kHz. Transformer-ess analog I/O circuits further improve sound quality, and the analog-todigital, digital-to-analog converter reduces distortion to less than 0.02 per cent, while an emphas s circuit improves signal-to-noise ratio. Logic circuit uses CMOS LSI chips for high re iabi ity, compactness, light weight (48.6 lbs) and low power consumption.


AE-900V Digital Audio Editor. Simplicity itself to operate this little number puts editing right in the hards of the artist, if need be. Precise to within microsecond accuracy edit search can be carried out by manual cueing, automatic scan, or direct address twill confirm cut-in, cut-out points independently by recalling signals stored in memory. Digital fade control for adjusting relative levels



Audio Editor Control Un t. Electronic gowernor for routing, coordinating, and executing all edit functions, both automatic and manual. All commands, from digital dubbing of priginal to master for continuous programs, to repetitive point-to-point manual cueing are regulated here.

TC-900V Time Code Unit. Actually two time code units in one, this unit reads and generates SMPTE standard time code and synchronizes the JVC exclusive BP (bi-parity) time code. Thus, the DAS-900 will operate effectively with both time codes; a necessity when the System is to be synchronized with video equipment.

between original and master tape. Shift function for changing edit points backwaid or forward in 2-ms steps for super-fine adjustment. And variable-gradient cross-fading function for smooth continuity at the edit point, variable in 0, 10, 20, and 40 microsecond steps. Auto tape locate function enables the user to locate the desired address on the original tape, automatically.



For a demonstration of the DAS-900 Digital Audio System, a Spec Sheet, or JVC's complete catalogue, call, toll free

1-800-JVC-5825

240, COMPANY OF AMERICA Professional Video Contramications, Division, 41 Stater Drive Flowwood Farle, Nat<u>-07407</u>

#19453##10xeparyofAccensia For addmonal information circle #22



News

life. Less than 5% of professional studios are equipped with digital today; within eight years, 80% will be." At present the digital market is largely centered in New York, London, Los Angeles and Toyko. A total of 650 digital multitrack and mastering systems — based on both stationary-head and helical-scan/VCRstyle recorders — will have been installed by the end of 1985. "By the end of this year, Ampex expects that the total, installed population of analog multitracks will read 4,000," Engberg continues. "However, by 1993 we project

that this base will decrease to 1,000 systems in use. The same projection applies to the two- and four-track analog market. Over 8,000 of these systems will be installed by the end of this year. By the end of 1993, we expect to see [that number] decrease to about 2,000." Engberg predicts that over the same time period, the installed base of digital multitrack systems will grow to around 2,000 units, and the number of two- and four-track digital installations will increase to 5,000. However, the market for quality analog recording equipment will remain a vital one, Engberg emphasizes, in spite of the increased acceptance of digital hardware, "Analog equipment will always be less expensive



Our exciting new DR2 Digital Reverb delivers fantastic performance at an incredibly low price!

The powerful new DR2 features a wide variety of user adjustable parameters like presets, multiple room choices, pre delay settings, adjustable high frequency damping, different room positions and multiple settings of decay time per room to name a few.

The DR2's straightforward design makes it a pleasure to use, plus it provides a tremendous amount of performance thanks to its advanced software based technology.

This means you can get started right away using effective reverb to your advantage. Then as you grow, the DR2 will provide you with plenty of performance depth to explore and develop.



- DR2 DIGITAL REVERB
- 01A DIGITAL REVERB
- 1500 DIGITAL DELAY
- 1/3 OCTAVE EQUALIZER
- 2/3 DUAL OCTAVE EQUALIZER

Our software based 01A Digital Reverb has been in demand since day one and has always delivered exciting capabilities and special effects like reverse reverb and gated reverb. But that's only the beginning! The amount of power available in the 01A can take you well beyond popular effects into a world of creative expression never before approached. And, through the software base, the 01A's future growth is unlimited

Both of our powerful Digital Reverbs are excellent examples of exacting engineering and high quality manufacturing.

For accessible technology that you control, call or write us for the retailer nearest you

This is what happens when hot pro audio people get together!

Applied Research & Technology Inc. 215 Tremont Street Rochester, New York 14608 (716) 436-2720 to buy and install that digital, and for many applications analog performance will be sufficient."

THE SOCIETY OF PROFES-SIONAL RECORDING STUDIOS (SPARS) has received a grant from the 3M COMPANY to establish a statistical database for the pro-audio industry as an on-line service via the IMC EMAIL System. The new database will allow manufacturers and studios to survey equipment brands, room and facility sizes, session rate trends, and general information about the recording studio and production markets. Some 5,000 audio and video facilities will be asked to complete a special questionnaire, of which the responses will comprise the computerized database. The material will be updated on an annual basis. In addition, SPARS has organized a two-day studio business conference, to be held at the 3M Company headquarters, Minneapolis/St. Paul, from September 21 thru 22. During a series of six seminars, the conference will address a variety of topical issues including: the economic outlook for the production-studio market: cost-effective ways to computerize business functions; price/cost comparisons of analog and digital two-track, multichannel, tape, and hard-disk recorders; the effect of recent tax-law rulings: studio insurance: and employee relations.

• SONY PROFESSIONAL Audio Products Division has published a studio directory that lists every U.S. facility equipped with a PCM-3324 DASHformat digital 24-track tape machines. Of the 100+ PCM-3324s that have been sold worldwide, over 40 are currently installed in recording and production facilities throughout the United States. According to George Curry, the division's VP and general manager, "Interest in digital audio for record, film and video projects has increased dramatically. The Compact Disc has begun to have a major impact on production activity. Additionally, we are seeing

... NEWS continued of page 156 -

- The Directory -


Manufacturers might like to take note that during forthcoming issues R-e/p will be providing Directory listings of the following types of recording and production equipment:

AUGUST: Time-Domain Special Effects Processors, including delay lines, flangers, phasers, echo and reverb systems, pitchshifters, etc.

OCTOBER: Frequency and Dynamics Processors, including graphic and parametric equalizers, compressors, limiters, expanders, noise gates, noise-reduction systems, etc.

DECEMBER: Studio and Live-Performance Microphones, plus Power Amplifiers and Monitor Loudspeakers.

To request a questionnaire for the relevant issue's Directory listing, contact Rob Tuffly at the address given on the Contents page, call (213) 467-1111, or use IMC Email REP-US.



PRODUCTION VIEWPOINT

DENNIS LAMBERT



R-e/p(Ralph Jones): In the introduction to your book, Producing Hit Records, you recall that your music career began at the age of seven. What were your earliest experiences in music?

Dennis Lambert: As a teen-ager, I worked for about eight years in clubs, hotels, and resorts all through the New York area, performing standards, some popular material, and some ethnic material, because the audiences were predominantly Jewish or Italian. I took it very seriously, and I thought that, in time, it would be my career.

Later I signed with a production company that was owned and operated by a group called the Tokens. They produced the Chiffons, and had a label of their own; at the time I signed with them, they were producing for Capitol in an exclusive arrangement. They found material for me, wrote some themselves, and brought me into the studio. That first experience of being in a recording studio environment excited me.

But I was experiencing a problem emotionally, because I was 13 or 14 years old, close to finishing high school, and all of my contemporaries were into the early pop music. New York was a great launching market at that time. I just found myself a little out of step with the kind of music I was performing: in my heart, I liked what I was hearing on the radio, but I still had a great appreciation for the other kind of music. It was like a great push and pull inside me.

R-e/p (*RJ*): Nevertheless, that experience must have served as a great background for a song writer, since you were learning the standards?

DL: I think it served me extremely well, because it has enabled me to live in a completely different world. I can relate to, and talk about, the people who come from that era — people like Steve Law-

In his 20 years as a songwriter/producer, music business-veteran Dennis Lambert has forged a career marked by a string of crossover hits, many of which have now become bona fide contemporary standards. A published songwriter while still in high school, Lambert appears to have pursued music with a rare singularity of purpose — first with his own independent production company, then as a staff producer/writer for Mercury Records.

The ensuing years brought a long and fruitful partnership with co-writer Brian Potter, with whom Lambert produced hits for the Four Tops ("Ain't No Woman Like The One I Got"), ("Are You Man Enough"), Player ("Baby Come Back"), Glen Campbell ("Rhinestone Cowboy"), Tavares ("She's Gone"), Santana ("One Chain"), Hamilton, Joe Frank and Reynolds ("Don't Pull Your Love"), and the Righteous Brothers ("Rock and Roll Heaven"). The duo's writing credits include work for Tony Orlando and Dawn, Sergio Mendes and Brazil'77, the Fifth Dimension, the Oak Ridge Boys, the Grass Roots, and Survivor. In between songwriting assignments, he also found time to write a "survival guide to the industry" titled *Producing Hit Records*. In addition to numerous television and film composition credits, Lambert's recent work includes the Dennis Edwards' hit album *Don't Look Any Further*, and *Nightshift* by the Commodores. When we caught up with Dennis Lambert at Music Grinder Studios, Hollywood, *Nightshift* had just gone Gold, and the atmospheric, haunting title song was dominating the charts; a second single from the album, "Animal Instincts," was also moving up the charts. The busy writer-producer was once again in the studio with Dennis Edwards working on a follow-up album to *Don't Look Any Further*, with regular session engineer Jeremy Smith.

R-e/p 30 □ June 1985



THE TASCAM MS-16: FOR THOSE WHO'VE HEARD IT ALL BEFORE.

We designed our new 1" 16-track especially for the skeptics. Those who have heard all the other 16 tracks...and all the other claims. Hearing is believing, and the MS-16 delivers enough audio quality to convince the most critical ears. But that's just part of the story. The fact is, the closer you look into the MS-16, the better it gets.

The MS-16's superlative performance begins with our new micro-radii heads. They virtually eliminate"head bumps" and ensure flat frequency response. Put this together with direct-coupled amplifiers throughout, plus ultra-quiet FETs, and you get exceptional transient and low frequency response with extremely low distortion.

Unlike most tape machines, the record/ sync and playback heads on the MS-16 are identical in performance, so you can make critical EQ and processing decisions on overdubs or punch-ins without having to go back and listen a second time. You get what you want sooner and with fewer headaches.

Record/Function switches for each track allow effortless, one-button punch-ins. Input Enable allows instant talkback during rewinds. With the MS-16, you're free to concentrate on the project at hand... rather than on your tape machine.

The MS-16 takes the grief out of locking up with other audio and video machines as well. The 38-pin standard SMPTE/EBU interface affords speedy, single-cable connection with most popular synchronizers and editing systems. And the MS-16's new Omega Drive transport stands up to continual shuttling while handling tape with kid-glove kindness.

Take a closer look at the MS-16. See your TASCAM dealer for a demo, or write us for more information at 7733 Telegraph Road, Montebello, CA 90640. THE TASCAM MS-16 SIXTEEN TRACK



TASCAM THE SCIENCE OF BRINGING ART TO LIFE.

We give you the kind of information about professional audio products you won't find in the brochures.











ands-on experience. Firsthand information. Our sales staff does more than quote brochures. Every one of us has extensive hands-on experience with the equipment we sell. And even with equipment we do not sell. We can answer your questions about the differences and provide you with comparison information you can get nowhere else.

More Professional Brands

We sell more brands of professional consoles and tape machines than any other dealer in the western United States.

Call us for a list of the more than 200 brands of professional audio equipment we sell.

Equipment Sales Factory-Trained Service Technicians Studio Design



16055 Ventura Blvd., Suite 1001 Encino, California 91436 Phore (318) 995-4175 or (213) 276-1414

DENNIS LAMBERT

rence, Eydie Gorme. Unfortunately, they have to live that frustrated experience of: Why can't they record anymore? Why is there no interest? Where is that audience? They know it's out there, or they wouldn't be filling halls, clubs, and theatres-in-the-round night after night. But they can't sell records or get played.

On the other hand, I have that special ability to go forward in the contemporary music business, and yet understand musically what I liked so much about the old songs. And I try to infuse the records I make with those musical values.

That was the evolution of my first experiences in recording. There was still a modern kind of "Tin Pan Alley" then; there were companies in New York that were grooming and nurturing young writers — all of the people that came out of what is now Screen Gems Music. which Don Kirschner owned. He and others had these little cubbyholes full of great talent: Carole King, Jerry Goffin, Barry Mann, Cynthia Weil, Jeff Barry, Ellie Greenwich - people who were creating the body of pop-rock music in the early Sixties. I just wanted to live that existence. I couldn't wait to get into one of those rooms and be told, "Don't come out until you have a hit song.

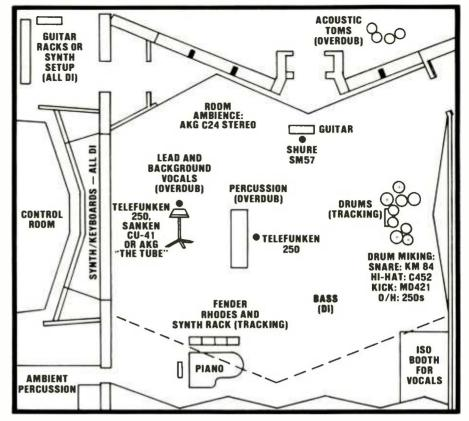
By the time I was 16, I was signed to Mercury Records as a staff A&R man. And given great shots! I mean, I produced Jerry Lee Lewis; talk about an intimidating first experience! But, actually, he was very cooperative. I even wrote a song for him.

I was given opportunities very early on, and was able to convert them quickly. I had a hit song with Freddie and the Dreamers: they were signed to Phillips in Europe, and I saw a clip from a TV show that they did with a silly little dance. So, I wrote "Do The Freddie." I never looked back after that. I thought, "Who wants to go back to those hotels and sing for 50 bucks a show?"

R-e/p (Mel Lambert): Who were the producers working at Mercury back in the mid-Sixties?

DL: Quincy Jones was one of the senior executives in the Mercury A&R department in those early days. It was Quincy and his counterpart, Shelby Singleton, who were my first really strong supporters. They were the ones who gave me all the opportunities. I did some black material — which I felt was in my blood — and then the next thing I knew they were sending me to England, and I was producing the Nashville Teens and writing for Freddie and the Dreamers.

There was a club in Manhattan known for its fantastic jazz-oriented bands, and they had singers booked in on a regular basis. I went to the club, one of the last times I performed in that era, and I did my four songs. I come off the stage, and some English guys walk over



Room and microphone layout for Commodores and Dennis Edwards basic tracks at Soundcastle Studios, Los Angeles. Producer: Dennis Lambert. Engineer: Jeremy Smith. Second engineer: Paul Erickson. The equipment rack in the control room included two AMS RMX-16 digital reverbs, Yamaha REV-1 reverb, AMS DMX 15-80 delay/pitch shifter, Lexicon PCM-60 reverb, Roland SDE-3000 delay, dbx 160, 161 and 165 limiters, GML equalizers, EMT 250 reverb, Drawmer and Valley People Kepex II gates.

to me and they say, "You know, you're very good." And here I am disaffirming that I do this: I didn't want to perform anymore!

As it turned out, they were Don Arden, Peter Grant, and a guy called Mark Wildey. The three of them were partners at the time, managing all of these English acts: the Animals, the Small Faces, and a host of others. The next day, two of them came up to my office and I played them some songs. A few months later, I was over in England producing an act for them. Suddenly, I'm in England, at the thrust of the "Early Invasion." It was an incredible piece of fate.

R-e/p(RJ): So it would be fair to say that you took pretty much the same path as the career plan outlined in your book: moving from A&R to record production. Do you see that same plan holding true today? Would you change your advice to beginning producers starting in the mid-Eighties?

DL: It would be difficult to break into the business the way I did, because that era of A&R/producer has passed. But I think many producers and songwriters evolve today from playing live as musicians. If you play on live dates, you'll learn how to relate to an audience: the importance of song, timing, and all the things that, in a way, also apply to the production of records. R-e/p (ML): You are quoted as saying, and I'm paraphrasing: "The Song is King." Do you think that if a producer doesn't have a strong song sense, then they don't have what it takes to be a producer these days?

DL: I think that's true. A song sense can be acquired; just through the experience of making records over a period of time, sooner or later you have to become more sensitive to the structure of songs. But I recognize that there are many producers today who are primarily engineeroriented: their strength is more in sound. and helping to create the sound for the artist. Consider Bob Clearmountain, for example . . . I don't know whether or not he gives Hall and Oates a lot of song input. Or Hugh Padgham; I don't know what he tells Phil Collins about the songs themselves. Perhaps they do have strong instincts about songs, but that isn't where they live, so to speak.

I've worked with engineers who are very musical, like Jeremy Smith. Jeremy has always had the natural instinct to know why a song felt great — or why it didn't. He isn't always able to talk about it the way I can, after my years of looking at songs. But he knows what it is about a song that is wrong, or why something's feeling labored.

R-e/p(RJ): In your list of recording and

"It takes a certain dedication and commitment to cross a record over. And it takes dollars to back up that commitment, because you're going to enter a whole different market. It means merchandising it at the audience; working it at radio; creating a profile; building it."

production credits, I see two basic categories of artists. One is soul or R&B artists — that's the predominant one, obviously. And the other is country: the Oak Ridge Boys and Glen Campbell. All your Grammy nominations were for the song "Rhinestone Cowboy." What, to your mind, is the relationship between the two categories?

DL: Well, I never really thought of myself as being a country-oriented producer or writer in the pure sense. I don't know, first of all, if I'd be interested in working with many country artists and, secondarily, if I'd be able honestly to know the territory. But Glen Campbell had already been a pop crossover artist, and had emerged as a major star, with country as his roots. While evaluating his past career and what I could do for him, I didn't feel that country, in a pure sense, was a factor. The records that I thought I could make with him would relate more to his pop successes: the Jimmy Webb songs that were standards, though they may have been country-oriented.

I thought, "Well, he's a great singer who's somewhat underestimated by people, and he can make emotionally honest records. I can help him do that by finding some great songs." Since he's not a writer, I knew that my role would be much more critical.

"Rhinestone Cowboy", which I produced, just happened to be a perfect vehicle for Glen; ultimately, it's become his theme song. You dream about that with an artist: that there could be one song so powerful in its marriage to the artist that it's their signature ... like "Thanks For The Memories" is for Bob Hope, but in a modern sense.

The relationship between the song and the artist — whether it's Glen Campbell, Player, or Santana — is essentially the same. It's just a question of the slight differences in mood, the style of the production, and the edge in the music.


When I record an artist who is "legitimately" black - Dennis Edwards, for example - there'll still be elements of my pop sensibilities built into the production style. That will be balanced by his ultra-soulfulness: we meet somewhere in the middle. It creates a special blending of everybody's talent when I get involved with them in that way. They're black, on this side of the fence, and I'm white, on the other side of the fence. I want very much to do legitimate work with them where they live, and they want to live where I am. Somewhere, we wind up right on the fence. When you do that, you win all around.

Sometimes I kind of chuckle to myself

when people say, "Let's go after Dennis Lambert because he's the Crossover Guy." When I think about it, the black hits I've had, especially of late, have been bigger black than pop. I mean, Dennis Edwards' "Don't Look Any Further" — you couldn't have had a bigger black record. But it didn't cross over: it was primarily a soul record! His album was huge in that market number one.

The Commodores' record, "Nightshift," is a crossover smash, but it's been number one black for four weeks [mid-May]. So, it isn't like "We sacrifice something on the black side when he works with us, but he crosses us over onto the pop charts."

R-e/p (ML): I still don't really have a



handle on what makes a typical "black" record. Maybe because somebody decides that this is a black record, it will only be played on black stations, and nobody else will hear it. I find that a strange attitude when you come across the Commodores' album, which I can see just about everybody appreciating.

DL: It's like . . . in the grocery store, "mainstream" products are in abundance: there's a lot of milk, but there are not too many smoked oysters, for example. Essentially, that's what I see in radio. There's only so much black music that mainstream pop radio will play.

Quincy Jones, in a speech to NARM a few weeks ago, recommended to the record merchandisers and manufacturers that there should be *no* labels anymore. I agree. It's about time that we went past that, because it is a community of music. Period. The color doesn't matter if people like the song. I think it would be wonderful if records were judged purely on their own merits — on all kinds of radio.

R-e/p(ML): And not that the label heads and A & R people got together and said, "Okay, we'll allocate this amount of money to record this artist, and this will be a black hit," because they know up front it's only going to sell to that audience. There appears to be nobody taking a chance and saying, "We know we've got our costs covered in one market, let's try it in other markets. Who knows, it may be a breakout?" You're leading the way in saying, "Let's keep all bets open, and see what the market says."

DL: Yeah, but no sooner does someone say that, than there comes the response: "Wait a second. If we eliminate black music departments within record companies, and we lose jobs, we lose status. We lose a piece of what we've worked so hard to get. Let's not be so quick to eliminate labels: we'll be right back where we were 20 years ago."

R-e/p (ML): You were talking earlier about taking Dennis Edwards and moving him over to the Top 40 market by changing his production style. How did you modify the method of recording and production with Dennis?

DL: I don't know if there was too much of a difference in terms of the production: it comes down more to the song. There are certain kinds of songs that you know will work in both markets the moment you hear them. They're just that strong — they're irresistable. "Lover Boy," by Billy Ocean, is a good example. That would have been a smash for Dennis in the same way; it would have crossed him over to pop.


R-e/p (RJ): Can you pick out specific elements of such a song?

DL: It's hard to be very specific, because it has to do with the fact that it feels great, and it's not overly ethnic — not overly R&B. "Lover Boy" has a lot of pop-rock approaches in its production. It's a fusion of soulful performance — in the case of Billy Ocean's reading of the song — with a lot of rock qualities and characteristics.

Sometimes, a song can be one that I wouldn't be so quick to say will cross over. But it will anyway, because it's just irresistable. There was a record some years ago by Evelyn Champagne King, called "Shame" — it was her first hit, and undeniably a very black, soulful record. But it had that irresistable drive; pop radio played it, and audiences bought it.

Although it didn't cross over, Dennis' record, "Don't Look Any Further," did get played in major urban markets, where the record was so big on the black charts that Top 40 stations were forced to play it. And where they played it, it





dbx Inc., Professional Products Division, 71 Chapel Street, Newton, Mass. 02195 U.S.A., Telephone (617) 964-3210, Telex: 92-2522

DENNIS LAMBERT

was a huge hit. Sales were phenomenal — the chart positions in those urban markets were very respectable. In my opinion — and, I think, the record company's too — had they not waited so long to make a thrust into the pop area with that record, it would have crossed and been a major hit. No matter who heard that record, it pressed buttons. And that's all the song ever has to do.

It takes a certain dedication and commitment to cross a record over. And it takes dollars to back up that commitment, because you're going to enter a whole different market. It means merchandizing it at the audience; working it at radio; creating a profile; building it -starting smaller. In some cases, they make you do that with black records. It's the easiest excuse: "Where's the base for the record? What have you done in R&B?"

R-e/p(RJ): Doesn't the cross over potential of a record depend to an extent on the attitude of the tune, as it's embodied in the lyrical content?

DL: I think that factor does have a big bearing. There are many hits that don't cross over - that the record companies perhaps are not even trying to cross over - because there's something in the "essence" of the lyric that just keeps them in the R&B market, where they really, truly belong. Sometimes it's in the musical content, as well. There's always been a "funk" side to R&B, something that I never really got into, because I don't see the real essence of a song in a musical jam. Yet there are some incredible soulful, black-oriented "groove" records: what George Clinton and the Gap Band do and, in some

THE CREATIVE STUDIO ENVIRONMENT Dennis Lambert's Equipment Selection for his Planned Facility

C urrently in its final planning stages is a new 24-track studio that Dennis Lambert intends to open later this year. What is his thinking behind the decision, we queried? "Our basic concept for the studio," he replies, "is this: a large control room equipped with a board that is very clean and simple, with insert points so that you can go right to tape before you go through a whole bunch of group and bus amps, etc. Jeremy Smith and I are looking for a board that sounds musical, and is very quiet. And one or maybe two hot-rodded tape machines.

"We plan to build a control room that's laid out in such a way that it will be obvious that direct recording was thought about during the planning stages — maybe with all the inputs in the rear wall where the synthesizer and drum machine setups are going to be, and everything hard-wired to the patch bay.

"We have bounced the concept of a lot of people. We said: 'What if this room could cost \$70 and hour?' Everybody said, 'Yeah, incredible!' because they find it difficult to justify spending \$120 or \$130 and hour to do overdubs. There's nothing that's priced in the middle: no one has built a studio with that particular role in mind. We think there's a definite need for it. We can probably keep the place busy enough on our own, but we will rent it out to select people that we know.

"It will make the record companies happy, as well, because we'll charge less. If I spend 500 hours on session time for an album, I'm spending 350 of them doing overdubs. If you save \$30 to \$50 an hour during overdubs, it's going to make a significant impact on the budget. People have responded very positively to the concept."...continued overleaf —

Producer Dennis Lambert (*left*) with regular session engineer Jeremy Smith at the Trident TSM console in Music Grinder Studio, Hollywood.



R-e/p 36 □ June 1985

cases, what Sly Stone did.

R-e/p(RJ): Or James Brown.

DL: Certainly James Brown. But, as time has gone on, groups like Midnight Star have evolved. Primarily, their records are black, dance-oriented records. Usually, they don't have much of a strong song content. But when they come up with "Freakazoid" or "Operator," there's something that's just irresistable in the song — however simple, however tied to an incessant groove and highly electronic production — that makes it work for pop.

R-e/p (RJ): This is a good time for cross over, it seems to me, because a lot of white artists have been co-opting black rhythmic influences, and bringing in a lot of stylistic elements from R&B. DL: Absolutely. It's more evident today than it's ever been. I think it's at the heart of what was the beginning of rock and roll. Nobody would deny that, in the Fifties, the earliest material that anyone dared call rock and roll was a real blending of black and white. Some of the artists were black, some were white, but the music... you wouldn't have known, exactly.

So, it doesn't surprise me that it's happening more now. It's just that there was a period of the two forms moving apart for about 15 years, and then the lines re-intersected.

R-e/p (RJ): Let's talk about production techniques. As a singer yourself, how do you deal with vocalists in the studio? How much direction do you give?

DL: In the case of an artist who isn't as involved in the building of the tracks —who wants that done for him, and doesn't necessarily want, or need, to be there — I'll put down a reference vocal. I do it in the course of building a track. If it's a live track, I may sing it while they're cutting the basics, so the band has a feeling for what the song is all about. It helps the vocalist in the end, because they'll take the track home both with that vocal, and without it. They'll be able to work with the track on their own, and listen to how I think it should be read; how it should feel.

Most of the artists that I've worked with are particularly confident, strong singers. Dennis Edwards, for example, needs to be held back a little bit. He's an "oversinger;" he has a *very* powerful voice, and tends to kill things. It comes from his years in the Temptations, when they did a lot of that black, protest-oriented material. It was ground-breaking music, but there was a lot of shouting, and not enough singing. Yet from working with him, I know Dennis has a great voice!

I made him analyze a few records, and pointed out how many performances by great artists — artists who you know have the macho stuff and the power are undersung. You may see them live, kicking ass, but you would never get away with that on record. The key is ... continued on page 41 —

CHRISTINE McVIE ON FOSTEX

Christine is a singer, songwriter and, of course, a member of Fleetwood Mac.



"As a singer/songwriter, I hadn't previously known a lot about recording techniques and studio technology. So my newfound relationship with my Fostex B-16 will teach me a most important dimension of a musician's career — engineering.

"Not that I'm becoming a studio engineer. Fostex is relatively simple to use; for me, having this equipment at home enables me to produce really superior demos. The sound quality is comparable to many 24-track studios.



15431 Blackburn Ave., Norwalk, CA 90650 (213) 921-1112 "If I record something I'm really satisfied with, I then have the option of transferring tracks to a 24-track machine, and continuing. "Fostex is wonderful for experimenting with ideas quickly, and under my own roof."

Chutshi C





YOUR WORLD

gistered trademark of 3M. Photographed at Soundworks Digital Audio/Video Studios, Ltd., NYC.

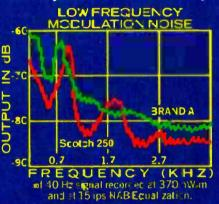
For you, it's the sixth session of the day. For them, it's the biggest session of the year. So you push yourself and your board one more time. To find the perfect mix between four singers, 14 musicians, and at least as many opinions. To get all the music you heard on to the one thing they'll keep. The tape.

We know that the tape is the one constant you have to be able to count on. So we make mastering tapes of truly world-class quality. Like Scotch 226, a mix of Scotch virtuosity and the versatility

to meet your many mastering needsmusic, voices, effects. And Scotch 250-with the greatest dynamic range and lowest noise of any tape, it is simply the best music mastering tape in the world.

OF

MASTERS



Both offer a clearer, cleaner sound than any other tape. Getting you closer to your original source. Plus, they're both backed by our own engineers a call away. They are just two of the tapes that make us...number

CLARIT

e INMALE

3

250

one in the world of the pro.



DENNIS LAMBERT

that you just *don't* notice the undersinging on the track, because you're not paying that kind of attention to the performance on a record. What you *are* paying attention to is the fact that the record is feeling great: it's a hit, it works, you dig it... and, as a producer, you're jealous. But take a look at it, and you'll see that it's very controlled.

R-e/p (ML): Often it's the case of the person who's listening to the song providing that withheld energy; it gives them a rapport with the song. But, if the energy is all there and you're simply passively absorbing it, it's an uninvolving process.

DL: That's right. You're not leaving any room for your audience to feel anything. Dennis saw what I meant: he definitely feels that I've held him back a little, and not let him oversing. I'm making him sing more — I'm keeping the keys down, keeping him within his range. I also let him go, of course, because that's part of what he does so well. But I wait until the right moments.

R-e/p (RJ): That approach should also help to cross him over?

DL: Exactly. I don't think you can oversell that "heavy soul" to a broad, mainstream audience. Yet they'll take it in small doses.

R-e/p (RJ): In a situation like that,



where you are building a track, do you work with vocal composites?

DL: If an artist is real prepared, and I can sense that they're performanceoriented, I'll let them go onto three or four tracks, top-to-bottom. But I'm not going to get everything I want in every case. They could give me 20 performances, and I could end up feeling that maybe there's one line that I can't find on any one of them.

Dennis Edwards, for example, tends to sing things a little differently every time. When you want to join the 5th line to the 6th line, he's maybe phrased the 5th line a little differently, and it will no longer bounce in. So, I tend to find a performance that I like most of all, and work with that until I'm *really* satisfied with it. That way I know there's not going to be this ridiculous, comping

THE CREATIVE ENVIRONMENT — continued ...

What are you considering in the way of recording equipment for the new facility? "We've been looking very closely at the latest Neotek console, the Elite. It's a very good board: very clean, and well built. I think it's been laid out very intelligently; Jeremy was very impressed with it, as well. We've taken modules to the studio we've been working in, and tested them to see how clean they sound, and how they sound next to other consoles. It's a very 'musical' board — the EQ, especially, is like a vintage Trident A-range console, but without all the problems that people have associated with them over the years. And it's like a Neve in the simplicity of the signal flow. Jeremy has never been a great fan of a complicated signal flow. As for automation, he doesn't like VCA-based systems.

"I've never liked VCA systems, either, but the Neotek is available with Massenberg GML [moving-fader] automation; if we buy the board, we'll buy it like that. Jeremy has used the GML system, and he said it was incredible. It's instantly updatable, and every mix you do is merged: you do something, stop the tape, and what you did is now on that mix. So, that's the package we're looking at.

"To handle the acoustic design, we recently met with Ron Baumer and George Augspurger. Baumer is primarily a builder — he's done Soundcastle, and a few other places. Wherever we wind up locating the studio, and several possibilities are still being considered, we would probably use the two of them.

"Regarding a multitrack for the studio — and we're talking about analog for the moment — I think we'll wind up with MCI; overall, they're real good 'work-horse' machines. They sound pretty good, and they can be hot-rodded. We're going to check out the Otari MTR-90 as well.

"We have looked at an analog two-track, which we're still waiting to get to try out. There's a new professional two-track made by Nagra — the T-Audio — which is supposed to be unbelievable. The specs on it are *amazing*, and they have their own Nagra Master Curve, which is very close to digital in terms of the signal-to-noise ratio. The machine is available only with quarter-inch heads, but their specs for 15 ips exceed most 30-ips half-inch machines! And it's also available with 30 ips. It costs almost \$10,000: it's got to be pretty great!

"Jeremy just bought an Eagle amplifier, which we have tried out with our Tannoys. It was unbelievable what we heard on our reference tape. You just never heard anything so transparent. That's the kind of hardware we're looking to use in this new studio.

If you have 12 or 14 tracks of vocal, it can take two days to make a comp. In the end, the master vocal may not be any better than it would have been if, in three or four hours, the producer, the artist and the engineer said, "Let's get this right now on the track. Let's just go." I don't wind up with more than three or four tracks of vocal, and generally I'll have one master lead vocal. Maybe I've kept a safety if we've done it a few times, in case something goes wrong. If I do have multiple tracks, they're the doubles and the highlight sections — the little two-part harmony things.

R-e/p (RJ): You've said that when you write for one of your artists, you'll set up the bottom of the tune first to get a solid feel, and then build on that. When you bring that song to the studio, do you tend to hold to the feel that you've established while writing? How much input do you take from the artist concerning the feel when you move into the studio? DL: Any input that they want to give me; anything I think is logical and meaningful. Sometimes, because of my lack of time, my demo is rather barebones and I have to indulge them — and they have to indulge me — in imagining where it was going to go, even though I didn't have time to take it there. That's harder to sell to anybody these days. The artist wants to hear something representative of what the song really is going to be, unless it's a song in the pure sense: what would you have to do to "One More Night" as a demo? Piano and voice: if they don't get it, then it's on to something else. But with songs like "Nightshift," for example, if the demo didn't capture something of what the record would be, it would be hard to expect an artist to react to it.

R-e/p(ML): What was on the song demo for "Nightshift?"

DL: It wasn't actually demo'ed in any complete sense. That song was a real evolution. Walter "Clyde" Orange [Commodores' drummer and vocalist] played me a bunch of songs on different occasions, none of which were really complete: they were ideas, "grooves"... little snatches of music. The feeling of "Nightshift" was in one of these tapes - the essence of the groove. It was a demo that Walter had done in his home studio: there was no song yet — just a feel. But I loved it.

At that point, the guys were anxious to get their own tunes developed to the point where I, as their producer, would say, "I love this: let's cut this." I had made a commitment to myself that I would not cave under any pressure from the group, if that came about; I just

lifit's worth doing, it's worth doing

We did it right.

It's no surprise that when the key engineers of our PZM® microphone technology set their sights on combining the benefits of the boundary effect with unidirectionality, the fruits of their efforts would be nothing less than superior.

After all, Crown has been leading the way in boundary technology longer than anyone in the industry. And, like the PZM project, our commitment to developing the "premiere" unidirectional, surface-

"premiere" unidirectional, surfacemounted microphone rings true. Introducing the PCC[™]160 Phase Coherent Cardioid[™] from Crown.

Designed for easy mounting on a boundary surface, the PCC-160 utilizes a subminiature supercardioid mic capsule to create a directional pattern which improves gain-beforefeedback, reduces unwanted room noise and rejects sounds from the rear. For stage reinforcement, podiums, news desks, or for hiding in sets, the PCC-160 offers superior performance.

e crown

And because the microphone is mounted on a boundary, direct and reflected sounds arrive at the diaphragm in-phase. The result...wide, smooth frequency response free of tonal coloration or unnatural sound which can occur with conventional microphones.

Self-contained electronics eliminate the need for a sometimes awkward in-line preamp box. The PCC-160 can be powered directly from the console or other remote power source. Or if battery power is convenient, a battery supply unit can be inserted anywhere in the mike line...right up to the console or mixer.

For maximum flexibility, the



Crown International, 1718 W. Mishawaka Rd., Elkhart, IN 46517 (219) 294-8000

PCC-160 features an exclusive three-way "bass tilt" switch which allows you to tailor, up or down, the low-end response for special applications or unusual boundary sizes.

Due to its low profile and "go away gray" finish, the PCC-160 microphone becomes nearly invisible in use, making it ideal for the stage, newsroom or lectern top.

But beneath its cloak of dark gray, the PCC-160 is protected by a heavy-gauge, all-steel body, tough enough to stand up to even the most severe abuse.

The PCC-160. A microphone meeting the needs of today's sound professional with today's most advanced technology.

We did it right.

Call or write for more information and complete specifications.

June 1095 [] E

DENNIS LAMBERT

wouldn't give in and do anything I didn't believe in. So, I kept making suggestions about how they could improve these tunes they were playing for me, because I just didn't feel that I would be doing my job if I cut things that didn't knock me out.

When Walter played the "Nightshift" groove for me, I said that I loved the essence of what was on that tape, and I developed it into a full song along with Franne Golde. There's another thing that I would give Walter credit for, besides the essence of the groove: he wanted to do a tribute to Marvin Gaye. I didn't necessarily know if I wanted to do that: it's not automatically "safe."

R-e/p (RJ): A tribute to somebody of his stature could end up being anything from great to embarrassing?

DL: Right! Walter also had one line, which was [sings]: "Marvin, he was a friend of mine." I just loved the way that felt on that little groove, and I loved the fact that it made it so intimate — so personal. So I said, "Well, Jackie Wilson died this year, and he was really a legend in his own right. Why not do a song about both of them?" The band said that would be cool, and that was the last time Clyde saw the song in the form he had given me.

I think I get as much input on the song's direction from the primary arranger as I do from the artist. On "Nightshift," it was Peter Wolf, who is an incredibly talented musician, programmer, and synthesizer player — the whole works in one guy. He had a lot of influence on "Nightshift," in the way that it felt. It was his idea to use a fretless bass for the body of the sound, because of the mood that we wanted.

R-e/p (ML): Given the number of associate producer/arranger credits on your recent albums, it sounds like a fertile process in the studio, with a lot of input being taken by you from various people. But you are obviously the guy at the top of all this, who has to oversee how it's all coming together. How do you pull together the diverse elements? DL: I find that for every track you have to have a musical leader on the line, so to speak. I can be kind of a general back at headquarters, but you need that line guy; Robbie | Buchanan] and Peter serve that function. So does Paul Jackson Jnr., another giant talent.

I love Robbie and Peter for what each of them does. First of all, they're both musicians par excellence. They're both fast, in terms of getting a sound that's right, and coming up with a part that's not pre-arranged. In both their cases, we're talking about very extensive setups: eight or 10 synthesizers, most of them MIDI'ed. But it's not for their speed that I use them; I use them for their abilities. I try to pick the songs that I think each one would have the feel



"In understanding a song, the mood and the content of the lyric, you get a lot of ideas about 'colors' of the sound and

the parts."

for, though they honestly can do anything.

I'm a believer in giving credit where it's due, and I feel that, for the effort that they put in, they should get credit for what they contribute to the production. What's the expression ... "Success has a thousand fathers, and failure's an orphan." It's easy to claim all the credit yourself, because if you fail, you get the blame. But I know that's *not* the way records are made. When I hear Nightshift, I'll never forget the moments when those decisions, some of which were Peter's or Jeremy's, came down.

Many people have said that what gets to them about *Nightshift* is the "sound" of it. Now, do they mean from an engineer's point of view? Or is it the sound of the bass, the air, the mood, the transparency? We could each say, in our own way, that we're responsible for it.

R-e/p(ML): Few producers might be willing to acknowledge that fact - possibly because they forget about it, or maybe because they like to be in the spotlight? DL: I thoroughly believe that making an album is a collaborative effort. Years ago, when I did records that were predominantly live rhythm sections and overdubbed horns and strings, I never got close enough to any one guy to say that his contribution was so special. But these days, when you work with someone like Peter or Robbie or Paul, there are times when you're building a track from the ground up, and they've played and programmed every single instrument. Maybe you wind up with live percussion, but that's the only thing they didn't play. "Nightshift" happens to have a live drummer, and there's percussion and guitar. But every other note, every pad and effect, was Peter. There are tracks on Dennis' new album that are all Peter. Same with Robbie.

A MARINE AND A

R-e/p(RJ): It would be difficult for me to believe that Nightshift was a collaboration among too many people, because the album is so artfully shaped. It's hard to see how you could arrive at that degree of control and taste by committee, so to speak.

DL: That's true. The Commodores had a certain amount of input on Nightshift but, candidly, it was less than they might have had on their past albums. They didn't play that much on this last album, and that was by choice. They didn't feel they should, and they weren't prepared: they should, and they weren't prepared: they simply couldn't spend four weeks in a rehearsal studio; it was too much to take on. They opted for going for the best modern players, with me calling the shots. They didn't want to be involved in all of the tracking, because they felt it would hold it back, and I think they were right.

After all, recording in 1985 is not like recording even in 1982. A little bit of the modern technology around today had kind of passed them by while the band was regrouping [after Lionel Richie went solo]. They saw the AMS gear lined up in the outboard rack, and they couldn't believe it. We were sampling drums: we'd have a guy come in, but we wouldn't use him playing — we'd just sample his kit. Then we'd have the track programmed on a Linn, and we'd replace the machine bass drum or snare with sampled sounds.

It took the making of this album for the band to embrace the new technology. They made Goodman's open another store, they bought so much stuff! I'd get a call from Clyde at 2:00 AM: "Uh, Dennis? I got it coming from the trigger out..." He's making a demo while he's figuring out how to work all this synthesizer hardware! But I think that the knowledge he picked up is really going to serve them well as artists and writers.

R-e/p (ML): How is the band going to play all this complex material from Nightshift when they tour?

DL: They're working it up, and it sounds good. They've got three keyboard players, and when you break it down, the material is pretty simple to play live.

R-e/p (RJ): Which is one of the things that really struck me about "Night-shift". By and large, the parts are very simple, but they're done very elegantly. Everything fits in its place very beautifully, particularly on the title track.

DL: Yeah. I wish there was something else on the album that made me feel that good, so we could pull another smash single.

R-e/p (ML): "Animal Instinct" has a good, strong hook: it bounces out at you and, wham, it's off. And there are others ... but after "Nightshift," you want to lift the needle and recover!

DL: That's they way I feel, I must ... continued overleaf ---

R-e/p 42 □ June 1985



Quality in equals Quality out!

QUALITY SOUND MONITORS

RC66 Road Cube Two-Way

Mobile and field recording and broadcast reference monitors, performer's or musician's monitors, small auditorium public address systems. Two 6½" (165 mm) polypropylene cone woofers with foam suspension, 1¼" (34 mm) soft dome midrange-tweeter; 8 ohms impedance; 100 watts program power handling; Anechoic frequency response: 55-18,000 Hz ± 2½ dB; Sensitivity: 90 dB, 1W/1M; HWC: 24½" x 14%" (62.2 x 37.8 x 37.8 cm) closed; Approximate shipping weight: 70 lbs. (31.8 kg) set.

T5 Ultra-Compact Two-Way

Neutral response small system reference monitor, A & R demonstration speaker, high quality extension speaker system for home and commercial applications. 51/4" (133 mm) polypropylene cone woofer with foam suspension; 1^e (25 mm) soft dome tweeter with ferrofluid voice coil coolant; 8 ohms impedance; 40 watts program power handling; Anechoic frequency response: 90-20.000 Hz ± 31/2 dB; Sensitivity: 87 dB 1W/1M; HWD: 101/2" x 7" x 73/8" (26.7 x 17.8 x 18.7 cm); Approximate shippina weight: 20 lbs (9.1 kg) pair.

QC66 Quality Control Three-Way

T6 Sub-Compact Two-Way Near field control room

auxiliary monitor for mixdown

reference, broadcast monitor,

residential high fidelity system,

and commercial sound

distribution where space is limited. $6\frac{1}{2}$ " (165 mm)

polypropylene cone|woofer with foam suspension; 1" (25 mm) soft|dome tweeter with ferrofluid voice coil coolant; 8 ohms impedance; 80 watts

program power handling;

Anechoic frequency response

dB 1W/ 1M; HWD: 141/2" x 91/2"

x 10" (36.8 x 24.1 x 25.4 cm);

weight: 36 lbs (16.3 kg) pair.

Approximate shipping

60-20,000 Hz ± 3 dB; Sensitivity: 88

Control room and mobile recording reference monitor, studio playback, mastering monitor, residential and commercial sound systems. Two $6\frac{1}{2}$ " (165 mm) polypropylene cone woofers with rubber suspensions; 1¹/₄" (34 mm) soft dome midrange-tweeter; 3/4" (19 mm) polyamide fiber dome super-tweeter; 8 ohms impedance; 100 watts program power handling; Anechoic frequency response: 50-20,000 Hz ±2 dB; Sensitivity: 90 dB 1W/1M; HWD: $13\frac{1}{2}$ " x $16\frac{1}{2}$ " x $12\frac{1}{2}$ " (34.3 x 41.9 x 31.8 cm); Approximate shipping weight 35 lbs. (15.9 kg) each.

- WOOFERS. Modified polypropylene cones. Low mass, optimum stiffness, internally damped. Minimal coloration or audible distortion. Environmentally stable.
- MIDRANGE/TWEETERS. Impregnated fabric dome. Massive magnet structures. Wide dispersion. Exceptionally smooth frequency response. Powerful impulse response.
- TWEETERS. Viscous damped soft dome. Ferrofluid in voice ccil gap. Minimized coloration and secondary resonances. High power handling.

For additional information circle #33



166 Compact Two-Way

Near field control room reference and mixdown monitor, broadcast monitor, sound reinforcement and sound distribution system for small and midsize auditoriums, churches, classrooms, performer's or musician's monitor. Two $6\frac{1}{2}$ " (165 mm) polypropylene cone woofers with foam suspension, $1\frac{1}{4}$ " (34 mm) soft dome midrange-tweeter; 8 ohms impedance; 100 watts program power handling; Anechoic frequency response: 55-18,000 Hz $\pm 2\frac{1}{2}$ dB; Sensitivity: 90 dB, 1W/1M; HWD: 12" x 18" x 12 $\frac{1}{2}$ " (30.5 x 45.7 x 31.8 cm); Approximate shipping weight: 33 lbs. (15 kg) each.

- **SUPER-TWEETERS**. Shielded 19 mm hard polyamide fiber dome. Extends three-way system power response beyond 25,000 Hz with especially low harmonic distortion.
- CROSSOVERS. Close tolerance polyester capacitors. Air core chokes. Fiberglass printed circuit boards. Controlled blending of drivers. Consistent quality.
- ENCLOSURES. Low resonance Super-Acousticwood.™ Walnut or black vinyl finish. Minimum diffraction baffles. Matched left/right pairs. Exceptional stereo imaging.

For more information, including George Augspurger's comments, see your dealer, phone (619) 297-2820, or write Dept. QSM-11

AURATONE CORPORATION • P.O. BOX 698 • CORONADO • CALIFORNIA 92118 • U.S.A.

DENNIS LAMBERT

admit. "Nightshift" makes me feel really good, and it did from the moment we cut it. I thought: *This* is really going to be a special record. I've been leaning that way more and more; I've been trying to be a little bolder in the productions and the style of the playing. I want to take chances.

R-e/p(ML): Maybe you can now, because you have a proven track record. I guess producers these days have to be aware of what the record labels allow them to do. You have to have a certain amount of clout with the label before you can break new ground.

DL: Yes, I think that's the case. I mean, I get to do what I want: I either hang myself, or I do some good stuff. Now I'm a little older, it's that much more sweet to be successful again when I have had such a long run. But I feel that I owe it to myself and the artists to be a little more risk-oriented.

It was a wonderful thing to be working on Nightshift. There were some doubters, you know — little hints of, "It's not that commercial." But I said, "But it feels great! Listen to it!" It paid off, because the public loves it. When I brought the first four tracks in to the Motown offices, Steve Barri — the head of A&R — called me up in the studio about an hour later and said, "Nightshift' is amazing!" It was *instant*. You dream about that. If it's right, people get the message.

R-e/p (RJ): I think that an important part of why that tune works is that you have so many years of writing under your belt. You have a strong sense of form and content, and of the relation between the two. What do you do in production to strengthen the form of a song, and support the content of the lyric?

DL: Tough question. Every song is different in what it suggests. In understanding a song, the mood and the content of the lyric, you get a lot of ideas about the "colors" of the sound and the parts. With "Nightshift," I wanted to create a track that had a certain eerieness and mood, a certain kind of float. That tune took exactly the shape that I had envisioned for it: maybe it was like a shared vision.

You say to your engineer, "I want this kind of feeling," and sometimes you get exactly that and sometimes you don't. It's not the engineer's fault: it's a question of what the part is, what's playing the part, how it's relating, the key, the song, and so on. So many factors keep you constantly adjusting and compromising. Nowadays, if it's not working, I say, "This isn't right. We've got to start over."

Productions today are so electronic. Practically everything is recorded direct, and the need to create ambience and space is much greater than it used to be. R-e/p 44 \Box June 1985 On "Nightshift," we recorded drums, vocals and percussion live, and nothing else — maybe one guitar part. The rest is all direct. The tendency is to add ambience and, at the same time, add a sense of musicality to what is otherwise artificial-sounding. I don't want to end up with records that are so full of effects that there's not much heart left. That, to me, is a great danger.

.

R-e/p (ML): The effects you use are consistent: there is a consistency in your distant snare sound, for example, and where you place it in the overall sound tapestry.

DL: I want a certain consistency, but I don't want the same snare sound on every track. I use quite a bit of electronic drums, but I try to use real sounds rather than the obvious electronic ones, particularly with percussion. I'll take Paulinho DaCosta over a machine any day!

I think our texturing and layering comes from the way we use echo, and the mix — the blending of individual elements. We love echo.

R-e/p (ML): What album projects are you planning next?

DL: I'm going up to San Francisco to executive-produce the Jefferson Starship's next album, a gig that came about by way of the growing relationship that Jeremy and I have with Peter Wolf, who wrote their last hit single, "No Way Out." At one time Peter was in the band, just for touring, and he played on their last two albums. When the group took note of what we've been doing together, they asked Peter if he would be interested in producing their next album with someone. He talked to me about it. and we agreed that I would oversee it: I'll be concerned primarily with the material and the vocals.

R-e/p (RJ): Your song sense, it seems to me, could be a very good contribution to that band. If there's one criticism I've had about Starship, it's that their material has been somewhat weak on previous projects.

DL: I agree. Hopefully, I'll write some songs with them, and Peter is going to write for them. My job is to see that they cut songs that are going to fit together well. I want to make it a terrific album. If I hear them cutting any material that I think is wrong for them, they're going to hear about it from me. The nice thing is that I can be the heavy: I won't be around that much to catch the flack!

R-e/p (RJ): Do you have an angle on where you're going to lead the band on this new album?

DL: Yes, in a broad sense. You'd have to describe it as "power-pop" material. There's no one act that you could compare it to exactly — maybe Journey, or Foreigner; that kind of energy. I'd like to find a way to showcase Grace [Slick] with the right songs. "Somebody To Love" was a great song, and she was at the heart of it. R-e/p (RJ): From the way you describe the work that you've already done, would it be correct to say that you prefer the lyric to say something that you can believe in, and that feels right emotionally?

DL: Oh, yeah, I try for that all the time. I'm very proud of "Don't Look Any Further," because the song is believable to people, and is emotionally strong. "Baby Come Back": what stronger and simpler emotion can you express in a song than admitting, as a man, that you were wrong, and telling a woman, "Come back, I can't go on?" I want the experience of a record to mean something more than just another song.

R-e/p(RJ): You've been involved by and large with helping seasoned professionals strike out in a new direction, often resurrecting careers that are on the decline. Do you plan to continue in that role?

DL: It's true that I've been involved with artists who, in many cases, have had their day, and who I just refused to think were over the hill. None of these acts were ever "snob-appeal" acts. Nobody thought, "Isn't it hip to be involved with the Four Tops, Tavares, or Glen Campbell?" It wasn't like saying, "We've got Lone Justice." I knew that I was going to pay a price for choosing to go this way. But that's my vaudeville roots: I'm a *song* guy.

I like the challenge, and I like the underdog. I've always seemed to be able to tell who can make it with the right material. I tried to get Tina Turner a few years ago: she's one artist, among others, that I've always loved. I talked to Roger Davies, and we almost had a deal. But the label where I knew I could make the deal, if anywhere, wasn't interested. They told me, "We don't think she could happen." That was as honest as they could be; they didn't want to know.

I've just never believed that you could hold back great talent, given the right songs and the support of the record company. I still believe that.

R-e/p (*RJ*): Carving this creative niche for yourself, does it make any sense for you to try working with a new artist?

DL: Yes, I'd like to. I've always known that it's more attractive to me, in certain ways, to work with someone who's established, because it's easier to plug into their image and make changes. But new artists are the future of the business, so I've never looked away from that. I've just never found someone who knocked me out, other than Player when they first came to me.

But I've been contacted by two different British companies to evaluate new artists, and I think I'm going to do one of them. His name is Chris Sutton, and he's quite an amazing songwriter and singer. Maybe I'll finally get some new recognition outside of the United States from the success of *Nightshift*, and find myself being offered more interesting artists with a wider musical style. Announcing the new expanded Lexicon 200 digital reverberator for the first time. Again.

> You see, it's the second time we've expanded our popular model 200 with new programs for stereo reverberation and room simulation. Now there are six, including an imaginative inverse room program that just might help create your next hit. There's even an exclusive program that lets you split the 200 into a pair of independent reverbs.

> You can quickly and simply select any of 54 preset program variations by pushbutton control. Or if you wish, you can create and store your own variations for instant recall – with an infinite number of possibilities.

In fact, the expanded Lexicon 200 offers more capability and flexibility at its moderate price than other digital reverbs at any price. It gives you all the sounds the others can. Plus something they cannot: renowned Lexicon quality. For sound that's big. Exciting. Precise.

For full details, contact us. Lexicon Inc., 60 Turner Street, Waltham, MA 02154, USA. (617) 891-6790. Telex: 923468. Lexicon International, Althardstrasse 238, 8105 Regensdorf, Switzerland. Telex: 59222.

Let's create your next hit together.

For additional information circle #34-

LIVE-PERFORMANCE SOUND



HUEY LEWIS AND THE NEWS

SOUND ON STAGE USING THE POWER PHYSICS FLOWN SPEAKER SYSTEM

by David Scheirman

M any of this country's major sound reinforcement firms broke into serious national concert touring work by having a previously-existing service relationship with a regional act that achieved nationwide commercial success. When a touring act achieves notoriety, and realizes a general market acceptance for its product, consistent sound and lighting systems are one of the first things to be figured into the tour budget. In this manner, regional sound companies may also find themselves catapulted into the national spotlight.

This article takes the form of report on one such relationship between a touring band and the sound company that serves it. 1984 was a breakout year for Huey Lewis and the News, a San Francisco Bay-area based recording act that dominated the pop airwaves with selections from the group's album, *Sports*. Sound On Stage of Brisbane, CA, has provided rental sound system services for Huey and the group since their formative nightclub years.

Sound On Stage has been in exist-

ence as a touring concert-sound system rental and design firm for nearly a decade. Company co-owner Jerry Pfeffer graduated from college with a degree in communications, but live concert sound held a greater interest than did broadcasting.

The steadily growing firm has recently been sending touring systems across the country with such acts as Night Ranger, Luther Vandross, and Huey Lewis and the News. Beginning in mid-1984, Sound On Stage supplied Huey with its newly-designed Power Physics™ speaker system, specifically designed for flying in arena situations. The unique modular loudspeaker enclosures are part of an overall integrated sound system package designed to serve today's contemporary live musical events.

Power Physics Speaker System

The Power Physics system is constructed of bass, mid-bass and mid/ high cabinets. The identically-sized enclosures are trapezoidal in shape, to enable the easy construction of hanging arrays, and more closely approximate a point-source array with each cluster of cabinets. Each box is 48 inches wide, 18 inches high, and 37 inches deep. A stack of five boxes weighs approximately 800 pounds (two bass, two mid-bass, and a horn box). The system is designed so that the boxes may be stacked into columns in any desired order, depending on the coupling required in a particular frequency band. The bass and midbass cabinets are horn-loaded, and three different versions of the horn (mid/high) box exist (Figure 1).

The bass cabinet, known as a CS-15, contains a single Gauss 15-inch Model 5642 loudspeaker. Conceived by Pfeffer and engineer Chris Lovett, the CS-15 design was finalized and developed by audio designer Charles Stevenson.

"When designing any speaker system, there will be a few trade-offs to keep in mind," advises Lovett. "The desired size and shape of the cabinet, the truck pack, the sound quality and sound pressure levels necessary...it all must be taken into account.

"I feel that Charles Stevenson's



AN AUDIO TAPE MACHINE FOR BOTH SIDES OF YOUR MIND

Whether you're an engineer, an artist, or both, Otari's MTR-90 will satisfy your most demanding ideas of what a multi-channel recorder should be.

Once you, the engineer. have put its servocontrolled and pinchrollerless tape guidance system through its paces, no other will do. And when the artist in you experiences the MTR-90's sound, you'll know



its superlative electronic specifications will never compromise your recordings. And when the both of you need total session control, the MTR-90 is equipped with a full-function remote. and an optional autolocator.

Post-Production professionals will quickly discover that the MTR-90, when equipped with Otari's new EC-101 chase synchronizer, is ab solutely the finest performing tape recorder in the world—nothing else even comes close.

And, of course, you're a businessman, so you'll appreciate that the "90" is also the best bottom-line decision ... because it delivers performance without extravagance. From Otari: The Technology You Can Trust.

Contact your nearest Otari dealer for a demonstration, or call: Otari Corporation, 2 Davis Drive, Belmont, CA 94002. (415) 592-8311 Telex: 910-376-4890

OTARI,



© Otari 1984 June 1985 U R.e. p.47

SOUND ON STAGE WITH HUEY LEWIS

bass box design is brilliant. The efficiency is around 30%. There seems to have been somewhat of a bias to overcome in this industry against hornloaded bass cabinets — perhaps because of some of the strange bins that have gone before. But this box gives us *exactly* what we wanted."

The mid-bass cabinet houses a pair of JBL 10-inch K110 loudspeakers, each contained within a deep hornloaded chamber. A vertical cabinet structural support and phasing wall separates the two chambers.


The three different versions of the mid/high cabinet offer a variety of horn configurations for desired coverage patterns. A box known as the "Twin" holds two Harbinger Model 1208 conical exponential horns with JBL Model 2441 drivers. Four JBL Model 2402 tweeters are also included. The "Shin" cabinet holds two Harbinger Model 1207 radial horns, and is intended for short-throw applications. Again, four JBL Model 2402 tweeters are included.

A long-throw horn box, known as the "Hurler," is also available. It contains a single large double-driver, long-throw radial horn designed by Mark Wayne, and is driven by a pair of JBL Model 2441 compression drivers.

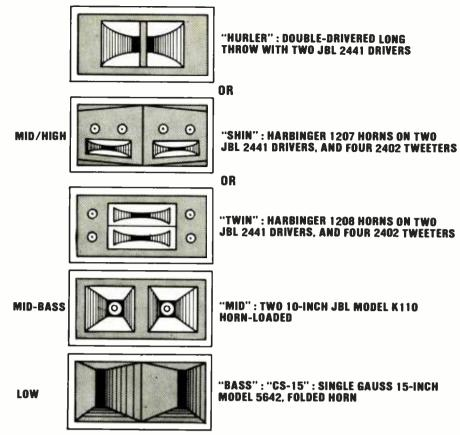
Assembling the Arrays

The loudspeaker enclosures are trucked to each performance site as pre-assembled stacks of five cabinets. A sturdy metal dolly enables the stack to be moved directly from the truck to the stage area (Figure 2). Additional cabinets are carried separately for smaller stage-level stacks, when necessary. Each individual box is equipped with a pair of wheels and an integral grip handle for ease of transport by one stage hand (Figure 3).

Figure 2: Enclosures are trucked in stacks of five, and secured with straps to sturdy metal dollies.



R-e/p 48 □ June 1985



3

Figure 1: Five basic types of Power Physics loudspeaker enclosures.

Each stack of five cabinets is secured with steel safety cables, the top metal frame and bottom dolly being strapped together with nylon ratchet straps (Figure 4).

As each stack is rolled to the performance area, it is placed in position to become a part of a five-stack array. Half-inch bolts are used to secure the adjacent metal frames together, forming a rigid structure (Figure 5).

"We have been experimenting over the past year, and making some slight modifications in the cabinet stacking order as we go," explains John "J.T." Taylor, audio crew chief for Huey Lewis and the News. "In some arenas, we need more bass coupling. Others require the Hurler cabinets to be directed at a particular seating area. With the modular box concept, we are able to make those adjustments from day to day, and still have the hanging array be a consistent package."

Once the desired combination of rolling stacks has been aligned on the floor in front of a stage, and bolted

Figure 3: Two permanent wheels and an integral handle offer ease of transport of the trapezoidal boxes by one stage hand.



Cerwin-Vega !

.646

VERSATILE. V-43

In a survival situation, there's no time to worry about how your sound system will perform. That's why the best American and European performers rely on Cerwin-Vega sound systems!

The Cerwin-Vega V-43 is a direct offspring of C-V's renowned family of full-scale touring concert systems. Featuring our; brand new high-efficiency driver design, the V-43 has been engineered and built for a variety of applications-

2

A high sensitivity M-150 compression driver in a new throat design replaces "power hungry" cone midranges from 300Hz to 3kHz. This makes the V-43 ideal for smaller clubs, halls and theaters where you need more output per watt. High efficiency means no costly or complex bi-amping. Its versatility means musicians can use the V-43 for vocal and keyboard performance.

Compare the Cerwin-Vega V-43 to other "high performance" systems on the market. You appreciate the difference between using an ordinary P.A. and owning the most uncompromising music reproduction system in the world.

For more information, please write or call



12250 Montague St. Arleta, CA 91331 (818) 896-07377 Telex: 662250 June 1985 □ R-e/p 49 together, the sturdy, compact array is ready to be lifted into the air with chain-motor hoists (Figure 6). One five-stack array weighs approximately 4,000 pounds, and is easily picked up with three, one-ton hoists. Straps and shackles that hold the package together are available from Aeroquip. "The thing I've noticed about using Aeroquip gear for cargo control and hanging hardware," Taylor advises, "is that it is readily available in any major city, wherever you go. Many times we can even find replacement parts in truck stops."

Flying the System

In a typical arena situation, a total of 10 hoists are used to suspend the loudspeaker arrays. In addition to the large left and right main arrays, a six-box rearfill cluster and an eightbox main sidefill cluster are flown on each side (Figure 7). For the show that I observed (held in a 15,000-seat sports arena), a total of 102 boxes were used. A dozen cabinets per side comprised the "deck system," stacked three high on the sound wings. Thirty-nine boxes were flown on each side of the performance area, 25 of which made up each main array. A total of 20 bass boxes, 18 mid-bass boxes, and 13 horn boxes were in use per side (Figure 8).

This system configuration gave a total of 40, 15-inch loudspeakers in folded horn boxes, 72 10-inch loudspeakers in horn-loaded chambers, 48 two-inch compression drivers on four different horn types (two per side equipped with large JBL lens units), and 80 super-high tweeters.

Typically, four union stage hands



will be assigned to work with "flyman" Carl Ciasulli (*pictured left*) in assembling and flying the speaker arrays. "Sometimes just the three of us from the sound company set the whole thing up," Ciasulli confides. "Other times, we

may have 20 college kids, all needing directions. We have tried to put this whole package together so that it is quick and easy to work with, either way. Everything is color-coded and labeled. The speaker cable harnesses are pre-assembled and taped together. The system goes up fast, and it comes down fast. The whole sound system is packed up, and the doors of the sound truck closed, usually within no more than an hour and fifteen minutes in an area like this one."

Power Distribution System Once the chain motors have been operated and the loudspeakers arrays R-e/p 50 🗆 June 1985



Figure 4: The stacked boxes are secured with steel safety cables. Nylon ratchet straps around the edges hold the five boxes and metal frames together in a cohesive unit.

are in position, the 300-amp threephase power distribution system is available to power up the audio gear. A master distro panel features VIZ power-line monitor and current-draw meters. Four-pin Hubble twist-lock connectors are used to attach AC feeder cables to five different areas: monitors; main mix position; house left amplifiers; house right amplifiers; and band gear. Each feeder carries 60 amps (two hot legs; 220V) which is then split to 110V on two, 30-amp breakers.

"Each amplifier rack has 220 volts coming to it," explains Ciasulli. "We run one hot leg to a quad box that powers half of the amplifiers in that rack. The other half of the amps go on

ready to be flown.



Figure 5: Half-inch bolts are used to secure the upper metal frames and truss bars together. (Shown: audio crew chief John "J.T." Taylor.)

another quad box and hot leg. That gives us a separate 30-amp breaker for half of the amplifiers in a given rack. If we lose a breaker during the show, we don't lose the entire rack of amplifiers."

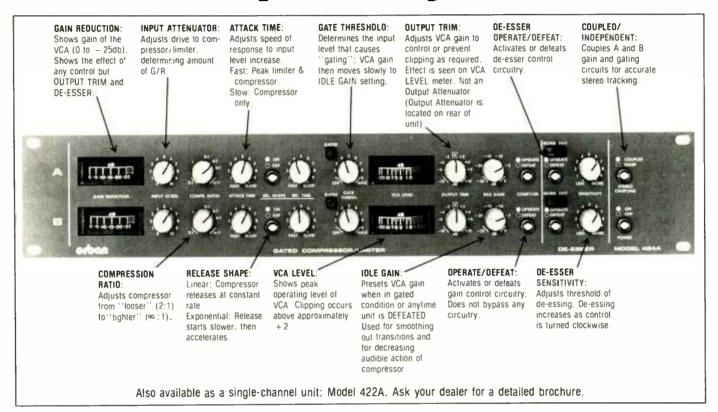
Convertor cables are available, fitted with 110V Edison adaptors. "Sometimes, when three-phase power is not available, it's handy to be able to power up the racks without rewiring them," the engineer notes. "Almost every venue has three-phase power available, but sometimes you'll run into an eld school or a nightclub that doesn't. Carrying the adaptors makes it easy!"

Power Amplifiers Crest amplifiers push the Power

Figure 6: Once bolted together, the five stacks comprise a single rigid array

The Orban 424A Gated Compressor/Limiter/De-Esser.

Explained by us.



Reviewed by others.

"In addition to the measured performance being very good the subjective impressions of the unit were excellent. This product has many novel and highly practical features all of which are quite simple to use but need not be used if simplified operation is required. Overall a very good compressor/limiter, well made and easy to service."

> Hugh Ford, Studio Sound November, 1983

"Overall, the 422A/424A should prove to be a system of diverse capabilities, able to tackle the widest variety of material—once the user masters its operation. In addition, its solid construction and excellent service documentation should insure years of reliable operation. Such qualities are typical of timeless designs that tend to retain their value long after the accountants have depreciated them away."

John Monforte, *db Magazine* July-August 1983

REAR FILL REAR FILL HUEY LEWIS AND THE NEWS MONITOR MIX SIDE STACK 100 MK AREA SIDE UM-1 OVERHEAD STACK MONITORS **DECK STACK DECK STACK** ON SOUND WING ON SOUND WING **HOUSE RIGHT** HOUSE LEET **MAIN CLUSTER MAIN CLUSTER ONE-TON CHAIN MOTOR PICKUP POINT**

Figure 7: Layout of Power Physics Loudspeaker Arrays.

(DRAWING NOT TO SCALE)

Physics speaker system. Loaded six to a rack, the amplifiers used offer four different power ratings (Figure 9). Model 5000 amplifiers are used for the system's bass frequencies. The 16ohm Gauss speakers are connected four to a side, giving approximately 600 watts per channel into the fourohm load. Model 4000s power the 10inch mid-bass horn-loaded speakers, with four transducers assigned to each 500-watt channel. A second Model 4000 is available in each amp rack as a spare or auxiliary unit.

A Model 2501 powers the horns, with four two-inch compression drivers loaded on each channel, a configuration that puts approximately 200 watts per channel into a four-ohm load. Crest Model 2001 amps power the super-high frequency tweeters, with four units assigned to each 120watt channel. Total estimated system power available to the main speaker system is approximately 23,600 watts. "As far as I'm concerned, the advertised number of watts in a sound system doesn't really tell you a lot," states Sound On Stage technician John Taylor. "It all depends on what sort of enclosures those watts are driving. The fact that this system relies on efficient horn-loading principles means that we can deliver the same sound-pressure levels as an infinite-baffle speaker system that needs more than twice as much power to drive it."

Stage Monitors

Jim "Bugsy" Moran (pictured right) oversees a streamlined stage monitoring system that is centered around a Gamble SC 32-16 console (Figure 10). "A lot of people aren't used to the Gamble boards yet, because there aren't that many of them around," Moran explains. "I think they're the best you can get. It's sort of like driving a really custom hot-rod car. If you're just used to driving run-of-themill clunkers, the performance car is a


bit scary at first. Then, when you sit down and get the *feel* of the controls, everything seems possible. It's the same way with this board. Once you spend a few hours alone with it, and put on the headphones and start to



'tweak' a few things, you can hear and feel the difference."


Sound On Stage owner Jerry Pfeffer feels that the firm's Gamble boards have more than paid for themselves. "It was scary at first, buying a console that cost more money than my first house," he notes. "The Gamble consoles that we own have turned out to be *well* worth the purchase price, both from a performance and an eco-

Figure 8 (shown left): Piled three high and five wide, this "deck stack" covers the forward floor seating areas. Figure 9 (shown right): Crest power amplifiers drive the Power Physics system. Each rack contains a Model 5000 (bass), a Model 4000 for mids and one for a spare, a Model 2501 (horns), and two Model 2001s (tweeters).



R-e/p 52 □ June 1985





SOUND CHOICE.

Z

Professionals around the world have chosen AKG microphones for their unique combination of performance, application oriented design and technical excellence.

Suitable for the most sophisticated recording techniques, whether in-studio or live performance, XY/MS single-point stereo or multi-track pick-up, AKG's large

diaph-agm and small diaphragm condenser micrcphone systems are proven representatives of excellence. For every musical event, from classical to rock, vocal and instrumental, the sound choice is AKG.



77 Eelleck Street Stamford, CI 0690 203/348-2121




Figure 10 (shown left): The streamlined stage monitor system is centered around a Gamble SC 32-16 touring board. Yamaha F-1030 and Sundholm 202 electronic crossovers are used to offer bi-amped mixes. Figure 11 (shown right): Custom floor slants for Huey Lewis and guitarist Chris Hayes hold two JBL E-120 speakers and an Emilar driver. Sturdy bracing and a metal grill allow the performers to walk up the front of the box and stand on it.

SOUND ON STAGE WITH HUEY LEWIS

nomic point of view."

For Huey's show, Bugsy Moran provides a total of eight monitor mixes; on occasions when the Tower of Power horn section joins the group's tour, an additional two mixes are provided. Yamaha F-1030 and Sundholm Model 202 electronic crossovers split the mix output signals for the bi-amplified floor slants. Klark-Teknik DN360 graphic equalizers are available for "critical" mixes. "The Gamble board has parametric equalization on its output mixes," notes Moran. "I don't use the graphics much." A dbx Model 160 compressor-limiter is channel-inserted for the kick drum.

Monitor system power is provided by Crown DC-300As and Phase Lin-



ear 700Bs on the low-end, while Crest Model 300 (Power Line Series) amplifiers push the high frequencies.

Huey Lewis' downstage vocal position is served by a custom-built twoby-12-inch floor slant housing two JBL Model E-120 loudspeakers and a two-inch Emilar compression driver (Figure 11). The enclosure has been constructed so as to allow the performers to walk up the front grill and stand on top of the sturdy box, which is capped with a non-skid material.

In addition, a flown pair of Meyer UM-1 UltraMonitor cabinets are targeted at the vocalist's downstage center position (Figure 12).

"It is not a very large, massive monitor system," remarks Moran. "Huey likes to be able to listen to the house sound coming back at him, and then sort of bring the monitor level up to that for a reference. This is not a blow-you-away stage level sort of show.

"Actually, we don't want to spoil the guys with too much gear all at once," he laughs. "They are only into their second real year of arena touring!"

Additional on-stage floor slants include boxes loaded with Gauss 15inch loudspeakers and Altec 1.4-inch Model 290 compression drivers. Drummer Bill Gibson is flanked on each side by a pair of custom mini-stacks, each of which is loaded with two, 15inch Gauss Model 5842 loudspeakers, a 12-inch JBL Model E-120, and a JBL Model 2441 compression driver (Figure 13).

"This band plays well together on stage," Moran explains. "They actual ly listen to each other, even on large stages. Nobody tries to blow everyone away — they consciously try to limit the on-stage level. It makes it easier both here on the stage, and in the



If results are your bottom line in mixers, then we invite you to put our SR Series through its paces. Only then do we feel you will be convinced that AHB offers the features you have been looking for, at a price you can afford.

Stateside Savvy

One reason is because the SR Series Mixers were designed here in the "States" by our own R and D department, allowing us to incorporate features from customer input, into its Development . . . and Producing a Mixer for the Perfectionist in all cf us.

The Results

Features such as 4 aux sends, 4 band E.Q., lcng throw faders, multi-source peak indicators on input channels and primary mix buses, stereo and mono outputs, and external power supply with 48 volt phantom power are all provided as standard on all SR models.

Pro Performance

For 4-Track Recording and more demanding Sound Reinforcement situations, 16 and 24 input models are available with 4 submaster/group outputs as well as the addition of channel mute and E.Q. bypass switching on all input channels.

The Bottom Line

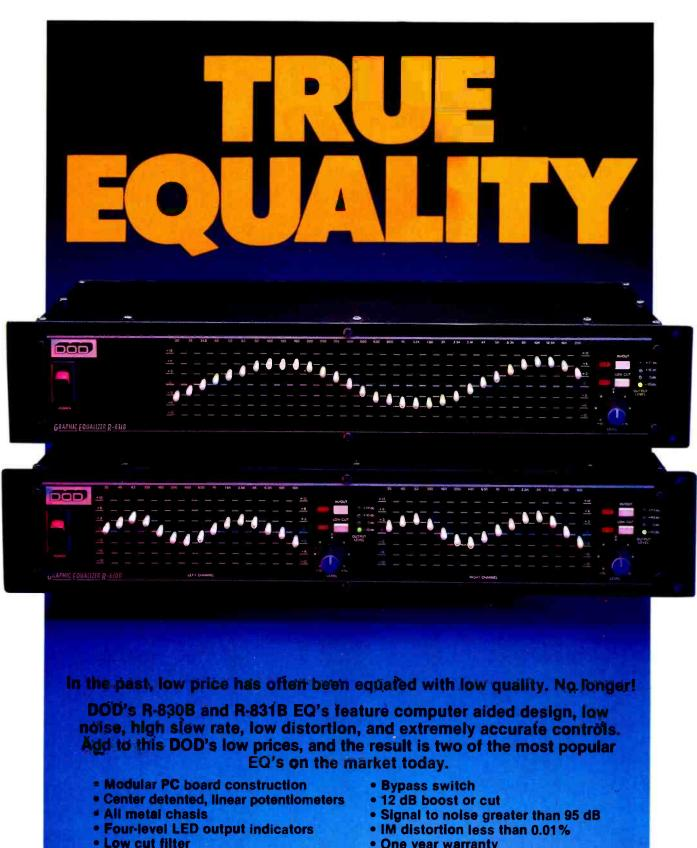
For more detailed information on the AHB SR SERIES of mixers, Call or Write Today. Give yourself "The Edge" with the Mixer That Achieves Recognition . . . Through Your Results!



Mixing ART With SCIENCE

Allen & Heath Brenell (USA) Ltd. Five Connair Road Örange, Ct. 06477 / (203)795-3594 Allen & Heath Brenell Ltd. 69 Ship Street, Brighton, BN1 1AE England Telephone: (0273) 24928/ Telex 878235

Canadian Distributor; Heinl Electronics Inc. / 1-416-727-1951 For additional information circle #39



• One year warranty

If you haven't yet discovered the true equality, you owe yourself a visit to your nearest DOD dealer for a demonstration.

5639 South Riley Lane Salt Lake City, Utah 84107 Telephone (801) 268-8400

house. Mario Cippolina, the bass player, used to have a big speaker stack when they played in clubs; that has been cut in half now that we're in arenas. The players let the main speaker system do the work. What we have on-stage is just for reference. We're *not* trying to fill up the whole arena with just guitar amps, or even monitors."

Stage Inputs

Featured performer Huey Lewis sings through a Shure SM-58, and blows harmonica through an old-style Shure "bullet" mike that is fed into a Fender Harvard tube amplifier which, in turn, is picked up with a Beyer Model 400. Other vocalists are supplied with Beyer M69 microphones.

Johnny Colla's saxophone is picked up both with a Beyer Moded 201 and a wireless system. Shure SM-58 microphones are used on other guitar amplifiers, a Leslie cabinet (top and bottom rotors), and to trigger a Linndrum machine from the kick drum.

The kick is also given a Beyer Model 88. The snare is miked, top and bottom, with Shure SM-57s, and the hihat with a Sony Model CP23. Sonys are also supplied for the overhead cymbals, while Beyer 201s pick up the rack and floor toms.

When the guest horn section is pres-

ent, Sennheiser MD421 microphones pick up the trumpets, alto and tenor saxophones, and a Beyer 88 used on baritone sax.

House Mix Position

Soundmixer Mark Deadman (pic-



tured left) has been with Huey Lewis and the News since the group's early beginnings. He has a long history of involvement with San Francisco Bay-area bands, including a stint with the Sons of Champlin nearly a decade ago.

"One of the most interesting things about the production crew on this tour is that nearly everyone has mixed sound at one time or another," Deadman points out. "Our stage manager, Alan Chinowsky, toured with Tower of Power doing their sound. Production manager Terry Persons was with Pablo Cruse. Everytime I turn around, another sound man is looking over my shoulder!"

Deadman mixes Huey's show on a Gamble HC 40-24 board. Additionally, a Studiomaster 8×4 rack-mounted mixer is available for use as a horn-section submixer (Figure 14).


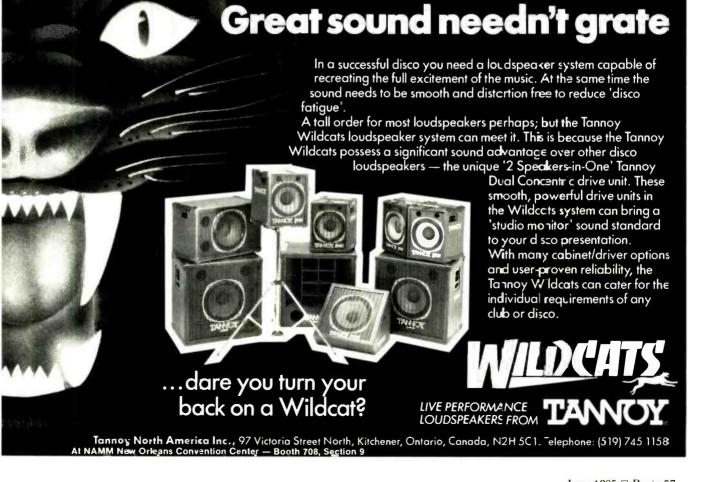



Figure 12: Hanging Meyer UM-1 UltraMonitors comprise the highfidelity, low-visibility sidefills for Huey Lewis.

"Being able to pick and choose the consoles, and the sound system that we want to use, is a great position to finally be in," Deadman says. "A lot of people think that Huey was an overnight success, but that is not true. For *five* years, we've been out there, doing a lot of little clubs, a lot of opening-act slots for people like the Doobie

... continued overleaf -










Figure 13 (shown left): Custom three-way drum monitor stacks house Gauss and JBL drivers. Figure 14 (shown right): House electronics gear includes a Gamble HC 40-12 board, a Studiomaster submixer, Yamaha Q-1027 graphic equalizers, dbx compressor-limiters and noisegates, Uptown Audio and Brooke-Siren Systems crossovers, Lexicon Model 200 stereo reverb, and assorted digital delay units.

SOUND ON STAGE WITH HUEY LEWIS

Brothers.

"When you are using someone else's system, it is hard to go for the sound you *really* want. That is probably the best thing about the position I find myself in now... being able actually to specify the equipment, and working with the tools I want to use. Sound On Stage has always given us good service, since the days we were doing smaller shows. Being able to work together on developing this system has been good for both of us."

Deadman's house processing gear includes Yamaha Q-1027 graphic equalizers, dbx Model 162 compressor-limiters, and a dbx Model 160X provided for use by opening acts. Effects include a Lexicon Model 200 stereo reverb, two Korg SDD-3000 digital delays, a Roland SDE-3000 delay unit, and an MXR digital reverb.

"Even when a sound company has good effects 'toys' to supply, I have always felt it important to have our



own tools available. That way, no matter what system we were using, I was able to keep a consistent sound," Deadman confides.

A dbx Series 900 modular processing rack offers Deadman five 903 compressor-limiter modules (assigned to kick, snare, bass and Huey's vocal), and three 904 noisegate modules for use on the toms.

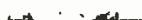
System Drive Rack

Sound On Stage drives the Power Physics system with an Uptown Audio CO-4C four-way electronic crossover. Uptown design engineer Chris Lovett is also, by coincidence, senior design and service technician for Sound On Stage. "This company used to use a lot of off-the-shelf electronic products," he states. "Around 1980, Jerry [Pfeffer] and I decided to design our own crossover based on the particular type of filters we wanted. Then, 18 dB Butterworth type filters were mainly available. We wanted to try the threepole Bessel type, and found it to be the most satisfactory. Since then, I've looked at four-pole Linkwitz-Riley types. The steeper filters theoretically give you less interaction between adjacent bandpass frequencies.

"I am building a limited number of my UTATM crossovers . . . custom devices can have a pretty high cost. There is a very specialized market for these crossovers, so I am not looking for a mass-market product. There are plenty of products out there for people who *just* need a crossover."

A spare Brooke-Siren FDS-340 crossover is provided as a standby unit, although Sound On Stage audio crew chief John Taylor professes not to like the fact that the unit "can't be turned off all the way." [Note: being able to completely turn down each frequency band of a crossover is often considered a "must-have" feature by touring sound engineers. Manufacturers, take note! — DS.]

For additional information circle #42



If you don't hear the subtle differences implicit in the M 600's performance, don't buy it.

When an audio product achieves the highest levels of technological sophistication, the subtle differences that set it apart from high-priced competitors are only apparent to a very few. Many can't readily appreciate those differences while others are hampered by inferior sound reinforcement and recording equipment that can't capitalize on the superior performance of a mic like the Beyer M 600. Still, there are individuals who demand something special from their equipment and are willing to investigate the finite criteria that distinguish it from the rest.

A comparative analysis of hightechnology mics often involves minute differences in sound based on transient characteristics, a tailored frequency response or specific features intended to satisfy particular applications.

The M 600's unique Hostaphan' diaphragm produces the kind of fast transient response that faithfully captures all of the energy, impact and nuances of a live performance. The M 600's frequency response has been shaped to enhance vocals with extra crispness, detail and presence. Its classic hypercardioid pattern effectively eliminates feedback and its rejection characteristic dramatically reduces off-axis coloration of the sound.

Combined with sound reinforcement or recording equipment of equal competence and integrity, the M 600's distinguishing characteristics become apparent both to the vocalist and the audience. At Beyer, we feel those differences are the reasons why the M 600 is unquestionably our topline vocal dynamic microphone.

The Beyer M 600's level of excellence is also exemplified by its unusually low handling noise and its proven ruggedness and reliability. We've included a threeposition equalizer switch for the flexibility to tailor the mic's low frequency contour to changing acoustical environments. For those applications requiring an on/off switch, we provide one (optional*) that is truly both silent and lockable.

When a vocal microphone represents a substantial investment, you have the right to expect the highest levels of performance. The Beyer M 600 was created for those performers who demand total excellence from themselves and their equipment. If you are one of those people, the logical alternative is to investigate the potential of the Beyer M 600.

The Dynamic Decision

beyerdynamic

*Model M 600S

Beyer Dynamic, Inc. 5-05 Burns Avenue, Hicksville, New York 11801 (516) 935-8000.

Taylor sets up the speaker system

in a stereo mode for each show, with the sidefill hanging stack being given the opposite stereo signal when compared to the adjacent main speaker array. The deck system is run mono for positive coverage of the front floor




seating areas. The rear hanging stacks are given a stereo feed.

System levels are set early in the day. Taylor and Sound On Stage technician Rob Goodwin use walkietalkies for communicating information about crossover levels and system coverage. "The radios make it very easy," explains Goodwin (*pictured left*). "One man is at the house board, and the other walks the hall. We use the radios for setting the flying system height, and for getting the optimum crossover settings."

The Sold-Out Show

During 1984's touring season, two industry trade magazine's consistently reported Huey Lewis and the News as one of the 10 largest grossing tours with each passing week. The Sound On Stage Power Physics system was set up and used to fill some of



- single-space parametric equalizer format. -Five complete bands with four-octave frequency sweeps -Bandwidth range from 1.5 down to 0.03 (1/30) octave -+15dB boost and -20dB cut for notch filter capability -Bands 1 and 5 switchable to shelving mode -1/4" and three pin balanced/unbalanced inputs and outputs
 - -Up to 20dB input gain for low level EQ such as electric guitar or bass

Backed with low-noise/low distortion circuitry and reliable Rane construction, the PE 15 would be a studio, sound reinforcement or broadcast "must have" at any reasonable price. With a suggested list price of only \$389, however...! See, hear and covet a PE 15 for yourself at your nearest Rane dealer.



6510 216th SW, Mountlake Terrace, WA 98043 (206) 774-7309

CANADA: Head-water Ind., 635 Caron Ave., Windsor, ONT. (519) 256-5665

the nation's most popular performance venues. Capacity crowds were the general rule.

Since the system is driven by a power amplifier section rated at something under 25,000 watts, and many touring acts are carrying systems with power ratings four times as large, I was very curious to make an objective comparison of this horn-loaded, compact system, and a relatively typical massive direct-radiating system that I heard in the same 15,000-seat San Diego Sports Arena two nights previous. Both shows were sold out.

I personally enjoyed the sound of Huey Lewis and the News with this Sound On Stage system. It was a "clean" sounding show, with a relatively small amount of bass rumble for that particular arena. The collegiate crowd was exceptionally responsive, and the audience members spent much of the time on their feet.

I would have liked to have doubled the size of the loudspeaker system in the 15,000 seat venue to increase the system's headroom. The show mix was often approaching the system's acoustical limitations, and its ability to actually move the air without taking the power amplifiers into clipping.

Mixer Mark Deadman countered my suggestion with the following (realistic) comments: "Sure, more speakers would be nice; it's great to have more horsepower than you need. But we're talking reality here — more sound means another truck. At this point in this act's career, getting out and doing as many shows as we can in an affordable manner is important, more important than going after esoteric stuff. Our whole production is geared towards being affordable. The cost of a larger system has to come out of somebody's pocket. Besides, go ask these kids if they liked the sound of the show!"

(You're right, Mark. They loved it. The vocals were strong and clear. The kick and bass guitar had a solid impact at the rear of the hall. The high-frequency coverage was smooth and even.)

Economic realities are perhaps bringing about subtle changes in the thinking of some production managers and touring soundmixers. Sure, there will always be a "Mega-Tour" out there, hanging speakers from every rafter. For the many other shows on the road, however, an active search is on for sound systems that offer the best audio quality for the fewest feet of truck space.

The Power Physics system designed by Sound On Stage is a good example of a new, consciously-designed loudspeaker package for touring use that attempts to keep those parameters in mind.

Eventide's Newest Harmonizer® Bursts Upon The Audio Scene



The H969 is coming through to deliver . . .

The Cleanest Audio

The H969's new ProPitch[™] digital electronic-splicing algorithm gives you the cleanest, most glitch-free pitch change ever. Deglitching is active over a wider bandwidth, too — a full octave wider. And Eventide has employed 16 bit linear PCM circuitry in the H969 for the first time in a Harmonizer, for superb audio performance in all modes.

The Easiest To Use

We know that you don't always think in terms of "pitch ratios". Sometimes, you simply want to go up a major third, or down a fifth. So to make things easy, the H969 gives you twelve "instant" pitch change presets. Setting a precise major third, minor third, fifth, seventh or octave of pitch change is a cinch — just push one button. Each interval can be selected as a sharp (increase pitch) or flat (decrease pitch). There are also instant presets for sharp and flat micro-pitch change, for vocal doubling and effects.

You choose from two ways to select pitch ratios and delay times on the H969 — positional and auto incremental. Individual coarse and fine adjust controls make it a snap to get exactly the pitch ratio you want. And once you choose your settings, the digits are rockstable. Unless of course, you ask the H969 to automatically vary the pitch ratio — up or down, at your choice of speed.

To make the H969 as easy to use in live performance as it is in the studio, we've included a front panel preamplified input, in addition to the usual XLR-type studio level input. Just plug in your instrument. There's a companion front panel output jack, too. The H969 also has remote line in/out switching capability, plus remote pitch ratio/delay time set provisions. A keyboard can also be accommodated.

The Widest Delay Range... And More

With the H969, you get much more delay than we've ever put into a Harmonizer before — 1.5 seconds at full bandwidth (40Hz - 15kHz \pm 1dB). Need even more? Just hit the "double mode" button and you can extend delay range to over 3 seconds, with 8kHz bandwidth. For added convenience, you can choose and save any five delay times for instant recall. Delay time and pitch ratio are each displayed on an independent readout,

The Broadest Array Of Effective Features

The H969's full 1.5 / 3 + second digital memory is available in Infinite Repeat as well as Reverse Audio modes, dramatically increasing the versatility and usefulness of these effects. You can also vary the length of the reversed or repeated audio segment after capture. Pitch change, Flange and Doppler effects can be used in tandem with Reverse and Repeat modes.

Flanging on the H969 Harmonizer offers unlimited options. Flange sweep rate can be varied over a very wide range, or you can sweep manually. You can freeze the flange sweep at any point you select, and you can preset the point at which the flange sweep begins. We've also added a new Doppler mode.

The Best Harmonizer Ever

The H969 is an addition to Eventide's full line of Harmonizer special effects units. Our industry standard H949 is still going strong. The H969 ProPitch Harmonizer maintains Eventide's leadership position. For your most demanding applications, the H969 represents the state-of-the-art in pitch change technology. Hear it at your Eventide dealer soon.



One Alsan Way Little Ferry, N.J. 07643 (201) 641-1200 June 1985 🗆 R-e/p 61

THE CREATIVE EDGE

RECORDING AND PRODUCTION APPLICATIONS OF NOISE GATES AND EXPANDERS

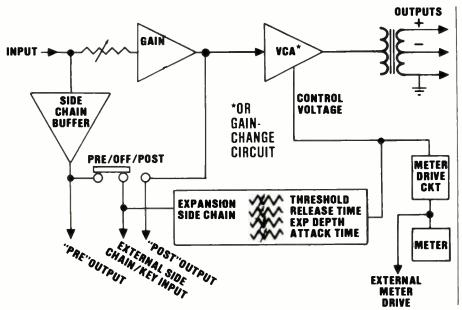
The Use of Gates and Keyed Expanders to Reduce Sound Spillage and Create Special Effects

by Denis Degher

hen most of us consider the creative processes that occur in the studio, the first thing that usually comes to mind is the artist's creativity. One of the most understated aspects of studio work, however, is the interplay in the control between the engineer and the artist or producer. Many concepts and directions for songs have been altered radically through the injection of new and foreign sounds by the recording engineer, in some cases prompting a complete rethink of the "sound" that the artist and producer were striving to achieve.

In recent years, a growing trend in the studio appears to be away from the "natural sound" that most engineers sought in bygone years, and towards a "created" or "synthetic" sound. A premise, long overdue for revision, is the concept of a "natural" sound in the multitrack recording environment which is something of a misnomer. Once analog sound enters a microphone or a direct box it is immediately altered. Today, however,

Shown below is a block diagram of a "typical" expander/noise gate, detailing the main circuit elements. (Our thanks to Aphex Systems for providing a circuit diagram of the CX-1 compressor-expander, from which this figure is derived.) Shown right (top to bottom): Variations between output and input level with Range (B), Threshold (C), and Expansion Ratio (D). (All three figures were supplied by Valley People, and are derived from the Kepex II user's manual.)

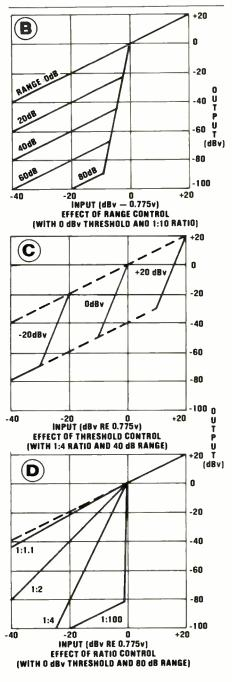


most industry professionals would admit that they are striving for new and original sounds, and not necessarily trying to achieve a natural sound.

The object of this article, and those to follow in subsequent issues of R-e/p, is to discuss new studio sounds and the devices that can be used to create them.

Principles of Gating

Engineers have been using gating devices, such as the Valley People Kepex, for many years to reduce sound leakage caused by multiple miking of drums, allowing individual control over a specific track during mixdown. Gates can also be used on tom tracks to control and create a uniform decay time between various drums. Gates





Does More for You Every Day, And Sounds Better Doing It.

Day after day, as the studio calendar shows, our incredibly versatile Generation II software package fulfills the promise of the Eventide SP2016 Effects Processor/Reverb. Each SP2016 is shipped with all of the effects shown, already installed and ready to use." And Generation II software puts you in control of a wide variety of parameters for each program. What's more, there are even more programs to come.

Program software is supplied data compressed onto 11 ROM chips

1.3.4



But what the calendar photo can't convey is the noticeably superior audio quality of our effects. Especially on the most critical reverberation programs, our proprietary SP2016 hardware and advanced Generation II software designs make a difference you can readily hear. So let your ears decide. The SP2016 is available from a very select group of Eventide dealers. To arrange for a demo by an SP2016 dealer, just call Eventide at (201) 641-1200.

Reflection Perfection ...

-65

... whether you're mixing down from multi-track or producing audio-forvideo. TOA's new **ME Studio Monitor** outputs a crystal-clear mimor image of **any** input.

The ME's have symmetrically-arranged drivers. Take a look— the Left monitor is a mirror image of the Right monitor. What you see is what you get stable and true stereo sound imaging within the confined spaces of recording studios and broadcast control rooms.

What's Your Reference Preference?

Do you prefer a 3-way system or a 2-way. . .or a full-range mini-monitor that sits atop your mixing console? Do you prefer mid- and high-frequency attenuators to tailor the monitor's output to specific room acoustics?

It's your choice, because there are four different ME Systems to

suit every need. . . each one easily handles the wide dynamic range & precise acoustic demands of digital and advanced analog sound.

Again and again and again. . .

Call or write for complete technical information. TOA Electronics, Inc. Professional Music and Entertainment

480 Carlton Court, South San Francisco, California 94080 (415) 588-2538

In Canada: TOA Electronics, Inc., 10712-181 Street Edmonton, Alberta T5S 1K8, (403) 489-5511



©1995 TOA Electronics, Inc.

AOIS



TOI

0



NOISE GATES AND EXPANDERS

are also very effective in removing unwanted hums or buzzes in sections of a song where an instrument is not playing, thereby allowing the mixing engineer to devote his attention to important aspects of the mix, rather than on cueing out unwanted noise. Another application that is not so widely known is the use of a gate on an over-compressed or limited vocal to make it sound more natural.

Use of Key Inputs

Generally speaking, keying is the art of triggering specific added sounds from an established pattern or beat. Conversely, certain portions of a sound source can be keyed out to achieve the desired sound, leaving only the sought-after portion of the audio signal.

A keying device enables the engineer to trigger a sound or instrument from another track. During overdubbing, for example, a guitarist might be trying to lock-up with a snare backbeat, but be consistently ahead of the beat. By patching the guitar's incoming console signal into the gate input, returning it to the multitrack, and then assigning an auxilary send from the snare to the key input of the same device, the gate will open on the snare hit making it *impossible* for the guitar to be ahead of the beat. Since you run the risk of clipping the attack from the beginning of the guitar strum, attention must be paid to ensure that it sounds natural.

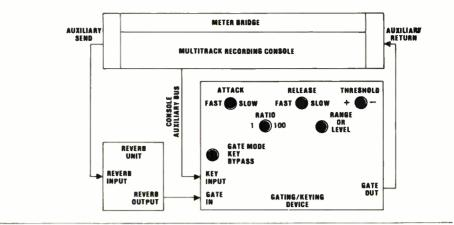
In recent years, recording engineers have begun to experiment with new ways to use gating and keying. Producer-engineer **Joe Chiccarelli**, who was profiled in the February 1985 issue's "Production Viewpoint," shared some of the tricks he has developed over the last few years.

"This technique was used on the new Robert Tepper album for Scotti Brothers/CBS on the song 'Angel Of The City.' The kick patched into a

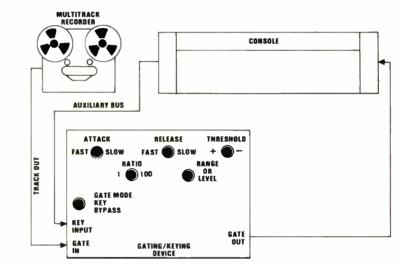
— Joe Chiccarelli –



GENERIC USE OF GATES FOR KEYING REVERB

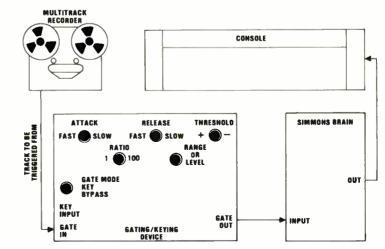


KEYING FROM PRE-RECORDED MATERIAL



SOURCE TRACK TO BE KEYED COMES FROM MULTITRACK INTO GATE-IN. AND IS THEN RETURNED FROM GATE-OUT TO CONSOLE. AUXILIARY BUS IS ASSIGNED VIA CONSOLE FROM TRACK(S) CONTAINING KEYING MATERIAL

GATING ELECTRONIC PERCUSSION FROM TAPE



POSSIBLE VARIATIONS IN THIS TECHNIQUES ARE:

1. ASSIGNING THE SIMMONS SIGNAL FROM THE CONSOLE BACK TO THE MULTITRACK TO RECORD. 2. ASSIGNING LIVE DRUMS FROM THE CONSOLE TO TRIGGER THE SIMMONS AND RE-RECORDING BOTH DURING TRACKING.

NOISE GATES AND EXPANDERS


Lexicon Super Prime Time to generate two delay times — one at 340, and the other at 620 milliseconds. A slight amount of feedback was also added on the Super Prime Time and the master output returned to the console.

"A buss was then used as input to the Kepex II [key input]. The bass drum and the Super Prime Time were then assigned from their console channel position via the bus to the Kepex II, creating a triplet-like pattern [see accompanying notation of rhythmic pattern].

"Simultaneously, a sustaining power-chord guitar track was patched into the gate input of the same Kepex. The end result was that the guitar track was triggered from the triplet, giving it a clavinet-like quality.

"Another way keying can be used is to gate a distant bass drum mike off the close mike, so that the distant mike will only open on the bass drum beat, and not be affected by any other drum hits."

"Essentially, anything can be keyed from another track," Chiccarelli offers, "but certain sound characteristics lend themselves to this effect. Keying string synths from the lead or background vocals and blending them together



can create a unique quality.

"I have recently purchased the new Drawmer Dual Gate DS-201 which offers features previously unavailable on gating and keying units, such as variable highpass and lowpass filters on the key source [plus two-stage release function]. These allow certain frequencies to be removed from the signal path of the channel that the device is to be keyed from. This can be useful during a mix when you are trying to key a sound source off a tom track, for example, and there is either excessive cymbal leakage, or the toms and cymbals are recorded on the same track. By using the lowpass filter, the

sound of a cymbal can be removed from the [key] signal path so that they will not unintentionally key the new sound source, allowing for greater control."

Now that industry professionals and consumers alike are becoming more receptive to new and evolving synthetic sounds, there seems to be no limit to the sounds that will be created in the future, thereby providing an engineer with the freedom to maximize his or her creative skills.

Gated Echo Effect

Producer-engineer George Tutko was one of the first to popularize the gated-echo effect. "The first time that I tried gating the echo returns," he recalls, "was on John Cougar's hit 'Hurts So Good,' when producer Don Gehmann and I were looking for a unique snare sound. We were using and EMT 251 digital reverb. Sound quality on the 251 varies with reverb time, and we had found a sound that we really liked but it was just too long. We decided to experiment by putting gates on the reverb returns and blending this with the room mikes; the resultant sound is what's on the record.

"The interesting thing about gating and keying is that the technology has been around for at least 10 years, but it has only become a fashionable sound in the last few years. One of the earliest keying effects was to tape an Auratone [monitor speaker] to a Syndrum or Synare [electronic drum], and feed the keying sound through an auxiliary send. When the Auratone pops it would key the syndrum.

"Today," the engineer continues, "keying is much simpler, and there is a greater variety of things to key and trigger. One interesting way to maintain a live rhythm track feel — yet still create new sounds — is to record the drums live, and then key or trigger a Linn, Oberheim DMX, or E-mu Sytems Drumulator drum machine.

"For best results, I use the MARC MX1 device when triggering [a drum machine] from the tape machine. With

In A/B tests, this tiny condenser microphone equals any world-class professional microphone. Any size, any price.

Compare the Isomax II to any other microphone. Even though it measures only 5/15" x 5%" and costs just \$189.95,* it equals *any* world-class microphone in signal purity.

And Isomax goes where other microphones cannot: Under guitar strings near the bridge, inside drums, inside pianos, clipped to horns and woodwinds, taped to amplifiers (up to 150 dB sound level!). Isomax opens up a whole new world of miking techniques – far too many to mention here. We've prepared information sheets on this subject which we will be happy to send to you free upon request. We'll also send an Isomax brochure with complete specifications. Call or write today.

> * Pro net price for Omnidirectional, Cardioid, Hypercardioid, and Bidirectional models.

COUNTRYMAN ASSOCIATES INC. 417 Stanford Ave., Redwood City, CA 94063 • (415) 364-9988



– John Arrias –

the DMX, a passive envelope follower [a capacitor and a diode] must be inserted before the drum-machine input."[Author's note: When using a Garfield Electronics Doctor Click, this extra circuit is not necessary, since a passive envelope follower is built into the input.]

"The wave of the future," Tutko offers, "is sampling, creating and storing sounds, and then keying or triggering them from another specific sound source. For Example, on the record *World Citizens*, which I am presently mixing, I don't believe we used a real snare drum on the entire album."

Engineer-producer John Arrias,

who was profiled in the October 1984 issue of R-e/p, revealed some of the effects that new technology has allowed him to develop over the last few years.

"The advent of the Simmons drum has enabled me to utilize a whole new array of sounds," he concedes, "and blend them with the original drum kit. On Stephanie Mills' album I've Got The Cure, I miked John Robinson's snare top and bottom, and blended them together on one track. while I simultaneously bussed the same signal through a Kepex, gatein/gate-out. The attack and release times were both set extremely fast so only the slightest spike would get through. I then patched into a limiter to boost the gain and into the Simmons brain [controlling computer], returned the signal to the console, and then to the multitrack. I likewise used this same effect to blend real and Simmons toms.

"Another interesting effect on that album was to gate the returns of an EMT 140 plate that was used exclusively on Stephanie's lead-vocal track. An aux bus was assigned from the vocal to a mult and then into the key inputs of the same gates, enabling Stephanie's vocal to key the echo. The end result was an echo that tracked *precisely* with the vocal with no hang over to clutter up the mix."

My own engineering and production experience has also yielded some interesting results with keying. On the song "Maybe Tonight," by artistsynthesist Bruce Lowe, and intended for soon-to-be-released film Cristing Party, I employed keying on the echo returns. The snare signal was assigned to an EMT 140 plate, and the returns patched into two Kepex IIs, gate-in/gate-out, and returned to the console. Simultaneously, a bus was assigned from the snare channel into a mult. The mult outputs were then patched into the key inputs of the same Kepex gates, enabling the snare to trigger the echo returns.

The end result was a very dense. yet controlled reverb sound. Because there is no delay, as with gating-only I was able to remove the primary snare signal from the mix and only use the keyed effect.

Another benefit of using the key inputs, rather than gating only on ambient sound sources. is the reduction of ramp-down glitches when the gate is closing, although certain units, including Aphex and Drawmer gates, do not glitch as much in the gating mode.

Another interesting sound can be achieved by using the key inputs on ambient-room mikes. By keying the

LAKE UPDATE

The last few weeks at Lake Systems, the Newton, Massachusetts based audio/video systems company have been hectic to say the least. Lake has just completed building Boston's first stereo music television station, WVJV. Channel 66 and has been awarded over 5 million dollars in new contracts. They have also expanded their audio department with the addition of three new audio specialists. Steve Blake, audio/video and acoustical systems designer, recording engineer, and sales consultant. Jim Cook, audio sales consultant to the radio, television, and recording studio industry. Luke Furr, sales engineer, design and sales of turnkey systems to the professional audio/ video industry. At a recent luncheon, I had an opportunity to meet with Steve and Luke to discuss their plans for Lake's audio dept. (Jim was out-of-town.)

Interviewer: Tell me, what new audio lines have you added at Lake?

Steve: Well, you know that Lake has always had incredible video systems capabilities, with lines like Sony Broadcast Video, Grass Valley, Convergence and Ikegami. Now that we have added the Otari MTR Series, Harrison Consoles, Sound Workshop Consoles, Neumann Microphones. Orban Broadcast, Adams Smith and Timeline synchronizers ... to name a



New members of Lake's audio dept. from left to right: Jim Cook, Luke Furr, and Steve Blake.

few, we feel Lake has the best selection of professional audio/video lines in the industry.

Interviewer: What are the most active segments in the professional audio market today?

Luke: With the advent of stereo TV, the video production houses and TV stations are upgrading their audio systems with stereo mixing consoles, multi-tracks, and synchronizers.

Interviewer: Is that a complicated process? Steve: Not really, but there are many details that must be addressed before we can recommend a system.

Luke: It might sound corny, but Lake's really on the cutting edge of this new technology. They've been putting sophisticated systems together for over 30 years, building systems that accommodate the artists/ engineers requirements for today and tomorrow. Working at Lake gives us the opportunity to blend our audio knowledge and experience with their video.

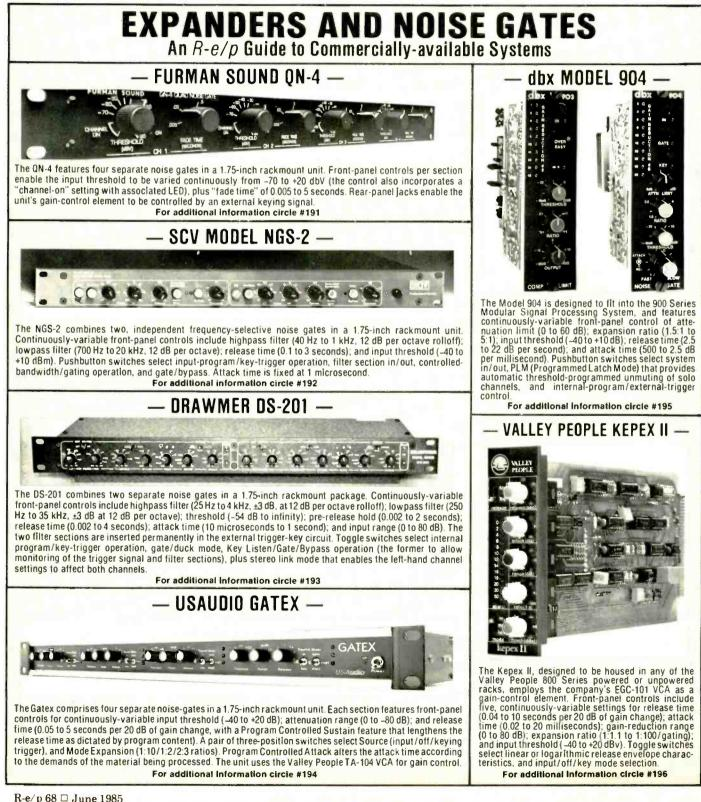
Steve: I think the real winners will be our clients.

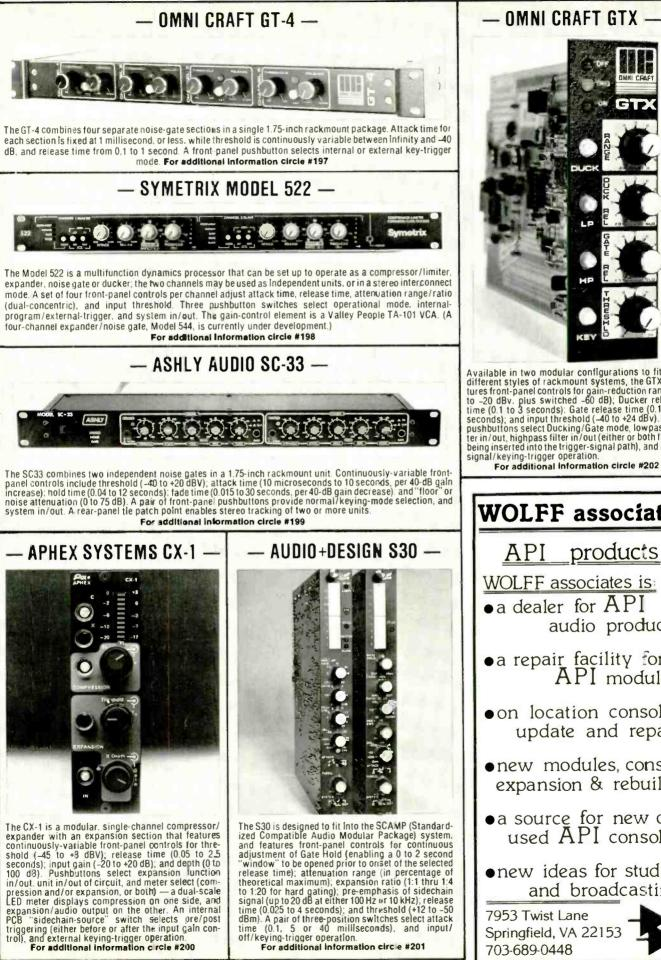
NOISE GATES AND EXPANDERS

ambient mikes from the console channel position, the room mikes will only be triggered by specific desired drum hits, thereby creating the ambient sound only on selected parts of the drum kit.

Keying synthesizer pad tracks from drum or percussive sources can yield very interesting effects. An example of this was used on the forthcoming Alien Western Sounds album, by Darius and The Magnets. On the song "Laughing At Time," a synth track was recorded from beginning to end of the song. During the mixdown the track was patched into a Kepex II gate-in/gate-out, and returned to the console. Using a free bus as the send to the Kepex II key input, any desired track could be used as a source to trigger the synth sound. The keying source was variously the tom or conga tracks and, by using panning changes throughout the song, interesting stereo movement was created in the stereo image. The primary source was removed at one point in the mix to create a totally synthetic sound.

Since the keying and triggering of synthetic and sampled sounds does indeed offer "The Creative Edge In The Studio," in subsequent issues of $R \cdot e/p$ I will discuss the use of new devices to create, store and replay sampled sounds.







•new ideas for studios and broadcasting. 7953 Twist Lane

June 1985 🗆 R-e/p 69



MAX six-channel mix for Skyward

DIVERSIFYING FROM TRADITIONAL RECORDING SESSIONS TO THE SPECIALIST AUDIO REQUIREMENTS **OF VIDEO AND FILM POST PRODUCTION**

by Doug McKenzie and Bob Predovich. The Master's Workshop Corporation, Toronto, Canada

here was a time, not so long ago, when studio owners would bow to the every whim of the record producer, and happily lavish upon them the most extravagant facilities and "creature comforts" that long-term financing could buy. It was a time when record budgets were known to exceed a million dollars. and the projected returns from record sales made such an advance seem feasible to record-company executives. In 1978, on the crest of a wave capped by successes like the Bee Gee's Saturday Night Fever, the major labels began settling their sights even higher and, somewhat less than cautiously, committed themselves to large staffs and even larger production and promotional budgets. Who could have known than a significant downturn in the industry, almost overnight, would not only cause these same companies to retreat on many ambitious fronts, but would seriously disable many large and small record com-

panies, to the point of suffering major layoffs and bankruptcy.

Many offered that a poor economy had eroded the industry, yet admitted that historically, the business had been "recession-proof." Others claimed that over-zealous administrations had jeopardized their companies by their budget policies. Most critics, perhaps because they desired so, predicted a complete recovery in one year.

In the case of the management of Master's Workshop, the indicators were read and interpreted in an entirely different way. The key indicators we observed were as follows:

•The industry has been built on the "star" system, in the wake of such notables as Frank Sinatra, Buddy Holly, Elvis Presley and the Beatles. Yet it was apparent that due to a move towards an emphasis on production techniques (Disco, etc., a trend that became the great leveller of true talent) and the effects of market satu-


ration, the star system was being broken down.

•"Punk" music exploded on the scene, but only deterred further the already shrinking industry, by virtue of its "anti-everything" philosophy. Even the music was deliberately discordant - in a sense "anti-music" - thereby working completely against the grain of an industry founded on "feel-good" entertainment.

 The economy naturally was a factor, but primarily in later creating a new "leaner" industry run according to proper business practices.

•Home-entertainment dollars were redirected from record collections and stereo systems to video products and accessories. Television became a predominant influence in home entertainment and communications.

•The consumer suddenly became aware of new audio technology that was destined to revolutionize the home stereo system, with the introduction of the Compact Disc, and began to



JBL's unique titanium diaphragm and "Diamond Surround" bring new purity and consistency to high frequency response.

IT TOOK JBL SCIENCE, A NITROGEN EXPLOSION, AND PURE TITANIUM TO GIVE YOU PERFECTED HIGH FREQUENCY SOUND.

High frequency sound has always fought with the technology that brings it to the ear. The driver diaphragm has been most vulnerable, pushed to the breaking point, unable to hold uniform frequency response.

JBL scientists decided to fight back. They exploded nitrogen into a remarkable metal, pure

C

0

titanium, encircling their unique diaphragm with a vibration-absorbing "Diamond Surround," so revolutionary it warranted its own patent.

The result? A diaphragm that delivers and sustains a power and purity to high frequency response never before approached in the industry.

Perfecting titanium technology is just one of innumerable ways in which JBL science is re-shaping the quality of sound. From ultimate accuracy in laying down your initial tracks, to capturing the full power and subtlety of your final mix. JBL audio systems are focused on the most exacting demands of the recording studio professional. To find out which system is designed to meet your specific requirements. contact your authorized JBL professional products dealer today.

> JBL Incorporated. 8500 Balboa Boulevard PO. Box 2200. Northridge. CA 91329 U.S.A.



JBL 'harman international SJBL INCORPORATED 1984

SOUND FOR THE VISUAL AGE

adopt a wait and see attitude. •Discussions about Stereo Television by the FCC, and increasing demands by the consumer for better TV audio, became prevalent.

•The onset of Music Videos had the effect of instilling the notion that music could actually be a *visual* experience. The progression of this theory is now being considered, as artists are actually signed to audio/video deals with broadcast and home videocassette implications.

The Move Towards Sound-for-Picture

By Master's assessment, the solution to the problem, which by that time had plagued almost all recording studios and caused the demise of many throughout North America, was to move aggressively into the realm of Sound-for-Picture — be it video or film by using the facilities at hand plus the addition of sophisticated synchronization systems to interface audio with video. This decision was not seen as a retreat from the music industry, but rather a diversification and redirection that would advance the studio into music and entertainment field of the Eighties and beyond.

Although it would require much dedication and capital in development costs, the new market sectors targeted in the television field were large, lucrative, and stable in comparison to anything the record field had ever offered a studio operation. It was accurately predicted that as the music industry advanced itself into the visual age, our facility would be ready and waiting.

Diversification also led to new services, as we began to take on the complete packaging of sound for a given production, including script consultation and pre-production services. Coupled with 10 years of music production experience, this gave us the opportunity to function well at all levels of the audio industry.

By our initial studies it was clear that high-level broadcast and feature production had always been a "film process" with respect to sound. Although we felt certain that timecodebased tape systems would provide a suitable and efficient alternative to 16 and 35mm mag, it was from the outset, and is today, our intention to preserve most of the revered creative techniques of film-sound editing and mixing, and simply adapt our technology to those standards. In so doing, we have continued to enjoy a growing relationship with the film production community, in as much as these producers have never been alienated by **R**-e/p 72 □ June 1985



Master's Workshop boasts a fully-equipped Record/Mix Theatre, which features a Sony MCI JH-636 automated console, JH-24 multitrack, JH-110 eight-, four- and two-tracks, plus a wide selection of outboard signal processors.

our high-tech approach. Understandably then, many of the comments in this article are directed at film/tape comparisons, since we find this is, indeed, the most common concern. A successful approach to the film community was made possible by experienced "feature film editors" who, early on, became associated with us in a hands-on sense, thus developing sound tracks that were not only efficiently delivered, but which were as full and detailed as the producer had come to expect.

Our studios were set up into four basic production areas allowing many



- the authors -

Doug J. McKenzie founded Master's Workshop in 1972, after gaining some university training in music and broadcast. He fully maintained and operated the facility as a writer, producer, engineer until staff were employed.

Bob Predovich has an Honours Bachelor of Fine Arts degree from York University in Toronto, Canada. From 1976 to 1982 he was at Global Television gaining extensive experience and knowledge of television operations, including studio camera, video tape and timecode systems, and has five years of audio mixing experience encompassing studio and remote projects. He supervised Global's post audio facility for two and a half years prior to joining Master's as director of post production in February 1982.

functions in the editing process to take place concurrently. Production areas included editing suites with 16/24-track capability and a full sound-effects library; an ADR (Automated Dialog Replacement) booth; a complete Foley stage; and our original music studio, which then became a scoring stage and mixing theatre. By dedicating facility and staff to sound editing and mixing-for-picture, we may have suffered momentary loss of business from certain record clients. Our total immersion into the field was necessary, however, considering the all-important commitment to delivery schedules, last-minute changes, and the capacity to handle a large volume of business.

In certain production centers the type of audio work will vary but, in our case, almost 90% of Master's business is post-production sound. We have found that the greatest amount of time is spent not in directly marketing the services, but in advising the marketplace of the virtues of our inhouse systems, and skills in using them. Separate sidebars written by a couple of our engineers highlight the changing roles of music engineers in post-production operations. Curiously, their ability to perceive sonic subtleties and simultaneously manipulate computer-automated editing/mixing systems makes them particularly well suited to the Sound-for-Picture field. In our case, a blending of such people with our other experienced television/film mixers has ensured high quality in technique and technical efficiency.

It has been our experience, particularly in the television field, that many producers would prefer to deal with



THE

11 111

HE ENTIRE AUDI DINDUSTRY IS MOVING RAPIDLY INTO THE AGE OF DIGITAL RECORDING AND SIGNAL TRANS MISSION. THAT'S WHY SIGNAL PROCESSOF SPURCHASED TODAY MUST HAVE WIDE DYNAMIC RANGE. FREEDOM FROM DISTORTION. AND THE EXTENDED BANDWIDTH NECESSARY TO PERFORM IN BOTH THE ANALOG AND DIGITAL DOMAINS.

AUDIO & DESIG V IS THE INDUSTRY LEADER IN AUDIO PROCESSING TECHNIQUES AND TECHNOLOGY YOU'LL FIND OUR EQUIPMENT IN SUCH DIVERSE APPLICATIONS AS BROADCAST. SATELLITE UPLINKS RECORDING. FILM. V DEO AND EVEN SOUND REINFORCEMENT. AFTER ALL. AUDIO & DESIGN OF FERS THE BEST AND MOST COMPLETE LINE OF PROCESSING GEAR IN THE WORLD WITH PRODUCT RELIABILITY AND CUSTOMER SUPPOFT SECCIND TO NONE.

BE READY FOR FOMOFFOW'S CHALLENGES BY MAKING THE RIGHT EQUIPMENT DECISIONS TODAY CONTACT AUDIO & DESIGN FOR ALL THE DETAILS.

AUDIO & DESIGN RECORDING, INC. P.O. Box 786 Bremerton, WA 98310 Phone 2.36-275-5009, 206-275-5010 Telex 15-2426 AUDIO & DESIGN RECORDING, LTD. Unit 3 Horsesho@ Park Pangbourne, Reading RG8 7TH Berkshire, England Phone (0734) 534*1 UK Telex 848722



THE HIT SOUND IN AUDIO SCIENCE.

Manufacturer of: Compex* and Vocal Stresser* compressor-limiters/SCAMP* modular products/Transdynamic* tri-band processor/PROPAK* EIAJ interface/Expanders/Gates/AGC amps/EQ and Filters/De-Essers/Preamps/D.A.'s/SMPTE & EBU time code products/Effects units and other accessories.

c 1983 by Audio # Design Recording, Inc

SOUND FOR THE VISUAL AGE

one house for an entire soundtrack. This is clearly a sound-production service, and often involves script consultation, on-location recording/supervision, and the track's entire post production. All services are usually delineated up front with cost estimates, and budget and time parameters must be strictly observed throughout. Obviously, changes in the schedule, production requirements or the edit imply extra time and cost, and this would not be disagreeable to most producers. While the "one-stop shopping" approach provides many benefits to both the producer and the sound company, it is also true that many discriminating directors have certain people they wish to use in some of the sound-production roles. At times like these, it is important to be prepared to accommodate the blending of a certain outside creative/technical person with your own people and, more importantly, your

CUSTOMIZED TIMECODE SYNCHRONIZATION AND EDITING SOFTWARE FOR THE IBM PC COMPUTER

by Bob Predovich and Andy Staffer

The adage that "necessity is the mother of invention" could certainly be used when discussing the evolution of our timecode-based audio controller/editor, Sound-Master. For well over a decade, the marriage of computer power and timecode has been under intense development in the field of videotape editing, but the lack of motivation for good sound quality and content had stunted a parallel advance in audio. Without an "off-the-shelf" system being available, we set out to design a microcomputer-based software package that would be specifically tailored for audio post production.

The design philosophy was to provide tremendous system power while, at the same time, making the computer as invisible as possible between the human creative element and his or her final product. This is clearly demonstrated by the use of colored symbols instead of a clutter of words and numbers, so that a glance at the display quickly delivers a lot of information.

SoundMaster runs on an IBM Personal Computer, and presently supports up to three BTX (now Cipher Digital) Shadow synchronizers as intelligent interfaces between the computer and the audio or video transport, providing for four-machine control. The program consists of three major sections/displays: the Controller, the Edit List, and the Set-Up page.

The Controller screen facilitates control of all the tape machines, and simultaneously displays important data such as lock indication, presence of code, code-type and transport status. It also allows access to all modes of synchronization available within the intelligent interface. This section also includes a timecode calculator that allows for addition and subtraction at 30, Drop Frame (29.94), 25, or 24 fps rates; subframe (0.01 of a video frame) calculations can also be selected. A provision is made to mark code from a selected machine's running display into the calculator, and then easily trim and enter the number as an event into the Edit List with a minimum of keystrokes.

The Controller screen displays two events of the Edit List at a time, and allows for the programming of all transport functions, GOTO's, record in/outs and address start in/outs (relay closures within the Shadow) to occur for specified machines at selected timecode locations. Up to 2,550 events, divided into 10 lists with 255 events each, can be loaded in one file and stored to standard 5¼-inch floppy disks. The lists can be merged to allow for flexible storage capacity; over 40 files can be stored on one disk.

When a list is executed, the top events displayed will be performed at the specified timecode number. The Edit List then scrolls up one position automatically, and this event is performed at its specified timecode number — and so one, until the end of Edit List, or until the abort key (space bar) is hit.

For a more detailed look at the Edit List, a second screen is provided that displays 20

Shown below is a typical off-screen menu of timecode edit points and accompanying annotations created by the SoundMaster software. (Although reproduced here in black and white, screen displays are in full color.) The screen shown below right is of timecode offsets and related events.



systems.

Also, on the subject of packaging, it is true that some producers recognize the specific abilities of certain facilities to record Foley, create special synthesized FX, and provide other related services; as a result, they wish to "a la carte" their sound post. In order to accommodate such a mosaic of facility standards and creative input, we must examine the compatibility of the systems being used. Only through open-line dialog and industry-wide acceptance of certain stand-

MASTER'S WORKSHOP **RECORDING EQUIPMENT** Studio A: MCI JH-636 automated console MCI JH24 multitrack MCI JH-110 eight/four-track MCI JH-110 four/two-track Revox B77 two-track Staffer 4A custom monitors, plus Yamaha NS10 and Auratone 5C monitors Lexicon 224 digital reverb Two EMT 140 stereo reverb plates (one tube, and one solid-state) Eventide digital delay Eventide Harmonizer Orban parametric EQ Orban de essers Klark-Teknik stereo graphic EQ Four dbx 160 and 160X compressors. Two UREI LA4 compressors Four Valley People Kepex noise gates Four Pultec equalizers

Studio B:

Yamaha RM1608 console Lyrec TR532 24-track MCI JH-110 eight/four-track Studer A810 with center-track timecode Otari MX-5050 two-track JBL 4311 and Auratone 5C monitors Two dbx 160X compressors AKG BX10 reverb

Edit 1:

Audioarts 16-input console Lyrec TR532 16/24-track Three Scully 280B two-tracks JBL 4301 and Auratone 5C monitors Two Dolby A-Type NR frames AKG BX10 reverb

Foley Stage:

12 surfaces and water tank Audio Developments 16-input console JBL 4311 and Auratone 5C Monitors

Equipment for use in Any Studio:

Three IBM Personal Computers with MW's Sound Master editing/control software BTX 4600 edit controller BTX 4730 controller Two BTX 4500 synchronizers Four BTX Shadow synchronizers with wideband timecode readers Sony BVU-800 U-Matic JVC 6650 ¾-inch VCR with address-track timecode Two JVC 6400 professional half-inch VHS machines with RM70 remote Leitch video sync generator BTX TimeCode Centre Custom ADR cue system Auratone T5 two-way monitors

And Now... A Word from Our Clients...

Any successful business gets that way because satisfied customers refer people in the industry back to their source. Referrals are unquestionably more effective than the most provocative advertising campaign.




"They go out of their way to find what you want even before you know what it is. They're with me 24 hours a day. 7 days a week.'

Bruce Nazarian Producer/Musician, Gnome Studio

"To mix contemporary sounding records, you have to get upward stuff. I've worked in London. New York and LA...Hy James can compete with anyone."

Don (Was) Fagenson



"Why Hy James? Jack. Tom. and Kevin. They've got quality salesmen. quality equipment, and quality service. You can't ask for more than that...'

Gary Spaniola Producer/Musician. Seller Sound Studio



24166 Haggerty Road Farmington Hills, Michigan 48018 (313) 471-0027 994-0934 - Ann Arbor


SOUND FOR THE VISUAL AGE

ards — couple with suitable audio supervision on any given production — can a compatible blend be attained.

Facility Implementation: Emphasis on Timecode Synchronization

With experience as a recording studio, it was a natural transition for us to adapt the use of multitracks to the synchronization of sound elements to picture. Although, in our case, it certainly was the most convenient format to adopt, the advantages of synchronizing a 24-track to a videocassette machine via timecode, versus the use of dubbers, projectors and sprocket registration, are tremendous.

In each case, there are numerous strengths inherent in the components of a timecode-based tape-lock system. VCRs offer a tremendous shuttle and wind capability, which is a major consideration since the speed with which visuals can be accessed plays a significant part in the efficiency of the whole audio-for-video process. Top-of-the-line VCRs do not enter an unthread mode, allowing for rewind or fast forward rates of up to 40 times play speed directly from stop. With shuttle commonly variable from 1/30 to at least 10 times play speed with picture, a VCR offers strong competition to a conventional film projector. (The compact packages now available include stereo half-inch VHS



The Foley Stage at The Master's Workshop houses a total of 12 "surfaces" and a water tank. Microphones are connected through a 16-input Audio Developments console. JBL Model 4311 and Auratone 4C Sound Cube monitor speakers are also provided.

videodecks with full freeze-frame capabilities and up to 12 times shuttle; their two audio channels allow for a standard configuration of guide audio on channel #1, and timecode on #2).

Multitracks are known for their superior sound quality and noise specifications, especially when running at 30 ips. In addition, compared to standard film configurations, one piece of tape can physically contain many more individual tracks, and the

CUSTOM SOFTWARE FOR IBM PC - continued ...

events at a time. The list can be scrolled up or down to view all 255 events, or requested event numbers can be selected at will, with the computer remembering the position of each list upon calling another.

The Edit List screen also displays the calculator section that can be utilized to enter events quickly into the list. List-management capabilities include the editing of an existing event, the deletion of one or a block of events, and the ability to insert a new event anywhere in the list with full "ripple" of the following events. Editing and insertion capabilities are accessed by a moveable colored "ruler cursor," which enters the screen to enclose existing events that need to be edited, or can be positioned between events for inserts. The ruler cursor also is useful for highlighting events one at a time, as information can be scrolled through it.

Parameter Customization

The Set Up screen allows for customizing the program for various applications. Uservariable parameters, such as the record-in ramp time of various multitrack recorders, and the value for the automatic calculation of address starts (the tripping of an external device, typically a ¼-inch machine, at a specific timecode address) can be loaded into the system via the Set Up page, and the program will act accordingly. This feature allows for a single number in the calculator to loaded into the address-start and record-in register with, for example, 15 frames automatically subtracted for the address-start point, and two frames off for the record-in point to compensate for the recorder's bias ramp delay.

The Set Up section also can be loaded with data for the various types of machines that could comprise the four transports controlled. In this way, specific damping and latching information need not be delivered to the intelligent interface as number codes. Instead, this information forms part of the program, allowing users to list their equipment in the English language with the computer sending the proper code to the synchronizer. (Such data can also be stored to disk, so that on program initialization the relevant information would be sent automatically by the computer.)

transport's wind capability is not hindered by the fear of tearing sprocket holes or losing synchronization.

Timecode is the "electronic sprocket hole" of a tape-lock system. Unlike the simple mechanical synchronization role of its film counterpart, however, SMPTE address code brings many more benefits to the process: its simplest application is as a "smart" sprocket hole that does not require a head-sync reference. In fact, it can resynchronize on its own anywhere in the reel automatically. A microcomputer-based timecode system opens up the possibilities of autolocation, programmable events, electronic editing and offsets, while promoting improved machine control.

Although the principle of synchronizing a multitrack to a VCR via timecode dates back a number of years, we feel that the concept had not been fully developed as a working system capable of fulfilling the needs of the production community used to working on film. One of our main goals, therefore, was to ensure that all capabilities available in the filmsound world could be handled by a timecode system.

System Design Criteria

As components, our multitrack and VCRs had inherent speed and efficiency; it was important to maintain these features as the overall system developed. Ease of operation was also paramount, so that creative aspirations would not get lost in the communications between man and machine.

Our aim for flexible operation led to the development of a modular frame-

FOR THE NEXT STAGE IN YOUR CAREER.

The band has paid its dues. Played the garages, the dives, the schools. But now you're into some good-paying steady gigs. And ready to go for broke. Without going broke.

You're ready for a Yamaha MC mixing console. A full line of new consoles that have many legendary M-Series features and reliability. And are affordably priced.

There are three models in the line—the MC1204, MC1604 and MC2404.

Which one you choose depends on how many channels you need. The first two numbers after the MC tell you how many input channels that model has. The last, how many output channels.

Whichever MC mixer you choose, you get input channels that are modularly constructed in blocks of four for easy access.

Each channel has a pad switch and gain control with peak LED, three-band EQ with sweepable midrange, two pre-EQ and pre-fader foldback sends, two post-EQ and post-fader echo sends, pan control, group 1-4 assignment switches, cue and channel on/off switches, and a 100-millimeter fader.

All are color-coded and logically grouped for easy operation.

With four group outputs that are assignable to the master stereo outputs. And two echo and two foldback sends.

There are even two MC monitor models, the MC1608M and MC2408M. They offer the additional capability of on-stage monitoring. So each member of the band can hear exactly what he or she needs to hear.

Now that we've set the stage, why not visit your Yamaha Combo dealer for a demo of the MC consoles. Or write: Yamaha International Corporation, Combo Products Division, P.O. Box 6600, Buena Park, CA 90622. In Canada, Yamaha Canada Music Ltd., 135 Milner Ave., Scarborough, Ont. M1S 3R1.







SOUND FOR THE VISUAL AGE

work for all our systems. All machines have "one-plug" type connections for audio and video distribution, as well as single harness cables for synchronization control. Many racks are designed for "air pack" specifications, allowing systems to be conveniently transported with protection. Multitracks were also purchased with head stacks that could quickly convert their track format as our needs dictated.

' A synchronizer to provide machine control and interlock between audio and video would also have to follow the modular nature of the rest of the system. BTX Corporation's (now Cipher Digital) Shadow synchronizer was chosen because of its intelligent design and capabilities, as well as the system's RS232C serial port that allowed an external computer control.

The lack of an "off-the-shelf" control system that could properly access the capabilities of the system in a way that easily facilitated audio post production was a major concern. A decision was made to write a custom audio-editing program for the IBM Personal Computer. Now called Sound-Master, the software has been in use for over two and a half years (see accompanying sidebar).

As the system developed, it was important that film and broadcast clients felt comfortable in the environment. In some cases, we purchased equipment that would be clearly recognizable to a sector of our clientele. A good example is the Sony BVU-800, a premier VCR with 40 times shuttle speed. Although it costs considerably more than competitive machines, the BVU-800's capabilities and reputation, helped to demonstrated our commitment to excellence.

It is not only familiar equipment that helps foster a sense of well-being in a client. We make a point of talking their language, stressing how our systems are an evolution of the tried and true techniques used for decades in the film world. In this regard, Master's Workshop has incorporated the traditional services of sound effects and music editing, ADR, dialog editing/pre-mixing/Foley, and final mixing into our facility, in a way where much of the work can be done concurrently. In each case, there is a strong link to the concepts of the past using the technology of today.

Our Foley soundstage, we feel, represents a good example of our thought process in developing the system.

When first confronted with the idea of a person performing sound effects in sync to picture, and the need to build a proper stage to facilitate this, an alternative was proposed. At the time, the first generation of computer sampling devices was hitting market. Would it be possible to have someone at a keyboard "performing" naturally-sampled sounds, like footsteps, in sync with the picture rather than physically on a surface? The answer is no, for two main reasons. The first was that the process was no faster than a highly trained Foley artist, who can often perform a footstep track in dead sync in one or two passes. However, there was also a key component missing with the computeraccessed sounds: the human element. A Foley artist is just that: someone who really adds the flair to the sound that makes it fit, in ways other than simple synchronization.

We decided to build a dedicated Foley Stage, with permanent surfaces that would not have the tell-tale sound of portable structures rolled into a studio. While we would use a concept that dates back to the Thirties, our shuttle and synchronization capabilities, together with the ability to roll in a 24-track if many tracks are required, advance the art so that we end up with the best of both worlds. One key side effect of the process is that since it requires such little time to re-cue and roll again, hardly ever do we have to fit Foley sounds in a edit suite after a session - it is faster to simply do a second take in sync.

Our effects editing suite is similar in concept to an edit room with a Steenbeck or Moviola, but the capabilities are much broader. Our editor works to a VCR picture and lays sound directly from our ¼-inch tape library onto an interlocked 24-track. The ability to source directly from ¼inch and fit simultaneously to the multitrack frame-accurately combines two film-style processes into one. (Sound editors are used to transferring from source to sprocketed magnetic film, and then manually fitting to picture.)

The suite is also equipped with a small mixing console, and a monitoring system similar to that used in the mix theatre, which not only allows the editor to hear more channels at once than he is used to, but also facilitates many other capabilities within the sound-effects editing domain. The ability to equalize library sound effects can help the editor make more accurate decisions as to the viability of a sound early on in the process,

Production and engineering staff at The Master's Workshop includes (from top left): engineer/Foley recordist Frank Morrone, editor/mixer Terry Gordica, sound editor Yanina Jezik, chief engineer Paul Massey, technician John Scott, and engineer Jim Frank.

R-e/p 78 □ June 1985

rather than in the mix stage where it can cost time and money. Even though the editor doesn't have to lay the effect with equalization, knowing that some bass boost, for example, will make an earthquake effect work can save hours of searching for a replacement.

The ability to pre-mix sound effects tracks within the suite has obvious benefits. This capability is a direct result of multitrack recording technology, allowing space on the same piece of tape for discrete sound elements *and* a composite pre-mix. In a final mix, no phasing occurs when cross-fading between the elements and pre-mix because they are on the same piece of tape, a problem that arises when separate dubbers contain the components.

A good example of the use of premixing in the sound-editing suite is a car chase. Individual tracks of tire squeals, engine revs and the like, are first fitted to the picture. The editor then combines these sound elements in the way he envisions them working to a parallel pre-mix track. When it comes to the final mix, the mixer could use the single pre-mix track and augment, if necessary, any element that needs boosting with the discrete tracks. If the pre-mix was not at all satisfactory, he closes one fader and opens the discrete channels to mix the sequence himself. In practice, since the editor has the best idea of how the components are supposed to merge together as a package, the end result is that most of the time the pre-mix is acceptable with minor modifications. This saves time and thus money, in the mix theatre and editor goes away happy that the sequence is as he envisioned it.

This philosophy of having the person most familiar with the tracks to be the one laying and merging them into submixes, is one we uphold throughout our facility. This is true when we score programs from individual music cues from a show library, as well as in our work with dialog. In the latter, our editor/mixer doesn't separate the tracks so that someone later in the process can combine them in a a mix. Instead, he produces a balanced dialog pre-mix incorporating the traditional editing and fitting.

A question that often arises is just how accurately one can edit electronically, compared to the precision of manually cutting sprocketed magnetic film. With 35mm mag, where there are four sprockets per frame, and film runs at 24 frames per second, typical audio editing accuracy is to 1/96 of a second. Electronically, our smallest increment is 1/100 of a video frame, or 333 microseconds. Clearly, there is no question of the precision available, and an extra bonus is that the track does not have to be physically cut.

ADR is also made more efficient with computer technology. Our Sound-Master system allows us to pre-load looping sequences, as well as relay closures to activate external countdown beepers. With a simple videotape search machine and the computer in an office, events can be stored to disk in files for separate actors if necessary. Later, in the studio information can be recalled from disk and easily modified. This capability, together with the speed of shuttle, speeds up ADR sessions.

One of the first questions we were asked years ago by a drama producer skeptical about mixing "tape-lock" was: "How can you possibly slip tracks?" Of course his question related to the fact that we had 24 tracks locked in sync on one reel of tape, and he found it difficult to understand how we could physically cut away track #5 from the tape and reposition it! (With film-mixing techniques, as most of you will know, it is customary to take a dubber out of interlock, reposition it so the sound is in the revised location, print that new position as part of the final mix, reposition the dubber back to correct sync, and carry on.)

The answer comes from the multiple machine control we utilize during mixing. One possible scenario might find music and sound effects on a 24track, dialog and ADR on an eighttrack, with another eight-track recording the stereo English and M&E (music plus effects) mixes. As part of the sound design of the project, we leave at least one free channel on each of the source machines. Moving a sound effect from the 20-minute mark of a film to the two-minute mark is all done in a matter of seconds from the SoundMaster keyboard, without anyone leaving their chairs. We offset the 24-track, trimming the new location a frame at a time, or less, from the keyboard until the sound is perfectly in sync in its new location, and then print that new location on the eighttrack source machine that still has a zero offset with the video. Once complete, the 24-track's offset is cleared, it autolocates back to its proper position automatically, and we now have the sound in two places. This procedure is very handy, especially if the repositioning was only a small amount, and the producer decides he likes the sound better in its first position. Although we do drop a tape generation, the signal degradation on correct multitrack technology is minor compared with the time saving that



What the heck's a COLLET? Just the best designed, most dependable and stylish general purpose knob in the world. That's what.

If you want a knob that will never break, melt, corrode, or shake loose; a knob with exquisite tactile feel; a balanced, sculptural, classic knob, then you want Selco's COLLET knobs

Let us impress you. Our COLLET'S matte-finish,

precision-molded 94V-2 nylon body is permanently bonded to a solid brass collar. This retains a machined, splitbase threaded bushing, also solid brass, that slips over your control shaft and tightens from the front with a special brass nut. Finally, a nylon cap in one of seven decorator colors snaps on the front. Simply superior. Not even a set screw

mars its elegant exterior. And Selco's COLLETS come in a full range of sizes and

types, with all the accessories, too. If you're a discriminating designer who wants the respect of his most demanding customers, then

> furnish your equipment with Selco's COLLETS. The only thing modest about them is the price. As low as 49 cents each in OEM quantities.

Send for our full-color catalog and a sample knob today. You'll collet fantastic!

PRODUCTS CO. 7580 Stage Road • Buena Park, California 90621 • Phone (213) 921-0681 Telex 655457 occurs.

Another added benefit to utilizing multitrack arises in the mix theatre when a new sound effect has to be added in sync. There is no need to tear down a reel, go back to an editing room, transfer the effect to mag, fit it, and re-lace the reel. Our mix theatre is equipped to frame-accurately trip a tape loaded on a rack-mounted ¼-inch machine onto the multitrack.

There are two other main benefits of mixing at our facility we feel to be of paramount importance: console automation, and the ability to perform invisible audio insert edits. Our modifications to the tape-machine electronics are a customdesign circuit that enables punch-ins and -outs without holes, bumps or clicks, in practically any program material. Together with the programmable capability of SoundMaster, and the faderlevel information provided by the console automation, frame-accurate, insert edits allow modification to previously mixed material with confidence. The pick-up capability alone eliminates the need to look for a place that will disguise the punch-in.


Our Sony/MCI JH-50 console automation system records VCA level data on a free tape track. At a pickup point, the data is fed back to the console, and the mix machine pro-



Edit One, a sound-effects suite, features an Audio Arts 16-input console, a Lyrec TR532 16/24 track, and three Scully 280B two-tracks.

grammed to go automatically into record at that point. We can rest assured that the pickup will work, without the need to manually A-B what is on the tape compared to what is coming out of the console at a specific edit point.

Console automation, however, has a much broader significance to audio post production. There is never the need to say "Let's not try another pass to correct that problem because we might not get the rest as good again." Our JH-636 automated con-



sole provides fader and mute information for each channel strip, with the ability to update on successive passes. For a very complicated scene in a drama production, our two engineers - one mixing sound effects and the other dialog and music - take the mix to the ballpark stage. When it is agreed we have a good foundation to build on, successive automation passes maintain the base data and incorporate updates of fader-level changes. If a particular sound effect was slightly low on the first write, it is updated and increased in level on the next pass, with all other levels being automatically adjusted to recreate our live performance.

Specific Production Applications

Toronto is an interesting marketplace in the television and film production field. In terms of size, it is now the third largest market in North America behind New York and Los Angeles. However, the city is somewhat free of the traditional and labor restrictions of a community like Los Angeles, which is steeped in the business of film traditions.

Multitrack for Video

For soundtrack production of Pygmalion, a television play starring Peter O'Toole and Margot Kidder. and produced by Astral/20th Century Fox, the director wanted featurequality recording of original dialog. In order to deliver this, plus allow for greater flexibility in post, we recorded all sound elements, including radio microphones, booms and ambience pickups to a 24-track installed in the television studio's audio booth. Time was saved in the shoot due to the lack of concern for audio problems relating to boom cross fades, RF "hits," and extraneous noise (clothes rustle, etc).

During subsequent post production, the multitrack tapes were conformed to the final video edit reel using our



What More Could You Ask?

Gatex offers four independent channels of unsurpassed noise gating capability. And, with a flick of the Mode switch, each channel can become an expander with an optimized ratio of 1:2 for dynamic range control, or a 2:3 ratio may be selected for up to 20 dB of apparent dynamic noise reduction.

The layout of the Gatex front panel is so logical that the first-time operator can intuitively adjust the controls to obtain the desired effect immediately. All user controlled parameters are optimized for ease in set up and operation. The unit's variable threshold encompasses

the range of levels from -40 dB to +20 dB, providing the versatility to process all types of program material. A complementary range control enables the user to adjust the maximum attenuation from subtle noise reduction to an impressive 80 dB "cut off," thus allowing dynamic control not achievable with less sophisticated devices.

To obtain fast release times with freedom from dynamic distortion, there's **Program Controlled Sustain**, which automatically lengthens release times as dictated by program content. **Program Dependent Attack** is employed in the Gatex to shorten attack time automatically

when required by program content. The inclusion of Valley People's TA-104 VCA in the Gatex ensures that no noise or distortion is ever added to the signal being processed.

USAudio

Gatex...Ask for it!

#57

USAudio Inc. /P.O. Box 40878 NASHVILLE, TN 37204/(615) 297-1098

SoundMaster system, individual tracks being kept discrete until the final mix stage. A dialog pre-mix was performed to ensure that at no time in the production was more than the minimum number of microphones open to the studio floor, which allowed for a very clean final dialog track. Then our editors created suitable atmospheres and specifics in lavers in the edit suite, and one of Toronto's top Foley artists contracted to recreate movement sounds such as footsteps, clothes rustle, water, and doors. Finally, the elements were brought together on various multitracks, locking up to as many as four machines in the final mix.

Live Concert Video Shoots

In many cases, our facility is utilized on large-scale music productions, as was the case in the recording and mixing of a TV special for Supertramp. To facilitate the mixing of 46track material recorded live at the C.N.E. Stadium in Toronto, two 24tracks were interlocked to a ³/₄-inch video reference with timecode. Utilizing a printed Edit Decision List (EDL), determinations were made as to the position of each song in the final show, and with calculated timecode offsets, the original multitracks were locked to picture. After completion the mixes were stored, in show position, on an eight-track "pile-up" reel. Adjacent tracks on this same reel were used for the layering of audience and other backgrounds to fill out the show, and a final stereo mix then delivered from this element.

Other similar systems have been utilized in the production of shows for The Police, Chris De Burgh, The Band, and a television and theatre special for Yes.

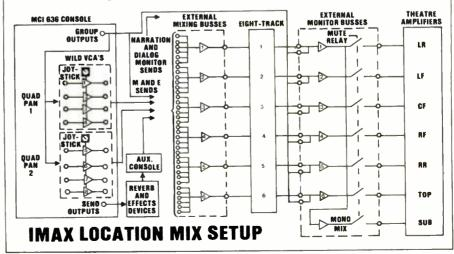
Combining Film and Tape Elements In some cases our work involves the blending of certain film elements with our own tape elements. Such was the case in a 26-show series of nature programs, titled *Profiles of Nature*. Here, some specifics were cut on a film

MIXING TECHNIQUES FOR IMAX 70mm SIX-TRACK PRESENTATIONS

Being well versed in stereo mixing for video, the prospect of mixing the IMAX film *Skyward* presented two major concerns, the first of which was how best to monitor a six-channel mix. After many discussions regarding the feasibility of simulating an IMAX theatre in a control-room environment — with its inherent guesswork, screenings, and remixes — it was decided that mixing in an actual IMAX theatre was the only way to obtain accurate results.

This approach involved renting the Cinesphere Theatre at Ontario Place, Toronto, removing several seats and installing a 10- by 25-foot platform. We also rented and installed an MCI JH-628 console (upgraded to 36 inputs, plus eight wild VCA faders); and additional 16-input board for echo returns; two JH-24s for playback; one JH-110 eight-track to record the mix; three BTX Shadow synchronizers controlled by our custom SoundMaster software for the IBM PC; a projector to display the video image on the IMAX screen; plus a comprehensive complement of outboard gear.

Most of the audio mixing was done to a timecode stripped VCR master for improved shuttling speed. When a section was complete, however, it could be reviewed while locked to the actual IMAX print — this merely required having a timecoded reel loaded on the IMAX six-track mag dubber, which the eight-track slaved to while the IMAX print was



IMAX MIXING TECHNIQUES -- continued ...

rolling. (Changeover between the two master codes took only a couple of minutes.)

The second concern in setting up for an IMAX mix was how to adapt the JH-636 console for six-channel mixing. Since it was designed for stereo mixdown, there were shortcomings in the areas of assignment and panning capabilities, and six-channel monitoring. (The fact that the console was rented made circuit modifications inappropriate.) The IMAX playback system is basically a discrete six-channel, full-range format, supplemented by a single subwoofer channel that receives a mono mix of all six discrete channels, lowpass filtered at 80 Hz (see below). While the JH-626's 24 bus assigns offer plenty of routing options, busses cannot directly represent speaker channels because the console only allows panning between odd/even bus pairs, and therefore would not accommodate panning between LF and C (2/3), RF and RR (4/5), RR and LR (5/1) or CF and TOP (3/6).

To accomplish the non-standard assignments, panning was done between the standard MCI odd/even bus pairs, which were then recombined in an external mixing bus package to route them to the proper speaker channels. As can be seen from the accompanying schematic, the external package consisted of six mixing busses — one representing each speaker channel — with assigns to each bus in the form of input patch points (six input patches per speaker channel).

Aural and Visual Perceptives

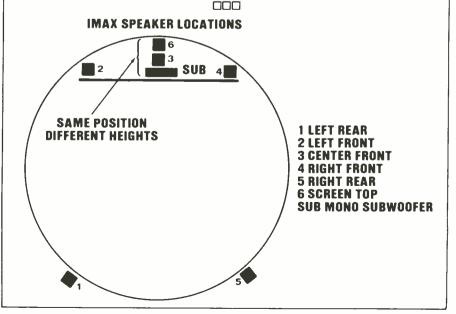
Mixing inside an IMAX theatre allowed precise localization of sound relative to image. To make full use of this ability it was necessary to incorporate multichannel panning with full automation capability. Instead of using a conventional quad panner to pan an audio signal to four channels, it was used to pan the control voltages of four VCA fader modules, enabling the pan moves to be repeated under automation control.

Panning was achieved by affecting the relative control-voltage levels of the four VCAs. Depending on the signals sent to the VCA inputs, one mono signal could be panned between any four channels, or a stereo signal could be panned between any two sets of stereo channels (i.e., front L and R to back L and R). The quad pan signals were recombined into the mix by patching the VCA fader module outputs into the four selected external mixing bus inputs, which fed the channels across which the signal was to be panned. Two such automated quad panners were provided, controlling eight VCA fader modules.

Six-channel monitoring was the final shortcoming to be addressed. To enable the recording of an M&E (music and effects) mix, while still allowing narration and dialog to be monitored, it was necessary to provide another six monitor mixing busses that combined the six-channel M&E mix with the positioned monitor feeds of narration and dialog. This was built into the same external package with patch inputs, although only two inputs per speaker channel were necessary in this case.

To achieve muting of monitor feeds during shuttling of audio machines, a mute relay was added in series with the monitor bus outputs, and was controlled by the timecode synchronizers. These post-mute-relay monitor signals were fed directly into the theatre's power amplifiers.

With minor maintenance being performed either late at night or early in the morning, the mix was completed with no downtime. The success of this approach, and the systems used, can be confirmed in light of the second such project currently being undertaken for the Omnimax film A Freedom to Move by Nanouk Films. (OMNIMAX is a planetarium type adaptation of the IMAX format, using fish-eye lenses in filming and projection.)



SOUND FOR THE VISUAL AGE

bench along with the picture, transferred to VHS in PCM-F1 digital form with an analog SMPTE timecode track, and later locked to our 24-tracks and transferred. Then, in our edit suites, other atmospheres and specifics were layed, Foley recorded, and music fitted. When the stereo mix was complete, we restriped the one-inch video master and, having made suitable timecode, speed and frame-rate provisions on the initial film-to-tape transfer, we also transferred to a 16mm mag dubber to provide for film and tape distribution (a common practice). Profiles of Nature now airs on over 40 PBS stations in the U.S., and was one of the first shows to be broadcast in stereo from WTTW, Chicago.

IMAX: Six-track Audio

Perhaps the most intriguing application of audio-for-video technology can be demonstrated in our process of sound recording and mixing for a 70mm, six-channel IMAX film, entitled Skyward, currently showing at the Japanese World's Fair. In this case, our associate supervising editor. Bruce Nyznik, prepared all the tracks on 35mm mag, and here again we transferred up to 24-track via the PCM-F1 digital format on VHS videocassette. The musical score, recorded by our chief engineer, Paul Massey, who also mixed the film with Bob Predovich, was recorded and premixed into 10-channel configurations to allow for maximum flexibility of all musical and FX sounds in the final mix. The intention was to create the optimum mixing environment for such a property by actually mixing inside an IMAX theatre.

In order to accomplish this, our technical department developed several custom boxes to enable access to the six-channel monitoring and interlock to a 70mm projector system, and installed a complete 48-track computerautomated mixing system inside Canada's first IMAX theatre, Cinesphere, at Ontario Place in Toronto.

The mixing process proved to be quite an exercise in "cerebral dexterity" for Predovich and Massey, who found themselves immersed in timecode numbers during the pre-mix process. In this initial stage, blocks of up to 66 FX tracks were reconfigured into more manageable 22-track pre-mixes, and simultaneously conformed into show position on a second 24-track master. Later, as picture revisions occured during the 10-day mix, adjustments were made in the soundtracks by re-enacting this process utilizing new timecode offsets. The multichannel music was moved into position in the same manner, and the final mix then involved a total of 30 to 40 FX and music elements.

Once again, console automation proved invaluable as the mixes were built in stages with data stored on open tape tracks. Through a unique six-channel monitor package designed by David Armstrong of our technical department, we were able to monitor all elements, including dialog, store the data relating to the mix, yet only print a six-channel M&E to a one-inch eight-track. This technique enabled us to later add back the dialog utilizing the automation data in a pass to a second eight-track and, more importantly, add foreign languages in the same manner, thus avoiding any actual remix outside of the theatre.

Many other examples could be discussed of the flexibility and efficiency of our audio-for-video systems as they relate to serial television (*Littlest Hobo* for CTV, *Hitchhiker* for HBO); specials (*Magic Planet* with Toller Cranston for ABC, *A Case of Libel* with Ed Asner for Showtime); concert specials (as above, plus many more); and features (*Skyward*, an IMAX film for Japanese World Trade Expo) and, in production now, *A Freedom to Move* for the Theme Pavilion at Expo '86 in Vancouver.

Stereo Television and the Future

There are many questions and concerns centering around the future of Stereo Television; our involvement in the mixing of over 60 stereo TV programs has led us to some important conclusions. First, it is evident that the increasing awareness of the consumer to improved television sound will have a continuing impact on the production industry. Sound specialists - particularly those already versed in multitrack recording and mixing - are being challenged to meet these demands which, in terms of fidelity, stereo capability and efficiency, can best be handled by a timecode interlock system.

The production of stereo sound is, however, a question that still requires a proper answer. Seemingly, no standard exists. Some feel that all original sound elements should be shot in stereo, which obviously creates problems when later marrying sound and picture perspectives. All too often, stereo sound is over-emphasized to the extent that, rather than simply creating a fuller and more natural track, it becomes a two-channel special-effects device.

We have found that most of the imaging for Stereo Television can be subtlely accommodated in the mix itself. Backgrounds may be layed in stereo, and a stereo music track used to tremendous effect. Specifics can be positioned or panned if required to enhance the image, while dialog is usually best located in the middle of the mix.

It is worth repeating that those of us equipped and qualified to deliver such sound production can quickly solve a producer's dilemma over how best to mix stereo, by taking charge and delivering a stereo video master that is mono-compatible. Whether or not the product is immediately slated for stereo broadcast is immaterial, given that it will have increased shelf life and marketability by *not* being limited by a mono-only track for future distribution.

The future holds many exciting prospects for the audio industry as digital technology takes hold and audio post systems became standardized and accessible. Our development plans include random-access sound effects recall, the ability for Sound-Master to communicate directly with videotape editing systems, highly variable and programmable monitoring systems, and much more. All systems are intended to provide audio post with the same efficiencies learned in the videotape world, in terms of offline/on-line editing. The future looks exciting, and we hope to be able to help shape it.

Puzzled by Audio/Video/MIDI Sync Lock? It's SMPL™

Y esterday it took lots of money and hassle to implement a truly contemporary Audio for Video Studio.

Y ou needed a box to lock a Video transport to the Audio. And boxes to autolocate the Audio and Video transports. And a box to lock and locate the "virtual" MIDI tracks. And more boxes to convert the sync your sequencer likes to the kind your drum set favors.

And an Engineering Degree to tie it all together and work it, and a very friendly banker to help pay for it.

But, today, Sync Tech's SMPL System performs all of these functions and MORE. In one easy to use, low cost package you get a complete Audio editing, Video lock-up, Instrument syncing system that includes:

- Two machine (Audio or Video) Sync Lock
- 10 point autolocator for both transports.
- MIDI Sync/Autolocate
- 24, 48, 96 Tick/Beat instrument sync
- Automatic Punch In/Out
- DF, NDF, 25 F/S, 24 F/S SMPTE
- Time Code Generator
- 8 programmable EVENT gates
- Transport remote controls

Best of all, the SMPL System is for real — no "gotchas". Works with equipment from every major manufacturer from inexpensive Portable Studios to 2" transports, even consumer quality VCRs.

P or more information and the name of the nearest dealer who can SMPLify your life, call or write:



heast

NIQUE RECORDING (New York City) has added a second Quantec QRS Room Simulator, and its fourth Otari MTR-90 rack. In addition, the studio is Beta testing two new products for Roland Corp.: the MPS (MIDI Processing System) sequencing, editing, and music scoring software written for the IBM PC; and the MUSE eight-track sequencer for the Apple IIe. 701 Seventh Ave., New York, NY, 10036. (212) 921-1711.

EUROPADISK (New York City) has acquired the first Teledec Technology DMM (Direct Metal Mastering) system in the



U.S. Gotham Audio, the sole agent for the system's U.S. sales, says that the Neumann lathe-based DMM system simplifies the manufacturing of records, reduces pre- and postgroove echo, and retains high sound quality through the inner diameter of the record by incorporating copper instead of vinyl material for cutting blanks. Installation of a second system is expected at Amigo Studios, North Hollywood, CA, in the near future. 75 Varick Street, New York, NY, 10013. (212) 226-4401

SOUND IDEAS STUDIOS (New York City) has taken delivery of a Solid State Logic SL 6000 E Series Video System. The 56-input mainframe is fitted with 48 input/monitoroutput modules, and includes Plasma Metering, Studio Computer, Total Recall console automation, plus a three-machine Intergral Synchronizer and Master Transport Selector. With the new installation in Studio B — which measures 28 by 34 feet, with an 18-foot ceiling

EUROPADISK - first U.S. DMM system

-the facility is anticipating an increase in film and video post-production sessions. 51 West 46th Street, New York, NY, 10036. (212) 869-2666.

EASTERN ARTISTS RECORDING STUDIO (East Orange, NJ) has installed an E-mu Systems Emulator II digital synthesizer, together with a Yamaha RX-11 digital drum machine, and a Tascam Model 122 cassette deck. 36 Meadow Street, East Orange, NJ, 07017. (201) 673-5680.

INNER EAR (Queens, NY) has added a Roland SDD-3000 digital delay line and SD-1000 digital delay, two Symetrix noise gates, a pair of Beyer M260 ribbon mikes, and an E-mu Systems Emulator II with sequencer. In addition, an Oberheim DX digital drum machine is also available. 118-7 97th Avenue, Queens, NY 11419.


CENTURY III AUDIO (Boston) has added the following hardware to its recently completed Mix-to-Picture audio post-production suite: an Eventide H969 Harmonizer with pitch-change capabilities for voice-overs and special-effects mixing; a dedicated one-inch videotape machine to handle the increasing volume of commercial sound mixes that are being made to that format; two channels of Dolby A-Type noise reduction; and updated software for the facility's Lexicon 224X digital reveberation system, including backwards reverb. 300 East 44th Street, New York, NY, 10017. (212) 949-7000.



INNER EAR - new outbaord gear

NORTHEASTERN DIGITAL RECORDING (Shrewsbury, MA) has installed a Sony DAE-1100 digital audio editor, possibly adding credence to the claim of being New England's only facility to handle professional digital recording, editing and mastering for Compact Disc. 12 Sadler Ave., Shrewdbury MA, 01545. (617) 753-1192.

CRITERIA STUDIOS (Miami) has ordered two Solid State Logic SL 6000 Stereo Mastering consoles with Total Recall and SSL Computer. Formerly called Eastwing Studios, the renamed Studio A and B will also share a Mitsubishi X-800 digital 32-track. In addition, Studio C is receiving a new monitoring system designed by Ed Long, consisting of custom-built, Time-Aligned speakers



UCA RECORDING (Utica, NY) has completed a year-long renovation of its facility. The equipment list now includes a 3M M79 24-track, an AMEK Angela console, and a Sony PCM-701 digital processor. Outboard gear comprises a Lexicon 224XL reverb with LARC remote system and Prime-time digital delay, an EMT plate reverb, a Deltalab ADM-2048 programmable digital delay, a Roland SDE-1000 digital delay, Orban 622B and 67A parametric EQs, UREI 1176 LN limiters, and Valley People Kepex II noise gates. Microphone selections are from Neumann, AKG, Sennheiser, Crown PZM, Shure, and Electro-Voice; a seven-foot Steinway piano, a Yamaha DX-7 synthesizer, and a Fender Rhodes

electronic piano form part of the keyboard arsenal, while an Oberheim DX drum machine, and E-mu Systems Drumulator comprises the electronic percussion section. 1310 Lenox Avenue, Utica, NY, 13502. (315) 733-7237.

Midwest:

ARS RECORDING STUDIOS (Alsip, IL) has added an Otari MTR-9024-track, in addition to updating its Trident console to a 28-by-24 configuration.11628 South Pulaski, Alsip, IL 60658. (312) 371-8424.


□ 3001 RECORDING STUDIOS (Columbus, OH) has completed construction of its second recording studio, and has added the following hardware to the complex: a Yamaha TX816 FM synthesizer rack; an Ensonig Mirage sampling keyboard; new sequencing and editing software for its Apple-based system; and a Cipher Digital/BTX synchronizer for the facility's existing 10-synthesizer MIDI system. 300 Indianapolis Ave., Columbus, OH 43202. (614) 262-3001.

□ FIFTH FLOOR STUDIOS (Cincinnati) has added an Audio Kinetics Q.Lock 3.10 SMPTE timecode synchronization system, a digital automation system for the facility's Sphere console, and a Sony MCI JH-110B Audio Layback System for recording final mono/stereo audio mixes on the master one-inch C-Format videotape master. 517 West Third Street, Cincinnati, OH 45202. (513) 651-1871.

TRACK RECORD STUDIOS has relocated to the midway area of St. Paul, Minnesota, and now offers full eight- and 16-track facilities based around a new compliment of control-room equipment that includes Tascam multitracks, Audiotrack and Studiomaster consoles, plus a wide selection of outboard processors. Future plans for the 4,000 square foot complex, which currently houses a main studio and control room, include the construction of a second studio/control room and a tape



UCA - completes major renovation



This is our newest multitrack. It is also the most affordable multitrack in Studer history.

For the fourth time since its inception, we've changed the A80VU. We've improved the sonic performance, tape handling, and durability. And we've substantially lowered the price.

Same outside, changes inside. In keeping with the Studer tradition, we made no superfluous cosmetic changes. We're not going to tell you this is an "all new" recorder. It isn't. It is a proven, legendary recorder incorporating several significant improvements.

Uh-oh Something Is Missing. Yes. The transformers are gone. They've been replaced in the input and output stages with new high performance active balancing circuitry. Other MKIV improvements include a new master bias oscillator, extended record headroom, and a new record and bias driver compatible with all present and future high-bias requirements. Record electronics are now fully compatible with Dolby HX Pro* requirements.

Smoother Shuttling, Hardier Heads. The MKIV's new tape tension control system provides smoother tape handling, while a new extended wear alloy for record and play heads greatly increases head life.

Never Lower. The list price of the A80VU MKIV 24-track is lower than any of its predecessors. And that's in straight dollar figures, without adjusting for inflation. What's more, the A80VU MKIV now has a list price lower than most of its competition.

No Hocus-Pocus. How could we make the A80VU MKIV better and lower the price at the same time? Simple. We make it in Switzerland, and you pay for it in dollars. The favorable exchange rate does the trick. That means you get advanced electronics, Swiss precision, and low price. If you act now. This can't go on forever.

Your Time Has Come. If you've always wanted a new Studer multitrack but thought you couldn't afford one, your time has finally come. Call today and find out why the A80VU MKIV is one of the most advanced recorders available at any price. And then ask about our new lower prices. Be prepared for a pleasant surprise. For more information, call or write: Studer Revox America, 1425 Elm Hill Pike, Nashville, TN 37210; (615) 254-5651.

Dolby HX Pro is a trademark of Dolby Laboratories.





copying/editing room. 1561 Sherburne Avenue, Saint Paul, MN 55104. (612) 645-928.

□ THE ALLIANCE RECORDING CO. (Fenton, Michigan) is a new, 24-track recording studio located at the former Grand Funk Railroads' "The Swamp" studio. The facility, measuring 40 feet by 36 feet, houses a 56-channel Neotek console, Sony/MCI JH-114/110 24-track and mastering decks, Lexicon 224XL digital reverb, various outboard gear, and classic microphones from Neumann, Sennheiser, AKG, Beyer, Shure, Electro-Voice, and Crown. Several instruments are available to clients, including an Oberheim OB8 synthesizer, and a LinnDrum machine. Owners Mark Farner and Al Hurschman say the studio design was under the consultation of Milam Audio's Jerry Milam. 8449 Parshallville Road, Fenton, MI 48430. (313) 632-5653.

Southeast:

□ SKYELABS, INC. (Dover, Delware) has installed two Otari MTR-90 24-tracks, two MX-5050 Mark III two-tracks, and a 384-point patch bay into its mobile recording unit. 58 West Tidbury Drive, Dover, DL 19901. (302) 697-6226.



□ CRITERIA STUDIOS (Miami) has ordered two Solid State Logic SL 6000 Stereo Mastering consoles with Total Recall and SSL Computer. Formerly called Eastwing Studios, the renamed Studio A and B will also share a Mitsubishi X-800 digital 32-track. In addition, Studio C is receiving a new monitoring system designed by Ed Long, consisting of custombuilt, Time-Aligned speakers housing TAD drivers. The facility's owner/president Mack Emerman says that his complex is going through a major upgrade, and that Studio A will open by mid-July, and Studio B by mid-September. *Miami, FL. (305) 947-5611.*

□ SHEFFIELD AUDIO-VIDEO PRODUCTIONS (Phoenix, MD) has completed the construction and outfitting of its new custom-designed, 24-foot remote truck, which is equipped with a new Trident Series 80 console, a Sony PCM-3324 digital 24-track recorder, dual 24-track Studer multitracks, and 48 channels of Jensen mike splitters. 13816 Sunny-brook Road, Phoenix, MD, 21131. (301) 628-7260.

□ MORRISOUND RECORDING (Tampa, FL) has installed an Otari MTR 12 half-inch two-track mastering deck to complement its exisiting Sound Workshop Series 34 console, and Otari MTR 90 based control room. 120 North Florida Avenue, Tampa, FL, 33603. (81) 238-0226.

South Central:

SOUNDS UNREEL (Memphis) has added a Soundcraft TS-24 32-by-32 console, and an AMS RMX-16 digital reverb system to its 24-track facility. In addition, the facility also opened a separate room for audio pre/post

production, and synthesizer/sound effects overdubbing. 1902 Nelson Avenue, Memphis, TN, 38114. (901) 278-8346.

□ **TELE-IMAGE** (Dallas) has acquired **Gary French**, as supervisor of its new 32,000 square-foot production facility headquartered in The Dallas Communications Complex. Previously, French was chief mixer and head of sound for **Allied** ± WBS Film Video Services in Dallas, where he worked for seven years. *Dallas*, *Texas*. (214) 869-0060.

□ GENESIS SOUND (Dallas), a 24-track studio formerly known as Rainbow Sound, has formed a new in-house production company titled Fourth Day Music. The facility's owners, manager Glen Sloan and creative director Charles F. Brown, say that the new service will help writers and composers contact viable publishers and record labels within the field of religious music. 1320 Inwood Road, Dallas, TX 75247. (214) 637-0678.



SOUNDS UNREEL - console addition

Southern California:

□ JUNIPER RECORDING STUDIOS (Burbank) a 24-track recording facility, has acquired an Sony/MCI JH-110 two-track, and Aphex compellor/limiter, two Hitachi cassette decks, and the LARC remote control system for its existing Lexicon 224XL digital reverb. Jan Harrison, studio manager, says that these new additions will add to the facility's album, post-production, and jingle capabilities. 719 South Main Street, Burbank, CA 91506. (818) 841-1244.

□ THE RUBBER DUBBERS, an ADR (Automatic Dialog Replacement) facility has re-located to Glendale, CA. The new 1,800 square-foot building is reported to house capabilities for high-speed Foley/ADR 35mm mag dubbing, with equipment comprising a custom Veedor Root EPROM-based ADR computer system, a custom-built Quad-Eight/Westrex 12-in/six-out console linked to an RCA PM-861 and MTM recorder/dubbers, backed by an Ampex ATR 102 two-track. Outboard gear includes Dolby A noise-reduction, EMT 240 Gold Foil reverb, Valley People Kepex noise gates, UREI Little Dipper filters and LA-2As limiters. Microphones supplied by Neumann, Crown, and Sennheiser. In addition, 27 editing bays, two transfer bays, and a sound effects library are available. The facility is also planning to build a six-track stereo dubbing theater. 626 Justin Avenue, Glendale, CA, 91201. (818) 241-5600.

□ ARTISAN SOUND RECORDERS (Hollywood), the music recording and record mastering facility formerly owned by Kendun Recorders, Burbank, has been purchased by the Latorre Family of El Paso, Texas. Fernando Latorre, spokesman for the family, says that he retained William Rogers as general manager, and Greg Fulginiti as director of mastering for the new company, which will continue to operate under its previous name. "We intend to continue the [facility's] established tradition — excellence in engineering, state-of-the-art equipment, and the best possible service for our clients," Lattore states. Hollywood, CA. (213) 461-2070.

Northern California:

□ SAN FRANCISCO RECORDING (San Francisco), is the name of a new studio located at Wally Heider Recording's former Studio C, which recently opened its doors with an automated 40-input API console and custom monitoring system. Owner Dan Alexander, former owner of The Hyde Street Studios and Tewksbury Sound Recorders, says that the studio also includes many rare tube equalizers and limiters, a Publison pitch-shifter, ITI/Sontec EQ, and four reverb systems including two acoustic chambers. 245 Hyde Street, 2nd Floor, San Francisco, CA 94103. (415) 474-0377. □ MUSIC ANNEX (Menlo Park) has has acquired several new items of digital hardware, including the ADR/Sony 701-ES digital audio processor and Lexicon PCM 60 digital reverb, the latter added to Studio C along with an AMEK 2500 console. For audio



MUSIC ANNEX — new AMEK board

sweetening sessions, an Audio-Kinetics Q.Lock 3.10 timecode synchronizer with ADR upgrades and a JVC VHS video recorder have been added. In addition, a pair of Yamaha NS-10s are available as secondary monitors, and Studio B has received UREI third-octave equalizers. The facility's new Tape Duplication Division recently upgraded its new plant with the addition of another King 790 loader. 970 O'Brian Drive, Menlo Park, CA 94025. (415) 328-8338.

□ PRAIRIE SUN RECORDING (Cotati) has taken delivery of a Studer A80 24-track machine with autolocator and remote control, and a second AMS RMX-16 digital reverb, with updated software. In addition, the studio is now equipped with Monster Cable's audiophile speaker cable, and Pro Link Series 1 microphone cable. Instrument additions include a Sequential Circuits Prophet 10, and an E-mu Systems Drumulator. P.O. Box 7084, Cotati, CA 94928. (707) 795-7011.

Great Britian:

□ THE BRITISH BROADCASTING CORPORATION (London) is scheduled to install a pair of 40-channel Solid State Logic SL 4000 E Series consoles with Studio Computer in two new Stereo Control Vehicles (SCVs) that will be put into operation during the summer. Both mobiles are based on 35-foot articulated trailers, and are intended for radio outside broadcasts, music recording, and Stereo TV simulcasts. SCV-5, which will be based at the BBC's regional production center in Manchester, England, also will be equipped with Total Recall automation, allowing complete console settings to be transferred via floppy disk between other BBC facilities equipped with SSL consoles. SCV-6, will be based at Birmingham, and fitted with the SSL Real Time System, thereby allowing preset sequences of all fader, group and mute settings to be run during live broacast. Both vehicles are scheduled said for operation by summer of 1985. The Corporation already has two SSL-equipped mobile vehicles in operation: SCV-3, based in London, and SCV-4 in Glasgow, Scotland. London.

□ PWL STUDIOS, (London) is a newly opened, personal-use, two-studio complex that houses a 48-channel Solid State Logic SL 4000 E Series Master Studio System with Total Recall and Plasma Metering. Owner Pete Waterman says that the studios premises was orignally an emergency power station for a local hospital, then became Vineyard Studios. When Waterman acquired the property, he had Eastlake Audio provide the studio design, with assorted furnishings by XL Designs. London.



WE FIRED OUR AD AGENCY BECAUSE THEY COULDN'T DESCRIBE TURBOSOUND WITHOUT THE USUAL HYPERBOLE.

Advertising's not our business, but we assumed that something as unique as Turbosound should practically describe itself. Our agency kept telling us to "stress the benefits, not the features," but the printed page has a way of reducing those benefits to the same glowing terms everyone uses in speaker advertisements. Those worn-out superlatives reduced Turbosound to just another version of the over-processed, two-dimensional "PA sound" concertgoers have been enduring for the last decade. That it most definitely is not, as you know if you've heard Turbosound. For those who haven't, we offer the following mildly technical exposition of our unique solutions to the problems inherent in typical speaker designs.

Conventional wisdom considers enclosure design to be the art of compromise, but trade-offs never produce artistic or technical excellence. Our refusal to accept the usual limitations is one reason Turbosound is different by design.

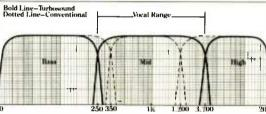
The TurboMid™ Device Typical PA systems compromise the

integrity of the midrange, dividing it between a cone speaker and a horn-loaded compression driver. The "seam" between two types of sound source causes coloration and phasing problems, too high a price for the increase in projection and efficiency. The patented Turbo-Mid device, a new method of horn-loading, allows our proprietary 10" speaker to reproduce the full midrange from 250 Hz to 3700 Hz. lt projects vocals, piano, guitar, snare drums, etc., all the way

to the back row, with clarity and presence. The high frequency driver also performs better thanks to TurboMid, because it no longer strains to cover the upper midrange.

The TurboBass™ Device

Conventional 'bass bins' rely on enclosure volume (typically over 20 cubic feet), mouth area and path length to generate adequate low frequency energy. They require compromises between system size and weight, efficiency and bass response, cone diameter and transient



response. The muddy, undefined sound produced by those bulky, heavy stacks blunts the impact of kick drums, bass guitar, synths, etc.

Our solution is the patented Turbo-Bass device, a partial horn-loading technique which pressurizes both sides of the speaker cone. It enables our TMS-4 full range enclosure, for example, to develop a peak SPL of 132 dB at 45 Hz in a *total* enclosure volume of only 14³/₄ cubic feet. The uncompromised accuracy and physical punch of Turbosound's low end make a difference you can feel as well as hear.

TMS Series Full Range Enclosures TurboBass and TurboMid devices

work with high frequency assemblies as a unified system in our TMS Series enclosures, producing a phasecoherent, amplitude-aligned waveform without the limitations in dynamic range imposed by compensation electronics and "special" processors. Our uncompromising approach to materials and design has made Turbosound the choice of leading industry professionals

around the world; from Bowie to the BBC, from Culture Club on tour to a permanent installation in Carnegie Hall. Because, in the hands of a knowledgeable sound reinforcement professional, Turbosound transmits the energy and

excitement created on stage to every seat in the house.

Back To Square One

Conveying the realism and dimensionality of Turbosound with a vocabulary already debased by extravagant advertising claims really is an impossible job. We can only suggest that you audition Turbosound in concert, or call us for the name of your nearest dealer. We know you'll *feel* the difference you're hearing. And if you find the way to put it into words, please let us know.



Turbosound, Inc. 611 Broadway #841. New York. New York 10012 (212) 460-9940 Telex 960127 Turbosound Sales Ltd. 202-208 New North Road. London N1 7BL (01) 226-3840 Telex 8812703



Northeast:

AAA RECORDING STUDIO 130 W. 42nd St., Rm. 552 New York, NY 10036 (212) 221-6626 DM, PL, PR, PK

ANGEL SOUND 1576 Broadway New York, NY 10036 (212) 765-7460 TD

APON RECORD CO., INC. P.O. Box 3082 Steinway Station Long Island City, NY 11103 (718) 721-5599 DM, TD, PL, PR, PK

ASR RECORDING SERVICES 21 Harristown Rd. Glen Rock, NJ 07452 (201) 652-5600 TD, PK

AUDIO DIGITAL INC. 12 Long Island Ave. Holtsville, NY 11742 (516) 289-3033 DD

AUDIO VISUAL COMMUNICATIONS 435 Crooked Lane King of Prussia, PA 19406 (215) 272-8500 TD

BEE-VEE SOUND, INC. 211 East 43rd St., #603 New York, NY 10017 (212) 949-9170 TD

BESTWAY PRODUCTS, INC. 1105 Globe Ave. Mountainside, NJ 07092 (201) 232-8383 PR, PK

BURLINGTON AUDIO TAPES, INC. 106 Mott St. Oceanside, NY 11572 (516) 678-4414 TD

DICK CHARLES RECORDING 130 W. 42nd St. #1106 New York, NY 10036 (212) 819-0920 DM, TD

COOK LABORATORIES, INC. 375 Ely Ave. Norwalk, CT 06854 (203) 853-3641 DM, TD, PL, PR, PK

CREST RECORDS, INC. 220 Broadway Huntington Station, NY 11747 (800) 645-5318 DM, TD, PL, PR, PK

CRYSTAL CITY TAPE DUPLICATORS, INC. 48 Stewart Ave. Huntington, NY 11743 (516) 421-0222 TD

CUE RECORDINGS, INC. 1156 Ave. of Americas New York, NY 10036 (212) 921-9221 TD

THE CUTTING EDGE P.O. Box 217 Ferndale, NY 12734 (914) 292-5965 DM, TD, PL, PR, PK

DIGITAL BY DICKINSON Box 547, 9 Westinghouse Plaza Bloomfield, NJ 07003 (201) 429-8996 CD

DISKMAKERS 925 N. 3rd St. Philedelphia, PA 19123 (800) 468-9353 TD, PR

DYNAMIC RECORDING 2846 Dewey St. Rochester, NY 14616 (716) 621-6270 TD, PR

EXECUTIVE RECORDING, LTD. 300 W. 55th St. New York, NY 10019 (212) 247-7434 DM

The *R-e/p* Buyer's Guide of Cutting and Mechanical Services

MASTERING • PRESSING • TAPE DUPLICATION • PACKAGING •

R-e/p's Unique Directory Listing of Disk Cutting and Tape Duplicating Services — the kind of services all recording and production facilities require as the "Final Stage" in the preparation of marketable audio product.

> Key to Services: DM = Disk Mastering

TD = Tape Duplication

- PL = Plating
- **PR** = **Pressing**
- PK = Packaging
- CD = CD Preparation

To be included in the next edition of "The Final Stage" send details to Rhonda Kohler. **RECORDING Engineer/ Producer**. P.O. Box 2449, Hollywood, CA 90078. (213) 467-1111.



Eastern Standard Productions, Inc. 26 Baxter Street, Buffalo, NY 14207 AUDIOPHILE CALIBRE REAL TIME CASSETTE DUPLICATING COMPREHENSIVE PACKAGING COMPETITIVE PRICING (716) 876-1454



Audiophile pressing Exclusively on imported TELDEC vinyl Licensed for DMM Central Plating and Pressing



Computerized Disc Mastering

(215)561-1794 (212)582-5473

FORGE RECORDING STUDIOS. INC. P.O. Box 861 Valley Forge, PA 19481 (215) 644-3266, 935-1422 TD



GEORGE HEID PRODUCTIONS (412) 561-3399

Otari Mastering and Bin Loop duplication. AGFA 611, 612, Magnetite and 627 BASF True Chrome Pro II We're dedicated to the finest stereo duplication at truly comcetitive prices

HUB-SERVALL RECORD MFG. Cranbury Rd. Cranbury, NJ 08512 (609) 655-2166 PL, PR

IAN COMMUNICATIONS GROUP. INC. 10 Upton Drive Wilmington, MA 01887 (617) 658-3700 TD

MARK CUSTOM RECORDING SERVICE 10815 Bodine Rd. Clarence, NY 14031 (716) 659-2600 DM, TD, PR, PL, PK

MASTER CUTTING ROOM 321 W. 44th St. New York, NY 10036 (212) 581-6505 DM

MASTERDISK CORPORATION 16 West 61st St. New York, NY 10023 (212) 541-5022 DM

PRC RECORDING COMPANY 422 Madison Ave. New York, NY 10017 (212) 308-2300 DM, PL, PR, PK

PETER PAN INDUSTRIES 145 Kormorn St. Newark, NJ 07105 (201) 344-4214 DM, PR, PL

OUIK CASSETTE CORP. 250 W. 57th St., Rm. 1400 New York, NY 10019 (212) 977-4411 TD

RESOLUTION, INC. 1 Mill St. — The Chace Mill Burlington, VT 05401 (802) 862-8881 TD, PK

SOUND TECHNIQUE, INC 130 W. 42nd St. New York, NY 10036 (212) 869-1323 DM

SOUNDTEK INC. 1780 Broadway New York, NY 10019 (212) 489-0806 DM, TD, PL, PR, PK, CD

SOUNDWAVE RECORDINGSTUDIOS, INC 2 West 45th St. #903 New York, NY 10036 (212) 730-7360

> SPECTRUM MAGNETICS, INC. 1770 Lincoln Highway, East P.O. Box 218 Lancaster, PA 17603 (717) 296-9275 TD, PF. Toll-Free 800-441-8854 BASF CHROME a specialty Your audio cassette company!

SUNSHINE SOUND. INC. 1650 Broadway New York, NY 10019 (212) 582-6227 DM. PL

TRACY-VAL CORPORATION 201 Linden Ave. Somerdale. NJ 08083 (609) 627-3000 PL

TRUTONE RECORDS 163 Terrace St. Haworth, NJ 07641 (201) 385-0940

State of the art Neumann or Westrex disk mastering labs, featuring creative engineering, outstanding service, competitive pricing. Top quality record production packages also available.

VARIETY RECORDING STUDIO 130 W. 42nd St., Rm. 551 New York, NY 10036 (212) 221-6625 DM, PL, PR, PK

VIRTUE RECORDING STUDIOS 1618 N. Broad St. Philadelphia, PA 9121 (215) 763-2825 DM. TD. PL. PR

East/Southeast:

ALPHA RECORDS 1400 N.W. 65th Ave., Plantation Fort Lauderdale, FL 305-587-6011 PL, PR, PK AMERICAN MULTIMEDIA Route 8. Box 215-A Burlington. NC 27215 (919) 229-5559 TD

PAT APPLESON STUDIOS INC. 1000 N.W. 159th Drive. Miami, FL 33169 (305) 625-4435 DM, TD. PL. PR. PK

THE FINNAL STRAGE

COMMERCIAL AUDIO 77 S. Witchduck Rd. Virginia Beach. VA 23462 (804) 497-6506 TD

CUSTOM RECORDING AND SOUND. INC. 1225 Pendleton St., P.O. Box 7647 Greenville, SC 29610 (302) 269-5018 TD



Flexible Soundsheets go where hard records can't. In magazines, in the mail. Great for promo samplers! AUDIO CASSETTE DUPLICATION Send for our free "Cassette Talk" newsletter with details and prices. TOLL FREE 1-800-EVA-TONE EVA-TONE INCORPORATED P.O. Box 7020/Clearwater, FL 33518

GEORGIA RECORD PRESSING 262 Rio Circle Decatur, GA 30030 (404) 373-2673 PR, PK

The Affordable Way to Eliminate Audio System and Room Drift

The GOLDLINE Model 30 Digital, Real-Time, Spectrum Analyzer is the affordable and easyto-use instrument that takes the guesswork out of audio system calibration including frequency response measurement of consoles and tape machines, as well as monitor system calibration



Affordable

at just: \$1895.00. Now available with the Option 020 Printer Interface Board to provide hard

copy of all test parameters used during RTA measurements.

The Model 30 is the ultimate studio and audio system "tweaking machine"

• Full 30 Bands • Six Memories • Quartz Controlled • Switched Capacitive Filtering to Eliminate Drift • Ruggedized for Road Use • Microprocessor Controlled • Built-in Pink Noise Source • "Flat," "A," or "User Defined" Weighted Curves may be employed • ROM User Curves Available • Learn how easy the Model 30 is to use. Return the coupon below, or circle the reader service number to receive the Goldline catalog of products.

GOLD LINE P.O. Box 115 • West Redding, CT 06896 (203) 938-2588	NAME	
	COMPANY	
	STREET	
	CITY	
	STATE	ZIP

MAGNETIX CORPORATION 770 West Bay St. Winter Garden, FL 32787 (305) 656-4494 TD. PK

MIAMI TAPE, INC. 8180 N.W. 103 St. Hialeah Gardens, FL 33016 (305) 558-9211 TD, DM, PR, PL, PK

MUSIC PEOPLE STUDIOS 932 Woodlawn Rd. Charlotte, NC 28209 (704) 527-7359 Td, PK

NATIONAL CASSETTE SERVICES 613 N. Commerce Ave./P.O. Box 99 Front Royal, VA 22630 (703) 635-4181 TD, PK

PROGRESSIVE MUSIC STUDIOS 2116 Southview Ave. Tampa, FL 33606 (813) 251-8093 TD, PK

SMITH & SMITH SOUND STUDIOS 214 Doverwood Rd. Fern Park, FL 32730 (305) 331-6380 Td. PK

South Central:

A&R RECORD & TAPE MANUFACTURING 902 N. Industrial Blvd. Dallas. TX 75207 (214) 741-2027 DM, TD, PL, PR, PK

ARDENT MASTERING. INC. 2000 Madison Ave. Memphis, TN 38104 (901) 725-0855 DM

CASSETTE CONNECTION 41 Music Square East Nashville, TN 37203 (615) 248-3131 TD

CREATIVE SOUND PRODUCTIONS 9000 Southwest Freeway, Suite 320 Houston, TX 77074 (713) 777-9975 TD

DISC MASTERING. INC. 30 Music Square West Nashville, TN 37203 (615) 254-8825 DM

DUPLI-TAPES, INC. 4545 Bissonnet, Suite 104 Bellaire, TX 77401 (713) 432-0435 TD

HIX RECORDING CO., INC. 1611 Herring Ave. Waco, TX 76708 (817) 756-5303

MASTERCRAFT RECORDING CORP. 437 N. Cleveland Memphis, TN 38104 (901) 274-2100 DM

MASTERFONICS 28 Music Sguare East Nashville, TN 37203 (615) 327-4533 DM. CD

MUSIC SQUARE MFG. CO. 50 Music Sguare West. Suite 205 Nashville. TN 37203 (615) 242-1427 CD. DM. TD. PR. PL. PK.

NASHVILLE RECORD PRODUCTIONS 469 Chestnut St. Nashville. TN 37203 (615) 259-4200 TD. DM. PK. PL. PR

TRUSTY TUNESHOP RECORDING STUDIO Rt 1. Box 100 Nebo, KY 42441 (502) 249-3194 TD

Midwest:

A&F MUSIC SERVICES 2834 Otego Pontiac, MI 48054 (313) 682-9025 TD AARD-VARK RECORDING, INC 335 S. Jefferson Springfield, MO 65806 (417) 866-4104 TD. PK

ACME RECORDING STUDIOS 3821 N. Southport Chicago, IL 60613 (312) 477-7333 TD PK

ARC ELECTRONIC SERVICES 2557 Knapp N.E. Grand Rapids, MI 49505 (616) 364-0022

AUDIO ACCESSORIES CO 38W515 Deerpath Rd. Batavia, IL 60510 TD PK (312) 879-5998

AUDIO GRAPHICS 13801 E. 35th St. Independence, MO 64055 (816) 254-0400 TD PK

BODDIE RECORD MEG. & RECORDING 12202 Union Ave. Cleveland, OH 44105 (216) 752-3440 DI DM, TD, PL, PR

ELEPHANT RECORDING STUDIOS 21206 Gratiot Ave East Detroit, MI 48021 (313) 773-9386 TD

HANF RECORDING STUDIOS, INC 1825 Sylvania Ave. Toledo, OH 43613 (419) 474-5793 ΤĐ

INDUSTRIAL AUDIO. INC 6228 Oakton Morton Grove, IL 60053 (312) 965-8400 TD

JRC ALBUM PRODUCTIONS 1594 Kinney Ave. Cincinnati, OH 45231 (513) 522-9336 DM DM. PR. PK

KIDERIAN RECORDS PROD. 4926 W. Gunnison Chicago, IL 60630 (312) 399-5535 DM. TD, PL, PR, PK

MAGNETIC STUDIOS, INC. MAGNETIC 5105 4784 N. High St. Columbus, OH 43214 TD

MEDIA INTERNATIONAL, INC. 247 E. Ontario Chicago, IL 60611 (312) 467-5430 TD. PK

MIDWEST CUSTOM RECORD PRESSING CO. P.0. Box 92 Arnold, M0 63010 (314) 464-3013 TD, PL, PR, PK

MOSES SOUND ENTERPRISES 270 S. Highway Dr. Valley Park, MO 63088 (314) 225-5778 TD

MUSICOL, INC 780 Oakland Park Ave. Columbus, OH 43224 (614) 267-3133 DM, TD, PR, PK

NORWEST COMMUNICATIONS 123 South Hough St. Barrington, IL 60010 (312) 381-3271 TE

PRECISION RECORD LABS, LTD. 932 West 38 Place Chicago, IL 60609 (312) 247-3033 DM, TO, PR, PL, PK

Q.C.A. CUSTOM PRESSING 2832 Spring Grove Ave. Cincinnati, OH 45225 (513) 681-8400 DM. TD, PL, PR, PK

RITE RECORD PRODUCTIONS, INC. 9745 Mangham Drive Cincinnati, OH 45215 (513) 733-5533 OM, TD, PL, PR, PK

RON ROSE PRODUCTIONS 29277 Southfield Rd. Southfield, MI 48076 (313) 424-8400

THE FINNAL STRAGE

SOLID SOUND, INC. P.O. Box 7611 Ann Arbor, MI 48107 (313) 662-0669 TD

SONIC SCULPTURES 636 Northland Blvd. Cincinatti, OH 45240 (513) 851-0055

STANG RECORDS MANAGEMENT P.O. Box 256577 Chicago, IL 60625 (312) 399-5535 CD, TD, DM, PL, PR, PK

STORER PROMOTIONS P.O. Box 1511 Cincinnati, OH 45202 (513) 621-6389 DM, TD, PR, PL, PK

STUDIO PRESSING SERVICE 320 Mill St. Lockland, OH 45215 193-4944 TD, DM, PR, PL

SUMA RECORDING STUDIO 5706 Vrooman Rd. Cleveland, OH 44077 (216) 951-3955 DM, TD, PL, PR, PK

TRIAD PRODUCTIONS 1910 Ingersoll Ave. Des Moines. IA 50309 (515) 243-2125 TD

Mountain:

BONNEVILLE MEDIA COMMUNICATIONS 130 Social Hall Ave. Salt Lake City, UT 84111 (801) 237-2677 TD

DIGITAL AND

REAL-TIME CASSETTE

DUPLICATION BY

GRD

FOR TRUE REALISM

AND PURITY PHONE

602-252-0077 P.O. BOX 13054 PHOENIX, ARIZONA 85002

CHRISTIAN AUDIO TAPES 3005 W. Glendale Ave. Phoenix, AZ 85021 (602) 246-4976 TD



MOONVALLEY CASSETTE 10802 N. 23rd Ave. Phoenix, AZ 85029 (602) 864-1980 TD. PK

RAINBOW CASSETTE STUDIO P.O. Box 472 Taos. NM 87571 (505) 776-2268 TD

RAINBOW VENTURES STÚDIO 2219 W. 32nd Ave. Denver, CO 80211 (303) 433-7231 DM, TO, PL, PR, PK

ROCKY MOUNTAIN RECORDING 8305 Christensen Rd. Cheyenne, WY 82009 (307) 638-8733 DM, PL, PR


SOUNDMARK, LTD. 4950-C Nome St Denver, CO 80239 (303) 371-3076 TD





Fully illustrated. The essential pricing and planning guide for all YOUR custom record and tape needs Albums, 45's, EP's, 12" Singles CrO2 Cassettes, Jackets. All completely described and package priced, fully guaranteed to give 100% satisfaction. Our 16th year of providing dependable, fast, competitively priced service.








& DUPLICATING SUPPLIES

Recording Supply Div. of Polyline Corp. 1233 Rand Road, Des Plaines IL 60016 (312) 298 - 5300 35

For





#66

additional information circle

5

#65

additional information circle

For

TALKING MACHINE 6733 N. Black Canyon Highway Phoenix, AZ 85015 (602) 246-4238 DM, PK

- Ortofon Cutting System
 Zuma Computer-Controlled Lathe
- Consumer Digital Formats Transferred Direct to Disk VHS, Beta, U-Matic Video

UNIVERSAL AUDIO SALES CORP 6540 East Lafayette Blvd. Scottsdale. AZ 85251 (602) 994-5528 TD. PM. PK

Southern California:

ABBEY TAPE DUPLICATORS. INC 9525 Vassar Ave. Chatsworth. CA 91311 (818) 882-5210 TD. PK

ALLIED RECORD CO., WEA MFG 6110 Peachtree St. Los Angeles, CA 90040 (213) 725-6900

ALSHIRE INTERNATIONAL. INC. 1015 Isabel St., P.O. Box 7107 Burbank, CA 91510 (213) 849-4671 DM. TD. PL, PR, PK

ARTISAN SOUND RECORDERS 1600 N. Wilcox Ave. Hollywood, CA 90028 (213) 461-2751 DM

AUDIO CASSETTE DUPLICATORS 5816 Lankershim Blvd.. #7 North Hollywood, CA 91601 (818) 762-2232 TD

AUDIO VIDEO CRAFT. INC 7000 Santa Monica Blvd. Los Angeles, CA 90038 (213) 466-6475 TD

AWARD RECORD MFG., INC. 5200 W. 83rd St. Los Angeles, CA 90045 (213) 645-2281 DM. TD, PL. PR, PK

BAMCO RECORDS 1400 S. Citrus Ave. Fullerton. CA 92633 (714) 738-4257 PR

BUZZY'S RECORDING SERVICES 6900 Melrose Ave. Los Angeles. CA 90038 (213) 931-1867 TD

CMS DIGITAL RENTALS. INC. 453-E Wapello St. Altadena. CA 91001 (818) 797-3046 CD

CAPITOL RECORDS STUDIOS 1750 N. Vine St. Hollywood. CA 90028 (213) 462-6252 DM. TD

CASSETTE PRODUCTIONS UNLIMITED 46 S. DeLacey St. Suite 24 Pasadena. CA 91105 (818) 449-0893

CUSTOM DUPLICATING, INC. 3404 Century Blvd. Ingelwood CA 90303 (213) 670-5575 TD, PK

DYNASTY STUDIO 1614 Cabrillo Ave. Torrance. CA 90501 (213) 328-6836 TD

FILAM NATIONAL PLASTICS. INC. 13984 S. Orange Ave. Paramount, CA 90723 (213) 630-2500 PK



BERNIE GRUNDMAN MASTERING 6054 Sunset Blvd. Hollywood, CA 90028 (213) 465-6264 CD, DM

HITSVILLE STUDIOS 7317 Romaine St. Los Angeles. CA 90046 (213) 850-1510 DM. CD

JVC CUTTING CENTER 6363 Sunset Blvd., #500 Hollywood, CA 90028 (213) 467-1166 DM, CD



K-DISC 26000 Spring Brook Ave. Saugus, CA 91350 (805) 259-2360 DM. PL. PR. PK

K.M. RECORDS 2980 N. Ontario St. Burbank. CA 91504 (818) 841-3400 DM. PL. PR. PK

LIGHTNING CORP. 7854 Ronson Rd. San Diego. CA 92111 (619) 565-6494 TD. PK

LOCATION RECORDING 2201 W. Burbank Blvd. Burband. CA 91506 (818) 849-1321 DM, PK, PR. PL

MCA WHITNEY RECORDING STUDIO 1516 W. Glenoaks Blvd. Glendale. CA 91201 (213) 245-6801 DM. TD

ML TAPE DUPLICATING 6935 Valican Van Nuys. CA 91406 (818) 988-2737 TD

MASTER DIGITAL. INC. 1749 14th St. Santa Monica. CA 90404 (213) 452-1511 TD



CASSETTE COPIES

Highest Quality
 Real Time
 High Speed
 G605 W. Sunset Blvd.
 Los Angeles, CA 9002B
 [213] 466-1630

THE MASTERING LAB 213-466-8589 LOS ANGELES MOBILE FIDELITY SOUND LAB P.O. Box 4285 Chatsworth, CA 91313-4285 (818) 709-8440 CD. TD. DM MONARCH RECORD PRESSING 9545 San Fernando Rd. Sun Valley. CA 91352 (818) 767-8833 TD, PR. PL, PK **OPHARION RECORDINGS** P.O. Box 91209 Long Beach, CA 90809 (213) 438-4271 TD PRECISION LACQUER 1008 North Cole Ave. Hollywood, CA 90038 (213) 464-1008 PRESENT TIME RECORDERS 5154 Vineland Ave. North Hollywood. CA 91601 (818) 762-5474 TD QUAD TECK STUDIOS AND F.D.S. LABS 4007 West 6th St. Los Angeles. CA 90020 (213) 383-2155 TD, DM RAINBO RECORD MFG. CORP 1738 Berkeley St. Santa Monica, CA 90404 (213) 829-0355 DM, TD, PL, PR, PK RECORD TECHNOLOGY, INC. 486 Dawson Drive Camarillo. CA 93010 (805) 484-2747 TE TD, PL, PR SHEFFIELD LAB MATRIX 1830 Olympic Blvd. Santa Monica, CA 90404 (213) 829-7825 PL SOUND MASTER AUDIO/VIDEO 10747 Magnolia Blvd. North Hollywood. CA 91601 (213) 650-8000 DM STUDIO MASTERS 8312 Beverly Blvd. Los Angeles, CA 90048 (213) 653-1988 DM

TAKEDA RECORD SERVICE 11542 Burbank Blvd. #2 North Hollywood, CA 91601 (818) 760-6644 TD, DM, PR, PL, PK

TAPE SPECIALTY, INC. 13411 Saticoy St. North Hollywood, CA 91605 (818) 786-6111 TD, PK

TAPELOG 10511 Keokuk Ave. Chatsworth, CA 91311 (818) 882-4433 TD

TRAC MARKETING 2015 BRUNDAGE BAKERSFIELD, CA 93304 (805) 323-0713

We duplicate the spoken WORD in sermon and in song Christian Music Duplicating Blank Tapes and Supplies Real Time Duplicating

THILE FINNAL STRAGE

VIRCO RECORDING, INC. 700 S. Date Ave. Alhambra. CA 91803 (213) 283-1888 DM, TD, PL, PR

Northern California:

ARCAL 2732 Bay Road Redwood City, CA 94063 (415) 369-7348 TD

AUDIODYNE P.O. Box 825 San Jose, CA 95106 (408) 287-3520 TD

KENNETH BACON ASSOC., INC. 24 Commercial Blvd., Suite E Novato, CA 94947 (415) 883-5041 TD, PK

DAVKORE COMPANY 1300-D Space Park Way Mountain View. CA 94043 (415) 969-3030 TD, PK

FANTASY STUDIOS 10th and Parker Berkeley. CA 94710 (415) 549-2500 DM

BILL RASE PRODUCTIONS. INC. 955 Venture Court Sacramento, CA 95825 (916) 929-9181 TD, PR

SHUR-SOUND & SIGHT, INC. 3350 Scott Blvd. #5 Santa Clara, CA 95054 (408) 727-7620 TD

SONIC ARTS/MASTERING ROOM 665 Harrison St. San Francisco. CA 94107 (415) 781-6306 TD. CD, TM, DM. PR. PL. PK

-

Northwest:

AMERICAN TAPE DUPLICATING 7017 15th Ave. N. W. Seattle, WA 98117 (206) 789-8273 TD, PK

AUDIO PRODUCTION STUDIO 7404 Sand Lake Road Anchorage, AK 99502 (907) 243-4115 D. PR. PK

CAPITOL CITY STUDIOS 911 East 4th Ave. Olympia, WA 98506 (206) 352-9097 TD. DM, PR, PL, PK

CASSETTE TECHNOLOGIES 5722 Swan Creek Drive, E. Tacoma. WA 98404 (206)472-2740 TD, PK

NORTHWESTERN. INC. 1224 S.W. Broadway Portland. OR 97205 (503) 226-0170 TD

Canada:

McCLEAR PLACE MASTERING STUDIOS 225 Mutual St. Toronto, Ontario MSB 284 (416) 977-9740 DM

WORLD RECORDS P.O. Box 2000 Baseline Road West Bowmanville, Ontario L1C 3Z3 (416) 576-0250 DM, TD, PL, PR, PK

Foreign:

TAPE ONE STUDIOS 29/30 Windmill St. Tottenham Court Rd. London W1P HG 011 44 580-0444 DM, CD

RECORDING STUDIOS AMPEX 456 TAPE SPECIAL

Ampex 456 Grand Master "Studio Mastering Tape

Metal Reel	97G111	2''	\$108.65
Metal Reel	573111	1"	\$50.17
Metal Reel	273111	1/2 ''	\$28.98
Metal Reel	17311J	1/4 ''	\$16.40

Stereo Cassette Duplication. Professionally Packaged with 4-Color Liner Custom Printing. "BASF" Pure Chrome Audio Cassettes "REEL" Cassettes



June 1985 🗆 R-e/p 93

#67

Information circle

additional

For

FILM SOUND



MIXING TECHNIQUES FOR DOLBY STEREO FILM AND VIDEO RELEASES

s of June 1985, over 600 films have been mixed in Dolby Stereo, averaging approximately 120 releases per year during the past two years. Along the same lines, the use of Dolby 70mm prints by major Hollywood studios has been steadily increasing over the past few years. (Almost all 70mm releases since 1977 have been in the Dolby "baby boom" format, with channels 2 and 4 - leftand right-center — used only for bass extension information below 200 Hz.) Since 1982 approximately 15 films per year have been released in Dolby 70mm prints, and by the end of last year the grand total hit the 75 mark.

The wide release in the 70mm films such as Indiana Jones and the Temple of Doom (250 70mm prints in the United States and Canada), 2010 (200), Brainstorm (175), Return of the Jedi (150) and Star Trek III: The Search for Spock (140) has brought the roadshow format into smaller cities and theaters. (There are currently over 6,200 theaters equipped with Dolby Cinema Processors worldwide.)

It has become standard operating procedure for the largest screen in a R-e/p 94 □ June 1985

by Larry Blake

new multiplex theater located in even relatively small cities to be equipped for 70mm Dolby presentation. As a result, approximately one out of four Dolby Cinema Processors sold is the top-of-the-line CP-200 unit, which in its basic form is equipped to process standard Dolby 70mm prints, and can be outfitted to play Dolby "splitsurround" and "discrete" six-track 70mm prints with the purchase of additional Cat. 22 noise reduction and Cat. 64 third-octave equalization cards. This extra equipment adds approximately \$3,500 to the \$15,000 price of a standard CP-200.

Much has been said of the ability of 70mm six-track magnetic prints to give moviegoers a loud and "visceral" experience. Reality, though, imposes the same limitations on 70mm sixtrack prints as it does on two-track, four-channel Dolby Stereo optical releases. Such factors as sound system headroom, theater noise levels, and the intolerance of "little old ladies" to loud sounds conspire to bring the dynamic range of 70mm

©1985 by Larry Blake

mixes closer to those expected of 35mm Dolby Stereo optical.

Stereo Optical Versus 70mm

Dolby marketing vice-president Ioan Allen notes that the big difference between 70mm and 35mm mixes is "not the overall dynamic range. What happens on a 70 is that an occasional peak will get through that is louder on a simple peak basis. The median levels of the loudest music, effects above the dialog is probably very comparable to stereo optical. It's just that stereo optical is a hardclipping medium; you cannot go over 100%."

Until recently, Max Bell served as a Dolby film consultant to the Hollywood community. He believes that the biggest factor in regard to the playability of any Dolby Stereo mix — 35mm or 70mm — is the probability of low-level playback. "The most common mistake [in a 70mm dub] is to mix to a wide dynamic range, resulting in a very loud mix. These people [directors and mixers] are later upset that it won't go to optical, when in fact it is unplayable even if you are running six-track double system. The dynamic range is just too wide.

"Most theaters run the fader between 80 and 82 for both 35mm stereo optical and 70mm six-track magnetic - it is down 4 dB for every movie. [Dolby playback level is supposed to be set to 85 dB/c, slow, per channel, for 50% modulation.] Theater managers set it for the loudest music and effects. Every theater I go into is playing the movie too quietly — certainly quieter than the dubbing theater where the film was mixed. If you take that into account, there is *plenty* of headroom in stereo optical. And if you were to monitor [during a mix] at a lower level [than 85 dB/c], you would have a ridiculously tight dynamic range, not to mention throwing away 3 dB of headroom on the film. There is no way around it as long as theater managers are turning faders down."

Bell had a preview in a theater a few months ago where he "had to walk through another theater in the complex to get to the projection booth. That theater was playing a Dolby film with the fader down 5 dB. I had them turn it up and ended up having a row with the manager. He said that the music 'stingers' were too loud. When he turned it down, it sounded like Muzak. Naturally, I didn't try to discuss the subtleties of dynamic range with him; I said that the dialog was being lost. He said, 'I don't care; it was too loud.'

"While this film was being mixed, the director complained that he could not get as wide a dynamic range on ... continued overleaf —



The greatest innovation in audio mixing has just gotten better: Necam 96.

Picture courtesy Atlantic Studios, N.Y.

The challenge: Take a technological triump, Necam II, a computer-assisted audio mixing system, and make it better by making it faster, more informative, more intelligent and loaded with exciting features.

The result: Necam-96

• Incredible speed: Feather-touch sensitive faders eliminate hundreds of intermediate steps for lightning-fast operation.

• Total Information Color Video Display: Our high-resolution display tells where you are at a glance, including time code, mix names, event times, scene changes and more: all labels, mutes, stores and events car be rapidly changed.



• Unique Intelligent Rollback: With or without updates. The faders move to where they need to be automaticallyno PEC/Direct comparison needed. Sophisticated effects build up a srap.

• Smart Keys: Our human-engineered software is the fastest ever developed to eliminate repetitive keystrokes.

Technological Sophistication: Necam 96 will interface with any synchronizer as master or slave; read SMPTE time code, foot/frame counts, cr even tacho pulses.

> Take the next step. For further information call Neve at (203) 744-6230 or write:

Demand Neve

RUPERT NEVE INCORFORATED: Berkshire Industral Park, Bethel, CT 06801 (203 · 744-6230 Telex 969638 · 7533 Sunset Blvd., Hollywood, CA 90045 (213) 874-8124 • RUPEET NEVE OF CANADA. LTD. represented by: Sonotechnique, 2555 Bates, Suite 304, Mon-real, P.Q. H3S 1A9 Canada (514) 739-3368 Telex 055-62171 • NEVE ELECTRONICS INTERNATIONAL, LTD. Cambridge House, Melbourt Royston, Hertfordshire, SG86AU England Phone (0763) 60775 • RUPERT NEVE GmbH: 6100 Darmstadt Bismarckstrasse 1:4, West Germany Phone (06151) 31764.


MIXING DOLBY STEREO

the optical as he had wanted."

Monitoring with the Dolby Stereo Matrix

As many readers may already know, the 35mm Dolby Stereo system involves the matrix encoding of four channels of audio - left, center, and right behind-the-screen channels, plus surround — onto two Dolby A-encoded optical tracks, designated Lt (Left total) and Rt (Right total). In the movie theater, after noise reduction decoding, matrix decoding is handled by a Dolby Cat. 150 card that converts the two tracks into four speaker channels, thus completing the encode/decode 4.2.4 process. The behind-the-screen channels are equalized to the wide-range ISO "X" curve (flat to 2 kHz, 3-dB-per-octave roll-off after that) using third-octave equalizers.

In the early days of Dolby Stereo there was much discussion about monitoring the mix through the 4-2-4 matrix. Many mixers, accustomed to the four-track mag format (with four magnetic stripes on a 35mm release print), resented having to adapt their mixing styles to a matrix-encoding technique. However, sensible minds prevailed, and today there is no argument as to the wisdom of hearing what will happen to the mix when decoded in neighborhood theatres.



Briefly, these are the steps involved in producing a Dolby Stereo mix today:

• Dialog and sound effects are premixed to three- or four-track 35mm fullcoat. Music is usually recorded multitrack, and mixed down in a standard recording studio to 35mm

SURROUND-SOUND PLAYBACK IN THE HOME

Despite the aborted start of quadrophonic sound over 10 years ago, surround sound at home is currently making a comeback courtesy of the proliferation of stereo movies being released in high-qualty home video formats such as LaserDisc and Beta and VHS Hi-Fi. Today, there are almost a half-dozen surround decoders available for home use, offering widely varying features. At present, only two of them carry the "Dolby Surround" logo, indicating adherence to specifications laid out by Dolby Laboratories (see below).

At the recent CES show in Las Vegas, Surround Sound Inc., whose M-360 unit was the first home decoder licensed by Dolby Labs, released its SI-720 unit featuring a matrixed center-channel output, a subwoofer output, and wireless remote control. The other licensed decoder is the Audionics SD-2 Surround Processor, which features a rear-channel delay adjustable from 5 to 30 milliseconds.

The Fosgate 3601 also carries the "Dolby Surround" logo and, in addition, to centerchannel output, features a 40-watt amplifier and optional wired remote control. Also in the Fosgate line are the 3600 for use in automobiles and the 3602, designed for the "high-end audiophile" and decoding surround information from records.

The remaining surround decoder currently licensed by Dolby is the first entry in the home-video market by Aphex Sound Field Systems, a division of Aphex Systems, Inc. Licensed decoders by major manufacturers are expected to be introduced at the June CES Show in Chicago.

Of course all the decoders mentioned above can be used for surround-channel synthesis of stereo records and CDs.

Among the other surround decoders designed for home video use are the Pioneer SP-101, and the Phoenix Systems P-250 (also available in kit form). For the DIY fanatics, Dolby Labs offers a schematic of its home decoders for people to build for personal use only.

Many consumers might be confused about the precise meanings of the various Dolby logos used both on home surround decoders and on pre-recorded videocassettes. "Dolby Stereo," the familiar registered trademark used in prints and on movie ads to denote a Dolby Stereo motion picture, is found only on pre-recorded VHS cassettes that employ

three-track (described below).

The final mix is recorded as separate stereo left-center-right-surround (LCRS) dialog, music and effects "stems," either on multiple pieces of 35mm mag or on a multitrack recorder.
The stereo DME stems are combined onto a two-track Lt-Rt "printing master," which will be transferred 1:1 to an optical negative for use in making 35mm stereo optical prints. (Later, this two-track mix is also used for stereo home video release.)

• If the film is to be released in 70mm, the stems are used to produce a sixtrack "baby boom" printing master. During this step, low-frequency information, usually only sound effects, is added onto channels 2 and 4. (The left-center-right speakers are channels 1-3-5.) The six-track printing master is copied in real time to each 70mm print.

One of the practical benefits of Dolby Stereo, taking into consideration both 35mm stereo optical and 70mm baby boom, is that four-track master mix can be easily converted "down" to a two-track Lt-Rt printing master, and "up" to a six-track printing master, with boom information added for channels 2 and 4 on a 70mm print. Since most major studios are recording their master mixes as separate four-track music, effects and dialog stems, the dynamics of each section can be separately controlled during the print mastering step, which usually takes no more than two days.

As a rule, the pre-mix, the final mix and, of course, the two-track printing

They wouldn't sound the same without me.

Oh, they'd still sound great. But Ian Eales wants more. Listen. Pure sound, clean, and accurate. He accepts nothing less. And when you know exactly what you want, your equipment has to cut it. That's Ian Eales, and the innovative use of technology.

Nikko Audio has been making substantive contributions to technology for 50 years. We were first with MOS FETs, first with DC servo-lock. And now, for the first time, Nikko's LABO Series of commercial audio components. Just like all Nikko components, they're built to last.

As a primary manufacturer with demanding double QC aerospace tolerances, it's no wonder Nikko Audio offers a fully transferable, unconditional 3 year warranty.

Nikko Audio and Ian Eales. Stretching the power of technology to the limit ... and beyond.



5830 South Triangle Drive, Commerce, CA 90040 Nikko Audio systems and components are available exclusively through Authorized Nikko Audio dealers.



ording Engineer


ena Easton

June 1985 D F.-e/ p 97

MIXING DOLBY STEREO

master are all monitored through the 4-2-4 matrix, utilizing a Dolby DS-4 monitoring and recording unit.

However, there is often a question of how much emphasis should be placed on the constraints of the matrix when the release involves a large number of 70mm prints. One of the key issues is stereo width: either it will be exaggerated in 70mm if the film was mixed with the matrix inserted into the monitor chain, or it will be too narrow in 35mm stereo optical if the mixers only monitored discrete, in anticipation of the 70mm release. David Grey, Dolby film consultant in Los Angeles, warns mixers against neglecting to check a mix through the matrix: "If you are going to do a multiple release [35mm and 70mm], and you mix discrete all the way through, my opinion is that you will get an extremely narrow, very compromised stereo optical, because you can't make a mix wider once it is narrow. And if a pan doesn't work, it doesn't work; you won't be able to redo it.



The Dolby DS-4 meter bridge (above) and remote control (right) enables recording and monitoring of the 4-2-4 matrix-encoding process used to produce the Lt-Rt Dolby Stereo mix.

"Our approach has been to keep the matrix in the line: do all your pans through it and get it as wide as you need it, knowing that you are not putting any matrix encoding onto the four-track track master. You are mixing in relation to the monitor. What is sitting on the track is, if anything, perfect in terms of width. In other words, nine out of 10 times you want it a little bit wider than the matrix is capable of giving you. It will widen



out when you play it discrete; probably too much. It's very *easy* to bring it back in; it's virtually impossible to widen it."

SURROUND-SOUND PLAYBACK — continued ...

B-type decoding on the two standard "linear" tracks. Furthermore, "Dolby Stereo" only appears on videocassettes of films that are licensed by Dolby Laboratories — "Dolby System" can be found on B-encoded cassettes of non-Dolby Stereo films that were released theatrically either in four-track magnetic stereo or Academy mono. Therefore, no Dolby logo will be found on a videodisc or a Beta cassette; although the LaserDisc and Beta Hi-Fi formats are high-quality mediums, they simply do not employ Dolby noise reduction. Likewise, while the linear tracks on a VHS cassette might say "Dolby Stereo," the "VHS Hi-Fi" logo is not accompanied by any Dolby trademark.

On the hardware side, home surround decoders licensed by Dolby Labs have carried the "Dolby MP Matrix", whose exact meaning was a mystery to most people. To help solve this problem, and to indicate the presence of Dolby Labs on the growing number of non-Dolby-B home video formats, a new trademark, "Dolby Surround," was introduced. The new logo will appear not only on licensed decoders, replacing "Dolby MP Matrix," but will also be on all forms of video release, including the non-Dolby-B stereo formats such as VHS and Beta Hi-Fi. Thus, "Dolby Surround" will indicate the presence of stereo audio with surround information recorded and encoded with a Dolby DS-4.

Although most Dolby Stereo films these days are mixed with surround information, this is not the case with all films; two of the best-known examples of non-surround films are *The Black Stallion* and (in 35mm prints) *Apocalypse Now*. Although the filmmakers didn't *intend* for these films to be replayed (in theaters or at homes) with a surround channel, there is undoubtedly enough out-of-phase information — especially with orchestral music and stereo backgrounds — that the two-track Lt-Rt will give the home decoder user something to show off.

Obtaining the "Dolby Surround" logo means that a manufacturer adheres to the basic outline provided by Dolby Labs. In general, licensed decoders have to contain:

Metered input calibration to optimize levels for different VCR and videodisc output levels;
A basic L-R surround matrix to extract the out-of-phase surround information;

- A delay line, not only for time coherence of information that is both in the surrounds and
- Audionics Model SD-2 Surround Processor -

Theater Alignment of 70mm Prints

Two-track and six-track Dolby Stereo printing masters are always A/B'd with test prints to check the transfer quality. In the case of the two-track Lt-Rt, a stereo optical negative is "shot" from the printing master, and then a sound-only print is made from that negative.

With 70mm Dolby Stereo, the sixtrack printing master will be transferred to a striped print of the film. Often the blow up (no films are photographed in 65mm these days) is not ready by the time the six-track mix is finished; in these cases a 70mm print from another film is degaussed and is sounded for this test procedure.

The major Hollywood facilities that sound 70mm prints observe the same equalization and level standards, in spite of the fact that there are no published standards for the 70mm sixtrack format. Currently, the "zero" VU reference flux is 185 nanoWebers per meter, and 35-microsecond equalization is employed. Until 1983, most 70mm printing was done at a reference flux of 90 nWb/m. Tests by Lucasfilm, Twentieth Century-Fox and Warner Hollywood for Return of the Jedi lead to the establishment of the 185 nWb/m flux level, 6 dB above the previous standard.

Such standardization was made possible largely because of the development, by the Los Angeles facilities Film Processing Corporation (FPC) and Magna-Crafts, of improved mag-

R-e/p 98 🗆 June 1985

These three consoles have a lot in common.

State of

163

ក្រត់តំបត់បំប

HI HA

1

ថថ្លាំថ្នាំ ថ្នាំ ចំចំចំថំ ភ្លាំ ថ្នាំ ថ្ន

.0.0

000

0.00

Neve \$\$\$

.000

0.0

However, one costs much less.

for sound w

###

Of the many console manufacturers active today, only three companies had the same inclination

years ago to design their consoles around the precision and flexibility of digital control. All three have proven track records backed up by numerous commercial successes. All three are known for their continuing commitment and investment in the R&D and updating of their digitally-controlled console systems.

More importantly, all three are universally recognized for a higher standard of practical functionality and sonic purity achieved through unique approaches to circuitry and signal flow.

Sound Workshop has built its reputation with straightforward, logical and "sensible" designs for the kind of performance that enhances the creative process.

As computer technology invades our industry, many other manufacturers are beginning to incorporate digital control into their products. However, only three companies have years of experience in this area and are today issuing second and third generation systems.

If your studio requires the kind of performance and function that these three companies are known for, but your budget can't stretch to six figures, Sound Workshop is the sensible choice.

The Sound Workshop Series 34B with the new Arms II console computer.





2KEGER

SURROUND-SOUND PLAYBACK - continued ...

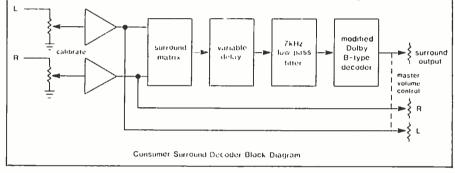
front speakers, but also to reduce the perceptibility of unintentional surround leakage, especially the sibilant "splatter" sometimes caused by azimuth errors. The recommended delay range for home decoders is 10 to 30 milliseconds. (Dolby Cinema Processors are adjustable from 30 to 100 milliseconds because of the larger front-to-back size of motion-picture theaters.);

• A 7 kHz low-pass filter. This is the high-frequency cut-off chosen by Dolby Labs to prevent bothersome hiss coming from surround speakers in theaters during quiet or inactive periods. The relatively steep HF rolloff also helps reduce delay-line noise and rear-channel sibilant splatter;

• A modified Dolby B-type decoder. Lt-Rt masters contain this modified B-type decoding on the surround-channel information to aid the low-pass filter in noise reduction and masking of sibilant breakthrough. It should be made clear that the two tracks on a Dolby Stereo Lt-Rt always employ A-type noise reduction that is decoded at some stage prior to videocassette duplication. The modified B-type decoding remains on the surround channel; and

• An output stage with a ganged master level control.

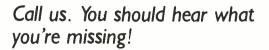
Even though dialog (in home stereo playback) seems natural coming from the phantom center, many believe that the addition of a center speaker helps to "lock" the dialog to the image on the television, with benefits observable even with standard 19-inch sets. In large living rooms, especially, a center channel can help stabilize the dialog (which is almost



When Your Reputation Depends On It, There's Only One Choice

IAN COMMUNICATIONS GROUP, INC. Cassette, Open Reel, & Video Tape Duplications

- Otari MTR-10 Mastering, Dolby HX-Pro, Digital Mastering!
- Otari DP-7000 Duplication
- In-House Printing & Packaging
- Full Line of Studio Supplies
- Agfa & 3M Audio/Video Tapes







MIXING DOLBY STEREO

netic stripping for 70mm prints. There is general consensus in the industry that the three-percent harmonic distortion point is not reached until 15 dB over 185 nWb/m, headroom which is comparable to that of 35mm mag fullcoat mastering stocks. "Your distortion is going up more, but the signal will get there. We've frequently seen 15 dB above 185 without perceptible heavy distortion," says John Bonner, chief engineer at Warner Hollywood Studios.

Recently, great strides have also been made in standardizing the equalization of 70mm printing. Bonner notes that "five or six years ago we were radically far apart — you'd see a 10 dB difference on the high end."

Before a roll is sounded, industry s.o.p. dictates that it has to be checked for bias requirements and striping consistency, the latter being checked by recording pink noise and observing the results on a third-octave realtime analyzer. "If the striping is slightly thin, you will get what looks like an increased high end," says Bonner, "although I think it is really a decreased mid and low end. *Every* roll must be checked."

To aid theater service technicians in aligning the mag pre-amps in theaters, rolls of pink noise and Dolbylevel tone are sent with each print. In previous years this was mandatory because of the wide level and equalization differences among 70mm sounding facilities in Hollywood. The situation has changed today, and David Grey says that "you can use the pink noise from any studio to set up any 70mm print which came out at Christmas."

Mixing for the Optical Medium

Since late 1979, all Dolby Stereo mixes have been monitored and recorded using a Dolby DS-4 unit to simulate the effects of the Cat. 150 cards used in Dolby Cinema Processors.

Throughout the pre-mixing and final dubbing, the DS-4 is used to check the effect of the matrix on stereo elements and panning. The unit must be present during the recording of the encoded two-track printing master from the composite four-track master (or, in some studios, from separate stereo dialog, music and effects fourtrack masters).

The Dolby DS-4 unit has a monitoring function called "optical process," which is designed to give mixers both visual and aural indications of what will happen when the two-track mix is transferred to a stereo optical negative. First, the optical process mode limits response to that of the Dolby Stereo optical medium — approximately 25 Hz to 12 kHz. An optical clash simulator also provides an aural approximation of the effect of exceeding 100% modulation.

For the eyes, there are two lights on the front panel of the DS-4 — "yellow" means that you have been in clash for 10 milliseconds or less, and "red" that you have been in clash for over 100 milliseconds. Grev regards the optical clash lights as "the definitive benchmark. The yellow light is in effect telling you that you are very close to clipping. In fact you are in it, but you won't hear because it is generally accepted that it takes 10 milliseconds for the human ear to hear distortion. The red light means have been in clash for 100 milliseconds or more, and you will hear it distort.

"I can't count the number of times I have been called in and a mixer has said 'That button makes it sound like crap.' I say 'I *know* it makes it sound like crap, that's why it's there; that's the reality.' I know,' they reply, 'but it sounds awful. I had to take it out it was so bad.'

"You won't believe how many intelligent people do that because they don't understand that this is what's going to happen inside the [optical] camera."

Along these lines, John Bonner talks of the most common problem he faces when shooting a stereo optical negative: "I'm surprised at the number of print masters that we get where the people who mixed it don't seem to know where 100% is; they don't appreciate the 100% optical clipping point. When an optical track exceeds 100% there is nasty clipping, and they should be aware that the track is going to clip exactly 6 dB above that reference tone. We really don't care what that level is - 185 nanoWebers, 250, etc. — as long as that is the Dolby-encode level, and that they expect it to clip exactly 6 dB above it. That's all we're interested in. If we can't fit the track in, then we have to decode the print master and encode again so that the Dolby level on the optical negative is 6 dB below 100%. Each master must also be accompanied by pink noise, which we use for azimuth and EQ alignment."

The above discussion has referred to, for the most part, lack of concern over the distortion and compression due to excessive levels. David Grey says that a common problem is that little attention is paid to what will fit to optical in the four-track stage (premix and final mix). "You can't have something that is playing at 90 dB and pull it down to 80 and expect it to sound the same," he offers. "Not only does your frequency response subjectively change, but you change the dynamic range, which means you change the whole feel. If people stayed closer to what is possible on optical from the get-go, it would be a tremendous help."

Nevertheless, he feels that the "optical process" switch on the DS-4 control unit should be kept off when making four-track mixes for a film

SURROUND-SOUND PLAYBACK - continued ...


always in the center) for those seated next to a front (left or right) speaker.

The sample circuit provided by Dolby Laboratories includes a provision for an L+R center-channel output. Many decoder manufacturers have taken this idea one step further and have included a *matrixed* center "dialog" channel, a technique which will result in a wider sound than that obtained with an L+R center channel. Most decoders have a separate center-channel volume control.

The term "dialog channel" is something of a misnomer; the matrix, of course, doesn't really care whether a signal is dialog or kick drum — all it knows is that it is present on both tracks with equal phase and voltage. By using a matrix instead of simply summing the two tracks, the home-decoder user can achieve separation among the front channels approaching that obtained in theaters.

Readers who are interested in the on-going developments in professional and consumer surround-sound technology might want to subscribe to the MCS Review (P.O. Box 19, Capron, VI 23829-0019; \$8/one year, \$14/two years, \$18/three years). This quarterly publication, whose name stands for Multi-Channel Sound, covers the field of surround-sound decoders and records. Each issue contains a good technical article or two, along with updates on the field.

- Phoenix Systems Model P-250 Delay Enhanced L-R Decoder -



SMPTE TIME CODE Systems engineered by AUDIO ENGINEERING ASSOCIATES for HERBIE HANCOCK (a soldier's story) and CRAIG HARRIS, PASHA MUSIC, WESTLAKE MEDIA WARREN DEWEY, PAUL VITELLO and others are the reason you want to talk to us.

SMPL LOCK IN STOCK: \$2,000 can get you in the game!AUDIO KINETICS 4.10The New StandardAUDIO KINETICS ECLIPSE EDITOR: FOR THE POWER HITTEF.Q. LOCK 1.11C with Chase/Resolver Option\$4,950Q. LOCK 3.10 upgrades to four machine 4.10 & Eclipse Editor

SERVICE SUPPORTING SALES 1029 N. Allen Ave., Pasadena, CA 91104

(213) 684-4461

(818) 798-9127

ROCK MUSIC AND DOLBY STEREO Or: Why Your Two-Track Album Master Should Not Be Used in a Dolby Stereo Movie

he increasingly frequent use of rock music in Dolby Stereo films has led many re-recording mixers to the same conclusion: a two-track record (or stereo TV) mix will sound too "narrow" through the matrix. The solution is simply to remix the multitrack masters, and monitor and record with a separate center channel. The mix is transferred to 35mm mag for editing, and is then taken to a film dubbing stage for final re-recording to picture.

"Most record mixes, especially rock 'n' roll, are not very wide in terms of stereo width, to begin with," says Dolby film consultant David Grey. "The matrix is determining what it's going to keep left and right with a combination of level and phase. So, every time it sees something on left and right that's relatively the same phase, and relatively the same level, it ships it directly out of the center.

"What happens with two-track record mixes [played through the Dolby Stereo matrix] is that the panning and image is so narrow that there is not enough on the right of, say, the Fender Rhodes, which is panned left of center, for the matrix to see that it's left of center. So what you get is a gigantic mono.

"If you are doing a record mix and you want something left of center, you can take the panpot and put it there, and that is exactly where the image will show up. In Dolby Stereo you almost have to be panned hard left to get it there."

Joel Moss' first experience with music films was when he recorded, mixed and dubbed the documentary Gospel. He has also recorded and mixed the music for Staving Alive, and on Footloose he recorded the underscore and remixed the songs for Dolby Stereo. A few months ago, Moss was called in to do mixes of some material for The Slugger's Wife, and had a chance to play back mixes of other material in the film that had not been done through the matrix. "They were about 90% mono, and much of the other stuff was so out of phase that it was completely in the surrounds.

"It all boils down to a lack of education. Nobody wants to take the time to figure out what it [the matrix] does. Record people want things to sound like records, and if they don't, they're pissed."

Moss also finds that coordination with, and the understanding of, the film's picture editor is vital, as was the case last Spring when he and Steve Maslow mixed the Talking Heads'

are 100 dB or 90 dB, the average dialog level will always be around 85 dB.

"When the film gets to the theater, they set the fader by the loudest sound, and, as a result, the dialog will go down very much if the mix has a wide dynamic range. In stereo playback you might get away with it, but in a mono theater [to replay a Dolby Stereo print properly] the dialog really has to be up at between -6 and -10 all the way through to be intelligible. Of late, the art of getting a monocompatible stereo mix has gotten much better."

If while making the Lt-Rt Dolby Stereo two-track printing master the director and dubbing mixers decide not to compromise the stereo mix to allow for compatible mono playback, a separate mono mix will be made for exhibition at non-Dolby theaters.

This is easier said than done, since the existence of two types of prints -Dolby Stereo and Academy mono -makes life much tougher for the studio exchanges that have to distribute the prints to hundreds of theaters.

In fact, the possibility (some might say probability) of a non-mono-compatible Dolby Stereo print being sent to a mono theater, or an Academy print going to a Dolby house, is the prime reason that most (80%) Dolby Stereo

MIXING DOLBY STEREO

that definitely will have a 70mm release. "There is no sense in keeping something back if you know you are going to go 70, although I obviously would like levels reasonably close to optical limits."

Mono Compatibility

The question of whether or not Dolby Stereo optical prints are compatible with mono playback is no longer an issue in Hollywood: Six years and hundreds of films have proved that mono compatibility can be achieved, though often at the expense of compromising the stereo mix. Again, the emphasis is on the playback level, although this time the focus is on the dubbing stage, and not the theaters.

"The key issue, more and more," says Ioan Allen, "is that it is the monitor level which affects [mono] compatibility to the greatest extent. The old problem in film mixes was that the director and the dubbing mixer would enjoy playing it loud in the dubbing theater, not realizing that the music and effects were loud, and that you always set the dialog level to match the action on the screen - the sensible dialog level for the 'size of the heads.' In other words, regardless of whether the loudest music and effects

See and Evaluate the Valley People Model 440 Limiter/Compressor/Dynamic Sibilance **Processor at the following locations:**

Allied Broadcast Equipment Eastcoast Sound Richmond, IN Danbury, CT 203-748-2799 317-962-8596 Alex Musical Instruments **Everything Audio** New York, NY Encino, CA 818-995-4175 212-819-0070 Audio Engineering Associates Pasadena, CA Miami_FL 305-944-4448 818-798-9127 Audio Industries IRC Audio Indianapolis, IN Hollywood, CA 213-851-4111 317-849-6887 J-Mar Electronics **Boynton Studios** Morris, NY 607-263-5695 416-421-9080 Coast Recording Supply Martin Audio Hollywood, CA New York, NY 213-462-6058

DJ's Pro Audio Berwyn, IL 312-795-4050

Harris Audio Systems

Toronto, Ontario, Cananda

212-541-5900

Professional Audio Services and Supply Burbank, CA 818-843-6320

Southwest Pro Audio Austin, TX 512-443-4567

Studio Supply Company Nashville, TN 615-366-1890

Tekcom Corporation Philadelphia, PA 215-627-6700

Valley Audio Nashville, TN 615-383-4732

Victors House of Music Ridgewood, NJ 201-652-5802

Washington Music Center Wheaton, MD 301-946-8808

Westlake Audio Los Angeles, CA 213-851-9800

#73

circle

additional information

Por

films are released single inventory with mono-compatible mixes.

Films with a very large number of prints, such as Indiana Jones and the Temple of Doom, and Star Trek III: The Search for Spock (1,500 and 1,900 35mm prints respectively in U.S. and, Canada), are almost always released single inventory because print placement problems are greatly magnified. Thus, almost 95% of the prints of Dolby Stereo releases are mono-compatible stereo prints.

Single inventory is of greatest significance when replacement reels are ordered: exchanges often store films by reel numbers, and not by print number, which might indicate the soundtrack format. Thus there is a 50-50 chance that the print that is shipped will be the print that is needed.

Still another way of looking at the issue is the fact that in 1985 almost all major first-run theaters in the U.S. are equipped with Dolby Cinema Processors. In addition, the attention devoted to sound in theaters that haven't converted to stereo playback often leaves much to be desired. Ioan Allen: "The deviation from any kind of standard in the [non-Dolby] theaters is much wider than the difference between a mono-compatible Dolby

The

.... continued overleaf -

Intelligent De-esser

ROCK MUSIC AND DOLBY STEREO — continued....

Stop Making Sense. On that film, "they might have the intro from the first night, the first verse from the second night, then all the choruses from the third night, etc. We had a picture editor who was very insensitive to the fact that this was going to be a problem. She would cut wherever she wanted and expect it to work."

Steve Maslow is a re-recording mixer at Warner Hollywood Stage D, where he mixed (with Bill Varney and Rob Fraboni) the landmark rock concert film *The Last Waltz* for six months (original schedule: two weeks). Among the music-laden films that he has dubbed since then are *The Jazz Singer*, *The Kids Are Alright*, *Hair*, *Divine Madness*, and *Koyaanisqatsi*. Maslow says that "a lot of times record people come in with hard and fast ideas, and they tell you how to put their film together. It helps if they use your expertise and

Engineer Joel Moss recording synthesizer overdubs for the miniseries, Space, at Record Plant Studio C, Los Angeles.



De-essers have typically carried the warning, For use on vocal tracks only. While a few manufacturers have boldly stated that their de-essers can be used on mixed program material, experience has taught us that most of these products restrict high frequency response, thus removing the harmonic content of vocals, cymbals, and strings.

To overcome the "de-essing dilemma," the Dynamic Sibilance Processor in the Model 440 identifies only those components of sibilance likely to cause overload and distortion. Two switch-selectable sensitivity settings allow the operator to configure the *DSP* for use in the studio or sound reinforcement environment, or for more critical demands of broadcasting and master disk cutting.

> Valley People International C/O Gotham AG, Regensdorf Switzerland Telex 59222 gothm ch, Tele 0041-1-840-0144

In either setting, the proprietary circuitry of the DSP analyzes the sibilant waveform in order to detect and cancel only the coherent and objectionable portions of the sibilant sound, such as "whistles." By cancelling these components instead of equalizing the signal chain, the DSP does not color or affect the tonal balance of the accompanying mixed program material.

VALLEY PEOPLE

We cordially invite you to evaluate the <u>best</u> de-esser at one of the locations listed on the adjacent page. While you're there, you'll find that a higher form of intelligence exists in all of the functions of the Model 440 Limiter/ Compressor/Dynamic Sibilance Processor.



VALLEY PEOPLE, INC. P.O. Box 40306 • 2817 Erica Place, Nashville, TN 37204

(615) 383-4737 • TELEX 3785899 • NASH AUDIO

For additional information circle #74

Valley People Introduces

<u>44</u>



MIXING DOLBY STEREO

Stereo print and a real Academy print."

Optical Bass Extension

One of the most intriguing products that Dolby Laboratories offers the film-sound world is the CN-160 optical bass extension card for Dolby Cinema Processors. The 160 extracts low-frequency information below 100 Hz recorded on the two tracks of a 35mm Dolby Stereo optical print, and feeds it (in a 70mm-equipped theater with five speakers behind the screen) to channels two and four or, preferably, to a separate amplifier/subwoofer combination. This card is standard in a CP-200 and can be installed in a CP-50. (It cannot be used in a CP-100 Cinema Processor.)

In its simplest form, optical bass extension can be thought of as a way to help 35mm Dolby Stereo optical prints sound more like 70mm Dolby Stereo prints, since the information that both send to loudspeaker channels 2 and 4 (or to a subwoofer) is very similar: low-frequency music and sound effects.

While this sounds very good in theory, mixers have found that occasionally too much dialog will bleed into the bass extension channel, resulting in decreased dialog intelligibility. This points to the primary difference between 35mm and 70mm bass extension: in 70mm, the extra low-frequency information is selected and monitored by the mixers. While problems can arise by the 70mm bass extension information being played too loud, at least crucial dialog will not directly be affected.

"I would be the first to admit that, set up badly, [optical bass extension] can muddy the dialog and cause room tone ringing," says Allen. "It's a dangerous weapon in the hands of an incompetent installer. Correctly set up, it's a thing of elegance and joy.

"First, it has to be set up so that it's not excessively loud. In addition, the 160 board has a tuning circuit in it so that you can avoid the most bothersome peaks which would also make it too loud.

"Finally, there is a very sophisticated circuit in it that reduces the level of any low-level spurious, unwanted rumble components.

"So, the only thing that gets through when it is working properly is stuff like tympani, gunfire and material that is obviously intentional. I set it up by the book, and then I raise the level of the boom to where it does muddy up dialog, and then reduce it [the boom level] about 3 dB below that point. I'll usually find that I'm back at the book setting again, and I know that I have a 3 dB margin against the chance of it affecting the dialog quality.

"Switching it in and out has a radical effect, and yet when it's in, if you're not doing an A/B, it just sounds good. You're not conscious of sudden bass thumps all of the time. It sounds as it should, which is as if the loudspeakers are extending to a lower frequency."

ROCK MUSIC AND DOLBY STEREO --- continued ...

experience in the film medium. Otherwise I am just a button pusher."

Film Mixes in Recording Studios

The best way to mix a rock song for a motion picture is obviously to take the multitrack masters to a film dubbing stage. This is rarely done simply because of expense; a stereo dubbing stage costs over \$600 per hour. Short of that, the next best approach is to mount a separate center-channel loudspeaker in the recording studio and monitor the mixdown through a DS-4.

(In 1984 a stripped-down version of the DS-4, the DS-424, was introduced by Dolby Labs to assist recording engineers who need to know how the matrix will affect a mix, but who don't need the comprehensive recording outputs, metering, or optical clash simulation afforded by the DS-4. Primary use of the 424 will be in music recording studios, helping to assess stereo width during mixdowns. Dolby's Ioan Allen notes that for the unit to function, there has to be a separate center-channel speaker. "The 424 is a four-in/four-out unit, and its function is to show how the matrix will behave, in particular, between the left, center, and right channels. If you feed a discrete center and a left and a right, you can't then just listen to left and right coming out because the whole nature of the matrix during decoding is in fact to steer the signal left, center and right. Whether or not you're recording on two [Lt-Rt], three, or four tracks, you need a discrete center to make any sense of the operation.")

The mixdown from a multitrack master should be recorded on a one-inch eight-track, using only six channels for audio, a procedure that will allow the mix to be transferred to six-track 35mm mag for editing. The six tracks can be allotted as left-center-right rhythm mix, with separate vocals and solos. Grey says that "if there are nice stereo background vocals, it might be prudent to build the solos into the LCR rhythm mix, and have stereo background vocals on two tracks and the main vocal on another. Then again, you may

For additional information circle #76

ROCK MUSIC AND DOLBY STEREO — continued...

want to restrict the dubbing mixer's ability to change the balance between the background and lead vocals, so you could mix the vocals together on two tracks, and put the soloist on the vacant channel. There is no question that this is better than providing a two-track."

A partner in For Score Productions with Doug Parry, Moss frequently mixes at Smoketree Ranch, which is owned by Parry and his brother Daryl. For film mixes, Smoketree has three matching amps separate from those that power its stereo system, and uses three ADS 710 speakers, with roll-off for the high end to remove some of the "spit" and to more closely match the ISO "X" curve required for Dolby Stereo films. "We use a [UREI] Sonipulse analyzer to match the speakers, but don't use any equalization to speak of. Since we are pretty close to the speakers, we made a point of checking on a dubbing stage — with the speakers 40 feet away — a few mixes that we had made at Smoketree. We figured out what we have to compensate for." Because there isn't a one-inch eight-track machine at Smoketree, Moss records his film mixes on six tracks of a Studer A800 16-track. This procedure is also helpful as overdubs can be made on the open tracks, and transferred to mag for editing.

If multitrack masters are mixed directly to separate pieces of 35mm mag, even with sync pops and start marks, the individual 35mm elements can be accidentally slipped a sprocket or two when placed on the mag dubbers. (There are four sprockets per 35mm frame.) On *The Police Synchronicity Concert* (see below), Maslow mixed from 35mm mag and found that "if you solo the vocal mike you can hear the instrumentation. You can hear the drum kit and the bass, but it is not so loud that it tends to phase. For it to be a problem, the music that bleeds into the vocal mike has to be so loud that it would come up to the level of the instrument in its own channel." Maslow said that on a few tunes in the *Synchronicity* film he has had to adjust sync because of the loudness of drummer Stewart Copeland's snare. "He tunes it so tight that it really cuts through, and if that is off [i.e., the sync between band track on one of 35mm mag elements and the vocal track on another] you can hear the drums start to flam. That's where you really start to notice."

Addressing the subject of signal processing, David Grey notes that a "major mistake is sending a single point source into a 'stereo' echo or reverb unit: I guarantee you that the matrix won't see it as left and right. It will take not only the stereo echo channel, but a goodly portion of the direct sound with it to the center. That is probably *the* most common mistake. Also, if you have a lot of flanging, there will be a lot of surround information, which may or may not be a negative thing, depending on how much surround information the people want in the first place."

Moss and Maslow agree that there are no hard and fast rules regarding the use of effects devices, panning, etc. Moss says that "whether you're David Grey, who probably knows the most about the [Dolby] system, or somebody who has never seen it before, one thing that is always the same about the matrix is that you never know. If you are talking about two or three discrete elements, you can probably place them where you normally would in a stereo mix and the chances are a little better than even that they will show up in the same place.

"But if you are talking about any kind of live recording, with any kind of phase differential, you're in a big mess unless you mix it through the Dolby matrix with a separate center speaker. You literally have no idea where it is going to show up.

"My only advice to someone who has never used the Dolby Stereo system before is to have Dolby Labs come to their studio and set the monitoring system up and then experiment with it for a few hours. They might kick their chair and slap the tape machine, and get all frustrated about what the box does, until they can begin to understand it and make it work. You have to change your thinking about stereo in a very radical fashion in order to get the box to be your friend, and it really is your friend: There is really no choice between doing a film in Dolby Stereo and Academy mono. If you don't use the Dolby system, with its wide frequency response, you go back to Academy mono and the Stone Age."

Maslow deals with music films on the dubbing stage, where everything has to come together to make the printing master, and has found it helpful if recording engineers "mix the first tune the way they like it at their studio, and then they can bring it in to my dubbing stage so we can listen to it. You can see if you're in the ballpark. It's important, in addition to monitoring through the DS-4 [or DS-424], to use the proper monitoring level of 85 [dB/c; see main article] so that they don't hype themselves." Maslow finds that he is "frequently pushing the vocals at the final mix," especially if the singer is on the screen.

If a producer is willing to spend Big Bucks, mixdown from the multitrack masters can be made on the dubbing stage, as was the case on the Talking Heads' *Stop Making Sense*. "The whole idea of the Heads was that they wanted to approach this as a record mix, except to picture," says Moss. The mix took two weeks at Warner Hollywood, which Moss considers to be sufficient time: "I think if you give yourself too much time you can end up polishing too much and you lose a lot of the life and energy." Maslow adds that "you don't have the time luxury with film that you have with records. You can't 'tweak and peak' forever. It's a high-pressure situation."

ACOUSTICAL MATERIALS from TREND

- acoustically tested grille cloth for decorative needs
- especially applicable for professional sound recording and broadcasting studios, auditoriums, etc.
- available in various colors for immediate delivery

For additional information, please call or write:



- leading national acoustical cloth supplier to the electronic/audio industry for over 30 years
- other acoustical products manufactured for industry include
 - thermoformed or flat perforated plastics
 - fire retardant venting materials
 - injection molded, cloth covered speaker grilles

ROCK MUSIC — concluded

Although a multitrack mix on the dubbing stage is the optimum procedures, there are other high-quality procedures. Joel Moss' personal preference is the use of a multitrack digital recorder synchronized with the film chain: "In this method the music editor works with the recording engineer so that each piece of music is transferred in its multitrack form to a 32-track digital recorder.

"This leaves eight or more open tracks which are used to bounce a LCR mixdown [through the matrix] as well as any additional information such as vocals, solos, and effects. When synchronized with the other elements on the dubbing stage you have perhaps the most flexible situation possible — a pre-mixed track as well as any elements of the original multitrack — should a particular piece of music need any enhancement to fit the scene."

Making Two-Track Record Mixes Work with the Dolby Matrix

Moss blames the majority of the misuse (and *lack* of use) of Dolby Stereo on the producers "who make the effort to do their pictures in Dolby, but then don't pay any attention to what it means for the music. There really is no mystery regarding what you need to do to get the music to sound better in the theaters. But in cases nobody is allowing any post-production of that kind to take place." How late the producers decide on what music to use is a major problem, he notes: ^{\u03c4}I'd say that with 80% of the movies that have rock soundtracks, the deals aren't made until 15 minutes before the movie hits the theaters. They end up buying two-track mixes.

"There are many mixers who are technically versed in the requirements of the Dolby process; all they need is the same attention that the producers give to other technical personnel."

While a two-track record mix can be made to work with the matrix, the large amount of signal processing necessary to "widen" a record mix often sacrifices mono compatibility. An example of this was *Risky Business*, notes Grey, since "the mixers played a lot of tricks with EQ and delay lines to make a reasonable stereo image out the stereo album tracks that were available. It sounded great in stereo, but was awful in mono."

Maslow says that if he does get a record mix, he tries to make "the most out of it. I'll take the left and right signal, sum them together, flip it out of phase, and put it through the dip filter and bring that information into another fader. You can get some weird stuff out of this — hard center information that is different from left and right. It is still a little bit narrow."

Grey cites Footloose as "musically speaking, the widest stereo optical that I've been involved with. All of it was mixed through the Dolby Stereo matrix, either with DS-4s or DS-424s. The mixers achieved the maximum amount of separation possible with the format. There was an extreme amount of care



Bryston's 2B-LP

Bryston has been known and respected for years as the manufacturer of a line of amplifiers which combine the transparency and near-perfect musical accuracy of the finest audiophile equipment, with the ruggedness, reliability and useful features of the best professional gear. Thus, Bryston amplifiers (and preamplifiers) can be considered a statement of purpose to represent the best of both worlds – musical accuracy and professional reliability to the absolute best of our more than 20 years' experience in the manufacture of high-quality electronics.

The 2B-LP is the newest model in Bryston's line, and delivers 50 watts of continuous power per channel from a package designed to save space in such applications as broadcast monitor, mobile sound trucks, headphone feed. cue, and any installation where quality must not be limited by size constraints. As with all Bryston amplifiers, heatsinking is substantial, eliminating the requirement for forced-air cooling in the great majority of installations. This is backed up by very high peak current capability (24 amperes per channel) and low distortion without limiting, regardless of type and phase angle of load. In short, the 2B-LP is more than the functional equivalent of our original 2B In spite of the fact that it occupies only half the volume, and will fit into a single 1.75" rack-space.

The usefulness of the 2B-LP is extended by a long list of standard features, including: Balanced inputs; female XLR input jacks; dual level-controls; isolated headphone jack; and Individual two-colour pilot-light/clipping Indicator LEDs for each channel. In addition, the channels may be withdrawn from the front of the amplifier while it is in the rack, vastly facilitating any requirement for field-service. Including fuse-replacement.

Of course, in keeping with Bryston's tradition of providing for special requirements, the 2B-LP can be modified or adapted to your wishes on reasonably short notice, and at nominal cost.

Best of all, however, the 2B-LP is a Bryston. Thus the sonic quality is unsurpassed. The difference is immediately obvious, even to the uninitiated.

Other amplifiers in Bryston's line include the model 3B, at 100 watts per channel, and the model 4B at 200 watts per channel. All ratings continuous power at 8 ohms at tess than .01% IM or THD.

IN THE UNITED STATES

RFD#4, Berlin, Montpelier, Vermont 05602

IN CANADA

57 Westmore Dr., Kexdale, Onlario, Canada M9V 3Y6



Mixing the Police Synchronicity film (I-to-r): producer Jim Duncan, mixer Steve Maslow, and engineer Brad Aaron.

taken with Footloose to make the music work with the matrix. They did nothing really unique; it was simply done in what I consider to be the correct manner right from the start."

Among the Los Angeles studios used to mix songs for Footloose were Lion Share, Evergreen, Westlake, The Record Plant, and The Complex. The final film re-recording was done at Compact Video Services in Burbank.

Although recording engineers will find familiar outboard gear on dubbing stages, one of the most acclaimed and ubiquitous pieces of hardware in film sound is virtually unknown in the recording world: the Dolby Cat. 43 playback-only noise reduction device. In essence it is a Dolby Cat. 22 noise reduction card used in the expanding mode, with the frequencies of the four processing bands changed to those more usable for problems that occur in film work: 30 to 80 Hz, 80 to 1,000 Hz, 1 to 3 kHz, and 3 kHz-up. Dolby Labs warns that the filters on a Cat. 43 are different from those used in a Cat. 22, and are not relevant to removing hiss from music recordings, for example. In other words, it is not a four-band Kepex", whatever the similarities.

Sliders on the face of a Cat. 43 panel enable independent expansion or compression of the four bands, with up to 10 dB of expansion available at low levels. High-level material is not affected, because of a side-chain device similar to that employed in Dolby A-type noise reduction.

A primary use of the Cat. 43 is to reduce broadband noises like traffic rumble and camera noise, and it is recommended that a dip filter be used in conjunction with, or instead of, a Cat. 43 if the offending noise can be pinpointed.

The Music Theatre Network

This year, rock fans will have the opportunity to see "Cinema Concert" features with top groups presented in Dolby Stereo at their local theaters courtesy of The Music Theatre Network (MTN). Started last July by Bob Wilson and Robert Kardashian, who had previously founded *Radio and Records*, the broadcasting trade publication, and former pro football star O.J. Simpson, their initial involvement was in distributing Music Videos to theaters as pre-feature shorts. Among the songs presented were Van Halen's *Panama*, *All Night Long*, by Lionel Richie, and Billy Joel's Keeping the Faith.

MTN encountered a problem in transferring the one-inch video masters to 35mm film for projection in theaters. Because standard motion pictures present a wide-screen 1.85:1 image, the 1.33:1-aspect ratio video image has to be selectively cropped during transfer to film to prevent heads from being chopped off. Although this can be done with digital video effects devices, this procedure entails another video generation and unacceptable picture quality, according to MTN president Wilson. The Music Theatre Network has recently developed a proprietary computerized repositioning process that adjusts the placement of the picture for the desired crop to 1:85 through frame-by-frame scanning.

The second problem the company faced when into in producing the featurettes, and which is probably of greater interest to R-e/p readers, is that, according to Wilson, "very few people in the record industry knew anything about the Dolby theater format. We found a group of people who make great records but who don't know how to give you what you want [with a film mix]. With our shorts, we went through agonizing pains because we could not get back in the theaters what was heard in the studio."

The shorts were released "dual inventory" in both Academy mono and Dolby Stereo prints, and the staff at MTN ran up "very large" phone bills contacting managers at every theater where the films played, making sure that a Dolby-equipped theater did not receive an Academy mono print.

The Police Synchronicity Concert

The expansion of MTN to full-length features began last February with the release of *The Police Synchronicity Concert*, taped in 1983 in Atlanta. This film played in three test markets on President's day weeekend and went "wide" into approximately 300 theaters on Easter weekend. Wilson notes that in their last tour, The Police only played in 30 cities, and the film will allow people in "the other top 270 markets" to see them in concert. Distribution will be via Warner Bros. The feature was shot (on tape) by Kevin Godley and Lol Creme, and was recorded 46-track by Eddie Offord and Chuck Allen.

The Police's mixer, Pete Smith, Brad Aaron of MTN, himself an independent recording engineer/producer, and veteran film scoring mixer Dan Wallin mixed the 46track masters down to three, 35mm threetrack recorders. Aaron and producer Jim Duncan chose the 35mm format because, as Aaron notes, "you can hit it *real* hard. I love tape compression." (The punch of the threetrack 35mm format can be attributed not only to a track width of 200 mils, compared to 43 mils for two-inch 24-track, but also to the thickness of the oxide coating.)

On mag element A there was a LCR band mix, mag B contained Sting's vocal on track one, and the girl backup vocals on tracks two and three, and on the last three-track mag element there was bass and stereo audience. AMS digital effects were summed onto selected tracks during this mixdown: "AMS mania" according to Aaron. For some songs, additional three-track mag elements contained percussion and effects which the mixers thought could best be integrated in a theater-size environment.

Aaron notes that the pre-mixes were done

in Record Plant Studio M not only because of the cost savings (compared to mixing on a dubbing stage), but also because it featured studio monitoring, i.e., the speakers were not hidden behind a screen 40 feet away, which helped to put Pete Smith at ease. "Right away Pete felt real comfortable," says Aaron. "One small change was that, instead of using panpots, you hard-bussed things left, center, or right."

The final mix took place at Warner Hollywood Stage D with Steve Maslow. He and Aaron protected themselves against too many surprises by checking, in a dubbing theater situation, the first few mixes that Smith, Aaron, and Wallin made. Aaron found out that theatrical mixes have to be overexaggerated compared to record mixes. "Everything has to be much bigger than life due to the medium you're playing in. One dB is not usually enough; it takes three to make a difference."

Regarding MTN's step up to features, Bob Wilson says that "the audio problems we had to solve on the shorts gave us the experience to produce, with the Police Synchronicity film, what we consider the finest-sounding soundtrack ever on a feature concert film."

The MTN concert films play in each city for four performances only: Friday, Saturday and Sunday nights, plus one matinee. The next film will feature Genesis and is one of the last concerts that they will transfer trom an already-shot tape; future films will be *filmed*, and in negotiation are upcoming tours by Foreigner and Billy Joel.

At Last, a 200 Watt Coax!

Everyone knows the benefit of a well designed coaxial loudspeaker... a singlepoint sound source. Until now, the most popular coaxials presented severe power limitations... had to have "trick" cross overs...and needed time compensation. Gauss technology has changed all that

The new Gauss 3588 is the first computer designed coaxial. But, we know computers can't hear, so we used a panel of "golden ears" at the fall AES to help determine the final sound of the loudspeaker. This combination of computer design and great ears gives you a coax with the sound and the power you want!

With a conservative power rating of 200 watts RMS, this new Gauss coaxial has been tested to 750 watts delivering clean sound... and can "coast" along at control room levels still delivering great sound. Metric sensitivity is 95dB for the low frequency and 109dB HE.

Because of our proprietary design parameters, both drivers are virtually in the same acoustic plane, eliminating the need for costly time compensation networks. For bi-amp operation, you can use any standard professional quality crossover.

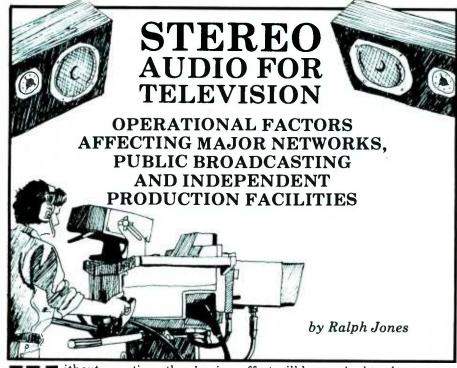
The unique cosh horn was designed using Gauss's exclusive Computer Aided Time Spectrometry (CATS™) program. This design provides an extremely stable image...reduced second harmonic distortion...and virtually no midrange shadowing.

For additional information on the new Gauss coaxial loudspeaker, call or write Cetec Gauss, 9130 Glenoaks Blvd Sun Valley, CA 91352. (818) 875-1900 Or better yet, hear it at a selected sound specialist soon





BROADCAST PRODUCTION



ithout question, the dominant topic of discussion in today's television broadcasting circles is multichannel sound. At last year's NAB Convention which followed the FCC's adoption of the Zenith/dbx standard for stereo transmission — the Television Sound seminar was singularly crowded and provoked avid discussion, and at recent Consumer Electronic Shows, most of the television manufacturers displayed stereo receivers (sales for which are reportedly brisk). Similarly, papers and workshops dealing with broadcasting at the Spring AES Convention in Anaheim, CA, were dominated by stereo audio for television.

According to estimates provided by Ed Williams, staff engineer of the National Association of Broadcaster's Science and Technology Department, approximately 60 television stations across the country already broadcast stereo audio, and a recent survey by Television Digest concluded that now, at least one stereo station exists in each of the top 10 U.S. markets. To put these figures in perspective, consider that the 60 stations now on-line serve approximately 60% of the total U.S. viewing audience.

Clearly, the field is reacting quickly, with 1985 promising to be the year of Stereo TV: Williams told us that the NAB expects over 200 stations nationwide to be on-line by the end of the year. Four major manufacturers — Modulation Sciences, Broadcast Electronics, Harris Broadcast Equipment, and Orban Associates — already offer stereo encoders.

But the television industry is enormously complex, and a prodigious R-e/p 108 Gamma June 1985 effort will be required to change over existing systems to the new standard. Stereo Television raises significant issues for all those who are involved in broadcast production, regardless of whether their primary responsibility is technical or creative. Furthermore, there are no models to emulate: television professionals stand at the border of an uncharted frontier. The paths that they choose to follow now will have a tremendous influence on the character of the industry for years to come.

In this article, we will examine the issues raised by stereo audio for television from the standpoints of three different segments of the industry: a major network, an independent postproduction facility, and a Public Broadcasting System affiliate. For each of these entities, stereo television poses unique challenges: for the majors, the dominant problem is the conversion of in-house and networking facilities; for the independent post house, creative techniques are the chief concern. For PBS affiliates possibly the true pioneers of stereo audio — the eternal problem is, of course, money (that is, enough to get on-line).

KCET, Los Angeles

Located in Hollywood, KCET-TV is an affiliate of the Public Broadcasting System. At KCET we spoke with three-time Emmy winner **Tom Ancell** — head of the station's audio department — who provided some history of audio in the PBS. Ancell is well qualified to speak on the subject, since being directly involved with most of the events that he described.

Long before anyone was seriously

considering stereo audio for television, PBS was experimenting with stereo FM simulcasting and producing shows with, for the times, unheard-of audio quality. The lion's share of the credit for this history of innovation must be given to PBS' involvement with classical music and opera, Ancell recalls. Since such programming appeals largely to an audience that is notoriously picky about the intrusion of technology upon the aesthetic experience, those at PBS who chose to involve themselves in translating that experience to the small screen were faced with some real challenges.

Fifteen years ago — in the earliest days of simulcasting - KCET experimented with use of two videotape machines to record stereo audio. The left audio channel was recorded on one machine, the right on the other, and the two recordings played back together as synchronously as possible. Naturally, more often than not, there was a phasing offset between the two machines, and the channel signals never recombined well. Accordingly, a mono mix — recorded at the same time as the "stereo" mix - was aired over the normal television audio channel. For a viewer listening to the FM simulcast in those early days, however, the technique provided some spatial separation, albeit crude.

Some 12 or 13 years ago, KCET turned to the use of an Ampex AG-440 four-track, recording two tracks of audio and a 59.95 Hz sync resolve signal on a third track. Shows recorded at that time had a minute and a half of click track printed at the head of the tapes: it was the operator's responsibility, when the station went on the air, to manually sync up the two-inch Quad videotape and the four-track audio. "He had one shot at it," Ancell remembers. "It was the only way we had to do it, because there were no synchronizers then."

The next step that KCET took was to split-head the audio on the two-inch videotape. Around 1968, the station built record/reproduce Dolby units and modified the head assembly, taking out the mono head and replacing it with a custom two-track head. Audio electronics were separated from the Ampex VTR machine and located in another rack, with Inovonics rec/repro electronics and Dolby noisereduction cards for each channel. The drawback of this system, however, was that the channel track wasn't wide enough to support good audio. "With the Dolby system," Ancell recalls, "we had around 50 dB signalto-noise, which couldn't have been accomplished without Dolby.'

Times have changed, however.

Worth Its Wait In Gold.

For Harrison Reliability

Sure, Harrison has waited to enter the U.S. broadcast market. When you're a stickler for precise engineering and a perfectionist when it comes to quality performance – you've got to take your time to get it right. Get it just right for you.

No Compromises

It can be tough getting the right console to match your specifications. About as easy as fitting a square peg in a round hole, right? Harrison Systems has anticipated your need for versatility. A good deal of time and research goes into our consoles in order to bring you the smartest, most efficient technology and service. We've got the system that fits the size and scope of your needs, whether it be:

- Teleproduction
- Video Sweetening and Post-Production
- Video Edit Suite
 Film Sound Post-

Production

- On-Air Broadcasting
- Broadcast Production
- Live Sound Reinforcement
 Music Recording and Scoring
- Music Recording and Scoring

At Harrison Systems, we give you choices – not excuses or unnecessary fluff. Our systems are designed to bring you long-lasting, clean performance and reliability.

Harrison Puts You In Good Company

Organizations like Swiss Broadcasting and Belgian Radio and Television have believed in the superior quality of Harrison Stereo Broadcast Audio Consoles for years and have chosen Harrison for multiple broadcast installations. Swedish Television has selected 8 TV-3 consoles and has committed to several more. This year's Winter Olympics in Yugoslavia received the main audio feed from a TV-3.

At Last

At Harrison, we take the time to listen to your needs. We design our consoles with the flexibility to fit your operation. And although our standards may be high for our consoles – our prices are very, very reasonable. We think you'll find it's been worth the wait – in golden, Harrison-true performance. Call us for a demonstration and see for yourself.

For Harrison Innovation

Introducing Harrison's TV-3, PRO-7 and TV-4, the broadcast consoles you've been waiting for:

TV-3 For large scale TV audio, remote production, studio production, post-production and sweetening a Adapts to wide range of tasks Available in a variety of configurations for customization Plus many options.

PRO-7 Designed for comprehensive use in broadcast, live sound, motion picture teleproduction Two major configuraNow Available AIR-7 For on-air stereo radio broadcasting, combining sophisticated technology with simple operation.

tion - Two major configurations - Simple to operate - Cost-effective - Independent mix decision capability - Long-term performance achieved through thickfilm laser-trimmed resistor networks - Plus many options.

TV-4 For medium scale on-air production, remote production, studio production, sweetening and post-production Three major, simplified configurations Easy to install High-speed, low noise, low distortion amplifiers allow for best possible electronic performance Plus many options.

Harrison's new VSI Fader Section, which allows for simultaneous interface with automation and video editor/switcher, is available for TV-4 and PRO-7 consoles.

Why wait any longer? Call or write Harrison Systems, Inc., P.O. Box 22964, Nashville, TN 37202; (615) 834-1184, Telex 555133.

For additional information circle #80





STEREO TELEVISION


Today, KCET's production facilities are such that the station could go on the air with stereo audio immediately. The station recently completed construction of its new master control room, which is fully stereo-equipped. The monitors are full-sized JBL units. mounted in sofits, much as one might find in a music studio. In a studio control room that currently doubles for production recording and postproduction, the ensemble of audio recorders includes an Ampex MM-1200 24-track, a 3M M-79 half-inch four-track, and an MCI JH-110 quarter-inch two-track master deck. Dolby noise reduction is provided for every record/playback channel. The console is a 26-input Auditronics that was sent to Westlake Audio for a host of modifications; it now features a Valley People Fadex automation system, new pre-amps, phasing keys, and other changes to make it more suited to television recording and production.

In terms of in-house production, of which there is a prodigious amount, KCET presently handles everything from full-fledged network dramas to music programs. Virtually all of the music shows have been produced in stereo in the last five years, as have most of the dramatic shows.

Mixing is very often done "on the fly," with little or no opportunity to go back and re-adjust balances at later date; in Public Television, the emphasis is on capturing the event as it occurs, with little post-production. As a matter of course, KCET makes a live stereo mix, but also tracks the show on two-inch 24-track tape, so that production staff can go back and remix if necessary. Sweetening is most often done only for applause (simply because it is difficult to get a large enough audience onto a television stage). Normally, the live stereo mix - sweetened for applause — is the one that is broadcast.

KCET Dolby encodes all audio tracks in production (both the twochannel live mix and the individual channels of the multitrack), affording an extra 10 dB of signal-to-noise ratio, and has also recorded some shows in the Sony PCM-F1 digital format. Ancell admits to some yearning for a digital multitrack: "It would be great, but we don't have the financial resources right now to get into it," he told us.

"The biggest advantage for us would be the signal-to-noise ratio: noise can be a big problem in post. The rest of the PBS transmission system is clean and quiet enough that the noise buildup from a multitrack can be a significant factor."



— Tom Ancell of KCET —

Referring to the transmission system, Ancell regards its design as impressive, reflecting much forethought. The Public Broadcasting System is set up so that stereo audio distribution is an easy task, chiefly because PBS incorporated the DATE system a number of years ago. DATE — Digital Audio for Television — is a transmission system that carries four discrete audio channels on one multiplexed digital channel. The four digitally-encoded channels are transmitted on a subcarrier independent of, and in addition to, the normal subcarrier audio channel that is broadcast monophonically via satellite. (For the last few years, National Public Radio had been leasing DATE channels 3 and 4, because they were not yet needed, and NPR did not have its own satellite links in place. This is no longer the case, and DATE is now primarily a PBS system.)

In everyday broadcast operation at KCET, audio comes from the one-inch videotape. Where that audio is stereo, KCET mixes to mono unless the program is FM simulcast. In the case of programming that is picked up from the Network, the originating source always provides a mono mix on the normal satellite subcarrier.

If the program is simulcast in stereo, as is very often the case with music programs, KCET simply patches in the DATE system feed, picking off the stereo channels. Since the odds of the program arriving off the satellite at the appropriate air time are slight, the feed normally is recorded on one-inch videotape, with Dolby-encoded audio recorded on the VTR auxiliary tracks. At air time, the audio channel signals pass to the participating FM station via 15 kHz phone lines.

On the average, about 10% of PBS satellite programming each week regardless of where it originates — is accompanied by stereo audio. "It's already there," says Ancell. "With the DATE system, it comes down the pipe ready to go on the air in stereo. Stereo broadcast will simplify things for us, not make life more complicated; it will be so much easier when we don't have to deal with telephone lines to FM stations and the attendant phase problems. I think we will start to see a payoff for thinking ahead, whereas a lot of other people will be catching up."

KCET is not on-line in stereo yet, however, except for simulcasting. Predictably, the problem is one of financing, and the affiliate doesn't want to go on the air haphazardly. "There are some upgrades that have to be made," Ancell concedes. "We are hoping to do it sometime in the near future. Having been pioneers in stereo sound for TV, we certainly don't want to be left in the dust at this point."

"Years ago," Ancell concluded, "I didn't even think about where we would be now: we were just finding the best possible solution to getting the best quality sound out, preferably in stereo.

"Developments of the near future are going to be *very* interesting to watch, because now we have to make stereo audio a useful and interesting tool for the viewer. Simulcasting showed that people *do* care about quality audio in stereo, because it has remained as a viable option: I thought it would have an initial surge and then die out, but it hasn't."

Indeed, simulcasting has been confined to fine arts programming aimed at a relatively small audience. Only recently has it proven as a significant aspect of broadcasting, undoubtedly serving as the impetus for current developments towards stereo transmission.

ABC, Los Angeles

For the past four years, staff at ABC's production and broadcast center in Los Angeles have been totally rebuilding the central facility which comprises the videotape suites, central routing, and equipment for transmission to and from the network. R-e/p was taken on a tour of the plant by Louis Brown, Audio/Video Systems Engineer for the network.

The core of the recently completed facility, referred to now as Television Center, is located on the site of the old Vitagraph Studios movie lot. All of the Center's videotape machines are located on one floor — organized into suites — and are assigned on an asneeded basis through a routing switcher that passes audio, video, and control to the machines. Four channels of audio accompany each of the video channels... continued overleaf —

They sound like they should be three times the size. And twice the money.

Presenting the Ramsa WS-A70 near field monitors.

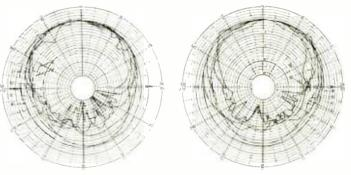


Each Ramsa[™] WS-A70 takes up just over a foot of shelf space. But what makes them sound three times their size is the twin bessel horn inside. These high-performance horns offer constant directivity and uniform sound range. And they can be placed either horizontally or vertically.

The built-in auto gain control automatically balances low and high frequencies to deliver clear, sharp dynamic sound.

RAASA				
Please send me more information about the Ramsa'" WS-A7C				
Name PLE4SE PRINT Company				
Address				
CityStateZip				
Phone () Return Coupon To: Panasonic Industrial Company, Communications Division, One Panasonic Way, Secaucus, New Jersey 07094.				

The durable compact design allows the WS-A70 to cover a wide frequency response. While delivering maximum input power of up to 160 watts.



Vertical or horizontal dispersion.

And to protect video monitors from stray magnetic fields, the Ramsa anti-magnetic design utilizes cancel magnets and shield pots on the woofer.



The remarkable Ramsa WS-A70 near field monitors.

Just because your space and budget might be small, doesn't mean your speakers have to sound that way.

SEE US AT NAMM BOOTH 432



STEREOTELEVISION

Rather than use conventional analog audio switching, ABC digitally multiplexes the audio, switching the signal through a video matrix. The audio signal is band-limited to 15 kHz; to avoid beat problems, the multiplexers sample at four times the horizontal line rate (approximately 65 kHz), the sampling clock being derived from the master house sync generator. The resulting digital bit-stream passes through video lines. While a 5 Mhz bandwidth is adequate for the multiplexed signal, ABC normally uses 8 Mhz lines. [Such a multiplexed digital audio transmission system was utilized during ABC's coverage of the Summer Olympics last year, as described in a feature article to be found in the December 1984 issue of $R \cdot e/p - Editor.$]

This aspect of the facility seems well-designed for stereo audio, and should accommodate even the option of an SAP (Second Audio Program) audio channel for bilingual transmission. Other parts of the ABC plant will have to be totally renovated, however.

For example, consider control-room monitoring. Both JBL and Electro-Voice monitors are used at ABC Television. While we saw a couple of stereo monitor arrangements - a pair of JBL BiRadials located in a postproduction control room, for example - mono configurations predominated. Typically, small Electro-Voice monitors are used in production control rooms to monitor the "A" and "B" audio channels, with a large E-V studio monitor in the center for the mono signal. This type of configuration one which clearly reflects a mono bias is standard in the industry.

Changing over to stereo monitoring in network facilities will not be sim-

ple, however. Television production is a collaborative effort, and has more in common with moviemaking than with music recording. Louis Brown elaborates: "As a minimum for a show, you have a Technical Director, a Production Director, and generally one or two assistants up front. In back of them, at another desk, sit the producer and associated people. You cannot provide an accurate stereo image to more than one of those people from one set of loudspeakers." ABC is looking into the concept of using multiple small loudspeakers to provide close-field monitoring to each individual.

Another obvious category of equipment to consider in the changeover to stereo is mixing consoles. Most of ABC's consoles date from the late Seventies, and the majority bear the McCurdy and Ward-Beck names. All the consoles are multichannel devices but not stereo per se, with one exception: ABC had a unit constructed for its integration control room, and it is a true stereo console, with a stereo path for each of the faders. (Several of the facility's newer consoles are equipped with at least some stereo inputs.) Here again, substantial changes are in order.

Significant changes also must be made in network production practices. ABC currently mixes audio in production to a mono copy, which is assigned to the designated "A" audio channel. The "B" channel is used for any one of several functions: it may carry a second language, special effects, "nat" (natural or ambient) sound, or crowd noise.

The assignment of these channels to the VTR's audio channels varies. In production recording, the A (commentary) channel is recorded on the VTR's left channel, and the B (nat sound) channel is recorded on the right. The standard is reversed in news recording, however, with the A recorded on the right, and B on the left. (The C-Channel in all cases carries timecode.) This variance again reflects "mono thinking," and clearly cannot work for stereo production. But changing the standard methods that have been in use for years will take some doing, Brown concedes, and personnel will have to be retrained.

None of the major networks has adopted anything approaching the comprehensive, satellite-based DATE system used by PBS; consequently, distribution of stereo programming to local stations is the subject of ardent debate within each of the networks. The discussion centers on how the signal will be transmitted: as two discrete channels, or matrix-encoded. The NBC network, which is expected to be the first of the three majors to convert to stereo, is one of the most vocal proponents of the encoded system, which is matrixed in the form of L+R and L-R.

There are advantages to both systems. The matrixed transmission system exhibits good immunity to phase errors, but is quite sensitive to amplitude differences; unless the gain and bandwidth of the two channels are matched, the stereo image starts doing very strange things when decoded. On the other hand, the discrete system is quite prone to phase problems if the two audio paths are not the same length. When transmitting over wire lines, severe pathlength problems can develop.

"Ultimately, we'll probably see discrete in the plant, and matrix going down the line," Brown predicts. "The one *big* advantage of matrix is that it doesn't require any further processing for mono broadcasting. I think the affiliates are going to favor matrix, because they simply take the L+R signal, stick it on the transmitter, and away they go. If they get discrete L and R, then they're going to have to

Production areas at KCET, the Los Angeles PBS affiliate, include Master Control (*left*), which features stereo JBL Model 4311 monitor loudspeakers. The Production Control Room (*right*) includes a Auditronics console, UREI 813 Time-Aligned monitors, Ampex MM-1200 24-track, 3M M79 half-inch four-track, Sony/MCI JH-110 two-tracks, an Adams-Smith 2500 synchronizer, and a Sony BVU-200 U-Matic.



R-e/p 112 🗆 June 1985



Studio 64, the Audio Integration Room at ABC Los Angeles, features a stereo McCurdy production console. This area, which also serves to back up the facility's main network commercial break studio, is used to route audio to air during sports remotes, and to provide network commercials that are added along with regional rollovers.

sum the two channels to get mono. Even though it's a simple problem, it's one more gadget to get built."

It is entirely possible that no concensus on this issue will emerge. And there need not necessarily be one: as long as a single standard is applied uniformly within each individual network, the system will work regardless of what the other networks do. The issue is of vital importance to each network, however, and the standard upon which each settles will have far-reaching implications for both the network and its affiliates.

As important as the question of distribution standards is, however, it's overshadowed by the potential ratings implications of stereo audio. The American Broadcasting Company recently slipped to third place in the prime-time ratings - falling behind NBC, which had held the position for the previous nine years. In the coming season, the rivalry between the two is expected to be strong. Stereo audio is widely thought to be a potentially effective tool for garnering increased ratings, and will likely be one of the decisive factors in the coming ratings battle.

NBC is regarded as the network most likely to go on-line first with stereo audio. Its distribution system is mostly satellite-based, and thus will be easiest to convert. Furthermore, NBC has been experimenting with stereo for some time: episodes of *Quincy*, *Night Rider*, and *Miami Vice* have been made with stereo sound, and the *Tonight* show starring Johnny Carson has been recorded in stereo for some time.

CBS is not currently far along in

stereo conversion, since it relies heavily on the use of Telco lines for audio distribution. While CBS currently holds the ratings lead, stereo audio could tip the balance, since in its case a system-wide conversion is required. Of the three major networks, ABC sits squarely in the middle in terms of conversion to stereo: its Western, Mountain, and Central time zone systems are largely satellite-based, while the rest is Telco lines; these are the zones that will be converted first.

ABC is said to be more interested in SAP (biligual) programming than in stereo *per se*, and is not yet criginating any stereo programming. Asked when they will begin doing so, Brown responded, "It wouldn't surprise me to see it as early as this season. I don't know anything that makes me say that, but I would expect that you'll see at least one show in stereo on each network in coming seasons. You're also going to see a *lot* of specials transmitted in stereo."

Many suppliers now have access to the market through the satellite transmission system, however, and an increasing number of affiliates and independents are accessing satellite links. Will not some pressure come to bear on ABC from independent suppliers eager for a new marketing edge? "If I were an independent, I would really be pushing multichannel sound as something that I could provide that the other guys don't have yet," Brown concedes. "That will spur the rest of us along."

One production area that seems ripe for stereo, and an area that bears



Television broadcasters moving to stereo audio can monitor every critical parameter at a glance with B&B's unique new AM-3 StereoScope Verification System.

 CRT DISPLAY ch-1/left, ch-2/right, ch-3/SAP, and X/Y for phase and separation
 THREE PRECISION VU METERS meet ANSI 16.5-1954 specifications
 THREE PEAK RESPONDING LED DISPLAYS showing headroom availability
 See us at NAB Booth # 1336 or call or write us.

A TECHNICAL OVERVIEW OF THE ZENITH/dbx STEREO TELEVISION TRANSMISSION SYSTEM

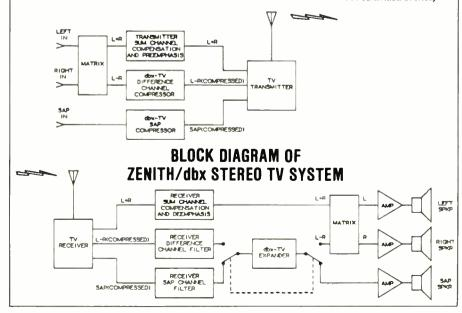
To ensure compatibility with mono receivers, the Zenith multichannel TV-sound system transmits the sum of the left and right stereo signals (L+R) in the spectrum space now occupied by the mono audio signal. The stereo information is encoded by subtracting the left audio signal from the right (L-R) and transmitted it over a subcarrier, which will be received only by new, Stereo TV receivers. While an existing mono set will ignore this subcarrier, a stereo set will use the L-R to reconstruct the original left and right audio signals by adding and subtracting the L+R and L-R signals.

The L-R signal is transmitted via an AM subcarrier located at 31.468 kHz (twice the video horizontal-scanning frequency of 15.734 kHz), superimposed on the present FM audio carrier. (Except for the subcarrier frequency, the system is essentially the same as that used for transmitting stereo FM in the U.S.) However, FM transmission systems like these have a parabolic noise characteristic, which means that they have relatively more noise at higher frequencies. Because the AM subcarrier is at a higher frequency than the L+R signal (the L+R signal contains only frequencies up to 15 kHz, while the modulated subcarrier bandwidth extends from about 17 kHz to 46 kHz), the L-R signal contains much more noise when demodulated, assuming equal modulation levels.

One way to improve this situation is to increase the modulation level of the L-R subcarrier, but this technique is limited by the introduction of interference with too much modulation. In the Zenith system, 6 dB more L-R modulation is allowed than for L+R. The result is that the subcarrier adds approximately 15 dB of noise to stereo reception as compared with mono, even under ideal reception conditions. To make matters worse, when transmission and/or reception conditions are impaired (transmitter ICPM, multipath, etc.,) buzz or hum can be introduced into the audio. This would further degrade the stereo signal-to-noise ratio as compared with mono, if no noise-reduction system was used.

The significance of this added noise can be appreciated by calculating the expected signal-to-noise under typical, less-than-ideal reception conditions. Grade-B reception describes a condition where the picture is somewhat snowy, but still acceptable to most viewers. The mono SNR in this case is about 65 dB, which means that most mono listeners are not bothered by the noise. In stereo, however, the situation is 15 dB worse, for an SNR ratio of 50 dB. (These figures refer to the difference between peak-sinewave-signal levels and unweighted noise floors after 75microsecond deemphasis; without 75microsecond de-emphasis, the SNR is about 43 dB.)

The situation is worse for the Second Audio Program (SAP) channel. Because of the location of the SAP subcarrier, at a frequency of 78.67 kHz, even more noise is introduced because of the FM parabolic noise curve. Owing to the potential for interference at this frequency, the SAP signal modulation level may not be allowed to be as large as that of the L+R signal. The SAP SNR with 75-microsecond de-emphasis is about 33 dB in grade-B reception, and reaches only about 43 dB in grade A.



STEREOTELEVISION

directly on network broadcast, is commercials. A major problem of commercial producers is the "zap" phenomenon — viewers killing the audio on commercials. To combat zapping, it is in the interest of the commercial producer to come up with a product that will grab the audience and hold them, so that they want to watch it for its entertainment value. Stereo audio promises to be a potent tool for doing this, and ABC is not blind to the advantages of stereo audio for commercials.

"Commercials are the bottom line for the broadcaster," Brown explains. "When we say, 'I will deliver X amount of audience,' if 10% of that audience is dumping the commercials, it's a significant drop in what the customer is paying for. We don't sell time; we sell *people*. The customer pays for X number of people viewing his commercial. Stereo will give us an added advantage."

Stereo sound will have a limited effect, however, if quality is not maintained throughout the program distribution process. Stereo is spurring consumer product manufacturers to upgrade the quality of the audio reproduction chain in television receivers, and given that those receivers will be more susceptible to noise (since stereo requires greater sensitivity), the generation loss that network programming encounters in distribution is the subject of much discussion and concern.

By the time a show originating with ABC leaves post-production, for example, the original audio has gone through at least three tape generations. The resulting master videotape is copied (since the master is never aired), and the program is then transmitted to the affiliate stations.

ABC's Studio 55 control room features a Ward-Beck console and Ampex ATR-104 four-track tape machines.





Louis Brown of ABC at the Ward-Beck production console in Studio 55, which features Electro-Voice Sentry 500 monitoring.

The affiliates record the program (usually received via satellite) and integrate it with commercials — a process which takes it through yet another generation. In the case of daytime programming, the program is transmitted to New York, integrated, aired in New York and sent out over satellite, taped again by affiliates, and aired at the proper local time. Noise build-up and signal degradation are, not surprisingly, a continual problem. To solve this one, some advances in the technology of audio recording are required.

"I would really like to see somebody develop an audio system for professional use that would match the quality of Beta Hi-Fi, and perhaps take that same approach," Brown offers. "We're recording on linear [audio] tracks because we've always recorded on linear tracks. Yet, we have this magnificent broadband device sitting there. And the sound of Beta Hi-Fi will just knock your socks off. Its use would solve an immense number of problems, particularly with generation loss.

"People know what good audio sounds like, and they're going to want to hear that off the television. In Stereo TV, the system ought to be able to get over 65 dB signal-to-noise, even at the transmission end. You're going to have to maintain the a 70-dB+ level at least in the mastering process."

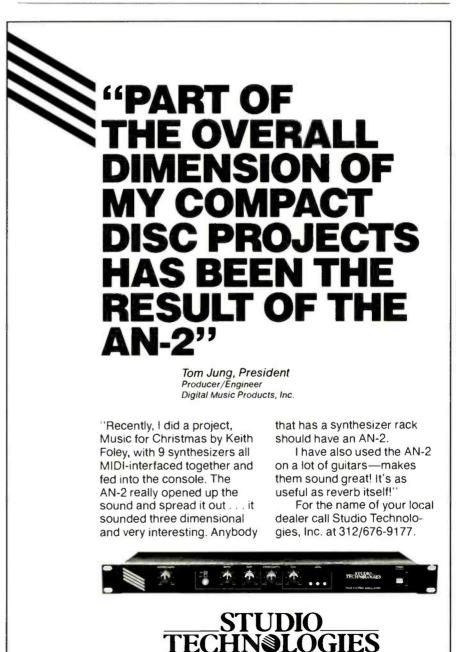
"Stereo is *not* a trivial problem," Brown concludes. "Perhaps it is not quite the problem that [coverting from monochrome to] color was, but it certainly approaches that. The problem of picture degradation doesn't exist anymore. We can artificially enhance the video so that, even after four or five generations, you can test it and tell there is a difference, but sit and look at the picture . . . even with NTSC, we can hold Diff Gain, Diff Phase, and Color Phase right on the money. We've got to build an audio system that will do the same thing."

EFX Systems, Burbank

EFX Systems, a complete audio-forvisual house, handles commercials, film post-production, and video post for broadcast and non-broadcast projects. High audio quality is clearly a priority at EFX: the studio boasts two Studer A-800 24-tracks, an MCI JH-110 half-inch four-track, and a JH-110 two-track. A Cipher Digital (BTX) Softouch synchronizer controls audio and video transports via SMPTE timecode custom software developed at EFX, allowing the unit to work directly in feet and frames, to facilitate sprocketed film post production. The system is capable of locking up to six transports; two more transports can be located via an Adams-Smith Model 605, if necessary.

The console is an AMEK 2500 with 36 inputs and 24 channels of monitoring, expandable to 48 monitor channels. The monitors are custom, triamplified units, designed with Altec Model 604s and JBL Model 2235 subwoofers. A Lexicon 224X digital reverberation unit forms the centerpiece of an extensive collection of effects devices. In short, EFX — like many of the newer post houses R-e/phas visited in recent months resembles a music recording studio.

... continued overleaf -



7250 NORTH CICERO AVENUE • LINCOLNWOOD, ILLINOIS 60646

ZENITH/dbx STEREO TV SYSTEM - continued ...

(Without 75-microsecond de-emphasis, these SNRs are 26 and 36 dB.)

Another factor that must be considered is that the modulation level of the composite signal (L+R audio plus L-R modulated subcarrier) is dependent on the sum of the L+R and L-R signals. Not only must the individual signal levels be limited in order to prevent overmodulation, but the sum of the two must also be limited. If full modulation of the L-R subcarrier is achieved, the L+R signal cannot simultaneously reach its full modulation level. If the noise-reduction system used with the Zenith transmission system reduces the possibility of the L-R subcarrier's reaching full modulation, the L+R signal need not be constrained as much.

Additional Noise Reduction on L-R Channel

The dbx-TV noise-reduction system was designed to assist the Zenith multichannel sound transmission system in delivering a clean, noise-free audio signal into the home. Specifically, the system was designed to:

- Provide significant amounts of noise reduction even in poor reception areas (grade B or worse).
- Preserve input-signal dynamic range without headroom loss or other anomalies.
- Prevent the stereo subcarrier from interferring with overall transmitted power levels (AM-interleave effects).
- Ensure reliable and effective performance even in the face of severe man-made noise and transmission/reception-system impairments.
- Provide this noise reduction at reasonable cost and simplicity.

It was clear that the noise in the Zenith transmission system comes from the subcarriers, and not from the main (L+R) audio channel. Therefore, the system was designed to work only on the L-R and SAP channels, and to transmit the L+R signal without companding. This decision also answered the question of the compander's compatibility with the TV sets now in use: If no changes were made to the mono signal before transmission, and the new subcarriers would not interfere with present receivers, then compatibility would be guaranteed.

Another decision that was made early on in the dbx-TV design program was to use the same compander for both the L-R and SAP channels if at all possible. This would allow TV-receiver manufacturers to produce sets at the lowest possible cost, because a single noise-reduction circuit could be switched between the L-R and SAP channel, as shown in the accompanying system block diagram.

In essence, the newly designed dbx compansion circuits, as with all audio-noisereduction systems, works on the principle of masking by encoding (compressing) the signal in such a way that it will consistently mask the noise of the channel during transmission, and then decoding (expanding) the transmitted signal to recover the original audio. During the decoding process, all the audible noise should be eliminated, which requires that the level of the transmitted audio be high relative to the background noise; and that the spectrum be conducive to masking. The background-noise spectrum of the Zenith stereo subcarrier is white, having a 3 dB per octave rising characteristic, while the SAP subcarrier has a 9 dB per octave rising characteristic. Proper masking of the noise in the presence of signal will therefore take place only if the transmitted-signal spectrum contains substantial HF content, especially in the case of the SAP channel. If the program material itself could be relied upon to have sufficient high frequencies, then the compander would only have to keep amplitude levels high through the transmission channel. Most program material, however, has its dominant energy at low frequencies.

The simplest way to transform such program material into a signal conducive to **masking** is to apply fixed pre-emphasis to the signal before transmission; this is done in present mono TV audio and in FM broadcasting by the use of 75-microsecond pre-emphasis. A pair of fixed pre- and de-emphasis circuits is also used in the dbx-TV system: one essentially the same as 75 microseconds (actually 72.7 microseconds); and the other 390 microseconds, but for which the rising frequency response is curtailed at 30 microseconds. (The frequency-response curve of the complete pre-emphasis has a very steep section between about 2 kHz and 5.5 kHz, which helps dbx-TV overcome the large amounts of noise present in grade-B reception.)

Unfortunately, audio program material is inconsistent in its spectral balance and its level. With fixed pre-emphasis alone, two problems would remain: Some audio signals contain predominantly high frequencies and the pre-emphasis would boost them too much, causing overmodulation; and some audio signals would be too low in level and too lacking in HF to properly mask the channel noise, even with the strong preemphasis used in dbx-TV. In order to help make the audio more consistent in its spectral balance before transmission, dbx-TV uses a second Spectral Companding

STEREO TELEVISION

Commercials account for approximately 15% of EFX Systems' business, with the balance split almost exactly between film and video postproduction sessions. Among other accounts, EFX does *Rock In America* for Picture Music International, and has earned a reputation as one of the top post-production facilities for stereo work.

Given that reputation, and the categories of work done at EFX, owner George Johnson has certainly thought about the creative use of stereo audio in television work.

"Where a character is walking left to right on picture," Johnson maintains, "the sound need not pan with that person. If you have a 25-inch monitor and you see somebody move across the screen, they cover a twofoot distance. If the loudspeakers are six to eight feet apart, the center image is bigger than the monitor!"

The point is well taken. Dialog that follows the singer or narrator could be merely distracting in television, whereas for film (which is a much more controlled and consistent medium, utilizing loudspeakers *behind* the screen), it is an established technique.

However, once such issues settle, television professionals will have the opportunity to develop specific, tailored techniques for stereo mixing, consequently giving ample room for artistry. Creative use of sound effects — to give a feeling of motion, for example — seems a promising possibility. And the stereo production of score and ambient tracks undoubtedly will lend productions a feeling of extra "space."

George Johnson agrees: "Once you can't see past the edge of the screen," he offers, "you can't really see how big a room is, but you can define it with the sound effects. That will be one of the big functions of sound effects now: room definition."

EFX has found the Sony PCM-F1

Production equipment at EFX Systems includes a Sony/MCI JH-114 and Studer A800 multitracks, and a Cipher Digital Softtouch timecode synchronizer system.





EFX Systems' 36-input/24-bus AMEK 2500 console, custom tri-amplified Altec 604 monitor speakers, JBL Model 2235 subwoofers, and Studer A800 remote control.

digital processor to be an excellent tool for sound effects production, and they maintain an entire effects library stored on F1-format videocassettes. This policy not only provides some measure of freedom from the quality problems associated with a quarterinch tape or mag film library, but also affords the ability to print timecoded rolls directly from the sound-effects library without any generation loss.

Johnson is enthusiastic about the impact that stereo is having on the quality of television sound. "When shows are produced in stereo, our clients are already thinking audio. Since quality is more of an issue, they start spending more time on tracks. Dialog matching gets to be more critical. If lines are looped, they'll go back and put ambience on the track, because they're listening more closely."

One common solution to achieving high quality stereo sound for broadcast involves the use of a half-inch audio "follower": a four-track audio tape with audio left and right channels on tracks A and B, a 59.94 Hz or 60 Hz sync resolve signal on track C. and SMPTE timecode (matching that on the video master) on track D. As is well-known by now, the audio quality obtained with this technique far surpasses that of the best one-inch VTRs, since the tape speed is higher, and the tracks wider. MTV is one major programming source that is currently requesting audio recorded in this format, and EFX has been asked by several of its clients to produce four-track followers.

As a supplier to the networks and other broadcast entities, Johnson constantly has to contend with format confusions during the current changeover. "There is a lot of dualformat product being tracked," he notes. "For clients producing shows for feed to a network, we're doing the standard A/B format for whatever category the show falls into — there's a different format for each different category — along with a mono mix,

ZENITH/dbx STEREO TV SYSTEM - continued ...

stage, in which the pre-emphasis adapts its characteristics to suit the amount of HF information present.

When strong high frequencies are present, and overload is most likely, the spectral compressor actually provides deemphasis, thereby reducing the potential for HF overload. The resulting encoded signal is therefore dynamically adjusted to consistently contain a substantial proportion of high frequencies before transmission, providing masking of the channel noise. The range of variation in the frequency-response curves that the spectral compressor can produce is substantial: from +27 dB to -27 dB at 15 kHz. During reception, the spectral expander (in the decoder) will restore the high frequencies to their proper amplitude.


Neither the spectral compander nor the fixed pre-/de-emphasis, however, will help reduce noise when the signal is very low in level, especially if the signal has little HF content. This is where the third stage of dbx-TV becomes important: an HF wideband compander that reduces the dynamic range of input signals by a factor of 2:1.

Another important aspect of the design was to protect against very large transients causing excessive modulation of the transmission system. In a peak-limited medium, such as the Zenith system, the peak excursion of the compressor output is an important parameter to control. This requirement can most easily be met by a clipper or limiter, incorporated into the noise-reduction compressor and set to operate at 100% modulation. (In the system submitted to the EIA for testing, a clipper was used to control peak modulation; in actual practice, this clipper may be very sophisticated —such as the "smart clipper" designs used in the broadcast industry.) By including a clipper of known characteristics within the noise-reduction circuitry, dbx-TV is said to ensure compliance with FCC rules while maintaining transparent compander operation.

Editorial note: The information included in the above sidebar was abstracted, with permission, from an article titled "The dbx-TV System for Multichannel TV Sound," written by Leslie B. Tyler, Mark F. Davis and William A. Allen, of dbx, Inc., and presented at the NAB Convention, Las Vegas, April 1984.

Faster, Easier, Superior

SOUNDMASTER Audio Editing System



SOUNDMASTER offers **computer assisted** audio post production capabilities previously available only to videotape editors!

Highlights

- Four machine control from one color coded keyboard.
- Real time status monitoring of all tape transports at a glance.
- 2500 event edit list memory which can be easily manipulated and stored to disk.
- Unmatched speed, ease of operation and flexibility.

Let **SOUNDMASTER** save you the time, money and frustrations which outdated audio editing systems presently cost you.

SOUNDMASTER is marketed exclusively by:



Amtel Systems, Inc. 400 W. Cummings Park Suite 4750 Woburn, MA 01801 (617) 938-8551 For additional information circle #83


STEREO TELEVISION

and a stereo mix. So, we make three masters: an A/B master, a mono master, and a stereo master. The hardest problem that stereo will raise is trafficking!"


Among his commercial clients, Johnson tells us, there is a lot of interest in stereo. "Those people always jump on trends as quickly as they can; they need an extra sales tool. Stereo is a big one. Places like ours, that can do stereo effects, will have a lot of work. It will be something different that commercial producers can throw at the public." (Some very effective commercials already have been produced in stereo. Notable among these is the recent innovative campaign for the Cheverolet Cavalier automobile: the series of spots exploited complex, layered synthesizer tracks, and was heralded as the first digital stereo commercial.)

We guessed that George Johnson might have some ideas for signal processor manufacturers interested in the new markets that stereo television

STEREO TV FACILITY SPOTLIGHT: KTLA CHANNEL 5 LOS ANGELES The first West Coast Television Station to Broadcast Stereo Audio on a Regular Basis



In KTLA's Master Control, a custom Grass Valle video and audio-follow-video switcher routes program sources to all. Shown above right is a B&B Systems AM-3 Audio Scope for checking at dio levels mono/stereo compatibility.



KTLA chief engineer ira Goldstone in the recently rebuilt central signal routing and termination room, which houses a complex system of mono and stereo DAs designed to provide access to mono, left, right and SAP audio channels throughout the facility.



Edit Suite #1 for preparing stereo air tapes.

KTLA, which began carrying regular stereo broadcasts at the beginning of this year, has adopted a standard auxiliarytrack assignment for the one-inch video tapes used to replay the majority of aired material: track #1 holds discrete leftchannel audio, track #2 right-channel audio, and track #3 the SAP (Second Audio Program, usually a second-language version) — VITC timecode is recorded in the video vertical interval. Current stereo programming comprises between five and 10% of the films broadcast by the station; various Music Videos; the recent *Rose Bowl Parade* from Pasadena (using multiple AKG C34 stereo mikes); several Angels' home baseball games; the *American Video Awards* ceremony; plus the 10 o'clock News and The Love Boat with a Spanish-dialog version carried on the SAP channel.



EFX Systems owner George Johnson (*le/t*) and chief engineer Randy Paul in the facility's AMEK/MCI/Studer-equipped production studio. The pair put a special emphasis on high-quality audio recording and post production for video.

promises to open up. Posing the question, we found our suspicion to be wellfounded. "I'd like to see a localization processor that would allow me to get depth front-to-back, as well as side-toside," Johnson replies. "For stereo television, such a device would be very helpful. The other type of device that would be very useful is a digital reverb specifically designed for room ambience generation. It would be nice to be able to deal with the effect in terms of 'room size,' instead of reverberation time: I'd love to be able to tell the processor that the room has couches in it.

"I'd also like to see a timecodekeyed equalizer. Any signal processor with five or six stored memory functions that could be selected by an external timecode reader would be *extremely* useful. Right now, we have to back up and make an edit for each new setting. If I could load in a series of 16 cuts, and have an equalizer execute them automatically, it would be enormously handy."

The Near Future

The advent of stereo audio for television is now stimulating the industry as a whole to contemplate extensive changes, not only in operational procedures but also in basic philosophies. As the professionals quoted here make clear, a host of farreaching decisions must be made. The next few years will bear watching as the issues of transmission methods, bilingual channels, mixing techniques, and so on come to a head. Perhaps the biggest challenge to broadcasters will be not that of designing appropriate systems, but of learning to think in stereo. For an industry founded on monophonic sound with the primary emphasis on the visual image, this will be no simple task but it promises nonetheless to bear fruit in ways that we may not yet foresee. Certainly, the coming years will be an exciting time for television professionals and viewers alike.



Magical Stereo EFX.

Poof! We've got a little magic box which will dramatically transform your intrinsically mono devicesdigital reverbs, drum machines, and synths—into pseudo-stereo. The Orban 245F Stereo Synthesizer has achieved legendary status due to its perfect stereo imaging with no phase cancellation in mono when the stereo channels are summed. Poof! You can also add extra tracks to your 4, 8, 16, and 24-track machines since the 245F lets you record certain instruments in mono and spread them into compelling stereo when you mix. And on stage, the 245F opens up vast potential for creating stereo effects from mono instruments.

It's not Houdini at work—just clever, patented frequency splitting techniques which have delighted thousands of users over the years. For \$399, you can make a little magic yourself. Contact your local dealer for a demonstration.









70% of Studio applications, for automation, are for pre-programmed muting, the remaining 30% utilising the more powerful memory of fader level.

Now the CM4400 can be linked to a Commodore 64 PC with a suitable communications port via a SMPTE/EBU reader writer. With software loaded onto the '64, by floppy disc,) there is now available:

- 1. Automated muting of over 1000 mutes against SMPTE or EBU time code.
- 2. Automated trip of the 30 internal memories against SMPTE or EBU time code.
- 3. Video syncronisation using SMPTE or EBU to open or shut channels automatically — a later update will be an events controller linked to this.
- 4. Full operation of the CM4400 muting or routing from the REMOTE 64 PC keyboard.

70% of all automation applications available for only 70% of conventional costs!



affordable quality



Dealer list and brochure from: Soundtracs Inc. 745 One Hundred and Ninth Street, Arlington, Texas, 76011. Tel: (817) 469 1600 MCI Music Inc. 745 One Hundred and Ninth Street, Arlington, Texas, 76011. Tel: (817) 469 1600 In Canada: Omni Media Corporation Ltd 9653 Côte de Liesse, Dorval, Québec H9P 1A3 (514) 636 9971

The Directory

Part Two of *R*-e/p's Product Listing of RECORDING, PRODUCTION and LIVE-PERFORMANCE CONSOLES Coming in the August issue: Time-Domain Special Effects Processors.

MITSUBISHI PRO AUDIO GROUP 225 Parkside Drive San Fernando, CA 91340 Phone: (818) 898-2341

The Westar Inputs: 20 and 60. Bus Outs: 24, plus direct on each module. Monitor Selection: In-line, A/B stereo output.

Auxiliary Sends: Eight. EQ Section: Plug-in; four-band, fourfrequency switchable.

Metering: VU, one meter per channel. Automation Capability: Any standard automation.

Frequency Response: 20 Hz to 20 kHz, ±0.5 dB.

Distortion: 0.05% IM at +28 dBm. Signal-to-Noise Ratio: EIN -129 dBm. Selected Standard Features: Choice of three plug-in EQs; choice of four plug-in pre amps; choice of audio or VCA faders; console can be built in any size from eight module increments; field expandable. Price Range: From \$40,00 to \$120,000

*The Superstar Inputs: Up to 96. Bus Outs: 64. Monitor Selection: In-line. Auxiliary Sends: 10. EQ Section: Parametric or single-octave, 10-band.

Metering: Information unavailable at press time.

Automation Capability: As above.

Frequency Response: As above.

Distortion: As above.

Signal-to-Noise Ratio: As above.

Selected Standard Features: Production or custom built; field expandable. Price Range: From \$285,00 for 72-in/64-out configuration

* This listing is for a new product that will be unveiled sometimes within the following months.

> PANASONIC/RAMSA One Panasonic Way Secaucus, NJ 07094 Phone: (201) 348-7470

WR-8112/8118 Inputs: 12 or 18, respectively. Bus Outs: Four. Monitor Selection: 12 or 18, respectively. Auxiliary Sends: Three. EQ Section: Three-band, sweep mid. Metering: LED. Automation Capability: N/A. Frequency Response: Mike: 20 Hz to 20 kHz, ±1 dB. Distortion: 0.03% at 1 kHz, 20 Hz to 20 kHz. Signal-to-Noise Ratio: EIN -128 dB. Selected Standard Features: Recording or sound reinforcement; peak/dip midrange on EQ; phantom power. Price Range: 8112: \$2,500; 8118: \$3,150 WR-8210A

Inputs: 10. Bus Outs: Four on each channel. Monitor Selection: Four on each channel. Auxiliary Sends: Two. EQ Section: Three-band, switchable frequencies. Metering: LED. Automation Capability: N/A. Frequency Response: Mike: 20 Hz to 20 kHz, 24 dB gain; +4 dB at group output. Distortion: 0.03% at 1 kHz. Signal-to-Noise Ratio: EIN -128 dB. Selected Standard Features: Sub-in control; solo; direct outs; insertion points on all channels.

Price Range: \$1,195 WR-\$208/-212/-216 Inputs: Eight, 12, or 16, respectively. Bus Outs: Eight × two; 12 × two; or 16 × two, respectivley.

Monitor Selection: N/A.



Auxiliary Sends: Three. EQ Section: Three-band, sweepable mid. Metering: LED. Automation Capability: N/A. Frequency Response: 20 Hz to 20 kHz, +0.5 dB/-1 dB. Distortion: THD 0.03% at 50 Hz to 15 kHz, 18 dB, with 84 dB gain. Signal-to-Noise Ratio: EIN –128 dB. Selected Standard Features: Two stereo inputs; phono pre-amps and line signals; phantom power; solos on input channels;

semi-modular construction; balanced main output; main post- or pre-switch for main send. Price Range: WR-S208: \$1,295; -212: \$1,795; -216: \$2,095

WR-T812/820 Inputs: 12 or 20, respectively. Bus Outs: Eight. Monitor Selection: All channels. Auxiliary Sends: Four sends in remix. EQ Section: Three-band sweep. Metering: Optional LED or LED/VU combination. Automation Capability: N/A. Frequency Response: 20 Hz to 20 kHz, ±0.5 dB/-0.8 dB. Distortion: THD 0.08% at 20 Hz to 20 kHz, ±18 dB, with 84 dB gain. Signal-to-Noise Ratio: EIN -128 dB. Selected Standard Features: Solo in place; paralleled bus output (for 16-channel on T820); individual tape inputs; phantom power; phase reversal; high-pass filter.



Price Range: WR-T820: \$5,060; -T812: \$4,040 (both without metering)


WR-8616

Inputs: 16. Bus Outs: Mono or stereo, up to 16. Monitor Selection: Four Auxiliary Sends: Two stereo. EQ Section: Three-band sweep. Metering: VU and LED. Automation Capability: N/A. Frequency Response: 20 Hz to 20 kHz, 74 dB gain at trim maximum; plus 4 dB at group output. Signal-to-Noise Ratio: EIN -128 dB. Selected Standard Features: Totally modular construction; balanced inputs and outputs; remote control start/stop; switches for six transports; choice of two group modules.

Price Range: \$9,000

PULSAR LABS 3200 Gilchrist Road Mogadore, OH 44260 Phone: (216) 784-8022

On-Track Series Inputs: 16 to 32, Bus Outs: Eight, Monitor Selection: 32-track, stereo.



Auxiliary Sends: Four. EQ Section: Three-band sweep. Metering: VU. Automation Capability: Semi-automated; VCA controlled. Frequency Response: ±0.5 dB, 20 Hz to 20 kHz. Distortion: Less than 0.01%, 20 Hz to 20 kHz. Signal-to-Noise Ratio: EIN -129 dB. Selected Standard Features: Balanced

The Directory

inputs; fully balanced patchbay; VU meter bridge; P&G faders; leg kit; eight VCA subgroups and eight programmable mutes; 34 stereo/effects send returns; "built to order."

Price Range: \$17,800 to \$27,000

RANE CORP. 6510 216th S.W. Mountlake Terrace, WA 98043 Phone: (206) 774-7309

Model MM 12 Matrix Mixer Inputs: 12. **Bus Outs: Six.** Monitor Selection: N/A. Auxiliary Sends: Six. EQ Section: Three-way input × 12; twoband parametric output × six. Metering: LED overload inputs and outputs. Automation Capability: N/A. Frequency Response: 20 Hz to 20 kHz, +0/-3 dB. Signal-to-Noise Ratio: N/A. Distortion: Less than 0.03% at 4 dBm, EIN -120 dBm Selected Standard Features: Built-in mike splitters; input submixing; input/output cue system; input/output send/receive loops; expand inputs; rack mountable. Price: \$1,399

Model SM 26 Splitter/Mixer Inputs: Eight. **Bus Outs: Six.** Monitor Selection: Two outputs. Auxiliary Sends: Six. EQ Section: N/A. Metering: N/A. Automation Capability: N/A. Frequency Response: 10 Hz to 20 kHz, +0/-3 dB. Distortion: Less than 0.009% at 4 dBm, EIN -120 dBm. Signal-to-Noise Ratio: Better than -90 dB at unity gain. Selected Standard Features: Stereo inputs; stereo outputs; six mix/pan controls; 12 dB gain; expand outputs; auto balanced/unbalanced/floating inputs/outputs; single rack space. Price: \$329

DOL

ROLAND CORP. 7200 Dominion Circle Los Angeles, CA 90040 Phone: (213) 685-5141

Models BX 800/SPM-120 Inputs: Eight. Bus Outs: L/R; pre L/R, line L/R, respectively. Monitor Selection: N/A. Auxiliary Sends: One. EQ Section: Treble, bass, pan for L and R. Metering: LED L/R; peak indicators LED. Automation Capability: N/A. Frequency Response: 20 Hz to 40 kHz; N/A for SPM 120. Distortion: N/A. Signal-to-Noise Ratio: N/A. Selected Standard Features: Stereo mixer; color coded controls; individual effectsend controls; individual EQ for each channel.



Price Range: BX 800: \$360; SPM-120: \$675 PA 150/150C and 250/250C Inputs: Eight. **Bus Outs: N/A** Monitor Selection: L and R. Auxiliary Sends: One. EQ Section: Nine-band × two. Metering: LED × two overload indicators. Automation Capability: N/A. Frequency Response: N/A. Distortion: N/A. Signal-to-Noise Ratio: N/A. Selected Standard Features: 150/150C: Stereo powered mixer; 75 watts per side at 4 ohms; 150C has XLR outputs; 250/250C: Powered mixer; 125 watts per side at 4 ohms; 250C has XLR outputs. Price Range: 150/150C: \$1,095; 250/250C: \$1,295.

ROSS SYSTEM 1316 East Lancaster Fort Worth, TX 76102 Phone: (817) 336-5114

SMC 803

Inputs: Eight. Bus Outs: Two × one. Monitor Selection: Yes. Auxiliary Sends: One. EQ Section: Three-band. Metering: FLD. Frequency Response: 20 Hz to 20 kHz. Automation Capability: N/A. Distortion: 0.1%. Signal-to-Noise Ratio: Better than -80 dB. Selected Standard Features: Two- to eightband EQ; built-in reverb; phantom power; patchbay. Price Range: \$699.95 PC 4100CP/5100/6130/8300/8500/-12 Inputs: Four, five, six, eight, eight, or 12, respectively. Bus Outs: 4100, 5100, 6130: one; 8500: two; 8300: two × one; -12: two. Monitor Selection: Available on the 6130, 8300, 8500, and -12. Auxiliary Sends: One. EQ Section: 4100 and 5100: two-band; 6130, 8300, 8500, and -12: three-band. Metering: 8300: FLD; 8500 and -12: LED; others: N/A. Frequency Response: 20 Hz to 20 kHz. Automation Capability: N/A. Distortion: 0.1%; 8500 and -12: 0.02%. Signal-to-Noise Ratio: Better than -80 dB; 8300 -90 dB. Selected Standard Features: Various options on all consoles include: built-in cassette player; built-in reverb; patching; and phantom power.

Price Range: 4100: \$449.95; 5100: \$350; 6130: \$529; 8300: \$1,199.95; 8500: \$799.95; -12: \$999.95.

SOLID STATE LOGIC Chruchfields, Stonesfield Oxford OX72PQ, England Phone: 01144-99389-8282

SSL 4000 Series Master Studio System Inputs: 32 to 64 I/O modules in groups of eight.

Bus Outs: 32 groups plus direct out from each channel; four mix buses.

Monitor Selection: In-line.

Auxiliary Sends: One stereo, four mono, each with individual on/off and pre/post. EQ Section: Four-band parametric, ±15 dB gain in each band, switchable shelf/peak on HF and LF, continuously variable "Q" on HMF and LMF.

Metering: VU, PPM, or SSL plasma display with peak hold, switchable VU/Peak scales and stereo one-third octave spectrum analysis.

Automation Capability: Dual floppy SSL



Studio Computer requires one track for SMPTE/EBU timecode; also reads tach and bi-phase; provides dynamic mix automation with join insert and track selective mix auto assembly. Total Recall option store all I/O module pot and switch settings within 0.25 dB accuracy. Programmable EQ option provides two channels of fully parametric, EQ dynamically programmable EQ and stereo panning. Master Transport Selector option allows instant changeover between any three machines. Integral Synchronizer option extends machine control to five transports with search-to-cue by tach pulse, tiimecode, foot/frames or key words with complete list management. Events Controller option provides up to 32 multi-repeatable contact closures.

Frequency Response: "The company will supply detailed test condition and specifications upon request."


Distortion: As above.

Signal-to-Noise Ratio: As above.

Selected Standard Features: Patch-free audio subgrouping and eight dedicated VCA control group faders with solo and mute functions; full feature compressorlimiter/expander/gate; built-in multitrack electronics remotes in each 1/O; pushbutton signal processor routing; extensive patch bay. Stereo modules available with dynamics section; three-band parametric EQ; image width; balance and pan controls; manual and fader activated remote start controls for carts and turntables; AFL and PFL.

Price Range: \$32-channel: \$105k; with SSL Studio Computer: 130k; with Total Recall: \$150k.

..... tried, trusted, TRIDENT



The Series 80B is a 32 input, 24 group/monitor console, and the Series 70 is a 28 input, 16 group 24 monitor console. Both desks are fitted with a fully professional patchbay, 4 echo returns with EQ, and have the facility to use the monitor section as further inputs on remix.

Everything Audio Southern California (818) 995-4175 Leo's Professional Audio || Northern California || (415) 652- 1553 ||

RMS Sound Northwest (503) 239-0352

Ear Pro Audio Arizona (602) 267-0600 Your limit isn't 32 inputs, Trident's engineers will design you an individual 56 input console at a price which will impress your bank manager.

So don't mince words - say Trident.

Comcast Indiana (317) 849-7050

> Audio Techniques New York City (212) 586-5989

Southwest Prc Audio Texas (512) 443-4567 Trackside Engineering Southeast (404) 436-3024



TRIDENT U.S.A. INC. 308 Stanley Avenue, Los Angeles, CA, 90036 Tel: (213) 933-7555 See Us at AES in booth number 341-343



The Directory

SL 5000 Series Audio Production System Inputs: The console architecture employs modular mainframe elements fitted with 40mm × 150mm Eurocard "cassettes" housing all active electronics. Mainframes are available in lengths accepting from 12 to 64 input channels in blocks of four, and in depths accepting faders plus three, four, five, or six cassettes. Various master electronics configurations are available. More that 100 mainframe sizes are available as standard.



Bus Outs: Live production and edit suite versions are fitted with stereo program outputs and up to 12 additional stereo mix busses, configurable as either four or eight stereo audio subgroups, plus four or eight independent main outputs. All input channels provide an additional direct output with gain control. Post-production and multitrack version may be fitted with additional 24 group outputs for multitrack recording and pre-delays.

Monitor Selection: In-line or separate monitor sections.

Auxiliary Sends: Either two or 10 sends may be fitted. The last eight sends may be switched in pairs to provide up to four stereo sends with level and pan. All sends have pre/post switching and are switchable foldback or PA configurations.

EQ Section: Mono channels may be fitted with four-band parametrics, ±15 dB gain in each band, switchable shelf/peak on HF and LF, switchable "Q" on HMF and LMF. Stereo channels may be fitted with threeband stereo parametrics with similiar switching.

Metering: SSL backlit LCD displays with switchable VU/peak scales. Standard VU and PPM metering to all international broadcast standards available on main outputs.

Automation Capability: SSL Instant Reset Computer provides 48 stores of complete console switching network for instantaneous reset to user defined setups; optional micro-floppy drive provides unlimited instant reset storage; systems equipped with dual floppy drive SSL Studio Computer provide complete Instant Reset List Management as well as all other standard SSL computer features. (See listing for SL 4000 and SL 6000 E Series systems.)

Frequency Response: See above listing. Distortion: As above.

Signal-to-Noise Ratio: As above.

Selected Standard Features: The initial release includes 50 Eurocard cassettes, all with fully electronic switching and Total Recall interface. Live, post-production and

multitrack configurations are available with stereo and mono channels with or without EQ and full dynamics control. A system of horizontal and vertical audio, control and data busses allows the user to specify almost unlimited panel layout variations while maintaining full central control and computer network integrity. Price Range: N/A

SL 6000 Series Video System

Inputs: 32 to 64 I/O modules in groups of eight.

Bus Outs: 32 groups plus direct out from each channel; eight mix buses, configured as three stereo pairs folding down to a stereo program mix.

Monitor Selection: In-line.

Auxiliary Sends: One stereo, four mono, each with individual on/off and pre/post. EQ Section: Four-band parametric, ±15 dB gain in each band, switchable shelf/peak on HF and LF, continuously variable "Q" on HMF and LMF.

Metering: VU, PPM, or SSL plasma display with peak hold, switchable VU/Peak scales and stereo one-third octave spectrum analysis.

Automation Capability: Dual floppy SSL Studio Computer, Total Recall, Programmable EQ, Master Transport Selector, Integral Synchronizer, Events Controller — see SL 4000.

Frequency Response: As above. Distortion: As above.

Signal-to-Noise Ratio: As above.



Selected Standard Features: Substantially similar to SL 4000 console with patchfree audio subgrouping; eight dedicated VCA control group faders with solo and mute functions; full feature compressor/limiter/expander/gate; built-in multitrack electronics remotes in each I/O; pushbutton signal processor routing; extensive patchbay. Stereo modules available with dynamics section; three-band parametric EQ; image width; balance and pan controls; manual and fader activated remote. Price Range: 32-channel: \$116k; with SSL Studio Computer: 141k; with Total Recall: \$161k.

SONY CORPORATION Sony Drive Park Ridge, NJ 07656 Phone: (201) 930-7006

MCI JH-600

Inputs: 18 to 52. Bus Outs: 16 to 24. Monitor Selection: 18 to 52 in-line design. Auxiliary Sends: Two stereo pairs, one mono pair. EQ Section: Three-bandwidth-type, optional variable Q, semi-parametric with sweepable mid-band Q.

Metering: VU or 100 segment bargraph. Automation Capability: Optional JH-50 automation.

Frequency Response: 20 Hz to 18 kHz. Distortion: Less than 0.05% SMPTE IM 3 dB below clipping.

Signal-to-Noise Ratio: JH-636 typical, onechannel assigned. Better than -82 dBv reference 775 dB.

Selected Standard Features: Full function communications system module and monitor standard; five echo returns (none automated).

Price Range: \$24,000 to \$100,000

MX-P3000 Inputs: 20 to 36.

Bus Outs: 24. Monitor Selection: In-line design.



Auxiliary Sends: Six. EQ Section: Four-band. Metering: VU or PPM. Automation Capability: Hard-disk storage, frame accurate. Frequency Response: N/A. Distortion: Mike pre-amp: 0 dBm, +20 out, 0.002%. Signal-to-Noise Ratio: Mike pre-amp: -28 dBu. Selected Standard Features: Five-modular plug-in EQ; four modular plug-in mike pre-amps; VCAs; two stage peak indicators; variable high-pass, fixed low-pass filters; phantom power.

Price Range: \$40,800 to \$85,000

SOUNDCRAFT ELECTRONICS 1517 20th Street Santa Monica, CA 90404 Phone: (213) 453-4591

Series 200 Inputs: Eight, 16, and 24. Bus Outs: Four. Monitor Selection: Eight monitor returns. Auxiliary Sends: Four. EQ Section: Four-band fixed frequency. Metering: VU. Automation Capability: N/A. Frequency Response: At 20 Hz, -1 dB; at 1 kHz, 0 dB. Distortion: THD 0.015%. Signal-to-Noise Ratio: -90 dB. Selected Standard Features: N/A. Price Range: \$1,195 to \$4,500.

Series 400B

Inputs: Six, 24, and 32. Bus Outs: Four. Monitor Selection: Eight monitor returns. Auxiliary Sends: Four. EQ Section: Four-band, semi-parametric. Metering: VU. Automation Capability: N/A. Frequency Response: At 20 Hz, -1 dB; at 1 kHz, 0 dB; 20 kHz, -1 dB. Distortion: 0.015% THD. Signal-to-Noise Ratio: -90 dB. Selected Standard Features: N/A. Price Range: \$4,995 to \$8,495.

Series 500 Inputs: 16, 24, and 32. Bus Outs: Eight. Monitor Selection: Eight monitor returns.



Auxiliary Sends: Six. EQ Section: Four-band. Metering: VU. Automation Capability: N/A. Frequency Response: At 20 Hz, -0.5%; at 20 kHz, -1 dB. Distortion: Not to exceed at 1 kHz, 0.005%; at 10 kHz, 0.015%. Signal-to-Noise Ratio: -90 dB. Selected Standard Features: N/A. Price Range: \$6,250 to \$9,950.

Series 600 Inputs: 16, 24, and 32. Bus Outs: Eight. Monitor Selection: 16 monitor returns. Auxiliary Sends: Six. EQ Section: Four-band. Metering: LED bargraph. Automation Capability: N/A. Frequency Response: At 20 Hz, -0.5%; at 20 kHz, -1 dB. Distortion: Not to exceed at 1 kHz, 0.005%; at 10 kHz, 0.015%. Signal-to-Noise Ratio: -90 dB. Selected Standard Features: N/A. Price Range: \$6,950 to \$10,950

Series 800B Inputs: 16, 24, 32, and 40. Bus Outs: Eight. Monitor Selection: Available stage monitor. Auxiliary Sends: Eight. EQ Section: Semi-parametric, three-band. Metering: VU. Automation Capability: N/A. Frequency Response: At 20 Hz, -1.5 dB; at 1 kHz, 0 dB; at 20 kHz, -0.5 dB Distortion: Not to exceed at 40 Hz 0.01%: at 1 kHz, 0.01%; at 18 kHz, 0.05%. Signal-to-Noise Ratio: -90 dB. Selected Standard Features: N/A. Price Range: \$12,950 to \$22,500.

Series 1600 Inputs: 16, 24, and 32. Bus Outs: Eight. Monitor Selection: 24-track monitoring. Auxiliary Sends: Eight. EQ Section: Four-band. Metering: VU. Automation Capability: N/A. Frequency Response: At 20 Hz, -2 dB; at 1 kHz, 0 dB; at 20 kHz, -0.5 dB Distortion: Not to exceed at 40 Hz, 0.01%; at 1 kHz, 0.01%; at 18 kHz, 0.05%. Signal-to-Noise Ratio: -90 dB. Selected Standard Features: Producer series console available with patchbay. Price Range: \$12,950 to \$22,500. Series 2400 Inputs: 28. Bus Outs: 24. Monitor Selection: 24 equalized returns. Auxiliary Sends: Six. EQ Section: Four-band, semi-parametric. Metering: VU or LED option. Automation Capability: Tape or disk based. Frequency Response: At 20 Hz, -0.8 dB; at 1 kHz, 0 dB; at 20 kHz, -0.2 dB. Distortion: 0.015% THD. Signal-to-Noise Ratio: -90 dB. Selected Standard Features: LED bargraph and spectrum analyzer. Price Range: \$25,000 to \$40,000.

Model TS-24 Inputs: 24, 32, 40, and 48. Bus Outs:N/A. Monitor Selection: Effects return module available.



Auxiliary Sends: Six. EQ Section: Four-band, parametric. Metering: Bargraph. Automation Capability: Tape or disk based. Frequency Response: At 20 Hz, -0.8 dB; at 20 kHz, -0.2 dB Distortion: 0.015% THD. Signal-to-Noise Ratio: -90 dB. Selected Standard Features: N/A Price Range: \$43,000 to \$75,000.

> SOUNDTRACS U.S. Distributor: MCI/Intertek, Inc. 745 109th Street Arlington, TX 76011 Phone: (817) 469-1600

CM-4400 Inputs: One to 40+. Bus Outs: Two to 12. Monitor Selection: Four to 24.



Auxiliary Sends: Six. EQ Section: Four-band. Metering: 18 to 26. Automation Capability: Digital routing system. Frequency Response: 25 Hz to 25 kHz, -2 dBm into 50 ohms. Distortion: 0.015% IM and THD. Signal-to-Noise Ratio: 28 inputs with 16 monitors: -78 dBm reference 0 = 0.775 mV. Selected Standard Features: Two mid-

ATTENTION MCI 600 OWNERS:

Your mic-inputs will sound much better with the MPC-600 Mic-preamp card!

990 DISCRETE OP-AMP: Faster, quieter, more powerful and better sounding than the stock 5534. Performance that monolithic op-amps can't approach. The 990 is the best op-amp.

JENSEN JE-16-B MIC-INPUT TRANSFORMER: Better than transformerless because it eliminates input capacitors that degrade sound quality. Ultra-low distortion, ultra-high linearity and signal levels. If you thought transformers were a compromise, you haven't heard the JE-16-B! It significantly outperforms all other transformers.

SERVO CONTROL OF DC OFFSET ELIMINATES CAPACITORS: Coupling and gain-pot capacitors are eliminated along with their signal degradation, resulting in much better sound.



THE HARDY CO. 🗆 P.O. BOX AA631 🗆 EVANSTON, IL 60204 USA

The Directory

band paramteric EQ; discrete mike preamp; inputs electronically-balanced. Price Range: \$9,000 to \$30,000

M-Series

Inputs: 24 to 32. Bus Outs: Eight. Monitor Selection: Eight. Auxiliary Sends: 10. EQ Section: Four-band, plus high-pass filter. Metering: L/R, solo, busses, and auxiliaries.



Automation Capability: N/A. Frequency Response: 25 Hz to 25 kHz, -2 dBm.

Distortion: 0.015% IM and THD. Signal-to-Noise Ratio: 24-in plus eight returns: -70 dBm at unity gain. Selected Standard Features: Six auxiliary sends plus four matrixes; four-band EQ; separate meter solo; eight returns. Price Range: \$8,900 to \$10,950.

8-16 Series Inputs: 16 to 24. Bus Outs:Eight. Monitor Selection: 16. Auxiliary Sends: Three. EO Section: Three-band. Metering: 18. Automation Capability: N/A. Frequency Response: 20 Hz to 20 kHz, -2 dBm Distortion: 1 kHz at 4 dBm is less than 0.015% Signal-to-Noise Ratio: 16 plus 10 monitors plus two returns: -74 dBm. Selected Standard Features: 16-track monitoring, phantom power, eight extra returns on remix with EQ. Price Range: \$5,900 to \$7,900. **S-Series** Inputs: 16 to 24.

Bus Outs: Four. Monitor Selection: N/A. Auxiliary Sends: Three. EQ Section: Three-band. Metering: Available. Automation Capability: N/A. Frequency Response: 20 Hz to 20 kHz, -2 dBm. Distortion: 1 kHz at +18 dBm, 0.02%. Signal-to-Noise Ratio: At unity gain -74 dBm. Selected Standard Features: Mid-band sweep EQ, flight case; PEM, talkback to auxiliary three; eight tape returns. Price Range: \$2,995 to \$3,995.

Monitor Inputs: 16 to 24. Bus Outs: Six. Monitor Selection: N/A. Auxiliary Sends: N/A.




SONEX CONTROLS SOUND.

With its patented anechoic foam wedge, SONEX absorbs and diffuses unwanted sound in your studio. And it can effectively replace traditional acoustic materials at a fraction of the cost. SONEX blends with almost any pro audio decor and looks clean, sharp, professional. Check into this attractive alternative for sound control. Call or write us for all the facts and prices.

SONEX is manufactured by Illbruck and distributed exclusively to the pro sound industry by Alpha Audio.



Richmond, Virginia 23220 (804) 358-3852 Acoustic Products for the Audio Industry



EQ Section: Three-band. Metering: Six LED. Automation Capability: N/A. Frequency Response: 20 Hz to 20 kHz, -2 dBm. Distortion: At 1 kHz, 0.015%; at 10 kHz 0.02%. Signal-to-Noise Ratio: N/A. Selected Standard Features: XLR and multipin inputs; XLR outputs; built-in mike split; EQ on each send; flight case. Price Range: \$3,495 to \$5,495.

Omni Series

Inputs: 10/16/24. Bus Outs: Four. Monitor Selection: N/A. Auxiliary Sends: Three. EQ Section: Three-band. Metering: LED. Automation Capability: N/A.



Frequency Response: 20 Hz to 20 kHz, -2 dBm.

Distortion: At 1 kHz, 0.015%; at 10 kHz, 0.03%.

Signal-to-Noise Ratio: -70 dBm inputs open at unity gain.

Selected Standard Features: Mike/line switch; insert points; three auxiliary sends; studio or flight case versions; multipin inputs; multipin console link. Price Range: \$3,395 to \$5,795.

> SOUND WORKSHOP, INC. 1324 Motor Parkway Hauppauge, NY 11782 Phone: (516) 582-6210

> > Series 34

Inputs: 24 to 50. Bus Outs: 24. Monitor Selection: In-line. Auxiliary Sends: Six to one, four mono.



EQ Section: Four-band sweep. Metering: Mechanical VU or optional 40segment hi-resolution. Automation Capability: ARMS console computer available.

Frequency Response: 20 Hz to 20 kHz, +0/-0.25 dB.

Distortion: THD/IM less than 0.03% typical. Signal-to-Noise Ratio: Better than -82 dB. Selected Standard Features: Totally transformerless; active balanced electronics; unitized/welded steel mainframe; integral patchbay.

Price Range: \$24,900 to \$61,500

Series 30

Inputs: 12 to 32.

Bus Outs: Eight to 24. Monitor Selection: Three-band sweep.

Auxiliary Sends: Four to one stereo, two mono.

EQ Section: Three-band sweep.

Metering: Mechanical VU or optional 40segment hi-resolution.

Automation Capability: ARMS console computer available.

Frequency Response: 20 Hz to 20 kHz, +0/-0.25 dB.

Distortion: THD/IM less than 0.03% typical. Signal-to-Noise Ratio: Better than -82 dB. Selected Standard Features: Totally transformerless; active balanced electronics; unitized/welded steel mainframe; integral patchbay.

Price Range: \$13,100 to \$25,000

Logex 8

Inputs: 12 or 20. Bus Outs: Eight to 16.

Monitor Selection: Three-band, mid-band sweep. Auxiliary Sends: Two. EQ Section: N/A. Metering: Seven-segment LED on each

1/0.

Automation Capability: N/A. Frequency Response: 20 Hz to 20 kHz, +0/-0.5 dB.

Distortion: THD/IM less than 0.05% typical. Signal-to-Noise Ratio: Better than -80 dB. Selected Standard Features: Totally transformerless; active balanced electronics; unitized/welded steel mainframe; integral patchbay.

Price Range: 12-in: \$4,250; 20-in: \$7,185.

SPECK ELECTRONICS 12455 Brandford Street Suite #2 Arleta, CA 91331 Phone: (818) 897-4188

SPECKMIX MkII

Inputs: 16. Bus Outs: Eight. Monitor Selection: 16 track.



Auxiliary Sends: Two. EQ Section: Three-band, quasi-parametric. Metering: VU type. Automation Capability: N/A. Frequency Response: Mike to buss out 15 Hz to 20 kHz; line to program feed 18 Hz to 140 Hz.

Distortion: Less than 0.05%, +4 dBv. Signal-to-Noise Ratio: Line in to PGM feed better than -80 dBv. Selected Standard Features: Dual line feed select per input for electronic musical instruments or digitial drums. Price Range: \$4,875

SPECTRA SONICS 3750 Airport Road Ogden, UT 84405 Phone: (801) 392-7531

Model 1100

Inputs: Six. Bus Outs: One. Monitor Selection: One, variable gain. Auxiliary Sends: One monitor. EQ Section: High and low frequency ± 15 dB. Metering: One. Automation Capability: No. Frequency Response: 20 Hz to 20 kHz, +0.75Distortion: 0.01% typical, THD 1 kHz to +18 dB. Signal-to-Noise Ratio: -80 dB minimum line input. Selected Standard Features: N/A. Price Range: \$815 to \$910. Model 1024B

Model 1024B Inputs: Modular to 24. Bus Outs: Modular to 24. Monitor Selection: Mono two-, four-,

Why do Jensen Transformers have Clearer Midrange and Top End?

The high frequency rolloff of a Jensen Transformer is optimized, by computer analysis, to fit the Bessel Low Pass Filter response. This means minimum overshoot and ringing and flat group delay for best time alignment of all spectral components of the musical waveform.

In other words, the harmonics arrive at the same time as the fundamental frequency.

The result is a clear midrange and top end without the harsh, edgy sound which has been one of the most objectionable sonic complaints about transformers.

There's no "midrange smear."

Only Jensen has this benefit of hi-tech computer optimization.

Visitors by appointment only. Closed Fridays. 10735 BURBANK BOULEVARD • NORTH HOLLYWOOD, CA 91601 • (213) 876-0054

1 65 29	193 257 32 385 449 512
	PTH POINT
- OTH	
JE-11P-1	
Σ	
4	
5	14,4 TOTAL 11 TY
S	TEP WAVEFORM
	-+ .2
1	
-	
	JE-11P-1
	OTHER
	GROUP DELAY
601 • (213) 876-0059	FACOLENCY (Hz)

The Directory

eight-, 24-track switchable.

Auxiliary Sends: Four echo, four monitor, three cue, and four pan.

EQ Section: 15 frequency, three-band shelving.

Metering: 24 VU.

Automation Capability: Automation ready. Frequency Response: 20 Hz to 20 kHz, ±0.2 dB.

Distortion: Less than 0.01% at +18 dBm, (1 kHz) THD.

Signal-to-Noise Ratio: Better than -87 dB below +4 dBm output for a +4 dBm input. Selected Standard Features: Complete patchbay; built-in signal generator; choice of finish; tape remotes.

Price Range: \$28,750 to \$42,005

Model 1026

Inputs: Modular to 26. Bus Outs: Modular to 26.

Monitor Selection: Mono two-, four-, eight-, 24-track switchable.

Auxiliary Sends: Four echo, four monitor, three cue, and four pan.

EQ Section: 15 frequency, three-band shelving.

Metering: 26 VU.

Automation Capability: Automation ready. Frequency Response: 20 Hz to 20 kHz, ±0.2 dB.

Distortion: Less than 0.01% at +18 dBm, (1 kHz) THD.

Signal-to-Noise Ratio: Better than -87 dB below +4 dBm output for a +4 dBm input. Selected Standard Features: Complete patchbay; built-in signal generator; choice of finish; tape remotes.

Price Range: \$41,260 to \$51,750

Model 1032

Inputs: Modular to 32. Bus Outs: Modular to 32.

Monitor Selection: Mono two-, four-, eight-, 24-track switchable.

Auxiliary Sends: Four echo, four monitor, three cue, and four pan.

EQ Section: 15 frequency, three-band shelving.

Metering: 32 VU.

Automation Capability: Automation ready. Frequency Response: 20 Hz to 20 kHz, ±0.2 dB.

Distortion: Less than 0.01% at +18 dBm, (1 kHz) THD.

Signal-to-Noise Ratio: Better than -87 dB below +4 dBm output for a +4 dBm input. Selected Standard Features: Complete patchbay; built-in signal generator; choice of finish; tape remotes. Price Range: \$64,215 to \$74,710

STUDER REVOX AMERICA, INC. 1425 Elm Hill Pike Nashville, TN 37201 Phone: (615) 254-5651

900 Series Inputs: 12 and 56. Bus Outs: Two to 24. Monitor Selection: Three options, including own EQ. Auxiliary Sends: Four. EQ Section: Three- or four-band parametric.

Metering: Moving coil or bargraph, PPM or VU.

Automation Capability: VCA fader option for automation.

Frequency Response: +0.5/-1 dB, 20 Hz to 20 kHz.



Distortion: 0.1% maximum, 31.5 Hz to 16 kHz at 10 dBm. Signal-to-Noise Ratio: -100 dB. Selected Standard Features: Fully modular design for custom configurability; wide range of mono and stereo modules; 10 metering options; compressor/limiter.

Price Range: From \$30,500 169/269 Series Inputs: Eight to 17. Bus Outs:One to four. Monitor Selection: N/A. Auxiliary Sends: Two. EQ Section: Shelving/peak/high-pass. Metering: VU or PPM. Automation Capability: N/A. Frequency Response: +0.5/-1 dB, 20 Hz to 20 kHz. Distortion: 0.1% maximum at 1 kHz, +6 dBu input and output. Signal-to-Noise Ratio: -86 dB. Selected Standard Features: Portable; AC/DC power supply; phantom power; test oscillator; detachable tilt meter panel; limiter on master; module options. Price Range: \$9,950 to \$17,800.

STUDIOMASTER U.S Distributor:

International Music Company 1316 East Lancaster Fort Worth, TX 76102 Phone: (817) 336-5114

Models 16 × 4 × 2/16 × 8 × 2/16 × 16 × 2 Inputs: 16. Bus Outs: Four × two, eight × two, and 16 × two, respectively. Monitor Selection: One send/stereo. Auxiliary Sends: Two. EQ Section: Semi-parametric mids/lowsfixed hi. Metering: LED. Automation Capability: N/A. Frequency Response: 20 Hz to 20 kHz, ±0.5 dB. Distortion: 0.015%. Signal-to-Noise Ratio: -90 dB. Selected Standard Features: Independent buss assigns; three-band output EQ; channel patching; three foldbacks. Price Range: 16 × 4 × 2: \$2,200; 16 × 8 × 2: N/A; 16 × 16 × 2: \$4,200. Model 6 × 2 × 1 Inputs: Six.

Bus Outs: Two × one.

Monitor Selection: One send. Auxiliary Sends: One. EQ Section: Three-band. Metering: LED. Automation Capability: N/A. Frequency Response: 20 Hz to 20 kHz, ±0.5 dB. Distortion: 0.015%. Signal-to-Noise Ratio: -90 dB. Selected Standard Features: Channel patching; rack-mount ears; independent subgroup effect returns. Price Range: \$629

8 × 2/12 × 2 Inputs: Eight/12, respectively. Bus Outs: Two. Monitor Selection: Yes. Auxiliary Sends: One. EQ Section: Three-band. Metering: LED. Frequency Response: 20 Hz to 20 kHz. Automation Capability: N/A. Distortion: 0.015%. Signal-to-Noise Ratio: Greater than -85 dB. Selected Standard Features: Channel patching; headphone level; effects bussing; phantom power; rack mount bracket. Price Range: 12 × 2: \$599.95; 12 × 2: \$799.95.

Model 8 × 4 Inputs: Eight. Bus Outs: Four. Monitor Selection: One. Auxiliary Sends: One. EQ Section: Semi-parametric. Metering: LED. Automation Capability: N/A. Frequency Response: 15 Hz to 20 kHz, -1.5 dB. Distortion: 0.015%. Signal-to-Noise Ratio: -85 dB. Selected Standard Features: Independent buss assigns; solo; headphone level; channel patch.

Price Range: \$1,299.95 Model 12 × 2C Inputs: 12. Bus Outs: Two. Monitor Selection: One send/stereo. Auxiliary Sends: Two. EQ Section: Semi-parametric mids/lows fixed hi. Metering: LED. Automation Capability: N/A. Frequency Response: 15 Hz to 20 kHz, ±0.5 dB. Distortion: 0.015%. Signal-to-Noise Ratio: -90 dB.

Signal-to-Noise Ratio: -90 dB. Selected Standard Features: Independent buss assigns; solo; headphone level; channel patch; three foldbacks. Price Range: \$1,549.95

TANGENT 8206 North Dreamy Draw Phoenix, AZ 85020 Phone: (602) 997-4308

Models PHX-8/-20/-32 Inputs: Eight, 20, and 32, respectively. Bus Outs: Eight. Monitor Selection: 16, 40, and 64, respectively. Auxiliary Sends: Six. EQ Section: Four-band sweep mids. Metering: LED. Automation Capability: N/A.

R-e/p 128 🗆 June 1985

Frequency Response: ±0.5 dB, 20 Hz to 20 kHz. Distortion: Less than 0.05%.

Signal-to-Noise Ratio: EIN –127 dBv. Selected Standard Features: Respective configurations regarding multitrack monitoring and mixdown capabilities. Price Range: PHX-80: \$2,800; PHX-20: \$4,450; PHX-32: \$6,400

Models SX-8/-12/-16/-24 Inputs: Eight, 12, 16, or 24, respectively. Bus Outs: Two. Monitor Selection: Eight × one; 12 × one; 16 × one; and 24 × one, respectively. Auxiliary Sends: Three. EQ Section: Three-band. Metering: -8 and -12: VU; -16 and -24: LED. Automation Capability: N/A. Frequency Response: ±0.5 dB, 20 Hz to 20 kHz. Distortion: Less than 0.05%, 20 Hz to 20 kHz. Signal-to-Noise Ratio: EIN -127 dBv. Selected Standard Features: Gain, peak LED; separate monitor, effects, and reverb


sends; 48-volt phantom power. Price Range: SX-8: \$1,150; SX-12: \$1,300; SX-16: \$1,600; SX-24: \$2,500

Models PC-8/-12/-16 Inputs: Eight, 12, and 16 respectively. Bus Outs: Two. Monitor Selection: Eight × one; 12 × one; 16 × one; and 24 × one, respectively.



Auxiliary Sends: Two. EQ Section: Three-band sweep. Metering: VU. Automation Capability: N/A. Frequency Response: ±0.5 dB, 20 Hz to 20 kHz. Distortion: Less than 0.05%. Signal-to-Noise Ratio: EIN -127 dB. Selected Standard Features: Rack mount; solo; 48-volt phantom power; two-built-in amps; monitor, reverb, and effects sends. Price Range: PC-8: \$1,600; PC-12: \$2,000; PC-16: \$2,400

Model PCM-8 Inputs: Eight. Bus Outs: Five.



Monitor Selection: Eight × five. Auxiliary Sends: Reverb send. EQ Section: Three-band, mid-sweep. Metering: Four VU. Automation Capability: N/A. Frequency Response: ±0.5 dB, 20 Hz to 20 kHz. Distortion: Less than 0.05%. Signal-to-Noise Ratio: EIN -127 dB.

Selected Standard Features: Powered monitor mixer with four built-in amplifiers; solo; built-in mike splitter. Price Range: \$2,000

Sidecar Inputs: Eight. Bus Outs: Eight. Monitor Selection: Eight. Auxiliary Sends: Two stereo sends, one mono EQ Section: N/A. Metering: N/A. Automation Capability: N/A. Frequency Response: ±0.5 dB, 20 Hz to 20 kHz. Distortion: Less than 0.05%. Signal-to-Noise Ratio: EIN -127 dB. Selected Standard Features: Built-in talkback mike and oscillator; stereo control room send; stereo cue send; "converts any stereo or four-buss reinforcement mixer into a recording system." Price Range: \$590

> TASCAM 7733 Telegraph Road Montebello, CA 90640 Phone: (213) 726-0303

M-106 Inputs: Six. Bus Outs: Four. Monitor Selection: Two-channel, stereomono out, plus phonos. Auxiliary Sends: Two. EQ Section: Two-bands, fixed. Metering: Two, VU plus peak LED, switchable.



Automation Capability: N/A. Frequency Response: 20 Hz to 30 kHz, ±1 dB, any mike or line to bus. Distortion: Line to program 0.01%. Signal-to-Noise Ratio: Line to program -89 dB; EIN is -132 dB. Selected Standard Features: Auxiliary #1 can be accessed direct by line input; phono pre-amps on channels #3 through #6; jumper connection for pre/post fader auxiliary send; insert on each input and

bus; small compact size. Price Range: \$595.

Model 308

Inputs: Eight. Bus Outs: Four program, one stereo, one mono. Monitor Selection: Eight × two. Auxiliary Sends: Three.

Your Recordings Can Only Sound as Good as the Cables Used to Record Them



Introducing Prolink ^w High Performance Studio Cables by Monster Cable.[®]

Many people in the recording business used to think that cables were just cables. And in fact, many of us still do.

A Sound of their Own. Many engineers have found that the opposite is true. They are discovering that ordinary cables have "a sound of their own" and distort music recording and reproduction in ways that we were never even aware of. Critical areas such as clarity, depth of bass response, quickness

For your free brochure please call or write Paul Stubble bine, Professional Products Division Manager. of transients, and the "naturalness" and "presence" of voices and instruments, are all lost through conventional cables.

A Monster New Technology in Cable Design. Monster Cable has shown music *listeners* worldwide that the sound of their playback systems could be significantly improved simply by changing their cables to the Monster. Now you can obtain an improvement in the sound of both recording and playback that will sur-

Monster Cable® Products. Inc. 101 Townsend, San Francisco CA 94107 415 777 1355 Telex: 470584 MCSYUI prise the most critical and skeptical of engineers, simply by switching from your current connecting cables to Prolink by Monster Cable.

Come Hear the Monster. We invite you to hear our entire line of microphone, speaker, and studio hookup cables. Put them through your most critical listening and durability testing. You'll discover just how good your recordings can

really sound.

MMSTERLOGLE

additional information circle #89 For

The Directory

EQ Section: Three-band, two sweep, hi fixed.

Metering: Four, VU plus peak LED for bus; two VU plus peak LED for auxiliaries. Automation Capability: N/A.

Frequency Response: 20 Hz to 30 kHz, ±1

dB any input to any output. Distortion: 0.025% nominal level, 20 Hz to 20 kHz.

Signal-to-Noise Ratio: Eight mike to bus, -62 dB eight line to program, -82 A weighted.

Selected Standard Features: Channel mute; PFL and AFL; EQ defeat; line inputs can be paralleled on each channel; full balanced +4 dBm level in and out; dedicated stereo plus mono busses. Price Range: \$1,695

Model 312

Inputs: 12. Bus Outs: Four program, one stereo, one mono.

Monitor Selection: Eight × two.

Auxiliary Sends: Five.

EQ Section: Three-band, two sweep, hi fixed.

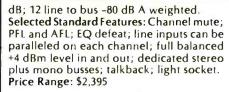
Metering: Four, VU plus peak LED for bus; two VU plus peak LED for auxiliaries.

Automation Capability: N/A. Frequency Response: 20 Hz to 30 kHz, ±1

dB any input to any output. Distortion: 0.025% nominal level, 20 Hz to

20 kHz.

Signal-to-Noise Ratio: 12 mike to bus, -58



Model 320

Inputs: 20. Bus Outs: Four program, one stereo, one mono.

Monitor Selection: Eight × two. Auxiliary Sends: Five.



EQ Section: Three-bands, two sweep, hi fixed.

Metering: Four, VU plus peak LED for bus; two VU plus peak LED for auxiliaries. Automation Capability: N/A.

Frequency Response: 20 Hz to 30 kHz, ±1 dB any input to any output.

Distortion: 0.025% nominal level, 20 Hz to 20 kHz.

Signal-to-Noise Ratio: 20 mike to program -55 dB; 20 line to program -75 dB A



weighted.

Selected Standard Features: Channel mute; PFL and AFL; EQ defeat; line inputs can be paralleled on each channel; full balanced +4 dBm level in and out; dedicated stereo plus mono busses; talkback; light socket. Price Range: \$3,395

M-512

Inputs: Two. Bus Outs: Eight. Monitor Selection: Eight × two. Auxiliary Sends: Four. EQ Section: Three-band sweep. Metering: Eight, VU plus peak LED for bus; four are switchable to auxiliary input. Automation Capability: N/A. Frequency Response: 20 Hz to 30 kHz, ±1 dB any input to any output. Distortion: 0.025% nominal level, 0.06% IMD.

Signal-to-Noise Ratio: 12 mike to bus: -58 dB; eight line to bus: -80 dB A weighted.



Selected Standard Features: Fully balanced +4/8 XLR on inputs plus busses; stereo solo; talkback; mutes for EQ; auxiliary and channel in; test tones oscillator; phantom power.

Price Range: \$3,495.

M-520

Inputs: 20. Bus Outs: Eight. Monitor Selection: 16 × two. Auxiliary Sends: Four. EQ Section: Three-band sweep. Metering: 12 VU plus peak LED, eight bus, four auxiliary Automation Capability: N/A. Frequency Response: 20 Hz to 30 kHz, ±1 dB line to bus out. Distortion: 0.025% nominal level, 0.06% IMD Signal-to-Noise Ratio: 16 line to bus -75 dB; 20 mike to bus -55 dB A weighted. Selected Standard Features: Fully balanced +4/8 XLR on inputs plus busses; stereo solo; talkback; mutes for EQ; auxiliary and channel in; test tones oscillator; phantom power. Price Range: \$5,495. TOA ELECTRONICS, INC. **480 Carlton Street**

S. San Francisco, CA 99080 Phone: (415) 588-2538

MCX-106 Inputs: Six. Bus Outs: Two: main and monitor.

Monitor Selection: N/A. Auxiliary Sends: N/A. EQ Section: Nine-band graphic. Metering: Bar graph. Automation Capability: N/A. Frequency Response: -3 dB, 30 Hz to 20 kHz (high two input trim at 0 position). Distortion: Less than 0.05% +4 dBm at 1 kHz. Signal-to-Noise Ratio: N/A. Selected Standard Features: Self-powered; 300 watts RMS at 2 ohms; features built-in cassette with dbx noise reduction. Price Range: \$1,199. MX-104 Inputs: Four. Bus Outs: Two: main and monitor. Monitor Selection: Independent stage monitor mix Auxiliary Sends: N/A. EQ Section: Two-band graphic. Metering: N/A. Automation Capability: N/A. Frequency Response: +0/-3 dB, 50 Hz to 20 kHz (input level at 5 position). Distortion: Less than 0.05% +4 dBm at 1 **kHz** Signal-to-Noise Ratio: N/A. Selected Standard Features: Built-in power amp; 150 watts RMS at 4 ohms. Price Range: \$429.

MX-106R

Inputs: Six. Bus Outs: Two: main and moniror. Monitor Selection: N/A. Auxiliary Sends: N/A. EQ Section: Nine-band graphic.

Metering: Bargraph. Automation Capability: N/A. Frequency Response: -3 dB, 30 Hz to 20 kHz (high 2 input trim at 0 position). Distortion: Typically below 0.05%. Signal-to-Noise Ratio: N/A. Selected Standard Features: Self-powered, 300 watts RMS at 2 ohms. Price Range: N/A.

D-4 and D-4E Inputs: 10 (with D-4E; D-4 alone: 4 × 2 × 1). Bus Outs: N/A. Monitor Selection: N/A. Auxiliary Sends: Three. EQ Section: Two-band. Metering: Bargraph. Automation Capability: N/A. Frequency Response: N/A. Distortion: N/A Signal-to-Noise Ratio: N/A. Selected Standard Features: First generation MIDI-capable. Price Range: \$400 to \$500

> TRIDENT U.S.A., INC. 308 North Stanley Avenue, Los Angeles, CA 90036 Phone: (213) 933-7555

> > Model 75

Inputs: 28. Bus Outs: 24. Monitor Selection: 24. Auxiliary Sends: Eight. EQ Section: Five-band. Metering: VU.

Automation Capability: Optimix automation

Frequency Response: N/A. Distortion: THD better than 0.05% at 1 kHz. Signal-to-Noise Ratio: -75 dBu, 20 Hz to 20 kHz.

Selected Standard Features: 24 group, electronically balanced mike and line inputs; auto mute RTC; three-band EQ on monitor with sweepable mid. Price Range: \$25,800

Series 65

Inputs: 16 to 40. Bus Outs: Stereo out. Monitor Selection: Eight to 16. Auxiliary Sends: Eight. EQ Section: Four-band sweepable mid. Metering: VU. Automation Capability: Automation ready. Frequency Response: N/A. Distortion: 0.05% at 1 kHz, +20 dBu. Signal-to-Noise Ratio: At 20 Hz to 20 kHz, -75 dBu Selected Standard Features: Channel and auto mute: stereo solo; monitor EQ; phase revers; on mike and line inputs. Price Range: \$6,800 to \$14,500

Series 80/80B

Inputs: 32. Bus Outs: 24. Monitor Selection: 24. Auxiliary Sends: Five. EQ Section: Five-band sweep. Metering: VU or PPM. Automation Capability: N/A. Frequency Response: Line: -0.2 dB, 20 Hz to 20 kHz.

> Carrier WX 1600

CARMIN CARD

City State

1.0 RP62

Carvin

MX1688 Recording Mixer

16 x 8 x 2 with control room mixing

The Carvin MX1688 recording console offers the pro-fessional quality features and signal performance you've grown to expect from Carvin! Use of the finest components and professional audio design enable the MX1688 to interface with any pro-fessional tape deck. For additional imfo on this console and Carvin's complete product line send \$1 to Carvin Dent product line send \$1 to Carvin, Dept. RP62, 1155 Industrial Ave., Escon-dido, CA 92025. A similar 16 x 4 x 2 MX1644 mixer is available for \$1995.

- Recording Features Eight Track Studio Control Center Input/Output Channel Organization Independent 8 Into 2sMonitor Mixer Four Auxiliary Busses w/ Pre/Post Three Band Parametric EQ w/ Defeat Switch Mute and Solo on all Irput and Output Channels Two Effects Returns w/ Pan and Solo Talkback w/ Built-in Mic and Monitor Dimming Peak Warning Indicators w/Peak Stretching Patch Points on all Channels Microphone Phantom Power Cue and Effects Sends from Output Channels Alternate Metering of Cue and Two-Track Quick Tape Playback Through Monitors Independent Mic and Line Preamps Studio Feed w/ Source Selection Totally Modular Internal Construction Input Noise of -127 dBv. THD less than .05% 20 dB headroom at All Stages P.A. Features Eicht Concensul Sola and Mute
- P.A. Features
- Eight Sub-Groups w/ Solo and Mute Channels Assignable to L & R Stereo Ourput Four Independent Mon.tor Mixes Available Headphone Monitoring of Main or Monitor 11 Step Gain Controls for Easy Set-up Ualkback Monitors

\$2995 + 49 Frt. **Product Information** Free 800-854-2235 Calif 800-542-6070

MX1688

For additional information circle #91

New Stiller

The Directory

Distortion: Line: 0.01% at +20 dBv. 40 Hz. Signal-to-Noise Ratio: Typical -80 dBm at 20 Hz to 20 kHz.

Selected Standard Features: EQ on monitors; solo; auto mute; 80 mike patching; aluminum frame construction for expandable modular construction; "any module to any place.

Price Range: Series 80: \$45,800 to \$70,000; Series 80B: \$36,000 to \$45,000

Model TSM

Inputs: 32. Bus Outs: 24. Monitor Selection: 24. Auxiliary Sends: Six. EQ Section: Five-band sweep. Metering: VU. Automation Capability: N/A. Frequency Response: +0.5 dB, 20 Hz to 20 kHz.

Distortion: Line: 0.01% at +20 dBm, 40 Hz. Signal-to-Noise Ratio: -75 dBm A weighted. Selected Standard Features: Individual modular construction; separate EQ on each section; fully expandable. Price Range: \$88,000 to \$102,000

WHEATSTONE BROADCAST GROUP **5** Collins Road Bethany, CT 05611 Phone: (203) 393-0887

Model SP-5 Inputs: Eight to 40. Bus Outs: Four buss mono, eight buss mono, and four buss stereo. Monitor Selection: N/A. Auxiliary Sends: Four. EQ Section: Three band, and three-band sweep.



Metering: Busses, masters, sends, and solos.

Automation Capability: N/A. Frequency Response: Line: ±0.5 dB, 20 Hz to 20 kHz; mike: ±0.5 dB, 30 Hz to 20 kHz. Distortion: Line: less than 0.003%, 20 Hz to 20 kHz at +18 dBm; mike: less than 0.005%, 20 Hz to 20 kHz at +18 dBm.

Signal-to-Noise Ratio: Line: -90 dB below +4 dBm; mike: EIN -129 dB.

Selected Standard Features: Totally modular; selection of dual stereo line; input module; mono mike/line input; dual mono line-input; stereo and mono groups; control module with studio and control room controls, communications and oscillator.

Price Range: \$8,100 to \$31,300.

YAMAHA INTERNATIONAL, CORP. 6600 Orangethorpe Buena Park, CA 90620 Phone: (714) 522-9011

PM 180

Inputs: Six. **Bus Outs: Two** Monitor Selection: N/A. Auxiliary Sends: N/A. EQ Section: Two-band. Metering: Two VU Automation Capability: N/A. Frequency Response: +0.5/-3 dB, 20 Hz to 20 kHz. Distortion: Less than 0.3% THD. Signal-to-Noise Ratio: -123 dBm, EIN -69 output. Selected Standard Features: Transformer balanced XLR inputs; rack mountable; headphone jack with volume. Price Range: \$725 MC1204/1604/2404 Inputs: 12 or 16/24, respectively. Bus Outs: Six. Monitor Selection: Two. Auxiliary Sends: Two.

EQ Section: Three-band. Metering: Six peak VU/10 peak VU. Automation Capability: N/A. Frequency Response: 20 Hz to 20 kHz. Distortion: Less than 0.1% THD. Signal-to-Noise Ratio: -128 dBm EIN, -95 residual noise output. Selected Standard Features: Modular balanced; electronically balanced XLR inputs;

phantom power. Price Range: 1204: \$2,095; 1604: \$2,695; 2404: \$3,795

RM602/804 Inputs: Six/eight, respectively. Bus Outs: Four. Monitor Selection: 602 has one channel. Auxiliary Sends: One. EQ Section: 602: Two-band; 804: threeband. Metering: 602: stereo peak level; 804: six peak level; peak VU. Automation Capability: N/A. Frequency Response: 20 Hz to 20 kHz.



Distortion: Less than 0.05%. Signal-to-Noise Ratio: EIN -122 dB. Selected Standard Features: Phono inputs; live signal/tape switching; 804 includes inserts for each channel; XLR and RCA inputs.

Price Range: 602: \$395; 804: \$1,195

MC1608/2408 Inputs: 16/24.

Bus Outs: Eight. Monitor Selection: N/A. Auxiliary Sends: Two. EO Section: 602: Three-band. Metering: Six/10 peak VU. Automation Capability: N/A. Frequency Response: 20 Hz to 20 kHz. Distortion: Less than 0.05%. Signal-to-Noise Ratio: EIN -128 dB; -95 dB residual noise.



Selected Standard Features: Electronically balanced XLR inputs; modular construction; phantom power. Price Range: 1608: \$2,895; 2408: \$3,995

MQ Series

Inputs: Eight, 12, and 16. Bus Outs: Four. Monitor Selection: One-channel. Auxiliary Sends: Two. EQ Section: 602: Four-band graphic. Metering: Two peak-level. Automation Capability: N/A. Frequency Response: +1/-3 dB, 20 Hz to 20 kH₇ Distortion: Less than 0.5%. Signal-to-Noise Ratio: EIN -126 dB. Selected Standard Features: Two sets of inputs, built-in power supply. Price Range: 802: \$1,295; 1202: \$1,595; 1602: \$1,895

RM1608/2408

Inputs: 16/24. Bus Outs: Eight. Monitor Selection: Two echo sends. Auxiliary Sends: Two. EQ Section: 602: Three-band parametric. Metering: 12 peak reading. Automation Capability: N/A. Frequency Response: 20 Hz to 20 kHz. Distortion: Less than 0.1%. Signal-to-Noise Ratio: EIN -128 dB. Selected Standard Features: Talkback with microphone. Price Range: 1608: \$6,600; 2408: \$9,900. EMX150/200/300 Inputs: Six, eight, or 12 respectively. **Bus Outs: Four.** Monitor Selection: Two-channel. Auxiliary Sends: Three. EQ Section: 602: Three-band graphic. Metering: Two VU/four VU. Automation Capability: N/A. Frequency Response: +1/-3 dB, 20 Hz to 20 kHz. Distortion: Less than 0.5%. Signal-to-Noise Ratio: EIN -126 dB. Selected Standard Features: 150: 150 watts per channel; power amp; built-in analog delay. 200/300: 250 watts per channel; power amp; built-in delay. Price Range: 150: \$1,195; 200: \$1,595; 300: \$1,995


M406/508/512/916 Inputs: Six/eight/12/16, respectively. Bus Outs: Six/four(508 and 512)/eight. Monitor Selection: 508 and 512: one channel; 916: two-channel. Auxiliary Sends: One; 916 has two echo. EQ Section: Three-band; 916 N/A. Metering: Two VU; five VU on 916. Automation Capability: N/A. Frequeyncy Response: +1/-3 dB, 20 Hz to 20 kHz

Distortion: Less than 0.5%. Signal-to-Noise Ratio: EIN -127 dB, -95 residual noise.



Selected Standard Features: Various features include phantom power; XLR connectors; effects and subgroups. Price Range: 406: \$995; 508: \$1,650; 512: \$2,300; 916: \$5,700

M1516A/1524/1532 Inputs: Six, 24, or 32, respectively. Bus Outs: 12. Monitor Selection: Two. Auxiliary Sends: Two. EQ Section: Four-band, selectable frequency range.



Metering: Eight/10/24 VU. Automation Capability: N/A Frequency Response: -3 dB, 20 Hz to 20 kHz. Distortion: Less than 0.5%. Signal-to-Noise Ratio: EIN -128 dB, -95 residual noise. Selected Standard Features: Modluar construction; pre and post switching on sends; four effects/returns; mixing matrix. Price Range: 1516A: \$11,000; 1524: 16,500; 1532: 19,800 PM2000 Inputs: 24 or 32. Bus Outs: 16. Monitor Selection: Four channel. Auxiliary Sends: Two echo. EQ Section: Four-band, selectable frequency range. Metering: 12 VU. Automation Capability: N/A.

Frequency Response: -3 dB, 20 Hz to 20 kHz.

Distortion: Less than 0.5%.

Signal-to-Noise Ratio: EIN -128 dB, at +19 output.

Selected Standard Features: Modluar construction; 14× eight mixing matrix; remote power supply; transformer isolated XLR inputs.

Price Range: 2000-24: \$29,500; 2000-32: \$34,500

PSCHOEPS

Get the Iron Out! SCHOEPS gets the transformer out of the microphone.

Contact —

- AUS Klarion Enterprises Pty Ltd., P.O.Box 379, South Melbourne, Victoria, 3205, Tel. (03) 613801
- Studer Revox Wien Ges. m.b.H., Ludwiggasse 4, 1180 Wien, Tel. (0222) 47.33.09 Α
- Heynen B.V., Bedrijfsstraat 2, 3500 Hasselt 2, Tel., 011-210006 в Centelec Equipamentos e Sistemas Eletrônicos Ltda., 22440 Rio de Janeiro/R.J., Tel. (021) 287-6198
- BB
- CDN Studer Revox Canada Ltd., 14 Banigan Drive, Toronto, Ontario, M4H 1E9, Tel., 416-423-2831
- Lounamaa Electronics Oy. Uimarinpolku 27 A. 00330 Helsinki 33. Tel. 90-488566 SF
- Societe d'Exploitation du Groupe ELNO. 18-20. rue du Val Notre-Dame, 95100 Argenteuil. Tel. 992.29.73 F Audio Consultants Co., Ltd., 58 Pak Tai Street, Tokwawan, Kowloon, Hong Kong B.C.C., Tel., 3-7125251 нк
- Kolinor Ltd., 18 Ha'arba'a Street, Tel-Aviv, Tel. 03 263298 IL
- Imai & Company Ltd., 1-6 Tomihisacho, Shinjuku Tokyo, Tel., (03) 357-0401
- Heynen B.V., P.O.Box 10, 6590 AA Gennep, Tel., 08851-1956 NL
- N Siv Ing. Benum A/S. Boks 2493. Solli. Oslo 2, Tel. (02)442255
- Roje Telecomunicazioni S.p.A. Via Sant' Anatalone 15, 20147 Milano. Tel. 415.41.41/2/3
- G.E.R. Av E.U.A., 51 5" Dto. 1700 Lisboa, Tel 884021
- Singleton Productions, Via Augusta, 59, Desp. 804 Edif, Mercurio, Barcelona-6, Tel. 2377060 Ε
- Natab. Nordisk Audio Teknik AB. P.O.BOX 6016. 55006 Jonkoping. Tel. 036-140680 s
- PAJAC Jaques Zeller. Morges 12. 1111 Echichens. Tel. 021 72 24 21 CH
- Scenic Sounds Equipment Ltd., Unit 2, Comtech, William road, London NW 1, Tel., 01-3871262 GB
- USA Posthorn Recordings, 142 West 26th Street, 10th Floor, New York City, NY, 10001, Tel. (212) 242-3737

Schalltechnik Dr.-Ing. Schoeps GmbH,

Postbox 410970 D-7500 Karlsruhe, Telex 7826902, Tel. (0721) 42016/42011

IN-USE OPERATIONAL ASSESSMENT

he Yamaha REV-1 Digital Reverb comprises two sections: the rack-mount mono-in/stereoout processor and the RCR-1 remote control unit. Front panel adjustments on the processor comprise input-level controls; headphone monitor jack and level adjust of a 16-LED input level display; RT60 and Early Reflection time displays; memory-select display and keyboard; and various Function and Memory select buttons. On the rear panel are the XLR input and output jacks; remote-control and RS232C computer interface (plus a REM-Comp select switch); a BNC connector for external word-clock input (plus INT/EXT selection); and a third switch that selects between analog and optional 16-bit digital input. Although basic functions can be controlled from the processor's front panel, there is little doubt that the RCR-1 remote opens up a whole new world of capabilities.

At first glance, the remote controllayout looks quite complex, with about 90 controls and displays. After a little study, however, the unit reveals itself to be laid out simply, consisting of four basic sections that control the reverberation quality, early reflection, reverb delays, and memory functions.

While the main processor contains 90 memories - 30 in ROM and 60 in RAM — nine more are stored in the remote's own internal RAM - a useful feature that allows favorite setups to be carried from studio to studio. The first 30 permanent memories are labelled as Large Hall, Vocal Plate, Percussion Plate, and so on. In addition, the ROM presets include special effects such as Stereo Echo, Stereo Flange, Tremelo, Chorusing, and Constant-density plates. All of these presets can be moved over into the unit's RAM memory, modified, and then stored.

With the exception of the keypad, which is used for entering data, literally every button and knob on the remote is provided with some sort of self-illuminated indicator. Controls are provided for adjusting delay time, levels, and low, mid-high and highfrequency RT60, as well as center frequencies for the low- and mid-high reverb times.

Early Reflections are controlled via an on/off switch and an individual level control, which allows the user to adjust the proportion between early reflections and reverb. Also provided is a "Liveness" control (Dead to Live in eight steps); an Early-Reflection



YAMAHA REV-1 DIGITAL REVERB

Reviewed by Bobby Nathan

Number control (eight different echotime patterns); and a Room-Size control (small to large in eight steps). These functions basically deal with the amount, length of time and loudness of early reflections - up to 40 all totally independent from the reverb pattern. A separate control sets the amount of time required for the reverberation to begin - in effect, an initial delay before you actually hear reverberation - and variable from zero to 600 milliseconds. It's even possible to set up some early reflection, followed by a moment of silence, and then have reverberation pattern take over.

Also featured on the remote is a level indicator for input (direct) and output levels, four switched high-pass (50, 100, 200, and 400 Hz) and lowpass (4, 6, 8, and 10 kHz) filters, and a backlit Liquid Crystal Display window. The LCD provides graphic displays of reverberation time, filter and crossover points, early reflection levels, room adjustment size, reverberation mode, time ratio, reverb waveform, and a list of the 30 ROM presets.

Operator Convenience

After about five minutes of working with this unit, I found it incredibly hard to get lost since the LCD provides you some visual feedback of the parameters being adjusted. Changing the various parameters is basically a snap; there's even a function on the early reflection and reverberation mode called "Auto" that provides an average of what the unit's computer "thinks" the relationships between parameters should be as you adjust perhaps one of them.

The software program is straightforward — a regular keypad with the ability to change numbers up or down, and enter them into displays. Storing a new sound is also simple: just modify a preset; call up an unused memory; press Store; and it's stored. Recalling it is just as simple: input the memory location; press Recall; and it's there.

The Display section to the left of the remote's panel provides control over the selection of one of eight different display modes:

• Waveform (W/F) — which allows

It's like holding an isolation booth in your hand!

(A)aud

Compared to older microphone designs, the ATM63 is far better at rejecting sounds from the sides and rear. Even with a stage full of monitors and amplifier stacks. And as you get farther from unwanted sound, the ATM63 advantage sharply increases when compared to the others.

Only the vocal comes through loud and clear, making both monitor and house mixes cleaner and far more controllable. With the punch and clarity that is the very definition of a great vocal microphone. But the ATM63 works for more than vocals. Around a drum kit, for instance, the ATM63 provides outstanding bleed-through rejection to greatly reduce troublesome phase cancellation. Both musicians and engineers have more freedom...and more control.

If your "old reliable" microphones have reached their limit, reach for the new ATM63 from Audio-Technica. It's a far better sound value... for just a little more.

Learn all the facts from your nearby Audio-Technica sound specialist today.



YAMAHA REV-1

you, through a graphic representation, to analyze the relationship between the direct sound, the early reflection, and the subsequent reverberation decay pattern;

• Filter and Crossover (F/C) — the high and lowpass filter frequencies and crossover points;

• Reverb Time (R/T) — a display of the reverb times for the four bands of frequencies (low, mid-low, mid-high, and high);

• Reverb Time Ratio (Ratio) — a simplified display showing reverberation time characteristics of the four frequencies bands;

• Early Reflection Mode (E/R) — this display enables you to view the composition of early reflections, room-size change and the E/R mode under selection.

There are three controls included in the Early Reflection affecting what is

observed on this display: room size control ($\frac{1}{8}$ to 8), the E/R Number control (1 to 40), and Liveness control (1 to 8).

• Reverb Mode (REV) — depress this key and the LCD provides a graphic representation of the reverb sound density;

• Preset Title (P/S) — depress this key and the memory numbers and titles of the corresponding data assigned to presets #1 through #4 is displayed; depress it again and it shows the titles for presets #5 through #8;

• *Memory Title (M)* — when pressed, this key shows all the presets Yamaha has supplied.

In addition, a pair of 16-segment LED meters are provided for input and output level monitoring, plus HPF and LPF frequency select switch, and an R/T display showing the primary reverberation time ranging from 0.1 to 99.9 seconds in increments of 0.1 seconds for the mid-low frequency RT60 centered at 1 kHz. The

USER COMMENTS: Hands-On Experience with the REV-1

Engineer Frank Heller: Of the 30 factory-provided presets, the first 18 are various forms of reverb settings, and have titles such as Large Hall, Percussions, etc. The last 12 are effects presets, and include Phasing, FLanging, Echo, Chorus, Tremelo, and Constant-Density Plates. Unlike the reverb and echo settings, for which you can modify most parameters, these little gems are a "take-it or leave-it" situation.

Calling up an effect like "Chorus A" provides you with a very pleasant sounding chorus, but not the ability to modify the modulation amount, frequency or feedback, as found on most stand-alone chorus units. The same is true for the other special effects, with the exception of the Echo and Constant-Density plates.

Upon first encountering this quirk, I figured that Yamaha felt that if you bought the REV-1, you were buying it for the reverberation facilities and, since as most studios usually have those other kinds of effects boxes, the special effects were just an added bonus. But, upon practical application of the unit, I found the lack of these control parameters disappointing.

In most cases, this unit will wind up hard-wired into a console's effect send-return chain, and thus become an instant "turn-it-on/hear-it" device. (Being able to quickly pull up an effect for a producer can work wonders in pressured situations! The ability to refine this form of instant gratification to everybody's satisfaction is always a plus in my book.)

I hope that Yamaha will provide a software update to correct what I consider a shortcoming in an already excellent digital reverb unit.

Chris Lord-Alge: In mixing and recording applications, I've found that the realism of ambience created is only natural with a few of the REV-1's presets, and that it takes a little work by editing and saving your own version of the initial presets parameters. In a quality comparison, the unit's top-end response is still a little "shifty" and electronic sounding (unnatural) but, by picking the resolution of the E/R Mode (1 to 8), natural ambience can be obtained. For example: with a lead vocal, solo the vocal track and start changing the E/R Mode and level, and then listen to it with the rest of the track in. You will find that there is a lot more control over the tone and delay than you're used to with other units.

It appears Yamaha realized that, since reverb is so complicated to begin with, when recreating it digitally, having a lot of edit parameters becomes the only way to create natural rooms and chambers.

The REV-1 is a standard piece of outboard gear in my mix room, especially for vocals and percussion.

Engineer Michael Finlayson: I think the Yamaha REV-1 is a great sounding unit. From long, smoothly decaying halls with a very natural sound, to a wide variety of effects — including Reverb Decay mode — this unit can sound as real or as unreal as you'd like.

Direct Sound Level control is located at the bottom of this panel and controls the amount of direct signal mixed with early reflected and subsequent reverberation.

After you've modified a sound's early reflections, you can now move to the Reverberation section of the remote control, which is responsible for setting actual reverb time and quality after the first initial reflections. Located at the top of this section are the Reverb Mode settings (REV. MODE) — eight keys that are responsible for setting the diffusion characteristics of the reverb, and are labelled internally:

- 1) Super High Density (SDH);
- High Density/High Initial Diffusion (HD/LID);
- High Density/Low Initial Diffusion (HD/LID);
- 4) Medium Density (MD);
- 5) Medium Low Density (MLD);
- 6) Low Density (LD);
- 7) Super Low Density (SLD); and
- 8) Equally Spaced Diffusion (ESD).


Again pressing the "Edit" button at the right will enable you to make your chosen selection.

Below these eight mode keys are three knobs with respective LED indicators above them labelled High, Mid-high, and Low that allow you to adjust through the different reverb times. For the High RT60, there is a range of 11 settings from -5 to +5times the Low-Mid (1 kHz) reverb time; for the Mid-High RT60 the range is from 0.2 to 1.2 seconds times the Low-Mid reverb time, in 0.1-second steps; for the Low RT60 the range is from 0.4 to 2.4 seconds times the Low-Mid reverb time, in increments of 0.2 seconds.

To the left of the RT60 selection knobs are two sets of three keys. The first set, labelled 4K, 2K, and 1K, selects the crossover point between the Mid-High and Low-Mid RT60 ranges; the other set chooses a crossover point of 500, 250, or 125 Hz between the Low-Mid and Low RT60 ranges.

Next down this panel is a threedigit LED labelled REV DELAY 2 (D2), which displays the time difference between the initial direct sound, and the reverberation to follow. Delay time can be set in 1-millisecond steps from zero to 0.6 seconds.

Two Auto keys — REV. DELAY and REV. LEVEL — set the respective parameters to standard preset values. A Reverberation On key allows this part of the reverb chain to be turned on and off while the Reverb Level Indicator and Reverberation



"We're Committed To Building A Quality Product That Really Works..." "We're Committed To Being Number One."

Patrick Quilter Vice President/Engineering, QSC Audio. Barry Andrews President. QSC Audio.

compact and reliable, and which delivers unmatched audio performance. The diligent research that went into our Series Three paid extra dividends in the development of our economical Series One amplifiers. Both series feature our patented Output AveragingTM short circuit protection, dual isolated power supplies, calibrated gain controls, premium components throughout, and complete rear panel connection facilities that include balanced XLR and 1/4" jacks, octal sockets for active and passive input modules and a full selection

of output connectors. Our dedication to design excellence goes hand-in-hand with our commitment to providing fullservice support on all our products. When you put it all together. QSC amplifiers reflect the commitment to leadership, service and design innovation that has guided us since



we were established in 1968. For more information contact: QSC Audio Products. 1926 Placentia Avenue, Costa Mesa, CA 92627,

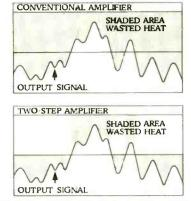
(714) 645-2540.



For additional information circle #94

Commitment runs deep at QSC. We're dedicated to continually improving our products and our company. For us, building a better product and backing it up with top-notch customer support is the key to success. It's as simple as that. The QSC linear output circuit is one outcome

OSC



of our commitment to design excellence. Its three-stage signal path optimizes the sonic advantages of traditional push-pull amplifier circuits. By combining a multiple level DC power supply with conventional power transformers and rectifiers, we've improved on previous efforts at increasing heat efficiency-anticipating the benefits of "Class D" and "smart power supply" amplifiers, without relying on unproven technology. This has enabled us to build a power amp that is more

DUAL MONAURAL AMPLIFI

861

CHANNEL 2

SERIES THREE

YAMAHA REV-1

Level control enable the amount of subsequent reverb created to be blended with the reflections and direct signal of the input sound source.

The remote's Master section provides selection of different presets available from the ROM and RAM data, and allows the storage and recall of any favorite settings. At the top of this panel, the Preset keys, numbered #1 through #8 for the ROM data, allow basic sounds to be changed to whatever you desire. In addition, the keys can be read instantly "at the push of a button," and can be particularly handy, for example when changing from plate reverb setting to a chorus or a flange on a vocal mix.

Below the presets are the Panel keys labelled P, EDIT, and AUTO. Like most other keys, they have LEDs mounted in the middle to show the current mode of operation. The P key is used to set parameters without utilizing any preset or memory data, while the AUTO key turns all other Auto keys on or off.

Located below these keys is the Memory Display, a two-digit LED that shows the selected memory numbers for 1 to 99. An M key (Memory) is used with the STR key to store new information, and with RCL key to recall specific data from memory, and is additionally used to change, store, or recall any memory number in conjunction with the 10key numeric pad located below it.

Beneath the memory keys are four RT60 and delay-time function keys. Press the edit key followed by the R/T key (Reverb Time) — the reverberation time can now be adjusted. The D1 and D2 (Delay 1 and 2) keys work the same way except, that changes in the early-reflection and pre-reverb delay times will occur; values can be observed in the respective display windows. Clear, Up and Down Keys, and the Enter Key aid in changing parameters.

At the bottom of this section, the Master On/Off key, Master Level Indicator, and Master Level Control adjusts the overall level of the balances created with the Direct Signal (first section), the Early Reflection (second section), and the Reverberation (third section) outputs.

Session Applications The unit comes standard with special presets that sound good, includ-



— CLOSE-UP DETAIL OF RCR-1 REMOTE CONTROLLER –

ing kick, snare, and handclaps. Other unique special effects include flanging, which is rather like tape flanging, except that it cannot be modified because the preset values are stored on ROM. A total of 69 user memories are provided, and can be utilized to save updates made from these basic sounds. For instance, you can take a plate platform, change the sound, add a pre-delay, and/or work on the reflections, and then store it with its own numerical identity into the unit's memory to be recalled at any time. These memories are non-volatile, and retained if the unit is powered down.

The LCD window shows what your E/R and RT60 waveform look like and how long the Low, Mid-Low, Mid-High and High are relative to the 1 kHz reverb time. By being able to view where the drop-off points are, and what the relative level is, this function becomes very effective when you want to tailor the reverb pattern to an individual sound. The reverb density is about 20,000 reflections per second, which means that there is a pretty clean drop off for the top end of a plate, for example, and then more of a spring reverb" type sound when you get into the lower density, which has a lot of room between the reflections. You can also display the early reflections themselves, and move them around in many ways to create a personal reflection mode.

In general, the layout of the REV-1

is definitely representative of the new trends in equipment: older-generation reverb units are usually too big and too bulky, and their remotes tend to be very confusing. The RCR-1 remote is laid out very clearly, and is worth the extra space because of its enhanced capabilities within studio situations. Plenty of memory is provided for user presets, which enables the studio with a number of engineers to store their individual sounds. (Yamaha might have provided a way to download user presets to tape, although the R232C interface and an external PC could be used for this.)

In terms of sound, the REV-1 will compete with anything that's out there on the market and, for the price, it's definitely worth adding to your collection of reverbs. Also, because it is capable of producing special effects such as delay, chorus, and flanging, I feel it is more usable and user oriented. Once you achieve your desired sound and update it, saving the data in memory is easy.

The modes I find myself checking most often include "Reverb Waveform," which tells you almost everything on a level/time basis; "Reverb Time Ratio," and "Early Reflection Mode," which even includes a graphic "house" that shrinks and swells to indicate room size. These images can be very important for comparing sounds, and for experimentation purposes.

The unit's LCD window makes it much easier to make a quick mental note of your settings. So far, I've only referred to the LCD located at the top of the unit. Most of the information provided there is also displayed with LEDs - crossover points, rolloffs, etc. - or digitally - decay and delay times. These displays are helpful in monitoring the status of one group of parameters while displaying another on the LCD. (Some are just simpler to read numerically - decay time, for instance.) The bottom line is that you always have much more information available without paging through uneeded material, or having to lose one read-out to view the another.

Although it results in a larger remote, I do like being able to work on several parameters simultaneously. It may seem old fashioned - like working on an analog synth instead of a DX7, for example - but I find it much faster than calling up a parameter, adjusting it, calling up another, adjusting it, and then going back to the original parameter.

The REV-1 is very versatile; it can be used to achieve effects that would require two lesser units, and possibly two delay lines. With the "on-board mixer," it's possible to work on the room sound, number of reflections, room size, pre-delay, etc. Once the mix is accomplished, I suggest muting the direct portion, fine tune the reverb part of the program, including its own independent pre-delay, and then blend it with the direct signal. Quick and easy gated room sound with eighthnote slap reverb or vocal doubling and reverb in one unit ... what more could you want?

SUMMARY OF YAMAHA REV-1 DIGITAL REVERBERATOR SPECIFICATIONS

Frequency Response: 20 Hz to 18 kHz, ±1 dB.

Dynamic Range: Reverberation Mode 85 dB; Delay Mode 90 dB. Input: Impedance is greater than or equal to 10 kohms; connector is balanced XLR-3-31 (x2): +4 dBu nominal (input level control provides 6 dB gain thru infinite attenuation). Outputs: Impedance is for 600 ohms or higher Z loads; connector is balanced XLR-3-32 (×2); Level is +4 dB nominal.

Headroom: 14 dB above nominal level.

Monitor Output: Stereo headphone jack, 18 mW maximum into 8 ohms. Harmonic Distortion: Less than or equal to 0.3% at 1 kHz, maximum level. A/D and D/A Converters: 16 bit.

Sampling Frequency: Approximately 44.1 kHz, externally controllable. Digital I/O: 16-bit serial format optional.

FRONT PANEL

Input Level Control: From 6 dB gain to infinite attenuation; recessed control. Input Level Meter: 16 point LED display, 0 dB to +6 dB.

REMOTE CONTROL

Input Filters: LPF 6 dB/octave at 4, 6, 8, or 10 kHz; HPF 6 dB/octave 50, 100, 200, 400 Hz with in/out switches on both filters.

Early Reflections: Mode has eight basic echo time patterns; Room has "small" to "large" in eight steps; Liveness has "Dead" to "Live" in eight steps; Initial Delay (D1) 0 to 255 milliseconds; and Mixing Level 0 dB maximum to infinite attenuation.

Reverberation: Mode has eight different types; Reverberation Time of 0.1 to 99.9 seconds Low-Mid band at 1 kHz; Frequency Balance is adjustable in 11 steps reference to 1 kHz R/T — Low = 1 kHz R/T × 0.4 to 2.4; Low-Mid = (the set R/T at 1 kHz); High-Mid = 1 kHz R/T × 0.2 to 1.2; High = 11 steps -5 to +5; Crossover Frequency: Low-Mid = 125, 250, or 500 Hz and Mid-High = 1, 2, or 4 kHz; Delay from Input (D2) is 0 to 600 milliseconds; and Direct Signal is 0 dB maximum to infinite attenuation.

Direct Signal: Input signal ("direct") mixing level from 0 dB maximum to infinite attenuation, plus on/off switch.


Master Level: Output level from 0 dB maximum to infinite attenuation, plus on/off switch. Memory: 30 memories are pre-programmed; 60 user programmable memories in main unit, with nine additional memories in the remote unit.

Graphic Display: High-resolution, backlit LCD dot matrix.

Dimensions: Processor is 51/2 inches × 19 inches × 15 inches; Remote unit is 13/4 inches × 71/4 inches \times 11¹/₄ inches (H \times W \times D).

Price: \$11,900 for both remote and processor; additional remotes are \$2,100 retail.

Yamaha Corporation, 6600 Orangethorpe, Buena Park, CA 90620. (714) 522-9011



229 Polaris Ave., Suite 4 Mountain View, CA 94043 (415) 965-8187

Exclusive Export Agent: Gotham Export Corp, 0 New York, NY

the quality control that goes into every MRL Reproducer Calibration Tape. We guarantee each one to exceed the performance requirements of IEC, NAB, AES, and EIA

MRL Calibration Tapes are designed and supported by experts in magnetic recording and audio standardization . . . we helped write the standards. Each tape comes with detailed instructions and application notes

The MRL catalog includes tapes for all studio applications. In addition to the usual spot frequency tapes, we make single-tone tapes rapid-swept frequency tapes, wideband or 1/3rd octave-band pink random noise tape and difference-method azimuth-setup tapes Most are available from stock

REAL PROS KNOW QUALITY

Thanks for Setting the Trend PAUL ANKA SHOW **GLENN CAMPBELL**

FLEETWOOD MAC JEAN-LUC PONTY **JEFF PORCARO RED SPEEDWAGON** UNIVERSAL STUDIOS





-dealers-Eastern U.S.: Martin Audio/Video. New York City; 21st Century Sound. Pinnellas Park, FL. Central U.S.: Hy James, Farmington Hills, MI; Valley Audio, Nashville, TN; Milam Audio, Pekin, IL; L.D. Systems, Houston, TX Western U.S.: AIC Systems, Pleasant Hills, CA; Everything Audic, Encino, CA; Audio Engineering Assoc., Pasadena, CA; Shepard Pro Audio, Burbank, CA; New World Audio. San Diego, CA; Seawind Sound, Brea, CA;

Audio Industries, Hollywood, CA

R-e/p 140 🗆 June 1985

IN-USE OPERATIONAL ASSESSMENT

MARSHALL **ELECTRONIC AR-300 TAPE ELIMINATOR**

Reviewed by Bob Hodas

very once in a while when writing reviews such as these, you come across an undiscovered gem in the vast array of available outboard gear. Such as the case with the AR-300 Tape Eliminator from Marshall Electronic. I had a hard time believing that this unit has been available since January 1982; as far as I can tell, it has never been advertised, yet has sold on a word-of-mouth basis directly from the manufacturer or through a dealer.

The AR-300 was designed to fulfill one purpose only: to duplicate the sound of true tape echo. It can eliminate the need for a dedicated tape machine, along with overcoming many of the limitations associated with tape and tape transports. Typically, the dynamic range of an average studio tape machine is 60 to 70 dB, while the AR-300 has better than 105 dB, along with much higher headroom than tape - typically better than 25 dB. Tape machines normally exhibit, a radical high-frequency EQ shift in varispeed mode, but the AR-300 limits this shift to ±2 dB.

There is also a big advantage in the speed selection. While most tape machines provide only two speeds, and the VSO range of usually no more than ±25%, the AR-300 offers three speed selections plus a VSO range that overlaps into the next speed. When operating in the VSO mode, tape-machine motors have a heavier duty cycle, parts and heads wear out more quickly, and maintenance is generally high. As an analog effect, the Tape Eliminator is virtually maintenance free, easily portable (one rack space), and has no heads to clean, or tape to rewind every half hour!

The unit may be run in the balanced or unbalanced configuration, and connections (including power) are made via an edge connector at the back. In a studio environment this connector made a good tight fit, but if the unit was rack mounted for use on

the road, it would be best to check the connection between shows.

Believe it or not, when I received this unit for review, I was told that it was set up to "simulate" Ampex 456 Grand Master on a Studer tape machine set at 0 VU = 420 nWb/m flux level. Marshall claims to have built into each unit the NAB EQ curve: high-frequency EQ trim for each tape speed; over-bias capability; and tapeoverload characteristics - yet without the hard clipping found in digital delays. The unit may be ordered to simulate different tapes or tape machines, depending on your favorite; "simulated" curves are available for Studer, 3M, and MCI tape machines, and Ampex 456, Scotch 250, and Agfa PEM-468 tape.

Operational Features

Now that you know what the Tape Eliminator can do for you, let's look at its operation. The front panel consists of three rotary knobs. On the far left is the input-level control, with the 12 o'clock position representing unity gain. Just to its right are three LEDs that display available headroom: once you hit the red zero-dB indicator, the unit does not go into clipping. Instead, it exhibits the characteristics of tape compression, and can be utilized in that way as a special effect. The center control is a three-position pot indicating the speed ranges corresponding to 7.5, 15, and 30 ips with LED indicators. The third knob is a VSO control, the 12 o'clock position being the center of the speed range, while the settings between 40 and 70 cover most popular inter-head delay times. VSO ranges for each tape speed are as follows: 30 ips: 20 to 75 mS; 15 ips: 40 to 150 mS; and 7.5 ips: 80 to 300 mS. With this kind of overlap you can achieve tape-delay ranges that were previously unobtainable with tape machines. The clocking of the unit is so precise that if you select a delay

... continued overleaf -



NEW YORK CITY'S LARGEST MUSIC DEALER HAS EXPANDED TO INCLUDE A FULLY OPERATIONAL PRO AUDIO DIVISION. COMPLETE WITH DEMONSTRATION FACILITIES AND OUR SPECIALIZED SALES STAFF, WE CAN ASSIST YOU IN SELECTING ANYTHING FROM MICROPHONES TO A COMPLETE MULTI-TRACK RECORDING STUDIO. WE SHIP WORLDWIDE. WE'RE JUST A PHONE CALL AWAY.

MANNY'S MUSIC 156 WEST 48th STREET NYC, NY 10036 212 819-0576

setting at 15 ips, and then decide to make it half as long, you can split the time exactly by switching to the 30 ips ranges. Or you can double it by switching to 7.5 ips. (Try that with your tape machine, and I'll bet the VSO drifts!)

Session Evaluation Of course, the ears are the final, true test in equipment evaluation. The perfect opportunity to use the Tape Eliminator came during the recording of the Dinosaurs, a group consisting of members of several famous bands from the Sixties. These guys didn't want to know about digital, and stated specifically: "There is nothing like tape echo." The AR-300 was used to create Elvis-style slaps for lead

SUMMARY OF MARSHALL AR-300 TAPE ELIMINATOR SPECIFICATIONS

Frequency Response: 15 kHz.

Dynamic Range: 95 dB.

Headroom: +22 dB over "zero."

Delay Ranges: Three tape speeds, each with overlapping VSO (5:1 with dynamic EQ compensation); Range A: 20 to 75 milliseconds (30 ips); Range B: 40 to 150 milliseconds; (15 ips); Range C: 80 to 300 milliseconds (7½ ips).

Wow and Flutter: "Unmeasurable."

Speed Accuracy: 0.001% between speeds.

System Interface: Fully balanced input and output.

Dimensions: 1 U (1¼ inches) of 19-inch rack space, plus outboard power supply.


Each tape speed has the proper record-playback curves incorporating independent HF equalization trimmers to produce tape-recorder curves encompassing the slight LF head bump, to the typical 15 kHz bump that is often "tweeked in."

The machine may be over or under biased by as much as 10 dB, and tape compression artifacts may be weighted towards odd or even harmonics.

Tape compression (or "squeeze") is accomplished by the design of the delay elements themselves, which behave as ferrite crystals and *not* by compression, limiting or other artificial means.

Price: Suggested retail price: \$1,295

Manufacturer: Marshall Electronic, PO Box 438, Brooklandville, MD 21022. (301) 484-2220.



vocals, to provide simple doubling, and to broaden background vocals by creating panned delay images. All these effects were handled well, and everyone involved on the project loved the warmth of the signal. Desired effects were obtained very quickly and, yes, this box sure does sound like tape, only without that ever-present tape hiss.

As this reviewer is prone to do, another opinion was solicited on the sonic qualities of the AR-300 from Terry Delsing, chief engineer at Studio D, in Sausalito, CA. Delsing was impressed with the "warmth and quality of the sound" and believed it to "sound very much like tape." He also liked the speed with which he was able to dial in the desired effect. As chief of maintenance at Sausalito Record Plant, Delsing was in charge of tweaking the tape machines for engineer Tom Flye. "Tom is a tapeecho freak," the engineer recalls. "Be-cause the VSO always screws up the machine's pre-emphasis curve, I was constantly tuning it up with pink noise; it was a real pain. The Tape Eliminator eliminates that problem completely.'

According to its manufacturer, the unit was designed over a period of several years, and is the product of interactive development and cooperation with A&R Studios in New York hence the name AR-300. The years of development certainly paid off, since the Tape Eliminator is a fine sounding piece of gear, and lives up to Marshall's claims. Use it anywhere you would normally use tape echo for vocal slap, doubling, or as a pre-delay to plates and chambers. You may even find it interesting for smoothing out the sound of your digital reverbs, by running the reverb outputs through the AR-300 before returning them to the board. I also hear that some engineers have been using the unit to "warm up" the sound of digital recordings. It should be re-stated, however, that this is an analog effect; the manufacturer's goal of simulating the sound of conventional tape could not be achieved with digital technology in its present state.

Operation of the AR-300 takes virtually no time to learn. The owner's manual is simple, straight forward, and only three pages long, with one page dedicated to design concept and a history of its development. For less than the price of a low-end tapemachine that is usually dedicated to the tape echo chore, you could buy a very high-end product that will provide higher quality sound and more flexibility. If you like tape echo, I would not hesitate in recommending that you listen to the AR-300 Tape Eliminator.

Rebate ends July 'Save up to \$20 Rebate ends July 'Save up to \$20 on the most popular mics in the world. Shure's SM57 & SM58.

という

VERSARY

Save \$15 on Shure's SM57 Mic, \$20 on the SM58 during Shure's 60th Anniversary Rebate Sale. Just fill out the coupon and send it to us with proof of purchase. (See details below)

Don't Delay— Rebate ends July 19!

Earn up to a \$20 rebate during the Shure 60th Anniversary Rebate Sale!

selected Shure microphones, send: (1) A copy of your dated sales receipt (non-returnable), (2) The model number label from the end of the outer carton, and (3) this completed coupon to: Shure Microphone Rebate Offer, 222 Hartrey Ave., Evanston, IL 60204.

11	icase i mus	
Name		
Address.		
City	State	Zip
Phone (Area Code)	(Number)_	
Number of mics purcha	ased: SM57	SM58

and SM58 series mics made between April 15, 1985 and July 19, 1985, All requests must be postmarked by August 2, 1985. This is a consumer rebate offer only. Shure dealers companies and employees of Shure and their advertising agencies distributors and retailers are not eligible. This offer may not be used in conjunction with any other rebate from Shure. Shure is not responsible for late, lost or misdirected mail. Offer good only on purchases made in U.S.A. Void where taxed or prohibited by law. Aflow 6-8 weeks for defivery of check RF-JUNE

June 1985 🗆 R-e/p 143

For additional information circle #99

New Products

NEOTEK ELITE CONSOLE WITH DUAL-CHANNEL INPUT CONFIGURATION

Elite consoles are described as being unique among "in-line monitoring" multitrack consoles since the main signal path — called the fader channel — and the secondary path — called the monitor channel — have completely separate inputs, input selections and output assignments. Primary functions including highpass filter, patch point, auxiliary sends, and parametric equalizer can be independently assigned to either path. The main signal path can be split or Y-ed at five different points so that the main fader and monitor fader can simultaneously control different mixes on stereo or multitrack busses.



The many combinations of signal flow which these designs offer configure the Elite to dozens of applications that were once impossible, or required elaborate patching and extra channels. Careful layout and labeling is said to make this flexibility easy for the operator to exploit through front-panel functions. Also featured is an elaborate system for control of channel mutes, unique master section features, and provisions for many custom configurations.

As with all other Neotek consoles, the Elite is built to individual order. It is available in frame formats with up to 56 input positions, and it offers hybrid-circuit topologies designed to reduce noise and distortion to their theoretical minimums. Consoles are available with any popular automation interface and automation can easily be retrofitted in the field.

NEOTEK CORPORATION

For additional information circle #100

NEW SERIES OF LAVALIER MICROPHONES FROM SONY

The new lavalier series comprises three models, EMC-77, EMC-66 and EMC-55, each available in either black or satin nickel-plated finish. Engineered to blend minaturization and attractive styling with the highest levels of audio performance, the new mikes are intended for a variety of applications in which unobtrusive or concealed pick-up is necessary, or for miking of dialog or musical instruments.

Careful attention has been paid to the capsule to make it resistant to external noise and ambient conditions, Sony says. The cabling also has been strengthened to provide high resistance to breaking caused by overflexing. The units can be powered by 48 volts DC or by AA-size batteries.



The fingernail-size ECM-77 offers the smallest capsule diameter of any Sony microphone: 5.6mm. The omnidirectional microphone has a quoted frequency-response range of 40 Hz to 20 kHz.

The ECM-66 features a newly developed wide-range, uni-directional back-electret capsule, to ensure clean, natural reproduction of musical instruments. Frequency range is a quoted 70 Hz to 14 kHz.

The new ECM-55 features an omnidirectional electret condenser design, and is intended for users requiring widest versatility in a lavalier model. It is designed for miking musical instruments and for voice pick-up, and has a quoted frequency-response range of 30 Hz to 18 kHz.

SONY CORPORATION OF AMERICA

For additional information circle #101

HARRISON SYSTEMS INTRODUCES ARS-9 AUDIO ROUTING SWITCHER

The ARS-9 is an intelligent, microprocessor-controlled multichannel audio routing switcher system available in sections of up to 256-by-256 crosspoints. Modular in construction, the system is composed of a 19-inch rackmount cardcage housing that is wired for 256 inputs by 256 outputs. External interface is by way of DIN-standard 30-pole Tuchel connectors.

The cardcage includes the central porcessing computer and system power supply. Active electronics are composed of three types of circuit cards: an input card that handles 64 inputs; a 64 -by- 32 crosspoint switch card; and an output card that handles 32 outputs.

Depending on the complement of processing cards, the ARS-9 may be configured starting at 64 inputs and 32 outputs up to the full 256-by-256 capacity. A variety of control interfaces will be available using SMPTE serial buss control.

HARRISON SYSTEMS, INC.

For additional information circle #102

IMPACT UNVEILS LINE OF MONITOR CABINETS

The new series of monitors range from single 12-inch mid-bass to double 18-inch

subwoofer enclosures. All enclosures are hand crafted of 14-ply Finland Birch to give greater structural rigidity, provide a higher strength to weight ratio and to yield a "tighter, more accurate" sound.

All joints are tongue-n-groove, including baffle and back, with all corners nylon interlocking (stacking type). All grills are perforated steel and round grills have a built-in gasket to keep the speaker from bottoming.

Each enclosure is precisely designed to guarantee the optimum performance from a specific speaker model. Options include soft cases, Colson wheels, session handles, nylon stacking corners, custom crossovers, Twist-Lok connectors, and skids.

IMPACT AUDIO For additional information circle #103

SUMMIT AUDIO INTRODUCES TUBE COMPRESSOR/LIMITER

The single-channel Tube Compressor/ Limiter is said to combine the desirable qualities of earlier vacuum-tube devices with modern circuitry for improved performance. The unit has a "warm sound," plus the option of a 990 balanced output stage for dependable operation.



"Soft-knee" characteristics, side-chain access, balanced input, stereo-coupling capability, and switchable attack/release settings are featured.

The Tube Compressor/Limiter is being offered at an introductory price of \$1,000. SUMMIT AUDIO

For additional information circle #104

NEW JE-11-BM JENSEN OUTPUT TRANSFORMER

The new high-performance, 1:1 output transformer features a special 80% nickelalloy core. While more costly than iron, the new core is said to vastly lower hystersis distortion and allow use with source impedances from zero to 1000 ohms.

Typical performance, with 0-ohm source and 600-ohm load, is as follows: •Distortion: 0.002% THD at 20 Hz (a worstcase frequency at any level below saturation; •Saturation Level: +26 dBu at 20 Hz (1% THD);

•Frequency Response: -0.02 dB at 20 Hz, +0.00 dB at 20 kHz, referenced to 1 kHz; •Bandwidth: -3 dB at 10 MHz;

•Phase Shift: 0 degrees at 20 kHz; and

•Overshoot: less than 1% with source amplifier rolled off 6 dB per octave at 200 kHz.

Although its sonic characteristics are "transformerless" (neutral), the JE-11-BM i: said to offer the essential ground-loop isola tion not possible with direct-coupled circuits

CLICH to the BEAT

The original Doctor Click has been used to create countless innovative hit records, TV and film scores, and special effects, and has spavned a whole new generation of imitators (the sincerest form of flattery, you know).

Now, you can get more of the good Doctor's medicine for a lot less.

price of the original. Twice the machine at half the price!


MASTER BEAT — The Ultimate Studio Interface.

At the request of many studios and top musicians, Garfield Electronics

DIN sync formats, and MIDI. Click and trigger outputs also.

• A "Doctor Click facility" enabling sync to click tracks, live tracks, MIDL and all tape sync codes for total compatability.

• High resolution programmable "timing map" allowing any beat interval sequence to be stored,



DOCTOR CLICK 2 — More of the Doctor, for half the price.

DOCTOR CLICK 2-This new Studio Quality synchronization system from Garfield Electronics has the features and performance that made the original Doctor Click the standard of the industry, and more. DOCTOR CLICK 2 synchronizes to click tracks, live tracks, the 5 syncto-tape codes, both DIN Sync formats, and MIDI clocks for unsurpassed adaptability. From any of these sources, DOCTOR CLICK 2 generates, simultaneously, 6 timebase clocks, the 5 sync-to-tape codes, the DIN Syncs, MIDI clocks, click and trigger outputs. Additionally, a variable clock channel provides 22 triggering rates including syncopated rhythms for step sequencers and arpeggiators.

Best of all, DOCTOR CLICK 2 incorporates new technology that enbles us to give you the DOCTOR CLICK 2 for half the has developed the only true openended code interface system, MASTER BEAT, a studio system so versatile that the only limit is your imagination. This features list gives a glimpse of the performance control horizons possible with MASTER BEAT.

The Only SMPTE Synchronizer With All These Features:

• Sync generation in beats per minute, 24, 25, or 30 FPS film/video calibrated tempos from ALL SMPTE/ EBU formats: 24 and 25 frame, 30DF and NDF. Produces all 4 codes as well.

• *Simultaneous* production of *all* sync formats: 6 fixed clocks, 1 variable arpeggiator/step sequencer clock, the 5 sync-to-tape codes, 2

edited, and offset under SMPTE control for complete adjustment of rhythmic "feel."

• Six multi-programmable SMPTE controlled event gates, each with 5-volt and contact closure outputs for synchronized sound effects and control triggering!

• Live tracking mode creates sync from pulse information in real time for live performance!

• Advanced production features include: RS-232 computer interface, code regenerate and conversion, jam sync, SMPTE from neopilot, remote control inputs, non-volatile memory, and save-to-tape!

Now third generation sync technology is yours. Total compatability ... total versatility ... total creativity ... MASTER BEAT.

For a demonstration of the amazing capabilities of DOCTOR CLICK 2 and MASTER BEAT, call or write for the location of your nearest dealer.

Garfield Electronics

P.O. Box 1941, Burbank, CA 91507 (818) 840-8939 Our Only Business Is Getting Your Act Together. -



There is less sonic degradation than is caused by the typical electrolytic coupling capacitor of a transformerless output, even if bypassed with a polypropylene capacitor, because the transformers are not subject to delectric absorption distortion.

Single-quantity price for the JE-11-BM is \$61.60.

JENSEN TRANSFORMERS, INC.

For additional information circle #106

NEW DH DRIVERS FROM ELECTRO-VOICE OFFER TWO-INCH EXITS

With the introduction of the new DH1 and DH2 high-frequency drivers, E-V says it is the first manufacturere to offer both large- and small-diaphragm designs with standard twoinch exits. Both units bolt directly on any HP Series horn, allowing the increasing use of small-diaphragm drivers in sound systems can be achieved without the inconvenience of purchasing and installing the traditional driver-to-horn adaptor.

The DH1 large-diaphragm driver has a quoted frequency response from 500 Hz to 16 kHz, and a 24-hour 500 Hz to 20 kHz pink-noise power capacity of 40 watts. During this test, peaks are set at 10 dB, which means that the DH1 sustains transient peaks of 400 watts. The DH2 small-diaphragm driver has a quoted frequency response of 800 Hz to 20 kHz and a 800 Hz to 20 kHz

pink-noise power capacity of 30 watts, sustaining peaks of 300 watts.

Also featured in the DH1 driver is a onepiece aluminum alloy dome and coil form drawn in a single operation. Advanced metalforming technology developed at E-V allows use of usually thin, 0.002-inch-thick material, to provide a high stiffness-to-weight ratio for improved HF response and efficient heat transfer for high power handling. The dome and geometrically optimized suspension of the DH2 are formed from a single piece of pure titanium. A unique convex-drive phase plug is said to further contribute to the upperoctave response of the DH2.



The DH1 and DH2 are available at prouser net prices of \$360 and \$280, respectively. ELECTRO-VOICE, INC.

For additional information circle #107

TWO NEW GTX MODULAR NOISE GATES FROM OMNI CRAFT

Designed to fit into the two most common rack systems, the GTX(d) and GTX(K) are slightly different in layout, but identical in functions and performance. Extremely low noise and distortion are said to have been retained by designing the new products around the company's optical control system.



In addition to pushbutton selection of Gate and Duck functions, and choosing either a Key signal or the primary source as gate activator, two more provide the ability to insert a high- or low-pass filter (or both) into the trigger-signal path, substantially reducing the chance of accidental triggering.

A layout of three LEDs provides indication of gate status: the yellow (triggered) light can be referred to the green (signal passing) light to determine suitability of both the threshold and the release settings.

Suggested retail price for both GTX units is \$275.

OMNI CRAFT, INC. For additional information circle #108

The Time Code circuit of the NAGRA T-Audio TC allows it to:

record and reproduce SMPTE/EBU time code on a 0.35mm center track
 simultaneously read a played back and an incomming time code signal
 generate 24, 25, 29.97 and 30 fps time code as well as 29.97 fps drop frame with a stability of ± 1 ppm

 chase and lock to an incomming time code at 0.25 to 60 times normal speed

 synchronise to an external time code with variable offset as fine as one bit
 resolve tapes with either Nagrasync or Neopilot sync
 interface with control

systems through its RS 232C or RS 422 ports

of course the audio quality, versatility, and dependability, are what you have come to expect from NAGRA


..... just this side of perfect.

NAGRA KUDELSKI

a passion for perfection

KUDELSKI S.A. Switzerland phore (021) 91.21.21

Canada Arri-Nagra (416) 677.40.33 Mississauga (Ontario) U.S.A. Nagra Magnetic Recorders Inc. (212) 840.39.99 New York (213) 469.63.91 Hcll/wood



In the early evening of Sept. 17, 1973, Jay Barth was at the wheel of a 22 ft. utility truck that was loaded with sound equipment. Just south of Benton Harbor, MI an oncoming car crossed the center-line; fortunately Jay steered clear of the impending head-on collision. Unfortunately, a soft shoulder caused the truck to roll two and one half times. Exit several Crown DC-300A's through the metal roof of the truck's cargo area.

The airborne 300A's finally came to rest — scattered about in a muddy field, where they remained partially submerged for four and a half hours. Jay miraculously escaped injury; the amplifiers apparently had not.

Unbelievably, after a short time under a blow-dryer all the amps worked perfectly and are still going strong.

The rest - and the truck, is history.



PRECISION MAGNETIC TEST TAPES

ST

Introducing two NEW SERIES of test tapes manufactured to IEC and NAB equalization standards with extended frequency range and using international test frequencies.

	SEC	
1/4"	1/2"	1" & 2"
30	40	60
10	12	20
15	20	30
20	25	40
10	12	20
10	12	20
10	12	20
10	12	20
10	12	20
10	12	20
10	12	20
10	12	20
10	12	20
10	12	20
10	12	20
10	12	20
10	12	20
12	15	25
12	15	25
12	15	25
12	15	25
	30 10 15 20 10 10 10 10 10 10 10 10 10 10 10 10 10	$\begin{array}{cccccccccccccccccccccccccccccccccccc$

Program used on new series of test tapes at 71/2, 15 & 30 IPS.

Send for free catalog.

STANDARD TAPE LABORATORY, INC.

26120 Eden Landing Road #5, Hayward, California 94545 U.S.A.

(415) 786-3546



QUPLAY QP1 TAPE MACHINE CONTROLLER AVAILABLE THRU KLARK-TEKNIK

The QP1 is a remote, hand-held package to be used in conjunction with a multitrack to allow the programming and memorizing of drop-in/out sequences, and to coordinate the triggering of external devices.

As well as providing full remote control of transport functions, the unit enables track cleaning using the rehearse/execute function with a spot-erase accuracy: rock the tape manually and then program by tapping a button. Drop-in and drop-out points can be programmed on the fly by tapping a button, or using an external footswitch.

Programmable trigger output function can activate external devices such as sequencers, additional tape machines, video recorders or trigger effects such as delays — in both record and play modes. A drop-in sequence can be rehearsed "off-line" with the aid of the cue indicator.



The QP1, which has a suggested list price of \$895, uses no timecodes or spare tracks to function. Omterface options are currently available for the Otari MTR-90, Otari MX-70, Studer A-800, Studer A80, Fostex B-16 and Tascam 50 Series multitracks.

> KLARK-TEKNIK ELECTRONICS, INC.

For additional information circle #113

AMEK UNVEILS BC01 SERIES 2 AND M1000 SERIES II BROADCAST PRODUCTION CONSOLES

Both of the new consoles are derivatives of existing products and have been improved and updated to accommodate both recent advances in technology, and feedback from users of our current models. Prototypes were displayed at the recent NAB convention and at the AES Show, Anaheim.



The new BC01 Series 2 offers a wider range of formats than was previously available, including subgrouping and an extendable chassis system. The console is supplied with a D-Series connector to enable remote triggering of the channels for Audio-follow-Video applications.

The M1000 Series II features central assignment of all switch functions, including buss assignments, mute groups, subgroup and auxiliary mike pre-amp functions. All the assignment information can be stored and recalled when required; in later versions of the console it will be possible to recall settings and changes made in real time. The console is available with either VCA fader automation or the GML Moving Fader system.

AMEK CONSOLES, INC.

For additional information circle #114

SIMMONS SDS 9-ELECTRONIC DRUM SET

Designed to give players the facility and control of conventional, acoustic drums plus the creative possibilities of modern technology, the new SDS9 is said to feature improved playability, sound generation, programmability and MIDI interface. Along with rimshot capability on the snare drum pad, all pads have a soft-rubber surface that is mounted on a specially formulated synthetic surface to provide a more natural feel without any loss of sensitivity. The actual trigger signal is read by a microprocessor that logarithmically expands the signal before instructing the voice to sound. The result is described as a tremendous increase in playing comfort and dynamic control not previously associated with electronic drums.

Each drum voice has a separate, specific method of sound synthesis. The bass drum sound is a software-generated replica of a perfectly recorded bass drum, with fully adjustable controls for the pitch, click and "thump" components of the sound. The three tom-tom voices are analog synthesized with a unique "second skin" feature which, when used, modulates the drum pitch and emulates the harmonics created by the interaction of two vibrating drum heads. The toms also have individual controls for pitch, bend, decay, noise, click and filter pitch and sweep.



In addition to rim-shot and cross-stick features, the SDS9 snare drum utilizes three independent samples of a snare drum, rimshot and cross-stick sound, which are studioquality recordings digitally stored on EPROMs, which are user changeable.

Full program control over filter pitch and sweep, drum pitch and bend, rim pitch and bend, drum and rim decay, choice of rimshot or cross-stick sounds, balance between rim and drum, filter resonance and noise level also are provided.

The kit has 20 factory-programmed drumkit memories and 20 user-programmable ones with an "Auto Trigger" that can be activated to automatically trigger during programming. This facilitates programming without playing the pads, and also allows each program change to be monitored. An on-board digital delay can be programmed for a slapback effect or long repeat echo. A fully assignable MIDI interface function allows triggering voices of other MIDI synthesizers from the drum pads, or real-time recording via a MIDI recorder and computer.

The SDS9 has a suggested list price of under \$1,850.

SIMMONS GROUP CENTRE, INC.

For additional information circle #115

NEW AN-2 STEREO SIMULATOR FROM STUDIO TECHNOLOGIES

The new AN-2 Stereo Simulator is designed to create a wide range of effects, including convincing stereo from any mono source. The unit is said to have numerous applications within recording, live-performance, film and broadcast operations because of its ability to create simulated stereo from mono, as well as a number of audio effects centering on its ability to simulate stereo.



The stereo signal produced by the AN-2 is described as being completely monocompatible. In addition, the device is equipped with a proprietary circuit that randomizes the non-recursive filtering process, thereby avoiding the harmonic harshness that often results from stereo simulation with delay lines.

STUDIO TECHNOLOGIES, INC.

For additional information circle #116

AMPEX INTRODUCES NEW 467 DIGITAL AUDIO MASTERING TAPE

Ampex 467 is designed to perform optimally on all digital multitracks without requiring individual tape-to-machine realignments. The new tape will be available in half- and one-inch configurations, and from 4,600- to 9,200-foot lengths.

Ampex 467 joins Ampex 466, described as the world's first high-energy digital audio mastering tape, which has established a performance standard for reliable operation on the Soundstream, 3M DMS and Mitsubishi X-80 recorders, according to the company.

"The demand for a reliable and consistent digital mastering tape that works optimally on all digital multitrack recorders increases each year, as more and more studios convert to digital equipment," says Ed Engberg, Ampex Magnetic Tape Division's audiotape marketing manager. "Ampex 467 is designed to match the electrical and mechanical requirements of multitrack stationary-head recording formats, and it does not require individual adjustments."

Ampex 467 is said to feature an exceptionally durable oxide and binder system that is processed in a super-clean manufacturing environment, to produce an extremely smooth, blemish-free surface, assuring low error correction activity by the recorder —

Is the Sanken CU-41 really worth the price?

he Sanken CU-41 is the most expensive microphone of its kind. Its breakthrough double-condenser design gives you textbook performance: a flat frequency response from 20Hz to 20kHz; an inherent noise level less than 15dB; and a dynamic range of 125dB.

But specs alone aren't reason enough to invest in the CU-41. Neither is the fact that leading sound engineers from LA to London, including Doug Perry, Eric Prestidge, Steve Levine and Tony Faulkner, are using the CU-41 to record the likes of Dolly Parton, Anne Murray, Culture Club, and the London Symphony Orchestra.

To really evaluate and appreciate one of the world's first microphones able to capture the full potential of digital recording, you must try the CU-41 yourself. **Call the Sanken dealer nearest you to arrange a free trial.**

The CU-41 by Sanken. Discover the new standard.



Japan's most original microphone maker.

Exclusive CU-4I Dealers

 Martin Audio Video Corp.

 423 W. 55th St., New York, NY 100*9 (212) 541-5900

 Studio Supply Company, Inc.

 1717 Elm Hill Pike, Suite 3-9, Nashville, Tenn. 37210, (615) 366-1890

 Audio Industries Corporation

 1419 N. La Brea Ave., Hollywood, CA 90028 (213) 851-4*11

 Sole agent: Par Communications, Inc. 5-72-6 Asakusa, Taito-ku, Tokyo 111 Japan Telex, J27803 HiTech/Phone: 03-871-1370

For additional Information circle #112





VERTIGO BURNISHER AND VERTIGO INJECTOR RESTORE ORIGINAL PERFORMANCE TO YOUR PATCH BAYS VERTIGO 1/4"TRS AND TT BURNISHERS:

Each eliminates noise in main contacts under normal patching situations.

VERTIGO 1/4"TRS AND TT INJECTORS:

Each injects cleaning solvent to eliminate intermittents in breaking contacts (normals) when patch cord has been removed.

ONLY \$29.95 EA. Please write for additional information and order form today.

VERTIGO RECORDING SERVICES 12115 Magnolia Blvd. #116 North Hollywood, CA 91607



even after hundreds of passes. The company's new, and proprietary, total-surface cleaning process wipes and then vacuums all surface and free floating debris to eliminate transient data errors.

Furthermore, Engberg adds, every reel of Ampex 467 is 100% tested from end to end for dropout performance. Testing is done entirely on stationary-head transports, assuring that the tape has higher data reliability than any other product.

AMPEX CORPORATION

For additional information circle #119

B&B SYSTEMS AM-3 STEREO AUDIO PHASE DISPLAY UNIT

The new Stereo Television audio-phase verification system features a CRT display that shows the stereo phase relationship between multiple sound channels in an X/Y



mode. The AM-3 provides three channels of audio monitoring with the principal language in stereo, plus a second language, on the third (SAP) channel, all of which are monitored

and phase verified.

VU meters are provided for all three channels, as are peak-responding LED meters. The LED display is calibrated to read in decibels of available headroom, as referenced to a specified clip point.

The AM-3 is priced at \$3,200.

Also available is a new MP-4 audio-meter panel that incorporates four meters in a 3½inch panel that can be ordered with any combination of VU or peak-program metering. Separate input circuits for each meter include buffered, balanced, and active bridging electronics. The MP-4 is priced from \$995. **B&B SYSTEMS**


B&BSYSIEMS

For additional information circle #120

UHER 6000 REPORT PORTABLE OPEN-REEL RECORDER

With five-inch tape reels and utilizing the slowest of its four tape speeds, the Uher 6000 can record for up to 16 continuous hours on one tape. The unit features $3\frac{3}{4}$, $1\frac{7}{8}$, 15/16 and 15/32 IPS tape speeds — the slow speed being especially valuable for long-term monitoring, court reporting and surveillance work.

A built-in Akustomat (voice activated) recording control enables the 6000 to be programmed to begin recording when activated acoustically. Acoustic level sensitivity and spacing time controls are also included. The transport features full logic control, electronic tape tension control and four motors for constant tape speed and low wow and flutter.



Additional features include built in DN

Additional features include built-in DNR noise reduction; mark and find cueing on both rewind and fast-forward; switchable automatic level control; and solenoidoperated function controls. Also provided is a built-in switchable loudspeaker, mechanical tape counter and an AV input jack for use with sync sound and film work. The 6000 is prepared for timecode recording using optional equipment.

Suggested retail price for the Uher 6000 Report Universal is \$1,749.

UHER OF AMERICA

For additional information circle #121

DRAWMER MODEL 1960 TUBE COMPRESSOR AMPLIFIER

The Drawmer 1960 is a dual compressoramplifier, using vacuum tubes in conjunction with semiconductors, to provide a compact unit with additional capabilities. Each channel comprises a tube compressor and preamplifier, feeding an electronically balanced output stage, giving a maximum output level of +26 dBm. The compressor has a soft-knee characteristic, with variable threshold and switchable attack and release. An output

For additional information circle #117

level control provides gain make-up of up to 20 dB.

In addition to a balanced line input, a low noise microphone input is provided with variable gain from 0 to 60 dB. Phantom power is available if required, with a LED showing phantom power on. A single auxiliary input on the front panel gives direct access for guitar or any other instrument.

Equalization is also provided, along with sufficient gain to overload the tube pre-amp for sustain effects. An insert point at the rear of each channel allows additional effects to be added before compression so that when using the mike pre-amp, EQ may be used, or flanging added when using guitar with the auxiliary input.



A second insert point provides for sidechain equalization. EQ applied in this way may be monitored via a "side-chain listen" facility. Stereo linking is accomplished by means of a front-panel switch.

Suggested retail price of the Drawmer 1960 is \$1,250.

HARRIS SOUND, INC.

For additional information circle #122

SOUND AND VISION ANNOUNCES SV-1000 "MINI-LOC"

The new unit features a programmable automatic punch-in/out capability, as well as preset tape loops. Also featured are full transport remote controls with a precision digital tape counter.



Other features include a jack for optional punch-out foot switching; LED function status; and Return to Zero. The Mini-Loc interfaces with Tascam, Otari, Fostex and many other tape decks. Repeat accuracy of tape locations is quoted to be within tape-tension variations of the controlled tape transport. Suggested list price of the SV-1000 Mini-

Loc is under \$250.

SOUND AND VISION

For additional information circle #123

NEW LOWER PRICE QUANTEC QRS/L FROM EUROPA TECHNOLOGY

Like its "big brother," the QRS, the new QRS/L is said to offer the same features in sound quality, programming, and ease of

operations. The major difference in the two units is in the number of inputs and outputs: the QRS/L has a mono input with stereo outputs, while the QRS features stereo inputs with four outs.

Specifications for the two units include: 64 user programmable memory locations, frequency response of 20 Hz to 8 kHz, and two special features: Enhance (simulation of rooms without perceptible reverberation) and Freeze (infinite decay time to add to any number of acoustical entries).



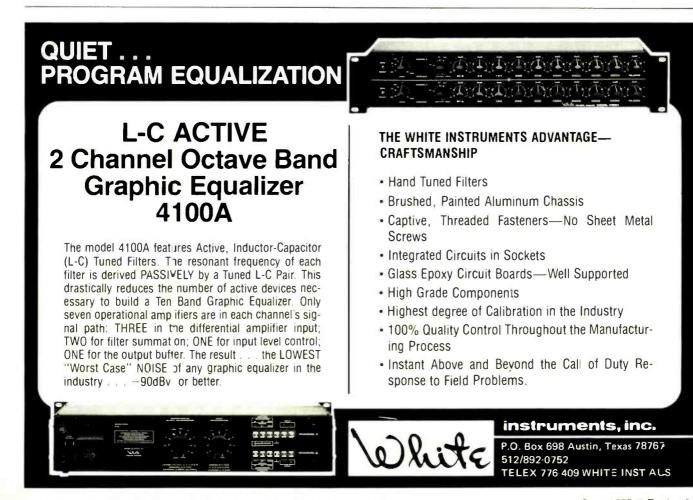
Retail price of the QRS/L is \$4,995. In addition, the price of the original QRS has been lowered from its \$10,000 to \$7,995.

EUROPA TECHNOLOGY, INC. For additional information circle #124

QSC LAUNCHES OCTAL SERIES OF PLUG-IN AMP ACCESSORIES

The new Octal Accessories Series consists of six products, including two-way crossovers, a compressor/limiter, input transformers, and precision attentuators. Each module plugs into active octal sockets on the rear panel of QSC power amplifiers.

The XL-1 (low-frequency range from 50 to 500 Hz) and the XH-1 (HF range from 500 Hz to kHz) are two-way active crossover networks with user-selectable frequencies. Both



New Products

units feature 24 dB per octave Linkwitz-Reilly alignment filter design, which allows a rapid cutoff and reduced overlap between drivers. Channel two's octal socket remains free to accept the PL-1 power limiter to protect the HF driver from overload, or an equalizer module that may be used to shape frequency response.

The PL-1 comp/limiter module is designed to prevent amplifier clipping, and protect a wide variety of drivers from excess power. Limiter threshold is fully adjustable, along with attack and release times; compression ratio is switched 4:1 or a 10:1 for extra protection.

The T-1 input transformer provides a passively balanced input for situations where long lines and strong interfering fields require the use of a transformer. The unit features double Mu-metal shields to provide protection against external electromagnetic fields, including those generated by the amplifier itself. For situations where ultimate audio phile performance is required, the company recommends the Jensen JE-11P-QN transformer, custom manufactured to interface with QSC amplifiers by Jensen Transformers.

The A-1 AT-1 octual attenuators (the latter with input transformer) allow exact 2-dB steps to maximum attenuation of 32 dB (total) via fixed, precision 1% metal film resisters.

QSC AUDIO PRODUCTS For additional information circle #126

HIGH FIDELITY CONCEPTS UNVEILS DX-4000 ACTIVE CROSSOVER

The new DX-4000 is a single-channel, four/three/two-way electronic crossover network that utilizes filters whose crossover frequencies are digitally varied in 5 Hz steps (50 Hz steps for cross #3), with each crossover point displayed via a digital display.



Features include electrically balanced/ unbalanced ins and outs; separate level control, phase switch, and peak indicator on each output; turn-on/off muting; and battery back-up.

The DX-4000 crossover retails for \$695. HIGH FIDELITY CONCEPTS, INC.

For additional information circle #127

TWO NEW THIRD-OCTAVE SPECTRUM ANALYZERS FROM HIGH FIDELITY CONCEPTS

The new RT-3100 real-time spectrum analyzer features 31 third-octave bands on ISO centers from 20 Hz to 20 kHz; four-pole filters



on each band; 3 and 1 dB per step switchable resolution; fast and slow display modes; and internal pink-noise source.

Also available is the RT-3110 with all the

above features, as well as automatic display level control. Proper display level is maintained over a range of +6 to -20 dB from nominal. The action of the ADLC is displayed via three LED indicators.

The RT-3100 retails for \$1,095, and the RT-3110 for \$1,195.

HIGH FREQUENCY CONCEPTS, INC.

For additional information circle #129

AURA SYSTEMS UNVEILS CUSTOM MONITORING SYSTEMS AND DESIGN SERVICE

In the world of sound design, Aura claims, there are few firms that can blend science and art to create optimal or accurate audio systems. Although equalization often is used to make the reproduced sound an approximation of what is actually heard, EQ should be for creative pursuits, not compensation for inaccurate monitors. The monitors now being used, the company argues, need major improvement in the areas of bandwidth, spacial imaging, distortion, and the ability to trace complex waveforms.

Aura offers custom-designed systems that not only overcome present inadequacies, but meet the demands of each particular environment, so that the same accuracy is upheld from place to place. The result is described as greater control and the potential for more exciting music, with or without picture.

In designing monitoring systems, the company can hide, camouflage, or create sculptures in conformance with any environment. Materials that can be used include fabric,



wood, glass, plastic, metal, plaster or any material appropriate to the interior or exterior design. (Shown here is the interior of David Hollman's personal-use studio.)



The Aura four-way active system comprises four, longtudinally-cut half cylinders incorporating a tuned-port/transmission-line design, with eight 12-inch woofers, four eightinch dome MF units, and six one-inch HF domes. A modified Audire active stereo crossover unit connects to six stereo amplifiers rated at 1,900 watts into an eight ohm load. Overall frequency response is 20 Hz to 25 kHz, \pm 3 dB.

AURA SYSTEMS, INC.

For additional information circle #131

AUDIO-TECHNICA AT-RMX64 SIX-INPUT MIXER/RECORDER

The AT-RMX64 is designed to accommodate any microphone or direct input, including low-impedance balanced mikes requiring 48V phantom power; a total of 60 dB of available input attenuation guards against overloading. Two-band parametric equalization is available on each input, with choice of shelving or peak/dip control and continuouslyvariable frequency and gain controls.



Two auxiliary sends are included, switchable from pre-EQ and fader, to post-EQ and fader. Returns have individual volume controls, and all inputs and returns can be assigned as desired. Each input can also be sent to any of four submasters. Solo switches permit monitoring any input or return regardless of fader settings. Separate monitor and house mixes are readily available to the user.

The unit is capable of making four-track tapes at $3\frac{3}{4}$ ips speed for use as demos, or $1\frac{7}{8}$ ips two-track tapes compatible with all standard cassette units. Also featured is punch-in/punch-out capability, variable pitch control, Dolby B- and C-type noise reduction and individual track recording.

Suggested pro-user price of the AT-RMX64 is \$1,495.

AUDIO-TECHNICA U.S., INC. For additional information circle #132



PROFESSIONAL DESIGNATION IN Recording Engineering

The Professional Designation in Recording Engineering provides participants with the perspective, knowledge, and training required of a professional in the field and leads to a certificated award of completion.

THE CURRICULUM

The curriculum consists of seven required and two elective courses covering the theory and practice of recording engineering technology, music, equipment, and interrelationships between engineers and their colleagues – in the production of records, commercials, film, and television. Students must complete each course applied to the program with a grade of "C" or better.

PROGRAM DESIGN

The program has been designed in consultation with industry leaders and professional associations and is in line with the criteria being established by the Society of Professional Audio Recording Studios (SPARS) for a national examination, to be administered by the Educational Testing Service.

The coordinator of the Professional Designation is *Van Webster*, recording engineer and owner of Digital Sound Recording, who is part of the team devising the national examination.

CANDIDACY

Prerequisites are Math XL 1A, Math XL 1B, and Basic Physics XL 10, or the equivalent. To become a candidate for the Professional Designation, students must submit a nonrefundable fee of \$50, paid once only, which entitles them to counseling and a certificated award. If candidates do not complete the program within two years, an additional fee of \$10 will be assessed yearly.

SUMMER SCHEDULE

Required Courses

Techniques of Multi-Track Mixing for Studio Recording X 448.14B

Elective Courses

- * Audio Equipment Maintenance X 448.16
- Introduction to Audio Engineering X 448.23
- Ear Training and Sightsinging X 400A

Recommended Courses

- * Professional Practices for the Recording Engineer 849.2
- Making Music: Careers in the Music Industry 854.7
- * New this quarter

OFFERED THIS FALL-

- Recording Engineering Theory X 448.12 *Prerequisite:* Students should have a working knowledge of basic electronics, including schematic diagrams, and a knowledge of analog circuitry.

For more information please phone Ms. Reynolds (213) 825-9064 (8:30 am to 5 pm weekdays). Or fill out the coupon and mail to UCLA Extension, Dept. of The Arts, P.O. Box 24901, Los Angeles, CA 90024.

SUMMER QUARTER BEGINS JUNE 17.

Please send me information about Summer Extension courses in recording engineering.

Name

droce

City/State/ZIP

HL A40



Classifie

RATES \$82 Per Column Inch (21/4" × 1") —

One-inch minimum, payable in advance. Four inches maximum. Space over four inches will be charged for at regular display advertising rates.

EMPLOYMENT

RECORDING SERVICES ENGINEER The Eastman School of Music Department of Recording Services is currently seeking a Maintenance Engineer with responsibilities to include: maintenance of professional analog and digital recording, sound reinforcement and tape duplication equipment; closed circuit television and tape-to-disc transfer systems; design of control systems and special audio circuitry requirements. Proficiency is required in the use of all types of test equipment. Digital technology is required. Prefer five years experience in professional studio maintenance operations. Send resume to: University of Rochester, Personnel Department, Box 636M, 260 Crittenden Blvd., Rochester, NY 14642. EOE, M/F.

MECHANICAL ENGINEER NEEDED For drawing, design, assembly and installation of automation systems and related products. Familiarity with microcomputers & recording studios essential. Contact with resume: GML, Inc.

2323 Corinth Ave. LA, CA 90064 (213) 477-3921

URGENT:

Maintenance engineer required for 48 track studio. S.S.L. and Studer experience necessary. Large scale design and installation ability preferred. Wage \$A25,000.00 p.a. plus car. Please reply to: Jaqueline Murray, Rhinoceros Recordings, 200-218 Goulburn St., Darlinghurst, N.S.W. 2010, Australia. Telex AA72591 Rhino. Ph: (02) 2115833.

Full INSTRUCTORS

FOR AUDIO TECHNOLOGY and or VIDEO TECHNOLOGY

DIGITAL TECHNOLOGY and pr **GENERAL ELECTRONICS TECHNOLOGY** Career positions immediately available in teaching and preparation of practical curricula for the dynamic, professional recording industry. Work in a congenial professionally satisfying atmosphere. Location-historic Greenwich Village.

Salary-attractive: commensurate with background, experience and responsibility

Send detailed resume, including salary

Philip Stein, Director Institute of Audio Research 64 University Place Greenwich Village

New York, N.Y. 10003

Time

of position

history to

Part

Time

OCEAN AUDIO INC. 366 Las Casas • Pacific Palisades, CA 90272 • (213) 454-6043

Classic Audio Consoles

		Classic	: Audio Consoles		
Trident 80B	MINT	32/24/24	7 months old		28k
API Demedio	VG	24/16/24	550 Equalizers		17k
Auditronics 501	G	26/16/26	Clean		15k
Harrison MR-2	EX	48/32/48	Automated		75k
Neve 8108	VG	56/48/56	ex Abbey Road. London		130k
Neve 8108	EX	36/32/36	Necam 1, 48 Frame		140k
Neve 8108	EX	48/48/48	Necam 1		160k
Neve 8038	VG	36/16/24	1074 EQ 3-band (ex Cresent, UK)		75k
Neve 8048	VG	30/16/24	1081 EQ 4-band (ex Polygon, Franc	e)	55k
Neve 8068	MINT	32/16/32	Refurbished by Neve		85k
Neve 8078	VG	36/16/24	Necam 2, 1081 EQ, 8 Returns		145k
MCI 636 VU	EX	28/24/28	Automated. 28 Parametrics		32 k
Trident TSM	EX	40/24/40	Refurbished (ex Vineyard, UK)		55k
Quad-Eight Coronado	G	36/24/36	Automated, Discrete		35k
Soundcraft 1600	NEW	24/8/16			15k
MCI JH 528B	VG	28/24/28	Light Meters. JH-50 Automation 35		35k
		Тар	e Transports		
3M Digital System 3	2Tr. 4Tr. E		MCI JH 110B 4Tr	7k	
Ampex ATR 102		6.5k	MCI JH 16 24Tr Loc III	17k	
Ampex ATR 104		9.5k	MCI JH 114 24Tr Loc III	17k	
Ampex MM 1200 Ne MCI JH 110B 2Tr	W HOS 24+		Otari MTR-90 Mk-2 24Tr Locator		
MULTH HUD ZIT		4.2k	Studer A80RC 1/2" 2Tr	8k	
		Unique	Processing Gear		
ADR Vocal Stresser			Lexicon 224XL	8 5k	
#769XR Limit/Exp	and/Gate		Lang PEQ-1	5k	
Dolby M24H		13k	NECAM II 40-channel		
Oolby 361 Mint		.85k	retrofit Neve, Trident, API	40 k	
EMT 140 ST (Tube)	Stereo	5.5k	Neve EQ 4-band 1095	1.2k	
EMT 250		18k	Neve EQ 3-band 1064. 1073EC	75k	
Eventide 1745M w/P	itch Shift	1k	UREI 1176LN	4k	
VG-1.6k; 10 Neumann	KM54 VG-	2K; 4 Neumann	(GC12, Mint-2k;2 Neumann U47 FET VG6k; U67 VG-1.2k; 3 Neumann SM69 VG-1.6k; 254 EX2k; 8 Sennheiser 421 NEW17K		

Ask about our Rent/Purchase Plan

Looking For Something Special? Call Us . . . (213) 454-6043

For additional information circle #145

EMPLOYMENT WANTED

1985 Grammy nominated Engineer available for quality projects can furnish certain accessories such as SSL/Total Recall, Sony Multitrack Digital and/or dual Studer analog, Serious inquiries only please! Call Bill Mueller: (301) 628-6862.

EQUIPMENT for SALE

EQUIPMENT FOR SALE

Used & New Mixers, Amps, Effects, Mics., Etc. YAMAHA, JBL, BGW, SHURE, ETC. Low Prices, eg: BGW 750B's, \$700. Lexicon 224, \$4,950. Quantity discounts. A-1 AUDIO, 6322 DeLongpre Ave., Hollywood, Calif. 90028. (213) 465-1101.

FOR SALE

MCI JH-532C Console, Plasma Meters, Automation, Producers Desk, Center Grouping Masters, Reverb Returns with EQ. Excellent condition, asking \$53.5K. Call Alan (312) 822-9127.

TUBE MICS NEUMANN

4 M49 \$3000 each, 2 KM56 \$700 each, 3 KM54 \$600 each, 1 KM53 \$500. Pow. Suppl. included. All Mics in very good condition. Make offer to:

> GRAMMO RECORDS. Ey 13, 3063 BernIttigen/CH.

AUTOLOCATORS

CM50 full function microprocessor based autolocator and SMPTE reader available for 20 different multitracks, typically: M79, MM1100, A80. You've seen it on the B16 and X80! Call us now if your multitrack needs a little help finding its way around. Prices

around \$1100. Applied Microsystems Ltd., (213) 854-5098.

EQUIPMENT FOR SALE

JH-100 16 track, JH-110 2 track, JWP Console 18×16, all for only \$19,500.00. Call 701-223-7316.

RECORDING STUDIO SOFTWARE

Commodore, Apple & Macintosh. INVO-ICE PROGRAM, CASSETTE LABELING PROGRAM, & MISC. UTILITIES (tracksheets, work orders, inventory, etc). norm. \$199.00 each! now only \$99.00 each! Specify computer & printer. SWEETWATER STUDIO SOFTWARE 2350 Getz Rd., Ft. Wayne, IN. 46804. (219) 432-8176.



For additional information circle #136



— The R-e/p Library —

The following technical books are available from R-e/p. To order any titles listed here, simply check the appropriate box to the left, complete the coupon provided, and send this page (or photocopy), with the correct amount in U.S. currency to the address below. Allow six weeks for delivery.

Handbook of Multichannel Recording
by F. Alton Everest
by F. Alton Everest
by F. Alton Everest
by James Riordan and Bob Monaco
by Willy Connelly
by John Eargle\$26.50
How to Make and Sell Your Own Record by Diane Rappaport
Discreptiones, 2nd Edition by Martin Clifford
Practical Techniques for the Recording Engineer by Sherman Keene \$31.25
□ The Microphone Handbook by John Eargle
The Recording Studio Handbook
by John Woram
by Jeff Cooper
by F. Alton Everest
by Robert Runstein
by Larry Blake\$10.00
Name:
Address: City:
State:Zip:
Total Amount Enclosed \$
All endered to she be an extense for a subliment of the ball of the second

All prices include postage for mailing in the United States. For all orders outside the U.S., including Canada and Mexico, please add \$5.00 per book for postage.

Mail completed coupon to: *R*-e/*p*, P.O. Box 2449, Hollywood, CA 90078.

IF YOU'RE NOT USING IT -- SELL IT !

THE BERTECH ORGANIZATION

is your national clearinghouse for fine used audio and video equipment. Our mailers reach thousands of professionals every month. We'll list your used equipment free of charge- --or help you find that rare item you've been looking for.

THE BERTECH ORGANIZATION

Distributors, brokers and custom fabricators of quality audio and video equipment.

6804 Foothill Blvd., Tujunga, CA 91042 - (818) 352-3181

Call or write today for your free copy of our latest equipment listings, or to list your used equipment free.

THINK BERTECH FIRST !



For additional information circle #143

IN STOCK!

Saki heads are the finest in the industry. Every head is dynamically tested and unconditionally

> guaranteed to meet or exceed 3M specifications.



A CALIFORNIA CORPORATION

8650 Hayden Place, Culver City, CA 90230 213 / 559-6704 (TWX-910-328-6100)

News

- continued from page 28 . . .

successful use of digital audio in film and video projects." For a free copy of the new directory, contact your nearest Sony dealer.

• AMEK SYSTEMS AND CON-TROLS has been awarded an English Queen's Award to Industry for Outstanding Export Achievement. Founded in 1975, the company has seen sales success in numerous markets around the world, the most consistent of which, Amek says, are Italy, the People's Republic of China, and the Soviet Union. Other territories into which the firm has sold include Canada, South America, Europe, Japan, Southeast Asia, Australia, New Zealand, and Africa, with the U.S. representing the largest single market for Amek products.

TELEVISION MATRIX, a Hollywood-based post-production company specializing in Electronic Field Production (EFP), has created a special audio package to enable stereo recording using the Sony Betacam combined video camera and half-inch VCR system. The package consists of a Sony MX P42 automatic stereo mixer, a portable stereo monitoring unit, and a series of Mid/Side (M/S) stereo microphones that have been specially configured for field use on fishpoles. "Using the M/S stereo microphone technique in the field provides ambience recording that greatly enhances the realism of scenes in documentary/ magazine production," says company president Frank Beacham. "Although there are well-established recording techniques for stereo music and multichannel motion picture production, there has been little attention paid to documentary-style video production in the field. Since this is the type of production most television stations do inhouse, we feel there is a great opportunity for new production techniques in sound recording in ENG/EFP-type production." More details are available from Frank Beacham at (213) 465-9616. • LAKE SYSTEMS CORPORATION, Newton, MA, has been awarded a media equipment and design contract totalling more that \$3.5 million by the New York University to support the new Tisch School of the Arts now under construction in Manhattan. Included in the equipment package are three stateof-the-art television studios, film production and post-production facilities, audio recording studios, plus ancillary systems for teaching media production. • INOVONICS, INC. has relocated its engineering and manufacturing facility to expanded quarters in Santa Cruz, CA. According to company president Jim Wood, the move is concurrent with the restructuring of the firm's marketing and product distribution policies that assigns these functions to Marcom, Inc., Scotts Valley, CA. Inovonics will continue and enlarge its operation in

For additional information circle #138

the areas of product development and manufacturing efficiencies, while Marcom will assume complete responsibility for the marketing, distribution and sales of the company's product line, as well as providing market-based input for product-line expansion.

• BASF recently was awarded the 1985 ITA/TIME magazine "Man of the Year" award, "in behalf of a grateful industry, to commemorate the 50th anniversary of the invention magnetic tape recording." The award was made at the International Tape/Disc Association's annual seminar to Professor Manfred Heckle, head of BASF's Information Systems Operating Division. Flanking Professor Heckle during the ceremony were historic examples of early BASF audio tape, and a Magnetophone — the world's first tape recorder/player.

THE VIDEOTAPE PRODUC-**TION ASSOCIATION's Engineering** Committee has awarded VPA Special Achievement in Engineering Monitor Awards to AMPEX, MCI QUANTEL and STUDER REVOX AMERICA. The Monitor Award to Ampex has been made in recognition of the VPR-3 oneinch videotape recorder; to MCI Quantel for its DPS-7000 Paint Box digital graphics system; and to Studer for its Model A810 tape machine with center-track timecode channel. The formal award presentations were made at the Monitor Gala held on June 10 at the New York State Theater, Lincoln Center.

• EUROPA TECHNOLOGY, Venice, CA, has been named as exclusive U.S. distributor for the QUANTEC QRS Room Simulator, a four-input/stereo digital reverb and special effects processor, and the QRS/L, a mono-in/ stereo-out version of the QRS. The company already acts as distributor for several European manufacturers, including PPG and Oxford synthesizers, Dynacord digital drums, MDB Window Recorder, and WAL bass guitars. In addition, Europa has reduced the prouser price of the Quantec Room Simulator from \$10,000 to \$7,995.


• JBL, INC. has formed a new company from its professional products division, according to Ron Means, the company's newly-elected president. JBL **PROFESSIONAL** is one of four units recently created as a result of market growth; the consumer division is now known as Harman-America, the exporting group as JBL International, and the manufacturing arm as Harman-Manufacturing. As a result of the company restructuring, Mark Gander. formerly product manager, has been promoted to VP/marketing of JBL Professional, while former sales manager Ken Lopez has been named VP/sales. • TRIDENT U.S.A., INC. has relocated to new offices in Los Angeles. Assuming responsibilities as president of U.S. operations is Lon LeMaster, who has an extensive background in the recording industry, and a variety of experience in sales and marketing with Everything Audio. "The industry, as


well as Trident UK, will be better served with the Los Angeles location," LeMaster said during a transition meeting with Jim Camacho, former company president. The new company address is: 308 North Stanley Avenue, Los Angeles, CA 90036. (213) 933-7555.

ADA SIGNAL PROCESSORS, INC. has moved to a larger sales, service and manufacturing facility at 7303D Edgewater Drive, Oakland, CA 94621.(415)632-1323 and (800)241-8888. • THE TIME CODE HANDBOOK, written by Walter A. Hickma, president of Cipher Digital, Inc., and Milan Merhar, has been reprinted by **Bang** Campbell Associates. The booklet is considered by many pro-audio users to offer an exceptionally clear and concise description of SMPTE timecode operation and its audio and video applications. Contact Nancy Marsh at (617) 548-1309 for current prices and availability

• VALLEY AUDIO, INC. and DIS-CRETE RESEARCH, LTD., England, have joined forces to pursue mutual interests in the areas of audio/video facility design and consultation. Both companies have extensive experience in the electronic system and acoustical design and construction of studios and production facilities — Discrete recently completed two mix rooms for Utopia and Odyssey Studios, London, while Valley Audio handled a new LEDE room for Acorn Sound Studios, Nashville, and an LEDE facility for The Welk Music Group. Valley Audio also will be marketing an all-dome monitor system designed by Neil Grant, technical director of Discrete Research. Further details are available from Valley Audio's Bob Todrank at (615) 383-4732.

THE ASSOCIATION OF PRO-• FESSIONAL RECORDING STUDIOS, England, has organized a week-long Studio Engineer's Course, to be held at the University of Surrey, Guilford, from September 13 thru 20. Following a pair of optional revision sessions on the first two days, participants will be provided with seminars and tutorial sessions that cover the following subjects: Standards and Measurements; Mixer Design; Conventional and Ambisonic Surround-Sound Mixdown; Classical Recording; Acoustics of Musical Instruments; Monitoring, Listening and Metering; Noise Reduction; Studio Acousics; Maintenance Practice; Digitizing Sound, Error Correction and Storage; Timecode and Synchronization; Digital Mixing; Recording and Microphone Techniques; Mastering for Compact Disc; Cassette Duplication; Disk Cutting; Sound Balancing for Stereo TV; Video Post Production; and "The Role of the Pop Producer." Evening workshop sessions will cover Digital Editing Techniques using the Sony PCM-1610 system, Test Equipment, Analog Mastering and Comparison with Digital, and hands-on remix techniques for rock and classical recordings. ... continued overleaf -





We have the necessary top quality hardware: Corners, handles, catches, aluminum, extrusions, cables, connectors, vinyl and speakers. Write for free 60 page brochure and price-list. Please send 2 \$ for postage.

> FCC-Fittings Hawthorne, NJ 07506 Postbox 356 e Phone: 201 423 4405

News

Costs for the course, which will be limited to 45 participants, are UK pounds 455 for APRS member studios and organizations, and UKpounds 495 for non-members. Further details are available from the APRS Secretary, Edward Masek, 23 Chestnut Avenue, Chorleywood, WD3 4HA, England. Telephone: 01144923-772907 Telex: 24224, ref 258.

- People on the Move -• Steve Blake has been named sales consultant for Lake Systems Corporation, the Boston-based equipment supply and installation company, with responsibility for audio/ video and acoustical system design. In addition. Jim Cook has joined the firm as audio sales consultant to the radio, television and recording-studio industries, while Luke Furr has been named sales engineer with responsibility for design and sales of turnkey systems to the pro-audio/video industry. All three individuals join Lake Systems from Professional Recording and Sound, Boston. Lake Systems recently acquired Harrison Systems' line of music recording and production consoles, and also has been appointed exclusive dealer for Otari tape machines in the New England area.

• Larry Shank has been appointed as a TEF

THIS ISSUE OF *R-E/P* IS SPONSORED BY THE FOLLOWING LIST OF ADVERTISERS

A&R Record Manufacturing Co 92
AKG Acoustics 53
AMEK 4
AXE
Adray's 152
Agfa Gevaert
Allen & Heath Brenell
Alaba Audio 100
Alpha Audio
Ampex Corporation 15
Amtel Systems 117
Aphex Systems, Ltd
Applied Research and Technology 28
Audio+Design Recording 73
Audio Engineering Associates 101
Audio Productive, Inc 157
Audio-Technica US 135
Auratone
Auteri 14
B&B Systems 113
Bertech Organization 156
Beyer Dynamic 59
Bryston
CMS Digital
Canare
Capital Magnetice
Capitol Magnetics
Carvin Manufacturing Co 131
Cerwin Vega 49
Cetec Gauss 107
Countryman Associates
Crown International 7 41 147
Crown International 7,41,147
DOD Electronics 56
DOD Electronics
DOD Electronics 56 dbx, Inc 35 DeltaLab Research 10
DOD Electronics56dbx, Inc35DeltaLab Research10Digital Entertainment Corp.8-9
DOD Electronics 56 dbx, Inc 35 DeltaLab Research 10 Digital Entertainment Corp. 8-9 Eventide Clockworks 61,63
DOD Electronics 56 dbx, Inc 35 DeltaLab Research 10 Digital Entertainment Corp. 8-9 Eventide Clockworks 61,63
DOD Electronics 56 dbx, Inc 35 DeltaLab Research 10 Digital Entertainment Corp. 8-9 Eventide Clockworks 61,63 Everything Audio 32
DOD Electronics56dbx, Inc35DeltaLab Research10Digital Entertainment Corp.8-9Eventide Clockworks61,63Everything Audio32FCC Fittings157Fostex37
DOD Electronics56dbx, Inc35DeltaLab Research10Digital Entertainment Corp.8-9Eventide Clockworks61,63Everything Audio32FCC Fittings157Fostex37
DOD Electronics56dbx, Inc35DeltaLab Research10Digital Entertainment Corp.8-9Eventide Clockworks61,63Everything Audio32FCC Fittings157Fostex37Full Compass Systems130
DOD Electronics56dbx, Inc35DeltaLab Research10Digital Entertainment Corp.8-9Eventide Clockworks61,63Everything Audio32FCC Fittings157Fostex37Full Compass Systems130GML, Inc.29
DOD Electronics56dbx, Inc35DeltaLab Research10Digital Entertainment Corp.8-9Eventide Clockworks61,63Everything Audio32FCC Fittings157Fostex37Full Compass Systems130GML, Inc.29Garfield Electronics145
DOD Electronics56dbx, Inc35DeltaLab Research10Digital Entertainment Corp.8-9Eventide Clockworks61,63Everything Audio32FCC Fittings157Fostex37Full Compass Systems130GML, Inc.29Garfield Electronics145Goldline90
DOD Electronics56dbx, Inc35DeltaLab Research10Digital Entertainment Corp.8-9Eventide Clockworks61,63Everything Audio32FCC Fittings157Fostex37Full Compass Systems130GML, Inc.29Garfield Electronics145Goldline90Gotham Audio Corp.13
DOD Electronics56dbx, Inc35DeltaLab Research10Digital Entertainment Corp.8-9Eventide Clockworks61,63Everything Audio32FCC Fittings157Fostex37Full Compass Systems130GML, Inc.29Garfield Electronics145Goldline90Gotham Audio Corp.13HRC Magnetics93
DOD Electronics56dbx, Inc35DeltaLab Research10Digital Entertainment Corp.8-9Eventide Clockworks61,63Everything Audio32FCC Fittings157Fostex37Full Compass Systems130GML, Inc.29Garfield Electronics145Goldline90Gotham Audio Corp.13HRC Magnetics93Hardy Company125
DOD Electronics56dbx, Inc35DeltaLab Research10Digital Entertainment Corp.8-9Eventide Clockworks61,63Everything Audio32FCC Fittings157Fostex37Full Compass Systems130GML, Inc.29Garfield Electronics145Goldline90Gotham Audio Corp.13HRC Magnetics93Harrison Systems109
DOD Electronics56dbx, Inc35DeltaLab Research10Digital Entertainment Corp.8-9Eventide Clockworks61,63Everything Audio32FCC Fittings157Fostex37Full Compass Systems130GML, Inc.29Gotham Audio Corp.13HRC Magnetics93Hardy Company125Harrison Systems109Hy James75
DOD Electronics56dbx, Inc35DeltaLab Research10Digital Entertainment Corp.8-9Eventide Clockworks61,63Everything Audio32FCC Fittings157Fostex37Full Compass Systems130GML, Inc.29Gotham Audio Corp.13HRC Magnetics93Hardy Company125Harrison Systems109Hy James75IAN Communications Group, Inc.100
DOD Electronics56dbx, Inc35DeltaLab Research10Digital Entertainment Corp.8-9Eventide Clockworks61,63Everything Audio32FCC Fittings157Fostex37Full Compass Systems130GML, Inc.29Gotham Audio Corp.13HRC Magnetics93Hardy Company125Harrison Systems100Hy James75IAN Communications Group, Inc.100Institute of Audio Research154
DOD Electronics56dbx, Inc35DeltaLab Research10Digital Entertainment Corp.8-9Eventide Clockworks61,63Everything Audio32FCC Fittings157Fostex37Full Compass Systems130GML, Inc.29Garfield Electronics145Goldline90Gotham Audio Corp.13HRC Magnetics93Hardy Company125Harrison Systems109Hy James75IAN Communications Group, Inc.100Institute of Audio Research154JBL, Inc.71
DOD Electronics56dbx, Inc35DeltaLab Research10Digital Entertainment Corp.8-9Eventide Clockworks61,63Everything Audio32FCC Fittings157Fostex37Full Compass Systems130GML, Inc.29Garfield Electronics145Goldline90Gotham Audio Corp.13HRC Magnetics93Harrison Systems109Hy James75IAN Communications Group, Inc.100Institute of Audio Research154JBL, Inc.71JRF Co.58
DOD Electronics56dbx, Inc35DeltaLab Research10Digital Entertainment Corp.8-9Eventide Clockworks61,63Everything Audio32FCC Fittings157Fostex37Full Compass Systems130GML, Inc.29Garfield Electronics145Goldline90Gotham Audio Corp.13HRC Magnetics93Hardy Company125Harrison Systems109Hy James75IAN Communications Group, Inc.100Institute of Audio Research154JBL, Inc.71JRF Co.58JVC Company of America27
DOD Electronics56dbx, Inc35DeltaLab Research10Digital Entertainment Corp.8-9Eventide Clockworks61,63Everything Audio32FCC Fittings157Fostex37Full Compass Systems130GML, Inc.29Garfield Electronics145Goldline90Gotham Audio Corp.13HRC Magnetics93Hardy Company125Harrison Systems109Hy James75IAN Communications Group, Inc.100Institute of Audio Research154JBL, Inc.71JRF Co.58JVC Company of America27Jensen Transformers127
DOD Electronics56dbx, Inc35DeltaLab Research10Digital Entertainment Corp.8-9Eventide Clockworks61,63Everything Audio32FCC Fittings157Fostex37Full Compass Systems130GML, Inc.29Gotham Audio Corp.13HRC Magnetics93Hardy Company125Harrison Systems109Hy James75IAN Communications Group, Inc.100Institute of Audio Research154JBL, Inc.71JRF Co.58JVC Company of America27Jansen Transformers127La Salle Music87
DOD Electronics56dbx, Inc35DeltaLab Research10Digital Entertainment Corp.8-9Eventide Clockworks61,63Everything Audio32FCC Fittings157Fostex37Full Compass Systems130GML, Inc.29Garfield Electronics145Goldine90Gotham Audio Corp.13HRC Magnetics93Hardy Company125Harrison Systems109Hy James75JAN Communications Group, Inc.100Institute of Audio Research154JBL, Inc.71JRF Co.58JVC Company of America27Jensen Transformers127La Salle Music87Lake Systems67
DOD Electronics56dbx, Inc35DeltaLab Research10Digital Entertainment Corp.8-9Eventide Clockworks61,63Everything Audio32FCC Fittings157Fostex37Full Compass Systems130GML, Inc.29Garfield Electronics145Goldine90Gotham Audio Corp.13HRC Magnetics93Hardy Company125Harrison Systems109Hy James75JAN Communications Group, Inc.100Institute of Audio Research154JBL, Inc.71JRF Co.58JVC Company of America27Jensen Transformers127La Salle Music87Lake Systems67
DOD Electronics56dbx, Inc35DeltaLab Research10Digital Entertainment Corp.8-9Eventide Clockworks61,63Everything Audio32FCC Fittings157Fostex37Full Compass Systems130GML, Inc.29Garfield Electronics145Goldine90Gotham Audio Corp.13HRC Magnetics93Hardy Company125Harrison Systems109Hy James75JAN Communications Group, Inc.100Institute of Audio Research154JBL, Inc.71JRF Co.58JVC Company of America27Jensen Transformers127La Salle Music87Lake Systems67
DOD Electronics56dbx, Inc35DeltaLab Research10Digital Entertainment Corp.8-9Eventide Clockworks61,63Everything Audio32FCC Fittings157Fostex37Full Compass Systems130GML, Inc.29Gotham Audio Corp.13HRC Magnetics93Hardy Company125Harrison Systems109Hy James75IAN Communications Group, Inc.100Institute of Audio Research154JBL, Inc.71JRF Co.58JVC Company of America27Jansen Transformers127La Salle Music87

Mitsubishi Pro-Audio Group
Monster Cable 129
NAGRA Magnetic Recorders 146
Rupert Neve, Inc
New England Digital 19
New World Audio 6
Nikko Audio 97
Ocean Audio 154
Omni Craft, Inc 157
Orban Associates 51,119
Otari Corporation
Peavey Electronics
Polyline Corp
QSC Audio Products
Quad-Eight/Westrex
RAMSA/Panasonic
Rane Corporation
Resolution
Rocktron Corp
SCV Audio
Saki Magnetics
Samson 12
Sanken Microphones
Schoeps
Selco
Skyelabs 104
Sony
Sound Workshop
Soundcraft 20-21
Soundcraft
Soundcraft 20-21 Soundtracs, Inc 120 Sprague Magnetics, Inc 92
Soundcraft 20-21 Soundtracs, Inc 120 Sprague Magnetics, Inc 92 Standard Tape Labs 148
Soundcraft 20-21 Soundtracs, Inc 120 Sprague Magnetics, Inc 92 Standard Tape Labs 148
Soundcraft20-21Soundtracs, Inc120Sprague Magnetics, Inc92Standard Tape Labs148Studer Revox/America85,161Studio Technologies115
Soundcraft20-21Soundtracs, Inc120Sprague Magnetics, Inc92Standard Tape Labs148Studer Revox/America85,161Studio Technologies115Summit Audio150
Soundcraft20-21Soundtracs, Inc120Sprague Magnetics, Inc92Standard Tape Labs148Studer Revox/America85,161Studio Technologies115Summit Audio150Synchronous Technologies83
Soundcraft20-21Soundtracs, Inc120Sprague Magnetics, Inc92Standard Tape Labs148Studer Revox/America85,161Studio Technologies115Summit Audio150Synchronous Technologies83TASCAM Division/TEAC Corp31
Soundcraft20-21Soundtracs, Inc120Sprague Magnetics, Inc92Standard Tape Labs148Studer Revox/America85,161Studio Technologies115Summit Audio150Synchronous Technologies83TASCAM Division/TEAC Corp31TOA Electronics64
Soundcraft20-21Soundtracs, Inc120Sprague Magnetics, Inc92Standard Tape Labs148Studer Revox/America85,161Studio Technologies115Summit Audio150Synchronous Technologies83TASCAM Division/TEAC Corp31TOA Electronics64Tannoy57
Soundcraft20-21Soundtracs, Inc120Sprague Magnetics, Inc92Standard Tape Labs148Studer Revox/America85,161Studio Technologies115Summit Audio150Synchronous Technologies83TASCAM Division/TEAC Corp31TOA Electronics64Tannoy57Telex Communications26
Soundcraft20-21Soundtracs, Inc120Sprague Magnetics, Inc92Standard Tape Labs148Studer Revox/America85,161Studio Technologies115Synchronous Technologies83TASCAM Division/TEAC Corp31TOA Electronics64Tannoy57Telex Communications263M Companies38-39
Soundcraft20-21Soundtracs, Inc120Sprague Magnetics, Inc92Standard Tape Labs148Studer Revox/America85,161Studio Technologies115Summit Audio150Synchronous Technologies83TASCAM Division/TEAC Corp31TOA Electronics64Tannoy57Telex Communications263M Companies38-39Trend Textiles105
Soundcraft20-21Soundtracs, Inc120Sprague Magnetics, Inc92Standard Tape Labs148Studier Revox/America85,161Studio Technologies115Summit Audio150Synchronous Technologies83TASCAM Division/TEAC Corp31TOA Electronics64Tannoy57Telex Communications263M Companies38-39Trend Textilies105Trident U.S.A.123
Soundcraft20-21Soundtracs, Inc120Sprague Magnetics, Inc92Standard Tape Labs148Studier Revox/America85,161Studio Technologies115Summit Audio150Synchronous Technologies83TASCAM Division/TEAC Corp31TOA Electronics64Tannoy57Telex Communications263M Companies38-39Triend Textilies105Trident U.S.A.123Turbosound, Inc.88
Soundcraft20-21Soundtracs, Inc120Sprague Magnetics, Inc92Standard Tape Labs148Studer Revox/America85,161Studio Technologies115Summit Audio150Synchronous Technologies83TASCAM Division/TEAC Corp31TOA Electronics64Tannoy57Telex Communications263M Companies38-39Trident U.S.A.123Turbosound, Inc.88U.S. Audio81
Soundcraft20-21Soundtracs, Inc120Sprague Magnetics, Inc92Standard Tape Labs148Studer Revox/America85,161Studio Technologies115Summit Audio150Synchronous Technologies83TASCAM Division/TEAC Corp31TOA Electronics64Tannoy57Telex Communications263M Companies38-39Trident U.S.A.123Turbosound, Inc.88US.Audio81UCLA Extension153
Soundcraft 20-21 Soundtracs, Inc 120 Sprague Magnetics, Inc 92 Standard Tape Labs 148 Studer Revox/America 85,161 Studio Technologies 115 Synchronous Technologies 83 TASCAM Division/TEAC Corp 31 TOA Electronics 64 Tannoy 57 Telex Communications 26 3M Companies 38-39 Trident U.S.A. 123 Turbosound, Inc. 88 US. Audio 81 UCLA Extension 153 URSA MAJOR 16
Soundcraft20-21Soundtracs, Inc120Sprague Magnetics, Inc92Standard Tape Labs148Studer Revox/America85,161Studio Technologies115Summit Audio150Synchronous Technologies83TASCAM Division/TEAC Corp31TOA Electronics64Tannoy57Telex Communications263M Companies38-39Trident U.S.A.123Turbosound, Inc.88US. Audio81UCLA Extension153URSA MAJOR16University of Sound Arts80
Soundcraft20-21Soundtracs, Inc120Sprague Magnetics, Inc92Standard Tape Labs148Studer Revox/America85,161Studio Technologies115Summit Audio150Synchronous Technologies83TASCAM Division/TEAC Corp31TOA Electronics64Tannoy57Telex Communications263M Companies38-39Triend Textiles105Tribent U.S.A123Turbosound, Inc.88U.S. Audio81UCLA Extension153URSA MAJOR16University of Sound Arts80Valley People102-103
Soundcraft20-21Soundtracs, Inc120Sprague Magnetics, Inc92Standard Tape Labs148Studer Revox/America85,161Studio Technologies115Summit Audio150Synchronous Technologies83TASCAM Division/TEAC Corp31TOA Electronics64Tannoy57Telex Communications263M Companies38-39Trident U.S.A.123Turbosound, Inc.88U.S. Audio153URSA MAJOR16University of Sound Arts80Valley People102-103Vertigo Recording Services150
Soundcraft20-21Soundtracs, Inc120Sprague Magnetics, Inc92Standard Tape Labs148Studer Revox/America85,161Studio Technologies115Summit Audio150Synchronous Technologies83TASCAM Division/TEAC Corp31TOA Electronics64Tannoy57Telex Communications263M Companies38-39Trident U.S.A.123Turbosound, Inc.88U.S. Audio153URSA MAJOR16University of Sound Arts80Valley People102-103Vertigo Recording Services150Westlake Audio22
Soundcraft20-21Soundtracs, Inc120Sprague Magnetics, Inc92Standard Tape Labs148Studer Revox/America85,161Studio Technologies115Summit Audio150Synchronous Technologies83TASCAM Division/TEAC Corp31TOA Electronics64Tannoy57Telex Communications263M Companies38-39Trindent U.S.A.123Turbosound, Inc.88U.S. Audio81UCLA Extension153URSA MAJOR16University of Sound Arts80Valley People102-103Vertigo Recording Services150Westlake Audio22Whirtwind154
Soundcraft20-21Soundtracs, Inc120Sprague Magnetics, Inc92Standard Tape Labs148Studer Revox/America85,161Studio Technologies115Summit Audio150Synchronous Technologies83TASCAM Division/TEAC Corp31TOA Electronics64Tannoy57Telex Communications263M Companies38-39Trindent U.S.A.123Turbosound, Inc.88U.S. Audio81UCLA Extension153URSA MAJOR16University of Sound Arts80Valley People102-103Vertigo Recording Services150Westlake Audio22Whirtwind154White Instruments151
Soundcraft20-21Soundtracs, Inc120Sprague Magnetics, Inc92Standard Tape Labs148Studer Revox/America85,161Studio Technologies115Summit Audio150Synchronous Technologies83TASCAM Division/TEAC Corp31TOA Electronics64Tannoy57Telex Communications263M Companies38-39Triend Textilies105US. Audio81UCLA Extension153URSA MAJOR16University of Sound Arts80Valley People102-103Vertigo Recording Services150Westlake Audio22Whirkwind154White Instruments151Wolf Associates69
Soundcraft20-21Soundtracs, Inc120Sprague Magnetics, Inc92Standard Tape Labs148Studer Revox/America85,161Studio Technologies115Summit Audio150Synchronous Technologies83TASCAM Division/TEAC Corp31TOA Electronics64Tannoy57Telex Communications263M Companies38-39Trind Textilies105Tribosound, Inc.88U.S. Audio81UCLA Extension153URSA MAJOR16University of Sound Arts80Valley People102-103Vertigo Recording Services150Westlake Audio22Whirk ind instruments154White Instruments154World Records91
Soundcraft20-21Soundtracs, Inc120Sprague Magnetics, Inc92Standard Tape Labs148Studier Revox/America85,161Studio Technologies115Summit Audio150Synchronous Technologies83TASCAM Division/TEAC Corp31TOA Electronics64Tannoy57Telex Communications263M Companies38-39Triend Textilies105US. Audio81UCLA Extension153URSA MAJOR16University of Sound Arts80Valley People102-103Vertigo Recording Services150Westlake Audio22Whirkwind154White Instruments151Wolf Associates69

salesman at Crown International, where he will be responsible for the marketing of the TEF 10 Systems Analyzer/Computer, TEF technology, and coordinating TEF markets. Prior to joining Crown, Shank spent four and a half years with the Burroughs Corporation, selling mainframe computers and specializing in telecommunications and on-line terminals. Also, **Tim Kueppers** has joined the company as engineer in the company's Prototype Engineering Group, where he will be responsible for working on microphone and electronics prototypes, and preparing them for production.

• David Post has joined Shelton Leigh Palmer & Company, the New York-based commercials production and composition company, as executive producer and marketing representative. His prior experience includes marketing representation for several west-coast sound equipment manufacturers. A pianist, Post has played with John Hardy in San Francisco, and also led his own bands in the New York Area.

• Ron Lagerlof has been named vicepresident and general manager of Studio Services, Inc., the Dallas-based equipment supply, installation, acoustic design and custom special-product company. Lagerlof joins the company from Otis Conner Companies, where as chief engineer he was responsible for the construction of Studio Center, Otis' personal-use studio. Other credits include the installation of three studios for The Dallas Sound Lab. Also joining the company as service manager is Wayne Kirkwood.

• Steve Lichtenauer, of Lichtenauer and Associates, has been appointed by Telex Communications as representative for Northern California, following six years of sales and marketing with the company's Pro-Audio Division.


• Bob Ringer, formerly president of Vidtronics, Inc., has been named president of RTS Systems, Inc. Also, Shelley Brown, former co-owner of Sunwest Marketing, has assumed the position of sales manager.

• Philip M. Ritto has been promoted from marketing manager of Video Tape Products to director of marketing at the Ampex Magnetic Tape Division, where he will assume responsibility for the development of all international and U.S. marketing programs. Jeff Levison has been appointed Cinema Sound Consultant at Aphex Systems, Ltd., with responsibility for final development of the company's new range of Cinema Matrix and SQ Surround Sound decoders, and will act as a consultant to pro-user installations. Levison, who also will remain a principal in Celluloid Services, Hollywood, previously was responsible for planning sound installations at the MCA Universal Studio Tours, including the complex system used during the "Conan The Barbarian" presentation.

• Gary Hall has been named digital sales engineer of Sony Corporation of America's Professional Audio Division, with responsibility that includes customer consulting and training. Prior to joining Sony, he operated his own audio electronics service and consulting business based in Boston, and has also held design engineering and marketing positions at Lexicon, Inc. Hall will be based at Sony's Paramas, New Jersey, regional office.

R-e/p 158 🗆 June 1985

Studer Audio: Advanced Recording Systems



The hardware is typically Studer. The software is simply astounding.

The transport mechanics in our new A820 Analog Master Recorder are solid, stable, and precision-crafted in the Swiss tradition. That's all typically Studer. What's new is an ingenious network of softwarecontrolled operating systems.

Future Perfect. The A820 is designed to meet the demands of tomorrow's computer-controlled audio production facilities. Multiple onboard microprocessors control all operating sub-systems, including capstan drive, spooling motors, and audio parameter settings. Most operating features are user programmable, allowing you to tailor an A820 to your exact needs in a matter of minutes. If your needs change, you simply re-program your features. Also, virtually every operating feature of the A820 may be accessed and controlled through an optional RS232/RS422 serial data port.

<u>Gentle on the Wind</u>. The A820 handles your valuable tapes with kid gloves. The DC capstan motor starts, following a defined ramp, only after the pinch roller is engaged. A closed loop servo system monitors tape tension and reel inertia to provide optimum acceleration and braking. Both tape tension and tape winding speeds are user programmable.

The Wheel Thing. The A820's dual thumbwheel shuttle/edit control makes tape-cut editing a breeze. One wheel fast winds tape in either direction at increasing speeds while the other precisely positions tape for the edit.

Also Noteworthy. The A820 incorporates Studer's new generation of phase compensated audio electronics, available with either transformer or active balanced inputs and outputs. In sound quality, the A820 takes a quantum leap ahead of recorders made just a few years ago. Options for the A820 include a center-track SMPTE time code channel and test generator.

The Payback. The "hardware" in the Studer A820 is made to give you dependable service for years to come. That's the Studer tradition. Plus, with its advanced software, the A820 also does more different jobs, gets more jobs done in less time, and produces sonically superior results. That's the bottom line in any upgrading program.

For more information on the new A820 Analog Master Recorder, please contact: Studer Revox America, 1425 Elm Hill Pike, Nashville, TN 37210: (615) 254-5651.

STUDER



Digital Energy Conversion Amplification[™] A new standard of power. Brought to you by Peavey via the DECA"-700 and DECA"-1200 power amps. The world's first (and only) 90 percent efficient and truly digital power amplifiers.

Because linear amplification allows at best between 40 and 60 percent efficiency, we knew that in order to manufacture a 90 percent efficient power amp, we would have to depart from conventional technology. DECA'' is not a conventional Class AB amplifier passed off under some "fancy"name. Its technology isn't analog. It's a totally new approach on which we have applied for six patents.

The DECA-700 and DECA-1200 power amps deliver time after time with virtually no heat, very little mass (24 and 26 pound units) and 90 percent efficiency. The DECA-700 specs out at a rated minimum power output of 350 watts RMS per channel into 4 ohms and 700 watts RMS into 8 ohms (in bridge mode). Our DECA-1200 is rated at minimum power of 600 watts RMS into 4 ohms and 1200 watts RMS into 8 ohms (in bridge mode). Other teatures include DDT" compression circuitry to prevent amplifiler overload, absolutely no measurable TIM or slew rate induction distortion, multiple overload output and load protection teatures. They are both available in a 19" rack mount (two space) configuration.

DECA Technology. Yesterday our competitors said it couldn't be done. Today they're wanting to know how we did it.

Discover for yourself DECA" power amps by visiting your nearest authorized Peavey dealer. Or send \$1.00 to Peavey Electronics, 711 A Street, Meridian, MS 39301 and we'll send you our Professional Audio Systems catalog with specs and features of the DECA Power amps.





EVOLT

VCIIA

- 15

45

5

OL

ruideon erch #144

DIG TAL ENERGY CONVERSION AMPLIFIER

For sale seta

-54

-18 -12

EVOLT

ACINE