# \$10.00 £5.00 lune 2000



THE INTERNATIONAL PROFESSIONAL AUDIO MAGAZINE FOR RECORDING, POSTPRODUCTION AND BROADCAST

EXCLUSIVES

**AKG C2000B** tc electronic Spark Minnetonka MX51 Lab Gruppen 300 Stage Tec A-D Mackie HR824 Helios EQI Wendt X2 dbx 386



というはもいくしたらかいい

Fast, wide and hard recording

WIN A SONIFEX RB-DA6 DISTRIBUTION AMPLIFIER THE MULTICHANNEL MIKING DEBATE

**GARY KATZ: THE DAN MAN** 

**SWETTENHAM** 

**POSTING THE GREEN MILE** 


**A** Tribute



**RICHARD** 



Buena Vista Sound, Hollywood



Skywalker Sound, Hollywood



Todd-AO, Hollywood



Berliner Synchron, Germany



Les Auditoriums de Boulogne



Warner Brothers, Burbani



International Revording, Italy

# AMS Neve DFC

The New World
Standard
in Film Mixing



# Digital First – Digital Best

The award winning DFC is an integral part of AMS Neve's solution for a connected world and forms a major part of AMS Neve's WorkFlow™ initiative.



HEAD OFFICE – AMS Neve plc · Billington Road · Burnley Lancs BB11 5UB · England Tel: +44 (0) 1282 457011 · Fax: +44 (0) 1282 417282

The Academy of Motion Picture Arts and Sciences has recognised the AMS Neve DFC as the first fully digital audio mixing console specifically designed for post-production film mixing.

The Scientific and Engineering Award for 1999 – presented to Mark Crabtree, Huw Gwilym and Karl Lynch of AMS Neve pic for the design of the DFC.

www.ams-neve.com

Editorial

On success in the studio, on the radio and on the turntable

Soundings Professional audio, post and broadcast news

Competition Your chance to win a special

Sonifex RB-DA6 distribution amplifier in Studio Sound's new High Gain competition

**World Events** 

4 World Events
Updating the professional's personal events calendar

#### REVIEWS

Fostex D1624 OExclusive: High-resolution nonlinear multitrack machine

8 Minnetonka MX5 I Exclusive: Virtual surround for Yamaha DSP Factory

Wendt X2 Exclusive: Mixing magic for location recordists

∠tc electronic Spark Exclusive: A soft option for digital editing

26 Lab Gruppen 300
The definitive amplifier review

3 Helios EQ1 Lunchbox Exclusive: The return of a classic analogue equaliser

4dbx 386 Texclusive: Good old microphone in, nice new digits out

Stage Tec Reference A-D SExclusive: Mastering the conversion process

3 8 beyerdynamic DTI 50 Updating a standard in studio headphones

AKG C2000B Exclusive: Latest Austrian studio condenser mic

Soundscape R'Ed EDL ∠Renewed functionality for the Soundscape workstation

44 Mackie HR824
The definitive loudspeaker review

#### **FEATURES**

Interview: Gary Katz OThe ultimate Dan Fan

**Horizons:** 

5 O Digital Radio Mics

Technology's new frontier

**Postproduction:** ∠The Green Mile

New sounds from Old Sparky

**Special Focus:** The future of the DAW Defining tomorrow's workstation

**Special Focus:** Short-run replication CD copying for the studio

Tribute: ∠Dick Swettenham The passing of a pioneer

 □ Recording: ) Imagine Lennon's classic on DVD

Horizons:
Multichannel miking Hot debate on modern mic issues

Special Focus: Studio furniture

Changing times and changing rooms

Facility: Audis Boulogne Mega Parisian film complex

#### COMMENT

86 Comment From our UK and US-based correspondents

**Broadcast** Technical breakthrough to marketing hype, digital radio is here

Open mic
Setting the scene on modern marketing methods and madness

#### **TECHNOLOGY**

Dr John ∠Transforms and spectra, part 3



#### Have you heard the news?

When you next visit the Studio Sound web-site simply enter your email in the box and get our weekly news update

isit our comprehensive Studio Sound vor reviews and features on www.prost

June 2000 Studio Sound



# A question of outlook

A NUMBER OF INTERESTING POINTS are raised in our look at the prognosis of the DAW in this issue. While the devil's advocate is clearly being played on page 57 it is the changing nature of the environment in which the DAW operates that surfaces as the issue rather than a shortcoming of power and application.

In too many people's minds the cliched view of the DAW still remains a picture of an inclined and button-rich worksurface dominated by a green screen, and you could argue quite convincingly that the essential operational elements required to achieve DAW status have remained largely unchanged over the years. Bolt-ons and enhancements, such as larger and faster storage and processing which have led most significantly to increases in tracks, have only improved on the fundamental duties. Yet the stand-alone nature of these audio monoliths has slowly been eroded as you'll find representations tied with sequencing, as widely available and profession-indiscriminate desktop utilities, and increasingly buried within larger picture editing motherships. It is the last of these that could be regarded as the fulfilment of what some see as the intermediate solution of our state-of-the-art combined and intergrated DAW-digital mixer-nonlinear, video-playback package.

When you create a DVD you are dealing in a variety of different media simultaneously with none of the artificial craft and discipline divisions that exist at other stages of its production chain. Elsewhere there are broadcast programmes produced in video-edit suites without resort to a dedicated audio professional and you will find many Soundscape and Yamaha cards working well outside the realm of audio rooms.

Not very many years ago I ploughed a furrow on the impending impact of picture systems with audio capability on the sound operator's lot. Opinions were divided on whether such developments were a fuss about nothing or a threat. Economic pressures will cause the fuss that ensures that previously disparate processes will become combined. Whether this is a threat depends entirely on your outlook and whether you want to take advantage of it.

Zenon Schoepe, executive editor

# Strings 'n' things

WHETHER DANCE MUSIC was the catalyst for the rise of the European project studio, or whether the project studio was an essential ingredient in the rise and rise of European dance music, is a moot point. Either way, the two are inextricably linked as one of the Nemeses of major recording studios. The damage done to the lower end of the commercial recording market by Tascam's first Portastudio is as nothing when compared to the sustained onslaught of successful records made in project rooms rather than bigger commercial facilities. But the swing back towards traditional recording venues seems to be gathering momentum.

It is easy to identify the elements that made dance a bedroom gift: drums sampled from vinyl or prepackaged in a drum machine, bass lines perfectly delivered by a sequencer, piano and strings from countless synthesiser modules packed with 'dance' patches... Only the topline vocal of the mainstream dance anthem promises anything traditional—maybe. But given dance's success and proliferation, the question is: how to imbue such a formulaic sound with renewed appeal? And the current answer seems to be a return to the old-fashioned acoustic sounds that the genre had initially so readily discarded.

Let's start with last year's UK chart success of Touch and Go's 'Would You...'—an otherwise unremarkable single lifted in part by the plaintive female plea 'Would you go to bed with me?', but mostly by a trumpet lick light-years beyond the capabilities of any synth or sampler. More recently, Moloko's 'The Time is Now' topped the UK charts—an unashamed dance track reliant on a token sequenced bass drum, acoustic piano and guitars, and lavish strings arranged by Audrey Riley. Since then, MJ Cole's charting 'Crazy Love' has sought to further the cause of UK garage music with a captivating samples string lick that could only have been more beguiling had it been delivered by a real string section.

Admittedly, most of Moloko's *Things to Make and Do* album (wasn't that an Angletraxx single from the seventies?) is unashamedly electronic, as is William Orbit's interpretation of Samuel Barber's 'Adagio for Strings', but the message seems clear—dance music is offering to make peace over studio practice. And we all know that there's no substitute for a good mic, a good preamp and the expertise to use them. Or, for that matter, for a talented violinist...

Tim Goodyer, editor



**Incorporating Broadcast Engineering** June 2000. Vol 42. No 6. ISSN 0144 5944

Miller Freeman Entertainment Group, A division of Miller Freeman UK Ltd, 8 Montague Close, London Bridge, London SEI 9UR, UK.

Fax: +44 (0)20 7407 7102
Email: studiosound@unmf.com
Net: www.prostudio.com/studiosound

#### Editorial

Executive Editor: Zenon Schoepe
Email: studiosound@unmf.com
Direct line: +44 (0)20 7940 8513
Editor: Tim Goodyer
Email: studiosound@unmf.com
Direct line: +44 (0)20 7940 8578
Production Editor: Peter Stanbury
Email: pstanbury@unmf.com
Direct line: +44 (0)20 7940 8523
Secretary: Eileen Sullivan
Email: esullivan@unmf.com
Direct line: +44 (0)20 7940 8524
Consultants: Francis Rumsey;
John Watkinson

Columnists: **Dan Daley; Barry Fox; Kevin Hilton** 

Bench-testers: Keith Holland; Paul Miller Regular Contributors: Jim Betteridge; Richard Buskin; Simon Croft; Ben Duncan; Dave Foister; Tim Frost; Yasmin Hashmi; Neil Hillman; Rob James; Caroline Moss; Philip Newell; Terry Nelson; Stella Plumbridge; Martin Polon; George Shilling; Simon Trask

#### **Advertisement Sales**

Group Sales Manager: Chris Baillie
Email: cbaillie@unmf.com
Direct line: +44 (0)20 7940 8517
Deputy Ad Manager: Phil Bourne
Email: pbourne@unmf.com
Direct line: +44 (0)20 7940 8542
Classified Sales: Peter Lawn
Email: plawn@unmf.com
Direct line: +44 (0)20 7940 8518
Advertisement Production: Denise Walshe
Email: dwalshe@unmf.com
Direct line: +44 (0)20 7940 8539

Associate Publisher: Joe Hosken
Direct line: +44 (0)20 7940 8602
Circulation Manager: Caroline Chamberlain
Direct line: +44 (0)20 7940 8579
PA to the Publisher: Lianne Davey
Managing Director: Doug Shuard
Publisher: Steve Haysom

# Focused on Film Perfect for Post



#### Does your digital console have

A dedicated user-friendly control surface with up to 96 fully-configured channels and another 96 pre-dub channels?

6 EQ bands on the main channe's and 2 bands on pre-dub?

96 inputs (48 main, 48 pre-dut) from 24 faders?

A flexible stereo channel option!

Varispeed automation which can write and replay at any speed down to zero!

Off-line editing for inserting, removing and swapping sections?

The capability of mixing in surround and stereo simultaneously?

A configurable, programmable 64 x 8 monitor matrix?

A comprehensive installation.

commissioning and training service with unrivalled worldwide support?

#### If it does, relax, it's an SSL Avant.

If not, discover how Avant impoves productivity, enhances creativity and expands your business.

Call to arrange a demonstration.





"We set out to build the most advanced film dubbing theatre in Europe and looked carefully at available digital film consoles. We chose Avant for its sound quality and advanced leature set - and it has now become an integral part of our film mixing facilities at Sun Studio."

Svend Christlansen, Owner, Sun Studio, Copenhagen

## **Solid State Logic**

International Headquarters

Begbroke Oxford OX5 TRU England

Tel: +44 0)1865 842300

Fax: +44 0)1865 842118

Email: sales@solid-state-logic.com

www.solid-state-logic.com

New York

Los Angeles

Tokyo

Paris

Milan

Toronto

Singapore

# The universal favourite even



### **VS-1880**

- 18 track digital recording workstation with 288 virtual tracks
- 28 channel, fully automated digital mixer (18 tracks + 10 input channels)
- 12 gigabyte hard drive gives over 80 hours recording time in 24-bit MTP mode at 44.1khz
- 1 VS-8F2 effect board included, providing 4 mono/2 stereo effects. An additional board can be fitted if required, giving a total of 8 mono/4 stereo effects
- 24-bit A/D-D/A convertors ensure optimum sound quality
- CD mastering is now even faster, and image files can be stored directly on the hard drive
- Emagic Logic VS software [PC/Mac] available free to registered VS users [excluding VS-840 series]



If music is a universal language, then this is where you write the story. These are the blank pages - you provide the pen and the inspiration.

Once you're ready to record your music there are things you should look for which will help you achieve your vision: reliability, clarity, reputation, intuition, flexibility, power. Where do you start?

The Roland VS-1880 18-track hard-disk recorder catapults your music into the professional domain by delivering true 24-bit audio, via world-class effects processors, in a powerhouse package that has seen the V-studio concept sell over 150,000 units world-wide.

VS-1880



# is set to become more popular





#### **VS-CDR** CD writer

- Create your own CDs with ease
- · 4 speed write
- 2 speed re-write 20 speed read
- Fast SCSI-2 interface
- Compatible with PC/MAC computers

Actual appearance and specification of CD burner may vary



#### **DS-90A** reference monitors

- Powered near-field digital reference monitors
- Bi-amplifier design
- Digital inputs-optical and co-axial
- Balanced XLR and TRS 1/4" analogue inputs
- Supports speaker modeling-Listen to your mix through a wide range of speaker types, including pocket radio and white cones

By combining power and ease of use with rock-solid stability, yourcan get on with the job of producing the most professional sounding material possible and then mastering it to CD with the optional CD recorder.

The message is one that's simple, yet powerful. The VS-1880 can make great music sound amazing... with a little help from you, of course.

For more information call (01792) 515 020 www.vstudio.co.uk • www.roland.co.uk



■ Israel's leading studios have recently ordered a total of four Studer 928 analogue consoles for use in applications including TV broadcast and remote recording. The first 928 has been ordered by a 56-input Globus Group GG of Israel and is the largest 928 in Israel, Jerusalem Capital Studios has ordered a 48-input 928 with modifications and customised functions specific to ICS while United Studios of Israel has purchased two 36-input 928s for broadcast transmission—one desk will be installed in a remote truck the second console will be installed in Studio 6 and be used for TV broadcasting.

### Studer, Switzerland. \ Net: www.studer.ch

LA's Todd-AO post house has purchased Tascam 13 MMR-8s and 24 MMP-16s for use in its various facilities throughout Los Angeles. The facility, which has been posting top motion pictures and television series since 1952, now employs over 50 MM-series units some of which have seen recent action on American Beauty. Gladiator, South Park, and a DVD rerelease of The Exorcist, Todd-AO is presently remastering many of Stanley Kubrick's films, in 7.1 or 5.1 formats. Meanwhile, LA's new Intersound's new audio and video post facility has installed an 88-input, 24-channel Euphonix System 5 for its Stage 1. The facility houses 7 editorial suites and three ADR-Foley stages, Avid Symphony and Media Composer on-line and Avid Media Composer off-line bays and specialises in sound mixing sound design, foreign language dubbing and subtitling, MPEG encoding, on-line and off-line editing, plus various services for the feature film, television and ancillary markets. The console will be interfaced to digital sources, recorders and workstations, including DA-88 MDMs, Pro Tools and Tascam MMR-8s which are housed in a central machine room.

Todd-AO, US.Tel: +1 213 962 4000. Intersound, US. Net: www.intersound.com Euphonix, US. Net: www.euphonix.com Tascam, US.

#### Net:www.tascam.com

■ Austria's Studio Baumann has installed a D&R Octagon mixing console to compliment its Pro Tools 5.0 system, 32-track ADAT XT20 and Otari MX80 analogue multitrack. Located in the town of Steinakirchen, Baumann specialises in the recording of acoustical instruments and has built up a solid reputation over the last 14 years. Recently Italian star Albano Carrisi recorded and mixed his latest album Ancora In Volo at the facility.

#### Tonstudio Baumann, Austria. Tel: +43 7488 76638. D&R Electronica, The Netherlands. Tel: +31 294 418014.

■ UK-based Carlton Television's Abingdon Studios has taken delivery of a 36-channel Calrec S2 analogue console for use on live Central News bulletins and the early evening regional news. The S2 replaces a Sony MPX2000 and is to be installed by studio installation specialists, lan P Kinloch.

Carlton TV, UK. Tel: +44 20 7722 8111. Calrec Audio, UK. Tel: +44 1422 842159.

■ Chicago-based Radio Spirits has ordered four Spectral Design Audio-

Cube 3-II mastering and restoration systems for its specialist restoration and redistribution of 'old time radio broadcasts' Programme material consists primarily of broadcasts from the thirties. forties and fifties, that are restored by Radio Spirits and then redistributed via syndicated broadcast, as well as on CD and cassette. All four AudioCubes will share storage resources on a 100Mbit Ethernet network, and are configured identically. VPI's selected for each Audio-Cube include DeClicker, DeNoiser, Loudness Maximizer, Spectralizer, De-Crackler, DeScratcher, DeClipper, DeBuZZ, and Analog EQ. In addition to the four AudioCubes, Radio Spirits will be installing Spectral's CD Inspector.

#### Spectral Design, Germany. Tel: +49 421 22 1440.

■ British producer and Lightning Seeds front-man, Ian Broudie's has taken delivery of an Audient ASP8024 analogue console, Otari RADAR and a Digidesign Pro Tools system from Stirrling Syco for his Richmond-based studio, The Barge. The console will be used primarily for tracking.

Expotus, UK.Tel: +44 1923 252998.

■ Canada's Salter Street Digital audio and video postproduction division of Salter Street Films, has installed a Fairlight Merlin in its Halifax, Nova Scotia facility. The Merlin has replaced an MFX3plus in the facility's mixing theatre, where it is operating as both a dubber and a digital editing system. One of its first uses is for the acclaimed current affairs program The Awful Truth with host Michael Moore. In Montreal, the Media Principia film production company has ordered a 64-input, 32-bus Euphonix System 5 digital console for installation in its new Mix Room. Owner Daniel Langlois, founder of Softlmage, is concentrating on new creative techniques for motion-picture production and exhibition.

#### Fairlight, US.Tel: +1 213 460 4884. Euphonix, US.Tel: +1 415 855 0400.

London's Soho has seen two new White Mark designed post facilities open: Wild Tracks Studio 7 is one of a 2-room suite recently completed in the basement of the company's Greek Street premises and is the first room designed from the outset to support Dolby EX. The control room is fitted with a 6.1 Genelec monitor system set up by Matt Dobson with BSS 366 Omnidrive crossovers. 4MC is opening newly completed post suites at its Wardour Street premises. These are configured as two near identical control rooms with attached voice-over/Foley booths. The complex also includes a mastering facility equipped with 5.1 surround monitoring.

Wild Tracks, UK.
Tel: +44 20 7734 6331.
4MC, UK.Tel: +44 20 7878 0000.
White Mark, UK.

Net: www.whitemark.com
■ Birmingham-based Waterside Sound Studios has installed CEDAR CRX decrackler, DHX dehisser and BRX+ debuzzer processors. The British facility has worked on recent productions for the BBC, ITV and Channel 4 Television including Top Gear. The Cook Report: Millionaires and Embarrassing Illinesses.

Waterside Sound, UK. Tel: +44 121 633 3545. CEDAR Audio, UK. Tel: +44 1223 414117.



▲ India: AMS Neve claimed collateral credit for Hitendra Ghosh's success at this year's Ux Zee Cine Awards in India. Honoured with Best Recording Award for his mix of the film Janwar—starring Kshay Kumar, Karishma Kapoor and Shilpa Shetty—Ghosh (pictured seated) used the AMS Neve Logic 2 console installed at Gaurav Digital in Mumbai to secure his award which follows work on over 1,000 feature films and the honour of numerous other awards.

#### Sennheiser Scholars

UK: With the support of Sennheiser UK, the British National Film and Television School has inaugurated a student scholarship scheme for students of the 2-year NFTS Diploma specialising in screen sound. The award covers fees and provides an allowance towards living and travelling expenses. The first recipient is Robert Bourke from Dublin, whose final year studies will include shooting an animation, fiction and a documentary short. Locations will include Nevada, Utah, LA and San Francisco while dubbing and post work will involve surround sound and the NFTS' Harrison console, Audio

Vision, Pro Tools and Fairlight systems. Sennheiser UK MD Paul Whiting commented: 'We are extremely pleased to award the very first Sennheiser NFTS Scholarship to a student of Robert's outstanding calibre. I think that his achievements at the NFTS are representative of the reasons for our funding initiative here.'

# **Production** on the **Net**

**US:** Euphonix has announced the launch of Listen-In, an Internetenabled remote monitoring service available to users of the System 5 digital console. 'The L sten-In Service allows customers of our System 5 facilities to offer a quality live, secure access to a



▲ UK: London's West End postproduction community recently saw the opening of Qtwo and a new room at Goldcrest. Qtwo (pictured) offers a good location for recordings and live broadcasts as well as addressing Internet radio, temporary broadcast radio stations and consultancy services 'across the broadcast industry spectrum'. It is backed by the Unique Broadcasting Group and was set up by the Unique Facilities operation. Goldcrest, meanwhile, has knocked together control and live rooms to create a new theatre equipped with an Otari Elite film console for mixing, Foley and dialogue replacement applications. The 80-channel Elite uses the PicMix monitor routeing system and is paired with Otari's RADAR nonlinear recorder-editor

www.prostudio.com/studiosound Studio Sound

control room mix via a highspeed Internet connection,' explains Scott Silfvast, Euphonix founder and Chief Product Officer. 'Not everyone involved in the creative process of recording and mixing can be located physically in the control room at the same time. But a producer accessing the Internet from anywhere in the world—and through a secure link —can now listen-in to the mix as it's happening live in the studio.'

John McGleenan, facility director at One Union Recording Studios adds, 'Listen-In will give my clients a safe and secure way to hear a very high-quality audio mix of their TV and radio spots over the Internet and offer real-time direction from a remote location. They can monitor any System 5 studio live, to approve a mix or voice-over session as if they were in the studio.'

'Audio production is breaking out of its traditional boundaries,' agrees Barry Margerum, Euphonix CEO and president. 'No longer does creative talent need to travel to a central production facility; the Internet provides an exciting environment for collaborative endeavours.'

#### **NBC** on Dolby E

**US**: American National broadcaster NBC is to use Dolby E and associ-


ated technology for the distribution of multichannel and stereo for its with DTV programming.

NBC will use Dolby E encoders at the Network to encode audio for which Dolby will provide technical assistance to NBC and its affiliates to ensure a smooth transition to multichannel sound. NBC began using Dolby Digital equipment for DTV beginning with the first high-definition broadcast of the Tonight Show with Jay Leno in April of 1999. 'New Dolby E products provide the technology we need to broadcast multichannel audio out to our audiences, said Jim Starzynski, principal engineer, technical planning and engineering, NBC.

Dolby E-encoded audio does not reach the consumer; it is reencoded with Dolby Digital, the coding used for ATSC DTV broadcasts, DVD-Video discs, and other consumer media, just prior to transmission. 'Dolby's help and technical expertise will be valuable in supporting NBC's goal to provide the best technical programming to our viewers and listeners,' Starzynski concluded.

#### Fairlight firsts

**US:** First sales of the Fairlight Prodigy integrated digital-audio production system follow its North American launch at NAB



▲ Mexico: Leading commercial postproduction facility, Fiction, is installing the country's first combination of the Fairlight MFX3-plus workstation and ViVid digital nonlinear video recorder. The facility, founded two years ago by industry veteran Scot Evans, selected the Fairlight MFX3-plus as the platform to launch its new audio services division for which the majority of work comes from commercials for television broadcast and cinema trailers for clients including Coca-Cola and Ford.

2000. In the US, the first two Prodigys will go to Commercial Recording of Cleveland and the third to North Hollywood-based Pacific Soundwaves. Soundwaves specialises in episodic television for clients including HBO and The Disney Channel while Commercial Recording is a leading

postproduction facility handling commercial spot work for the likes of Goodyear, Applebee's, and McDonald's. Both use Fairlight systems, Pacific Soundwaves having two MFX3plus workstations and Commercial Recording two FAME2 systems linked via a MediaLink server.



▲ Germany: Leading facilities house, TVN, has invested E11m in two new digital AV remote trucks equipped with 120-input Studer D950 consoles (pictured outside the Olympic Stadium in Munich). Already established with most of the major TV stations in Germany, the increasing need for remote productions led TVN to design and build the ultra-modern remote truck in cooperation with Toutenkamion (France) and Protec/Bingen (Germany). Thomas Hamann, sound engineer responsible for the concept of the audio section of the truck, stated: 'We were looking not only for an adequate high-tech digital mixing console, but also for the one offering a future-proof investment'. TVN, Germany. Tel: +49 511 12 12 45€.

Studio Sound www.prostudio.com/studiosound

# Professional



# maximum security facility

At Marantz we take the safety of your recorded material very seriously. With that in mind we would like to introduce you to the new PMD650 Professional Portable MiniDisc Recorder.

With the PMD650, Marantz has taken all of the performance advantages of a miniature disk based digital recording format and built in all the features of a bullet proof field recorder.

#### SECURITY FEATURES

- Dual Level Mono recording
- SP and LP modes
- One Touch recording
- Level Sync autostart recording
- Pre-Record memory cache and audio buffer
- Pre-UTOC Write (saves all recordings on power down or failure)
- Time & Date Stamp on all recordings
- Mechanical disk eject mechanism


#### PERFORMANCE FEATURES

- Full complement of analogue and digital i/os
- Switchable 48v phantom power
- Integrated mic and speaker
- AA dry cell or rechargeable
   NiCd battery pack operation
- Automatic Noise Cancellation
- On-board editing



AWARD WINNER 2000
"LCCATION PORTABLE EQUIPMENT"
MARANTZ PMD650

Marantz Professional Kingsbridge House Padbury Oaks 575-583 Bath Road Longford Middlesex UB7 OEH United Kingdom Telephone: 44 1753 686080 Fax: +44 1753 686020 Internet www.marantz.com



▲ US: Manhattan's Photomag post house has added a second Soundtracs DPC-II digital console in its downtown Photomag@The Anx facility. The recently refitted Studio A will see the new DPC-II working alongside a Fairlight MFX3+ and is 5.1 equipped. Photomag 'Partners in Sound', US. Tel: +1 212 687 9030.




▲ UK: Sir George Martin has been presented with serial number 001 of the ISA 110 Limited Edition re-issue mic pre and EQ from Focusrite. The presentation acknowledged the relationship between London's AIR Studios and Focusrite, which dates back to 1985; 1 am delighted to see the new special edition of the wonderful Focusrite module, which Rupert Neve designed for Air Studios many years ago,' said Sir George. 'It is something we use constantly today and its unique design is very popular with the leading engineers of the world' AIR Studios boasts a large collection of Focusrite including the original 16 vertically racked Focusrite ISA #10 modules for the custom Neve console that were installed in 1988. The ISA 110 was modelled on Rupert Neve's 31106 EQ module designed for the A7971 by Rupert Neve, Sir George Martin and Geoff Emerick. AIR also owns four original ISA 110 modules which are used as outboard mic-pres and EQs.

Studio Sound www.prostudio.com/studiosound

# Search for a star

Net: Two new web-sites intended to smooth the search for suitable studio and record company contacts have just taken to the air. Hobomusic.com allows record companies, personnel, and recording studios (on locations, price, availability, equipment) can all be searched giving what is called 'an impartial family tree' of the recording industry offering contacts with 'confidence and reliability'. HitQuarters .com, meanwhile, claims to be the most detailed database of names, companies, addresses, numbers, recommendations, links, charts, contacts, classifieds and so on, ever made within the music business, free of charge'. HitQuarters' mission is 'to direct you to the right persons by providing information, advice and recommendations, thanks to our uniquely designed trackrecord search, the HitTracker, which reveals who is worth dealing with'.

www.hobomusic.com www.hitquarters.com



# SQUIFEX NONO TO R STEREO —

To enter, you can either email your enswers to sscompetition@uninf.com, Ex them to +44 20 7407 7102 or send them on a postcard to Scnifex Competition, Studio Sound Magazine, Miller Freeman Entertainment, 8 Mortague Close, London SE 9UR, UK before Friday, 28th ul 2000. All entries will be sub ect to an rfallible rew checking system hotlinked to the Southwark recycling depot. Good luck.

# High Gain

FTER OVER 29 YEARS supplying professional audio equipment to studios, broadcasters governments and the military, Sonifex thought the time right to offer Studio Sound readers a chance to win a selection from its Redbox range—an exclusive gold livery version of it's distribution amplifier.

Redboxes began production in 1999 and are intended for use in various applications in radio stations, TV studios, video and recording suites. Having just passed the 1,000 sales mark, the range includes analogue units such as the RB-MA2 dual mic amp, RB-SM2 stereo-to-mono convertor, RB-SL2 2-channel limiter and RB-HD6 6-way headphone distribution amplifier, and

digital boxes such as the RB-SCI sample-rate convertor, RB-ADDA audio convertor, RB-DDA6A AES-EBU distribution amp and the new RB-MMI mix minus generator. The complete list can be found at www.sonifex.co.uk

Studio Sound's competition prize is also a new unit called the RB-DA6, a high-performance 6-way stereo distribution amplifier that enables a stereo source to be directed to up to six stereo individually-buffered outputs. Best of all, we have three RB-DA6s—serial numbers 1000, 1001, and 1002—to give away to you.

In the time-honoured tradition, all you have to do is to answer three simple questions about Sonifex and its Redboxes. And for a little further entertainment, there's a tie-breaker.

- I. In what year was Sonifex founded?
- ▶ 2. How many stereo audio outputs does the RB-DA6 have?
- 3. Sonifex also manufacture a portable hard-disk recorder—what is its name?
- Tie-breaker: Suggest a new product for the Redbox series and the reason why.



# World Wide Audio, without leaving your studio.

Rocket Network takes audio production beyond the boundaries of studio walls, making connections that let you work with anyone, anywhere, anytime. It's like a global multi-track.

## On-line Flexibility.

Rocket Network uses the Internet to allow professionals to work together on audio productions without having to be in the same physical space. Instead of shipping tapes from place to place or renting high-capacity phone lines, you log into your Internet Recording Studio, where Rocket Network handles the details of passing your parts to others and vice versa. That leaves you free to concentrate on capturing the perfect take, using your own local system to record and edit. Whenever you're ready for others to hear your audio or MIDI parts, you simply post your work to the Internet Recording Studio, automatically updating everyone else's session.





### Professional Tools.

Through partnerships with leading audio developers, Rocket Network is bringing RocketPower™ to the professional tools you already use, starting with Steinberg Cubase VST and Emagic Logic Audio. A multi-level permission system lets you control access to your Internet Recording Studio. And our RocketControl™ client offers built-in chat capabilities, so everyone in the session can chime in with feedback as the project takes shape. The Rocket Network Web site offers additional resources and services for audio collaboration.

## **Full Audio Fidelity.**

With Rocket Network, there's no compromise in audio quality-the system handles files in a vast range of formats and compression levels, all the way up to uncompressed 24 bit/96kHz. And you don't need access to a super-fast connection; DSL or T1 is great, but you can also work productively over a humble 28.8 dial-up. The system supports multiple user-defined presets for posting and receiving, and handles all conversions, letting everyone participate in their own preferred format. That means you can conduct a session in a speedy, low bit-rate "draft" mode, then move on while the final parts are posted in the background at full-fidelity.

Escape the boundaries of your studio walls. Register at www.rocketnetwork.com

source code: RN22










All rights reserved © Rocket Network, Inc. 2000. All other product and company names are  $\tau_M$  or  $\mathfrak g$  of their respective holders.



## A Powerful Connection.

Rocket Network adds a new level of freedom to creative collaboration, allowing you to choose your team-singers, musicians, voice-talent, composers, engineers, producers - based on who's right for the project, wherever they happen to be. With full fidelity, plus anytime, anywhere productivity, Rocket Network is a powerful new connection to the world of audio production.



### lune

**Nightwave** 

Rimini Trade Fair Centre, Rimini, Italy, Contact: Ente Autonomo Fiera di Rimini. Tel: +39 541 711 711. Net: www.fierarimini.it

#### Broadcast Asia 2000, Cablesat 2000 and **Professional Audio Technology 2000**

Suntec Centre, Singapore. Contact: Singapore **Exhibition Services** Tel: +44 (0)20 7862 2080. Fax: +44 (0)20 7862 2088. Email: daitken@sesmontnet.com Net:www.broadcast-asia.com

#### CommunicAsia2000

Suntec Centre, Singapore Contact: Singapore Exhibition Services. Tel: +65 233 8625 Fax: +65 835 3040. Email: jk@sesmontnet.com Net:www.broadcast-asia.com

#### PLASA Light and Sound Shanghai 2000

Intex, Shanghai, China. Contact: P&O Events. Tel: +44 (0)20 7370 8231. Fax: +44 (0)20 7370 8143. Email: shanghai@eco.co.uk

9-18

#### Synthèse 2000 International Festival of Music and Creations Electronic

Palais Jacques Coeur, Bourges, France. Contact: Institute de Musique Electroacoustique de Bourge. Tel: +33 2 48 20 41 87. Email: ime-bourges@gmeb.fr Net: www.gmeb.fr

13

#### Lecture: Sound Systems Control Networks

Baden Powell House.

South Kensington House, London, SW7, UK. Contact: AES. Tel: +44 01628 663725. Email: uk@aes.org

3-15

#### ICCE 2000: International Conference on **Consumer Electronics**

Los Angeles Airport Marriott, 5855 West Century Boulevard, Los Angeles, California, USA. Contact: Diane D Williams, Institute of Electrical and Electronics Engineers Tel: +1 716 392 3862. Email: d.williams@ieee.org Net: www.icce.org

3 - 15

#### Replitech

The Moscone Centre, San Francisco, California, U.S. Tel: +1 914 328 9157. Fax: +1 914 328 2020. Email: kipi.event@kipi.com Net: www.REPLITECH.com

20–22

Pro AV Africa Contact: FEI.

Tel: 0118 977 0611

2 - 23

#### **Broadcast Content** Management 2000

The British Library Conference Centre, London, ÚK. Contact: Miller Freeman Entertainment, David Roberts Tel: +44 (0)20 7940 8561. Email: david.roberts@unmf.com

23

#### Creative Industries, new perspectives for a new century

Sheffield Hallam University, U<. Contact: Jon Pyle Tel: +44 114 225 4187. Net: www.shu.ac.uk/creative

26 - 39

#### Cinema Expo

Amsterdam, The Netherlands

28–30

#### **Real Conference** Europe 2000

Disneyland, Paris, France.

Contact: Noiseworks. Tel: +44 1628 628 080. Email: sharon@noiseworks.com Net: www.europe.real.com /conference2000

luly

#### Radio Festival 2000

Scottish Exhibition & Conference Centre Glasgow, Scotland, UK Contact: Cate Gibberc, The Radio Academy Tel: +44 (0)20 7255 2010. Email: festival@radioacaderny.org Net: www.radioacademy.org /festival Net: www.secc.co.uk

6-8

### PALA Philippines 2000

World Trade Centre Netro Manila, Philippines Contact: Juliana Chin, IIR Exhibitions Tel: +65 22 70 688. Email: jchin@iirx.com.sg

21 - 23

#### Summer Namm

Nashville, Tennessee, US.

August 23–26

**BIRTY 2000** China International Exhibition Centre, Beijing, China. Contact: P&O Events.

Tel: +44 (0)20 7370 8231. Email: shanghai@eco.co uk

September

#### **IECEP 2000**

Philippine Internationa Convention Centre, CP Complex, Roxas Boulevard. Manila, Philippines. Contact: Overseas Exhibition Services Ltd.

Tel: +44 (0)20 7862 2090. Email: philippines@mortnet.com

Email your event details to Peter Stanbury: pstanbury@unmf.com For prompt inclusion in World Events

© Miller Freeman UK Ltd. 2000. All rights reserved. No part of this publication may be reproduced or transmitted in any form or by any means, electronic or mechanical including photocopying. recording or any information storage or retrieval system without the express prior written consent of the publisher. The contents of Studio Sound and Broadcast Engineering are subject to reproduction in information storage and retrieval systems. Studio Sound and Broadcast Engineering incorporates Sound International and Beat Instrumental. Studio Sound and Broadcast Engineering is published monthly. The magazine is available on a rigidly controlled requested basis, only to qual fied personnel. The publisher may pass suitable reader addresses to other relevant suppliers. If you do not wish to receive sales information from other companies, please write to circulation and subscription at the address below. Subscription Rates. UK annual: £50.00. Europe: £68.00. Rest of the

World: US\$129.00. Refunds on carcelled subscriptions will only be provided at the publisher's discretion, unless specifically guaranteed within the terms of the subscription offer. Circulation and subscription and address changes. UK: Miller Freeman UK Ltd. 109 Station Road, Sidcup, Kent DA 15 7ET, UK. Controlled Circulation: Tel: +44 (0)20 8309 3617. Fax: +44 (0)20 8309 3681. Paid Subscriptions.Tel: +44 (0)20 8309 3842. Fax: +44 (0)20 8309 3661. US: Studio Sound and Broadcast Engineering Magazine, 2 Park Avenue, 18th Floor, New York NY 10016. US second class periodicals postage paid at Rahway, NJ. Origination by F E Burman Ltd. Crimscott Street London SEI 5TF. Printed in the UK by ET Heron.The Benta | Complex, Colchester Road, Heybridge, Maldon, Essex CM9 4NW, UK. Newstrade Distribution (UK) Seymour Distribution, 86 Newman Street, Landon WTP 3LD, UK.

**BUSINESS PRESS** 



21,333

Miller Freeman A United News & Media publication

#### Distributors Worldwide

Argentina ☑ DBA Systems SRL Tel: 00541 545 6800 Fax:00541 545 3668

Australia & Electric Factory Tel: 00 61 3 9480 5988 Fax: 00 61 3 9484 6708

Austria Z TC Electronic Austria Tel: 0043 800 201 652 Fax: 0043 800 201 653

Tel: 00 32 11 23 23 55 Fax: 00 32 11 23 21 72

Brazil ✓ Proware Audio Innovations Tel: 00 55 11 55852866 Fax: 00 55 11 5584 6586

Canada & digidesign Tel: 00 1 800 333 2137

Ćhile ☑ Clio Productora Musical Tel: 0056 2 274 9621 Fax: 0056 2 294 9575

China/Hong Kong & Digital Media Technology (DMT) Tel: 00 852 2721 0343 Fax: 00 852 2366 6883

Croatia Z Slovenia, Bosnia, Macedonia & Serbia Music Export (Germany) Tel: 0049 89 746 12390 Fax: 0049 89 746 12392

Denmark & New Musik AG Tel: 00 45 86 190899 Fax: 00 45 86 193199

Finland Studiotec KY
Tel: 00 358 9 5123 5300 Fax: 00 358 9 5123 5355

France ODM2J Audio Solution Tel: 00 33 1 48 63 04 43 Fax: 00 33 1 48 63 18 09

Germany ☑ TC Electronic Deutschland GmbH Tel: 00 49 40 531 08 399 Fax: 00 49 40 531 08 398

Greece № Bon Studio Tel: 00 30 1380 9605 Fax: 00 30 1382 7868

Holland 

■ The Netherlands: Total Audio
Tel: 0031 20 447 6447 Fax: 0031 20 447 6464

Iceland Sexton
Tel: 00354 551 2555 Fax: 00354 562 6490

India P R & 5 Electronics Tel: 0091 22 636 9147 Fax: 0091 22 636 9691

Ireland © CTI - Control Techniques Tel: 00 3531 454 5400 Fax: 00 3531 454 5726

Israel **E**: 5ontronics Tel: 00 972 3 570 5223 Fax: 00 972 3 619 9297

Japan ► All Access Tel: 00 81 52 443 5537 Fax: 00 81 52 443 7738

Korea & Best Logic Sound Co Tel: 00 82 2 515 7385 Fax: 00 82 2 516 7385

Mexico ♥ Vari Internacional 5.A. de C.V. Tel: 00 525 604 6946 Fax: 00 525 605 9656

New Zealand & Prote! Tel: 00 64 4 801 9494 Fax: 00 64 4 384 2112

Norway & Lydrommet Tel: 00 47 22 80 94 50 Fax: 00 47 2 80 94 60

Poland & Hexagon Warszawa Tel: 0048 22 44 66 99 Fax: 0048 22 44 83 55

Portugal P Caius Tecnologias Tel: 0035 12 208 4456 Fax: 0035 12 208 6009

Russia 4 AT Trade (Russia) Tel: 7 095 956 1105 Fax: 7 095 956 6882

Singapore 2 Team 108 Technical Services Private Ltd Tel: 00 65 748 9333 Fax: 00 65 747 7273

Southern Africa & Powerhouse Electronics Tel: 00 27 11 728 3102 Fax: 00 27 11 728 6789

Spain P Media 5ys. Tel: 0034 93 426 6500 Fax: 0034 93 424 7337

Sri Lanka & HiFi Centre Ltd Tel: 00 94 1 580442 Fax: 00 94 1 503174

Sweden ₱ PolySonic Tel: 00 46 31 7069050 Fax: 00 46 31 706 9110

Taiwan ▼ Digital Media Technology (DMT)
Tel: 00 866 2 2516 4318 Fax: 00 866 2 2515 9881

Tel: 00 662 222 8613/4 Fax: 00 662 225 3173

Turkey E, Imaj Music Yapim VE Organizasyon Ticaret A.s. Tel: 00 90 212 216 7180 Fax 00 90 212 216 7189

UK & Focusrite Audio Engineering Ltd. Tel: +44 (0)1494 462246 Fax: +44 (0)1494 459920

USA **Z** digidesign Tel: 00 1 800 333 2137 www.dlgldesign.com

Venezuela 4 C&M Audio Tel: 00582 263 8790 Fax: 00582 267 4319


Vietnam 🗹 Vistar Tel: 00 84 4 8 824 3058 Fax: 00 84 4 8 825 0099

www.focusrite.com

www.prostudio.com/studiosound Studio Sound

14 June 2000

Tel: +44 (0)20 7396 8000. Fax: +44 (C)20 7396 8002.



Ever since our founder, Rupert Neve, designed the first Focusrite EQ and Dynamics modules they have been the choice of many successful recording engineers and producers.

The ISA 430 repackages these classic designs in one comprehensive unit. Versatile routing and access to the signal processing blocks means you can split the EQ and compressor into two separate signal paths for simultaneous use on two tracks. Or use them both together with the original classic transformer-coupled microphone preamp for the best Total Input Channel money can buy.

Cap it off with the AES/EBU 24 bit/96 kHz optional Digital Output Stage, which can also be used as an independent A/D Converter. This is the best of Focusrite signal processing packed into one unit. Hence we've dubbed the ISA 430 the "Producer Pack".

Ask for a demonstration before your next session.

### **ISA 430 Producer Pack**



£2345inc.VAT £2638 inc.VAT WITH DIGITAL OUTPUT

audio processing."

(or the wrong performer)."

David Mellor - Audio Media(UK) October '99

"If you can't get the sound you want through

this unit, then you have chosen the wrong Mic

analogue is still the preferred choice for serious

"This is a first rate piece of studio gear and is a perfect illustration of why high-end

Paul White - Sound On Sound Magazine October '99

\*Rupert Neve does not design for, nor is affiliated with Focusrite Audio Engineering Ltd.

www.focusrite.com

Produced in the UK by Focusrite Audio Engineering Ltd. Phone: +44 (0)1494 462246 Fax: +44 (0)1494 459920 email: sales@focusrite.com

## Fostex D1624

Latest in Fostex' digital recorder line is the D1624 which continues a train of thought and comes complete with fast-and-wide recording capabilities. **Rob James** punches in

HE D1624 CONTINUES the Fostex tradition of workmanlike, cost-effective recorders. In many ways this machine is a development of the D-160 and, like its predecessor, it operates as a 16-track digital recorder at 44.1kHz or 48kHz sampling rates but also offers eight tracks at 96kHz 24-bit. In keeping with this, the A–D and D–A convertors have been suitably uprated to 24-bit sigma-delta 128x oversampling from the previous 18-bit A–Ds and 20-bit D–As.

control all you need is an extension cable in order to site the panel up to 10m away.

The chunky metal cased disk carrier is supplied empty. Fostex offers extra empty caddies at reasonable cost and a short list of tested E-IDE drives is in the manual although I have no doubt many alternatives would be satisfactory. The SCSI connection is purely for backing up or exporting data from the internal drive. On the D-160 a suitable SCSI drive could be used directly. Another change,

definitely for the better is WAV file import and export. This is accomplished using a DOS (FAT16) formatted SCSI drive. If you wish to load files originated on other systems the restriction is the file name. This must be a maximum of six characters with a 2-digit track number and the WAV extension.

The internal drive is formatted to suit the bit depth and sampling rate required. Bit depths and sampling

rates cannot be mixed on the same drive even in separate projects. The other major operational choice is whether to initiate the Multiple Undo function. The trade-off is a simple one: with the function on, all recordings and edits are retained taking up disk space, with it off only the last recording or edit is kept—giving one level of undo-redo.

The D1624 uses Fostex FDMS-3 v2 (Fostex Disk Management System) This is limited to a maximum of 99 program files per disk. Recording can take place anywhere in a

24-hour 'window' on any track up to the maximum capacity of the disk. Apart from the 8 or 16 'real' tracks there are 8 additional tracks. Complete 'real' tracks may be swapped with additional tracks to free space for further recording, individually or in 8 track banks.

The D1624 records individual files for each recorded 'event' and it is possible to insert silence between existing events. Silence is counted as an event—this is important since the maximum number of events per track is 512, although recording is not possible after 507 events on a given track. When editing, each edit point splits existing events, further increasing the number. The number of events can be monitored using a menu. Fostex suggests a number of strategies to reduce the number of events.

At 44.1kHz or 48kHz recordings may be up to 16 tracks wide if you have either 16 digital sources or 8 analogue and 8 digital sources. At 96kHz the limit is 8. Punch-in recording can be either automatic or manual from the control panel or optional foot switch. Rehearse mode switches the monitoring from replay to source in the familiar manner. However, when you actually go for it, the track(s) monitoring switches to replay about 2s after the actual punch-out. After punching out the transport must be stopped before further recording is possible. There is a delay of a few seconds after stopping before you can do anything else while 'housekeeping' takes place.

Monitor switching is otherwise accomplished by arming a track for recording and pressing the REC key. Alternatively, pressing the TRACK SHIFT and SHIFT keys together switches all tracks to input monitor. Since the machine is intended for use with a mixer there are no internal mixing or level control options for track bouncing or monitoring.

The SETUP key gives access to the many initial



The external package is pretty much unchanged from the D-160. A 3U-high rackmounting case fitted with a 3½-inch hard-drive caddy and the socketry is topped off with a removable control panel in the Fostex house colours. The front of the main unit contains just a power switch, recessed 15-pin D-connector for the control panel, removable disk slot and four steel mushrooms. The control panel is firmly attached to the machine by slotting it over these. The idea is a good one, instead of an expensive accessory remote



N THE REAR PANEL unbalanced analogue I-O is a block of 8 phono connectors for inputs and a block of 16 outputs. The analogue inputs feed pairs of tracks 1 & 9, 2 & 10 and so on. Four TOSlink optical connectors cater for all 16 tracks of I-O at 44. IkHzor 48kHz sampling rates and are also used when backing up to ADAT or DAT. For 96kHz digital recording the optional 8 channel AES-EBU cards Model 8350 are required. Word clock I-O is on BNC sockets with a small termination switch and MIDI In, Out and Thru are DINs. The two RS-422 serial 9-pin sub-D connectors for remote input and through carry either Sony P2 protocol or Fostex System Exclusive data. A 100Ω termination switch on the input allows for terminating the last machine in a chain. The SCSI connection is a half pitch 50-pin item.

The blank panels, two small

settings and submenus. These can be divided

into three groups: Changing the initial settings,

Check (for checking the number of events in

a Program) and Execution (used for the more

destructive options such as disk formatting and

erasing Programs). The jog wheel scrolls

Time can be displayed as absolute which is

based on each new program starting at zero

hours and continuing to a maximum of 24

hours, as MTC which is an offset added to ABS

or MIDI bar-beat-clock which corresponds to

the MIDI Clock-Song Position pointer. Adding

the optional time-code board allows the

machine to chase and generate LTC and adds

9-pin slave abilities. If 9-pin is required, it would

be wise to check the D1624 works with your

master controller. In fact this is a sensible

There are a variety of ways of navigating

precaution with any '9-pin' equipment.

through the circular list of possibilities.

and one large, are for option boards. The big slot takes either the Model 5043 balanced analogue board that mirrors the phonos and gives 8 ins and 16 outs or two Model 8350 AES-EBU digital I-O boards. The Model 8345 Time Code and Sync board uses the smaller slots and adds video sync and time-code connectivity via XLRs for Time Code I-O and BNCs for Video In and Thru.Video has switchable 75 $\Omega$  termination.

On the control panel the connection cable to the main unit is at the top left corner. A 1/4-inch jack below connects a punch in/ punch out footswitch.

The large, bright display is divided into a block of 16 bargraphs with 16,35 dot alphanumeric characters across the top which display parameter name messages, time or bar-beat-click and

time remaining on disk. RECORD TRACK select buttons are below in two banks of four (plus TRACK SHIFT key) to access the 16 tracks. Below the track select keys three LEDs indicate All Input, (Disk) Access and TC Ready. To the right of the display are the dedicated status and mode indicators, sample rate, -1% (dropdown) COMPOLETED, SURE?, and so on. To the right of the display the top row of keys begin with AUTOPLAY. This cycles through the autoplay, autoreturn and auto repeat options. Two associated LEDs indicate which, if any, of the functions is selected. Two keys store and Recall Clipboard In and Out times. The Autoreturn section has four keys for START, AUTOPUNCH IN, OUT and END.A separate Autopunch mode ON-OFF key sits above the RECORD key with two LEDs to indicate rehearse or take.

and locate keys plus the STOP REWIND and FFWD

The editing functions are basic but I don't think editing is the primary purpose of this machine. As it is, editing is more than adequate for a tape recorder replacement. Prac-

Fostex, 3-2-35 Musashine,

Akishima, Tokyo, Japan 196.

UK: SCV Electronics, 6-24

Tel: +44 20 7923 1892.

Fax: +44 20 7241 3644.

US: Fostex, 15431

Blackburn Avenue,

Norwalk, CA 90650.

Tel: +1 310 921 1112.

Tel: +81 425 45 611

Southgate Road,

London NI 3JJ

tically, in and out points are defined and a function chosen. Copy and Paste makes a copy board, even between Probe used in the current Program. ERASE gives two methods of

erasing data. Either erasing from a specified point to the end of program on a track or points. All edits come with a fixed fade of 10mS or 5mS at 96kHz. To aid location of suitable edit points, the Envelope scrub function is available. This is invoked by pressing the SHIFT key and a RECORD TRACK select key with the transport stationary. The selected track is then 'scrubbed' with the jog dial. A rather coarse display of the waveform (envelope) is given on the bargraphs. Track Swap allows complete real or additional tracks to be exchanged singly or in 8 track groups.

Fostex has succeeded in producing a competent 8-track 96kHz 24-bit recorder with the bonus of 16-track capabilities at 44.1kHz or 48 kHz. The D-160 formula of providing a replacement for an analogue or digital multitrack with the added benefits of basic 'cut and paste' editing at an attractive price is maintained in the D1624. Connectivity has been enhanced with MMC, RS422 and numerous backup options. The user-interface has been tidied up somewhat.

Tape-style cut and paste editing is fairly painless and Fostex has made it relatively simple to move material requiring serious work to a DAW with WAV file compatibility. This adds a powerful argument to the case for the D1624. If the removable E-IDE drive could be read directly by a DAW the case would be stronger still. The cost per gigabyte of E-IDE drives has dropped dramatically in the last year to the point where you can now record 2496 for the same cost per minute as 1648 a year ago. This is now a viable option

for original recordings regardless of the intended distribution

I could criticise this machine for its eccentric transport key arrangement, simple editing, repeating loop scrub and time spent housekeeping, but I think to do so would entirely miss the point. Truly professional kit concentrates on core purpose and does not rely on larding a product with unnecessary features in order to distinguish it from the herd. The D1624 is a

useful step in the right direction and makes a lot of sense when considered as a tape recorder replacement.

keys in combination all store locations.

of the data and pastes it to another location via the clipgrams. Move and Paste does almost the same thing but erases the source data including the clipboard and can only Using Copy and Paste multiple copies can be pasted in one operation to extend a sound.

through Programs. The 99 numbered locator memories are displayed in time or bar-beatclock depending on mode. The cupboard INtracks, or erasing between two specified OUT, AUTO PUNCH IN-OUT, AUTO RTN START-END



Studio Sound www.prostudio.com/studiosound

### Minnetonka MX51

Aimed squarely at users of Yamaha's DSP Factory, MX51 is a virtual surround mixing package with a few surprises. **Rob James** goes into games mode

COUPLE OF YEARS AGO I looked at Minnetonka's MxTrax, a multitrack DAW software package for PCs. At that time MxTrax worked with the DAL PC sound cards. Since then, the Minnesota-based software house has been busy -MX51 for DSP Factory is one result, building on the MxTrax interface but being specifically designed to take advantage of the massive capabilities and low cost of Yamaha's DSP Factory with, as its name implies, 5.1 surround capabilities. Minnetonka has also added support for the Microsoft Sidewinder Force Feedback Pro joystick and several other, more conventional, hardware controllers.

Software installation is straightforward but even if you are familiar with other PC audio packages, I would advise taking the time to work through the tutorial. It provides a relatively painless introduction to the Minnetonka way of doing things.

The default setup divides the screen into two main sections, track displays at the top and mixer at the bottom. The split point is moveable with the mouse to reveal more tracks or more mixer according to the current task, or either area may be zoomed full screen. Transport control is conventional with keyboard shortcuts supplementing the on-screen buttons. The track display is of the moving-cursor type so the screen redraws when you reach the edge. Much as

I like moving tracks with a static cursor, the processor overhead, even on fast machines, usually makes this a redundant option.

The real fun begins once you've found your way around. I have always liked 'build

The default setup divides the screen into two main sections, track displays at the top and mixer at the bottom. The split point is movable with the mouse to reveal more tracks or more mixer according to the current task, or either area may be zoomed full screen.

Transport control is conventional with keyboard shortcuts supplementing the on-screen buttons

it yourself' mixers on software DAWs. Some manufacturers make a virtue of the absence of this facility, citing 'ease of use' in mitigation. Well, nobody is forcing you to use the mixer design functions, there are plenty of library mixers available but I think there is more satisfaction and utility in rolling your own for specific tasks. The great joy of this particular software-hardware combination is you don't really have to worry about running out of processing power. Providing your aspirations don't exceed the maxima imposed by the DSP factory card or cards there will be no problem. A mixer is 'built' by dragging and dropping components from a floating toolbar palette. Apart from blocks which control the kit of parts provided by Yamaha, Minnetonka has thoughtfully provided vertical and horizontal spacer blocks to help keep designs clear. To begin construction from scratch an input fader is dragged onto the blank sheet. Other channel components are added in whatever order suits you. Channels can be saved as objects, copied and pasted singly or multiply. Output buss controls are added in the same way and a complete 5.1 Output Monitor is added as a single component. Once defined, default connections are made to the physical studio monitoring outputs whenever a surround monitor is placed.

An easy way to patch is to left click on, say, the track control area of a track and drag

down to the fader-meter area of the input channel you wish to connect it to. The cursor changes to a representation of a jack plug to show you what you are doing. The record, playback and editing functions are much as before which is to say workmanlike with most of the things you would expect to find. Editing is quick and easy to use without too many frills.

I would like to have seen some more stereo functions. Tracks or segments can be moved as stereo pairs by grouping them but it is too easy to forget and get things out of sync, although the 100 levels of undo come in handy here. It would also be nice to be able to link adjacent mixer strips for stereo.




Creative Genius and Practicality are Rare Partners.

Mr. Rupert Neve

and his Newest Achievement demonstrates Lightning does Strike Twice. 9098i.

Brought to you by AMEK.




#### **Chicago Trax Recording** Chicago, Illinois

"The 9098i has Mr. Rupert Neve's name on it of course so you have to take notice. But the bottom line is that it's a great sounding board. People who work on it just fall in love with the sound. The 9098i is simply the best console on the market, analogue or digital, and will be for many decades to come. AMEK is a great company to work with. They listen to our needs, and are very good at co-operating to meet those needs."

#### Reid Hyams, President Chicago Trax

When only the best will do. When no compromises are acceptable. When sonic performance rules. These are some of the criteria in selecting a 9098i. Along with its sonic integrity, the feature set is also equally impressive. Recall, dual moving fader automation, built-in dynamics and indisputably superior mic preamps and equalisers. The 9098i combines the best characteristics of vintage consoles with features demanded in today's mix environment. We invite you to audition a 9098i and experience the finest mixing console ever created.



#### International Headquarters

Langley House Third Avenue Trafford Park Manchester M17 1FG United Kingdom

Tel: +44 (0)161 868 2400

Fax: +44 (0)161 873 8010 Web: www.amek.com E-mail: amek@amek.com



+1 (615) 360 0488



+81 3 5707 0575



Manchester +44 (0)161 868 2400

+1 (818) 973 1618

H A Harman International Company

The mixer automation is simple and easy to use. All functions except solo are automated. The three possible modes, Read, Write, and Update are selected globally from a pull-down menu or on a per-channel basis using the A keys which show green, red or green-red to indicate the respective modes. There is no direct way of saving mix passes but a workaround is to save the project under different names. The other luxury I missed was the lack of a 'glide' function. Dropping out of automation record results in all the parameters currently in write immediately reverting to the previous value.

For surround work you simply drop a Surround Panner and SubBass filter into the channel

strip. The panner graphic uses a red ball to indicate the current position and a light coloured V shape to show the divergence or spread of a centre source to left and right. The surround panner block can be zoomed to facilitate finer adjustment. To pan you simply grab the red ball and move it with the mouse, or you could use a force feedback joystick. If this seems a curious choice of controller for audio use then consider the cost of the alternatives and don't knock it until you try it. Apart from left right, X-Y axis. panning control this joystick has several but-

To pan you move it with the mouse, or you could use a force feedback joystick. If this seems a curious choice of controller don't knock it until you try it

tons and can swivel (used for rudder control on flight simulators). On the top of the stick the big button on the left toggles transport stop-start and a mini 4-axis switch is used to select which mixer channel is controlled. Two more buttons toggle solo and zoom. The fire button is used to write automation to the selected channel. The channel automation mode is toggled by the A button at the base of the stick. The rudder

control is used to position the playback cursor. Prior to pressing the fire button the force feedback is used to give an indication of the pan position at any given moment. Once the trigger is pulled to update the automation, the feedback

can give you the location of the pre-existing panning information. This is accompanied by a grey ball in the panner display. The object of all this is to enable a seamless transition to the previous position. The amount



of force feedback is adjustable. In practice, I found it rather crude but fun. It also allows via MIDI

attract the level of support among writers of non-sequencer-based software front ends I expected when it was launched. The merits of the approach should be obvious to anyone who has spent frustrating hours juggling scarce resources with software which uses native processing or even some of the DSP card alternatives which try to address the problem. The only real potential downside of the DSP factory is the timbre of the effects, dynamics and EQ are hard coded by Yamaha. In fact, they are the same as the algorithms used in the estimable 02R. For many purposes, this and the reliability and ease of use conferred, is well worth while and of course. if you are not a fan of the 'Yamaha Sound'. there is nothing to prevent the use of software supporting other plug-ins alongside. Current versions of software such as MX51 and C-Mexx' C-Console with SEK'D Samplitude as the editor make the case for DSP factory even clearer.

provided a plausible alternative to some of the more obvious names. The surround features are a good demonstration of just how

Minnetonka Audio Software,

Net: www.minnetonkaaudio.com

17113 Minnetonka Blvd,

Tel: +1 612 449 6481.

Fax: +1 612 449 0319

Minnetonka, MN 55343, US.

commonplace mixing in 5.1 is becoming in the US. Forthcoming attractions are software encoders for Dolby Digital and DTS. MX51 is also available for use with DAL hardware. On the Yamaha-PC platform the software appears

robust and a good number of tracks are possible with PCs which usually struggle to keep up. If juggling resources is becoming tedious MX51 may provide the answer to a prayer.

for fast working. If the force feedback joystick doesn't appeal there are other options. MX51 also supports Mackie's HUI, the Yamaha OIV, Peavey PC 1600x and CM Automation 'Motormix' hardware controllers The Yamaha DSP factory has failed to

By developing MX51, Minnetonka has

**t.c. electron** 

TCASIA@TCELECTRONIC.COM

**AUSTRIA** PHONE: 0800 201 652 Fax: 0800 201 653 TCA@TCELECTRONIC.COM

**BELGIUM** PHONE: 800 77041 FAX: 800 77042 TCB@TCELECTRONIC.COM

**FRANCE** PHONE: 0800 91 48 28 Fax: 0800 91 48 29 TCF@TCELECTRONIC.COM

**GERMANY** PHONE: +49 40 5310 8399 Fax: +49 40 5310 8398 TCD@TCELECTRONIC.COM

HONG KONG/CHINA PHONE: +852 2409 0087 Fax: +852 2408 0817 TCHK@TCELECTRONIC.COM

**ITALY** PHONE: 800 79 11 93 Fax: 800 78 11 94 TCI@TCELECTRONIC.COM

**JAPAN** PHONE: +81 3 5215 0191 Fax: +81 3 5215 0192 TCJ@TCELECTRONIC.COM

**LATIN AMERICA** PHONE: +52 525 672 1932 Fax: +52 525 672 1932 TCLA@TCELECTRONIC.COM

NETHERLANDS PHONE: 800 0222 736 Fax: 800 0222 746 TCNL@TCELECTRONIC.COM

**SWEDEN:** TEL: 020 796 243 Fax: 020 796 944 TCS@TCELECTRONIC.COM

**SWITZERLAND** PHONE (GERMAN & ENGLISH): 0800 89 89 01 PHONE (FRENCH & ITALIAN): 0800 89 89 02 Fax: 0800 89 8903 TCCH@TCELECTRONIC.COM

> **SPAIN** PHONE: 900 99 45 38 Fax: 900 99 45 39 TCES@TCELECTRONIC.COM

**UNITED KINGDOM** PHONE: 0800 917 8926 Fax: 0800 917 6510 TCUK@TCELECTRONIC.COM

SERVICE CENTRE/PHONE: 0208 762 9997

UNITED STATES/CANADA PHONE: +1 805 373 1828 Fax: +1 805 379 2648 TCUS@TCELECTRONIC.COM

INTERNATIONAL HEADQUARTER/R.O.W. TC ELECTRONIC A/S - SINDALSVEJ 34 DK-8240 RISSKOV ► DENMARK PHONE: +45 8742 7000 Fax: +45 8742 7010 INFO@TCELECTRONIC.COM

WWW.TCELECTRONIC.COM

20 June 2000

#### the future standard

# **EARLY REFLECTIONS**

Room simulation is changing radically for the first time in more than a decade. New stardards are being set tit is time to look around. Listen to the System 6000!

Early reflections let the rooms you create tell a story.

More than a reverb, The System 6000 is a true Room

Simulator, capable of rendering authentic rooms with a character, from phone booths to arena sized spaces.

Use your creative freedom to paint your soundscapes in true colors - let the TC Icon be the brush in your hand!

#### THE ROOMS

Based upon TC's multi-award winning Virtual Space Simulation™ technology, now in 5.1
From realistic to supernatural, from glamorous to downright nasty Ultra-precise localization, image depth & dynamic positioning with multi-source capability
Stereo to 5.1-conversion and perfected for stereo as well
Dedicated modes and presets for Film, Post and Music; Surround, Stereo, even Mono.

#### THE TC ICON

Very intuitive User Interface

 you won't need the manual!

 Hi-speed Remote Interface with Precision Metering, up to 80 channels on screen
 Exclusive Active Matrix

 Touch-Screen and Touch Sensitive full-size Motorized Faders

 Embedded NT operating system for added reliability
 Dimensions (DxWxHi: 279 x 198 x 100mm

#### THE SYSTEM 6000

Any Format - Any Quality!

Extensive Networking and Web
Access with multiple mainframeand TC Icor-sharing

Unlimited internal routing capabilities

Full upgradability: Add I/O,
Frames/DSP, TC Icons and software

Vary Pitch™5.1, Multiband

Dynamics™5.1 mastering package
including monitoring tools as well as
a wide variety of other 5.1 and stereo
effects and options...

**STEM 6000** 

Ultimate Multichannel Processing Platform

Call: 0800-917-8926 NOW for a full demo at your facility!

t.c. electronic

### Wendt X2

Being small has its obvious and less apparent advantages, as in the case of Wendt's 2-channel location mixer **Neil Hillman** finds it perfectly formed



HERE IS A SCHOOL OF THOUGHT that believes that if it's big, it's good—big car, big guy, big hair, big fish. Big bill. Wendt have a product in the X2 2-channel mixer that's not big, but it is clever. Small size, small weight, small footprint, small outlay. Big performance.

All necessary adjustments and settings can be made easily, with accessibility obviously carefully thought out. The left-hand side of the mixer takes the microphone inputs on two electronically balanced female XLR sockets, with 12V Tonader, 48V phantom powering or dynamic settings selected via a 3-position slider switch located underneath and slightly to the left of each XLR input. Adjacent and to the right of each powering switch is a similar 3-position slider switch for amplifier gain, marked '10', '20' and '0'. By ear and comparison rather than instrument, I assessed '0' to correspond to a gain of 80dB, with the '10' position providing 10dB of attenuation to reduce amplifier gain to 70dB, and similarly the '20' position providing 20dB's worth of attenuation resulting in a net gain of 60dB. Below the inputs is the substantial battery compartment lid, indicative of the hugely robust feel of the Wendt X2, secured through a large-headed screw. The mixer takes six 1.5V AA batteries, which with care can turn the stated 12 hours endurance into a sensible two days location use

Above the inputs on this left hand side is a  $\frac{1}{4}$ -inch stereo headphone socket with a level control knob alongside, with bags of gain available for my 250 $\Omega$  DT150 headphones. Below the headphone socket is a 2-position

slider, to switch the highly efficient limiter in or out. Only the very largest of input levels caused any discernible recovery-slump in its operation, and working with it 'in' and riding the gain to ensure only occasional peaks just pushed the '+6' vu meter-LED resulted in controlled use of the maximum available dynamic range. Alongside the headphone volume knob is a further 3-position slider switch to adjust the meter LED display intensity between Hi, Low and Off.

The meter LEDs are sited on the top of the front face above the SQN-esque rotary faders. Bright in the normal operating conditions of a Low setting, an intense laser-blue impression reminiscent of a trace oscilloscope is burnt into your retina should you ever be so foolhardy to consider the possibility of using the Hi setting. For a good 10 minutes after I tested on your behalf the meter's brightness,

colleagues appeared to be walking around with a large '-3' in the middle of their fore-heads. The vu meter scales are calibrated by four blue LEDS corresponding to '-9', -'6', '-3' and '0', with '+6' signified by a red LED. In the top left-hand corner of the front face, and

alongside the row of LEDS is a toggle switch marked TAPE/MIX that enables the monitoring to change between the mixer output and the tape return signal. There is no level adjustment pot to trim the return signal on the mixer, so this needs to be adjusted on the headphone output of the recording device be it a DVCam

or MiniDisc. A second headphone output on a 3.5mm socket is sited beneath the return selector switch, to the left of channel one's fader, and this is a parallel feed of the 1/4-inch socket on the left-hand side. The mixer has an in-built 400Hz, 0dB vu oscillator. It is engaged by means of a latching push-button sandwiched between the right-hand channel row of meter LED's and in the top right-hand corner, the green power monitor LED. This flashes on and off, in a ratio of about 1:2, to signify normal operating voltage and remains lit when the power is running low. When it doesn't come on at all is a sure-fire clue that either the batteries have completely expired, or the cameraman has walked off with your external NP-1 battery. The mixer is switched on through a 3-way slider beneath the power monitor LED, and is marked INT(internal), OFF and EXT(external). In between the two fader knobs is a hold-to-make, battery-test pushbutton that shows on the right hand row of meter LEDS, with full voltage corresponding to '0' on the meter scale. A slate-microphone, denoted 'MIC', is situated behind a grille in the bottom right-hand side of the front face and is operated by another white nylon hold-tomake push-button, identical to the batterytest switch, and located underneath the power switch. Beneath each fader is an associated pan-control that hard switches through a 3-way slider the channel output to either the 'L'(left), 'R'(right) or, when the centre 'PAN' position is selected, across both outputs. Also beneath the faders is their respective 3-way toggle-switch for the selection of low-cut filters, these being 12 dB/octave with turn-over frequencies of 140Hz, 20Hz and 100Hz.

The right-hand side of the mixer is the most uncluttered of the three control surfaces, carrying the two outputs on male XLR sockets. Above the two outputs are associated slider switches that set the output signal to Mic or Line levels. An unbalanced Mic Out on a 3.5mm socket provides a stereo feed at microphone level for unbalanced equipment, and is situated below the disappointingly flimsy external power connector. This accepts a 2.1mm coax-

ial power plug of the kind popular with manufacturers of transistor radios and really is a poor choice of connector given the otherwise unimpeachable build-quality of this mixer. The 3.5mm stereo socket for the Tape Return feed is closest to the operator on this right-hand

panel, and sits alongside the preset pot for the gain adjustment of the slate microphone.

On location the X2 sat comfortably in the front pocket of the delightful Marantz PMD-650, and I found them to be ideally suited. Good things come in little packages. Small is the new big.

US:Wendt Inc, Westlake Village, CA. Tel: +1 805 494 4432. UK:LTF Ltd, 64 Oxford Road, New Denham, UB9 4DN. Tel: 01895 81370.

www.prostudio.com/studiosound Studio Sound

**22** June 2000



# The perfect mix at your fingertips.



Sony
DN X-R100
Digital Audio
wlixer
24 3it/96 kHz

The guitarist wants more in his cans, the singer wants to hear the mix from last night, the client is asking for a 5.1 mix and the producer keeps looking at the clock. At times like these you can totally rely on the new Sony digital audio mixer – DMX-R100. It has been designed for the multi-tasking professional who needs to work quickly and deliver excellent audio quality.

The mixer's "positively assignable" control surface gives you all this power at your fingertips. And packaged with Sony PrimeSupport, your DMX-R100 will be comprehensively maintained and serviced by the Sony service network.

Launch yourself into the world of professional digital sound with the DMX-R100. Simply complete and return the coupon below or telephone 01932 816340.

this is not a rehearsal.

www.pro.sony-europe.com/professional-audio

Sony and PrimeSupport are registered trademarks of Sony Corporation, Japan
Sony Broadcast & Professional UK, a division of Sony United Kingcom Ltd, The Heights, Broodlands, Weybridge, Surrey, KT13 ONW. Company No.2422874, Eggistered in England.

SONY

If you would the to receive information about the Sony DVIX-R100 or any other product from the range of Sony Broadcast & Professional products, please complete your details below

Title (htr/Mrs/Miss/Ms)

First Name

Surname

Job Title

Company

Address

Fax

E-mail

Please arrange a product demonstration or to speak to a Sony specialist'

Please send me more information on the DMX-R100

Completed coupons should be faxed back to 01932 817013 or posted to David Snook, Sony Broadcast & Professional UK, The Heights, Brooklands Weybridge, Surrey. KT13 OXW.

Authorized Sony dealers

Visual Impact





# TC Works Spark

Audio editing and mastering software with powerful plug-in effects capability are a first for tc. **Simon Trask** goes in search of illumination...

OMING FROM PLUG-IN specialists TC Works, the Spark Realtime Digital Audio Editor program for the Mac has an impressive line in plug-in effects—four lines, to be exact. The program's FXMachine effects routeing matrix, accessed via the Master View window, supports up to 4 x 5 effects plug-ins; that is four parallel audio streams with up to five effect plug-ins on each stream—computer processing power and available RAM permitting. TC Works specifies a minimum 166MHz Power Mac 604

machine (Power Mac G3 recommended) running Mac OS 8.1 or higher with 64Mb RAM.

Spark comes in two versions: Spark (currently at v1.5) and Spark XL (v1.6). By the time you read this, Spark | Modular should also be available; this is an add-on component that brings modular synthesis into the FXMachine environment—or into any other VST environment. Spark supports VST native plug-ins, while XL adds support for TDM plug-ins and comes with two additional TC Works plug-ins for audio restoration work.

Spark XL running only in native mode (TDM support disabled) has the same system requirements as Spark. However, in order to run TDM plugins within Spark you need to have as minimum a Pro Tools 24 Mix system, and consequently a computer setup as specified by Digidesign. You'll also need DigiSystem INIT v5.0 or higher and the Direct Connect plug-in.


TDM plug-ins get their own Master View window, but in this case with a single serial arrangement of up to five plugins. However, you don't have to give up native VST processing to use TDM. Spark lets you use VST and TDM plug-ins at the same time, with the output of the VST FXMachine being routed into the TDM Master View chain.


The FXMachine effects matrix complements the Browser View and associated Cut Editor, which are where recording, editing and assembling is done. The mono or stereo audio file is fed into the FXMachine section, which at its simplest need use no effects at all but can provide a variety of effects routeing configurations.

FXMachine is not only an adjunct to the editing process, however. Select Realtime FX-Machine from the program's Options menu and it takes a feed from whatever audio source you've specified in its I-O Preferences.

A feature of Spark and Spark XL is that the FXmachine matrix is itself available as a VST plug-in. This means that it can be assigned as a plug-in effect within Record mode or to any of the plug-in slots in the FXMachine matrix in Realtime FXMachine and playback modes.

The FXMachine functionality can also be used outside of Spark as a VST or MAS plugin, which means that it can be used in programs such as Cubase VST and Digital Performer. More accurately, FXMachine is a





24 June 2000

www.prostudio.com/studiosound Studio Sound

container for configurations of VST effects, so that within Digital Performer it acts as a wrapper for VST plug-ins.

Spark comes with 10 Spark VST plug-in effects (11 if you include the FXMachine in its plug-in form) and two additional TC plug-ins (Native CL and MaxIt), while Spark XL adds the TC DeClick and TC DeNoise plugins. What comes as standard, then, are bandpass, cutfilter, delay, expander, fuzzsat, grainalizer, oneband EQ, resfilter, reverb, and 3-band EQ Spark VST effects, plus the FXMachine plug-in and the two additional TC plugins mentioned.

To make the VST plug-ins available to the program you have to select the plug-ins folder in the Preferences window. Spark (all references include XL) supports the Steinberg-originated ASIO 2.0 audio streaming protocol for getting audio in and out, as well as the standard Soundmanager and Digidesign Direct I-O.

Spark's Browser View window (the Worksheet) contains the project file database (File View), audio editor (Wave Editor), and the file playlist (Playlist). Spark also has a Transport window that provides the usual controls plus a Jog Shuttle wheel for scrubbing (up to ±200%) or for setting realtime timestretching or varispeed amounts (up to ±25%). In addition, non-realtime (offline) timestretching and pitchshifting are available, via the Process menu, with associated parameters.

A Scroll Bar within the Transport window lets you move to any location in your audio file, and a cycle button lets you turn looping of the file or selected region on or off. You can

record from this window, or you can select the Record window from the Options menu, where you can select two effects to be added at the time of recording. The Record window is also where you select mono or stereo inputs, the record format (AIFF, SDII or WAV), and sample rate and resolution (11 options ranging from 8kHz–96kHz, and 8-bit, 16-bit or 24-bit).

In addition to recording via your audio card's inputs, you can also import audio from your Mac's CD-ROM drive, or import existing audio files off hard disk—including MP3 files, which are converted to AIFFs. Spark can also export to MP3 format.

TC Works has certainly maximised the flexibility of getting material in and out of Spark. The programlets you import samples from Akai sample CD-ROMs, and it supports import and export of samples from Akai S1000/1100, S2000 and S3000 ranges, E-nu ESI and E4 series, Roland S760 and Yamaha A3000.

With an audio file recorded or imported into the Browser View window you can set to work editing, creating regions and com-

piling playlists. The Wave Editor section of the window provides you with a familiar waveform display.

To quickly loop any section of the file, you just drag through it with the mouse in the edit

view section of the Wave Editor; Spark automatically switches to looping this section. To adjust the loop start or end point in either direction, you just hold down the shift key and drag the left or right edge of the highlighted section accordingly. Extremely sim-

ple and quick. Regions appears as subfiles of the actual audio data file in the File View pane, where you can name them and save the audio data contained within a Region as an audio file in its own right. From this pane you can also add into the Playlist to create a new track or to create a playlist of whole tracks for a CD. Spark comes complete with Adaptec's Toast.

The program provides an array of processing functions for the audio data, with fade, change gain, normalise, reverse, invert, CD removal, resample, along with the aforementioned pitchshifting and timestretching, which work very well. You can also select a plug-in to process the data All the effects are editable via graphical 'front panel' displays.

I was very impressed by Spark's combination of power, versatility, depth, and yet ease of use. Some might say it goes above and beyond the call of duty as an editor with its plug-in effects capability, notably with the FXMachine matrix and the ability to use the FXMachine as a plug-in 'shell' in its own right—

plus of course the XL version's ability to use VST and-or TDM effects in the same environment. However, these elements are an important part of what makes Spark special and creatively intriguing. The

effects that TC Works have provided as standard are very capable, and provide a good basic set of effects that can be put to good creative use if you wish. It's also very easy to integrate into the Spark environment any plugins that you might already have.

TC Works, Germany.
Tel: +49 40 531 08 30.
Email: info@tcworks.de.
Net: www.tcworks.de

additions to the compact bi-amp range.

The most versatile little professional monitor on the market is now available in three versions:

1029A Analog, 2029A S/P-DIF Digital + Analog, and the 2029B AES/EBU 24bit/96kHz Digital + Analog.

and the 2029B AES/EBU 24bit/96kHz Digital + Analog.
Activate yourself and visit our website: www.genelec.com
to learn more about your digital future.

Following the tremendous success of our award winning 1029A, we are pleased to announce two new

## BYTES



**GENELEC®** 

ACTIVE MONITORING

The Whole Truth And Nothing But The Truth

International enquiries: Genelec, Olvitie 5, FIN-74100, Iisalmi, Finland,

Phone +358-17-813311, Fax +358-17-812267
In the U.S. please contact Genelec, Inc., 7 Tech Circle, Natick, MA 01760
Phone 508/652-0900, Fax 508/652-0909, Web: www.genelec.com

## Lab Gruppen 300

For methodology see Studio Sound, June 1999, page 27.

See it on the web-site:

www.prostudio.com/studiosound/index.html

Studio Sound's bench test amplifier reviews continue with the Lab Gruppen 300. Paul Miller reports

MALL YET PERFECTLY formed, Lab Gruppen's 300 power amplifier is the baby of an 8-strong range that culminates in the 1.3kW Lab 4000 at £3,195 (UK ex-VAT). With one-tenth the power output of its bigger brother, the £695 Lab 300 still packs a considerable 110W punch from a very slim 1Uhigh rackmount case and is designed with 'safe operation' firmly in mind. Hook-up is painless with either balanced XLR or TRS jack inputs provided alongside a pair of Neutrik NL4FC Speakon sockets. Modes of operation include standard 2-channel tandem (2-channels driven from a single input), stereo reverse (phase inverted on channel B) and bridged-mono where some  $300W/8\Omega$  is cited.

Gain is switchable between 29dB and 23dB, the latter to optimise the usable fader range of modern mixing consoles. Two input attenuators are 'calibrated' over the pot's 40dB range, though I would not rely too heavily on the screen-printed values (see table).

Protection, meanwhile, is very comprehensive indeed and includes a clip-limiter that reduces the input signal level should the output exceed 1% THD. In practice, the limiter errs further on the side of caution and begins to bite above 0.4% or so, even under the dynamic conditions represented on Fig.1. With a 10ms cycle, the Lab 300 is capable of delivering 155W, 282W (8.4A), 423W (14.5A) and 323W (18.0A) into  $8\Omega$ ,  $4\Omega$ ,  $2\Omega$  and  $1\Omega$ loads, respectively. Good tolerance is demonstrated into  $8\Omega$ ,  $4\Omega$  and  $2\Omega$  loads, but the impact of Gruppen's ALS (Adaptive Limiting System) is immediately evident from its behaviour into low,  $1\Omega$  loads (green trace).

DC input and offset protection will crowbar the output above 10V, though the inherent DC offset is no more than ±5mV. Thermal protection is included should the side-mounted heat- sinking rise above 90° though, short of a fault, it is difficult to see this occurring in any practical situation. Indeed, Gruppen suggests that several Lab 300's may be stacked without compromising their thermal stability and despite there being limited room for forced-air cooling.

In practice, the 300's reduced dissipation achieved by its class-G operation, a combination of 25V and 55V supply rails that are switched according to signal and-or load conditions. This way, the two pairs of bipolar output devices (per channel) run rather cooler than they might in a typical class-A B or B design, although the switching itself is not entirely transparent. In all likelihood, the switchover will occur around 22-23V or 15-16Vrms, which corresponds to the anomalous increase in THD from 0.003% to 0.0125% on the right channel at  $30W/8\Omega$ . The extended pattern of oddorder harmonics is evident from the lower of the two combined plots that comprise Fig. 2. Although this 'feature' is unintended, the result is still well within Gruppen's conservative 0.08% limit.

This same effect is de-

Attenuator Setting	nuator Setting 'Real' Attenuation -0.15dB		
-IdB			
-3dB	-1.8dB		
-5dB	-3.7dB		
-I0dB	-7.8dB		
-20dB	-17.5dB		
-40dB	-31.5dB		
-80dB	-85dB (Mute)		

tected at higher frequencies (Fig.3) on both channels

where HF distortion climbs quite rapidly above  $30W/8\Omega$  >



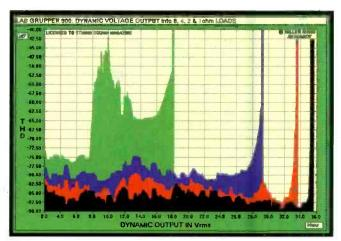


Fig. I

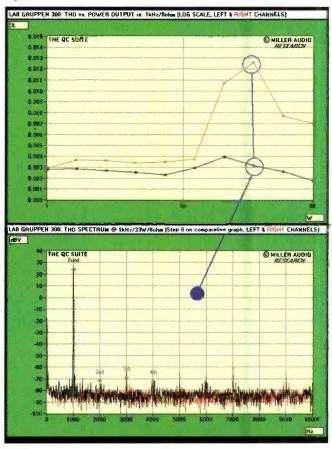


Fig.2



A full range of attractivesy eryled British Built Signal Frotessors and Accessories for Live Sound and Fixed Installation PA. Studio and Post Production applications





Advanced 2-bit Digital Processing for Post Production and PA upp ications







A full range of professional Graphic and Parametric EQs



Mixing and D st ibution systems for Installation, Conferencing and Post Production



High-quality Mic Preamps and Repording Channels



Ultra low noise broadcas: specification
Mic Splitters



A range of Compressors to suit all applications and hudgets



British Originals

LA: Audio
An 5cV International Group Company
6-14 Southgate Road, London, N1 3]]. UK.
Tel: +44 (0) 20 7923 1892 Fax: +44 (0) 20 7241 3644
enrall: sales@laaudio.co.uk

www.laaudio.com

Fig.3

If rom typically 0.05% to 0.6% by 60W/8\Omega. This is compounded by Gruppen's VHF limiter that holds the single-channel output to 105W/8\Omega at 15kHz, progressing to just 60W/8\Omega at 20kHz (see Fig.4). Autograph Sales, the distribution and technical support arm of Lab Gruppen in the UK, was inclined to think that the VHF limit was somewhat higher than 20kHz which may indeed be the case in its cost-lier, higher power designs. It is difficult to escape the inband limiting of the little Lab 300, however, which also shows a 0.5dB loss in *power* output at 20Hz compared to the healthy 110W available through the mid range.

The practical bandlimiting of this amplifier is equally evident from its frequency response (Fig.5) which, sensibly in my view, is attenuated beyond 30kHz. This may fly in the face of recent developments like SA-CD and DVD-A which offer the potential for extended, 100kHz bandwidths, but there seems little point in aggravating metal-domed HF units with the ultrasonic output of current CD sources.

(Rated Spec. in brackets where given):				
	20Hz	lkHz	20kHz	
Max Continuous Power Output,				
1%THD into 80hm (one channel)	120W	130W	60W*	
1%THD into 8ohm (two channels)	100W	110W (100W)	60W*	
1%THD into 4ohm (two channels)	130W	160W (150W)	110W*	
Frequency Response @ 0dBW	-0.3dB	0.0dB	-0.7dB	
Dynamic Headroom (IHF)		+0.6dB (150W	)	
Maximum Current (10msec, 1%THE	0)	18.0A		
Output Impedance	0.071 ohm (0.03 ohm)			
Damping Factor	112.7 (>250)			
Unbalanced Input				
Stereo Separation (TkHz)	98dB (90dB)			
(20kHz)	70dB			
Channel Balance, IkHz (0dBW)	0.02dB			
Total Harmonic Distortion				
(0dBW, 1kHz/20kHz)	-91dB / -57dB (-62dB)			
(2/3 power, lkHz/20kHz)	-83dB / -44dB (-62dB)			
CCIR Intermodulation Distortion				
(0dB∨V)	-94dB			
(2/3 power)	-90dB			
Noise (A wtd, re. 0dBW)	85.5dB			
(re. 2/3 power)	103.2dB			
Residual noise (unwtd)	-76.0dBV			
Input Sensitivity (for 0dBW)	65.2mV			
(for full output)	749mV (775mV)			
Input loading	20kohm			
DC offset, left/right	-4mV / -1mV			

# Integration!

- Matrices
- Mixing Consoles
- Peripherals
- Studio Areas

## **Networked via ATM**

Lawo AG · Am Oberwald 8 · D-76437 Rastatt · Telefon +49 (0) 72 22/10 02-0 · www.lawo.de











rsiv karisturie

# digital confidence

In today's rapidly evo ving madia landscape, confidence in new technology, has to be earned. With the abundance of equipment being introduced can you depend or your supplier, the product reliability, the life-span? Can you know if you've allowed for all the possibilities of new mo formats, digital appl/culput configurations and new standards of all tomation which may appear without warning?

the solution is simple. A product supplied by a manufacture—with over a cuarter of a Century of experience, having now installed more than 350 digital consoles and gained a reputation for a cast iron commitment to user support.

The solution is elegant. The new SoundFacs DS-3 digital production consele.

Integrated within the dynamic control surface of the DS-3 lies a unique, futuristic approach to console ergonomics. Breathtakingly easy to operate at the same time as exceeding the requirements of the World's most demanding facilities and operators.

Gain cor fidence in the digital to ure, investigate the new DS-3.

### FEATURES

- 6= digital channels
- 2 bit conversion
- 95kHz mix operation eption
- Smetaneous stereo, LCRS and 5."
- ◆ 25 faller worksurface
- Interactive touch screens
- lestant reset
- Commehens ve automation
- Allvanced machine control
- ◆ E¶ and dynamics presets
- Four band perametric equalisers
- 32 x E monitor matrix

# digital oductions

SOUNDTRACS

#### www.soundtracs.com

Soundtracs PLC. UK le: ++44 C20 8388 5000 . UK Fax (+44) 020 6388 5050 . US Tell +1) 516 249 1234 . US Fax: (+1) 516 249 4854 . email: sales@soundtracs.com

The full benefit of future digital sources will only be realised by amplifiers whose compensation extends at least two octaves beyond 20kHz and by loudspeakers free of sharp VHF break-up modes. Otherwise, VHF intermodulation will only cause potentially audible distortion to fold back into the audio range. If it were not for the intended bandlimiting, this fate might well have befallen the Lab 300 where, for example, at a steady  $10W/8\Omega$  (where the lower voltage rail is still firmly in command) there remains a ten-fold increase in THD over its final decade (see Fig.6).

The upshot is, Lab Gruppen's tiny 300 will never set the world alight for either its technical or subjective performance and yet, from the standpoint of both its economy and likely reliability, it's difficult to argue against the engineering compromises contained within. A pocket-sized powerhouse that runs cool in the hottest of close-field monitoring studios and the choice for any engineer ruled by his head rather than his heart. Seemingly bomb-proof and good value at just £695.

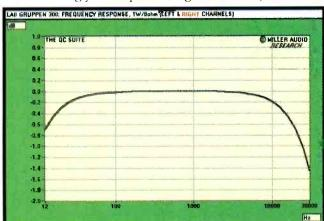


Fig.5

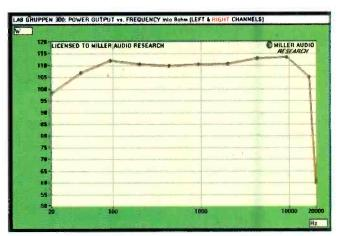


Fig.4

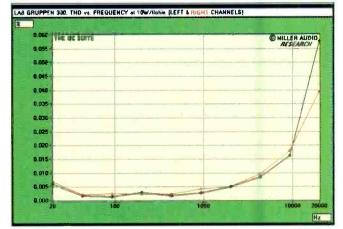
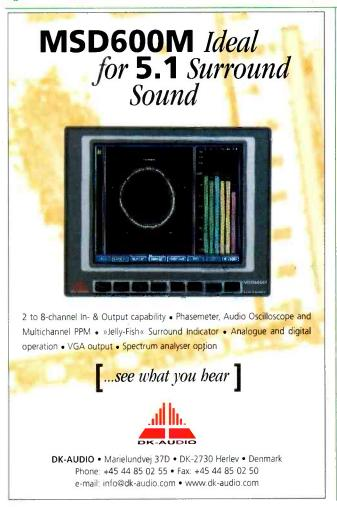



Fig.6





# DIGITAL PRECISION

Accurate and precise adjustment

sample accurate editing

precise level control

sample accurate automation

subtle audio processing

Speed of Operation

fast and flexible editing model

background multi-tasking

rapid compilations

instant PQ creation

If mastering is your business, then only the best will do. Joday, there is only manufacturer able to offer consistent performance across the broad range of ile formats and storage media. The company that pioneered the PC-mased ligital audio workstation is still setting the benchmark foday.

When it comes to providing speed, flexibility and reliability, the current generation of SADIE 24-96 and Artemis Norkstations are unsurpassed for all serious music editing and mastering applications. Backed up with a full range of sophisticated plug-ins, it is no wonder that SADiE workstations are to be found in the finest mastering facilities across the world.

Precise control, digital precision, - SADIE - now the only serious choice for the future. Find out more by visiting our web site or contacting us directly.





THE WORLD'S FINEST AUDIO MASTERING WORKSTATIONS

United Kingdom Tel: +44 (0)1353 648 888 Fax: +44 (0)1353 648 867

Tel: +49 [0)711 3969 380 Fax: +49 [0)711 3969 385

Tel: +1 615 327 1140 Fax: +1 615 32/ 1699

DIGITAL PRECISION

Want to move your mics after you've recorded?.. ... No problem.



From vocals right through to drums, (samples to live kits), you can move your mics after you've recorded. You can remove mushy ambience, improve the dynamics of highly compressed audio, (e.g. distorted electric guitar), make budget drum machines sound amazing, and loads more.

# Transient Designer

Transient Designer™ is unique. The pros love it.
We probably don't even know all that it does yet. Get one and let us know.

**Transient Designer™ £799** 

Transient Designer™ 2 £399





www.spl-electronics.com sales@pure-distribution.com



PUREDISTRIBUTION

Call 0171 328 3660

for your nearest dealer

#### NEW TECHNOLOGIES

#### High power power

Two balanced power rack systems from Equi=Tech have been designed to power the needs of larger sound and video applications. The new Models ET7.5R and ET10R are large capacity systems designed to furnish continuous power for systems that require between 60A and 85A. Rack system features include a magnetically shielded toroid isolation transformer, surge



protection, overcurrent circuit protection, and GFCI protected power distribution. For 3-phase location power, the company offers Cube Series systems which employ 3 phases of balanced power for 120, 185 and 250A. Net: www.equitech.com.

#### APT telecom codecs

APT has launched an apt-X-based audio codec family targeted at the telecoms market. Complementing advances, such as DSL, ISDN, E1, T1, Fractional E1 and Fractional T1, the codecs offer a new range of network audio solutions for broadcast circuits which claim savings in network capacity, improved network efficiencies and reduced network costs

APT, UK.Tel: +44 28 9037 1110.

#### Maselec mic pres

The MMA4 is a 4-channel mic preamp in the Prism Sound Maselec Master Series which already includes the MEA2 stereo EQ and MLA2 stereo compressor. Used with the Prism Sound AD-2 24-96 A-D convertor the company claims it represents the ultimate microphone recording path.

Prism Sound, UK.Tel: +44 1223 424988.

#### V multiformat upgrades

MAD Labs CP8 and CP4 upgrades for the AMS Neve V series consoles are multiformat centre-section replacement packages that provide sonic and functional upgrades. The CP8 includes advanced signal routeing, switching and monitoring functions required for post, broadcast and music studios working on 5.1 projects. Features include bus and monitor mode buttons, status butions, master meters and selector buttons, monitoring level controls, talkback facilities, studio loudspeaker controls, monitor select buttons, user-defined trims, paddles and tape control, fold-down mixer and a dialogue and EFX monitor path. The 4-bus CP4 is a stripped-down version. Depending on the desk-frame size and other features. The upgrade package starts at \$65,000 US. Similar packages are expected for the SSL 4000 series

MAD Labs, US.Tel: +1 818 353 6199.

#### LTO Ultrium cartridge

EMTEC Magnetics is developing a highcapacity Ultrium cartridge for use in the

## **Helios EQI Lunchbox**

Resurrected and patiently brought into line with modern expectation, the EQI is history in the remaking. **George Shilling** takes notes

Dick Swettenham was a maintenance engineer at Olympic Studios in its latesixties heyday. In the early seventies he built a rather wonderful desk for Olympic and subsequently a number of Olympic clients' private studios. When Island Records wanted Swettenham to build a desk for Basing Street Studios legend has it that his Olympic employers were none too happy, so he left and went into business with the Helios name. As time went by, gear fanatic and music producer Tony Arnold started to buy old Helios consoles and acquired seven of them for export to the US. With a circa-1973 desk built for Eric Clapton as his reference, Arnold set about replicating Helios modules carefully including all the faults of the original to begin with. In the course of his research he found that the original desks' 20dB pad used a centre-tap from the Lustraphone input transformer. These sounded better than later Helios desks, which used Beyer transformers with resistors rather than a centre-tap for the pad. Arnold approached Sowter to copy the Lustraphone transformers. He then built a console for Elvis Costello and Chris Difford's Helioscentric Studios and put in 20 original Helios modules and 18 new modules. Over a period of over two years incremental modifications to correct problems with the original modules were carried out on the new ones. Each time these were carefully compared to the originals to make sure none of the modifications had any detrimental effects. Cyril Jones of Raindirk Fame helped with some aspects of problem solving. Having acquired the Helios name, Arnold set about perfecting the EQ1 modules we have here.

The originals' unreliability was always a bugbear for Arnold, so the new units are built to military specifications by CLI who among other things makes tyre-warmers for Formula One racing teams. The front panels are dipped in paint and the discrete circuitry is bulletproof. . Modules from subsequent production runs will feature phantom power (which is already included in the rack version).

The Lunchbox comprises a flightcase with two vertically mounted Input-EQ modules alongside a panel with six bantam sockets for mic and line inputs and outputs-very convenient if you encounter bantam patchbays, a

Courthouse Facilities.

Tel: +44 1725 517 359.

Fax: +44 1725 517 810.

courthouse.softnet.co.uk

Email: ampex@

nuisance when you occasionally do not-and an IEC mains socket. There are no LEDs or lights anywhere. And with everything on the front, there is no need to open the back of the box.

The Input section features a 3-position toggle switch for mic-padded micline input and a stepped control for gain. I had a couple of the original modules in a Lunchbox for comparison: the old ones sometimes sounded slightly smoother. This is probably due to the new ones' extended high-frequency response, which if audible, is not necessarily

BRIEF HISTORY LESSON: the late preferable to my ears. But any difference is extremely subtle. One vast improvement over the originals is in the build quality and reliability—crackly knobs are understandable on something almost 30 years old, but the originals were notoriously unreliable.

> The stepped gain fixed 10kHz high frequency band is gentle and open, wonderfully enhancing clarity without introducing harshness. It goes in 2dB steps from -10dB to +10dB, although I have an inkling which way it will generally be turned. The Mid band comprises a selection of eight switched frequencies from 0.7Hz-6kHz. A toggle switches boost or cut, with an uncalibrated pot giving a roughly 10dB range. Gain for the Low frequency band is also controlled by uncalibrated rotary pot giving a maximum boost of approximately 10dB at 30dB, 80dB, 120dB or 240dB. These are boost only frequencies. The frequency selector becomes an attenuation switch below zero, with cuts in 3dB steps down to -15dB at a fixed 75Hz shelf. I thought I might miss the ability to cut low-mid frequencies, being something

of a fan of subtractive EQ, but with the Helios, boosting always sounds so good that I quickly adapted to this way of working. One Helios aficionado I spoke to testified to the glory of 'F-BAAF' (Full Boost At All Frequencies) 01)



the Helios desk he had used. On the low frequency gain pot there is a click at the offextreme. The originals had a low-frequency boost of 1dB even when the EQ was bypassed. For purists this has been retained, but the click position gives you the option of switching it off. A high-pass filter gives 15dB/octave cut at 40Hz or 80Hz, which is bypassed if the EQ is bypassed. A proper phase-switch circuit is incorporated, the original design for this being something of a bodge.

By modern standards, the features and control are limited. But here the sound is every-

thing. You know you're in heaven when just about any setting sounds good, not just one compromise setting, which can be the case with many desk EQs. I recorded and processed all sorts of sources and the

Helios always imparted a wonderful openness and clarity. If I were to own just one input module the EQ1 would certainly be near the top of the list.

A giant from a previous era returns in style, and in a portable package to take wherever you go.

Studio Sound www.prostudio.com/studiosound

## dbx 386

Adding its own mark of quality to the choice of combined mic pres and convertors, dbx 386 catches Dave Foister ear

HE MUST-HAVE OUTBOARD in the analogue studio is a pair of posh microphone preamps. The must-have outboard, increasingly, in the digital studio is a pair of posh microphone preamps with 24-96 digital output. There are few digital desks that can't be improved by the addition of a couple of high-grade input paths, and few projects that can't benefit from good mic

output formats, and very nice it is too.

The 386 is a 1U-high box that manages to pack in a tremendous amount of user-control thanks to clever use of indicators. Its front panel is not used quite as efficiently as it might have been, because even now, when we're all a bit blasé about the valve stuff, dbx has been unable to resist incorporating grilles to show off the glowing valves within. This



pres straight to digital multitrack. So obvious is this that every manufacturer has to have one, and moreover has to stamp its own personality on it. The latest is dbx with its 386.

It's two or three years since I first reviewed a valve microphone preamplifier with a digital output, and however bizarre a combination that might have appeared then, it's now almost commonplace. The valve thing has settled down, with its advantages in certain areas generally accepted, and two of those areas are microphones and the circuits to amplify their signals into the rest of the chain. Thus dbx, maestro of the solid-state analogue dynamics processor, brings us a pair of valve pres with a comprehensive range of digital

scarcely matters, as the rest of the functions rely heavily and imaginatively on multicoloured LEDs to show us what they're doing without hogging too much space.

The basic preamp functions are precisely what you would expect. Each channel has the expected pair of inputs, microphones on XLR and line on TRS jack, a TRS insert point, plus the now-familiar sight of a 2-pole jack on the front for direct connection of an instrument. Analogue outputs are available on XLR and TRS jack, and in between comes a useful and typically simple set of controls. The only rotary ones are for gains; the input gain is actually referred to as Drive as it allows for creative use of the valve distortion characteristic if

#### NEW TECHNOLOGIES


new tape storage architecture Linear Tape Open (LTO). The medium is designed for backup and archiving applications ir the mid-range and network server sectors, and can store up to 200Gb of cata at a compression ratio of 2:1. The first-generation Ultrium drives allow data-transfer rates of between 20Mb and 40Mb per second for compressed data. Ultrium is one of two tape formats used in LTO storage technology. The open standard is designed to replace Quantum's DLT system and is available to interested licensees. The new LTO system is an open standard and precise format specifications and compulsory compatibility tests will ensure that a single cartridge can be used in drives manufactured by various producers.

EMTEC, Germany. Tel: +49 621 59 20 406.

Hard sync

TimeLock Pro is a dedicated hardware synchroniser for Steinberg's Nuendo DAW. It acts as a wordclock interface and reads VITC and LTC time code, and generates MTC and a phase-locked low-jitter wordclock reference. The interface supports LTC, VITC, LTC-VITC audio switching, LTC+ video sync and video sync only. Reverse time code and time-code loops are translated into MTC-MMC locate commands and MTC slaves cue up during jog shuttle

Steinberg, Germany. Tel: +49 40 2 10 330.



#### NEW TECHNOLOGIES

#### **Bulk CDR80s**

HHB has an ched the CDR80 Silver Bulk. The 80-minute CD-R is unbrangled and supplied in 30-disc take packs for easy handling and storage compared to



conventional, shrink-wrapped discs. The discs comply with Orange Book specifications and cost the same as HHB's 74-minute CDR74 Silver Bulk discs. The urbranded surface allows for text and graph es.

HHB, UK.T= +44 23 8962 5000.

#### CD-R Cliptray

An addition to its CD-R range, ENTEC's Clip ray is more compact and robust than the conventional jewel case. It is said to be useful for archiving CD-Rs as the black plastic case is hole-punched so it can be filed. EMTEC, Germany, Tel: +49 621 57 20 406.

desired. There are two output level controls on each channel, allowing the gains to the analogue and digital output paths to be set independently. This is perhaps particularly useful in a preamp, allowing the digital signal to hit full scale without the slight risk that its analogue equivalent might overload subsequent equipment. This is still an occasional problem with some kit, particularly where the calibration has been set such that 0vu corresponds to -18dBFS. This means that digital full scale delivers +22dBm, which might be pushing it a bit.

Everything else is on push-button switches, and the clever part is the illumination that shows how they are set. Each switch is of the small rectangular backlit type, and use is made of bicolour and tricolour LEDS behind them to indicate the various settings. For the preamp sections themselves, the functions are simply toggled on and off, shown by the switch being lit or not. There are the expected four switches, controlling phantom power, a 20dB pad, phase invertand a lowcut filter, fixed at 75Hz and 12dB per octave. A

separate switch selects the Line input. Each channel has its own horizontal LED meter, with a button to decide whether it will show analogue or digital output levels.

The A–D convertor section also holds few surprises in terms of function. Conversion is 24-bit,

and dithering down to 20 or 16 bits is provided. Two dither types are available—TPDF and SNR2—and noise shaping can be set to one of two curves, or turned off. The two shapes are essentially similar, following the

dbx, US.

UK Antares

Tel: +1 801 568 7660.

Fax: +1 801 566 3565.

Tel: +44 20 8202 1199.

# The valve thing has settled down now, with its advantages in certain areas generally accepted

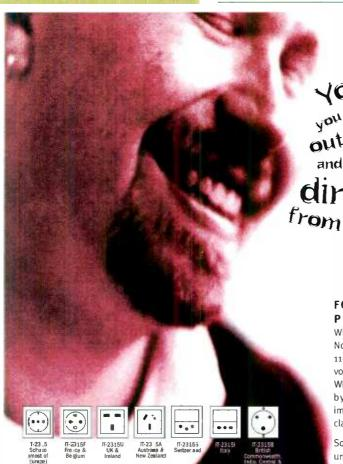
expected psychoacoustic lines, with the second being a more pronounced version of the first. The sample rate can be 44.1kHz, 48kHz, or double these, and this is where a tricolour LED shows which is chosen. The only disadvantage of the indication method is the necessity for very small type on the front panel to show what the various colours mean. The output format can be SPDIF or AES-EBU, and the chosen format appears on both output connectors—it can't do both simultaneously. There are word clock in and out BNCs on the back, and the sample rate LED shows what frequency it's locked to.

The conversion uses dbx's proprietary Type-IV processing to maximise the use of the convertors' dynamic range. In essence this is gentle soft-knee compression of the top few

dB of the analogue input signal, but the fact that half the manual is devoted to a white paper on it suggests it's not quite that simple.

The preamps themselves are good examples of modern valve circuits—very clean, very

quiet and smoothly musical. Coupled with dbx's now-established digital expertise this makes the 386 a powerful and useful combination of technologies, with the flexibility to slot into a wide range of applications.



You're joking want fortune you spent a small fortune outfitting this studio outfitting this studio and you want me to use dirty, unbalanced power from that Wall Outlet?

FOR THE FIRST TIME, GET PURE, BALANCED POWER ANYWHERE IN THE WORLD.

Why is it that your plugs have three wires but only one carries all 230V? Now the Furman Power Conditioner IT-2315 divides the power into two 115V lines of opposite polarity. What this causes is equal and opposite

voltages that cancel each other out. Which in turn reduces hum—typically by about 16dB. And noticeably improves dynamic range and sonic clarity. (Notice we said noticeably).

So why wrestle with contaminated, unbalanced power and a lot of noise.

Get Furman. And purify your power.

PURIFY YOUR POW

FURBLAND
POWER CONDITIONERS
PURIFY YOUR POWER

©2000 Furman Sound, Inc., 1997 S. McDowell Blvd., Petaluma, CA 94954, USA, Tel: 707.763.1010, Fax: 707.763.1310, www.furmansound.com

# Stage Tec Reference Mastering A-D

High end, high quality, **Dave Foister** has high hopes for Stage Tec's flagship conversion package

HATEVER BLACK ARTS APPLY in the design of some types of equipment, there will always remain areas where good science and engineering are the only things that will get you what you want. Perhaps the best example is conversion between analogue and digital domains, where the technology belongs in a

laboratory and there is no room for fairy dust. This can make convertors quite dull objects, but no doubt the designers would take that as a compliment.

But the Stage Tec Reference Mastering A–D manages to rise above the obvious, principally because of its scope. Here we have a big modular rack system that when full provides 24 channels of A–D conversion, and when filled with the appropriate options has microphone preamps on the front of all 24. This gives it a hugely impressive front panel, with rugged practical and cosmetic touches and a carefully designed, simple control interface. The review rack was full of the complete modules, giving me 24 mic amps delivering their signals solely on 12 AES-EBU outputs.

The complement of controls is surprisingly small: one rotary encoder on each channel, turning out to be a push-button as well for function selection. Along with it in a small panel for each channel is an alphanumeric display and an LED meter; no ordinary meter this, but an arc-shaped array of small lights offering unusually high precision. If the input modules have only line inputs, there is nothing to adjust, with this meter showing the level present in the channel. With the more elaborate microphone modules, there are the expected functions to adjust individually on each.

Although each channel has its own control, the entire front panel is globally switched

Stage Tec.

Germany.

Valentinstrasse 43,

DE-96103 Hallstadt,

Tel: +49 951 97225 15.

Fax: +49 951 97225 32.

to each function, which makes for much greater ease of use than having them all separate. The neat trick is that the current function is selected from any one of the 24 controls; pushing any knob will cycle through the parameters after which any control is live to adjust that parameter

for its channel. In line with this, all the associated displays show the currently selected parameter value for their channels.

Gain is digitally adjusted in 1dB increments that are entirely click free, with a maximum

gain of 70dB. The LF filter is labelled EQU, which suggests more than it actually does; in fact it offers a useful selection of cut-off frequencies up to 80Hz but no equalisation beyond that. Phantom power and phase are simple toggles.

That's it for the preamp controls; and, as it turns out, for any controls at all. The very high-

end specification of the analogue path is matched by an advanced convertor stage using Stage Tec's proprietary True-Match sigma-delta system. The specs claim 28-bit resolution at 64x oversampling, which will no doubt raise a few eyebrows; this signal can be transmitted intact via AES-EBU or dithered to 24 bits on a channel by channel basis. After that it's up to you what you do with it, as there is no facility for reducing the wordlength below 24 bits, elegantly or otherwise. Conversely, and surprisingly in this day

and age, the sample rates only cover the range from 32kHz to 48kHz. Perhaps current mastering requirements are met by this selection, but I doubt if that will be the case for long. I was also left scratching my head for quite some time as to how to change the sample rate. The unit fired up at 48kHz on its internal clock, and my initial impression that there was no onboard way of changing this turned out to be correct. In fact the unit locks to incoming clocks on its rear BNC, and when this is removed its internal clock stays locked to that frequency until something else gets connected. House sync would mean this would not be an issue.

Output formats are determined by the cards fitted, and encompass AES-EBU on XLRs and SPDIF on either phonos or optical terminals. A fourth option gives eight channels on a 15-pin D, but there's no facility for delivering ADAT or TDIF signals.

On the same card as the BNC word clock in and out is a 9-pin D for hooking up an external PC. This gives almost no extra facilities, other than a more comprehensive graphic display of system status and control of everything from the computer; there are however one or two extra bits like an on-board analogue signal generator that can only be run from the PC.

To go back to the beginning, the Stage Tec system looks, behaves and is specified like a laboratory instrument with attitude. There

can't be many more elegant ways of getting microphone signals on to a 24-bit recording medium or into a digital mixer, although there are few systems that can interface directly without adding optional cards. This is a small additional price to pay for access to this much class;

barring the 96kHz issue, you'd be hard pressed to find this quality in either analogue or digital domains in anything like this little space. Look for more output cards and this is the way forward.

#### **NEW TECHNOLOGIES**

#### ServerSound modules

mSoft's ServerSound is a cross-platform hard-disk-based audio retrieval system for use with multiple types of DAW. The system consists of an NT server with hard-disk array and local network, and can convert between multiple file formats while downloading to a client workstation. Its browser technology makes it accessible via a local network or remotely over the Internet or T1. Pro/Spotter is an automated spotting software module available in versions for those working in short or long format productions. Pro/Master module provides a fast method of automating the process of digitising raw audio from CD or DAT, splitting it into individual track and index and finally linking each bit of audio to a database. Not limited to audio. ServerSound can also be used as a centralised library for video, animation, or stills.

mSoft, US.Tel: +1 818 716 7081.

#### PreSonus stereo mic pres

The PreSonus Blue Tube stereo microphone preamplifier with instrument inputs is now shipping. Designed to be a companion to the Blue Max stereo smart compressor the Blue Tube features two high performance mic preamps with a Sovtek



12AX7 tube and dual servo gain stages (no capacitors). Front-panel controls consist of tube drive, gain, 48V phantom power, 20dB pad and polarity reversal. Each channel of the Blue Tube features a Neutrik combo connector on the front panel that accepts microphones or instrument direct inputs. Output connectors are XLR and TRS with two 8-segment LED meters.

PreSonus, US. Tel: +1 504 344 7887.

#### All valve mastering EQ

Fairman's all-tube TMEQ tube master equaliser is a 6-band stereo device in a 6-U high rackmount. It employs 22 valves in 12 separate frequency controlled amp sections for phase linearity across all frequencies. It provides overlapping sections for low cut and low boost, and high cut and high boost. The low-mid and high mid offer boost or cut with Q switchable for 18dB, 12dB or 6dB per octave. Frequency and attenuators are detented switches and each of the 12 separate sections can be bypassed individually. Input and output gain switches are adjustable from -6dB to +6dB in 0.75dB increments while a green LED for each channel indicates true internal 0 VU.

ATR, US. Tel: +1 717 852 7700.

#### Portable recordable

The RCX220 portable digital audio recorder also doubles as the engine for a PC-based audio workstation. Designed jointly by Nagra and Digigram the stereo

Quick-start. Live on stage or in your project studio.


The new BEHRINGER® EURORACK® MX1804X. With 24-bit digital effects processor and graphic EQ.





32 fantastic 24-bit effects You want 24-bit studio-quality effects? You got 'em. We were generous enough to include several of our award-

WINNING VIRTUALIZER® presets. Not simple reverb, but VIRTUAL ROOMS. Plus delay, chorus, flanger and several combinations.



Studio-quality 7-band graphic EQ Our extremely low-noise, phase-accurate graphic EQ makes frequency correction and acoustical adaptation a piece of cake. The perfect tool for all your live applications.

**Ultra-musical EQ** Take control of your sound. With 3 bands, semi-parametric mids and 18-dB low-cut filters in the mic/line inputs and 4-band EQ's in the stereo channels, you can easily turn any audio material into energy-loaded music.



# PFL/SOLO and ALT 3-4/MUTE

This compact masterplece sports extensive studiotype features. In addition to the full-fledged PFL/SOLO function, you also have a second assignable stereo main bus. Status LED's keep your signal's routing visible at a glance. Complete control - pure flexibility.

# **FEATURES:**

- 14 channel inputs
- 6 high-end microphone inputs
- 4 stereo line inputs
- 2 stereo aux returns
- Inserts for every mic input
- Additional tape input
- Super-rugged steel chassis
- Rack-mounting kit included
- 60-mm precision faders and pots from Panasonic
- ULN (Ultra-Low Noise) circuitry for extremely low noise
- Manufactured under ISO9000 certified management system

**EURORACK® MX1804X: PLUG & PLAY.** 

www.behringer.com Canada Tel.: +1/902/8602677 Fax: +1/902/8602078

More information at:

Email: support.ca@behringer.de International Tel.: +49/2154/920666 Fax: +49/2154/920665 Email: support@behringer.de Japan Tel. +81/3/52822895 Fax: +81/3/52822896 Email: support.jp@behringer.de Singapore Tel.: +65/542/9313 Fax: +65/214/0275 Email: support@behringer.com.sq USA Tel.: +1/425/6720816 Fax: +1/425/6737647

BEHRINGER JUST LISTEN. Email: support@behringer.com

# **Beyerdynamic DTI50**

Attempting to improve on a well-established and popular headphone model is a tall order. **Zenon Schoepe** admits it has come to pass

EW ITEMS OF AUDIO EQUIPMENT can make a stronger claim to the tag of industry standard than Beyerdynamic's long lived DT100 headphone. The appeal can be attributed to a peculiar combination of durability, dependability, serviceability and flexibility, although the sonic performance, while solid and consistent, has never been the major selling point. People love DT100s because they immediately know where they are with them, because they know they can fix them because they were made to be fixed, because they come in a wide variety of configurations that include

mic boom options and because no other headphone can be clamped, as only a DT100 can clamp, to the head of a drummer and feed him all the level he wants before his eyeballs explode. I still remember an instance where an engineer was holding a pair (DT100s

not drummer's eyeballs) when the playback was rolled and he dropped them in fright as they sprang in to life. Bad stuff in these SPL conscious days, but then the customer is always right.

You'll see the unmistakable items on the heads of location recordists, on FOH desks, draped on the arms of chairs in film mix theatres, instructing camera men on the studio floor and in the field, on the table in the voice over booth and somewhere in every studio you visit.

These enduring qualities have made the DT100 a strong seller for decades but it's been a little known fact that Beyerdynamic addressed the model's single weakness of lacklustre sonic performance with the introduction of the DT150 some time ago. Here is a headphone that carries over the original's features list and appeal, but betters it and adds a far more distinguished reproduction circuit.

The range encompasses the standard DT150 headphone with multiconductor cable in straight or curly leads; DT180/DT190 with boom DM190 dynamic hypercardioid; DT181/DT191 with EM191 electret condenser omni (can be used for wireless applications); and the DT182/DT192 that can also be run wire-

Beyerdynamic, Germany.

UK: Tel: +44 1444 258258.

US: Tel: +1 516 293 3200.

Tel: +49 71 31 6170.

less, but with the EM192 electret condenser for high noise environments. The microphone equipped models can additionally be supplied as V.11 versions with integrated carbon equivalent matching

preamps for use with TV cameras.

Visually the thing that differentiates the DT150 is the use of dark grey plastic on the ear piece outers—the moulds and other com-

ponents look identical, although the newer

model does have a less bulky headband cushion. The feel is identical, but the specs start to tell a slightly different story with a claimed frequency response stated as 5Hz–30kHz compared to the DT100's 30Hz–20kHz with nominal SPL of 97dB compared to 94dB on the older design. Impedance is 250 $\Omega$  compared to the DT100's 400 $\Omega$ .

The reality is the the DT150 is a far more pleasant listening experience with a marked extended bass response and a smoothness to the remainder of the range with none of the stridency, and, if we're honest about it, lumpiness of the DT100 which while it aids intelligibility doesn't amount to a discerning occasion. It's unfatiguing performance that is a light-year and several decades removed from that of the original. A truer and better all round performer.

I do prefer to have the cord running to the left lug-hole for historical reasons rather than Beyer's arrangement, however the signal comes in on a cable of heavy-duty-guitar-lead proportions and one of the advantages of the multipin connector is that if you do inadvertedly step on the lead while you stand up then the whole assembly pulls out quite cleanly without ripping the ear-piece off or your ear or bending the connector if you haven't employed a grub-screw permanent fix. Reconnection in these circumstances is fast and positive.

I've never been a fan of the vice-like grip that the venerable DT100 exerts on the cranium, but I've now ascertained that the reason for this is that I have never actually managed to wear a set for any length of time—it's always been a case of being helped in to a pair, realising that they still sound a tad basic and pulling them off before the pressure builds up and the nose starts to run. Because the DT150 sounds so much better I persisted and found that the clamping actually doesn't feel that bad for extended periods thanks mostly to the plushness of the ear cushions

There's an involving and engrossing quality to these headphones that open back models never achieve and, while they do get hot, isolation is exceptional which makes them ideal for voice-overs and vocals. They remain the definitive article for applications where operators need a high degree of cocooning from their surroundings. However, positioning is critical as the grip is strong enough to pull up the eye-

brows in a permanently surprised look or serve as a cheaperalternative to a face-lift.

So there you have it, an industry standard has been improved on in every respect. Beyerdynamic continues to

manufacture the DT100 for all the traditionalists, but for the record, and for their information, a better can does exist. I'm converted, I just hope that nobody thinks I'm using DT100s. They've taken ten years off me.

# NEWTECHNOLOGIES

digital recorder is rugged and immune to environmental extremes, but when connected to a PC by USB link it provides the DSP power of a Digigram PCX sound card allowing Digigram-powered operations to be performed without the need to purchase additional hardware. The device is based on Nagra's ARES-P technology and sports stereo balanced mic inputs, a headphones circuit, removable PC Flash card for up to 3½ hours of stereo recording time with MPEG, automatic or manual level control, and play, forward and rewind controls. Operation centres around an LCD screen and power comes from batteries.

Digigram, France. Tel: +33 04 7652 4747.

# MOTU goes 24/96

MOTU 1296 is a 2-U high computer-based hard-disk recording system for Mac and Windows that offers 12 simultaneous channels of 24-bit, 96kHz input and output on balanced XLR connectors. As with the company's current range of audio interfaces, the 1296 core system includes a PCI-324 audio card with three 'Audio Wire' connectors, allowing users to expand the system to three



1296 interfaces for up to 36 simultaneous channels of 24/96 input and output. The 1296 audio interface will also be available as an expansion I-O that can be mixed and matched with MOTU's range of audio interfaces, including the 2408 mkII, 1224. 24i and 308. In addition to analogue I-O, the 1296 includes stereo AES-EBU I-O, word clock I-O, and an extra 'AES' word input that allows the unit's AES-EBU section to independently resolve to an external word clock source.

MOTU, UK. Tel: +44 1767 313447.


## Schoeps tubes

Schoeps is now offering its Colette tubes as a mechanical accessory for the CCM compact condenser microphone series. With the Colette tube an exchangeable microphone capsule was screwed onto the front end whereas now a CCM microphone takes its place. At the lower end there only a miniature Lemo connector is left instead of the CMC microphone amplifier that has to be screwed on here with the Colette version. There is also a version available that carries two microphones one above the other for MS recordings. The VMS 5-U high mic preamp with MS matrix is a successor to the VMS 02 IB and VMS 52 UB and features phantom powering and an input impedance of  $10k\Omega$ .

Schoeps, Germany. Tel: +49 721 943 200.

# Tascam by TimeLine sync

TL-Sync is a stand-alone synchroniser



William Wittman is a multi-platinum Producer/Engineer, former Staff Producer/A&R Vice President (RCA/BMG Records and Columbia/Sony Records, Musician and Songwriter, His career truly covers all the bases.

a love-hate relationship with near-feld monitors. But these LSR's have changed all that. First, they're just easy to listen to. They've got plenty of full, real bottom, great stereo imaging, and they go loud enough to feel right. Plus, they translate incredibly well to the rest of the world. They're just musical. Wow; good sounding speakers I can trust! It's love-love.



The world's most noted recording professionals discuss the world's most advanced monitoring systems.

The Three Best Performing THX® Monitoring Systems Are Also The World's Most Applauded.

Since its introduction in 1997, the system-engineered JBL LSR Series has become a favorite choice of engineers, producers and performers, many of whom have also become its most loyal advocates. More important, this acceptance is found in every major geographic area of the recording industry; from Los Angeles and New York to Nashville and London.



Monitors Whose Performance Profile Was Determined By Science, Not Opinion.

During a half century of building the most technically advanced studio monitors, JBL has developed a long list of working relationships with key recording professionals around the globe. As a direct result of this unique collaboration, these industry leaders have chosen JBL monitors more often than any other brand. Not once or twice, but consistently for decades. In fact, JBL monitors are a part of the history of

recording itself. Consider as examples, the now fabled JBL 4200 and 4400 Series that, at their launch, actually defined an entirely new standard and new category of monitor. Such is the case now with the entire LSR line.





Producer/Composer and co-owner of Studio D Recording, nc., home to a long list of platinum and Grammy Award winning albums and artists. Currently, Jeel is working on DVD surround mixes for some of the industry's top touring acts. LSR surround systems are his choice for stereo and 5.1 channel multimedia projects.

66 The THX Approved 5.1 JBL LSR28P with the JBL LSR12P subwoofer provide an extremely linear response, great transients and full-frequency monitoring in a near-field set up. In addition, the LSR speakers allow us to be able to go between stereo mixing and multi-speaker formats, which is absolutely necessary to ay in a state-of-the-art studio.

NEW LSR 25P



The Only Workstation Monitor Good Enough To Be Called LSR.

# AKG C2000B

The latest variant on AKG's landmark SolidTube-fronted range is the C2000 B. **Dave Foister** finds it suits all tastes

LL THE BIG MICROPHONE PEOPLE have had to respond quickly and positively to the influx of cheaper alternatives from various points around the globe. They've all done a good job, maintaining the status of their flagship models while bringing us scaled-down versions that compete well with the alternatives. Fundamentally the attributes that put them where they are are rarely compromised, making sure that when AKG brings us an entry-level version of an estab-

lished model, it will be well-built and it will behave itself.

The C3000, with its obvious links to the 414, became quite a hit when launched for these very reasons. Now there's a new AKG style, begun by the SolidTube, and the new C2000B follows those lines. Just over a year ago I looked at the Solid-Tube's first relation, the C4000B, and as the name would suggest the 2000 is in many respects a scaled down 4000.

The first and most obvious respect is its size. The curved cylindrical shape is very similar, with its protruding connector shaft that mounts the microphone in its holder, and the champagne gold colour and close mesh grilles are the same, but the whole thing is about

AKG, Austria

Tel: +43 | 866 540.

US: AKG Acoustics.

UK: Arbiter Group.

Tel: +1 510 351 3500

Fax: +1 510 351 0500.

Tel: +44 (0)20 8202 1199.

Fax: +44 (0)20 8202 7076.

Fax: +43 | 866 54 205.

half the size. Where the SolidTube and 4000 appear to be designed to catch the eye and make a statement, the 2000 lends itself more to general use in the thick of it, allowing easier access and reduced visibility.

Its flexibility is also scaled down in that it is a simple single-diaphragm cardioid microphone where the 4000 has twin diaphragms and three polar patterns. It is not totally devoid of controls, however, as there is both a 10dB pad and a low cut filter. The filter is very unusual; where most turn over quite low and drop off steeply, this is 6dB per octave below 500Hz. This may in fact be

better suited to dealing with proximity effect than the more familiar characteristic, although for removing rumble it may be a bit intrusive on the wanted spectrum.

Although it is small and relatively light, it is

no lightweight in terms of its construction. The body material is ambiguous to the touch, and could almost be plastic; in fact it is all die-cast metal to ensure adequate screening as well as robustness. The diaphragm is plastic foil, gold sputtered on the front only to reduce the risk of internal shorts to the back electrode when subjected to very high SPLs. It claims to be able to handle 150dB with the pad in, almost dynamic territory. The capsule is shock mounted internally, and there is a built-in pop screen in addition to the optional foam windshield, which is the same as the one supplied with the C4000B. The accompanying literature makes it clear that AKG see a role for the C2000B on stage as well as in the studio.

The stand mount is also the same as that supplied with the C4000B, and as I recall thinking that was a little over the top, it's certainly more than adequate for the 2000. It is a full-blown suspension mount, with a clever rotating clamp that locks around the connector shaft at the microphone's base and engages with a small lip for added safety. A slight slackening of the clamp allows the microphone to be rotated, and the vertical position is locked with a typical AKG handle. So big is the mount that this little microphone almost disappears when nestling in it, and in fact it becomes a bit awkward to get at the switches.

This is more than compensated for by its manoeuvrability; poking a 4000 in amongst a section is tricky, but the 2000 is much easier even with its huge mount. And this is the kind of situation the microphone is going to be happiest in. It doesn't have that big fat present sound of the classic vocal mic, but it lacks nothing in clarity and ability to pick up the real sound of the instrument. At the same time there's nothing small or thin about the sound. which in many ways is closer to that of a big diaphragm than a small one-it looks to be around 3/4 of an inch. It's an all-rounder in the best sense of the word; not the one that's left over when you've stuck your favourites up on the important things, but the one you know you can use anywhere with confidence. It's clean, quiet and natural, and its SPL and transient handling capabilities were well demonstrated on a percussion session I put it up on

pretty close. It got quite a hammering (sonically, not physically, AKG please note) and never flinched.

AKG has always had a knack for covering all the bases; whatever type of microphone you want, studio or live, expensive or affordable, specialised or general-purpose, there's an AKG that will stand comparison with anybody

else's offering. The C2000B continues that trend, and falls nicely into the slot that will get it used in the big studio as much as the back bedroom. It's a good response to the competition and should find wide acceptance.

module that can work with DTRS, ADAT sync, SMPTE LTC, MTC, 9-pin, TimeLine's Lynx bus and MMC. The device also includes TimeLine's TL-Bus for sample accurate sync to the new Tascam by TimeLine MX24242 digital disk recorder both of which can be controlled by the RC24242 remote that by connection will also then be able to control the aforementioned transports. Clock sources include digital wordclock, superclock, video sync, AES-EBU and SPDIF and 4 low jitter digital clock outputs are provided.

Tascam, US. Tel: +1 323 726 0303.

# SPL adds affordable Atmos

Area 5.1 is a miking and mixing system for 5.1 recordings and represents a streamlined Atmos 5.1 that accommodates the primary features in an affordable system. The Area 5.1 also allows the simultaneous recording of 5.1 and stereo. Area 5.1 includes five high precision mic preamps which can be coupled with motorised controls. Each preamp



delivers up to 70dB of gain with pad, phase reverse and phantom power together with a stereo downmix section. The Sub/LFE channel creates the sub signal from a selection of front, surround and centre microphone signals. Accessories offered include an INA5 mic array. The Stereo-Q is a 5-band parametric stereo equaliser based on Qure filters in proportional-Q design. The unit is equipped with three full parametric stereobands. a Sub-EQ, an Air-Band-EQ and a new 3D-Enhancer.

SPL, Germany. Tel: +49 2163 9834 14.

# RTW's 5.1 metering

RTW's Surround Monitor 10800 is designed for use in surround sound and multichannel recording, postproduction and mastering. Based on a dual-screen design, with one screen being used as an 8-channel peak programme meter and the other as a 2-channel, 3-channel, or 5-channel audio vectorscope, the 10800 provides the information to achieve the optimum level and signal control. The 10800 is fully equipped with analogue and digital inputs and is able to display different domains on one screen. The eight PPM's are multi-standard types that can also calculate and display levels derived from the LCRSL/SR signals, as well as loudness. RTW claims that the audio vectorscope offers selectable grids for different surround modes such as 2/0, 3/1, 3/2 (5.1) and four phase meters for the LC, CR, LR and SL/SR channel pairs. These additional phase meters are said to be especially helpful during surround sound recording in order to check the setting of multi microphone arrays or to check phase relations between the channels. Additional features of the 10800 are a real-time third-band

**40** June 2000



# De-everything The world's most effective

The world's most effective range of tools for noise removal and audio restoration

Clean it up

# Soundscape EDL v2

Away from the entertaining aspects of workstations is a host of equally essential functions. **Rob James** checks the list

UST AS THERE ARE GLAMOUROUS pieces of hardware and less exciting but essential black boxes, so it is with software. In the arena of sound-for-picture, no matter how well a system performs in the headline tasks of recording, editing and mixing, it will be useless for many applications if it cannot perform certain fundamental tasks. Some of these are immediately obvious such as synchronisation to picture and the requirement for a variety of



frame rates, others may be less so. Autoconforming is just such a function.

The need for autoconforming arises from the frequent use of NLV (nonlinear video) editing systems with 'guide' audio. Autoconforming, then, is taken to mean the entire process of semi-automated rerecording of the source audio into a workstation and arranging the resulting cues on the correct tracks and time code positions in conformity to the picture edit.

Soundscape has carved a secure niche in sound-for-picture and have offered an auto-conforming package for some years.

There are several ways of presenting autoconforming to the operator. Some manufacturers integrate it into the main user-interface. Others use third-party packages for the job. Soundscape has chosen to separate autoconform into a stand-alone software application that addresses its standard hardware. The workstation interface does not become more cluttered and fewer compromises are necessary.

At the simple level autoconform has to convert an imported EDL into the native EDL format of the workstation and control the source machine to fill in the blanks. The essential information contained within an EDL is source and destination in and out times, source and destination tracks and the source reel number.

Machine control may be simple time-code chase or '9-pin' RS422 serial. This works well

Soundscape Digital

Tel: +44 2920 540333.

Fax: +44 2920 540332.

US: Soundscape Digital

Tel: +1 805 658 7375.

Fax: +1 805 658 6395.

Technology, UK.

Technology.

enough with straightforward projects where the source material has nice tidy continuous code. The fun begins where there is a requirement to merge lists or the source code is discontinuous. An alternative is to simply play entire source reels feeding time code into the EDL processor which records only the required sections.

Soundscape has obviously learned a great deal from experience with the first version of the Soundscape system and the new package contains a wealth of features which will save a great deal of time and trouble to those who need them. Rushes recording is now supported-including automatic recording and identification of audio clips with broken code or time-of-day. Also, handles (extensions of audio beyond what the EDL specifies) and crossfades can be independently set for each reel. Multiple EDLs and Audio Projects can be contained in one EDL processor project which allows both guide and source audio to be conformed. The Scenes feature enables a project to be split into several Soundscape arrangements to allow several workstations to work on parts of the project. Conforming may be undertaken from existing sound files even across a network. Additionally, I would have liked to be able to use reel order lists and to be able to directly edit EDLs but neither of these are essential

EDL source files must be 'A' mode—that is, in finished product order. As the processor loads the EDL it is sorted into source reel order. The original EDL is displayed on the right of the main screen. The left-hand side shows the EDL audio sources (reels) and or source files. Clicking on a source reel brings up a list of Takes to Record, in blue from the selected reel. Entries with errors are shown in red. Tracks and source reel mapping allows for lists containing mono events to be conformed as stereo or for where the source reel numbers have changed. Video edits can be converted into markers for swift location of video events.

As recording proceeds, takes will disappear from the Takes to Record list to be replaced by entries in green on the Recorded Takes list. When all the material has been recorded the final stage is to create the Soundscape arrangement. This will usually be created 'from source reels' however it is also possible to 'create from destination reels' where the audio has been recorded from the NLV workstation.

Manufacturers are always pulled in certain directions in part by client feedback, but also by alliances formed with manufacturers of other kit. To a casual observer of the NLV market, a couple of names may seem all pervasive, but there are several other serious players. So I am delighted to find support for Tektronix Lightworks and Discreet Logic/ D-Vision formats in addition to the standard variations on CMX, GVG. Sony, Avid and

OMF. (OMF composition import-export and audio import is also available for the Sound-scape editor.)

With v2, Soundscape has rounded out the autoconform capabilities of its system to rival anything on offer from other manufacturers. All the expected functionality is present together with a generous helping of use-

ful extras. Autoconforming may not be the most exciting of applications but this example makes the process as painless as possible if not actually pleasurable.

analyser and the AES-EBU status monitor. The latter is a helpful tool when digital interface problems occur. It allows checking of all bits and bytes of channel, user and audio data. The status monitor detects the real word length of faulty bits on a digital signal.

RTW, Germany. Tel: +49 221 7091 333.

# **Eela Audio's Anniversary**

Eela Audio, celebrating its 25th anniversary this year, has the IDMX Integrated Digital Mixer and Xpoint system components. The system offers integration of audio, communication and machine control. The muxer can easily be configured for a broad variety of applications. The IDMX system components comprise the On Air console, the ICom panel, the Producer panel and the Presenter panel. Targeted at broadcast journalists and producers, Eela's Logos is a flexible audio mixer with incorporated matrix functionality. It provides extensive control of source machines and DAW editing software. More complex facilities such as telephone hybrids and ISDN codecs can be addressed from a phonebook or manually by the dial keypad. Via the Logos Windows Menu. complicated settings can be pre-con-

figured. Eela reports interest in its Reportable \$30 DSP PCMCIA recorder for ENG applications due to reduced prices for the flashcards, file-compatibility with PC automation systems and less maintenance than tape media according to the company.

Eela, The Netherlands. Tel: +31 40 251 0484.

# **CR-10S** update

The popular BPM CR-10 condenser has been updated to CR-10S status with the addition of switches for PAD and Bass roll-off. The 1-inch gold

sputtered 2µm diaphragm mic comes with a suspension, cable, windscreen and aluminum flight case for a retail price of US\$299.

Net: www.bpm-studiotechnik.com

# SPL launches channel strip

The new SPL Channel One is a complete channel strip based largely on processing elements already developed and proven by SPL within its existing range of separate processors. It incorporates a tube mic-line preamplifier, de-esser, compressor-limiter based on SPL's Double-VCA-Drive circuitry, noise gate and 3-band EQ section. The incorporated headphone monitor can be used to pass an individual mix directly to the singer-speaker without latency. To enable immediate digital recording, a 24–96 A–D/D–A convertor can be provided optionally. Further options are sound finishing Lundahl transformers for the inputs and outputs.

SPL, Germany. Tel: +49 21 63 8761.



# Used by thousands Heard by millions



# **Soundcraft Broadcast Consoles**

Algeria National Radio • Argentina Television Federal, Arlear • Australia ABC • Austria W1 (Vienna 1/TV Station)
• Belgium BRTN, Leuven University • Canada CJOH TV, CBC • Chile TV Nacional De • Croatia Croatian TV, Hrvatska Radio-Televizija • Denmark TV2,
Danmarks Radio, Universitetsradioen • France Radio France, RF1, FR3, RF0 • Germany Magic Media Co, Plasma Media • Greece ERT, Greek Parliament
• Hong Kong Star TV, Shanghai TV • India Doordarshan India Television • Ireland RTE • Israel 2nd Radio Authority (CH2), Educational TV, Shavit TV Studio
• Italy RAI (Radio and TV), Video Bergamo • Japan FM Tokyo • Korea MBC, MBC (Po-Hang), KBS • Latvia LNT (Latvian Independent TV) • Lithuania LNK TV
Channel • Macedonia MTB Macedonia • Malaysia TV3 • Monaco TV Monte Carlo • Philippines GMA 7 Network Inc. • Russia TV Center Moscow • Slovenia
Radio Univox • South Africa MNET TV Q.B. Truck, SABC • Spain Tele 5 • Sri Lanka Sri Lanka Broadcasting Corp. • Syria Syrian National TV • Tahwan Public
Television Service • Turkey TRT (Turkish Radio and TV) • UK BBC Manchester, BBC Outside Broadcast, CTV, Granada TV, Arena TV (OB Van), Visions, National
Film TV School, T.W.I., Wizjatv, The Money Channel • USA Dow Jones (New York), Newseum (Virginia)

No endorsements implied

# www.soundcraft.com

Soundcraft +44 (0)1707 665000 info@soundcraft.com
Soundcraft US 1-888-251-8352



# Mackie HR824

For methodology see Studio Sound, April 1998, page 14.

See it on the Internet net-site:

www.prostudio.com/studiosound/april98/r\_tannoy.html

Studio Sound's 'bench test' loudspeaker reviews continue with the HR824. Keith Holland reports

HE MACKIE HR284 is a 2-way, active loudspeaker comprising a 220mm mineral-filled polypropylene cone woofer and a 25mm aluminium dome tweeter mounted on a shallow, die-cast axisymmetric horn. The electronic crossover, protection circuitry and power amplifiers are all built-in. The cabinet has overall dimensions of 254mm wide by 400mm high by 310mm deep, and is fitted with a large, elliptical, rearfiring passive radiator with an aluminium honeycomb

piston. The front edges of the cabinet are finished with a radius to reduce diffraction effects. Mackie specify the power amplifier ratings as 150W for the woofer and 100W for the tweeter giving a maximum peak SPL of 120dB and a maximum

short-term SPL of 111dB at 1m for a loudspeaker pair. The crossover is described as a modified Linkwitz-Riley having 4th-order slopes and a crossover frequency of 2kHz. The rear panel has controls for input sensitivity, acoustic space, low-frequency cut-off and high-frequency shelving. The input sensitivity is continuously variable, the acoustic space control is switchable between quarter-, half- and whole-space giving -4dB, -2dB and 0dB low-frequency shelving respectively, the low-frequency cut-off is switchable between 80Hz, 47Hz and 37Hz and the high-frequency shelving is switchable between -2dB, 0dB and +2dB. This review was conducted with the switches set to whole-space, 37Hz and 0dB. The mains and input signal sockets exit downwards at the bottom of the

Mackie Designs, 16220 Wood-Red Road NE, Woodinville, WS 98072, US. Tel: +1 425 402 6149. Fax: +1 425 806 6383. Net: www.mackie.com rear panel allowing the loudspeaker to be placed with its back against a wall if desired. The cabinet assembly has an overall weight of 15.2kg.

Fig.1 shows the on-axis frequency response and harmonic distortion for the Mackie HR824. The response is kept within ±2.5dB from 38Hz to 20kHz; a remarkable result, and among the best of the loudspeakers tested to date. The low-frequency rolloff is 6th-order with -10dB at about 32Hz which is very low for a loudspeaker of this size. Harmonic distortion is also very low, having a maximum in-band level of -46dB (0.5%) at 50Hz. There is, however, evidence of a sharp peak in distortion at 300Hz indicative of a rattle. The horizontal and vertical offaxis responses are shown in Fig.5 and Fig.6 respectively. The horizontal directivity exhibits a gradual narrowing with increasing frequency from about 500Hz upwards demonstrating good matching between the drivers. The interference notch at the crossover frequency of 2kHz, due to the spacing of the drivers, can clearly be seen in the vertical off-axis results. Time domain performance is presented in Fig.1, Fig.2, Fig.7 and Fig.6 which show the acoustic source position, power cepstrum, step response (Fig.3) and waterfall plot respectively. The movement of the acoustic source position to about 3m behind the loudspeaker at low frequencies is due to the 6thorder roll-off, and is typical for loudspeakers of this type. The power cepstrum plot (Fig.4) shows very little evidence of reflections indicating good control of diffraction and horn termination. The step response is fairly accurate with the high frequencies leading the mid frequencies by about 0.5ms; the woofer and tweeter are in phase with each other. The waterfall plot (Fig.7) shows little evidence of ringing, but the effect of the rapid low-frequency cut-off is clear. Overall, the Mackie HR824 is a remarkable loudspeaker. The measured performance is the equal of any loudspeaker tested to date and it demonstrates no particular weaknesses. The onaxis frequency response is commendably flat, the offaxis response is very well controlled and the harmonic distortion is very low. The rapid low-frequency roll-off may offer some cause for concern, but this is perhaps a worthwhile compromise given the impressive low frequency performance for a loudspeaker of this size. The provision of acoustic space selection means that this loudspeaker should work well under a wide variety of acoustic conditions.

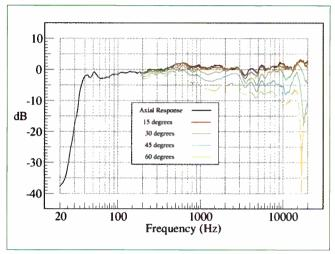


Fig.5: Horizontal Directivity

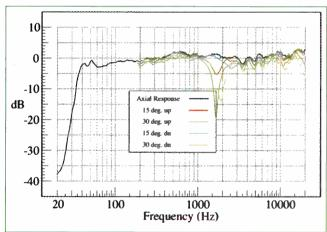


Fig.6: Vertical Directivity

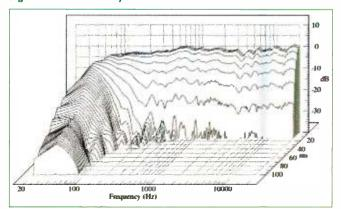


Fig.7: Waterfall

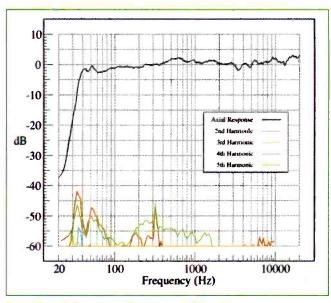


Fig 1: On-axis Frequency Response and Distortion

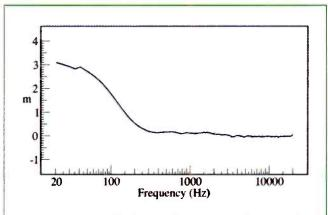


Fig.2: Acoustic Source

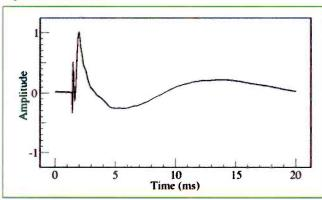


Fig.3: Step Response

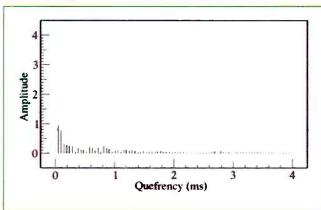




Fig.4: Power Cepstrum

Studio Sound www.prostudio.com/studiosound



# SURROUND YOURSELF WITH SPENDOR



Spendor is consistently associated with the highest quality active monitoring systems as many of the World's top Broadcasters and Production facilities rely on Spendor for their ultimate reference.


Facilities such as the renowned Wave Studios in the Soho district of London.

Spendor also recognise that to confidently create and mix natural, well-balanced audio in the 5.1 format, requires a monitoring solution specifically designed for the task.

It is with this in mind that we have developed a new range of dedicated 5.1 monitor systems.


Regardless of room size and budget, these systems simplify the task of installing definitive surround monitoring for both

purist audio and audiofor-video mixes. Call now for a full color brochure.





TEL:+44 (0) 1323 843474 • FAX: +44 (0) 1323 442254 web: http://www.spendor.mcmail.com email: spendor@mcmail.com













# Reelin' in the years

Producer Gary Katz worked on all seven Steely Dan albums but these days he's looking out for the hottest hip hop, as he explains to Simon Croft

HE PHONE RANG. 'You like Steely Dan, don't you?' Oh, the power of the rhetorical question. Like them? Like them! No. I bought all those albums to hide an embarrassing gap in my record collection somewhere between the letters R and T. Actually, all I said was 'Yeah, why?' and so I found myself heading for north London to meet producer Gary Katz.

Since the last Steely Dan album was recorded in 1980, I was curious to know what Katz had been doing in the last two decades. His later credits include album tracks with Diana Ross, Civilised Man with Joe Cocker, Zazu with Rosie Vela and Laura Nyro's final album Walk the Dog and Light the Night—as well as numerous 'Dan-related' projects, including Donald Fagen's The Nightfly album. Among more recent Katz credits were the 1996 Legs & Arms album with Lode-otherwise known as Inara George, daughter of Little Feat's late Lowell. Katz' work of late has also included artists I hadn't come across; Raw Stylus (1995), Repercussions (1995) and Digital Underground (1998). As I was soon to find out, Katz is a man of quite eclectic tastes.

Although the early Steely Dan albums were recorded in California, Katz is actually from New York, where he still lives. It was a fortuitous start for a would-be producer. 'I had some friends called Jay and the Americans when I was growing up and they were having a lot of hits in the States,' he recalls. 'They were in the studio, I was about 18. I was always listening to music, it was a passion of mine. So when they went to the studio I went along with them.

'They were being produced by Leiber & Stoller, who were my favourite producers at the time and made all my favourite records with The Drifters and The Coasters. I watched them produce and I saw that one of them was really good and musically trained. And one of them really knew nothing about music—and basically worked with his ear. I said, "I can do that". That's really what kicked me off,' says Katz.

Luckily for the aspiring Katz, Leiber & Stoller were happy enough to have him around. 'They befriended me and let me come to the studio to watch them work,' Katz acknowledges. 'That was a great thrill.

Music is clearly very important to Katz and he later describes himself as Steely Dan's 'biggest fan'. He certainly shows little interest in the technicalities of recording. 'I'm not an engineer-producer. I don't want to be involved with that,' he affirms. 'I work with people who are really good and I try to concentrate on the music with the artist. I try and bring the most out of them performance-wise.

Because most of the artists I work with write their own material, I know a good deal about that insulated feeling. I can take a step back and have my suggestions, help them to structure the tunes and realise their full potential.'

But isn't he to some extent a project manager, contracted by the record company to deliver on budget? 'I don't look at it that way,' Katz responds. 'No-I'm working for the artist, always. I never consider myself as working for the company. I mean, it's not like I don't have a sense of responsibility with regard to budgets and whatever, but in the actual process, I'm always working for the artist.

Although Katz feels that this philosophy shouldn't create 'any sense of contradiction' for the record company, he becomes uncharacteristically animated if you ask him to what extent to accommodate the artist's way of working.

'You're at the mercy of the artist,' says 🖔 Katz. 'What are you going to do, say to  $\bar{z}$ the artist, "What do you mean you don't 💍 want to sing at 2 o'clock? We're gonna sing at 2 o'clock." So you work at the mercy of the artist's likes and dislikes.'

eight Steely Dan albums, which included one I doubted Katz had even seen before. Entitled Sun Mountain, it features Donald Fagen and Walter Becker ploughing through some of their early songs. No guitar solos, no brass, no drums to speak of-in fact I'd hesitate to say it was recorded in a studio as such. God knows how it ever got released. It certainly doesn't do much for the duo's reputation as perfectionists.

For the interview, I brought along

www.prostudio.com/studiosound Studio Sound

'These are definitely demos,' says Katz. 'Some of these are songs that never appeared. 'Android Warehouse', 'Sun Mountain' and 'Ida Lee' are tunes that we had worked with prior to it being Steely Dan. They were just two guys writing songs—there was no Steely Dan.'

The album also appears to have been packaged by someone who has no idea what they have on their hands. Hence 'Barry Town' is rendered as 'Berry Town', although there are more startling contrasts between this and the version that ended up on the third Dan album, *Pretzel Logic*.

'There's no relationship whatsoever,' opines Katz on the two versions. 'When we went to the studio, the song was in the form it was going to be and there was never any reference to the one that had been done previously.'

It is instructive to discover that *Sun Mountain* also includes 'Caves of Altamera', a song which was not to surface until the sixth album, *The Royal Scam*. So the team were obviously not short of material in the early days—but how prepared were they when they came into the studio?

'Donald and Walter came to the studio with what they thought were finished arrangements,' Katz attests. 'I don't know if I can count on my hand the number of times that they got changed once we got to the studio, so far as structure goes. As a matter of fact, I can't think of one. They were very prepared.'

Katz met Fagen and Becker through a mutual friend and was struck by the duo's talent. Although they were all living in New York, Katz secured a job as producer for ABC in California. Once he had his feet under the desk, he soon put in a word for his friends.

'I told them that I was working with some people in New York that I thought were just terrific and please let me bring them out. You know, unheard,' Katz recalls. 'They had a lot of faith in me and they let me bring them out, and they reaped the rewards.

At first, the pair were working purely as songwriters, but Katz saw more potential for them. 'They were writing songs for a little bit for other artists and we realised that was a waste of their talent. So we decided to put a band together. The drummer was in a band that I had produced earlier and Jeff Baxter was a guitar player that I had worked with earlier. They knew Denny Dias, so we flew the three of them out.'

The first fruit of their labours was the seminal *Can't Buy a Thrill*, which was loved by critics, radio stations and the listening public on both sides of the Atlantic when it was released in 1972 Although its success would be eclipsed by later Steely Dan albums, its popularity caught almost everyone by surprise

'There wasn't anything like that music,' Katz explains. Therefore there



was nothing against which they could judge its potential popularity, apart from Katz' gut instinct. 'We didn't expect it to be popular, we just liked it. Long solos, long songs, sophisticated chords... we made the record and liked it a lot, but no-one thought it would be popular. Except for me.

'I always thought it was great, I couldn't think how anyone wouldn't like it. But Donald and Walter didn't think it was commercial and it wasn't by virtue of what was on the radio in those days. So I got proven to be more right than them, which wasn't often believe me!'

While Steely Dan arrangements were sophisticated and the performances little short of immaculate, there was one thing that distanced their music from that of most of their contemporaries. It had so much groove, it was almost

impossible to sit still when it was on. 'We all listened to R&B music, jazz and black music,' Katz says. 'The grooves are always sort of laid back and that's the kind of music we liked. Maybe it wasn't the most fashionable at the time, but we couldn't record records that didn't have that type of groove. We didn't

like it. These we basically blues songs turned around a bit. I can't work without tapping my foot. That was the essence of what we were, good grooves.'

Can't Buy a Thrill was recorded at the Village Recorder in LA, with Roger Nichols engineering. Nichols retained his involvement for many successive albums, but the increasing sophistication of the recording process was to see him promoted to executive engineer. Elliot Scheiner was another engineer with a long-running association with the band. It is a testimony to their pivotal roles that when I ask Katz the secret of a successful mix, he grunts: 'Get yourself a good mix engineer.'

Steely Dan's second album was released a year later. The big change on *Countdown to Ecstasy* was Donald Fagen's elevation to lead vocals, replacing David Palmer. Perhaps not the most

technically accomplished singer, Fagen none the less could fill the lyrics with a kind of dark significance. Katz does not dispute Fagen's limitations, but explains why the move was unavoidable.

'Ile became the singer by virtue of the fact that no-one could sing the songs like he could. We tried on the first album and I personally didn't like it at all. So we had this conversation where I said—that's it, nobody's going to sing your songs but you. We all agreed that we were prepared to take however long it took to get what we wanted,' says Katz. 'I was more than willing to do that.'

Did Katz have any special technique for drawing the best out of his new vocalist? 'There's no such thing,' he counters emphatically. 'Donald got up every day. Some days he was really good and some days he wasn't. When he wasn't, we stopped and did other things.'

Pretzel Logic followed in 1974, the third album in as many years. Once again, it contained compelling songs, complex structures and great grooves. It also contained a development that was to come to the fore with the 1975 album Katy Lied. Walter Becker was starting to contribute some of the stranger and more memorable guitar solos.

'Walter was the bass player and he's a great bass player and very facile with it,' Katz explains. 'He wasn't as facile at that time, playing guitar, but we loved

'We didn't expect it to be

popular, we just liked it.

Long solos, long songs,

sophisticated chords...

we made the record and

liked it a lot, but no-one

thought it would be

popular. Except for me'

what he played. Donald and I were just huge fans of Walter and we were willing to take the time that it took Walter to accomplish what he wanted to.'

By the time album four, *Katy Lied* came round, Steely Dan's musical pool had grown to more than 16 musicians, who were carefully select-

ed for their suitability on a certain track. For instance, Becker's contributions on bass were supplemented by Chuck Rainey and Wilton Felder, while the roster of guitarists now included session legend Larry Carlton and one-time Johnny Winter sideman Rick Derringer.

The eminence of the guest artists alone would account for the increasingly slick, jazzy sound Steely Dan were making. The sleeve notes to Katy Lied also reveal a singular approach to the recording process. 'This is a high fidelity recording. Steely Dan uses a specially constructed 24-channel tape recorder, a "state of the art" 36-input computerised mixdown console and some very expensive German microphones. Individual equalisation is frowned upon. The sound created by musicians and singers is reproduced as faithfully as possible...' This little treatise goes on to wax lyrical about the Neumann>

VMS70 lathe. Quite a purist point of view in the world of pop and rock.

It's not a purist view, 'Katz counters. 'It's a sonic view and purity really doesn't have a lot to do with this. Remember we were 90 percent with live recordings, so these weren't machine-orientated tracks. We were always in the school of good miking and trying to get it to sound good before EQ. It sounded good to us.'

For the record, *Katy Lied* is Katz' favourite Steely Dan album. He says he likes them all—and restates his claim to be there biggest fan—but he likes *Katy Lied* best of all.

Steely Dan albums continued to get bigger and more polished through the successive releases *Aja*, *The Royal Scam* and the final album, *Gaucho*. There seemed to be a constant process of refinement taking place.

'I just think it was an evolution of their music,' Katz observes. 'There was no—I don't think—preconceived notion to say, let's make this more technical or less. We approached every track from the first one on *Can't Buy a Thrill* the same way. We learned more and there were more processes around.'

One of those technological developments was digital recording, which was used for part of *Gaucho*. (Donald Fagen's first solo outing *The Nightfly* in 1982 was recorded 3M digital from start to finish.) Did they like the sound quality of digital?

'Yeah I did.' affirms Katz. 'For the kind of music we made it was really state-of-the-art sound quality. We liked it a lot.'



One of the benefits Katz will acknowledge is freedom from gradual deterioration of the multitrack as successive passes of the tape wear off the oxide, but it's not a debate he cares to enter too deeply. 'It's just a matter of taste, he says. 'I never have listened to music in those terms. Maybe because I'm not technically inclined. If I can tap my foot, I'm liking it.'

In order to increase the continuity in sound from track to track, *Gaucho* also saw the use of triggered drum sounds, a real innovation at the time.

'Roger Nichols built a piece of equipment called the Wendel,' Katz recalls. 'And it was the first high-tech, fast trigger music machine to work with drum tracks.' By the mid eighties, replacing the 'live' drums with samples was epidemic in modern recording and bands would spend hours agonising over snare sounds. Or you could use a sequencer and cut out the middle man altogether. How did Katz feel about these techniques?

'I personally like live drums, but that's not to say that the technology these days has gotten to the point where you can't create good drum tracks without them. I still prefer in some fashion to use real drums, even if you record a drum track, capture two bars and loop them, or whatever. But the actual feel would be live.'

Katz carries a complex set of preferences when it comes to recording. He prefers live bands and to capture the band in one room, even if he subsequently only uses the drum tracks. Guitarists, he prefers in the control room where he can talk to them. Sequencers have a place he acknowledges, but he's not the kind of producer who is going to cut up someone's performance in Pro Tools. If he has to pick favourite equipment and studios, it's Neve desks and Bearsville New York, for the quality of the room.

So, Steely Dan apart, who are the artists he admires? 'Van Morrison. I just love his music,' offers Katz. 'I've been in the studio with him and I love him and the band. I guess I like more of the old stuff than the newer stuff these days. I used to love Police records. They had a good drummer. It helps a lot. I'm not a particular fan of Sting records, but I love Police records. Jimi Hendrix, I listen to Jimi Hendrix still.

'Today? Do I like anything today?' Katz muses. 'I like hip hop mainly today. I like Dr Dre records and I like Snoop records—West Coast hip hop I like a lot, it's my favourite.'

There is an unwritten, but generally understood, rule that it is bad manners for an interviewer to adopt a look of astonishment, or repeat odd parts of the interviewee's last sentence in an incredulous voice. Too late. 'Hip hop?'

'I know, it's the antithesis of what I used to do, but I like it,' Katz responds evenly. Digital Underground, with

'Today? Do I like anything today?' Katz muses. 'I like hip hop mainly today. I like Dr Dre records and I like Snoop records—West Coast hip hop I like a lot, it's my favourite'

whom Katz recorded the *Who Got The Gravy* album in 1998 are indeed a rap act, I am informed.

Katz says he would also like to work with Snoop Dog or Dr Dre: 'I like what they wind up with a lot. I like the grooves and I think it's the only form of music these days where you are listening to things that are inventive. Not all the time, of course, but when it's good it's good.

'I'm a listener like everyone else and when you hear a record that works well, you like it,' Katz explains. There is another role Katz plays as well—talent scout. 'It's part of the process. I find artists through word of mouth or people find me. But I look for artists all the time,' he affirms.

It turns out that Katz was running a record company for a while and one of the reasons he is in London is to check out new people he might be able to work with. 'That's what I do,' says Katz. 'I'm looking for artists. I'm looking for talent, which is what I really like to do: find talent and make records.'

Later on, back at the office, I check out Digital Underground on the Internet and find this entry: 'Digital Underground came out of Oakland with a homage to Parliament-Funkadelic. Shock-G formed Digital Underground in 1987 with Chopmaster J. They released a single "Underwater Rimes" which went to number one in the Netherlands. In 1989 they signed with Tommy Boy and released the single "Doowutchyalike". By 1990 Digital Underground had new members: DJ Fuse, Money-B, and Schmoovy-Schmoov. Their debut album had the hit single "The Humpty Dance". Rapped by Shock-G's alter ego Humpty Hump...' Nice research, just a little late.

But thinking about it, hip hop is American black music. Its lineage—however convoluted—can be traced back to those Drifters and Coasters which led the young Katz to a career in music, and to the R&B records which influenced Becker and Fagen. It's just, well, if you want to flip a disc onto the turntable and create a sound that goes something like, 'RikkiRikkiRikki don't lose that number', please use someone else's copy of *Pretzel Logic*. Mine's still in use.

**48** June 2000

www.prostudio.com/studiosound Studio Sound



# views of creation

# Koblo Studio9000

A complete synthesis, sampling and drum machine package, Koblo's Studio 9000 uses Digidesign's Direct Connect"

Plug-In engine to stream stunning, mind-bending tones into Pro Tools.

# SampleCell II Plus

SampleCell II Plus is a scalable PCI card-based sampler and waveform editor. It features optional TDM integration, a super-fast trigger time, 32 voices and 32 MB of RAM per care.

# 1622 I/0

Each 1622 I/O™ audio interface offers 16 inputs for mixing racks of synth modules, samplers and effects processors into Pro Tools.



# V rus=

Utilizing the same
DSP algorithms as the
Access Music Virus
hardware synthesizer,
the Virus TDM Plug-In
is the ultimate scftware
tone generator, providing
up to 80 voices on a
Pro Tools\* 24 MIXplus system.

Pro Tools moves the studio beyond a tool of production and turns it into an instrument of creation. It opens up a whole new world of options for bringing music and sound design to life. From cutting edge host-based synthesis, to

TDM-integrated sampling, to tone generation, to hardware that pulls it all together — Pro Too.s gives you the complete system for stretching the traditional boundaries of creation.

\*Virus availability scheduled for Apr I 2000.

See and hear the difference. Call now to arrange for your personal demonstration and to recieve additional information +44 (0)1753 658 496. Visit our webs to at www.digidesign.com for the latest news and offers.






www.digidesign.com



A division of

3/2000 Digidesign, a division of Avid Technology, Inc. 1622 I/O. DirectConnect, Pro Tools, Pro Tools, 24 MIXplus, and SampleCell II has are trademarks or registered trademarks of Avid Technology. Inc., or its subsidiaries or divisions. Mac OS is a registered trademark of Apple Computer. Windows is a registered trademark of Microsoft Corp. All other trademarks contained herein are the property of their respective owners. All features and specifications subject to change without notice.



O FAR WE HAVE NOT touched on the third area, power. No matter how a receiver is powered it is axiomatic that the transmitter runs from a battery and usually a very small one. Given that an operating period of over five hours is required the power consumption needs to be of the order of Continuing from last month's oeuvre, **Chris Woolf** completes his study of digital radio microphone systems

<1W-1.5W much of which goes to running the audio pro-The RF cessing. output of analogue radio microphones is rated at anywhere from 2mW-250mW. At the extreme lowend range is poor, at the higher end the problem of intermodulation between multiple channels becomes very serious the improvement is far from pro rata so most professional devices fall into the 30mW -50mW category.

The power rating is rather nominal be-

cause absorption by the body is highly significant and increases with frequency. At 1800MHz there is no doubt that a great deal of the available power will 'disappear'. Raising the output is to some extent self-defeating since the battery consumption increases and the intermodulation problems become

more severe. Worries about excessive exposure to RF also mitigate against this policy. For most manufacturers improving reception, perhaps with increased diversity is more attractive.

Space diversity—spreading at least two aerials apart by >1/2 wavelength and using the strongest signal at any one moment-greatly reduces the fading caused by multipath signals which create deep nulls where the radio waves interfere destructively and hence improves usable range. Digital systems may ease their troubles by using multiple diversity techniques with three, four or more aerials to give good coverage and, with the extremely short wavelength 1800MHz band, to ameliorate the problems of severe shadowing. As a transmitter moves further from its receiver so the carrier-to-noise ratio becomes poorer until at <30dB (for analogue units) the noise performance of the channel starts to deteriorate. The practical range is usually governed by the point at which a multipath null is produced that is significantly worse than this—the familiar drop-out.

As with so many analogue systems, this degradation is relatively benign. A good many users will have allowed



the odd brief 'zzzt' to pass if the signal is otherwise reliable. Manufacturers are still debating how best to deal with digital range problems. The use of bit-rate reduction necessitates some form of framing structure to the audio so any drop-out will damage the entire frame rather than simply be a momentary splat. If the frame is short it may be possible to discard it but short frames cannot be used with heavy bit-rate reduction. Error correction of the damage is possible if there is sufficient overhead to carry some redundant data but impressive error correction on a signal crippled by excessive bit rate reduction may be a poor trade off.

The acceptable data-to-noise ratio for a digital system may be as low as 10dB —it only has to recognise the difference between a 1 and a 0—but eventually the point will be reached where any error correction can no longer resolve what the signal should be. In common with other digital streams the only safe failure mode is muting, but this is far from graceful. It will prove impossible to gauge how close to failure the signal is just by listening to it. Of course a manufacturer could provide an output display of the error-correction activity that should be a clue to the proximity of disaster, but it might go against the grain for them to show how much repair work was going on during normal operation.


Another aspect of power is how the spectrum is used, digital modulation can take many forms—frequency, phase and amplitude, sometimes in combination and often in more than single steps. The advantages of simple modulation schemes are that they take relatively low RF power and are easy to detect. The disadvantage is that they cannot code very much data onto an RF carrier. Increasing the modulation complexity allows more bits to be coded but the signal becomes increasingly like an analogue one where several different levels or phases must be distinguished and this requires a higher data-to-noise ratio. That means more power or a shorter range.


The energy in these dense signals is also no longer concentrated in a narrow centre band, but tends to spread out and fill the entire allocated bandwidth. In a 'mixed economy' digital and analogue systems may make poor bedfellows and there is some resistance to letting them share RF spectrum. Digital Video Broadcasting—DVB—using COFDM (the European terrestrial system soon to be used in the US too) is proving to be even less friendly, so the accepted, even if sometimes unofficial, practice of borrowing broadcast TV channel space for radio microphones may become impossible as well as illegal.

So far we have concentrated on the problems of digital radio microphones, but there are undoubtedly advantages. Although FM signals are resistant to AM

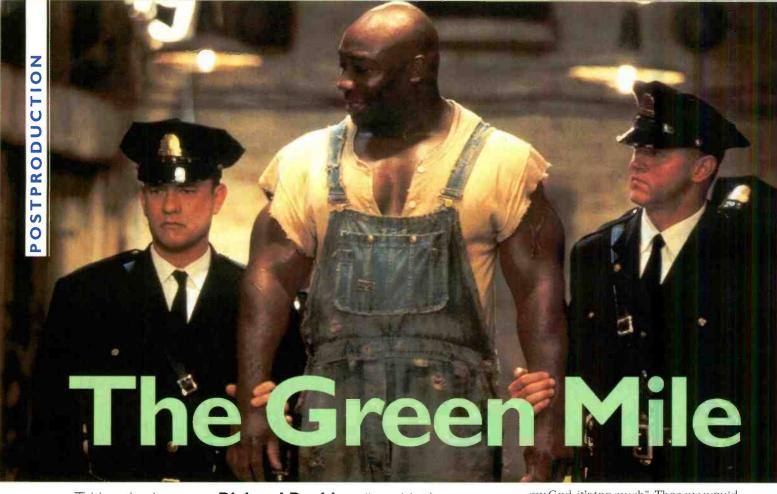
interference they still suffer when it is severe. Electrical switch 'splats' cause impulsive noise and hum fields from electrical equipment may cause audible effects. It should be possible to gain immunity with digital techniques, and, within the defined range, get greater reliability. The compander faults that beset cheap analogue systems and occasionally trip up the better ones should disappear completely too. Overall quality could also improve. We have only discussed 16-bit systems since the data rates threaten to stretch current techniques to the limit. The practical dynamic range of these is only about 90dB (10dB lower than good analogue) but the limitation is not fundamental as it is with analogue. Given clever modulation schemes or improved bit-rate reduction a 20-bit system could be developed that would give a satisfactory mastering margin.

Many manufacturers have prototype digital radio microphones on their drafting screens and workshop benches. During this year we can expect to see a few being delivered for beta test even though the RF spectrum regulators have yet to sort out a long-term home for them. This indecision is certainly unhelpful to development. For users it is undoubtedly time to think very hard about how a digital radio microphone which is unlikely to be a simple, painless plug-in swap for its analogue brother-will affect the way that they work. They might use the short time available to evaluate and voice their needs clearly.





www.prostudio.com/studiosound Studio Sound



Taking the hot seat, Richard Buskin talks with the production sound mixer, dialogue, sound effects rerecording and music rerecording mixers about their work on the Oscar-nominated story of Death Row

HE TIME IS 1935 and America is in the depths of the Great Depression. The place is Cold Mountain Penitentiary, a prison in the Deep South, and as for the inmates... Well, they're on Death Row

Superintendent Paul Edgecomb (Tom Hanks) is a decent, peaceable guy who takes a sympathetic approach towards his work. The governor's nephew, on the other hand, is his polar opposite; a sick, sadistic guard named Percy Wetmore (Doug Hutchison) who gets his kicks by watching the sentenced men being fried in the electric chair. Among the new arrivals in this cemetery-awayfrom-home are both a white-trash murderer and a seven-foot black man named John Coffey (Michael Clarke Duncan), who has been charged with the rape and murder of two little girls. Stir Crazy this is not. When Coffey cures Edgecomb of a painful bladder infection by wringing it out with his hands and releasing the venom through his own mouth in a stream of mini-locusts, the kindly guard starts to perceive him in a different light. Indeed, the childlike hulk with the symbolic initials and miraculous powers just might not be guilty of the crime he's been convicted of after all. So begins the real drama.

Based on a Stephen King novel, The Green Mile is written and directed by

Frank Darabont who previously directed King's The Shawshank Redemption. The title refers to the pristine green floors of the penitentiary itself, and it was this environment which presented the film's dialogue mixer Robert Litt with something of a challenge when he had to determine whether or not reverberation should be applied to the characters' voices.

We were looking at a 20-reel picture and asking just how much a person could listen to in terms of reverberation,' says Litt who, along with his fellow dubbing crew members, had first befriended Frank Darabont when they all worked together on The Shawshank Redemption. 'We wrestled with that problem for a while, and what we ended up using is a very soft, subtle reverb. If you were to listen to the picture-or a reel or a scene—without the reverb in there you would definitely miss it.

In a true jail cell you would have hard surfaces and plenty of reverb, whereas on a set it doesn't really exist. You've got a ceiling that's 40-feet high and so all of that sound gets sucked up. It felt very dry and not at all like the atmosphere which we were looking at, but then on the other hand there was a real fear that we would put on some reverb and, many reels down the line, we would screen the picture and say, "Oh

my God, it's too much". Then we would be trapped and faced with how to get rid of it. So, we actually did a couple of reels without Frank being very involved, and when we asked him how he felt about the reverb he said, "Well, it feels okay to me'

Indeed, what is refreshing about The Green Mile's Oscar nomination in the Best Sound category is the fact that this isn't a special effects extravaganza that attempts to bombard the audience with dazzling sounds. Rather, it uses an atmospheric score, crisp dialogue and subtle background effects to support the story line.

Willie D Burton was the production sound mixer on the movie, recording the dialogue and any simultaneous effects, such as the sparks that were actually flying when scenes were being filmed in the execution chamber, the creaking of the guards' shoes and leather belts, and the sound of the Tennessee winds. Burton was involved in all of the main location work that took place in Nashville over the course of three months, although not that in North Carolina which was utilised for Reels 1 and 20—the film's beginning and ending-and which were shot a year later in just a few days.

'I use a Fostex D2 digital recorder,' he explains, 'and for the dialogue most of the time we try to mic overhead with conventional microphones. However, from time to time we do have to put the wireless radio mics on, so on this film I would say it was a combination of 85 to 90 per cent miking overhead and the rest of the

time using wireless mics.

www.prostudio.com/studiosound Studio Sound

**52** June 2000

'The biggest problem that we ran into on location in Nashville was the 30 to 40 miles-per-hour wind, and so in that situation we would have to decide on whether we were going to use the wireless or the conventional microphones. Finally we went with the overheads because we were able to get in fairly close, cover the microphones with wind-socks and keep them out of the camera shot, whereas with radio mics we would be able to bury them out of sight and get a good sound, but it would be muffled.'

Audio postproduction work on *The Green Mile* took place at the Warner Hollywood Studios in West Hollywood, using a 96-channel Harrison PP1 analogue console equipped with Flying Faders, Fairlight to record sound effects and dialogue, and mag tape for the music department which elected to sit on the digital fence.

'The console itself is probably 12 years old, says effects rerecording mixer Elliot Tyson, 'so I had to bring in three additional automated outboard consoles because I didn't have enough faders. They were all actually Harrison PP's which we had chopped up from bigger consoles, and so, thankfully, the automation all matched. As a result I had 96 faders just to myself, with everything wrapped around me—in fact, the way that the room was configured, there was a back bar behind us, and then elevated above that was where the director and producers sat, so I had to climb up on the back bar to get to the back console. Still, as it was all automated, once you made the move hopefully you were kind of done with it.

In the light of the aforementioned inhouse technology being a throwback to the time when a dialogue mixer didn't necessarily require more than 15 faders, and given the fact that these days said engineer would usually adhere to the adage that 'you can never have enough', both Robert Litt and music mixer Michael Herbick also had outboard consoles to help expedite their work.

'We all sat and worked together on the same stage, but while [sound designer-supervisor] Mark Mangini tended to work closely with Elliot, I worked closer with Julie Evershade,' says Litt. 'She cut all of the dialogue and all of the ADR.'

Meanwhile, receiving the music material on 24-bit Pró Tools, Michael Herbick was using anywhere from 14 to 28 channels on the Harrison console. To a director like Frank Darabont the little things mean a lot, and for the postproduction crew this translates into spending plenty of time making minute adjustments. In Herbick's case, this often amounted to playing down certain big orchestral pieces according to the director's wishes, yet the trick was to achieve this without losing any of the intended flavour. Sample the scene in which John Coffey is

discovered with the two dead girls and people start rushing towards him.

'There's a big orchestral piece that swells and builds, and I wanted to go with that, but Frank also wanted to hear the agony of the father screaming "I'll kill you" at the guy,' Herbick explains. 'So I couldn't go as big as I might have wanted to, but it worked out okay, because we filled in those gaps with the people yelling and screaming.'

For their part, as all of the predubs done by Bob Litt and Elliot Tyson were recorded to the Fairlight, they were working with a completely digital path. This included the sound effects which Mark Mangini brought in on Pro Tools, meaning that there was no mag tape involved in any of the sound effects or dialogue work.

'Mark went out and recorded specific backgrounds in prisons around Los Angeles, and then did some semi-mixing of those and brought me about 48 tracks of what we call "air candy",' recalls Tyson. 'Ninety per cent of the film takes place on *The Green Mile*, and [the film-makers] didn't want to have the standard off-stage "wallah" of other prisoners. They wanted it to be fairly con-

fined even though it wasn't that far away, and so, at least as far as backgrounds go, we had to make the soundtrack be more than just air sitting there. It couldn't be dull. There were air tracks that had pipes breathing and the corrugated roof breathing—metallic things that came and went—and, though you might not notice them, there were also voices way, way off in the background. All of these sounds provided texture, like a little pepper sprinkled into the air so that the whole thing wouldn't be too monotonous.


'Mark and I were picking things out of these air tracks and

going, "That voice is great, but maybe it's in the wrong spot. Let's leave this one out and move it down about 20 feet into that little hole where it will work better". We were doing that all day long, even during the final mix, and we'd sometimes find things that we hadn't seen in the picture. For instance, the exterior picnic scene featuring everybody—Mark and I had watched this like a thousand times, and suddenly I said, "Hey Mark, there are two flies that go by. I've never seen them until just now". So, we put in these two ever-so-subtle

fly buzzes, and we did a lot of stuff like that which doesn't go over the top; it's right on the edge and makes it real. Of course, there's always the temptation to get too busy, but that's exactly what Mark and I don't want to do. We want the film to speak for itself instead of saying, "Watch me, listen to me, listen to me". There are a lot of other pictures that do that."

Of course, one way of unsubtly attracting attention is by way of the surround channels, with supplementary background voices, noises and musical pieces cropping up from behind and, in some cases, panning all over the place. However, as noted before, *The Green Mile* was not the type of film to overtly go down that road.

'If it isn't already there, I usually just try to put some sort of delay on the orchestral score so that it'll fill the room,' says Michael Herbick. 'It will be anywhere from 30 to 90ms on the front channels and in the surrounds, so you'll hear most of it coming off the screen but there will also be a short delay to the back of the room and when it's all playing together you don't notice that it's coming out at different times.



'In this film there's a scene where they put this bad guy to sleep with drugs, and the score was recorded so that there were guitars flying around the room, left to right. Well, I took those and put a bigger delay on them and put them in the surrounds, so that, as his head was going around, the guitars were spinning around the room as well. This sort of thing is down to a little trial and error. I've done this before, but how much delay you put on depends on how fast the instrument is being played, so that it doesn't sound like a repeat.'

'Surrounds are not to be taken lightly,' adds Elliot Tyson. 'They are there to create the mood, but they're not there to distract people from what's really happening on the screen. Still, on The Green Mile we actually did a lot of surround work with the insects. Mark and I had the idea to fly them up over our heads, so that the audience feels them coming out of the screen. You know, they're definitely moving. We did that a little bit with the air and temperature accents, but then sometimes those things could also be distracting, and Frank made a specific point with regard to a scene where the corrugated roof was sweating and stretching and contracting. We had to excise a lot of those noises on one particular reel, and they were in the surrounds.

Tyson and Mangini did, in fact, premix the insect scenes without Frank Darabont even hearing them, in the hope that there would be enough separation to allow for adjustments later on if necessary.

We made about five predubs each on those scenes,' Tyson recalls, 'so we could raise, lower, take out or add anything that Frank liked or disliked. Mark would bring me 25 or 30 tracks of each different food group, as it were, and we would premix those together and then, of course, premix everything in context against those. Consequently, when we got to the final, the balances were basically there the way that Mark and I liked them, and then we could show them to Frank.

'We worked the same way on the execution scenes. They were made up of lots and lots of different elements, and for some of those scenes there were as many as nine predubs. We wanted to give the film some edge without making it super-gory, because that's one of the things we were terrified about; there were three executions and one of them was fairly long, so it could prove to be a little much. You know, it got tough to watch over and over again, so we had to strike that fine balance where we kind of put ourselves in the movie-goers' seats and said, "What would they want to hear and see without just banging them over the head?

'In the case of the last execution John Coffey's execution—we elected to go with more music and less effects. and, although we predubbed it to make it real, we kind of knew that was the direction in which we would be going: However, at least it gave us the opportunity to present our vision and then pull it all back, rather than play it all down and not know in which direction the music was going, because they didn't score that scene until the last minute.'

Trying to avoid too many characteristic Foley sounds, at the inception of his work Mark Mangini decided to record all of the Foley on location. Then, because the film's sets were still available, he and the sound department formulated an idea whereby he would use the actual The Green Mile set with fibre optics, and send the results back to the Foley stage where they would be laid down on tracks.

They did some experiments and the stuff sounded incredible,' says Elliot Tyson. 'When we took away the production track while we were listening on the stage, it sounded like these guys were actually walking on The Mile. It was almost scary. You played the production track and then you took it out, and it was like these guys continued walking, but where did their words go? They were just talking a second ago. It was so seamless. One thing that we had been afraid of was noise build-up, because basically you're shooting one track at a time on the set. However, when we put the tracks up, with a little bit of filtering they just melded seamlessly.

With that, we added the squeak of the footsteps. Percy's squeak was added in Foley—or in Mangini, as we now call it. All of the web belt sounds, all of their Mangini movements, were added afterwards, and it gave this kind of heightened realism that these guys were walking on The Mile. After all, they didn't make that much sound. We had a separate key track for everybody, and we had a separate web belt, because Frank wanted that real leathery kind of guard sound. He wanted these guys to be a little larger than life whenever they moved, and the same applied to the mouse

That's right, the mouse; Mr Jingles, John Coffey's sidekick, and a veritable scene-stealer if ever there was one

Mark did mouse vocals separately and those were then processed, explains Tyson. There was Foley for the mouse footsteps and anything that he does within the box with the bobbin and the little spool. Practically everything was added.

Elliot Tyson, Robert Litt and Michael Herbick all worked for three weeks on the predubs and then followed up with four weeks of final mixing before returning after the beginning and end of the film (the book-ends) had finally been shot. In total, the post schedule ran to a total of about 12 weeks.


We had the nicest schedule on this darn picture,' says Litt. 'For many weeks it was like nine in the morning to seven in the evening and then we'd go home, although when those first and last reels became available we were already onto Magnolia and The Three Kings. Still, we really didn't want to farm The Green Mile project out to anybody else, and neither did Frank, so we managed to squeeze in a couple of days here and there and finish it up.

It's not unusual to go from one project directly onto another, but it is extremely unusual to only complete a portion of a picture, totally jump ship on that, get completely immersed in another project, and then jump from that one and get re-immersed in the original film... before jumping back into yet another one. Within an hour you're back into the project and you can do it—You just have to cancel one out of your head and go into the other, and I have to admit that it does allow you to see it in another frame of light. Then again, at times it can also get pretty crazy.'

# The audio renaissance

TRIDENT MTA www.joemeek-uk.com

JOEMEEK



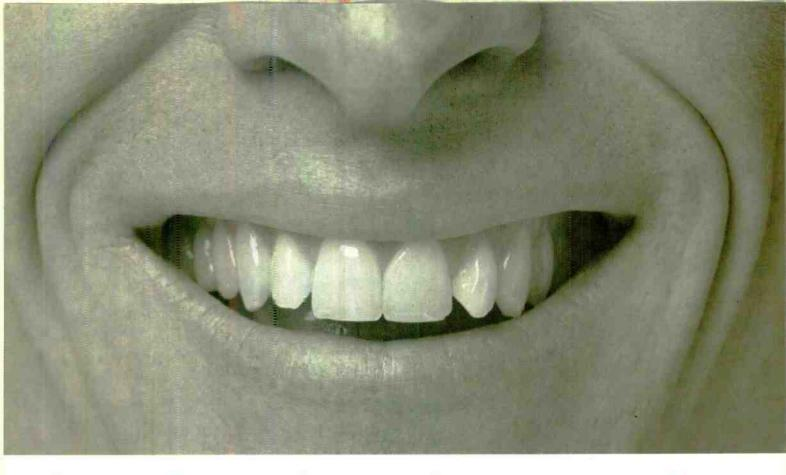
The JM478 offers the recording professional a unique matched figure 8 surround sound surround sound reproduction see polar pattern circuit: www.joemeekuk.com for details

NEW JM478

The new VCIQ solo feature Q mic channel

Mono, Stereo, 5.1

JOEMEEK Distribution, Quay House, Quay Road, Newton Abbot, Devon. TQ12 2BU. England. tel - +44 1626 333948 fax -+44 1626 333157 sales@immeek-uk.com



# Smile. You're about to become a prodigy.

Introducing Prodigy from Fairlight, the world's fastest integrated 24-track digital recording, editing and mixing system for £44,000.

Your smile just became a grin, and for good reason. Because now the full range of your genius can be expressed without limitation on the world's most completely integrated, affordably priced digital audio recording, editing and mixing system to ever carry the Fairlight name.

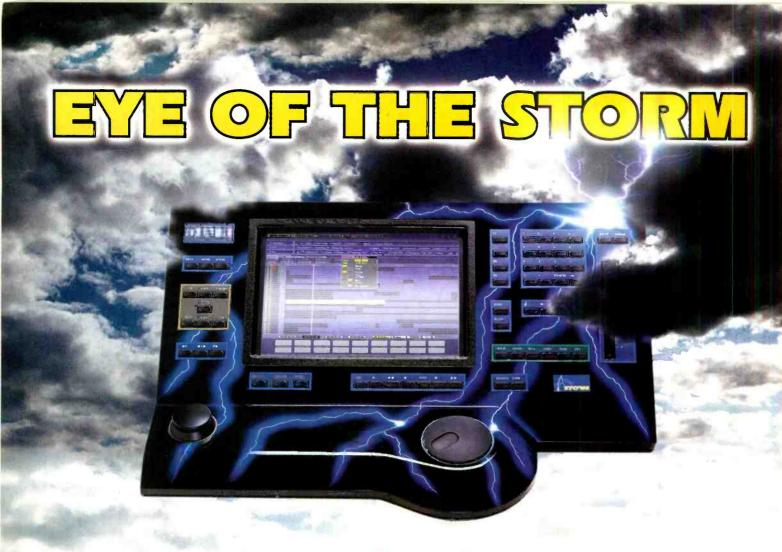
Make no mistake. Prodigy™ is ahead of its time in every respect. For £44,000 you get 24-tracks of digital recording and editing along with fully automated mixing, 16 assignable faders, 24-bit A/D and D/A, moving faders and joystick panners, surround sound capability, and the option to add file exchange with most DAW formats and MediaLink networking—all in a fully integrated architecture. If you can find another system that does more for less money, then buy it.

Prodigy<sup>™</sup> from Fairlight. It will bring out the genius in you. Become a prodigy today. Call (0171) 267 3323 for more information.

Prodigu

www.fairlightesp.com.au





# calm control at the centre

Work like lightning with SoundStation STORM - DAR's latest flash of digital audio innovation. Maintain absolute calm with the most demanding workload, and stay in full control.

**STORM** strikes at the heart of audio production and post-production — thanks to its radical core design. Providing the ultimate networking resource for rapid, creative audio manipulation - recording, editing or mixing. A single operational environment, delivering consistent performance across the widest range of storage media and file formats. Flexible power within a cost-conscious platform.

Handling over 10,000 segments per project, and storing over 1000 projects on each machine. Offering 32 tracks in standard configuration, with full cross-fades, and scalable up to 128 internal tracks. With selectable viewing of waveforms, fades,

crossfades, marks, vertical track zoom and more. 16- and 24-bit 192kHz capable — with DAR's 100Mbit **D-net** network port as standard.

Edit and manipulate by simply touching a sound on the high-resolution full-colour STORM TouchScreen Controller. Alternative options to suit every working practice




- the STORM Compact Controller for use with a conventional monitor screen, and the automated Mixing Fader Surface. Systems can be supplied in a choice of colours and customised finishes - from the striking to the calm.

DAR's SoundStation STORM - one of the fastest and most cost-effective ways of achieving the highest standards.



H A Harman International Company

**Digital Audio Research Limited,** 2 Silverglade Business Park, Leatherhead Road, Chessington, Surrey KT9 2QL, United Kingdom Telephone: +44 (0)1372 742848 Facsimile: +44 (0)1372 743532 Email: mail@dar.uk.com Web: http://www.dar.uk.com



E REGRET to announce the death of Digital Audio Workstation at the tragically early age of 15. DAW was born in 1985 and survived to see the new millennium. Although a sickly infant, and remembered by many for fits of sulking and absentmindedness as a child, DAW grew into a robust, and trustworthy teenager. Always an individualist there was a period of experimentation with rock'n'roll and speed enhancement. The rise to fame was nonetheless meteoric and DAW energetically hounded elder relations into early retirement. Many of us were initially lost in wonder and admiration at the achievements. Unfortunately, this later gave way to a rather blasé and cynical acceptance of virtues and vices. Recently DAW had begun to show distinct signs of middleage spread and loss of direction and focus. Too late these were recognised as symptoms of a terminal decline. Despite this, DAW remained useful and productive to the end.

If this report seems a little premature, please bear with me. I believe the DAW has almost had its day as an identifiable single product category. At its best as a finely honed tool for a specific job it changed the world, and perhaps in doing so, signed its own death warrant.

Consider the areas where the DAW is found in large numbers: Broadcast television was an early adopter. Here it enabled downsizing of whole departments and improved quality. To put it rather more bluntly, it enabled broadcasters to make substantial numbers of operators and engineers redundant and saved a fortune in rent on the real

estate occupied by the people, and the bulky machinery they operated and maintained.

Storage capacity and processing speed have arrived at the point where real-time video workstations are available at a fraction of the cost of an early DAW.

Highly significant for several reasons. Along with the video a number of audio tracks are thrown in along with mixing and effects unheard of on dedicated DAWs just a few years ago. Even if individual specialists continue to perform picture editing and sound-editing mixing there will soon be little justification for using different kit. There may be specific user-interfaces for sound and picture, but all will address the same underlying hardware. Networking is an integral part of this. While the basic craft competencies will remain almost the same as they always were, the userinterfaces will be immediately familiar to the computer generation and require

only limited training. At the zenith of hardware complexity and scope, the movie business, change is also afoot. Picture is now almost universally edited on NLV (Non Linear Video) workstations and sound on DAWs. Mixing takes place on huge (and hugely expensive) stages with massive automated consoles. However, the industry is seeking to reduce costs and the focus is shifting from the shooting end to post and one way of improving efficiency is to use highly sophisticated networking. In editorial, potentially this can provide tools for tightly managing projects and reduce or eliminate whole stages of copying.

A generation has grown up with com-

puters. They also understand enough of the rudiments of sound and picture grammar from constant exposure to enable them to be rapidly trained. More importantly, they are available far more cheaply than the established operators.

This may be all very well for tracklaying and sound design, but surely a large sophisticated console is still required for the final mix? For any of the elite dubbing (rerecording) mixers who still think they are safe, think again. At least one respected Hollywood sound facility is using the same arguments seen in television ten years ago. These basically boil down to: 'If the same or comparable results are achievable on cheaper kit with fewer, and-or more cost-effective operators, then why not do it?' If this principle is established similar arguments will apply as in television and we will see networks carrying video, audio and metadata with remote processing addressed by various control surfaces. What we won't see are individual DAWs.

What, then, of music? The dedicated DAW has long been vastly outnumbered in this area by MIDI sequencers with audio (and often video) bolted on. Recently, the instruments themselves have begun to be seen as extensions of the package.

The best of these are highly effective and creative tools. At worst they can be jacks of all trades and masters of none. One of the most ubiquitous of the computer front ended systems, Digidesign's Pro Tools, is rapidly evolving from pure DAW into a combined sequencer, audio generator, editor and mixer with pictures attached.

So the last bastion of the true DAW is radio, right? Well wrong actually. Radio broadcasters are just as keen on finding viable networking answers to problems such as how to arrange multiple access to material and word processorstyle editing of audio. Multiple access allows source material to be used in many different products—like news bulletins and in-depth analysis. Text editing of audio enables journalists to edit without technical knowledge. The logical end-point is source material physically recorded in only one place. Edit decision lists then determine how this sounds in the final products. In the bi, tri and quad media-world of film, TV, radio and the net, a single source might be manipulated by operators on different continents before contributing to all these destinations.

The reports of its demise may be exaggerated, but the essence of the DAW is certainly transubstantiating into a far more amorphous creature. Pure bred examples may survive a while longer in a few habitats, but I confidently expect the rest to be part of a remarkable evolution. Expect key manufacturers to be announcing the conception of their new children in short order.

# product placement...



The most critical part of any audio production has always been the final mix and in today's world that means being able to work with surround sound. Until recently this type of mixing power was available only to a select few. But not any longer...

Nuendo's integrated 5.1 surround mixing means you don't have to buy expensive plug-ins or hardware to get the perfect mix. Nuendo lets you work in any surround format you choose with support for up to eight channels and includes presets for 5.1, 6.1, 7.1, LCRS and more.

Nuendo includes LCRS Encoder and Decoder plug-ins and works with surround encoded material right out of the box. A dedicated SurroundPan plug-in lets you freely position your audio within the surround field and features two modes: Position, which lets you work in classic cinematic situations with variable distances from the center, and Angle which defines an equal distance from the listenposition. Nuendo's Master setup window offers total freedom to modify your studio's speaker placement for creating your own custom surround presets, plus any VST compatible stereo plug-in can be inserted into a surround configuration creating a whole new dimension in real life audio production.

Nuendo supports the VST 2.0 Surround protocol and using the optional Surround Edition collection of plug-ins from Steinberg Spectral Design you'll get up to eight channels of audio processing all in real-time.

Six plug-ins are included featuring a single band compressor, Loudness Maximizer, 7-Band Parametric Equalizer, a natural sounding reverb, plus an LFE Splitter and Combiner for working with low frequency channels.



Nuendo delivers the professional features that make

placing your product a breeze.





# Beyond the familiar and laborious use of cassette duplication systems, there are now short-run CD copiers that can revolutionise

the operation of a variety of facilities. **Beth Arnold** investigates Virgin Records' Nashville operation

S AN A&R Coordinator, at Virgin Records' Nashville outpost, an important part of Jason Krupek's job is creating compilation albums. This usually involves culling large numbers of songs to give the 8 to 15 songs that the artist, manager, producer and the A&R department feel best represent a lifetime's work. In order to ensure that the selection is all it should be, every week or two the selection is refined with the weakest songs swapped out for newer, stronger ones until the compilation is complete. At each stage a working compilation is produced so that everyone can evaluate not only the selection, every aspect of the finished record.

In his previous position with another record company, Krupek created those comps using an overworked, interlinked system of 24 cassette decks—two banks of six and one set of 12—which required him to make separate modifications and adjustments for each job on each cassette deck. The setup made the process tedious, time consuming and prone to error, which resulted in recordings—done in real time—of varying and inconsistent quality.

'Someone could accidentally bump the controls, causing decks to record hotter and possibly distort the sound, and others to be recorded at a lower level making songs sounding much quieter on the cassette,' he recalls. 'And if one cassette decided to click off in the middle of the song, it was very time consuming to stop all cassette decks, rewind each one individually and rerecord the song. Basically, you had to tend to each deck one at a time.'

Clearly, there was a better way. They called it short-run CD copying.

In Krupek's case, MediaFORM's CD-5900 CD2CD stand-alone CD duplicator offered everything he needed. And when one was installed at Virgin Records' new offices in the Fall of 1998, Krupek cured one of the worst headaches of his working life.

Capable of burning multiple CDs in a single pass, the CD-5900 tower houses eight recording bays and a reader, and will deliver eight copies with a minimum of attention. In full flight, the system will dupe >



MediaForm CD-5900 CD2CD





StartRec 400 also offers audio editing

Other benefits of having an in-house CD duplicator include not only the time and money the company saves by freeing up Krupek's time for other A&R responsibilities, but also the resources Virgin Records Nashville would spend on materials. It is cheaper to stock CDs at \$1 per blank CD, than cassettes, which can cost roughly \$3 for top-quality audio-cassettes

< around 48 full CDs in an hour—a significant improvement over the morethan-a-day turnaround traditionally associated with outsourcing CD duplications. In this, the MediaFORM tower is representative of the rapidly increasing number of CD copying systems now appearing on the market from the likes of MediaFORM, Microboards, Rimage, Copy Pro, Trax Data, Magellan and CD Cyclone. Common to all is also a dramatic space saving.</p>

If Virgin Records Nashville were to outsource each CD duplication order, it would spend time and money on writing, submitting, delivering and retrieving each order—without taking into account the costs of materials (CDs, labels, and so on) or the time demanded of an operator. If it has to submit two or three of these orders a day, the costs to a facility obviously increase dramatically. Whether it's CD-to-CD, a CD already copied to the computer's internal hard-drive or imported from an external DAT link, Krupek consistently finds that he burns anywhere from 10 to 150 CDs a day, depending on the needs of the departments he serves.

'For promotion, it might be 30 or 40 which go to various radio stations,' he explains. 'For A&R, I'll burn 8 to 10 for the artist and the others in the department.'

Krupek has also used the CD-5900 to duplicate photo and art files created by the art department for those occasions when visual promotional material need to be forwarded to the media.

Other benefits of having an in-house CD duplicator include not only the time and money the company saves by freeing up Krupek's time for other A&R responsibilities, but also the resources Virgin Records Nashville would spend on materials. It is cheaper to stock CDs at \$1 per blank CD, than cassettes, which can cost roughly \$3 for top-qual-

ity audio-cassettes.

Technology in CD-R duplication equipment is constantly developing making in-house duplication an even more cost-efficient and sensible alternative to outsourcing duplication needs. In fact, newer models of CD copier are capable of duplicating up to 130 CDs (300Mb) per hour with 12x technology. Antipiracy is another persuasive argument for keeping CD duplication operations in-house, regardless of the kind of facility being operated. With the advanced antipiracy features inherent in systems such as MediaFORM's SmartDRIVE2—like watermarking and copy protection studios can maintain greater control of distribution. content and MediaFORM SmartSTAMP codes each CD with a unique serial code, allowing CDs to be tracked to the original source of duplication.

Krupek admits to outsourcing when he needs need 500 copies in two days, but for the most part, a short-run machine has met all the CD duplication challenges thrown at it.

The bottom line is that, for short runs, in-house CD duplication invariable saves time and money on both materials and human resources.



Microboards Copywriter 121



# take the higher ground

Only TASCAM provides a complete range of 24-bit digital production tools for whatever way you choose to record music. Mixing, recording, editing and mastering – hard disk or tape – with full 24-bit digital signal quality.

The MX-2424 provides an affordable and versatile approach to 24-bit, 24 track hard disk recording for the next generation of professional and project studio applications.

The world's most powerful and first ever 24-bit MDM – the DA-78HR uprates TASCAM's successful DA-series recorders to 24-bit performance while remaining compatible with standard 16-bit recording; and at just £1,700 (ex-VAT), brings 24-bit recording within the reach of home recording, as well as providing tost effective access to 24-bit recording for the professional recording studio market.


At just £2382 (ex-VAT), inclusive of meter bridge and PC based automation software, the TM-D4000 represents a new price / performance standard in the 8-buss digital console market. This advanced third generation TASCAM digital mixer offers moving faders, dynamic automation, extensive machine control, 24-bit audio throughout, on-board stereo digital effects and dynamics processors, fully parametric EQ, and the most versatile I/O capability of any digital desk at this price point.



TASCAM's range of latest digital recording products provides 24-bit high resolution signal quality for multitrack tape, hard disk, DAT and digital mixing.

**TASCAM** 

a whole world of recording



HE DEATH OF Dick Swettenham, in early April, will have caused many in the widest domains of the recording industry to stop and reflect. He was one of the 'names' of the UK studio business, and through that, both important and influential on a far wider scale. Although most widely known by the reputation he gained in the seventies, when his company, Helios, was one of the major forces in mixing console development, his is a far more diverse story.

To understand, you have to look back, perhaps 40 years, to a far, far smaller industry, where the few studios around built their own equipment and the 'rules' of the business had yet to be laid down. Multitrack was years away and even the small consoles then needed for recording were largely a technology under development. Dick was one of those who helped make that happen, pushing at the available technology without forgetting that a human being had to use the console, and that the purpose behind the whole exercise was to capture music.

After leaving the RAF in 1948, Dick spent three years studying Physics and Telecommunications Engineering at the London Northern Polytechnic before joining the maintenance department of Abbey Road Studios in 1951. Five years later he moved to Argo Records, a small independent record label where he learnt classical recording and disc mastering, as well as spending a period at La Scala in 1956. There was also an enduring parallel interest in folk music, being a director of Topic Records, and even performing himself.

He joined Olympic Sound Studios on their formation in 1958, as technical director. This was a position he held for 11 years, during which time Olympic became one of London's leading independent studios. In 1961 he built and designed what is widely considered to be the first professional transistorised mixing console—a 12-channel desk that went on to make hits for Dusty Springfield, Troggs, Rolling Stones and Bee Gees.

Following the studio's relocation to Barnes in 1966, a new generation of consoles was required. Dick was able to integrate the operational expertise of Olympic's chief engineer, Keith Grant, into the design and build of the new studios following Grant's detailed analysis of the recording process. It is here that many of the basic ideas that characterised Dick's later console designs were formed—a fusion of his technical ability, and skill in realising the operational ideas of Grant, his high profile staff, and producers passing through the studios. Certainly the early equalisers were the result of this collaborative process, while the ergonomic approach to console layout also had its origins here.

In 1969, Dick was, in his words, 'headhunted' by Chris Blackwell's fledgling Island Records to design consoles for their new studios. This opportunity led to the formation of Helios Electronics to provide consoles for Island and in turn, a long succession of further clients. Helios actively marketed itself as a bespoke console company—'We start with a blank sheet of paper...' Virtually every single order was custom designed and built. Only Island Records who ordered four consoles had the same modules, and even those were in only three of them. In total he personally designed over 50 custom consoles.

Consoles went to such UK studios as The Manor, The Townhouse, the Beatles' Apple Studios, Maison Rouge, Strawberry, the Who's Ramport, and all Island Studios. The custom building and lightweight construction techniques found favour in mobiles with consoles going to the Stones Mobile, Manor Mobiles, Maison Rouge and Island, while international sales grew steadily—to Europe and the US. The seventies also saw the beginnings of personal studios and Helios' flexibility in design gave them an enviable client list—a virtual who's who of rock—an area he liked to handle himself. An observer of Helios of the time noted 'Studios bought Neve, musician's buy Helios', which had more than an element of truth to it.

While Helios consoles were notable for frequently being of a wrap-around style, they had more conventional approaches and the company successfully moved into broadcast consoles through the seventies. One notable console was for Mainos TV which had perhaps the first integrated video monitor for level display and the introduction of 'free grouping' of faders. However, a combination of factors led the company to cease trading in 1979, the publicly quoted reason being increasing competition in the form of standard off-the-shelf products.

Dick had always run Richard Swettenham Associates, a specialised consultancy company, in parallel with Helios, and from this time onwards it was here that he focussed all his activities. Aside from studio design, planning, manufacturer consultancy and upgrading clients' consoles, he continued developing ideas on console design and digital control, particularly in relation to mobile recording. His unmistakable form was frequently to be seen at AES Conventions world-wide, usually deep in discussion with fellow designers.

He wasn't actually that interested in old ideas but had long wished to return to manufacturing products. The growing demand for his classic equaliser designs presented an opportunity. He was about to become a director and shareholder of Helios Professional Audio, a company established by close colleagues to develop both his old and future audio designs. Unfortunately this was not to happen.

Dick Swettenham died of cancer on 9th April. He was a major influence on mixing console design, one of an elite band of 'names'. He should be remembered for introducing the idea that a console should be an active combination of audio quality and ergonomics.

Or in his words, 'It is the control surface under the hands of creative engineers which enables them to achieve wonders, and the quality of the resulting sound that is their, and our, primary objective'.

I would like to acknowledge all who contributed, with special thanks to Neil Adams. George Chkiantz, Keith Grant and Crispin Horsfield. Dick Swettenham quote from short autobiography to be found on www.heliosaudio.com

# MASSIVE PASSIVE STEREO TUBE



# A PICTURE IS WORTH A THOUSAND WORDS...

Perhaps, but would photographs of our Variable Mu or VOXBOX have created their successes alone?

You have to hear this gear. You have to use this gear. Put your hands on the knobs and crank 'em.

Engineers who have already gotten hold of the MASSIVE PASSIVE have told us: "Why dues it make everything sound so much better", "It's organic and orgasmic,", "It's a faking powerhouse.", "It's unlike any other EQ.", "This is IT. The sound I've always dreamt of but couldn't ever get until now."

**GOT THE PICTURE?** 

Craig 'HUTCH' Hutchison designed these The MASSIVE PASSIVE monsters...

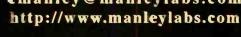
is a two channel, four band equalizer, with additional high pass and low pass filters. "Passive" refers to the tone shaping part of this clever new EQ design not using any active circuitry. metal film resistors, capacitors and hand-wound inductors sculpt the sound, kinda like a Pultec EQ on hyper-steroids. Super-beefy, hugelyhigh-headroom Manley all-tube make-up gain amplifiers deliver your tunes into the

Contact us for your nearest authorized MANLEY dealer.



# MANLEY LABORATORIES, INC.

13880 MAGNOLIA AVE. CHINO, CA. 91710 USA TEL: (909) 627-4256 FAX: (909) 628-2482 emanley@manleylabs.com





# MEET THE BEST DIGITAL AUDIO MULTITRACK MASTER RECORDER MADE.

260 Systems

360 Systems designed the TCR8 with one goal in mind: To deliver a Master Recorder that faithfully captures the results of your work.

# The Difference is in the Details

To provide the level of sonic accuracy that critical projects demand, you have to sweat the details. TCR's design specifies gold XLR connectors, metal



film resistors, no capacitors in the audio path, and a patented low-noise circuit to suppress RF, hum and cable noise. Put all of this on shielded PC boards with double-regulated power, and the result is a 24-bit audio recorder of unprecedented quality.

# Defining the Master Recorder

The TCR8 Master Recorder includes the tools

you'll need for professional work—solid synchronization, the right connectors, and a feature-set focused on commercial audio production.

Today's high-resolution audio formats need a new generation of recorders that deliver on the promise of 24-bit audio. By actual measurement, the TCR8 Master Recorder far exceeds the specs of competitive machines, and actually approaches the limit of today's art.

Today's "24/7" studio makes very real demands on audio equipment. Which is why 360 Systems designs for reliability, just as we design for audio quality. But then, we also have 30 years experience building equipment for round-the-clock professionals.

From original recording to final mixdown, the new TCR8 Master Recorder delivers performance without compromise. Should you expect anything less?

# **Superior Audio Quality**

- Measurable improvement of 20-dB in SNR and dynamic range over conventional designs
- Bit-for-bit™reproduction of 24-bit PCM, Dolby® E and AC-3 recordings
- Record across all tracks, at any sample rate
- Workstation file interchange with SD-II and WAV files
- Complete Cut-Copy-Insert-Erase editing features
- The best digital scrub editing on the market
- Time offsets, track slip, varispeed and audio delays
- Up to 24-hours of recording time in a single file

# Standard Equipment

- DVD-RAM drive for 10 hours of 24-bit audio on low-cost disks
- Internal 9GB SCSI hard disk (up to 50 GB available)
- 250 MB Zip® drive
- A complete set of XLRs for analog and AES/EBU
- Rear panel SCSI port for external drives
- Large display for full length file names
- Multi-machine sync provides up to 64 tracks
- Flex-Format<sup>TM</sup> drive bay for removable media, such as DVD-RAM (standard), Magneto Optical or removable hard disks
- Complete SMPTE time code features:
  - > Support for all frame rates
  - > VTR emulation with P2 control
  - > Reads LTC or VITC
  - > Hard lock to Digital Betacam® for tight sync during scrub-edits
  - > Reference to Video, AES, Word Clock, or LTC

There is a difference. Click on <a href="https://www.360systems.com">www.360systems.com</a> for a 20-dB improvement in <a href="mailto:your">your</a> next project.



360 Systems

The pros know the difference.

5321 Sterling Center Drive, Westlake Village CA 91361 Tel (818) 991-0360 Fax (818) 991-1360 E-mail: sales@360svstems.com

© 2000 by 360 Systems, 360 Systems, TCR, Flex Format and bit-for-bit are trademarks of 360 Systems. Zip is a trademark of Tomega Corp. Dolby-E and AC-3 are trademarks of Dolby Laboratories Licensing Corp.

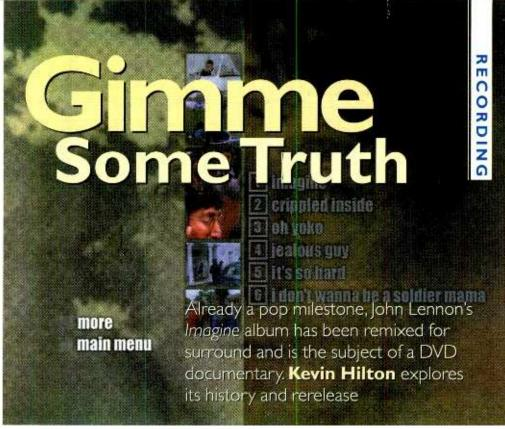
TDID NOT OCCUR TO ME that there was any particular reason why so many Beatles songs were being played on the radio that morning. I was late for school, so it was all a blurry soundtrack to my haste. Besides, the Beatles were having something of resurgence in 1980; there was nothing strange about hearing them anymore. Many people appeared subdued in class; when a friend said 'Isn't it terrible?', the shocking reality was revealed to me.

That evening the television was logjammed with tributes. The news, magazine shows and quickly assembled programmes interspersed the thoughts of friends and contemporaries with reruns of old interviews with John Lennon in his various incarnations chirpy, wise-cracking Moptop, spaced out high priest of psychedelia, serious spokesman of a generation, drink fuelled rocker, domesticated house husband. The abiding image was the white room where a white-clad John played and sang at a white piano while a similarly attired Yoko opened white window shutters.

Despite now being criticised for its art college philosophising and latent hypocrisy, 'Imagine' is undoubtedly one of the great songs of the late 20th Century. Last year it got to No.3 in the UK singles charts after being voted the British public's favourite lyric. The sam€ titled album, recorded in 1971, is arguably more important: it demonstrated Lennon's development as a solo performer and writer, spawning songs that veered between melancholy and anger, 'Jealous Guy' and the vitriolic 'How Do You Sleep?' being the obvious cornerstones. Its importance as a piece of production should not be underestimated: melding what he had learned from George Martin and Abbey Road, Lennon worked with Yoko Ono, Phil Spector, a couple of other ex-Beatles and a group of leading session players to create a sparsely beautiful collection of songs.

In the twentieth year since John Lennon's murder, both album and man can be examined and reappraised through the release of a remastered, remixed audio CD and the DVD of a documentary mixing 16mm home movies and footage shot by independent film-maker and film historian Jonas Mekas. Gimme Some Truth—The Making of John Lennon's Imagine album is a logical progression from Let It Be, with every aspect of a recording, and the time-off that helped drive it along, being documented to give an insight into the creative process. John and Yoko filmed themselves and musos including George Harrison, Ringo Starr and Nicky Hopkins, while Mekas recorded visits by the enigmatic Jack Nicholson, the even more enigmatic Miles Davis and the completely enigmatic Andy Warhol.

The BBC screened a shortened version



of the film earlier this year to much acclaim. This DVD version is a 63-minute cut and, as is now expected from all releases on the format, features added extras. In addition to 40 minutes of interviews filmed at the time, the release offers a stereo soundtrack, a 5.1 surround mix and a full Lennon discography with album-track listings, cover artwork and clips from the songs. Yoko Ono has been criticised, along with the surviving Beatles, for grave-robbing the works Lennon deemed not good enough for public consumption—'Free as a Bird' being the obvious, heinous example-but 'Gimme Some Truth' goes some way to justify her policy of issuing previously unreleased material. As one newspaper critic put in: 'Why we haven't seen most of this before is a mystery...[It is] a fascinating and historic rock document.'

Ono is a constant presence in the film, not just in the private moments with John but during the recording sessions as well. There is fun to be had watching her making suggestions to the supposedly dictatorial Phil Spector, who produced Imagine with Lennon. For this new version she visited London last autumn to oversee the album's digital remix and to executive produce the movie. Remixing and production of the DVD took place at Abbey Road Studios, where most of the Beatles' recordings were made. Now, as Abbey Road Interactive, the studio has become a leader in DVD authoring.

The stereo and 5.1 soundtracks for this new DVD release of *Gimme Some Truth* were engineered by Peter Cobbin, who has been a senior recording engineer at Abbey Road since 1995 and was instrumental in the remixing of the *Yellow Submarine* soundtrack for 5.1 release last year. Trained at EMI in

Sydney, he worked as an engineer and producer in Australia before coming to Britain. Cobbin's credits include Texas, Air and Janet Jackson; at the moment he is specialising in 5.1 and has created discrete surround mixes for Bruce Johnson of the Beach Boys.

'Gimme Some Truth' is about a moment in time: how an iconic musician, at the height of his creative powers, came together with a group of like-minded artists in a specially created environment to record what is, 29 years on, regarded as a classic album. Lennon is dead, Phil Spector mad, by all accounts, Yoko difficult to get hold of at short notice; but behind the star names were the engineers who worked on the sessions. They may only be bit players in the movie who sometimes get the rough edge of Lennon's acerbic nature, but they can still claim to be part of the story.

Eddie Veale is one. Now a studio designer fronting Veale Associates, he was surprised to be asked for his reminiscences, but agreed that it might be fun. Veale's main role at the time was engineering support. He had been a staffer at Advision, involved in the studio's move from Bond Street to Great Portland Street. 'After that I was looking around for new things, for new projects for people that would help me progress,' he recalls. Veale had met the Beatles by dint of the fact that he was looking after Moog synthesisers in the UK; he had then worked at Abbey Road while George was recording 'Here Comes the Sun'. Through that the Quiet One asked Veale to help out at his private studio in Esher, Surrey; the Beatles connection continued when he became involved with Apple Studios in Saville Row.

In the wake of the Beatles' break-up >

Studio Sound www.prostudio.com/studiosound

lune 2000 **65** 

< and speculation over who would do what, John Lennon released his acclaimed eponymous solo album. In 1971, Eddie Veale was invited down to Lennon's country home, Tittenhurst Park just outside the town of Ascot. 'He commissioned me to build a studio for him there,' Veale says. 'The intention was for what became *Imagine* to be the first thing to be recorded there. After I finished the design and build, I sat in on the sessions, mainly providing engineering support but also doing some tape op'ing.'

Veale designed the acoustics and specified the equipment for the studio, which was constructed in a single storey wing of the manor house. The console was specially designed for Lennon's needs and custom built using mostly Cadac modules; the 8-track was a 3M machine. The equipment and the studio embodied various ideas John took

from Abbey Road and Apple studios,' Veale explains. 'It was always intended to be a full-blown studio, not just somewhere to record demos.'

During the build, Veale and his engineering colleagues did not appreciate that Lennon had specific projects in mind for the studio. 'John became keen for us to finish the work so that he could start recording,' Veale remembers. The pace was forced when Lennon brought Phil Spector over from the States, partly with the intention of him working on the new album, partly to get his input on what the studio needed. 'Phil came in, made comments about what was already in and requested equipment and features that he wanted,' says Veale.

John and Yoko are the focus of 'Gimme Some Truth', while *Imagine* the album is centred on John, his angst, his love for Yoko and his anger towards Paul McCartney. But one-time wunderkind and certified mad genius Phil Spector is the archetypal special guest star. For all his reputation as a task master, Spector appears vaguely bewildered by proceedings through the whole film. 'That was just Phil's way,' Veale says in the producer's defence. 'He was very laid back but when it was required, he took a strong lead. Most of the time he was quiet but things always got sorted out when he was around. He was very positive—an exciting guy to be around and work with.'


Lennon too, it appears, took a strong lead, setting a brisk pace for the sessions. 'John had very clear ideas about how he wanted everything to proceed,' Veale recollects. 'They recorded every day of the week, but there was no work at weekends, apart from some maintenance on Saturdays.' With Lennon and Spector setting the pace, the album was recorded in around two months.

Veale attributes much of this to the experience of Spector and the discipline that had been instilled in Lennon, Harrison and Starr during their earliest recordings at Abbey Road. 'Most bands today are fairly leisurely in how they

NTHESE EARLY DAYS OF DVD postproduction there is the tendancy for many 5.1 soundtrack mixes to be merely fold-downs of the audio album stereo mix. Gimme Some Truth is regarded by those who worked on it as something of a first: a completely different approach that creates a wrap-around-sound picture from the music and the movie dialogue and effects. Remixing and remastering of the album took place during October and November 1999. Senior Abbey Road recording engineer Peter Cobbin worked on his own for this new version of the Imagine LP, with Yoko Ono, one of the three original producers, sitting in for many of the sessions. When it came to the DVD it was more of a team effort: Cobbin again dealt with the music while engineers Paul Hicks and Guy Massey worked on the dialogue and effects for the rehearsal and documentary sequences. The whole process was supervised by Alan Rouse, with Ms Ono offering

There is always the danger on these projects that time and carelessness will have made many of the elements difficult to find, but in this case just about everything, down to the original mono location soundtrack, was available. 'All the film recordist's material was mono,' confirms Peter Cobbin, 'but the scenes in the studio and the control room were also recorded onto the 8-track.so Paul and Guy matched that as much as they could to the mono track. This gave us the scope to work in surround more often than in just one channel.'

Cobbin says he was able to 'create a sense of space' for the scenes where Lennon, Spector and Ono are listening to playbacks or discussing what to do next. He adds that he was able to do the same for the songs. 'Having done the stereo mixes, I had a good feel for what would work in surround,' Cobbin says. The starting point was, fittingly, the track 'Imagine'. 'The track was recorded was just with the rhythm section live to the 8-track, then Phil Spector overdubbed the orchestra and bounced that to another 8-track to free up the tracks. It seemed logical to put the strings in the rear channels and have the band in the front. My philosophy was



+44 (0)1865 842300

# MT 'sounds fantasticl'

Digital multitrack that cuts the mustard

## SL 9000

The SuperAnalogue™ hitmaker

## Avani

Unrivalled digital power for film and post

## Avcic Air

The Fasttrack transition to digital broadcasting

# editorial

## The basics

Although sound delivery methods have evolved dramatically over the years, musicians still perform in front of microphones and our ears are still the final interface between the delivered audio and the human brain.

The preservation of sonic integrity within modern working methods has never been more important. No matter what the final format may be, the challenge for SSL is to capture, mix, enhance, re-mix, and route the performance to whatever delivery system is desired. SSL is unique amongst console manufacturers in offering a choice of large format multitrack consoles in either analogue or digital technology at the highest possible sonic integrity with reliability, repeatability and a world wide back-up which is second to none.

The SL 9000 J SuperAnalogue™ console is the analogue choice for the world's great studios and scoring stages. The Axiom-MT digital multitrack console has amazed engineers and producers with its accurate, warm and musical sound, and has further enhanced SSL's reputation as the leader in integrated console automation. The new MixTrack 96-channel hard disk option is an additional development in this total integration.

With Avant for Film and Post and Aysis Air for Broadcast, Solid State Logic provides consoles at the highest specification levels for installation around the world wherever serious sound is the issue - whatever the delivery system.

No matter whether your choice is analogue or digital the future is SSL.

John Andrews, Marketing Director

Front cover: kd lang and Damian le Gassick at O'Henry Saund Studios Photo credit: David Goggin

# Axiom-MT 2

Digital multitrack for The Hit Factory

# Avant 4

Shines in Sun's new dubbing theatre

# Avsis Air

Going digital is easy as K-A-B-C

# SL 9000 J Series 7

Visual Arts takes five




Factory's Studio 4

New York's The Hit Factory, one of the world's premier recording facilities, recently installed a 48-fader, 96-channel Solid State Logic Axiom-MT digital multitrack console in Studio 4. The MT joins the seven SL 9000 J Series consoles already in service in both The Hit Factory, New York and The Hit Factory Criteria, Miami.

"Given the overwhelming success we have with the 9000, the move into the MT was a natural extension of our ongoing relationship with SSL," says Troy Germano, vice president of The Hit Factory. "The best engineers in the music business are already producing world-class results on our 9000 consoles. The MT shares the same ergonomic design as the 9K, so the learning curve for our clients and staff has been very short, allowing us to produce the same world class results immediately."

The MT, with its superb automation system and extensive channel dynamics processing, offers all the power of the 9000 with the advantages of an all-digital workflow. This combination of features serves The Hit Factory well, considering its stellar and diverse client base, which includes such artists as Billy Joel, Whitney Houston, Wyclef Jean, Paul Simon, Aerosmith, U2, Tony Bennett, Jennifer Lopez, Nas, Marc Anthony and Jim Steinman, among a host of others.



9300 SuperAnalogue™ console to have been installed by this leading studio group.

# Invincible kd lang in 5.1

Studio 3 at Sarm West - home to the fird SL

The latest project from kd lang, 'Invincible Summer,' was mixed on an SL 9000 J Series console with the SL 956 surround monitoring section at O'Henry Sound Studios in Burbank, ©a if.

Produced by Damian le Gassick, the record was mixed entirely in stereo and then in 5.1 surround sound. The 5.1 version will be released on the Warner Brothers record label as part of a collection of releases produced in the DVD audio format.

"I'm extremely happy with the 5.1 mixes that I've done on the 9000," says le Gassick, who likes the console for its sonic integrity and familiarity. "This is the first mix I've done in 5.1 surround sound and working on a board that was already familiar to me was a definite plus. I didn't have to learn anything from scratch. The SL 9000 is the only board I could imagine doing this on." le Gassick worked with engineer John Smith on the production for lang's 'Invincible Summer.'

# Avant moves ahead in Paris

The versatility of the Avant digital console for both film and postproduction is clearly demonstrated in Paris – home to the most buoyant national film industry in Europe, including established Avant users SIS, and leading international post-production company Dubbing Brothers, who use two Avant consoles, the second in their Italian facility.

Two recent installations confirm the Avant's continued success.

The first, for Jackson, is the second Avant console to be installed by this leading facility in St. Ouen, Paris. Jackson were one of the first film studios in France to equip for digital, and the latest Avant now positions them as the only film studio in Europe with four digital consoles at the same location.

The 80-channel Avant is designed to accommodate two operators for film mixing but the versatility of the console will enable the facility to mix TV dramas with a single operator. Jackson's film output is prodigious with over 35 feature films mixed each year — in addition to TV drama production.

The second Avant, also an 80-channel console, is to be installed at Copra of Boulogne, Billancourt, Paris — a company that has grown steadily throughout its long association with SSL. Copra's business has evolved through video editing and long form TV work and the decision has now been taken to expand with a fully equipped 5.1 surround theatre — with the new Avant as its centrepiece.

# At home in Media City

SSL are to supply six consoles for installation in Media Production City, dubbed 'Hollywood on the Nile,' the £200m state-of-the-art production, dubbing and music recording complex under construction on the outskirts of Cairo.

The 420,000m<sup>2</sup> studio complex is being built for the Egyptian State broadcaster (ERTU) and will be the focal point for future television and film production in the region.

Four SL 8032 GB analogue multitrack consoles with stereo channels will be deployed for broadcast production and a 64-channel Avant digital console will be used in a post-production role. A 96-channel Axiom-MT digital multitrack console for music recording and mixing completes the initial order.

SSL consoles were selected for the project for a combination of audio quality, ease of use and marketability — as the centre plans to attract clients from around the world.



Sun Studio of Copenhagen has an enviable record and an outstanding international reputation. With 120 staff, 35 studios, and facilities in Norway, Sweden and The Netherlands in addition to the main studio in Denmark, they are arguably the most successful audio post production company in the region.

A long-established SSL customer with numerous ScreenSounds and two OmniMix rooms, Sun Studio's latest phase of expansion incorporates a 96-channel Avant digital console which takes pride of place in Stage 1 - a new all-digital 60-seat dubbing theatre.

The new room is fully THX™ approved and is fully equipped for surround with 5.1 for Dolby SRD™, DTS™ and the newer Surround EX™ format, plus eight-channel SDDS™ one of the few studios in the world to have such comprehensive capabilities.

Sun Studio has a long and successful history in feature film foreign language dubbing for the Hollywood majors including Disney, Warner Brothers, DreamWorks, 20th Century Fox, and Columbia TriStar. A considerable amount of work is also provided from Scandinavian TV stations and, more recently, the company has utilised its in-house project management expertise and become involved with original local film production in both sound design and mixing capacities.

Benni Christiansen, who mixes at Sun with his brother Brian and father Svend - Sun's founder — concludes, "We tried other consoles but preferred the Avant's layout and knob-per-function operation. The automation is a very powerful tool."

Stage 1 - The new Avant theatre at Sun Studio

# Aysis Air Mobile for

Turner Studios in Atlanta, Georgia has purchased an Aysis Air Mobile for installation in its new 53-foot production truck. The trailer, scheduled to go on-line in August, will be used primarily for live sports production.

Bob McGee, director of technical operations at Turner Studios Field Operations, sees the design philosophy SSL employs with Aysis Air Mobile as critical for the move into digital.

"The Aysis Air Mobile console control design ensures a smooth and comfortable transition from analogue to digital for our audio engineers," McGee explains. "This 'Mobile' configuration of the Aysis Air affords greater flexibility in room design due to the reduced console footprint. The SSL 6000 we are the first 6000 in was a network truck 18 years ago and has outlasted two trailers. Our second 6000 purchased 14 years ago is now in its second trailer. That's a combined 32 years of continuous remote service and we have never had an on-air console failure. We believe replacing our first 6000 with the first Aysis Air Mobile is in keeping with Turner Studios' commitment to provide the highest level of dependability possible to our clients. With the Aysis Air Mobile, SSL has designed a console with the needs of the mobile broadcaster in mind."

¥ Rainer Oleak's new studio in Berlin

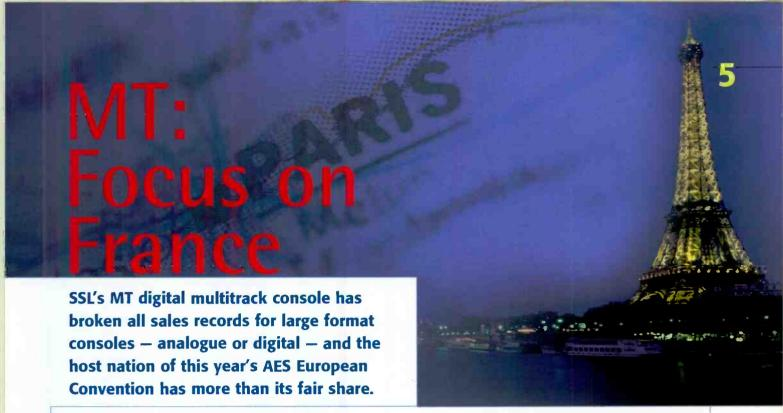


Rainer Oleak's large private studio in East Berlin now boasts an SL 9056 J series SuperAnalogue™ console which will be used in conjunction with the owner's impressive collection of vintage outboard gear collected over many years.

Oleak is a well-known composer and producer from former East Germany who describes himself as an 'audiojunkie.' Trained in electronics and acoustics, Oleak became a sound engineer in 1978 before turning to professional composition.

The main body of his work is music for German TV programmes and films - he's scored over 250 in a 20 year career - and his compositions from pop to rap have reached a wider audience since reunification, with artists such as Ute Lemper and German hand Puhdys.

The choice of the SL 9000 J followed lengthy evaluation but eventually the decision was made. "My budget didn't originally stretch to a 9K," Oleak candidly admits, "but as sound quality was my absolute priority, the choice became inevitable. Also I was looking for a console as an investment over the next 15 years. The 9K provides that and gives me the flexibility and features I need and it gives me a lot of fun!"



One of the first MT consoles in Europe went to Thierry Rogen's internationally renowned Mega Studio in Paris where its enthusiastic owner soon concluded, "It sounds just great — you simply wouldn't know it was digital." Rogen's enthusiasm was clearly infectious as there already now a further five MT consoles in France.

It was announced at AES Europe that Blue Sound Studio of Levallois is to install their 64-channel console in April. According to owner Carlos Duarte, Blue Sound decided on the MT "So we could take advantage of the digital productivity benefits like instant reset without surrendering the sound quality that we love."

Hot Line Studios, who relocated from Courbevoie to Levallois last summer, wanted to create a larger and more prestigious facility — adding a second studio and editing suite. They also wanted to offer their clients more performance using the latest technology and consequently examined the range of digital consoles on offer before opting for the MT.

A further MT console is soon to find a home with Roland Romanelli, the highly acclaimed French composer, who plans to install it in his private studio, Space Music, on the outskirts of Paris.

Le Voyageur's MT — installed in one of the world's most advanced mobiles — was the subject of considerable admiration at the AFS Convention in Paris.

The most recent MT order in France comes from Euromedia who will install thei new 96-channel console in a digital video mobile in April.



Philippe Guerinet, Director of SSL

France, accounts for the success of the MT in his country by asserting. "As soon as you listen to the MT, concerns about quality evaporate.

The next issue, especially in a country with a strong freelance tradition, is ease of use. With an intuitive, tried and tested control surface, MT addresses this concern completely and creates a clear path where analogue studios can see a logical migration to digital — and a way to develop their business."

# Randall and Hopkirk (Deceased), produced by Working Title TV for BBC1, is a million-pounds-per episode remake of a classic 60's series which now stars comedians Bob Mortimer and Vic Reeves. With high production values incorporating a considerable amount of computer-generated effects, Working Title also invested substantially in the audio quality of the series which was mixed on one of the two SSL Avant digital consoles at Anvil Post Production in Denham, England. Anvil's Alan Snelling explains," The new series makes considerable use of complex sound effects and music to complement the visual trickery. We mixed in Dolby Surround™ in a style more commonly used for feature films. The Avant greatly simplified that task."

(left to right) Anvil's Sound Mixer Alan Snelling with Charlie Higson, Producer and Colin Chapman, Supervising Sound Editor on Randall and Hopkirk (Deceased)

# technole


### The Numbers Game

The characteristics of analogue consoles can be compared at a basic level by measuring various parameters and setting out tables of input noise, gain, overload margins and the like. Comparisons between digital consoles are not so easy, as digits out should equal digits in, and any differences are usually attributable to the performance of the converters.

Some pundits enjoy quoting processing speed, and figures are bandied about in much the same way as enthusiasts discuss the 0-60 acceleration times for cars and motor bikes, and whether the engine has four or five valves per cylinder. Most digital audio processing uses floating point arithmetic, and speeds are quoted in millions of operations per second - MFLOPS. The latest SHARC (Super Harvard Architecture) chips are quoted by their manufacturers as offering hundreds of MFLOPS, but this is only half the story. The ASICs (Application Specific Integrated Circuits) used in SSL's digital consoles can perform up to 7 FLOPS per clock cycle, and are very efficient at parallel processing. A further advantage of the ASIC philosophy is that ASICS do not use software and therefore, unlike SHARC devices, can't crash when a software bug bites.

SHARCs and ASICs each have their advantages, but comparing consoles is best done, as with motor vehicles, by asking what they do, not how they do it.

Matthew Willis, Technical Director



# KABC opts for Aysis Air

When KABC, the ABC owned-and-operated television station in Los Angeles, broadcasts the news from its state-of-the-art Glendale studios in

September, it will be with the assistance of an Aysis Air digital broadcast console. Designed for on-air studios, production studios and OB trucks, Aysis Air will be used by KABC primarily for live news production at its new facility, currently under construction.

"We wanted an all-digital system that had a proven, on-air track record," explained Michael Englehaupt, KABC's Director of Engineering. "The Aysis Air has been on the air successfully in other television markets and we expect to continue that success in Los Angeles."

"The console provides an easy-to-learn user interface for operators,"
Englehaupt continued. "SSL really puts the power of the multiplexed
environment into routing capabilities with an interface that is
workable and makes sense."

"When you've been in a situation where you've had to pick up the phone and reach somebody, SSL's reputation is put into action. They have a very strong track record of delivering excellent customer service."


Aysis Air digital broadcast console

11111-1111



Sheffield Remote > Recordings

Solid State Logic's Axiom MT is the digital console of choice...



...for Phoenix, Maryland — based Sheffield Remote Recordings, a leader in remote recording, proadcast and production. Sheffield has already found great success with the console in the nation's capital, where it made its debut at the CRS broadcast of America's Millennium Celebration.

The 96-channel MT was used to mix and broadcast an 80-piece orchestra, which was part of the live show. The broadcast was produced by Quincy Jones productions and mixed by Tom Vicari. "The MT performed beautifully," says Tom Kline, engineer-in-charge for Sheffield Remote Recordings. "The MT is perfect for complex shows such as the America's Millennium Celebration. It allows for virtually instant reset of settings, which is vital when broadcasting a live show with numerous groups or sections performing. The MT's flexibility and ease of use made it unbeatable for an event of this magnitude."

Five St. 9000 Is at Visual Arts will provide source for new talent Following a recent order, Visual Arts, Japan's premier music engineering school, will have a total of five SL 9000 J series SuperAnalogue™ consoles installed in colleges throughout the country.


The original SL 9000, delivered to Visual Arts in Kyusyu in 1997 will now be joined by four other consoles for their engineering schools in Osaka, Tokyo, Nagoya and Sapporo.

As Takeo Asano, Managing Director of SSL KK, Japan, explains, "The adoption of the console by leading music engineering schools such as Visual Arts will help to ensure an important source of new talent for the recording industry in our country."



David Bowie, The Cranberries,

V Didier Lord, VP Ubi Soft



Both the SL 9000 J SuperAnalogue™ console and the MT digital multitrack console are gaining plenty of northern exposure with new Canadian installations announced in Ontario and Montreal.

Metalworks Recording Studios, which has been host to superstars including

Anne Murray, Tom Cochrane and DEFJAM hip-hop star Ja Rule, is celebrating its twentieth year in business by building Studio 6, a new 5.1 surround mix room featuring an 80-channel 9000 J Series console. The console, which includes the SL 959 eight-track multi-format surround monitor system option, joins two other SL 4000 consoles in Studios 2 and 3.

When Montreal-based video games designers Ubi Soft sought to enhance its audio capacity, the company decided to create a specialized multimedia studio based around the MT. The new studio ensures improved quality control and optimises audio production, allowing the company to achieve a level of sound quality unparalleled in the field of computer games.

In an industry that values both technological and artistic achievements, Ubi Soft manages all stages of sound production of its products. "I strongly believe 5.1 is the immediate future of video game sound," says Didier Lord, vice president of Ubi Soft. "In order to compete in the fast-changing industry of video games, one needs quick flexibility, upgrade ability and pristine sonic quality. The MT met these tough requirements and became the obvious choice. The MT will help us lead the way in video game sound."

# bytes



#### Second Avant for Videolondon

Videolondon has now completed the installation of its second Avant digital console as the latest stage in the major refurbishment and digital upgrade of Studio 1.

Videolondon recently celebrated its 18th birthday and the wide variety of projects passing through its five busy studios includes longer form drama, documentary programmes and foreign language dubbing. Boasting the largest sound effects library in the West End, Videolondon also has another important asset in BAFTA "Best Sound" award-winning co owner and Head of Sound Colin Martin.

Two years ago, Videolondon became the first in London to purchase an Avant when a 64-channel mixing console was installed in a Munro Associates designed Studio 4. According to Videolondon's, Colin Martin, "Quite simply, we selected a second Avant as we were so pleased with the first"



#### MixTrack - new hard disk recording option for Axiom-MT

MixTrack is a fully integrated hard disk recording option for the Axiom-MT digital multi-track console providing a number of unique operational advantages. MixTrack's 96 track capability eliminates the need for a second 48track DASH machine and significantly reduces costly tape head maintenance.

Robust and transparent in operation, Mixfrack operates under direct Ethernet control from the console, eliminating delays in response which are typically encountered when console and recorder are operating under different software

The integrated design of the system, with MixTrack connected directly to the console processor, makes instant locate and cycle functions a given, and ensures that SSU's familian track arming facility, a standard feature on MT, functions seamlessly. Additionally, the integration extends to the console's project management system.



#### MT 'Made me a fan of digital

When Jop record producer Tony Brown booked time with Chuck A nlay at Backstage Studio at Sound Stage in Nashville, the experience he had on the MT convinced him of the benefits of digital mixing. The MT's flexibility, automation and exceptional sound made all the difference for Brown

"I used the MT to mix a ballad for Wynonna's new album, and it may be the best sounding mix I have ever done," says Brown. "Chuck is always the first person in lawn to get the latest gear, but, because I am so busy, I didn't go into the session thirtking I was going to analyse the console. I just listened to a mix and immediately was very impressed with the clarity."

The 96-channel MT at Sound Stage was also recently employed by rock legend Peter Frampton for a major concert project set for multi-format release including HUTV - with multi-channel sound, audio CD and DVD.



#### New German Office

Solid State Logic has established a Regional Sales Office in Germany, based in Dusseldorf.

The founding of SSL's German Office follows a successful pattern of European regional offices already established in France and Italy — areas where the company has experienced substantial growth in recent years. The German market is similarly expanding, particularly in the broadcast sector where national North German broadcaster NDR, for example, has already taken delivery of six SSL digital consoles. SSL's German Office may be contacted on 0211-737 7888-1



#### **Arnold Mühren** migrates to MT

Studio Arnold Mühren, the leading Dutch residential recording studio on the outskirts of Amsterdam, has an established reputation of recording hits for home grown and international artists. A family-run concern whose success has been founded on the popular SL 4000 series analogue console, the studio has now moved successfully into digital with the MT.

As Arnold Mühren explains, "We wanted to move into digital and were looking for a console that would prove as good a long term investment as our priginal 4K. We also needed at least 80 channels but we were tight on space in the control room. The MT provided the ideal solution here as the 48-fader frame gives us 96 channels with over 200 inputs to mix. Furthermore, the similarity of operation to the SL 9000 series console naturally makes the MT popular with freelance engineers so it will help us consolidate our leading position."



#### Niall Feldman appointed Director of Product Management Group

Niall Feldman will head up SSL's Product Department following his recent appointment as Director of Product Management. Niall has an outs anding twelve year record in senior roles at SSL and has served in the Pro-Audio industry for his entire career

#### SOLID STATE LOGIC WORLDWIDE

International Headquarters Begbroke, Oxford OX5 1RU England Tel: +44 1865 842300 Fax: +44 1865 842118 Email: sales@solid-state-logic.com www.solid-state-logic.com

2nd Floor, New York, NY 10036 Tel: +1 212 315 1111 Fax: +1 212 315 0251

USA: 6255 Sunset Boulevard, Suite 1026, Los Angeles CA 90028 Tel: +1 323 463 4444 Fax: +1 323 463 6568

8256KNEW

JAPAN: 3-55-14 Sendagaya. Shibuya-ku, Tokyo 151 Tel: +81 3 5474 1144 Fax: +81 3 5474 1147

FRANCE: 1 rue Michael Faraday, 78180 Montigny le Bretonneux Tel: +33 1 3460 4666 Fax: +33 1 3460 9522

ITALY: Via Timavo 34.

20124 Milano Tel: +39 0 🏵 2328 094 Fax: +39 0 🏵 2314 168

CANADA: 34 Knox Crestent, Brooklin, Ontario LOB 1CO Tel: +€ 905 555 7792 Fax: +€ 905 555 7762

ASIA: 150 South Bridge Road, #02-22 Fook Hai Building, Singapore 058727 Tel: +65 436 2272 Fax: +65 436 2252

GERMANY:
Benrather Schlwssallee 121
D-40597 Düsseldorf,
Tel: +49 211 737 78881
Fax: +49 211 737 78882

+ 54 1 752 0418 + 54 1 755 2594

AUSTRALIA & NEW ZEALAND

AUSTRIA. AudioSales Tel: + 43 22 36 26 123 Fax: + 43 22 36 43 223 email: sales@audiosales.

BELGIUM & LUXEMBOURG. Trans European Music Tel: + 32 2 466 5010 Fax: + 32 2 466 3082 email: mail@tem.be

ni@tem.be vw.tem be

COLOMBIA, Datanex Ltda Tel: + 57 1313 0538/0506/0542/ 0561 Fax: + 57 1313 0578 email: datanex@x.netcom.com

CZECH REPUBLIC, Audiosales S.R.O. Tel: +420 2 232 6003 Fax: +420 2 232 5888 email: asales@tbs.infima.cz

OENMARK, SBS (Studio & Broadcast Systems) Tel: + 45 43 64 78 00 Fax: + 45 43 64 69 55 email: tsj@s-b-s.dlk.

FINLAND, Studio (2005)
Tei: + 358 9 5 2 35 30
Fax: + 358 9 5 12 35 355
email: sales@studiotec.fi/studiotec.fi/studiotec.fi/

HONG KONG, Eigital Media Technology Co IRd Tel: + 852 272 10343 Fax: + 852 236 96883 email: dmt@dmt.com.hk

HUNGARY, Audiosales Hungary KFT Tel: + 36 1 214 9549 Fax: + 36 1 214 9549 email: audiosales@euro-

INOIA. Topaz Technovia Tel: +91 22 437 7340 Fax: +91 22 432 8573-

Besat Business Machines Cu Tel: + 98 21 670 6336/34F9/21D0/ 672 6781-2 Fax: + 98 21 670 7471

PSRAEL,
P.T.G.G Audiotech Ltd
Tel: + 972 3 562 2361
Fax: + 972 3 683 8494
email: audiotec@shami.nel

SOUTH KOREA,

Tel. + B2 2 3142 9471 Fax: + 82 2 3142 9475 email: leoshin@

NETHERLANDS.
TM Audio BV
Tel: + 31 30 241 4070
Fax: + 31 30 241 0002
email: tmaudio@know:

NORWAY, SIV ING Benum Tel: + 47 221 399 00 Fax: + 47 221 482 59

SLCVAKIA. Audiosales S.R.O. Tel: + 421 7 654 22249 Fex: + 421 7 654 26809 emaîl: audiosales@rainside.s

SOUTHERN AFRICA, Questek Marketing CC Tel:: + 27 11 706 0405 Fex: + 27 11 706 0308 email: questek@questel

SPAIN, Lexon SA Tel: + 34 93 203 4804 Fex: + 34 93 280 4029 em.iii: info@lexon.net

SWITZERLAND, Dr W A Günther Telt: + 41 1 910 4141 Fex: + 41 1 910 3544

TAI:WAN, Advancetek Intl Co Ltd Tel: + 886 2 2719 2388 Fax: + 886 2 2716 0043 email: advtktpe@ms7.hinet.net

TMALAND, Digital Equipment & Transducer Tel:: + 66 2 276 8141 Fisc: + 66 2 276 8149

TURKEY, Genpa Tela +90 212 272 1055 Fax: +90 212 266 4186 expuls hursun@supermil

record,' he says, 'but the Beatles were pretty well organised in all respects. That was reflected in the pace of their recordings and performances. Their style was to get things done.'

Despite the best plans and intentions, plus engineers from Abbey Road, Veale admits that not everything went as smoothly as it would have at a longer established studio. He remembers one occasion when nobody was sure how to achieve a double-tracking effect Phil Spector wanted. The problem was solved by people travelling up to Abbey Road to see how it was done, then returning to Tittenhurst Park to do it for themselves.

Veale observes that the facilities and support industry almost taken for granted today did not exist to the same extent in the seventies. 'John was coming up with new ideas and they required a bit of thought because it was a new studio,' he says. 'It was inevitable that we would make errors because of the pressure. John obviously got frustrated and let off steam, but it was never acrimonious.'

It can be fatuous to ask someone who worked on such a significant project whether they knew at the time that they were working on something special, but the temptation is too strong. 'During the formative stages of the album, I didn't form the view that it was going to be as special as it turned out,' Eddie Veale replies honestly. 'Buf it started to become evident in the later stages of recording.'

The fact that, nearly 30 years on, Imagine has been remastered and a home movie of its making transferred to DVD tells you everything you need to know about how special this recording became.

to be true to the style of the production and the music rather than do anything too gimmicky.'

While many in recording and postproduction are still deciding how to approach multichannel audio-only sessions, Peter Cobbin has already built up a pedigree. Most significantly he engineered the Yellow Submarine 5.1 remixes, where his work first came to the attention of Yoko Ono. Gimme Some Truth and Imagine started about 18 months ago, just after 1 finished Yellow Submarine, he observes. Yoko was already putting the film together and asked me to do an experimental mix of "Imagine". She loved that, which was the catalyst for the whole project.

A high-profile project like this, with the backing of a major record company and involvement of a strong personality like Yoko Ono, will have time and money lavished on it, explaining why it is more 5.1 than many other current releases. Peter Cobbin is of the view that it should be the norm as the format establishes itself. 'When you pick up a DVD you can never tell exactly what it is. It may say surround or 5.1, but a lot of titles are pseudo 5.1 mixes. This is a separate mix from the stereo, not just a fold-down. There was a lot of attention to detail on this; we cleaned up the original dialogue tracks and tried to eliminate as much noise as possible, all of which added to the ambience. This creates a sense of space, but is true to the original.'

Cobbin worked in Abbey Road's Studio 3, while Hicks and Massey worked on some of the dialogue in Studio 2. The bulk of the wo-k was done on Studio 3's SSL G Series console; the tracks were laid back to a 3348 HR at 24-bit. Editing was a combination Pro Tools and Sonic Solutions (the latter device housed in the complex's production room), with the CEDAR used system for restoration and declicking. New technology was tempered with a range of classic outboard gear to match that used on the original sessions, including valve compressors and tape delays.

Yoko Ono has always endured criticism for her involvement with John Lennon. This continues today, but Peter Cobbin pays tribute to her commitment to her late husband's music:"Jealous Guy' is Yoko's favourite; it is a very important song to her and we spent longer on that than any other song. We worked on the strings in particular because they were added later; we put those in the rear channels more than other elements. She felt very comfortable with what we were doing.'

Whereas Eddie Veale only recognised the potential of Imagine as the sessions progressed, Peter Cobbin knew full well the Importance of this project and so says he was not nervous about being able to do the job, it was more a case of touching a piece of history. 'The album is very important to people,' he says, 'and there have been remixes of other things that have added inappropriate elements. I was very aware of all that, but I wanted people to listen to what I'd done with an open ear. The task was to make it sound like the original but better at the same time.'



# GENEX

#### THE MULTI-CHANNEL MASTER



you'll find a Genex recorder at the heart of the process. The new GX8500 is equipped to record at sample rates up to 192kHz and bit rates up to 24-bit, either to internal MO or any external SCSI drive.

Call HHB today for further details of the recorder that sets the

standard in multi-channel mastering.

The Genex GX8500.

HHB Communications Ltd · 73-75 Scrubs Lane, London NW10 6QU, UK Tel: 020 8962 5000 · Fax: 020 8962 5050 · E-Mail: sales@hhb.co.uk

HHB Communications USA LLC · 1410 Centinela Avenue, Los Angeles, CA 90025-2501, USA Tel: 310 319 1111 · Fax: 310 319 1311 · E-Mail: sales@hhbusa.com

HHB Communications Canada Ltd · 260 King Street East, Toronto, Ontario M5A 4L5, Canada Tel: 416 867 9000 · Fax: 416 867 1080 · E-Mail: sales@hhbcanada.com

http://www.hhb.co.uk



Don't forget to record on the best: HHB Advanced Media Products



















Surround sound's additional delivery channels challenge accepted microphone techniques. **Terry Nelson** takes in a multichannel mic workshop

HE ADVENT of multichannel audio for music—whether Dolby Surround, DTS, DVD-Audio or SACD—is prompting experimentation in microphone techniques. It could be argued that this is not particularly new and that the seventies' B-format Ambisonics recordings have already paved the way. However, these recordings were matrixed over four channels and the current requirement is for 5.1 channels.

The Paris AES Convention presented a workshop entitled The Comparative Study of 8 Multichannel Sound Recording Arrays of the 40 Vocal Motet by Tallis at the Paris National Conservatory of Music, chaired by Christian Hugonnet of the Conseil Supérieure Technique, a prominent exponent of multichannel techniques. The aim of the workshop was to present recordings of the same piece using various mic techniques. Two pieces of music were chosen, the motet and a jazz ensemble using percussion instruments. The workshop featured presentations of the different arrays and techniques used, together with debate among the panel and audience.

The aim of the experiment was laudable in that it set out to provide comparative studies of different systems recording the same work under identical acoustical conditions in order to provide a realistic basis for reference. The playback system was laid out according to the ITU recommendation 775-1 and used Cabasse loudspeakers.

The hall at the Paris Conservatory where the recordings were made has a total surface of 400m<sup>2</sup> with a usable sur-

face of 311m<sup>2</sup> The room volume is 3500m<sup>3</sup> and the RT is 1.5s. The critical radius is 2m for an omnidirectional source. All of the various microphone systems were mounted in the same vertical plane with the exception of the array from Radio France and the system from the Conservatory itself.

The motet, Spem in alium by Thomas Tallis (16th century) was performed by the Madrigal de Paris under the direction of Pierre Calmelet. The piece is exceptional in that it was written for 40 voices, divided into eight 'sub-choirs' of five voices. Even more interesting is that at its original performance, the composer was thinking in terms of surround sound. The premier of the motet was in the chapel of Arundel castle, home of the Duke of Norfolk, who commissioned the work. The chapel is octagonal in shape and this explains the eight internal choirs, which were placed around the perimeter of the room with the audience in the centre. This allowed the polychoral effects to come from the different parts of the room. The recording saw the 40-piece choir placed in a circle around the microphone arrays at a radius of 4.77m. The second recording consisted of five percussion instruments with the musicians improvising on a theme by Al Jarreau.

Before opening the workshop Christian Hugonnet posed various points to ponder by the panel and the audience: are we looking for a virtual or coherent signal? How important is spatialisation? What coherence do we expect from the LCR speakers and what phantom imaging is possible with the rear or surround speakers? Is the 'sweet spot' a vital ingredient?

The ASM 5 system is an array of five Brauner VM1 microphones with double membranes and controlled by the SPL Atmos processor. The microphones are arranged in a star with the three front microphones placed on arms of 17.5cm at 0° and ±90° and the two rear microphones placed on arms of 59.6cm and angled at ±150°. The position of the microphones can be adjusted on the arms and the capsules can be pivoted over ±45° should this be desired. The polar characteristics of the individual capsules are continuously variable from omnidirectional through to Figure-of-8, which also provides panning functions for LCR and front-to-back. In addition, the distance between the front and rear arrays can be 'enlarged' electronically.

The array proposed by Mike Williams and Guillaume Le Dû places the microphone array in relation to the loudspeaker array, which means that the location of the microphones can be optimised. The other idea is that the pickup pattern represents segments to be captured and reproduced by the microphones and speakers respectively. The array itself consists of five non-coincident pairs of Schoeps cardioid microphones. Each pair possesses a coverage angle that depends on the distance and the angle between the two microphones, these being determined by the curves established by Williams in his research work on stereophony. The five pairs are then arranged to provide a coverage angle of 360°, but without the individual pairs overlapping one another. The overall pickup performance of the array is adjusted either by manual offsets of each pair of microphones or by introducing >

< electronic offsets through delay lines.

The system proposed by Nicolas Jacques and Arnaud Mora uses five noncoincident Schoeps cardioid microphones placed on a single bar, with three front and two rearward facing positions. No matrixing or mixing techniques are required. Again, the aim is to obtain a continuous coverage over 360°. The angles between the microphones were also chosen in function of the corresponding angles between the loudspeakers and final adjustments to the coverage characteristics were made using digital delay lines.

'We have to take the customer's point of view into consideration when asking the question: Why surround?' argued Arnaud Mora 'Will he get any extra benefit from it in order to encourage him to want to buy it? This also underlines the need to have a common loudspeaker format. We also need to consider the aesthetics of recording actual events.

He continued to say that the system offered a sensible ratio between aesthetic and operational requirements and took advantage of the quality of modern DDLs in order to reduce the phys-

Jean-Marie Porcher of Radio France is one of the early pioneers in multichannel recording. He opened by stating: 'spectral fidelity is the first priority, followed by localisation'

ical dimensions of the array. He concluded by saying that experiments tended to show that the results were near to 'natural hearing'.

Schoeps' Jörg Wuttke said that he felt it necessary to make clear that the aim of the techniques under evaluation was the recording of classical musicthe recording be an accurate representation of the musical event or made primarily to please the ear? 'We must not forget the correlation that exists between the eye and the ear and that the conditions of a live concert are totally different to those of the living room.

The characteristics of microphone behaviour were then discussed: for 2-channel stereo there are two main techniques, the coincident pair and AB. With coincident microphones, we are dealing with a difference in levels, but what happens to the reverberant field? We should remember that a cardioid microphone is an omni plus a figure-of-8 and that 50% of the reverberant signal will be picked up as omnidirectional (correlated). With the AB system (or spaced omnis), the RT is decorrelated and this gives a greater impression of space, given by the fact that the differences in arrival time cause phase differences,

Pierre Antoine Signoret and Jacques Warnier of LGS (Le Grenier & Son) presented a system that consisted of the marriage of two different techniques; Ambisonics (developed by Gerzon), using the Mark V Soundfield microphone, and binaural, using a Sennheiser artificial head equipped with two DPA 4003 microphones. 'We recognise that there is no unique solution. Our aim with this setup was to ally the homogeneous space created by the Soundfield—together with its possibilities of manipulation during postproduction—with the spectral and spatial response of the artificial head.'

The recording was made with the two microphone systems positioned one over the other as close as possible. They also used two Neumann TlM170s at the back of the head for the rear signals, but these were not used in the final mix. The stereo signal recorded with the artificial head was mixed in with that of the B-format signal decoded by the Soundfield DSP 451.

Jean-Marie Porcher of Radio France is one of the early pioneers in multichannel recording and his department is continually looking at honing and refining techniques. He opened his presentation by stating that, 'spectral fidelity is the first priority, followed by localisation'. The array used for the recordings under discussion consisted of the basic Decca tree together with two rear microphones—all Neumann TLM50s.

Porcher has concluded that by tilting the array up at the front, there is increased depth of the sound image. However, this spatial effect is frequency dependent and tends to fall off above 2kHz. The actual angle used in this case was 42°. It was noted that the front arc of the pickup area is about 100° which leaves holes in the side and rear images. The rear microphones were also placed closer to the front triangle than usual in order to improve the restitution of the lateral sources.

Gunther Theile of the IRT gave a more academic presentation and reminded the audience of the possibilities for 3/2signals—and their shortcomings. He also pointed out that research shows that lateral phantom sources are unstable. One of the first multichannel microphone arrays developed by the IRT, the Atmos microphone, used four microphones in a quad configuration and was intended for ambience signals on OB events. A development of this is a frontal array of three microphones for LCR (the left and right microphones at 90° to the centre) used in conjunction with the Atmos array, that gives good directional and spatial imaging.

The last system was that of Catherine de Boisheraud and Jean-Christophe Messonnier of the Paris Conservatory. This was made up of 10 omnidirectional microphones placed on a circle in 36° increments. The principle is to create >



#### STUDIO MONITORS

#### INTERNATIONAL DISTRIBUTORS

AUSTRALIA: AWA LTD
Tel: 02 9669 3477 Fax: 02 9578 0140
Contact: Mark Setchfield

AUSTRIA: STUDER AUSTRIA GMBH Tel: 01 865 1676 Fax: 01 865 167699 Contact: Reinhold Fliedl

BELGIUM: EML PRO AUDID Tel: 011 23 2355 Fax: 011 23 2172 Contact: Patrik Niels

BRAZIL: VISDM BRASIL Tel: 021 493 7312 Fax; 021 493 9590 Contact: Carlos De Andrade

CANADA: HHB COMMUNICATIONS CANADA LTD
Tel: 416 867 9000 Fax: 416 867 1080
Contact: Dave Dysart

CZECH REPUBLIC: AUDIDPOLIS Tel: 02 3332 2132 Fax: 02 3332 4172 Contact: Jan Adam

DENMARK: INTERSTAGE
Tel: 39 46 0000 Fax: 39 46 0040
Contact: Finn Juul

FINLAND: HEDCDM
Tel: 358 9 6828 4600 Fax: 358 9 6828 4674
Contact: Jarmo Roivas

FRANCE: MILLE ET UN SONS Tel: 01 46 67 0210 Fax: 01 47 89 8171 Contact: Richard Broomfield

GERMANY: TRIUS Tel: 05451 940810 Fax: 05451 940819 Contact: Hubert Dierselhuis

GREECE: KEM ELECTRONICS
Tel: 01 674 8514 Fax: 01 674 6384
Contact: Thimios Kolikotsis

HOLLAND: TM AUDIO HOLLAND BV Tel: 030 241 4070 Fax: 030 241 0002 Contact: Peter de Fouw

HONG KONG: DIGITAL MEDIA TECHNOLOGY Tel: 2 721 0343 Fax: 2 366 6883 Contact: Wilson Choi

IRELAND: BIG BEAR SOUND LTD Fel: 01 662 3411 Fax: 01 668 5253 Contact: Julian Douglas

ISRAEL: BAND PRO FILM VIOEO INC Tel: 03 673 1891 Fax: 03 673 1894 Contact: Ofer Menashe

ITALY: AUDIO EQUIPMENT SRL Tel: 039 212 221 Fax: 039 214 0011 Contact: Oonatella Quadrio

JAPAN: TIMELORD
Tel: 03 3794 5575 Fax: 03 3794 5605
Contact: Henry Dienne

MALOIVES: ISLANO ACOUSTIC PTE LTD Tel: 960 31 0032 Fax: 960 31 8264 960 31 0032 Fax: 960 31 ( Contact: Mohamed Habib

MEXICO: LOLA DE MEXICO
Tel: 0525 250 6038 Fax: 0525 250 6038
Contact: Carmen Juarez

NEW ZEALANO: SDUND TECHNIQUES Tel: 09 846 3349 Fax: 09 846 3347 09 846 3349 Fax: 09 846 3347 Contact: Stephen Buckland

NORWAY: LYDROMMET AS Tel: 22 80 9450 Fax: 22 80 9460 Contact: Christian Wille

POLAND: DAVE S.C. Tel: 22 826 4912 Fax: 22 826 4912 Contact: Bogdan Wojciechowski PORTUGAL: ELECTROSOUND PORTUGESA Tel: 01 417 0004 Fax: 01 418 8093 Contact: Carols Cunha

RUSSIA: A&T TRADE INC Tel: 7 095 796 9262 Fax: 7 095 796 9264 Contact: Alexei Gorsky SINGAPORE/ASIA: SENNHEISER ELECTRONIC ASIA PTE LTD

Tel: 273 5202 Fax: 273 Contact: Donn Ho **SOUTH AFRICA: E.M.S.** Tel: 011 482 4470 Fax: 011 726 2552

Contact: Dennis Feldman

SPAIN: LEXDN
Tel: 93 203 4804 Fax: 93 280 4029
Contact: Robert Serrat

SWEDEN: POL TEKNIK AB Tel: 08 449 4440 Fax: 08 88 4533 Contact: Jarmo Masko

SWITZERLAND: DR. W.A. GUNTHER AG Tel: 01 910 4545 Fax: 01 910 3544 Contact: Roland Bricchi

SYRIA: HAMZEH & PARTNERS CO Tel: 11 333 3753 Fax: 11 373 1573 Contact: Khaled Hamzeh

TAIWAN: DMT TAIWAN LTD Tel: 02 516 4318 Fax: 02 515 9881 Contact: Honton Sze TURKEY: SF DIS TICARET AS
Tel: 0212 227 9625 Fax: 0212 227 9654
Contact: Samim Mutluer

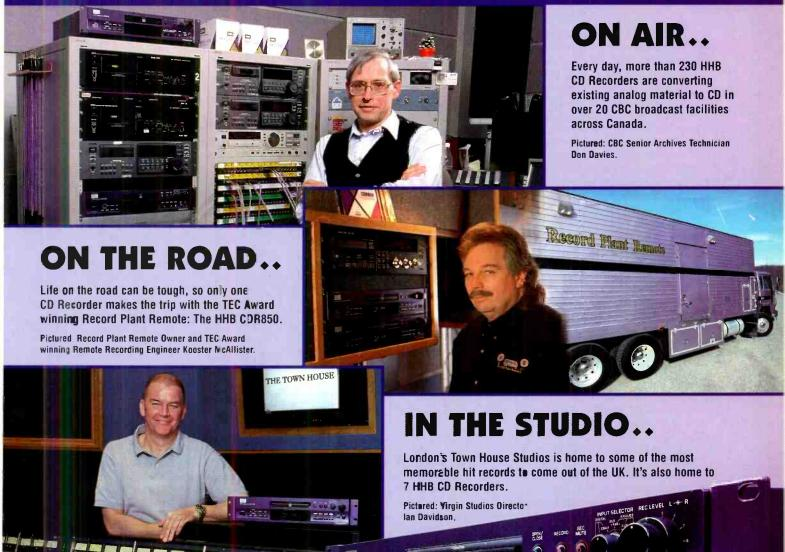
USA: HHB COMMUNICATIONS (USA) LLC Tel: 310 319 1111 Fax: 310 319 1311 Contact: David Beesley



73-75 Scrubs Lane - London NW10 6QU - UK Tel: 020 8962 5000 Fax: 020 8962 5050 E-Mail: sales@hhb.co.uk Visit HHB on line at http://www.hhb.co.uk

# CD-RELIABLE





THAS TO BE HHB.
CDR850 & CDR850 PLUS CD Recorders. CD-R & CD-RW recording media.

FEETERETT.

HHB Communications Ltd · 73-75 Scrubs Lane, London NW10 6QU, UK Tel: 020 8962 5000 · Fax: 020 8962 5050 · E-Mail: sales@hhb.co.uk

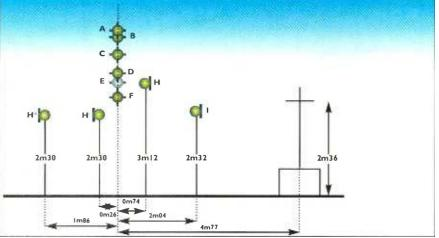
HHB Communications USA LLC · 1410 Centinela Avenue, Los Angeles, CA 90025-2501, USA Tel: 310 319 1111 · Fax: 310 319 1311 · E-Mail: sales@hhbusa.com

HHB Communications Canada Ltd · 260 King Street East, Toronto, Ontario M5A 4L5, Canada Tel: 416 867 9000 · Fax: 416 867 1080 · E-Mail: sales@hhbcanada.com

www.hhb.co.uk



PROFESSIONAL



Mic arrays: A Brauner; B M Williams/G. Le Dû; C Nicolas Jacques/Arnaud Mora; D Soundfield/LGS; F Sphère Shoeps; H,H', H'' Radio France; I Conservatoire de Paris

< a correlation between the localisation of the signal sources at the recording and the playback environment. The signals from the microphones were distributed as follows: the positions 0°, ±36° and ±108° were fed to centre, left-right and rear left-right respectively while the microphones at 180° and ±144° were panned between the rear speakers. The lateral microphones at ±72° were processed via a transaural system developed by IRCAM, the Spatialisateur, which sets out to reproduce the ±72° localisation of the signal source from the front left and right speakers. The system from IRCAM is also known as SPAT.

Florian Camerer of the ORF posed the questions: What do we want to record? Why do we want to try for 360°? What of the aesthetics? The reaction from the assembly showed that there is still little consensus about the technical and artistic aims of multichannel arrays for 5.1 though most people agreed that classical music would be the principal object of the exercise. Another question concerned miking techniques: Why not close mic and then pan, using the speakers to provide the localisation desired? This took the discussion out of the debate of dedicated 5.1 systems but it is worthy of consideration as a production process.

Coverage of the debate would not be complete without mentioning the fact that the ITU recommendation for loudspeaker layout also came under heavy I cannot help
wondering whether we
are chasing shadows with
multichannel microphone
arrays. If the aim is to
reproduce the original
listening experience, then
it seems logical that the
microphone system
needs to work on the
same principle as the
ear-brain combination

fire and it is clear that this setup is far from receiving unanimous support.

Given the level of debate prompted by 2-mic stereo recording, the possibilities for argument over multichannel appear endless. I must admit to being disappointed at the amount of academic discussion because this often seems to miss the point. Theory is good, but psychoacoustics have a mischievous tendency to distance real life from our beliefs. For example, back-to-back M+S microphone deployment is theoretically


suspect yet Danmarks Radio's use eclipses everything else in terms of localisation and spatialisation. Whereas no sensible person would disclaim that research and theory is extremely valuable, our ears (and brain) still remain the final judge and psychoacoustics are still really in their infancy.

Lalso cannot help wondering whether we are chasing shadows with multichannel microphone arrays. If the aim is to reproduce the original listening experience (which would appear to be the case in this instance), then it seems logical that the microphone system needs to work on the same principle as the ear-brain combination. We already have the 'ears' in the form of microphones so why not use the power of modern DSP to provide the brainpower? Over to you, microphone manufacturers... This said, some of the systems presented were using a certain amount of processing so maybe this does bode well for the future.

What of the recordings themselves? Whereas this could be considered subjective, more than one person was surprised by the weakness of the frontal information and it appeared to me that the rear speakers dominated for most of the seating area. Again, I was disappointed by the results and they were hardly of the sort to send the average consumer stampeding for the shops. The recordings sounded dry and image had an annoying tendency to collapse into the nearest speaker. In general, the percussion recording came over best and this begs the question of the actual placement of the singers for the motet and the acoustics of the room.

Having heard John Eargle's recording of the 1812 Overture which was recorded in 5.1 (and with very little time to put the microphones into position), the artistic and aesthetic possibilities are definitely there and this also applies to other recordings that I have heard. Interestingly enough, it is the recordings made more by intuition and less with the slide rule that win out every time—is this telling us something?







The Elite+ offers functionality features and reliability that film & post-production professionals worldwide have come to expect

from Otari. A powerful, digitally-controlled analog design, Elite+ is compliant with all surround sound formats and offers

a large number of fully resourced I/O's in a compact footprint.

At the heart of Elite+ is the new Digital Master Module, providing dedicated buttons and switches for faster, easier operation. Elite+ also offers dedicated direct assign (directly assignable bus outputs) and 5.1 panning.

The Eagle™ automation software

provides extensive control with dynamic fader automation, Image Recall and Snapshot Recall. Each input module is equipped with dual 100 mm faders and 4-band parametric EQ's. Available options include: dynamics (gates, compressor/limiters) and moving faders.

Elite+ is remarkably easy to use. It offers the recording

engineer an intuitive layout that is powerful and versatile, yet doesn't require a steep learning curve.

Of the many mixing systems available to the post-production and film industry, Elite+ clearly offers more flexibility and performance at a price that will surprise you.

Contact your Otari dealer now to arrange a personal demonstration.



Otari Corporation • USA • Phone: +1/818/594-5908 • Email: sales@otari.com
Otari Inc. • Japan • Phone: +81/424-81-8626 • Email: salesinfo@otari.co.jp
Otaritec Corp. • Japan • Phone: +81/3-3332-3211 • Email: sales@otaritec.co.jp
Otari Singapore Pte. Ltd. • Phone: +65/284-7211 • Email: otarisp@singnet.com.sg
Otari Europe GmbH • Germany • Phone: +49/2159-50861 • Email: euro@otari.de



HE STEADY and often exponential evolution of audio studio technology—especially during the last decade—has influenced many of aspects of studio life. The visible effects range from what a given budget will buy, through changes in working practises, to the nature of the kit itself and associated shifts in workspace ergonomics. Fundamentally, the tasks are the same—sound still has to be the recorded, edited, matched to picture and delivered to its audience. But the tools have become smaller and more multipurpose, control surfaces have shrunk and become multi-layered, with fewer functions needing—or offering -simultaneous direct access by touch. Armed with a mouse, monitor screen and qwerty keyboard, you could accomplish most tasks, apart from positioning a microphone or plugging the cable into the wall box. The kit has evolved, the software responsible for much of the action is invisible, and so rooms are changing as a result.

The scale of recording, mixing and editing equipment has been tending towards smaller footprints for some time, with compact-format digital consoles becoming relatively uniform in



size. Mixing consoles, workstations and edit controllers, along with computer keyboards and pointing devices, can all fit into similar space envelopes. The comparative ergonomics of the equipment are also similar, allowing a single, seated operator to be within an arm's reach of all regularly used controls. Given this trend, you could argue that there is now far less of a requirement for custom-made studio furniture, as the prerequisite to fit furniture around a disparate set of equipment shapes and sizes no longer exists to the same extent.

Commercial aspects have also evolved. Size used to be more important for many music studios, but nowadays, most operations would not invest in a console simply because it was the largest, most visually impressive and client-wowing option available. Profitability is paramount. Kit needs to be chosen and positioned carefully, such that it will accomplish a given task as swiftly and efficiently as possible—so that jobs can be completed and despatched in the optimum timeframe, closely followed by the invoice. Speed is also of the essence when it comes to the initial installation, as most companies cannot afford the revenue lost through any unnecessary downtime.

# Rooms Changing ROOMS

The changing face of technology is changing the face of interior design. **Andrew Sutcliffe** fits furniture to function in the modern studio

The evolution of storage media also has an influence on the workspace, especially in the postproduction environment. Audio storage on reel-to-reel tape has evolved into the use of S-VHS or Hi-8 videocassettes for many applications. DAWs typically extend the choice of media to mag-optical discs and to fully networked systems, in which only the movement of data by cable needs to be accommodated. Physical media are therefore often only required at the entry and exit points of the process, with less need to store media at each workstation, further contributing to the downsizing of workspace furniture.

The brief would therefore seem to be for a design solution that allows a facility to arrange its equipment to meet the workspace requirements, from an ergonomic point of view, while ensuring that the quality of presentation supports a company's image. Future updates and re-arrangements have to be accommodated, with the overriding requirement being one of flexibility. A large percentage of audio equipment may well be similar in shape and scale, but the pace of technical development is still rapid. Most facilities will therefore require the option to re-arrange their workspace to cater for new developments and customer demands, and possibly at frequent intervals. The logical route is therefore to look for an off-theshelf modular solution, and preferably one that embodies a similar attention to detail as could be provided by custom-build suppliers. A modular approach would answer the obvious questions of future-proof adaptability, provided that approach could also meet a facility's aesthetic expectations.

There is a relatively small number of modular furniture systems on the market that address the needs of audio recording and postproduction. Some have grown more out of the Musical Instrument (MI) end of the market, while others have developed from the television and broadcast side of the industry. A prime example of the genre is a furniture range produced by US manufacturer Middle Atlantic Products, based in Riverdale, NJ. Called the Edit Centre range, it was launched at the NAB Convention in 1999, and comprises a choice of modules including

central desks and side-bay racks, as well as overbridge components that incorporate swivel mounts for close-field monitor speakers. The design of the units' work surfaces is based on interlocking curves, allow a flush surface to be achieved, yet with the angle between the units freely adjustable through a wide range. The desk units include cable feed-through holes and cable management facilities, with power distribution strips, while the side bay racks are available in single and twin-rack options. Reflecting good design principles, the Edit Centre's rack units are offered with a built-in ultra-low-noise cooling fan, plus gasketed front and rear

There is a small number of modular furniture systems on the market that address the needs of audio recording and postproduction. Some have grown more out of the Musical Instrument (MI) end of the market, while others have developed from the television and broadcast side of the industry

doors for noise control, making them eminently suitable for housing hard-disk arrays. A brush grommet on the cable exit maintains the integrity of the seal for noise and air-flow purposes, highlighting the design's attention to detail. A choice of hard-wearing laminate finishes for the work surfaces should satisfy most studios' aesthetic requirements.

The manufacturer cites the explosion of PC and Mac-based audio and video editing systems, and the growth of small-format digital mixing consoles, as the main drivers behind its introduction of the Edit Centre. The principal design requirements were for a system configurable by the end user to provide the free-choice benefits of a custom-built design, but without the production delays and budget levels >

**74** June 2000

www.prostudio.com/studiosound Studio Sound

## HDR24/96. MACKIE'S NEW 24 TRACK RECORDER.

WORKS WITH ANY MIXER. NO EXTRA COMPUTER OR SOFTWARE NEEDED.



To the second se

MACKIE ATTRCS / JETI D'OLTA ACC D'ANDON MANTER ID LOS

HDR.24/96 editing features include 8 takes per track with nondestructive comping, nondestructive cut/copy/passe of tracks, regions or super-regions, drag-and-crop fades & crossfades, x/2x/4x/8x/24x waveform wews, true waveform editing with pencil tool, bidirectonal tursor scrub and malimited locators and loops...

with unlimited undos — but without requiring an external computer! Coming soon: DSP time compression/expansion, invert, pitch shift, normalize and much, much more

Lise-the HDR24/96 with any analog or cigital mixed and are are are a properly and a second se

- Built-in 10-gig \_ltre-DMA hard cist\_clus front pane\_ba\_for add tional easily available pullout drive.
- Intuitive analog tape deck inverface and monitoring
- Syncs no SMPTE, MIET, Black Bur :, PAL & NTSC without extra cards
- Unlimited MDF24,96 linking Syrc 48 72, 96, 128 or more tracks cample accurately
- 96kHz recording via software & rew fill 96.1/0
- Lses Digital 8 Bus 1/0 cards n x and match!
- 3.5-i noh disk drive for software-Lpgrades & tempo map importing
- · Fast Ethernet port built-in
- · Remotes available.

- · 24 tracks...24-bits
- Built-in full-feature digital workstation editing
- · Affordable pull-out media
- Built-in SVGA, mouse & keyboard ports
- Built-in IOOBaseT Ethernet

New hard cisk recorcers were all over the place at this fall's AES convention.

Our new HDR24/65 was the only recorder with built-in nondestructive graphic waveform editing. lust plug in a mouse, keyboard and SVGA monitor to view all recorder parameters on screen in real time. En oy complete editing contral with unlimited levels of undo, drag-and-drop crossfaces with 9 preset combirations plus fade/crossfade ed tor. And look forward to DSP time compression! expansion, p tch shift and lots more!

The HDR24/96 was the only recorder that uses pull out Ultra-DMA hard crives, so affordable that you can keep one for each project—over 90 minutes of 24-track recording time costs less than a reel of 2-inch tape!

Call or visit our website for preliminary info or the new HDR24,95. Shipping soon from Mackie Digital Systems.



U. ( +44.268.571212 email: macki-uk@rcf-uk.com - Germany +49.2571.960420 emai : info@mackin.de France +43.85.45.91.60 email: rcf commercial/wanadow.fc - Italy +39.0522.364111 email: mackiei.nly@-cf. (





Inormally associated with that approach. Long-term flexibility was a key design issue, enabling straightforward adaptation and reconfiguration required. Middle Atlantic Products' home market has been quick to pick up on the benefits of the system, with the products now also available in international territories including the UK. The company produces a lower-cost modular alternative in the form of Multidesk System 2aimed more at project studio applications—together with a large selection of heavy-duty rack enclosures, rack accessories and cable management products.

Another example comes from the video sector—the Winsted Corporation (Minneapolis, MN) manufactures a large choice of modular systems, aimed pre-



dominantly at video applications. The selection encompasses equipment consoles, rack enclosures, file-server housings and media storage-including the Multimedia furniture range. This modular furniture can be supplied with main desk units in a choice of widths, with straight or curved desk-tops, and the desks can be fitted with heightadjustable overbridge risers. Side racks are included in the system, and the design incorporates multiple cable raceways to manage interconnections, as well as below-desk paper trays and CPU support bays.

Preproduction rooms and project studios may find an appropriate solution from the Raxxess products. Located in the US at Patterson, NJ, Raxxess markets a range of studio furniture based around four alternative centre-desk configurations, with free-standing siderack options. Side wings are available to extend the basic systems in straight runs, or at an angle through the use of wedge-shaped connecting panels. The systems use powder-coated steel for the support structures, with laminate-finished desk-tops edged with a solid oak trim. Cable management facilities are provided, and the main desk systems incorporate retractable keyboard shelves.

Pacific Research & Engineering, of Carlsbad, CA—part of the Harris Corporation—manufactures PrimeLine Modular Studio Furniture, which incorporates design features from the company's custom-built furniture. It features hardwood trims and a wide choice of laminate finishes. Designed primarily for radio and television broadcast studios. rather than being directly suited to music recording or postproduction applications, the PrimeLine is built up from centre-desk sections, with side racks and various heights of above-desk rack turret. PrimeLine can also be supplied in a choice of heights for seated or stand-up operation. The same manufacturer also markets the QuickBilt II modular system, which is designed to provide a fastassembly alternative for radio stations.

In Europe, Swiss manufacturer Media Engineering, based in Weiningen, offers the MEFUR extendable furniture system; The modular system has been designed principally for applications in radio broadcast and preproduction studios, and enables straight or angled desk runs to be assembled. Options include overbridge shelving and rack housings.

The choice of furniture systems highlighted above serves to underline the validity of the modular approach. Custom-building studio furniture for aesthetic reasons, to fit with a particular interior design, will always remain the optimum option—given sufficient time and budget. Modular off-the-shelf systems, however, offer most of the benefits of custom-built studio furniture in a more accessible way and with far greater flexibility. Longer term, the benefits will be accumulative, as each subsequent change or adaptation can be accommodated with the minimum of expenditure or delay. Changing a room needs to be a swift and economically viable process. Modular systems can make this a practical reality, while ensuring that new hardware can always be located in the optimum position for comfortable and efficient operation.



Modia Engineering, Switzerland Tel: +41 | 750 66 88. Net: www.mediaengineering.com Middle Atlantic Products, US. Tel: +1 973 839 1011 Net: www.middleatlantic.com Connectronics, UK. Tel: +44 7000 422253 Net: www.connectronics.co.uk Pacific Research and Engineering, US Tel: +1 513 459 3400. Net: www.broadcast.harris.com Tel: +1 973 523 5105 Net: www.raxxess.com Winsted Corporation, US. Tel: +1 612 944 9050 Net: www.winsted.com Winsted Ltd, UK. Tel: +44 (905 770276) Omnirax Net: www.omnirax.com UK: Audio Agency Tel: +44 1908 510123. Email: info@audioagency.co.uk



#### INTERNATIONAL DISTRIBUTORS

AUSTRALIA: AWA LTD
Tel: 02 9669 3477 Fax: 02 9578 0140
Contact: Mark Setchfield

AUSTRIA: STUDER AUSTRIA GMBH

BELGIUM: FML PRO AUDIO Tel: 011 23 2355 Fax: 011 23 Contact: Patrik Niels

BRAZIL: VISOM BRASIL 021 493 7312 Fax: 021 493 9590 Contact: Carlos De Andrade

CANADA: HHB COMMUNICATIONS CANADA LTD Tel: 416 867 9000 Fax: 416 86: Contact: Dave Dysart

CZECH REPUBLIC: AUDIOPOLIS Contact: Jan Adam

DENMARK: INTERSTAGE Tel: 39 46 0000 Fax: 39 46 0040 Contact: Finn Juul

FINLAND: HEDCDM Tel: 358 9 6828 4600 Fax: 358 9 6828 4674 Contact: Jarmo Roivas

FRANCE: MILLE ET UN SONS 01 46 67 0210 Fax: 01 47 89 8 Contact: Richard Broomfield

GERMANY: TRIUS
Tel: 05451 940810 Fax: 05451 940819
Contact: Hubert Dierselhuis

GREECE: KEM ELECTRONICS

01 674 8514 Fax: 01 674 Contact: Thimins Kolikotsi

HOLLAND: TM AUDIO HOLLAND BY Contact: Peter de Fouw HONG KONG: DIGITAL MEDIA TECHNOLOGY

Tel: 2 721 0343 Fax: 2 366 6883 Contact: Wilson Choi IRELAND: BIG BEAR SOUND LTD

ISRAEL: BAND PRO FILM VIDEO INC

3 673 1891 Fax: 03 673 Contact: Ofer Menashe ITALY: AUDID FOLIPMENT SRI Tel: 039 212 221 Fax: 039 214 0011 Contact: Donatella Quadrio

MALDIVES: ISLAND ACOUSTIC PTE LTD Tel: 960 31 0032 Fax: 960 31 826 Contact: Mohamed Habib

MEXICO: LOLA DE MEXICO Tel: 0525 250 6038 Fax: 0525 250 6038 Contact: Carmen Juarez

NEW ZEALAND: SDUND TECHNIQUES Tel: 09 846 3349 Fax: 09 846 3347 Contact: Stephen Buckland

NORWAY: LYDROMMET AS Tel: 22 80 9450 Fax: 22 80 9460 Contact: Christian Wille

PDLAND: DAVE S.C Tel: 22 826 4912 Fax: 22 826 4912 Contact: Bogdan Wojciechowski

PORTUGAL: ELECTROSOUND PORTUGESA

Contact: Carols Cunha RUSSIA: A&T TRADE INC

Tel: 7 095 796 9262 Fax: 7 095 796 9264 Contact: Alexei Gorsky

SINGAPORE/ASIA: SENNHEISER ELECTRONIC ASIA PTE LTD

SOUTH AFRICA: E.M.S Tel: 011 482 4470 Fax: 011 726 2552 Contact: Dennis Feldman

SPAIN: LEXDN
Tel: 93 203 4804 Fax: 93 280 4029
Contact: Robert Serrat

SWEDEN: POL TEKNIK AB Tel: 08 449 4440 Fax: 08 88 4533 Contact: Jarmo Masko

SWITZERLAND: DR. W.A. GUNTHER AG
Tel: 01 910 4545 Fax: 01 910 3544
Contact: Roland Bricchi

SYRIA: HAMZEH & PARTNERS CO Tel: 11 333 3753 Fax: 11 373 1573 Contact: Khaled Hamzeh TAIWAN: DMT TAIWAN LTD

Tel: 02 516 4318 Fax: 02 515 9881 Contact: Honton Sze

TURKEY: SF DIS TICARET AS Tel: 0212 227 9625 Fax: 0212 227 9654 Contact: Samim Mutluer

USA: HHB COMMUNICATIONS (USA) LLC Tel: 310 319 1111 Fax; 310 319 1311 Contact: David Beesley




**HHB Communications Limited** 

73-75 Scrubs Lane · London NW10 6QU · UK Tel: 020 8962 5000 Fax: 020 8962 5050 E-Mail: sales@hhb.co.uk Visit HHB on line at http://www.hhb.co.uk

**76** June 2000

# THE RUMOURS ARE ALL TRUE





Accurate. Revealing. Detailed. Untiring.

HHB Circle Studio Monitors deliver the bestvalue monitoring solutions in the business.

And the good news is spreading fast.

Just one session was all it took for the legendary musician Mick Fleetwood to standardise on Circle monitors for his studios in London, Los Angeles and Hawaii. "When I heard that detailed, robust bottom end, I said: 'I love them. Where can I get a pair?"

Reviewing the Circle 5s, Pro Audio Review concluded "Detail, clarity, off-axis response and imaging are superb... definitely give the HHB Circle 5s a listen" while Audio Media said of the Circle 3s "I fell in love with the active pair as soon as I plugged them in... the Circle 3s sang out loud and proud with a reassuring kick in the gut providing enough bass, while remaining accurate."

So what are you waiting for? Get your ears down to the nearest HHB dealer and check out Circle monitors today.



Above (left to right): HHB Circle 5 midfield monitor (active and passive versions available), HHB Circle 1 powered sub-woofer, HHB Circle 3 nearfield monitor (active and passive versions available).

Left: Mick Fleetwood with HHB Circle 5 active midfield monitors and Circle 1 powered sub-woofer.

HHB Communications Ltd · 73-75 Scrubs Lane, London NW10 6QU, UK Tel: 020 8962 5000 · Fax: 020 8962 5050 · E-Mail: sales@hhb.co.uk


HHB Communications USA LLC · 1410 Centinela Avenue, Los Angeles, CA 90025-2501, USA Tel: 310 319 1111 · Fax: 310 319 1311 · E-Mail: sales@hhbusa.com

HHB Communications Canada Ltd · 260 King Street East, Toronto, Ontario M5A 4L5, Canada Tel: 416 867 9000 · Fax: 416 867 1080 · E-Mail: sales@hhbcanada.com

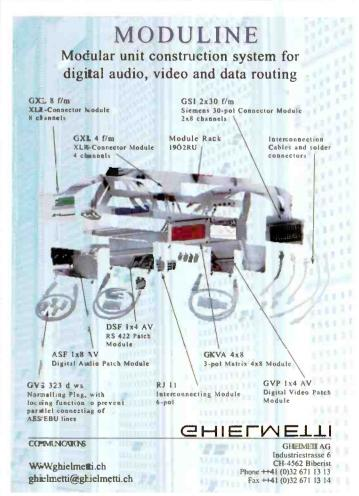
http://www.hhb.co.uk














OINVILLE LE PONT is regarded as the birth place of French cinema as the site, some ten miles east of Paris, was chosen as the location for Charles Pathe's operations at the beginning of the 20th century. It also serves as the location for the Audis de Joinville facilities complex established in the mid eighties. Changes in company ownership and direction more recently saw the creation of the Duran Duboi group which combined Joinville's audio facilities with the Duboi digital special-effects operation and Duboi film studios creating a potent force on the international and local film-making scene.

Having made increasingly ingenious use of available space at the Joinville plot the decision was made to build the Audis Boulogne facility complex in the Boulogne region of Paris. The original Joinville complex has seven rooms of which three are mixing rooms with two SSL 5000s and a Harrison Series 12 plus Foley rooms, recording studios, and a full complement of editorial suites and offices. The initial plan was for the Boulogne site to serve to handle spill over work but the opportunity to grasp true expansion by combining even more audio facilities with the advanced picture capabilities of Duboi will create a complex that will amount to a full service audio and picture facility

Still being built and nearing completion it represents one of the grandest and most ambitious film-oriented builds on the planet.

Occupying some 5500m<sup>2</sup> of floor space over several floors, many of the audio facili-

ties were already completed at the time of my visit including a huge mix theatre quite unlike any other in Europe. Measuring 14m wide and a 2500m³ capacity it houses just over 8m of AMS Neve DFC in what is popularly regarded as the largest digital desk ever built.

Technical director and general manager John Rutledge laughs when asked if size really does make a difference. I think that it is more a question of comfort for the engineers,' he says. 'We have big ambitions for this room and what we wanted was the comfort of having access to as many sounds as possible which is the way that it is all going. We've gone from 3-track 35mm a few years ago to 32-track workstations very quickly. The ability to have access to all the sounds at the top of the board with the possibility to go back to a previous layer is a great advantage.'

The desk has 120 physical faders in a 160 chassis with Rutledge stipulating in his original spec that the board should be the equivalent to 150 channels of analogue plus the requisite monitoring and all the other bells and whistles required for film. You could say that the desk could be made in to a 4-layer deep 480-fader console,' he adds. 'It's a big beast and it has been very well received by the engineers.'

This may seem like a surprising observation given that working film practices in France dictate that the producer brings his own engineer in tow, and editorial staff and talent are taken care of directly by the production company. Despite the fact that a number of other >





Studio Sound www.prostudio.com/studiosound





< DFCs have recently also been placed in France the odds would seem to be stacked against freelance engineers gaining early experience with the board. Rutledge counters by pointing out that he is in the 'service' business.

The way I explain it to people is that we are not Renault we are Avis, he continues. 'At Joinville we have always been technical facilities not a producer. It's not a terribly glamourous analogy, but we are in effect a technical hotel. People check in and check out and we give them a service.

'A studio owner or manager cannot make a decision on a piece of equipment with the provision that they will only buy it if there are already people who know how to use it. Many years back I started Joinville with SSL 5000 consoles and at the time no one knew what they were, but I've always ensured that my staff are trained sufficiently so they can help and assist the engineers in using the new tools. This is a large desk, but it is also a development from other products from AMS Neve such as the Logic 1 and 2 and engineers here know these and the Capricorn. It's not a case of chalk and cheese, it's a further development.

Gearing up and training his own people involved the loan of a small DFC accompanied by a training team from AMS Neve and this knowledge has been transferred to out-of-time familiarisation sessions for client engineers.

Mixing a film is not just about pushing the right buttons,' states Rutledge. 'People who think they could do it often don't see the pressure of a session, all the people involved, the constraints and the choices and organisation of the work plus the artistic side. The tools should be as transparent as possible.

'And for us it had to be digital because the products exist and we can now work in this way. Here is the proof.' Audis Boulogne recently reiterated its stance on this issue with the ordering of a further two DFCs.

The room has been working since January with the desk arranged for 2-man operation to reflect and cater for the work practices of the client base. Monitoring is JBL throughout the theatres with THX certification and EX capability plus the unusual inclusion of a reinforced concrete THX baffle wall behind the screen.

Building work on the complex, which retains an older exterior, began in August 1998 and amounts to a ground-up construction with 140 50ft heavy piles for the foundations with the studios constructed as concrete boxes on springs within concrete boxes. Rutledge describes the

complex as 'very technical' and has the readouts to prove it. It's a matter borne out by the fact that at the time of my visit complete and utter silence reigned in the completed and working DFC theatre while major building work continued all around it. Rutledge contributed the technical design with Munro Associates taking care of acoustic design.

Two identical recording studios with variable acoustics and Libra Posts (Audis 10 and 11) are also complete and represent a development and reapplication of ideas from the original Joinville Audis 7. The DFC (Audis 9) mix room will be complemented by the SSL 5000-equipped Audis 8. Some 30 rooms for editorial and production offices are planned.

The machine room complete with a large integral maintenance area runs around in a type of gallery providing projection and sound sources to the rooms below. It is massive and is home to the complex's incredibly comprehensive and future-proofed patching and routeing infrastructure that pipes analogue and digital audio together with telecoms, clocks, time code and remote data around the building. Due consideration has also been applied to often neglected work areas.

One of the problems with modern technology is that it uses processors and these go fast and get hot and to keep them cool generally involves making a noise which is annoying if your business is sound,' explains Rutledge. In all our edit rooms we can remote mount the computing and all the noisy bits in a nodal machine room and run cable round to the room so they just have the control head.'

Duboi's picture-oriented requirements are well beyond the scope of an audio taster on the complex, but are similarly based on integration and future-proofing to the operation's dedicated work areas.

Joinville has amassed an impressive list of international film credits and this is likely to be

holstered by the developments at Boulogne, although Rutledge says that it is imperative that it has a good handle on the French market. He is pragmatic in his analysis of why the new complex simply had to be built.

We are still refusing clients because we don't have the

capacity,' he says. 'What the state of the market is like and how much work is there for how many facilities are other questions, the issue for us is that we are turning away work and we don't like doing that.'

Audis Boulogne, 221 bis, bd Jean Jaures, Boulogne Billancourt 92100 Paris. Tel: +33 | 5817 5000. Fax: +33 | 4910 9972

CD RECORDERS & PLAYERS - DAT RECORDERS - MINIDISC - MULTITRACK RECORDERS - HARD DISK RECORDING SYSTEMS - MIXING CONSOLES - MICROPHONES - EQ & DYNAMICS PROCESSORS CLICK HERE FOR GEAR Catalogue Online THE HHB ONLINE CATALOGUE. 1400 PRODUCTS FROM 150 MANUFACTURERS. www.hhb.co.uk SURROUND SOUND & VIDEO - DIGITAL AUDIO CONVERTERS EFFECTS PROCESSORS - AMPLIFIERS - LOUDSPEAKERS - HEADPHONES - MUSIC TECHNOLOGY - RECORDING MEDIA

# und Classifie

To place an advertisement contact: Peter Lawn, Studio Sound (Classified), Miller Freeman Entertainment Ltd. 8 Montague Close, London SE1 9UR, UK

Tel: +44(0)20 7940 8518 Fax: +44(0)20 7407 7102 All box numbers reply to the above address

RATES: Recruitment £38 per single column centimetre. All other sections £33 (minimum 3cm x 1) Box number £10 extra per insertion. Published monthly.

#### Appointments www.prostudio.com/jobs Equipment for sale-

#### REGIONAL SALES MANAGER - NORTH AMERICA

Calrec Audio Ltd, the UK's leading manufacturer of specialist broadcast mixing consoles, has a vacancy for a Regional Sales Manager (technical).

You will be responsible for developing business opportunities within North America. This involves maintaining close contact with existing customers, identifying new client opportunities and managing distributor relationships.

The successful applicant will need to have a good history of individual sale success and must be able to demonstrate strong personal drive and commitment together with excellent verbal and written communication skills. Ideally, the candidate will have a background in audio sales. However, other technical sales experience combined with a knowledge of audio mixing consoles would be suitable.

This position offers an exciting opportunity for the right candidate to join a market leader with a world-wide reputation for excellence.

An attractive package is available for the successful candidate:

Please send CVs including salary details to: **Patricia McNally** Calrec Audio Ltd, Nutclough Mill

> Hebden Bridge HX7 8EZ



#### **AUDIOCARE**

Call or fax at: 33 16 1 04 03 69 Web: http://www.ata78.com.fr

We buy and sell. STUDER.SSL.NEVE.

Just got in!

2 Studer 24/A820/SR/Locat/sync

1 Studer 24/A800 mk3/new heads

1 Studer 24/A827/4000 hrs/AL

1 Studer 8/A820/3500 hrs/remo

Harrison 10xB/96 in/TR/FlyingFad

SSL G+64 in with Ultimation

SSL 5000 Broadcast

Neve 5308/32/patchbay

2 Neumann U47 long body VF 14

2 Neumann U67 valve

1 Neumann M367 valve

1 Neumann SM69 Stéréo

6 Schoeps M221 valve

1 UREI LA4 and 1178

and much more . . .


#### Business Directory On-line



www.c-ducer.com



www.akadesign.com



recording-equipment.co.uk recording-equipment.co.uk recording-equipment.co.uk recording-equipment.co.uk recording-equipment.co.uk recording-equipment.co.uk



Equipment Finance Service www.peachproductions.co.uk

"Specialists to the

Music Industry"

Provide a select, personally tailored

www.prostudio.com/jobs

equipment for sale









#### **BRAUNER**

Simply the Best

starting @ around £1,500

'Unbelievably clear and rich'

Bruce Swedien, Engineer -Michael Jackson / Quincy Jones

T +44 (0)208 943 4949

E louis@homeservice.u-net.com



The Ampex ATR endures as the ultimate quality standard for music mastering. And only ATR Service offers:

- NEW 1-inch 2-track version now available!
- · Sales and complete restoration services
- 1/2-inch conversions with Flux Magnetics heads
- Modular tube electronics and transformerless I/O
- Transport upgrades for better-than-new performance
- Complete stock of replacement parts

Call Michael Spitz in the USA at 717-852-7700



#### STUDIO, RECORDING & PA EQUIPMENT

+ all musical instruments & technology STUDIO CLEARANCES UNDERTAKEN

**MUSIC EXCHANGE** 

56 Notting Hill Gate, London W11 2 +44 (0)20 7229 480

#### CONSOLE FOR SALE

48 Channel Amek Mozart 48 Neve Input Modules, external patch. IBM Supertrue Automation... Excellent condition £25,000 Freephone 0800 34421111 (Ask for Frank) email: office@houseofaudio.com

#### **BUYING OR SELLING**

**Reach the professionals** call Peter on

+44 (0)20 7940 8518

plawn@unmf.com

#### CLEARSONIC PANELS



#### Now More Transparent Than Ever!

Effective & Portable, Volume Control & Separation For a free brochure call: 1-800-888-6360 clearsonic.com

#### MOVING COIL CONTACT CROPHONES FOR SR PERFECTION

#### **Better Audio Quality**

Request your copy of the new microphone catalogue from DPA Microphones



#### Analogue Perfection



The Father of British EQ - John Oram

For information on John Oram's stunning range of Conso es and Rack equipment, return details or visit our Web site.

> www.oram.co.uk E-mail: saless@oram.co.uk



ORAM PROFESSIONAL AUDIO Tel: +44 (0) 1474 815300 Fax: +44 (0) 1474 815400 For an immediate response either FAXBACK directly lontague Clase, ondon SE1 9UR. Fax: +44 (0) 20 7407 7102

10 11 12

June 2000

#### YOUR INFORMATION

NAME

**ADDRESS** 

POSTCODE

#### duplication mastering a n d

1000 CDs with Booklet+Inlay c.£600 High Quality CDR copies from £1.50 **Real Time Cassette Copying** CD/CD-ROM Mastering £60ph Enhanced CDs, CD-audio, CD-ROM Copy Masters, Compilations, Editing

Graphic design 15 years experience Photo quality or litho printing Large and small run specialists Excellent quality and presentation



Repeat Performance Multimedia

6 Grand Union Centre West Row London W10 5AS

Tel. 020 8960 7222

visit us at w.repeat-performance.co.uk

#### **CD** Duplication

10 CDR's - £15.00 50 CDR's - £59.00 100 CDR's - £99.00

Call Sales 0800 3281386

\*Fast Turnaround\*

CD Mastering

- CD Manufacturing

- Grephic Design
- Short Bun CDs Print

CD BOM Multime Digital Video Cedar

**SOMETHING TO SHOUT ABOUT?** LET EVERYONE KNOW

CALL +44 (0)20 7940 8518

### STUDIO SERVICES

#### ECHNOLOGY L

THE MANUFACTURERS APPOINTED PROFESSIONAL AUDIO SERVICE CENTRE

Otari: MTR to DTR Akai Digital DDA Approved **Fairlight MRL Test Tapes** 

Tascam Apogee Nightpro Revox

Sony Professional: DAT, M/Disc | Product Dedicated Specialists **Rapid Response Turnaround** 24 Hour Estimating procedure **Collection and Delivery** On Site or In House Service Athan Parts | Comprehensive Warranties

Initiators of "Service Only" Contracts to Pro Audio Manufacturers

USE THE APPOINTED SERVICE COMPANY, WE HAVE THE TRAINING, THE PARTS, THE NECESSARY JIGS, THE MANUFACTURERS AGREEMENT, THE KNOWLEDGE.

TTL House, Sheeptick End, Near Lidlington, Bedfordshire, MK43 0SF Telephone 01525 841999 Facsimile 01525 841009

#### Tickle hire

A world of equipment awaiting your call

HIRE OF RECORDING EQUIPMENT/ **BEST RATES/DELIVERY** SERVICE/ACCOUNTS/SALES

Tickle +44 (0)20 8964 3399

The best in Pro-Audio Hire and Sales

equipment

#### SNEVE **CONSOLES**'

any condition...
we will purchase worldwide



Telephone: 01932 872672 Fax: 01932 874364 Telephone International: 44 1932 872672 Fax: International: 44 1932 874364

Website Address: AESPROAUDIO.COM Email Address: aesaudio@intonet.co.uk

# ARKING AUD

USED SSL

£50,000

**USED NEVE** CONSOLES V-1 48 channel

£35,000

**NEW SPENDOR POWERED** MONITORS

1/2 PRICE!

CALL OR FAX FOR OUR LATEST LIST OF **USED EQUIPMENT OR VISIT OUR WEB SITE** 

Tel: +44 (0)1462 680888 Fax: +44 (0)1462 680999

ALL PRICES

http://www.tlaudio.co.uk/used.htm

#### products and services



**Everything** Audio

#### APPROVED SERVICE CENTRE

EA Service Centre for all broadcast and video post-production audio requirements. Digital audio multi-track • DAT • MiniDisc • CDR

Free estimates available. All work carried out by our qualified engineers on a priority basis. Full warranty on all service and repairs. Personal and friendly service.

#### AKAI DENON • FOSTEX • TASCAM

**Everything Audio Limited** 

Elstree Film Studios, Shenley Road, Borehamwood, Herts, WD6 1JG Tel: + 44 (0)20 81 324 2726 Fax: +44 (0)20 81 324 2775

#### The Studio Deop

professional team - engineered to out-perform, save you money!





AND WE'LL TURN YOUR DREAM INTO REALITY www.studiopeople.demon.co.uk

PRODUCTIONS
"Specialists to the Music Industry "Specialists to the Music Industry"
Provide a select, personally tailored
Equipment Finance Service
BOYS AND GIRLS COME OUT TO PLAX.

\*\* POLIV PEACH HAS SOME PRIZES TO GIVE AWAY,
CHECK OUT OUR WEBSITE TO BE SHURE OF A CHANCE,
FIND OUT ABOUT US,
LOG ON FOR A GLANCE
FOR All Propagition equipment purchases.

For all Pro-audio equipment purchases
Call Mike and Sara Reading
Tel/Fax: +44(0) 1525 370 164 Mob: 07802 566 785
e-mail: hind@peachproductions.co.uk
website: www.peachproductions.co.uk



Professional movers of studio equipment within the UK and Europe - Experienced, reliable, fully insured and always on time. Call Graham Cook on +44 (0)20 8450 9127 - (mobile: 0385 290754)

134 Cricklewood Jane, London NW2 2DP - Fax: +44 (3)20 8208 1979 - Storage facilities also available



Panic Musis Services

#### JTHORISED HI-TECH SERVICE CENTRE

POR: Repairs to all makes of Keyboards - Synths Modules - Samplers and Amplification. Computers - Atari - Macintosh - PC'S All work to BS5750 Quality Inspected

TEAC - TASCAM DA88 Service Centre YAMAHA

Roland SANSUI

Freephone 0800 09 68742

www.panicmusic.co.uk

#### MANUFACTURERS HIGH GLOSS NKJET LABELS L03 111mm CD Lat **On-line orders** http://www.superfast.co.uk/label/ Units 15/16 Church Road Sittingbourne Keni ME10 3RS Tel: (01795) 428425 (24 hrs) Fax: (01795) 422365

perfast

**SELF ADHESIVE** 

COMPUTER LABEL

#### The Digital Village

**Pro Tools and Outboard Specialists** 

#### New G4 in stock.

Call Gavin Beckwith -London's leading Mac guru.

Avalon - Focusrite - Lexicon - Summit -TC Electronic - TLA - Eventide -Massenberg - Alan Smart -Neumann - Oram

Mackie d8b Main Dealer

Call Niki Melville-Rogers +44 (0)20 8440 3440

#### AIR CONDITIONING & **VENTILATION TO SOUND** STUDIOS IS OUR SPECIALITY

We provide design only or design and installation for many well known clients. Whether it be for displacement free cooling, V.A.V., V.R.V., split, unitary or centralised

call Mike Hardy of

Ambthair Services Ltd on +44 (0)1403 250306 or Fax +44 (0)1403 211269

Web:http://www.ambthair.com Email: cool@ambthair.com

#### SOMETHING YOU WANT THAT JUST CAN'T BE **FOUND?**

LET US PUT YOU IN TOUCH WITH THE **PROFESSIONALS** 

+44 (0)20 7940 8518

#### ibs records MUSIC AND SPEECH

REAL-TIME/HIGHER-SPEED Quality Cassette Duplication and Blank Cassettes from 1-1000. Computer printed Labels. Solo. " reel or R-DAT recording. East Security Delivery service.

FILTERBOND LTD 19 Sadlers Way Hertford SG14 2DZ Tel/Fax +44 (0) 1992 500101 E-mail jbsrecords.lilterbondltd@virgin.net

#### **HEAD TECHNOLOGY**

**NEW TAPE HEADS** 

Supplied for most makes, Tape Head Re-Lapping/Re-Profiling. Same day turn round.

**HEAD TECHNOLOGY** 

11 Brittania Way, Stanwell, Staines, Middx TW19 7HJ.

TEL: +44 (0)1784 256046

#### **MAGNETIC TAPE HEADS** STUDER — OTARI — 3M — MCI & OTHERS REFURBISHMENT OF ALL TYPES OF WORN HEADS

AGENTS FOR SONDOR ROJECTORS AND MAGNETIC FILM MACHIN

SUMMERTONE LTD.,

98 Scatterdells Lane, Chipperfield, Herts. WD4 9EZ UK, Phone: +44(0)1923 263220 Fax: +44(0) 1923 260606 e-mail: smtone@globalnet.co.uk

#### Accusound

#### CLOSE MICROPHONE SYSTEMS FOR ALL ACOUSTIC INSTRUMENTS

ALL ACCOST TO THIS IT NOTIFIED AS USED BY: BALANESCU QUARTET: CHRIS LAWRENCE: RONNIE SCOTT'S CLUB. STEVE PHILLIPS. NIGEL FATON. NIGEL KENDEDY: SENSIBLE MUNIC: HOLD TRINITY. BROMPTON ACCUSOUND MICROPHONES SYSTEMS TELFAX: +44 (0) 1455 552300.

19 Biteswell Road, Lutterworth LE17 4EL, UK.

#### Lockwood Audio

Authorised TANOY Specialists

SPARES AND REPAIRS SPEAKER BARGAINS GALORE

Phone: +44 (0)20 8864 8008 Fax: +44 (0)20 8864 3064

#### THE STUDIO WIZARD

Will design, supply, build, train, install, debug and save you money! So if you want a studio that works like magic call me!

07803 666789

From a little advice - to a complete construction project - at the right price!

email: info@studiowizard.com Web: www.studiowizard.com

#### US: What's in a title?

As technology evolves, empowers and destroys established boundaries, new terms and titles need to be defined, write William Shakespeare and Dan Daley

ND YOU THOUGHT the British were obsessed with titles? Think again. The country that brought vou the Internet has developed its own obsession about titles, and it goes right to the root of who we are as Americans. In a WASP country the few words that define you to the world of business carry tremendous import.

It also has some significant implications for those of us in professional audio, as well. During a recent conversation, an old friend was trying to figure out what to call himself for a panel discussion he would soon participate in: I'm the president of my music production company, but that sounds generic and maybe even boastful, considering that I'm the only employee,' he said. Tm also a bass player, but musician sounds too thin. There's got to be something in the middle that doesn't sound too ridiculous or obscure, and that conveys a sense that my company and I mean something.

Filling in that blank in the middle has become, seemingly, a full-time job for a lot of people in audio. And the proliferation of technology has hindered more than helped, because if the Digital Revolution is anything, it is amorphous. Here are a just a few examples of titular madness that has

gripped the States:

Chief technology officer, chief technologist, chief webmaster-audio, senior vice president of new media and related business development, chief internet audio systems architect, audio & effects designer, director of online & video game audio, and (my personal favourite) media wrangler. The list goes on, each one straining human memory and the capacity of a standard-sized paper business card.

This is explainable in two ways. First, the increasing complexity and amount of technologies—audio and otherwise -require more precise definitions as to what individuals actually do in regards to those technologies. Incredibly specific titles, as ponderous, pompous or preposterous as they may seem, do serve a purpose in that anyone who has to find exactly the right person in an organisation has a better chance of doing so. Just as we never needed the term 'analogue' until digital came along, titles define our sense of place in an increasingly fragmented and specialised universe.

Secondly, and less scientifically, the title becomes part of the person's identity, a somewhat sad commentary on the state of the American psyche, but an accurate one

I think. When you are absolutely obsessed with your work—and we're famous for that -vour title can often be viewed as an end in itself, defining someone not only professionally, but personally, as well, a surrogate for self-esteem.

But what this also underscores is the changing nature of the human asset in the pro-audio picture here. The simple term 'engineer' seems less and less valued by those who aspire to the position. At some of the larger professional audio schools in the US, as much as a third of the graduates never go into conventional recording studios, going off instead into bedrooms and basements with their own recording gear. They never have the chance for someone to assign them a title-they invent their own, the amorphous 'producer' being the initial default setting for most of them.

I have a new favourite story about titles. I was recently talking with Brian Pollack, the manager of Trent Reznor's (founder of Nine Inch Nails) studio in New Orleans. When he arrived in New Orleans from Los Angeles five years ago, he needed to set up a bank account. He asked Reznor's management company in New York which of the several holding companies that Reznor

#### **Europe: Audio feat. The Tamperer**

Simultaneously assuring the consumer of audio fidelity and the record companies of copyright security is proving increasingly tricky writes Barry Fox

AKE IT AS READ that no-one who cares about music condones counterfeiting, piracy, or homedubbing over legitimate purchase. Take it as read, too, that it makes sense to make studio recordings to the highest possible standard, either in quad-rate PCM (176.4kHz or 192kHz and 24-bit coding) or Direct Stream Digital one-bit code (at 2.8224MHz).

But the music and electronics industries are going to have the Devil's own job trying to sell the idea of a new quad-rate or DSD version of DVD, when CD already keeps most listeners happy and DVD already offers 5.1 surround. The idea of competing on the open market with two rival and incompatible systems, the 'official' DVD-Audio PCM system driven by Panasonic and the Sony-Philips Super Audio CD Bitstream system, is simply certifiable. Mere mortals can only boggle when the companies behind this madness talk of doctoring the music waveform to control copying, by using technology developed for use on the Internet with mid-fi MP3. But this is exactly what is now happening.

I have already catalogued the extraordinary way in which the Secure Digital

Music Initiative, 4C Entity test group and DVD Forum's Copyright Working Group chose the watermarking system developed by US company Aris-now known as Verance after merger with another US company Solana. As a reminder, though, Verance codes modifications to the analogue music waveform, which are so robust that they will withstand transmis-

sion by AM radio and identify the music source and trigger copy control in future players and recorders, just like SCMS. But Verance was not tested with quad-rate audio and

the tests at lower quality were run by record companies using anonymous golden ears. Talk of further tests, to be run by the UK's Phonographic Performance Ltd, has evaporated in silence.

Panasonic and Technics are now promoting '100kHz ready' hi-fi hardware, in the run-up to the DVD-Audio launch now scheduled for this autumn. Because DVD-A is the 'official' DVD Forum standard there has never been any doubt that the 100kHz system would be used with music that has a doctored waveform. Crazy, but true.

Last August, when Sony and Philips were showing SA-CD at the IFA exhibition in Berlin, Paul Reynolds of Philips pledged: We do not want to tamper with the waveform'. He reminded that data pits on the SA-CD disc are both visibly and invisibly

patterned so that a over the Internet, to Foolishly we assumed that player can reject a counterfeit disc. There was no similar assurance from Sony because the company launched SA-CD at the Philharmonic Hall in Berlin with

speeches from executives who then ducked the usual question and answer session. Foolishly we assumed that Philips and partner Sony were singing from the same hymn sheet. But I have now seen a statement issued by Verance in March that raises doubts.

'All of the five major world-wide record companies, BMG Entertainment, EMI Recorded Music, Sony Music

86 June 2000

www.prostudio.com/studiosound Studio Sound

Philips and partner Sony

were singing from the

same hymn sheet

had set up would be his official employer. The secretary replied that he was now working for The Prince of Darkness. Pollack, by now very familiar with Reznor's Satanic stage persona, retorted, 'I already know that. But what's the name of the company?' As it turns out, presenting an American Express Corporate Card at restaurants and airline counters that's inscribed 'The Prince of Darkness, Inc' tends to get you pretty fast service. Pollack's own title, besides studio manager? Acolyte.

So back to my friend's problem. He's going into a situation where there might be some new business to be gleaned He's going to have a few opportunities in the course of a one-hour panel to let the world know who he is and what he does and how good he might be at it. The title is supposed to say it all. It can't. At least not anymore. No wonder Americans often long for peerages, snapping up estates at auction just for the titles that come with them. So much easier to be introduced as Lord or Duke so-andso, an all-encompasing title that conveys in a word a sense of omnipotence and omniscience. But the further audio engineers and producers move into entrepreneurship—and they can't move forward anymore without doing that —the less they are going to have the luxury of simple professional handles. And how you define your title has a significant effect on how you define yourself. What's in a name?' asked Shakespeare in Romeo and Juliet. The answer is, everything and then some.

Entertainment, Universal Music Group, and the Warner Music Group, as well as Sony Music Entertainment (Japan), have licensed the Verance SDMI Phase 1 watermarking system.'

Verance also claims that Sony (along with the DVD Audio camp) have taken licences to build watermarking sensors into consumer audio equipment. And Verance quotes Sony Music Entertainment Senior Vice President, Al Smith, as saying: 'As the watermarking system chosen by SDMI, Sony Music strongly supports Verance; we believe that the adoption of the SDMI standards by the music and technology companies will speed the growth of a viable, vibrant market for digital music which will benefit everyone involved, especially consumers.'

Says Masao Morita, corporate executive, Sony Music Entertainment (Japan): 'It has been our great pleasure to see the developments of watermark technologies for transmission of music, which help preventing unauthorised copying of music without losing smooth user experience in enjoying music. We believe further developments of watermark technologies will further benefit both music fans and inclustry,'

So when Sony and Philips relaunch SA-CD this autumn to compete head on with DVD-Audio, the key question we should all ask is—are you tampering with the waveform?

#### Attacking the sibilant

Establishing acceptable levels of sibilance for digital radio may be more difficult than technology promised hisses **Kevin Hilton** 

'Because digital radio

tends to be more

transparent, we have to

be more careful in the

production process'

EING A TECHNOLOGY writer is often like being caught in a time warp. I am privy to news of the latest developments sooner than others are, so by the time new technologies become generally available, it's like I'm going back in time. A number of issues are giving me this feeling at the moment, but none more so than digital radio. Despite pilot schemes, prelaunches and launches, this increasingly beleaguered technology is still struggling to assert itself.

In recent weeks I have noticed DIs and radio presenters using the words 'digital radio' as a kind of marketing tag-line. 'In stereo on FM, on the world-wide web and in digital, this is...' has become the newest mantra spouted by people desperately trying to talk up to the news. (It may be significant that webcasting gets second billing

above digital radio, but that's probably for another discussion.)

There is the argument that such buzz wording is superficial and superfluous—regrettably exactly the kind of thing that appeals in today's radio market. In reality, many

radio transmissions have been digital, or at least had a digital source, for several years, regardless of DAB. CDs, MiniDisc and the increasing use of both DAWs and automation servers have created a digital infrastructure, the

have created a digital infrastructure; the implementation of DAB multiplexes is the logical continuation and conclusion of the process.

There is still confusion about what digital radio exactly is and what it means for the listener. It has been strange hearing technology pundits being interviewed on the subject, not just because I feel slighted at not being one of them, but because I was giving similar interviews five years ago. Back then there was definite aggression towards the format, to the point where I had to tell one particularly obstreperous presenter that if he had a problem with digital radio he should take it up with his employers, not me.

Digital radio's cause has not been helped by the BBC charging ahead with launching' pilot services at a time when the means of receiving their services was not available. There is still a problem regarding digital radio receivers: while units are now on the market, the majority are in-car models; home units are still only produced by a small number of manufacturers at the minute. As ever there is the issue of cost, although, as we always say, this will decrease as the technology becomes established.

More worryingly the format's quality has been questioned, not least by my

esteemed colleague to the bottom left. When first demonstrated DAB was claimed to be of 'CD quality'; this crept back to 'near CD quality' and has stayed there. People listening to test transmissions were always disappointed by what they heard: shaking off my aloof technology writer status I can understand why. It's new, it's digital, we're all going to have to buy new radios so why doesn't it sound absolutely amazing?

Audiophiles have made much of this, augmenting their case with arguments used in the CD versus vinyl debate of the eighties: the sound lacks warmth and is too real. The case for the defence uses much the same logic: DAB, like CD, is robust and convenient, going some way towards eliminating interference and doing away with the need for jiggling the dial. It is also con-

sistent, something that can only be said of FM on very good days with the best equipment.

The source of the problem can be traced back down the distribution chain; one of the things digital is doing for radio is making the transmission process

less of a villain. Presenters, operators and engineers—the ones who are left—can no longer use the venerable radio excuse 'lr's alright leaving me' because, as complaints are beginning to show, it isn't.

Glyn Jones, managing editor of BBC Digital Radio, explains: Because digital radio tends to be more transparent, we have to be more careful in the production process. Any faults show through more clearly, so there are several areas where care has to be taken now. We're aware of some problems in the use of ISDN and where microphones aren't right for the job. There's a lot of sibilance being heard at the moment and it's not pleasant. Unfortunately DAB is not forgiving of the production process.

Jones comments that many radio producers and engineers working with analogue transmission have had to consider two formats, either FM and MW or FM and LW. Now, because there is no processing on digital signals, there is an extra chain to take into consideration. 'It's not a case of throwing long established production methods away and starting from scratch,' he says, 'it's a matter of altering the approach and taking more care.'

This may explain problems with speech radio, but not the instances cited by Barry Fox, where certain types of music sound tinny or muffled. The obvious explanation is the transparency claimed for DAB, that transfers the blame to the source material. I can hear the audiophiles saying 'I told you so' from all the way over here.

# Reach your pro audience

with the Miller Freeman Pro Audio Group

#### Studio Sound

The world's leading & longest established professiona audio publication – reaches 18,000 international decision-makers every month.

#### **Pro Sound News Europe**

Europe's only news-based pro audio magazine — circulates to 10,000 European professionals every month







#### Pro Sound News Asia

Your gateway to the Asian pro audio market – unrivalled access to key players in key Asian territories

#### Installation Europe

The first pan-European magazine for all professionals involved in systems integration — reach the whole buying chain in this lucrative market.



We put more in, so you get more out

#### What's new in Pro Audio\*

The buyers' guide to pro audio technology – the vehicle for showcasing your new existing products to the world of pro audio.

Now incorporates online response mechanism

For more information on how we can help you reach your pro audio audience, visit

www.prostudio.com

or contact Chris Baillie on tel: +44 (0)20 7940 8517, or e-mail: cbaillie@unmf.com

#### Ampex Ampex ATR124

HE AMPEX ATR124 is, arguably, the most misunderstood tape machine in existence. Only 50 were manufactured and engineers feel that it is extremely complicated because it certainly was years ahead of its time with awesome specifications and facilities. I regard the 124 as the finest sounding tape machine ever built and today, with the correct updates and modern component availability, it can also be made to be one of the most reliable.

I have had seven ATR124s go through my workshop—two I have kept—but all now give good reliable service. When transporting a machine, it is important to make sure that the centre of the machine is supported by a wooden block, placed between the wheels from front to rear because, if it is pushed down a step, or is dropped by just a few inches, the weight of its heavy transformer distorts the base of the machine.

The first task when refurbishing a 124 is to upgrade the two relays on the Power Failure Braking System (our part Relays K1 and K2). The new relays are much larger than the existing models and space has to be created to enable room to mount them. Please note that only one of the relays needs to be a 3-pole device, so we supply one 3-pole and one 2-pole.

To make the modification, remove the panel from the power supply and strip the old relays, making careful note of the connections—note the path through the relay, not the solder position (take care to wire the new relays, the connection layout is not the same as the old). The top mounting lug has to be removed from the new relays. We do not give a template on new component relocation, but with the old relays off the panel, you can offer up the new relays and see how much space has to be made. The resistors and wire mounting post can be moved to new locations, the mounting holes redrilled, it is then possible to mount both the new relays.

Check with a low ohm meter all the wire wound resisters, paying particular attention to the heat sync type, also check both bridge rectifiers under the power supply [A1 and A2], inspect all the fuses on top of the transformer, look for any oxidising on the fuse holders. The fuse rating is 25A, and you should look for any blackening around the transformer cables.

There are two earth rails on the transformer-PSU assembly, one is digital, the second is common ground, if these are not at the correct connection then you

Tony Arnold looks at the assessment and tweaking of the last

and tweaking of the last machine that Ampex made in his series on the brand

will have all sorts of problems—this is a very common cause of trouble.

Check all TO3 transistors in the power supply including the main MDA power transistors [Q3, Q4, Q5, Q6 = capstan; Q26, Q27, Q9 Q10 = take-up motor; Q7, Q8, Q28, Q29 = supply motor]. If any of these look to be in poor condition, replace all four as related to the motor that they drive. It is wise to check the reel servo card, making sure that R74, R65, R55, and R45 show no sign of overheating, and to reverse check the adjacent diodes CR16, CR17, CR18, and CR19. Also check U3 = IC = UA741CP.


We manufacture a bench-test jig for the reel servo PWA while it is out of the machine, as anything wrong with this can damage other components in the MDAs. While you are in the power supply, remove the battery holder and clean the contacts, or fit a new holder, apply anticorrosion electrical lubrication and change the four AA-type rechargable batteries.

We also recommend an additional fan to ensure improved cooling. The PSU has a tunnel-type heat sink, with a fan at the far end, this fan should be reversed, to enable the hot air to leave the machine and a further fan fitted at the front end of the tunnel to assist in pulling the hot air out of the machine. Both fans should be identical, axial type X 100 CFM X 3,200rpm, 110V AC, wired parallel to the original—do not fit a DC fan. You will have to cut out the front grill to accommodate the new fan.

A thorough inspection of the circuit breaker assembly is a must, including the power relay assembly. Look for high-current tarnishing or blackening, also check the relay contacts and thoroughly clean or replace.

The next move is to clean all Molex connectors, pay particular attention to those connected to the PSU.

Before switching the machine on, check the remote cable to ensure that no cables are shorting and that the screen is made at the remote female end only, on pin letter CS. At the male end, both CR and CS should be disconnected, and the cable must be the proper Ampex recommended cable [Belden Cable part number 9551]



otherwise you will get severe crosstalk problems effecting both transport and the audio functions. The correct complete part No Assy 4051017-02 for this cable, is printed on to black sleeving on the cable itself, the spec for this cable is on page 8–14 in the updated service manual.

For a reliable 124, then, we advise that you check that the offset card [assembly 4050907-04] is changed to the latest auto offset card [assembly 4051221] to reduce extreme capstan motor work by sensing capstan motor current and proportionally adjusting reel motor torques. (Note that modification to both the reel servo and capstan PWAs is required.)

The life expectancy of an EPROM is about 8-10 years if they are the originals, and so they should be changed as they are likely to be fragmented. We do blow new EPROMs and also supply the programmes on diskette for DIY clients. We always fit new EPROMs to fully refurbished ATR124s.

The current EPROMs are CPU PWA = U27 = 4570029-05, U26 = 4570028-05 and U25 = 4570030-05. The Control Panel = 4570026-05. The 100 Point Search to Cue = U14 = 133271-01B; U15 = 133271-02B; U16 = 133271-03B.

Before switching the machine on, remove all PWAs (cards), the only PWA's that should be installed are the Power Supply Regulating PWA, and the CPU PWA, switch on and check all voltages on the front of the regulator PWA with a scope and voltmeter, checking for any ripple. The next move is to install the reel servo PWA on an extender card. You should only add further PWAs to the machine's control bay, making sure that the regulator PWA does not change its voltage at its various test points. Do not add any audio cards or audio control cards at this stage.

If the power supply has not changed under the load of the PWAs being added to the control bay, or the resisters on the reel servo board do not show any >

June 2000 **89** 





Normal Crosstable head (wide lamination 13mm)

Lo—Crosstable head (narrow lamination 9mm)

< signs of overheating, you can carry out all tests from Page 5–10 right through to Page 5–23 inclusive in the maintenance section of the Service Manual Part No 4890425-01 (if you have the older manual Part No 4890419-01 then the pages will be Page 5–42 through to Page 5–54 inclusive).

It is important that the transport is running perfectly because the audio will not work correctly until the transport is per-

ontact

Courthouse Facilities

Tel: +44 1725 571359

www.sofc.net.uk/courthouse

fect. Any problems in the transport will cause the audio to come out of record mode. Other problems with the transport will be caused through poor adjustment,

fragmented EPROMs, faulty tachos, faulty LM381 on capstan tach PWA, faulty LED TIL31 on capstan LED PWA, faulty Photo Transistor on Capstan Tach Sensor PWA, faulty DS1 on Position Adjust PWA, and faulty Offset Adjust PWA.

When you are satisfied with the transport, you should now check your Audio Control PWAs. Install your extension PWA into the first Audio Control Position without the Audio Control PWA, check for

8 Volts on pin Nos 99 or 100 using pin Nos 95, 96, 97, and 98 for ground. If you have 8 Volts then fit the first Audio Control Card into the Extension Card. There are three bays, carry out this test on each.

(Warning do not fit or remove PWAs while the machine is switched on.)

Next check that the 5 Volt regulators U49 and U50 are not faulty, also make sure

there are no oscillations, the two tant decoupling caps C5 and C32, replace with new items. Carry this out on all three audio control cards. Some engineers recap everything, but we agree with recapping in the right places as a complete recap is a long and expensive task. Before fitting the audio cards check, or replace C303, C310, C604 and C605 as these caps will most likely cause severe problems.

If any of the inductors L602, L603, L304 or L305 have been changed, chances are they have been changed to a higher current version. When any of the above listed caps goes short, the older type of inductor would go open circuit due to excess current to ground but any higher current inductors would place a short on your + or - rail causing the PSU (on that rail only) to go into shutdown mode. This then causes the transport to stay in your last transport command until the tape reaches the end or you switch the machine off.

Check that the relay screening plate on the side of each audio card has not come unstuck and made contact with its adjacent audio card causing a short. Only fit one bay of audio cards at a time, checking volts at the regulator PWA after you have added the 8 Audio PWAs. When you have completed the 24 cards if you have any transport problems such as the machine going into Record illumination only when not requested then this problem can be fragmented EPROMs or a faulty U201 = TL084CN on the Record Timing part of the audio PWA.

Here are a few tips and warnings on various updates. The thing that concerns most owners is the lo-crosstalk heads.

The play head was never updated, although I do prefer the Flux Magnetic Replay Head for its extended frequency response (30ips 20Hz-50kHz ±2dB). The record head is the cause of the crosstalk problem and if you have the old type record-sync head Part No 4350372-01 or 4350372-02, then change it, because this was later replaced with an improved crosstalk head, Part No.4350732-01 or the new Flux Magnetic Type Record Head. We supply Flux Magnetic 124 heads on a 6-week turnaround, ATR102 1/2 or 1/4-inch heads are ex-stock. You can recognise the locrosstalk head without removing it from the machine.

Common fault diagnosis can be found on the website:
www.prostudio.com/studiosound



Today's digital world offers a range of exciting new possibilities to embrace,

- and complications to overcome.

Our experience at The UK Office with complex wide area audio and data network design and specification, including ISDN & permanent circuits, as well as studio signal routing and clocking, means we can help you with the practical implementation of most of your digital interconnect requirements.

We do this with products from Aardvark, ABL, Dialog4, Intraplex, Western Multiplex, and Z-Systems.

Make The UK Office Your Digital Connection
Visit us at http://www.theukoffice.com



With more digits flying around the studio all the time **Aardvark** and **Z-Systems** provide the means to keep everything in perfect sync and under automated control.

Then, from simple studio to transmitter links to complex distribution of network programmes the Intraplex multiplexers are the gateway to telecoms E1 circuits, or Western Multiplex spread spectrum (licence free!) radios, which can also integrate Programme and IT services for some real cost savings. Dialog4 ISDN codecs offer some unique features for dial-up links. And Riedel intercom systems offer state-of-the-art, sophisticated network comms.





# The world's first independent analysis of the international professional audio business...

Studio Sound has now published two volumes of invaluable analysis covering the key trends and issues affecting pro audio manufacturers and facilities across the globe - essential reading for all industry professionals with a need to know their


market's growth areas and forecasts to make informed decisions for the future.

Both volumes are clearly sectioned and illustrated with graphs and charts, allowing quick and easy reference to the information you need.

#### **Volume I - Pro Audio World Report**

- Over 300 pages of detailed analysis of the international pro audio market's major issues
- Overview of end-user markets sound recording, post-production, radio stations, broadcast
- Overview of the world studio market split by region and type
- Objective evaluations of the latest key trends and issues affecting broadcast and facilities
- 30 company profiles of key facilities and equipment manufacturers
- Outlook short, medium and long-term forecasts for the audio facilities market, and much more...

"...38% of studios plan to open new facilities in the next two years, while 68% intend to upgrade their existing facilities."




#### **Volume II - Pro Audio Facility Survey**

The results of the first major 1998 **Studio Sound** survey of facilities worldwide, broken down by major world region and area of activity. Analysis is illustrated with tables and graphs for quick use.

- Kev areas of growth and decline
- The current operating environment turnover, profit growth, daily rates & capacity utilisation
- Equipment manufacturers' market shares, by type of equipment
- Facility managers' views on investment opportunities, the impact of digital technology, factors that will impact on the industry in the next five years, and more.

"Profit margins were at their highest in the Asia-Pacific region (54.4%) and at their lowest in Eastern Europe (12.1%)."



For more information on purchasing these essential volumes, contact Lianne Davey on tel: +44 (0) 171 940 8598, or e-mail: lkdavey@unmf.com Alternatively, visit www.marketfile.com to view sample pages.

#### **Transforms and Spectra 3**

In the third study of transforms and spectra, we note that square waves do not occur in nature and wonder why we test audio equipment with them. **John Watkinson** explains

HE SQUARE WAVE is a useful signal because it has some interesting properties. Fig.1a shows an ideal square wave which is a waveform spending 50% of its time at each of two fixed voltages. Fig.1b shows the spectrum of an ideal square wave that has a sinx/x shape. The spectrum passes through zero periodically at all even multiples of the fundamental, showing that a square wave has no even harmonics. The remaining odd harmonics alternate in phase.

Note that the spectrum of an ideal

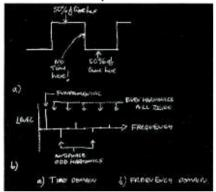


Fig. I: Square waves

square wave is infinite. This is consistent with the time domain waveform of Fig. 1a in which the vertical transitions have a rise time of zero, requiring circuitry with an infinite slewing rate. As a result it is impossible to generate an ideal square wave and equally impossible to display one on a 'scope.

In the real world all we can do is to produce a band-limited square wave to display on our band-limited test gear. This is just fine because the whole object of the audio industry is to excite band-limited human ears. The band limit of human hearing has been established beyond question by countless scientific experiments, but periodically the limit is questioned by people who perform experiments which suggest otherwise. These results only show that the experiments concerned are unscientific, but finding the inevitable flaw in the experimental process is good sport.

A band-limited square wave lacks the frequency components that make it square and as a result it will contain what looks like damped oscillation leading to the term 'ringing'. Ringing is often said to be a defect of filters, but this is incorrect. In fact the ringing proves that the filter is doing its job of band limiting. It is possible to estimate the frequency response of a low-pass filter by examining the ringing.

Fig.2 shows a system with an ideal

filter cutting off at 20kHz bandwidth and passing square waves (or what is left of them) of various frequencies. With an 8kHz square wave input, the output (Fig.2a) is a sine wave because only the fundamental is below the cut-off frequency. The third harmonic is at 24kHz and isn't passed. With a 5kHz square wave (Fig.2b), the third harmonic and the fundamental pass, whereas with a 3kHz square wave (Fig.2c) the fifth harmonic can also pass. Thus by counting the number of bumps in each wave the

ing radio frequency. Audio devices are notoriously nonlinear at such frequencies because they have run out of loop gain without which the linearising effect of feedback does not work. Fig. 3 shows that in nonlinear circuitry, adjacent harmonics of the square wave, which are 16kHz apart, will intermodulate with the fundamental to produce a series of harmonics at 8kHz spacing, and one of these is at an absolute frequency of 16kHz and is clearly audible, giving the impression of second harmonic distortion.

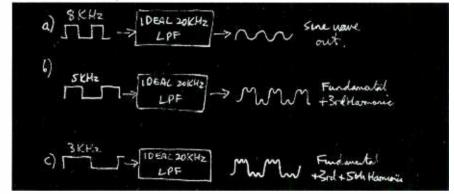


Fig.2: Result of filtering

order of the highest harmonic to pass can be established.

From the above it should be clear that in an ideal 20kHz band-limited system the same output will result whether the input is an 8kHz sine wave or an 8kHz square wave, and this can be demonstrated with a suitably well-engineered filter. Repeating the experiment with a non-ideal device such as a mixing console or an audio power amplifier won't give the same result. The high harmonics of the square wave will not necessarily be handled well by analogue circuitry designed for audio bandwidths. The thirteenth harmonic of 8kHz is 104kHz—approach-

Of course in the absence of the explanation of Fig. 3, the unscientists will claim that the audible difference between a sine and a square wave 'proves' that we have bat-like hearing.

The proper approach to high-quality audio is to ensure that no piece of equipment ever receives a signal it can't handle precisely. As all real mixing consoles and power amplifiers perform poorly with radio frequency inputs, professionalism demands that at some point prior to such a device there is a low-pass filter that defines the system bandwidth.

The presence of this filter, with a frequency response such that it only

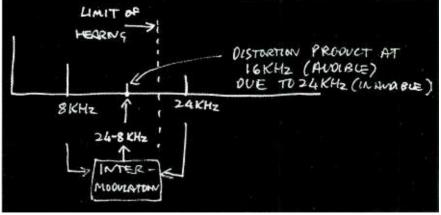


Fig.3: Why signals above the human hearing limit can change the sound: its because the circuitry is non-line

affects signals well beyond 20kHz, may actually improve sound quality because out-of-band input signals are unable to excite high-frequency nonlinearities. Of course the filter has to be of high quality, or the whole object is defeated. A number of high-quality power amplifiers use this bandwidth definition approach, and, of course, digital audio by definition has to have a defined bandwidth to prevent aliasing. Again provided the filter is good enough, the fact that the bandwidth is defined is a further reason digital audio equipment sounds so good, where in comparison most analogue systems misguidedly lack a defined bandwidth.

Square wave testing can also tell us about the low frequency response of a system. The flat parts of the waveform contain low frequency components and if the response is lacking the waveform will 'droop'. Fig.4 shows the result of passing a square wave through a system with a high-pass characteristic. The constant voltage at the extremes of the square wave cannot be maintained. In practice a response down to DC is unnecessary. Loudspeakers can't reproduce it and we can't hear it. DC components reduce dynamic




Fig.4: Droop shows poor LF response

range, fry voice-coils and cause thumps at edit points, so we can well do without them. In practice a lower cut-off frequency of 6Hz seems to be a good compromise for analogue circuitry. A number of stages with such a response can be cascaded without audible detriment.

I have commented before that the audio industry's worst failing is its fixation with frequency response, and I'm not about to make the same mistake. Again the square wave comes to our help because it provides a very simple means for checking for phase linearity and time response.

Audio systems should always display linear phase because this is the only way to avoid timing errors between different frequency components which damage realism. A system that is non-phase-linear causes what is called linear distortion of the waveform. In other words the waveform is changed without any harmonics being generated. As a result the spectrum remains unchanged in the presence of linear distortion because the same frequency content is present in both input and output. However, when a system is not phase linear, different frequency components experience different delays.

The square wave shows up these different delays very clearly, whether or not there is any band limiting. Fig. 5 shows that when, say, the third harmonic doesn't timealign with the fundamental, the waveform is quite different. Returning to transform

fundamentals, any circuit having a certain frequency and phase response will have a corresponding impulse response in the time domain. It is fundamental that when a system displays linear phase, the impulse response must be symmetrical. Thus when a square wave is band limited by a phase linear filter, the preringing before the transition looks like a double-mirrored version of the post ringing after the transition. If this isn't the case, the filter is not phase linear. If we can't achieve phase linearity, at least the phase should change smoothly across the band. In conclusion, the humble square wave may not occur in nature, but it has a lot going for it as an audio test signal. As square waves contain a rich spectrum, they can test for frequency response at both extremes of the frequency range, they can test for nonlinear distortion that shows up as the presence of even harmonics as well as being able to display at a glance any lack of phase linearity—not bad for one signal

It would be misleading to suggest that square-wave testing is all we need; far from it. The audio industry still lacks a comprehensive set of audio test signals which will reveal what a device really sounds like, although there is no fundamental reason why this should be so. What can be stated with confidence is that if a device fails a square wave test, it will impair the audio quality, whereas if it passes a square wave test it may or may not have other deficiencies.

That said, many everyday devices such as mic amps, mixing consoles and power amplifiers have quite respectable square wave response, unlike many microphones and loudspeakers which generally don't. The reason generally given is that it's not possible. This sounds to me like giving up before starting. In fact mics and loudspeakers with an excellent square wave response are perfectly feasible and only require some good engineering.

When two systems have the same frequency and phase response and the same percentage of THD, why can they sound different? In my view that's not putting it the right way round. Why should they sound the same when THD only measures the amount of unwanted stuff in the spectrum and not its distribution?

Put it another way. Would you prefer to be hit on the head with a brick or the same weight of sand? Both weigh the same on the scales, but the subjective effect is quite different.

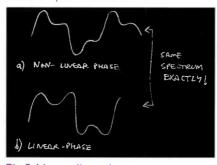


Fig.5: Linear distortion

#### Advertisers Index

360 Systems 64
Ambient Recording78
Amek
AMS NeveIFC
Aphex 6
Behringer
Beyerdynamic BI 34,35
Cedar Audio
D&R Electronica
Digidesign
DK Audio
DPA Mics
Fairlight 55
Focal Press59
Focusrite
Furman
Genelec 24&25
Ghiellmetti 78
H.W. International BI 34,35
HHb 71, 77, 80
JBL39
Joemeek 54
LA Audio 27
Lawo
Mackie Designs 95
Magellan 30
Mamley Labs 63
Marantz 10
Merging Technologies 34
Otari 73
Pearl Mics 78
Point Promotions 67
Point Promotions
Point Promotions
Point Promotions         67           Pure Distribution         51           Richmond Film Services         78           Rocket Network         13
Point Promotions         67           Pure Distribution         51           Richmond Film Services         78           Rocket Network         13           Roland         6&7
Point Promotions         67           Pure Distribution         51           Richmond Film Services         78           Rocket Network         13           Roland         6&7           SADIE         31
Point Promotions         67           Pure Distribution         51           Richmond Film Services         78           Rocket Network         13           Roland         6&7           SADIE         31           Sascom         94
Point Promotions         67           Pure Distribution         51           Richmond Film Services         78           Rocket Network         13           Roland         6&7           SADIE         31           Sascom         94           SCV         16&17
Point Promotions         67           Pure Distribution         51           Richmond Film Services         78           Rocket Network         13           Roland         6&7           SADIE         31           Sascom         94           SCV         16&17           Sennheiser         81 50,51
Point Promotions         67           Pure Distribution         51           Richmond Film Services         78           Rocket Network         13           Roland         6&7           SADIE         31           Sascom         94           SCV         16&17           Sennheiser         BI 50,51           Sintefex         11
Point Promotions         67           Pure Distribution         51           Richmond Film Services         78           Rocket Network         13           Roland         6&7           SADIE         31           Sascom         94           SCV         16&17           Sennheiser         BI 50,51           Sintefex         11           Sony         23
Point Promotions         67           Pure Distribution         51           Richmond Film Services         78           Rocket Network         13           Roland         6&7           SADIE         31           Sascom         94           SCV         16&17           Sennheiser         81 50,51           Sintefex         11           Sony         23           Soundcraft         43
Point Promotions         67           Pure Distribution         51           Richmond Film Services         78           Rocket Network         13           Roland         6&7           SADIE         31           Sascom         94           SCV         16&17           Sennheiser         BI 50,51           Sintefex         11           Sony         23           Soundcraft         43           Soundtraces         29
Point Promotions         67           Pure Distribution         51           Richmond Film Services         78           Rocket Network         13           Roland         6&7           SADIE         31           Sascom         94           SCV         16&17           Sennheiser         81 50,51           Sintefex         11           Sony         23           Soundcraft         43           Soundtracs         29           Spendor         45
Point Promotions         67           Pure Distribution         51           Richmond Film Services         78           Rocket Network         13           Roland         6&7           SADIE         31           Sascom         94           SCV         16&17           Sennheiser         BI 50,51           Sintefex         11           Sony         23           Soundcraft         43           Soundtracs         29           Spendor         45           Spl/Pure Distribution         32
Point Promotions         67           Pure Distribution         51           Richmond Film Services         78           Rocket Network         13           Roland         6&7           SADIE         31           Sascom         94           SCV         16&17           Sennheiser         81 50,51           Sintefex         11           Sony         23           Soundcraft         43           Soundtracs         29           Spendor         45           Spl/Pure Distribution         32           SSL         5
Point Promotions         67           Pure Distribution         51           Richmond Film Services         78           Rocket Network         13           Roland         6&7           SADIE         31           Sascom         94           SCV         16&17           Sennheiser         BI 50,51           Sintefex         11           Sony         23           Soundcraft         43           Soundtracs         29           Spendor         45           Spl/Pure Distribution         32           SSL         5           Steinberg         58
Point Promotions         67           Pure Distribution         51           Richmond Film Services         78           Rocket Network         13           Roland         6&7           SADIE         31           Sascom         94           SCV         16&17           Sennheiser         81 50,51           Sintefex         11           Sony         23           Soundcraft         43           Soundtracs         29           Spendor         45           Spl/Pure Distribution         32           SSL         5
Point Promotions         67           Pure Distribution         51           Richmond Film Services         78           Rocket Network         13           Roland         6&7           SADIE         31           Sascom         94           SCV         16&17           Sennheiser         BI 50,51           Sintefex         11           Sony         23           Soundcraft         43           Soundtracs         29           Spendor         45           Spl/Pure Distribution         32           SSL         5           Steinberg         58           Studiospares         8I 50,51
Point Promotions         67           Pure Distribution         51           Richmond Film Services         78           Rocket Network         13           Roland         6&7           SADIE         31           Sascom         94           SCV         16&17           Sennheiser         BI 50,51           Sintefex         11           Sony         23           Soundcraft         43           Soundtracs         29           Spendor         45           Spl/Pure Distribution         32           Steinberg         58           Studiospares         BI 50,51           Tascam         61
Point Promotions         67           Pure Distribution         51           Richmond Film Services         78           Rocket Network         13           Roland         6&7           SADIE         31           Sascom         94           SCV         16&17           Sennheiser         81 50,51           Sintefex         11           Sony         23           Soundcraft         43           Soundtracs         29           Spendor         45           Spl/Pure Distribution         32           SSL         5           Steinberg         58           Studiospares         81 50,51           Tascam         61           tc electronic         21
Point Promotions         67           Pure Distribution         51           Richmond Film Services         78           Rocket Network         13           Roland         6&7           SADIE         31           Sascom         94           SCV         16&17           Sennheiser         81 50,51           Sintefex         11           Sony         23           Soundcraft         43           Soundtracs         29           Spendor         45           Spl/Pure Distribution         32           SSL         5           Steinberg         58           Studiospares         Bi 50,51           Tascam         61           tc electronic         21           TL Audio         60

# CINEMA FILTER

sales@sascom.com

FAX: 905.469.1129

PH: 905.469.8080

WWW.SASCOM.COM

#### Maintaining the standard

As managing director of CEDAR Audio, **Gordon Reid** has no objections whatsoever to increased audio quality

CENE 1: THE NIGHTMARE (Part 1). You drive a nice, sensible car. Nothing too flash, but it is well designed, reliable, not too greedy for fuel, and it gets you from here to there with a minimum of fuss.

The larger car manufacturers have decided that they want more of your cash. So they mount an extensive campaign to persuade you that you require one of their newer and more expensive models. Sleek and sexy, these are capable of double the speed of previous cars, although they require a great deal more petrol to achieve this. You would prefer to spend your money on something else, but you think that you have no choice. So you dump your dependable, reliable vehicle (which has years of life left in it) and replace it with something newer and more expensive that, in essence, performs exactly the same task. Unfortunately, just as you fork out thousands of pounds-dollars-eurosyen on your new car, the maximum speed limit in your neighbourhood plunges from 70mph to 7mph. It's a nightmare, but fortunately, it hasn't happened.

Scene 2: The Nightmare (Part 2). You work in the pro-audio industry. You have a studio with a good selection of equipment. Nothing too flash, but it's well designed, reliable, and it gets the job done with a minimum of fuss.

The larger equipment manufacturers have decided that they want more of your cash. So they mount an extensive campaign to persuade you that you require several of their newer and more expensive units. Sleek and sexy, these handle double the amount of data as previous models, although they require a great deal more processing power to achieve this. You would prefer to spend your money on something else, but you think that you have no choice. So you dump your dependable, reliable equipment (which has years of life left in it) and replace it with something newer and more expensive that, in essence, performs exactly the same task.

Unfortunately, just as you fork out thousands of pounds-dollars-euros-zloty on your new equipment, the audio delivery format in your neighbourhood plunges from 16-bit, 44.1kHz to 128kbit MP3. It's a nightmare. Unfortunately, it's happening right now.

Scene 3: A Dream Within A Dream. You are an engineer within a pro-audio equipment manufacturer. You have developed a good selection of equipment. Nothing too flash, but it's well designed, reliable, and it gets the job done with a minimum of fuss.

The larger equipment manufacturers

have decided that they want more of your customers' cash. So they mount an extensive campaign to persuade them that they require a new audio data format. Sleek and sexy, this format requires double the amount of data space as the previous format, and it requires many times the processing power to manipulate it in the same ways as before. Your customers would prefer to spend their money on something else, but they think that they have no choice. So they dump their dependable, reliable equipment (which has years of life left in it) and demand that you provide significantly more powerful hardware platforms that in essence perform exactly the same task.

Unfortunately, just as you fork out tens of thousands of pounds-dollars-euros-dinars on your new development projects, the audio delivery format in your neck of the woods plunges from 16-bit, 44.1kHz to 128kbit MP3. Never mind. Your customers will still cough up for the replacements whether they need them or not. It's a dream. And it's happening right now.

Scene 4: Real Audio? You are a consumer who listens to music. You have a number of music systems comprising a good selection of equipment. Nothing too flash, but they're well designed, reliable, and they get the job done with a minimum of fuss.

The larger equipment manufacturers have decided that they want more of your cash. So they mount an extensive campaign to persuade you that you require a new audio data format. Sleek and sexy, this format is incompatible with the previous format, and it requires new equipment to play it in the same environments as before. You would prefer to spend your money on something else, but you think that you have no choice. So you dump your dependable, reliable hi-fi equipment (which has years of life left in it) and replace it with newer, more expensive systems that in essence perform exactly the same task.

Unfortunately, just as you fork out thousands of pounds-dollars-euros-shekels on your new systems, the audio delivery format in your neck of the woods plunges from 16-bit, 44.1kHz to 128kbit MP3. Never mind. You're buying the latest thingy whether you need it or not. And you're doing it right now.

Scene 5: Unreal Audio? You are a Director of Really Quite Big Audio Inc. You have a sleek, sexy new car funded by the sales of new, high-sample-rate audio equipment. While driving, you listen to MP3s of your favourite music. As you accelerate past 100mph, you grin. You are well aware of the benefits of the 24-96 masters from which they were derived.

# "REASONS NOT TO BUY A MACKIE D8B...ZE

PLUS 3 MORE REASONS TO GO FOR IT.



Our Programming Department has been chugging the double lattés to create Mackie Realtime OS™ Version 3.0, packed with more new features and enhancements than you can shake a mouse at. Here's just part of what 3.0 adds to the already amazing D8B.

- New key (sidechain) inputs for all 48 onboard dynamic processors featuring soft knee architecture and single band 20-20k parametric EQ for frequency dependent processing such as de-essing
- 3rd-party plug-ins via our new UFX card. Up to 16 simultaneous plug-ins on the first 48 channels, pre or post DSP, pre-fader via up to 4 UFX cards. Each plug-in is available twice - once when tracking, and again at mixdown!
- Multiple Undo List 999 levels!
- · New Snapshot libraries.
- Externally or internally accessible inserts across Mains and Buses plus channel inserts pre and post DSP.
- Updated GUI including 48-channel fader bank view screen.
- Time Offset (delay) adds a delay of up to 999 samples to the signal at the pre-DSP (dynamics / EQ) point in the signal path.
- · New surround capabilities including depth-of-center control (LCR mixing with divergence), multiple surround panner window, individual LFE channel level control.
- · Multiple direct outs per channel.
- · Optional level to tape fader control.
- · Assignable, bidirectional MIDI control of all parameters.
- · Cross patching allows substitution of channels between various banks.

The list of top engineers and producers who use the awardwinning Mackie Digital 8 . Bus is growing daily. For info on the D8B, new UFX and Optical • 8 cards, 3rd-party plug-ins and how D8B owners can get their free OS upgrade, visit www.mackie.com or call your local DBB dealer.













Antares' Auto-Tune for the D8B uses advanced DSP algorithms to detect the incoming pitch of a voice or solo instrument as it's being tracked and instantly pitch-correct it without introducing distortion or artifacts. Fully automatable.

Massenburg Parametric EQ. MDW 2x2 High-Resolution Parametric Equalizer plug-in from Grammy-winning engineer/ producer George Massenburg. Mono/stereo EQ at 96kHz sample rate for unprecedented clarity and high frequency smoothness.

Drawmer offers two dynamics packages for the D8B: ADXIOO includes their industry standard frequency conscious gating, plus compression and limiting; ADX200 adds variable "Peak Punch" and further Drawmer innovations.

IVL Technologies' VocalStudio provides real time vocal doubling, multi-part harmonies and pitch correction in an easy-touse interface. A free demo is built-into the Digital 8 • Bus. Just add a second MFX card to own this innovative plug-in from a world leader in vocal processing.

TC Electronic Reverb (bundled with the D8B UFX card) provides Reverb I and Reverb 2 algorithms from the renowned TC Electronic M2000 Studio Effects Processor. TC FX upgrade package contains an expanded set of M2000 reverbs plus Delay, Chorus, and Pitch. TC 2000 adds the TC M2000's Reverb 3,





Normally we don't name competitors in our ads. But in this case, Mix Magazine published the other nominees for the 1999 TEC Award for Outstanding Technical Achievement in Small Format Consoles: Allen & Heath's GS-3000, Digidesign's ProControl, Panasonic's WR-DA7, Spirit's Digital 328 and Yamaha's 01V. Thanks to all who helped us win this prestigious award.





Aphex Thermionics™
Model 1100

Discrete Class A Tube Mic Preamp with 24 Bit 96kHz A/D

This superbly crafted new breed of advanced tube microphone preamplifier reaches far beyond mere technical excellence to deliver sound that is uniquely involving, compelling, and real. Our incredible new 2 channel Model 1100 gives you up to 20dB more headroom than conventional preamps, allowing you to record hotter tracks with the highest possible digital resolution. This unprecedented amount of headroom, combined with an EIN of -135dB, allows you to take more gain without the pain of overload distortion or noise.

#### MORE GAIN-NO PAIN

To achieve this amazing performance, we developed new proprietary circuitry - here's a taste...

- . Discrete Class A Bipolar PNP Solid State Front End
- . Second Stage Reflected Plate Amplifier™ Tube Circuit
- Sweepable Low Frequency Cancellation Filter (LoCaF™)
- MicLim<sup>™</sup> limiter on the microphone itself makes the 1100 virtually crash proof
- Drift Stabilized<sup>™</sup> A/D Circuitry eliminates the need for high pass filtering in the digital domain
- Third Stage Reflected Plate Amplifier Tube Circuit Discrete Class A Impedance Balanced Output Stage

#### MORE GAIN-NO PAIN

Compare this to any other mic preamp in the world - you'll quickly appreciate the benefits of 'More Gain with No Pain'.

For more information visit our web site or contact us for an in depth brochure.



Improving the way the world sounds<sup>™</sup>

11068 Randall Street, Sun Valley, CA 91352 U.S.A. 818-767-2929 • Fax: 818-767-2641 • http://www.aphex.com

Aphex, Aphex Thermionics, Reflected Plate Amplifier, LoCaF, MicLim and Drift Stabilized A/D Circuitry are registered trademarks of Aphex Systems.