# the TAPE PRICE 1/6 April 1962 Vol. 4 No. 3 REGORDER

INCORPORATING "SOUND AND CINE"



### IN THIS NUMBER -

Frequency and Wavelength in Tape Recording

Details of New Products The Calibration and Use of Test Tapes

Sound and Cine These Dealers offer Good Service Tapo

Tape Recorder Workbench

Our Readers' Write

Tape Recorder Service Equipment Reviewed Audio Festival Details

News from the World of Tape

www.americanradiohistory.com

# Why pay eighty-one guineas?

Yes, indeed, you may well ask "Why do people continue to pay 81 guineas for a Ferrograph when they can buy a Tape Recorder for less than half this price?" We venture to suggest that those who choose the Ferrograph do so for several sound reasons. Firstly, there are those who have learned from past —and perhaps bitter—experience that low price invariably means a low standard of performance.

How can it be otherwise when price is the manufacturer's main objective?

Then there are those who take pride in the ownership of a product

that has achieved a world wide reputation for its excellence
—that stands alone for its outstanding performance.

And finally there are those—and this may apply to the majority—who take the trouble to assess the claims and counter-claims of competitive makes in their quest for the truth. To these we say that at no time have we ever indulged in extravagant claims for the Ferrograph.

Instead we have always preferred to state the simple facts and let the instrument speak for itself. And here let us pay a grateful tribute to Ferrograph users who are always so ready to praise our Tape Recorder and demonstrate it to their friends.

Let it be sufficient for us to say that among regular users of the Ferrograph are Broadcasting and Television organisations, H.M. Services, leading personalities in the world of music and drama, educational authorities, explorers and news commentators, and record manufacturing companies. Surely no higher tribute can be paid to Ferrograph quality than the recognition that with so many the final choice depends, not upon price, but upon the more lasting qualities of performance and reputation.



INTERNATIONAL AUDIO FESTIVAL ROOM 247, BOOTH 61

### Series 4A

For conventional Monaural Recording and Playback.

Model 4A/N (3¾/7½ i.p.s.) 81 GNS

Model 4A/H (7½/15 i.p.s.) 86 GNS

### Series 45

As above but in addition fitted with stereo head to permit play-back of pre-recorded stereo tapes through external hi-fi amplifiers and loudspeakers.

Model 4S/N (3<sup>3</sup>/7<sup>1</sup>/<sub>2</sub> i.p.s.) 88 GNS

Model 45/H (7½/15 i.p.s.) 93 GNS

### Series 420

For Monaural and Stereo recording and playback, with monitoring, re-recording from one track to the other, introduction of echo effects and many other advanced features. Requires power amplifiers and external loudspeakers.

110 GNS

Three Independent Motors · Synchronous Capstan Motor · Recording Level Meter · Brief Stop · Interchangeable Plug-in-Heads Switched Speed Changewith Compensated Correction Network · Separate Tone Controls · High Fidelity 2½ Watts Output Stage · Uses 8½" Tape Spools · Gear Driven Turns Counter · Automatic Switch cuts Motors at end of Spool · Endless Loop Cassette (Optional Extra)

# The Incomparable Ferrograph

### THE FERROGRAPH COMPANY LTD.

84, BLACKFRIARS ROAD, LONDON, S.E.I Telephone: WATerloo !981

DON'T BUY A TAPE RECORDER!!!

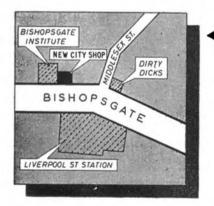
At least not before carefully considering whom to purchase it from. What can we offer you that makes us so confident you will without the slightest hesitation purchase a tape recorder from one of our Showrooms? As Britain's leading Tape recorder specialists we offer you our exclusive and unique TWO YEARS FREE SERVICING GUARANTEE which ensures that every new tape recorder over £35 purchased from us is serviced absolutely FREE for two whole years. You cannot obtain this unique Guarantee anywhere else and the amazing thing is that you do not have to pay a penny extra for it! Why buy elsewhere when you can obtain a Guarantee which ensures two whole years of worry-free, trouble-free and above all cost-free servicing. Our enthusiastic and experienced Staff will be happy to assist you select from our wonderful range a recorder and accessories to suit your individual requirements and pocket. All equipment available on our easy no fuss Hire Purchase Terms over 9-24 months.



### SPECIALISTS IN

FERROGRAPH, VORTEXION, BRENELL, REFLECTOGRAPH, GRUNDIG, REPS, AMPEX, SONY, OPTOCORD, ETC. ETC.

- OVER 250 NEW & LOW-PRICED S/HAND RECORDERS ON DISPLAY \*
- ★ GENEROUS PART EXCHANGES ★ CASH & HP TERMS OVER 9-24 MTHS ★
- **★ HOME DEMONSTRATIONS ★ FREE DELIVERY ★ FREE PAMPHLETS etc ★**




### SHOWROOMS

CITY 228 BISHOPSGATE, E.C.2 (Opposite Liverpool Street Station) BIS 2609 Open Mon.-Fri. 9 a.m.-6 p.m. Closed Sat. Open Sun. 9 a.m.-2.30 p.m.

STRATFORD 2 MARYLAND STATION, E.15 (adj. Maryland Station) (E. Ham and Stratford open all day Saturday) MAR 5879

EAST HAM 205 HIGH ST. NTH., E.6 (opp. E. Ham Station) GRA 6543

CITY & ESSEX TAPE RECORDER CENTRES



#### TAPE AMPLIFIER UNITS Models TA-IM and TA-IS

The monophonic version (TA-IM) can be modified to the stereo version (TA-IS) by modification kit (TA-IC). Special features include the provision of a bias level control; easy-to-read thermometer-type recording level indicators; large printed circuit boards. Both models have

TA-IM £18.2.6 TA-IS £23.6.0 TA-IC £6.10.0



TRUVOX TD-I Mk. 6 TAPE DECK. Some of the facilities of this Mono/Stereo Tape Deck are: record; playback; fast-forward; fast reverse: dual braking; two

TRUVOX Mk 6 tracks, side by side. £29.15.0 With TA-IS £52.1.0 With TA-IM £46.17.6 With TA-IS £52.1.0



COLLARO "STUDIO" TAPE DECK. Operating speeds: I in., 31 in. and 71 in. p.s. Wow and flutter not greater than 0.15% at 7½ in. p.s. £17.10.0

7½ in. p.s. £17.10.0 4.0 With TA-IM £30.10.0 STUDIO

"MOHICAN" GENERAL COVERAGE RECEIVER Model GC-IU. Fully transistorised. 4 piezo-electric transfilters. To overcome the problems of alignment, etc. the R.F. "front end" is supplied as a pre-assembled and prealigned unit.

GOLDRING-LENCO TRANSCRIPTION RECORD PLAYER Model G.L.58. with the G.60 pick-up arm, it has infinitely variable speed adjustment between 331 and 80 r.p.m. and four fixed speeds. 31 lb. turntable to reduce rumble, "wow" and "flutter".

€20.12.2



AUDIO SIGNAL GEN-ERATOR Model AG-9U. Delivers up to 10 volts pure sine-wave (less than 0.1% distortion, 20 c/s to 20 kc/s). Decade switch-selected frequencies from 10 to 100,000 c/s. Internal 600 Ohm N/I load, or external.

SUGDEN MOTOR UNIT "CONNOIS-SEUR". Heavy duty motor operating at 331 and 45 r.p.m. Very heavy 12 in. turntable.



### TO ALL MUSIC LOVERS AND HI-FI ENTHUSIASTS

Our wide range does not permit adequate coverage of all models. A FREE CATALOGUE and full specifications of any particular model will be gladly sent on request, without obligation on your part.

### 'COTSWOLD' SPEAKER SYSTEM

This is an acoustically designed enclosure 26" x 23" x 14" housing a 12" bass speaker with 2" speech coil. elliptical middle speaker, and a pressure unit to cover the full frequency range of 30-20,000 c/s. Capable of doing justice to the finest programme source, its polar distribution makes it ideal for really Hi-Fi Stereo Delivered complete with speakers, cross-over unit, level control, Tygan grille cloth, etc. All parts precut and drilled for easy assembly and left "in the white" veneered for finish to personal taste.
Assembled weight 61 lb. ... ... £21,19.0 ... £21.19.0

HI-FI FM TUNER Model FM-4U

For your convenience, this model is available as

FMT-4U (£3.5.0 inc. P.T.), with IF output of 10.7 Mc/s and the Amplifier Unit, Model FMA-4U

Built-in power supply; 7 valves

Total

... £14.16.0

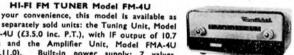


THE MALVERN'

'MALVERN' EQUIPMENT CARINET A NEW AND ATTRACTIVE CABINET in

modern style designed to house all your Hi-Fi equipment (including tape deck and full-sized transcription record player). The cabinet parts are veneered and pre-drilled, with edging in Panoplex plastic strip, for ease of finishing. Complete with everything you need for assembly, including screws, hinges and even a padsaw! Left "in the white" for finishing to choice.

Size 391 × 32 × 211 in. ... ... £17.18.6





HI-FI STEREO 6-WATT AMPLIFIER Model S-33. Attractively styled, completely self-contained. Printed circuit makes it easy to build. Only 0.3% distortion at 21 W/chal. 20 dB N.F.B.; sensitivity 200 mV. U/I output, ganged controls £12.8.6

HI-FI STEREO 16 WATT AMPLIFIER Model S-88. Within its power rating, this is the finest stereo amplifier available, regardless of price, 200 mV, basic sensitivity (4 mV. available, 7/6 extra); ganged controls. U/L push-pull output. 0-1% distn. at 6 W/chal. £26.12.6





"Private" switch. Sapele-mahogany XIR-IU £4.3.0

TRANSISTOR INTERCOM, Models XI-IU & XIA-IU Designed for use in the business office or the home, the Master unit (XI-IU) can operate up to five Remote units (XIR-IU) which give instant service which give without warming-up delay. 9 volts battery operated, cabinets supplied assembled,





STEREO CONTROL UNIT Model USC-I

selection, accurately matched ganged controls to ±1 dB. Negative feedback rumble and variable low-pass filters. Printed circuit boards. Accepts inputs from most tape heads and any stereo or mono pick-up. £18.18.6

#### TRANSISTOR PORTABLE RADIO Model UXR-I

Presented in elegant real hide case with gold relief. Can be assembled in 4 to 6 Pre-aligned transformers, printed circuit and a 7 in. × 4 in. high-flux speaker. £14.18.6



4-wave TRANSISTORISED PORTABLE RADIO Model RSW-I

Using 7 latest type transistors and three diodes this highly sensitive set is specially designed for Short and Medium wavebands (200-550, 90-200, 18-50 and 11-18 m.). In leather case fitted with retractable whip aerial.



HEATHKIT ELECTRONIC WORK-SHOPS KIT, Model EW-I. This new kit will help your boy to understand electronics, by making at least 20 exciting experiments, including Transistor Radios, Intercom Sets, Burglar Alarm, Electric Eye, etc.

POWER AMPLIFIER 12-WATT Model MA-12. Single channel, ideal for stereo conversion. £10.19.6

HI-FI SPEAKER SYSTEM Model SSU-I. This kit is easily assembled. It contains twin speakers and balance control in its ducted port reflex cabinet. It is equally suitable for stereo or mono in average room. £1.1.0). Less legs £10.17.6



WHOLE RANGE OF PACKAGED DEALS (INCLUDING "CONNOIS-SEUR" TURNTABLES and DECCA ffss PICK-UP) NOW AVAILABLE TO SAVE YOU FURTHER MONEY.

ALL MODELS ARE ALSO AVAILABLE, WIRED AND TESTED. PRICES ON REQUEST. All prices include free delivery in U.K. Deferred terms available on orders over £10.

JUST POST THIS COUPON FOR FURTHER INFORMATION	
Without obligation please send me  FREE BRITISH HEATHKIT CATALOGUE  FULL DETAILS OF MODEL(S)	TICK
Kindly write below in BLOCK CAPITALS	
NAME	
ADDRESS	
	НТ2

SOME OTHER HEATHKIT MO	DELS	AVAILABLE
World's largest-selling VALVE VOLTMETER		Model V-7A £13.0.0
G/P OSCILLOSCOPE (5 in. Flat-face screen)		Model O-12U £36.10.0
"HAM" TRANSMITTER		Model DX-40U £32.10.0
VARIABLE FREQUENCY OSCILLATOR		Model VF-IU £11.2.0
TRANSISTOR RADIO for the youngsters		Model UJR-I £2.16.6
RESISTANCE/CAPACITANCE BRIDGE		Model C-3U £8.6.6
AUDIO VALVE MILLIVOLTMETER		Model AV-3U £13.18.6
AUDIO WATTMETER		Model AW-IU £14.14.0

DAYSTROM LTD., DEPT. HT.2 GLOUCESTER, ENGLAND

A member of the Daystrom Group, manufacturers of

THE LARGEST-SELLING ELECTRONIC KITS IN THE WORLD

# You are invited to STEREO FORTNIGHT at TeleTape of Marble Arch

24th APRIL - 5th MAY

### LONDON'S MOST EXCITING AUDIO CENTRE

To coincide with the 1962 Audio Fair, TeleTape are staging a special Stereo Fortnight at their Marble Arch show-rooms. This advertisement is your free invitation to see – and hear – this unusual show.

Here's what Stereo Fortnight offers you:

- \*A unique stereo tape demonstration (continuous performance) including fantastic 'headphone stereo'.
- \* A chance to win £100 of tape records of your own choice (mono or stereo) in the TeleTape Stereo Competition.
- \* A free copy of the comprehensive TeleTape catalogue of pre-recorded tapes (all brands).
- \*A tape recorder and high fidelity exhibition, with all leading makes on display.

Be sure you visit TeleTape – Britain's largest tape record and recorder specialists – during Stereo Fortnight. The TeleTape showroom is at 33 Edgware Road, W.2 (two minutes from Marble Arch) and open six days a week and up to 8 p.m. on Fridays.

Admission is absolutely free.

FOR PRE-RECORDED TAPES AND TAPE RECORDERS visit TeleTape

LONDON'S MOST EXCITING AUDIO CENTRE



# AT TELETAPE NOW! The Sensational SONY 521

THE MOST VERSATILE HIGH-QUALITY TAPE RECORDER EVER OFFERED!



Look at these unique features:

- \* Mono or stereo recording and playback at the press of a button.
- \* 2-track or 4-track at the flick of a switch.
- \* 71 and 32 ips.
- \* Built-in stereo pre-amplifiers, stereo recording amplifiers and stereo playback monitor amplifiers.
- \* Built-in professional mixing facilities.
- \* Automatic cut-off switch at end of playing time.
- \* Advanced 'rim-drive' mechanism...no pulleys or belts to wear out.
- \* Separate channel recording indicator meters.
- \* Two built-in speakers.
- \* Push-button adjustment for characteristic (CCIR and NARTB).
- \* Supplied with two dynamic microphones.
- \* Price 124 gns. complete.

SONY Research makes the difference

# TeleTape

TELETAPE OF MARBLE ARCH. 33 EDGWARE ROAD, LONDON, W.2. TEL: PADDINGTON 2924

# EVERYTHING YOU'VE WANTED!

Here, for the real enthusiast, is a new tape recorder to make your dreams come true. Not only does its performance meet the most exacting standards; but it has also brilliant operational refinements which make it a delight to use. Please study some of the highlights of the specification below and then try a TK.40 for yourself. We are proud of it, and are sure you will be too.



### STAR FEATURES

Three tape speeds  $1\frac{7}{8}$ ,  $3\frac{3}{4}$ ,  $7\frac{1}{2}$  i.p.s.

Frequency response 60 to 10 Kc/s at 1½ i.p.s. 60 to 15 Kc/s at 3½ i.p.s. 60 to 18 Kc/s at 7½ i.p.s.

p.s. Four-tracks
p.s. Selected by positive
p.s. piano-type keys.

Wow/Flutter

 $\pm$  0.1% at  $7\frac{1}{2}$  i.p.s.  $\pm$  0.12% at  $3\frac{3}{4}$  i.p.s.  $\pm$  0.2% at  $1\frac{7}{8}$  i.p.s.

Signal to noise ratio Better than 50 db at  $7\frac{1}{2}$  i.p.s. Better than 45 db at  $3\frac{3}{4}$  and  $1\frac{7}{6}$  i.p.s.

Better than 45 db at 33 and 17 i.p.s.

This, unlike the conventional pad, is flexible and maintains even pressure over the whole surface of the head. It gives better H.F. response and minimises "drop-out" effects.

Multi-disc clutches
In addition to the normal slipping clutches the TK.40
embodies additional multi-disc clutches to remove
excessive tape strain. Using double-play tape you
can switch immediately from fast-forward to fast
rewind or vice versa without tape breakage or stretch.

Inching
Fast-forward and rewind are controlled by a slider
actuating a progressive clutch. Inching is thus
unusually easy and accurate. A lock position is also
provided.

Cine-socket
To connect magnetic heads from a cine projector to
the TK.40 to record sound films or play back from

Built-in tape cleaner Retractable, and press-button operated.

Indicator re-set
The digital indicator is
provided with a button for
immediate zero re-set.

Automatic stop At the end of the tape.

Remote control An adaptor is available.

Mixing facilities
For microphone/pickup
and microphone/diode.

Monitoring Through loudspeaker

Synchronous recordings Output for monitor amplifier provided.

Superimposition Push-button provided for adding effects or commentary to existing recordings at will.

GRUNDIG

Ask your Grundig Approved Dealer for a demonstration or write to us for an illustrated leaflet.

**TK40** 

75 GUINEAS

GRUNDIG (Great Britain) LIMITED NEWLANDS PARK, LONDON, S.E.26. (Electronics Division, Gas Purification & Chemical Company Ltd.)

G\$.301



See all makes. Dozens of different models, by all well-known makers. They are all at the Tape Recorder Centre—the country's leading specialists in tape recording. At the Tape Recorder Centre you can see all makes, hear all makes, compare all makes, on the spot. Experts are on hand with informed advice, based on the wealth of Tape Recorder Centre experience, to make sure you choose the model that is best suited for you (and for your pocket). You will find everything you need for tape recording, office dictation and hi-fi at the Tape Recorder Centre, plus excellent HP terms. Hear all makes, see all makes, at

**Philips** Elizabethan Grundig Ferrograph Stella Vortexion Brenell Ampex Tandberg etc



82 HIGH HOLBORN, LONDON, W.C.1. Telephone CHA 7401

# YES!YES!



# INTERNATIONAL

triumphant new Wyndsor recorder

There is so much one could say about the new vertical-operating 'INTERNATIONAL' that you should write to us for the colour leaflet to do it justice. Briefly:

Four tracks—two speeds  $(7\frac{1}{2}, 3\frac{3}{4})$ , fantastic performance, independent bass and treble controls, 8 in. round speaker (11,000 lines gauss) facing rear, recording level meter with horizontal scale, three inputs, three outputs, output for stereo, monitoring through speaker, switched straight through amplifier, red/green warning lights, tape position indicator, storage space for microphone and six spools, ribbon microphone with flexible column and stand, centrifugal locking nuts for spools, pause control (temporary or lock down).

75 gns. complete with ribbon microphone and flexible column 69 gns. without microphone



AT THE AUDIO FAIR STAND NO. 32 DEMONSTRATION ROOM 261

AT THE AUDIO DEMONSTRATIVE AUDIO DE DESTRATIVE AUDIO DE DEMONSTRATIVE AUDIO DE DESTRATIVE AUDIO DE DESTRATI



### A PROGRAMME

Make the most of your tape recorder and your tape recordings. Whatever the type of programme you most enjoy you'll immediately recognise the consistent, uniform quality that you get from AUDIOTAPE . . .



### WORTH RECORDING

the extra crispness at the top and the extra depth of bass – without the loss of the essential middle tones that often prove so elusive.

AUDIOTAPE has only one standard of quality – the finest obtainable –



### IS WORTH THE

backed by more than ten years' experience in magnetic tape manufacture and more than two decades of practical experience in the art of sound recording.

You cannot buy a better tape than AUDIOTAPE – it speaks for itself.



### BEST OF TAPES

Available in 5 different types with a base material and reel footage to suit every requirement. All 5" and 7" reels of AUDIOTAPE are supplied on the exclusive C-Slot Reel – the fastest threading tape reel ever developed.



### AND THE BEST OF TAPES IS

audiotape

... on the sensational C-SLOT REELI



Manufactured by

AUDIO DEVICES Inc., New York, N.Y.

Concessionaires to the United Kingdom

LEE PRODUCTS (G.B.) LIMITED

10-18 Clifton Street, London, E.C.2.

Telephone: BIShopsgate 6711 (all lines) Telegrams: Leprod, London




### the truest sound

For sound reproduction as it should be—as close as possible to the original—make Shure microphones your unvarying choice. They are the finest for every purpose, years ahead of others in the technical excellence of their design and performance, the most comprehensive range obtainable anywhere.

Model 545 'Unidyne III' for public address, tape recording, communications and similar applications requiring compactness with maximum operating efficiency.

Model 420 'Commando' can be used indoors or outdoors, for all general-purpose applications. Quality performance at moderate cost. Model 540S 'Sonodyne II' This versatile new microphone features variable frequency response, allowing the user to tailor the microphone to the application.

Model 55SW 'Unidyne' The most widely used microphone in the world, specified by leading sound engineers and requested by celebrities.



Model 420 'Commando'

The new Shure microphone catalogue is available on application to the address below

SHURE ELECTRONICS LIMITED 84 Blackfriars Road · London SE1 Telephone: WATerloo 6361

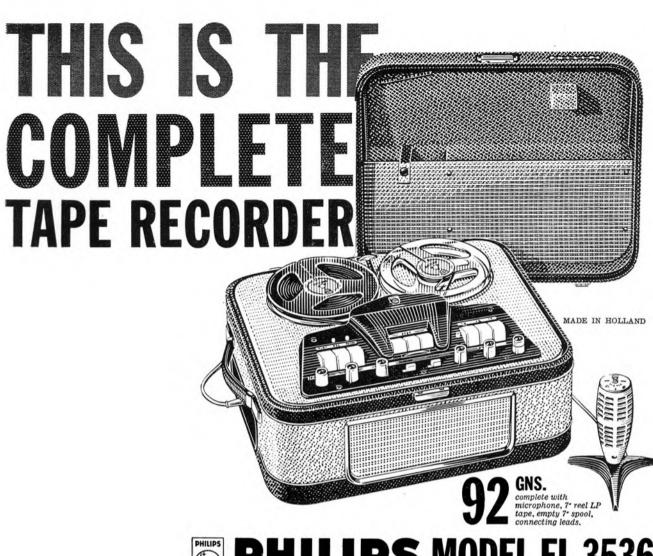






If you've seen "Ben Hur" or "The Guns of Navarone" you'll know what we mean. Both these outstanding films were recorded on Zonastripe—a fact worth remembering when you are buying tape and want to buy the best. Zonatapes are supplied in handsome case bound library containers and are obtainable from most high class radio, music and photographic shops.

ZONAL FILM (MAGNETIC COATINGS) LTD., THE TOWER, HAMMERSMITH BROADWAY, LONDON, W.6 . TEL: RIVERSIDE 8741



# PHILIPS MODEL EL 3536

Philips De Luxe Tape Recorder, Model EL 3536, is an instrument for the true enthusiast. It makes available—in one superbly designed machine—every worth-while development in the art of tape recording, including stereo recording and playback. Look at these features: four-track mono recording/playback at three speeds for up to 16 hours' recording on one 7" reel of DP tape; four-track stereo; magic-eye modulation indicator; automatic tape stop; coupled stereo gain controls; wide frequency response and high fidelity reproduction, plus many more.

### Philips tape makes every recorder sound better than ever.



Model EL 3536—the top recorder in the top tape recorder range—can be seen and heard at THE AUDIO FESTIVAL, Hotel Russell, April 26-29—STAND 46 and Demonstration Room 342.

PHILIPS ELECTRICAL LTD · ELECTRO ACOUSTICS DIV · CENTURY HOUSE · SHAFTESBURY AVE · LONDON WC2

(PR4006)

# EMITAPE captures all the right effects


You can still hear the rumble-hiss-whine of a London tram in Covent Garden—it's just one of the 60,000 effects on Emitape at Stagesound, Britain's largest independent effects library. But, if Stagesound keep their tabs on the past, they've also got more than half an ear on the present with a satellite's bleep to match the croak of a klaxon.

All these miles of Emitape at Stagesound keep ITV, commercial radio and film studios well supplied with any effects they may want. Incidentally, Stagesound also supply most of London's West End theatres with alarums, excursions and noises off.

There simply must not be any mistakes in this business. That's why Stagesound always use Emitape—the world's finest magnetic recording tape.



E.M.I. TAPE LIMITED, Hayes, Middlesex.



# the TAPE RECORDER

Editor	MILES HENSLOW
Advertising Editor	Julian Berrisford
News Editor	Alan Lovell
Editorial Offices 9	9 Mortimer Street, London, W.1
Telephone	MUSeum 3967 to 3969





### **EDITORIAL**

MEMBER OF THE

WITH the 1962 Audio Show close at hand, many readers who have been debating the purchase of a tape recorder are, we know, waiting a few weeks longer in order to make sure that they miss nothing. On this score they may be wise, because it is at large gatherings such as this annual event that one meets many people, picks up many odd bits of information, and often finds the right person to provide just the right answers to questions at the right moment. This, indeed, is one of the least appreciated of the many advantages of the show, and one which can often be the most useful.

There will probably not be a spectacular number of new recorders at the show: if there are more than half a dozen from the English manufacturers we shall be surprised. What is to come from overseas will in all probability not be publicised before the doors open—so we may find more new types than we expect from the Continent and from Japan. However, this apparent "decline" in the quantity of new types and models indicates a healthy trend, and not (as might easily be thought) a falling off of interest. The tape recorder industry went through a very unhealthy period fairly recently, which resulted from too much enthusiasm—and not a little greed—on the part of too many people who did not care nearly enough about the quality of what they manufactured. Anything, it seemed, would pass for a tape recorder if it had 2 spools, 3 speeds and a reasonably attractive case and price. Many people fell for these products; and, fortunately, their makers soon fell out of the running.

Fewer tape recorders there may well be this year, but better tape recorders there most certainly will be. As the market has narrowed itself down, so are the products improving. Therefore, the visitors to this year's London Audio Festival who come with "tape" as their primary interest, are certain to benefit from their period of deliberation. While they have been waiting, the goods they have been thinking about have been improving!

A word of advice to these potential buyers may not be out of place. We suggest that they make a point of hearing "sound from tape" at its very best. We recommend a visit to the demonstration rooms where the most expensive professional equipment can be seen and heard—E.M.I. for example. Even though the apparatus is astronomically high in price—and completely out of reach, even if the space were available to house it!—the results that can be heard from it are a most valuable yard-stick when making any future comparison. They make it possible for the novice to keep his feet on the ground when making up his mind about his own modest purchase at a later date. After hearing the best, he will not fool himself or be fooled (or even unintentionally deceived) by the often ambitious claims made for very ordinary, good, domestic equipment. Such

APRIL	•	-	-	-	-	-	-	•	•	-		•	-	- 1962
VOL. 4	-	-	-	-			-		-	-		-	-	No. 3

CON	TENTS '				
					Page
Audio Festival Details					104
News from the World of	Tape				105
News and Pictures from th					106
Frequency and Wavelength	in Tape	Rec	ording		
By Graham Balmain					109
These Dealers Offer Good	Service				113
Sound and Cine					
By Richard Golding	***				114
Tape Recorder Service					
The Motek K10 Deck					
By H. W. Hellyer		***			117
Tape Recorder Workbench	(No. 33)				
By A. Bartlett Still					121
The Calibration and Use of	Test Ta	pes (	Part 2)		
By A. Tutchings					123
Our Readers Write					127
Details of New Products					129
Equipment Reviewed					131
Classified Advertisements				***	136
Advertisers' Index		•••	***		138

an experience may, at first impact, be rather shattering—because tape reproduction at its very best will equal (if not surpass) the very best that can be heard, via good equipment, from good B.B.C. broadcasts. But this experience should also be a good leveller. The average tape recorder enthusiast does not expect to pay more than about £60 to £70 for his instrument: what he will hear, if he follows the above advice, would cost him at least ten times that amount of money. But the attractive claims so often made for "average" tape recorders really do suggest that their performance should equal or surpass the best.

No one—or at least very few enthusiasts—would consider this professional equipment a worthwhile outlay for normal domestic requirements, and most of us will be content with a good, average machine that works well and reliably. Accepting that fact, and having the yardstick of the best in mind, it is commonsense to make the next step a genuine trial and hearing of the machine that is selected. First, hear it without any extras—listen to it replaying an "on-the-spot" recording through its own speaker. Next, listen to it replaying a good, commercially recorded tape of music, such as might well be bought in the future for home entertainment. Only then listen to it playing good tapes through expensive external speakers. In other words, hear it first as it will probably sound in the home, as unpacked and used. Then hear it with the frills that it may one day be possible to add to it.

There have been far to many tape recorders sold by a reversal of this procedure. Such sales methods invite disappointment. Beware of them. And so, to close on a note that we have already sounded, make use of the forthcoming Audio show in two ways: first, see all that there is to attract; second, use the very valuable opportunity that it offers for comparisons of many different kinds.

### -COVER PICTURE-

WE are indebted to the Telefunken Company for our cover picture this month. The idea which lay behind it was triggered off by a Berlin skin diver when diving in the Mediterranean. He was so fascinated by all the sounds that he heard under water—from surf to thudding motor boat engines—that he decided to try to record sounds in the Berlin Aquarium on his return. His collection of tape recordings now include many fish noises—even their munching of food! And here, for all we know, the fishy group may be criticising the design of the special microphone used for recording their bubbles, etc.

# AUDIO FESTIVAL DETAILS

ONCE again, the London Audio Festival and Fair is being held at the Russell Hotel, Russell Square, London, W.C.1, from April 26th to 29th. It will be open to the general public from 4 p.m. to 9 p.m. on Thursday 26th and 11 a.m. to 9 p.m. on Friday and Saturday. On Sunday, the 29th, the Festival opens at 11 a.m. and closes at 8 p.m.

Recording enthusiasts will find plenty to interest them including new machines from Sony, Ferrograph, Fi-Cord, Tandberg, Kolster Brand, Truvox, Telefunken, Bang and Olufsen, Grundig, Philips, Stella, Wyndsor, Simon and Cossor. Also of interest will be an entirely new deck—the Planet U.1 which uses a Papst Hysteresis Motor and Miniflux heads. Some of the above-mentioned machines have been available for a few months, others will be completely new.

Tickets are available on request, for any day from the organiser, C. Rex Hassan, 42 Manchester Street, London, W.I. Stamped addressed envelopes are required.

Due to the early dates we go to press, only a few manufacturers have sent in details of the equipment to be demonstrated. However, three interesting machines to look for are pictured below.



PLANET U1
TAPE DECK



BANG AND OLUFSEN BELCANTO RECORDER



SONY MODEL 521 RECORDER

LIST OF EXHIBITORS								
Name			1	Booth	Dem			
Acoustical Manufacturing C	o. Ltd.			No. 31	No. 147			
A.K.G Ampex (Gt. Britain) Ltd.				69	321			
Ampex (Gt. Britain) Ltd.				1	254			
Armstrong Wireless & Telev	ision C	o. Ltd.	•••	9	359 355			
Aveley Electric Ltd BASF				36	312			
Braun Electric International	S.A.			OX	319			
Brenell Engineering Co. Ltd Chapman (Ultrasonics) Ltd.				70 17	259 347			
Collel Ltd			•••	48	320			
	anada,	Inc.		12	161			
Clarke & Smith Manufactur	ing Co	. Ltd.		7	211			
Cosmocord Ltd The Decca Record Co. Ltd.				64 68	302 212			
Danham & Marlay I td				40	118			
Elmain & Moriey Ltd. Elstone Electronics Ltd. Elstone Electronics Ltd. A. C. Farnell Ltd Fi-Cord Ltd The Ferrograph Co. Ltd. Garrard Eng. & Manufactur				54	354			
Elstone Electronics Ltd.				24	255			
Fi-Cord Ltd				23 71	311			
The Ferrograph Co. Ltd.				61	247			
Garrard Eng. & Manufactur	ing Co	. Ltd.		37	248			
den. Graniophone Fublicati	DIIS LIC	1.	• • • •	-	122			
Gevaert Photo-Production N Goldring Manufacturing Co.	Ltd.			60 53	122 215			
Goldring Manufacturing Co Goodmans Industries Ltd. Grampian Reproducers Ltd. Grundig (Gt. Britain) Ltd. Hanover Press Ltd.				14	317			
Grampian Reproducers Ltd.				59	252			
Grundig (Gt. Britain) Ltd.			• • • •	8	115			
Hanover Press Ltd Hansom Books Ltd Highgate Acoustics Illiffe Electrical Publications			•••	_	_			
Highgate Acoustics				55	314			
Illiffe Electrical Publications	Ltd.			_	_			
K.E.F. Electronics Ltd. H. J. Leak & Co. Ltd. Leevers-Rich Equipment Ltd				20	214			
Leevers-Rich Fouinment Ltd.	1			22	113 313			
Long Playing Record Librar	y Ltd.			_	_			
Lustraphone Ltd Lowther Manufacturing Co.				6	149			
Lowther Manufacturing Co. Minnesota Mining & Manufa	Ltd.	I	···	34 49	237 120			
M.S.S. Recording Co. Ltd.	acturin;	g Co. L	tu.	35	120			
Mullard Ltd				10	111			
Mullard Ltd Miles Henslow Publications Metro-Sound Manufacturing	Ltd.	:::		67	110			
Odhams Press Ltd	g Co. L		•••	72 21	112			
Pamphonic Reproducers Ltd	····			15	_			
Pamphonic Reproducers Ltd Parman Electronics Ltd. Philips Electrical Ltd.				11	352			
Philips Electrical Ltd. Picture Story Publications L	.;;			46	342			
Planet Projects I td	ta.			41 OY	233			
Planet Projects Ltd Pye Ltd Reslosound Rola Celestion Ltd Radford Electronics Ltd. Record Housing				30	234			
Reslosound				18	_			
Rola Celestion Ltd				58	348 121			
Record Housing				63	213			
December Decises I 44				56	114			
Reflectograph Tape Recorde				16	152			
Rogers Developments (Elect Robuk Electrical Industries	ronics)			2 52	202 315			
Simon Equipment Ltd.				65	220			
Saga Records Ltd				57	159			
Shure Electronics Ltd.				43	361			
S.M.E. Ltd		•••	•••	66 26	218			
Soundcraft Magnetics Ltd. Standard Telephones & Cab A. R. Sugden & Co. (Engine	les Ltd			50	210			
	ers) Lt	d.		47	304			
Tannoy Products Ltd.				39 74	204 117			
Tellux Ltd Teppaz S.A				45	222			
Truvox Ltd				44	336			
Vitavox Ltd				25	337			
Vitavox Ltd Vortexion Ltd Waverley Records (Geo. Jeff	I +			73	144 221			
, (000. 001.	rey) Lt	u.		51 62	242			
Welmec Corp. Ltd Wharfedale Wireless Works	Ltd.			38	334			
Wyndsor Recording Co. Ltd Whiteley Electrical Radio Co				32	261			
Wniteley Electrical Radio Co	Ltd.		•••	33 42	322 236			
Zonal Film (Magnetic Coation	-		•••					
Exhibitors listed with no Book	th no. o	r Deme	onstra	tion Room	have			

Exhibitors listed with no Booth no. or Demonstration Room have Offices only.

## NEWS FROM THE WORLD OF TAPE

Recorded Books on Tape



THE Berlin Audio Book Library for blind civilians and exservicemen has opened a new studio. The studio is furnished with the most modern equipment installed in an Audio Book Library for the blind in the Federal German Republic and West Berlin.

Nowadays tape recorder technique is proving more and more a blessing for the blind and revolutionising their daily life. At one time radio was often the only recreation for many blind—particularly those who lost their sight late in life. Today tape recorders are increasing the possibilities for recreation and the blind are able to suit their leisure hours more and more to their wishes.

Over 700 books—novels, histories, scientific essays and books etc.—are listed in the collection of the Berlin Audio Book Library. These books have been read by radio announcers and actors and recorded on tape, copied several times, sent for exchange to other libraries, and loaned to blind. At home, the blind hear the literature from the tape: "The Buddenbrooks" by Thomas Mann, for example, which lasts about 19 hours, Margaret Mitchell's best seller "Gone with the Wind", which takes 44 hours to hear or Hemingway's book "The Old Man and the Sea", which is heard in two hours.

On entering the recording room, it seems as though one is standing in a modern broadcasting studio. Walls, ceiling and floors have been fitted with noise-absorbant plates. The speaker has about the same technical aids at his disposal as his counterpart in the studio of a broadcasting station. In the sound engineer's room there were installed a modern broadcasting studio control desk, two Telefunken studio tape recorders "Magnetophon M5", which are used by the majority of German broadcasting corporations, nine small studio equipments "Magnetophon 24", which are used to copy the recordings, and a record player.

In this way the blind are also able to enjoy the world of literature and philosophy, and do not feel so left out of everything.

### Tape in Space

THE historic flight on February 20, 1962 of Col. Glenn in the Mercury Space capsule featured a unique form of tape detected by sensitive pickups taped to his body, the on-board the capsule during the flight, obtaining detailed information for post-flight analysis.

No radio frequency is involved in the on-board recording. One channel of voice communication from the astronaut and up to 6 channels of multiplexed analogue data from appropriate record amplifiers are recorded. In addition to the astronaut's voice commentary and physiological phenomena which are detected by sensitive pickups taped to his body, the on-board tape records environmental conditions such as temperatures, pressures, acceleration and shock. On two separate tracks pulse

duration modulation records the sequence of events and performance of the space craft.

The reel-to-reel tape recorder used measures  $11 \times 13 \times 3\frac{5}{3}$  in. and weighs only 12 lbs. fully loaded with tape. It operates at  $1\frac{7}{8}$  i/s, recording a maximum of 3 Kc/s. The capsule recorder's two stacked  $10\frac{1}{2}$  in. reels hold, 3,600 ft. of a special "heavy duty" instrumentation tape developed by the 3M Company. This tape, "Scotch" No. 499 Instrumentation Tape, has a long-wearing coating designed to minimize oxide rub-off, reduce build-up of electro-static charges and resist high temperatures. The tape was specified by Consolidated Electrodynamics Corporation (CEC), makers of the special recorder, to ensure optimum performance. On its thin (.92 mil) polyester backing, the  $\frac{1}{2}$  in. wide tape provides nearly  $6\frac{1}{2}$  hours of continuous recording.

Information of great research and development value was gained through similar recordings of previous flights. On January 31st, 1961, when Project Mercury's Chimpanzee-carrying capsule was launched, unexpected thrust from the Redstone booster and the escape rocket of the abort system raised the launching missile's velocity to 5,000 m.p.h.—1,000 m.p.h. faster than anticipated. During this flight, chimpanzee "Ham's" reactions were continuously recorded.

When this capsule was fished from the ocean 2 hours after launching, water had seeped into the tape recorder resulting in



a dramatic test of the tape's heavy duty binder. Despite the excessive acceleration pressures and a prolonged soaking in corrosive salt sea water, the tape retained its construction and played back with full fidelity to provide the only continuous record of the flight from 2 minutes before take-off to touch-down.

Recorders in the five previously recovered Mercury capsules were all found to be in excellent condition with taped records intact. The on-board recording obtained during Commander Alan Shepard's historic sub-orbital trip on May 5th, 1961, contained every phase of the flight from start to finish, providing invaluable background data for Col. Glenn's recent successful space flight. Shepard's voice came through much clearer on the onboard tape than on the recordings made by the ground stations and an on-board recording is the only guarantee of a continuous recording, since part of the signal on a ground recording can be lost as the craft goes through the ionization blackout stage.

# **NEWS AND PICTURES** FROM THE CLUBS



Visitors to tape recording clubs always receive a warm welcome. This was the case when Mr. R. Judd, Chairman of the Tanganyika Tape Recording Club recently visited the South Devon Tape Club and met the Chairman Mr. Gordon Furneaux.

THE meeting of Rugby Amateur Tape Recording Society (presided over by Mr. J. O. Bannister) was this time given to synchronisation of sound with film. Mr. T. P. C. Davis brought along his equipment to do the demonstration with and in conjunction with the Society's Tape Recorder coupled with a Stroboscope. Mr. Davis showed the film he had taken at the last meeting so that the members present had the pleasure of seeing themselves on film. Mr. A. Lovett was the first "Volunteer" to undertake putting a running commentary to the film. After this the Quiz was played-this being provided by Mr. G. Dawson-and the winner once again was Mr. B. Pick. An interval followed after which more film was shown and this time Mr. Dawson provided a commentary.

Much regret was expressed by all present at the news of the secretary-Mr. M. Brown's return to hospital-but all gave best wishes for his speedy return to health.

Details of future meetings are available from M. Brown, 219 Clifton Road, Rugby.

A<sup>T</sup> their latest meeting, members of the Cotswold Tape Recording Society (Cheltenham) heard a lecture by T. Bolt on "Tape Copying and its Implications". To illustrate his lecture, Mr. Bolt brought along his own tape-copying equipment, consisting of a Ferrograph 4A/N recorder, a Collaro Studio deck connected to a pre-amplifier to provide initial amplification and equalisation, and thence into a power amplifier and loudspeaker for monitoring, and into the recorder for copying.

Mr. Bolt pointed out that an advantage of a copying system is that unwanted items can be omitted from the copy-being retained on the master if desired-and editing is possible, whereby the order of recorded items can be changed. Without a second replay system, this can only be done by the physical cutting of the original tape, which is expensive and also destroys the original master tape.

The great disadvantage arises from the fact that losses, especially of the higher frequencies, are bound to arise in copying. To some extent this can be minimised by use of a preamplifier which carries tone-controls. Mr. Bolt had prepared two demonstration tapes: one the original recording, and the other a first copy. These were played in rough synchronisation, switching from one to the other without revealing which was the original.

Members were then asked to indicate the original. Most of them did so correctly; but the fact that some were wrong and others were in doubt did show that a first copy of an original can be extremely close in quality to the former.

Other demonstration tapes showed the effects of repeated copying, which is less disastrous on speech than music, and of various faults in copying, such as under- and over-recording. hum loops and the like.

The meeting terminated with a demonstration by Eric Jones of a transistorised audio oscillator of his own design and make. This gives a single frequency of approximately 3.5 Kc/s, and is intended for use when choosing a recorder. The "works" are carried in the pocket; a jack plug is connected to the recorder being examined, which is switched to record and the tone put on the tape. An immediate playback indicates the wow and flutter standard of the machine far more accurately than any musical recording, and particularly more than any demonstration tape which may be used to demonstrate, and which may have been specially made on a professional machine. This fascinating gadget seems likely to worry many a local dealer; and will certainly be in great demand!

Further details can be obtained from D. Turner, Cave Cottage, Oakridge Lynch, Stroud, Glos.

ELEVEN members of the Whitstable and District Tape Recording Club accepted an invitation from the Maidstone Society to attend a lecture at Maidstone given by a technical member of the staff of E.M.I. Ltd. The hospitality of the Maidstone club was appreciated, and it is hoped that future combined meetings will be arranged.

Plans for entering the local blind association are well advanced and a monthly tape will be made containing news items, sounds of the district and local entertainers. Members have already visited several blind people in their homes and have recorded messages from them to relatives overseas.

Among the items planned for the future are tape slide shows, a lecture on battery portables and visits from tape recorder manufacturers. The secretary T. Robinson, 17a St. Anne's Road, Whitstable, Kent, will supply further information.

 $T^{
m HE}$  Clacton Tape Recording Society, meeting at the Ebor Lodge Hotel, recently re-elected the Committee back into office for another year. Activities planned for the future include many outside recordings such as interviews, recording sound effects and other items of topical interest.

More demand is being made on the members who visit the local hospitals and Old Folk's Home and helpers are needed to

produce recorded programmes.

At the last meeting the club received a visit from the Ipswich Tape Recording Club. A local astronomer provided a lecture and slide demonstration on the stars and planets. More information regarding future activities can be obtained from J. Heavens. 27 Chapman Road, Clacton-on-Sea.

★ ★ ★ THIS MONTH'S PLUM-\* DANCING & DREAMING SAGA STG 8049 . . . and a Stereo Plum SOUND OF MUSIC WRC STT 89 SELECTED BY "THE TAPE RECORDER"

# NEWS AND PICTURES FROM THE CLUBS

DURING February, the members of the Thornton Heath Tape Recording Club, welcomed three committee members of the Croydon Voluntary Association for the Blind. Tape recorded programmes are planned for the blind in the Croydon area by the Association, and the recording club members were asked if they would be willing to assist. In a very short time, the necessary helpers were found and plans are now well advanced.

So many entries were submitted for a "Five-minute Tape" contest, that the playback of tapes had to be extended over two

weeks. Another contest will be held next month.

Any reader interested in joining this club should contact the Chairman, E. J. Bashford, 4 Dunheved Road North, Thornton Heath, Surrey.

CERTAIN members of the Ellesmere Port Tape Recording Club have expressed a desire to couple tape recording activities with cine and slide synchronising. This problem was discussed and it was decided that as the majority of members were in agreement that the club would become a combined sound and cine club.

As this will appeal to other people in the area interested only in cine, but anxious to produce sound tracks to accompany the film, an invitation to visit the club has been issued by the secretary S. J. Powell, 11 Cressington Gardens, Ellesmere Port, Cheshire

THE Cambridge Amateur Tape Recording Society recently held its first Annual General Meeting the president, in his opening address, remarked that it had been a most successful year for the society. Activities had been varied and had given some insight into other aspects of tape recording which should be developed during the coming year. The treasurer presented a statement of accounts and balance sheet which were adopted by the meeting.

In his report, the secretary said that 1961 had been a trial for the society, from which they had emerged with flying colours. He mentioned the social services carried on by the society and emphasised that these functions should be pursued to an even greater extent in the future. The technical representative spoke of the demonstrations his sub-committee had arranged and looked forward to seeing increased activity in this field.

The committee was then dissolved and each officer re-elected

for a further year.

After the main business of the evening, Mr. Hiam, manager of Messrs. G. P. Reece, presented prizes, donated by his company, to Peter Shiston and John Holliman, winners of the society's competitions. Mr. Hiam, remarking on the competition entries, said that it was very easy to copy the style of the B.B.C., but this year members had been different, and he hoped that they would continue to do so. The evening was concluded with a questions and answers session, when members were able to put forward suggestions for the next year's programme.

Further details from M. E. Renshaw, 6 St. Vincent's Road, Girton, Cambridge.

MR. R. V. HUDDLESTONE, Secretary of Stereo International Magnetic Tape Club of 9 College Avenue, Melton Mowbray, Leicestershire, sent the following letter to this office.

"I have in my possession 9,000 ft. of Multiplex Stereo FM broadcasting which was recorded by the Director of Stereo International (O. B. Sloat) in New York for the benefit of club members in all parts of the world. However I now make the same offer to readers of The Tape Recorder to make copies of some of the contents including the commercials, providing they send the tape and postage and state which speed (7½ or 3½ i/s) their machine uses.—Yours faithfully.



Members of Friern Barnet Tape Recording Club photographed before touring the Temple Mills Marshalling Yards.

EARLY in January 1961, a group of blind tape recording enthusiasts got together to pool their knowledge and experience and as a result, the Stoke-on-Trent Workshops for the Blind, Tape Recording Club was formed.

From the outset, it was realised that there was little literature on the subject of tape recording generally in Braille, and so it was decided to enlist the help of students at the University College of North Staffordshire to read the various monthly publications. As might be expected, these readings have provoked much discussion and comment throughout the past year, and a great deal of useful information has been gleaned from these publications.

Another item which figured greatly back in the early days of the club was tapes brought along by individual members, and these gave rise to the idea of a competition. The rules and conditions of entry were drawn up and the date fixed for April 26th, and a most enjoyable and enlightening event it proved to be. Entries ranged over a very wide field from a Comedy Sketch on the then topical census, to an entry made up of recordings of a musical evening.

With the competition over, members turned their attention to their first tape production. This was a documentary feature dealing with a visit to Hawkesmore Park, a bird sanctuary; and to Ilham Hall, at the head of the Manifold Valley. Here was a chance not to be missed for those members owning battery operated machines. The portable brigade, three in all, were asked to do various jobs; two to get as much bird song and country sound generally as they could, and 'the third to find out all he could from the wardens of the places visited, about their work. Despite the weather which was anything but pleasant, the outing was a great success, and most important, some very useful material was obtained.

Arrangements are well in hand for a trip to the Audio Fair. Any reader wishing to join the club should contact N. J. Tostevin, 20 Victoria Road, Newcastle-under-Lyme, Staffs.

### New Club

A TAPE RECORDING CLUB is being formed in Boston, Lincs., in conjunction with Pilgrim College, University of Nottingham's local centre for Adult Education. Any readers interested in such a project should contact P. P. Towell, Tressillian, 107 Spilsby Road, Boston, Lincolnshire.

### SUBSCRIPTION RATES

The subscription rate to *The Tape Recorder* is 21/- per annum (U.S.A. \$3.00) from The Tape Recorder, 99 Mortimer Street, London, W.1. Subscription + Index, 24/- (U.S.A. \$3.25).



## FREQUENCY AND WAVELENGTH IN RECORDING

### PART I — TIME AND MOTION — by GRAHAM BALMAIN

ONE of the more subtle paradoxes in tape recording—indeed in all practicable sound-recording systems—is the extent to which a so-called "frequency-response" is actually controlled by the wavelengths involved rather than by the frequencies. Before any readers start muttering about hair-splitting, let me say that although it need not lose the amateur any sleep, the distinction has certainly more than an academic interest for engineers. And even the most uncaring amateur has probably met it, if unwittingly, at some time or other; whenever he talks about gap length, or tries to re-adjust azimuth, or cleans the dirt off a head, he is concerning himself with wavelength effects and not directly with frequencies.

The significance of wavelength is a direct consequence of the nature of practicable sound-recording systems, which, in turn, is due to the limitations of our technology. Being unable to construct time-machines of the science-fiction type which would enable us to re-experience interesting events in glorious Universal Four-Dimensional Naturama, we are forced to some relatively clumsy methods of storing limited impressions of those events at the time they occur for subsequent reproduction. We cannot recall time, but we must nevertheless reproduce the original time-sequences involved, for time-relationships are of the essence of events.

Since in direct recording we can preserve a time-sequence only in terms of some relative physical movement between the signal or the recording device and the recording medium, and simulate it only in terms of a similar movement of the stored signal relative to the reproducer, there are two alternatives: the signal must either be kept in motion in the storage medium, or stored as a stationary pattern on the medium which is itself then moved during reproduction.

### Method One

Both methods are possible in practice. The first is often used in electronic computers for short-term storage of data, and can take the form of a tube containing mercury along which the data travels as acoustical pulses, suitable transducers being fitted at each end to transmit and receive them. More modern "circulating stores" consist of polygonal slices of quartz in which the pulses circulate via successive internal reflections from near-opposite faces. Quartz stores are usually about the size of a 5½ inch tape spool.

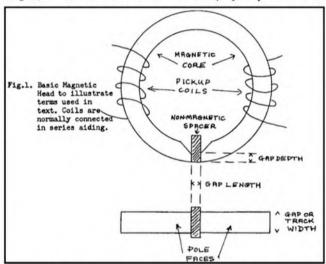
The snag with this kind of store is its limited capacity, for the total available delay time from input to output (at which point the signal has to be re-shaped and re-circulated if it is to be kept) is only a few milliseconds—not enough for even one note on the piano. Something about 50 miles in diameter would be needed to store a half-hour programme, assuming that the signal ever survived the journey in a recognisable form. One cannot do much about this; having chosen a favourable material, one has also chosen a fixed signal propagation speed (which is a physical constant of the material) and, therefore, a fixed delay for the given path length.

### Method Two

However, the familiar second method (the use of a moving medium on which signals are impressed) bypasses this snag simply by using other physical properties of the materials; mechanical rigidity, magnetic retentivity, photochemical sensitivity or whatever. Since we are not now storing the actual sounds, but only patterns representing them, the dimensional scale of the recording can be much smaller than that of an acoustic store provided the correct time relationships are preserved in the overall record-playback process. One could perhaps run a tape at the speed of sound to make a sound-recording, but it is no

more necessary to do so than it is to run a cine film at the speed of light to make a motion picture. At the other extreme, certain system losses which are wavelength-dependent will impose an absolute practical limit at some low tape speed because of the shortness of the signal wavelengths involved. The lowest usable speed, giving the smallest usable scale, will be somewhat larger and will depend on the practical limit together with the quality of the tape and one's subjective tolerance of the various distortions which are aggravated by approaching that limit.

The significance of wavelengths is thus practically forced on us by the fact of there being nothing else on the tape—except the local variations in magnetisation which define the wavelengths, of course. One cannot record a frequency as such on



a tape. As the tape passes the recording gap, the magnetic field there (whose value is proportional to the recording input at any instant) impresses a corresponding magnetisation pattern on it which is purely dimensional. It should be remembered that the whole object of the exercise is to convert time intervals into distances. Wavelengths will, therefore, become shorter as the signal frequency increases, and longer as the tape speed increases, and vice versa; but the whole thing, once it is recorded, will remain a superficially meaningless pattern—an odd kind of graph, if you like—until it is used to energise a playback head and reproduce the original explicit frequency-intensity-time pattern. The whole system is influenced by wavelengths simply because its critical parts have to be tailored to handle them.

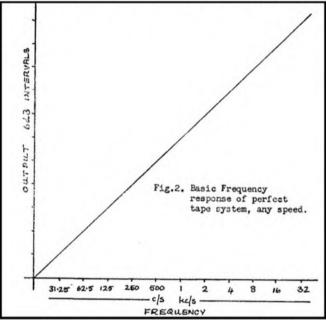
### Perfection Costs Money

It is interesting to compare this with the performance of the acoustical circulating store. Being designed to handle frequencies, its performance might be expected to depend largely on frequency, and in fact does so. However, in spite of the dominant influence of wavelengths in practicable sound-recording systems, wavelength effects must still be considered as subsidiary ones because they are actually losses of various kinds which subtract from the basic performance inherent in a perfect system; they are present because the practicable system cannot be perfect for economic reasons. This argues that one can approach perfection in this respect by spending enough money, and it is in fact possible to eliminate wavelength losses almost entirely from a wide audio working range by running the tape at, say, 60 i/s and using record and playback heads with special pole structures.

### FREQUENCY AND WAVELENGTH IN RECORDING (cont.)

To arrive at the basic performance itself we have to dig gently into a little elementary electro-magnetism, although the recording process is simple enough from this point of view. Assuming the perfect system (i.e. one having no losses or distortions of any kind) the recording field is instantaneously proportional to the input, and the tape moving through it retains a proportional degree of magnetisation whatever the input frequency or recorded wavelength—even if the frequency is zero and the wavelength apparently infinite, corresponding to a steady direct current through the head windings. Let us for the moment assume a constant input at all frequencies, giving a constant tape magnetisation at all wavelengths.

The playback process is a shade less obvious. We shall have to assume that the playback head (Fig. 1) has a gap whose length is finite but much smaller than the shortest wavelength of interest, instead of the infinitesimal one necessary in a truly perfect system (see footnote). We shall also assume the record and playback speeds are the same. When the recorded tape passes across the playback gap, the magetisation impressed on it produces a proportional magnetic "flux" through the core whose time-pattern is similar to that of the flux in the recording head



core which originally produced the recording. But the existence of a flux in the playback head will not in itself mean that we shall get an output from the head. This will happen only when the flux changes. And the explanation of that reveals a much more fundamental paradox than the one we observed earlier on: the flux must change to cause an output because Nature abhors change.

Now this experience is common enough in human nature. We have all met obstinate toddlers, recalcitrant young men and reactionary old ones, who will reject and actively oppose any suggestion for change in the status quo on principle. It is familiar also in the more tangible everyday aspects of science and engineering. For instance, pushing a loaded trolley on a hard flat surface is easy enough when you have got it moving (provided the wheels are well-oiled); but getting it moving, making it move faster or slower or stopping it needs much more effort than merely keeping it moving. Not only that, but the quicker you make it change its speed, the more effort still is needed. These efforts are spent in overcoming the trolley's mechanical inertia, its reaction to the changes in state. This inertia is not too unlike that of a well-fed human body on a Sunday afternoon: a general unwillingness to be pushed around.

Inertia crops up in one form or another, under different names, in almost any physical system one cares to think about. In electricity, inductance possess "inertia" of a kind, and inductance is an important property of all electrical windings—chokes, coils, transformers and tape heads, for example. Thus, when the flux in our playback head changes, there is a reaction due to the inductance which tries as best it can to oppose the change. It does not succeed, of course, or we should get no output from the head at all, but the effort produces a driving voltage (more properly called an "electromotive force", or emf) in the coil which would cause a current flow opposing the flux-changes if it were allowed to do so. Instead, we connect the two output leads to a high impedance, such as a valve input circuit, and set the driving voltage to some useful work.

The point of all this is not particularly to explain how a flux-change induces an emf into the head winding, but to emphasise that because it happens in this way the emf must depend on the rate at which the flux changes in the head. Remember, the increased effort needed to change the trolley's speed more quickly, because of the greater reaction to the quicker change? Exactly the same idea applies here: the faster the flux changes, the more strenuous the reaction and the greater

the output emf.

Of the two possible ways of altering the rate-of-change of flux, we shall ignore the obvious one of increasing or decreasing the signal level (and thus the total flux swings per cycle) for the moment, since we have assumed our recorded magnetisation constant. The alternative is a decrease or increase of recorded wavelength, corresponding to an increase or decrease of the input and output frequency. Thus we arrive finally at the basic performance of a perfect system: Output voltage is directly proportional to input frequency. And since the actual wave-lengths themselves do not matter here, only their relative variations, the output at any given frequency is independent of tape speed; but again, it must be emphasised, in a perfect system.

The more usual way of expressing the basic performance is to say that "the output rises at 6dB per octave", since these relationships are more easily handled and illustrated using logarithmic scales. (A series of articles explaining decibels, logs and graphs is currently appearing in *Hi-Fi News*, by the way). The line in Fig. 2 illustrates our basic frequency response in this way. Next month, in part 2 of this article, we shall discover the various losses in practical systems which cause the high-

frequency end of the response to fall from grace.

Footnote: The purpose of the gap in a playback head is to force most of the flux emerging from the tape to travel via the ferromagnetic core of the head and link with the winding on it. Being filled with a non-magnetic material, the gap has a marked reluctance to allow the flux to traverse it; although this route is apparently shorter, the longer, less reluctant core offers the much easier path. However, decreasing the length of the gap reduces its reluctance and does allow a greater proportion of the flux to take the short cut and thus not to contribute to head output. This is why shortening the gap reduces head output—the price which has to be paid for the advantages of reducing gap-length losses. In the limit, the infinitely short gap required by a perfect system has zero reluctance, so that all the flux is diverted from the core and the head gives no output.



### APRIL NUMBER

\*

Contents include:

Build your own Cabinets

Tape Recorder Plotting Data

Readers' Letters

NOW ON SALE



### NEW

# FI-CORD

### 202

### PORTABLE BATTERY/MAINS RECORDER

### so much in so little space

### The FI-CORD 202 offers all these features:

2 speeds  $-7\frac{1}{2}$  and  $3\frac{3}{4}$  • Standard 4" spools • Vu-meter • Fast forward wind • Fast rewind • Resettable counter • Manual and automatic volume control • Built-in loudspeaker • Extension speaker socket • Low and medium input sockets • Socket for remote control • Safety record switch • Easy-load battery cassettes • Battery warning lamp • Mains input.

FI-CORD 202 the new portable battery/mains high fidelity tape recorder, has been developed after years of exacting tests in the Fi-Cord laboratories. It is a worthy successor to the famed FI-CORD 1A, used internationally by broadcasting companies during recent years.

FI-CORD 202 is for the most exacting professional and equally for the enthusiastic amateur demanding the highest professional standards. It incorporates all the practical advantages of a full-size recorder in a small, light-weight machine.

FI-CORD 202 gives you high fidelity recording at your fingertips—whenever you wish, wherever you go.

AND the FI-CORD 202 weighs only  $6\frac{1}{2}$  lb, measures  $9^{\circ} \times 6\frac{1}{2}^{\circ} \times 4\frac{1}{2}^{\circ}$ .



Price: 66 guineas, including long life mercury batteries and tape.

ACCESSORIES INCLUDE: Carrying case, choice of microphones, power packs for mains and car.

Write for fully illustrated brochure and address of nearest stockist to:

FI-CORD INTERNATIONAL 40a Dover Street, London W1. HYDe Park 3448

## THESE DEALERS OFFER GOOD SERVICE

From: Electrical and Radio Supplies, 29 New Street, St. Neots,

Dear Sir:-We fully agree with the views expressed in your recent editorial articles, and would say that we make an especial point of providing good service on any equipment which we sell.

As far as possible we specialise in electronic equipment (although we have to handle some domestic electrical goods) and we sell nothing which we cannot undertake to service properly.

We have been in electronics for more than a quarter century, and we sell most of the reliable makes of tape recorder, and can undertake repairs to practically any make of recorder or high fidelity equipment. Yours faithfully,

D. G. Frost, proprietor.

### From: L. Bishop (Radio and Television), Ltd., 1708 Bristol Road South, Rednal, Birmingham.

Dear Sir:-In response to your editorial in the December issue of The Tape Recorder, we would like to offer our services to

We are primarily Grundig specialists and carry very good stocks of spares and accessories for this make.

We also service Ferrograph, Brenell, Philips, Wyndsor and other leading recorders.

This work is at present carried out almost entirely by the undersigned, with our service engineer giving a hand under close

We give 12 months' free service with all recorders sold by us, valves excepted, which are covered by the maker's guarantee. We are members of the R.T.R.A. Yours faithfully. L. Bishop.

### From: R. E. W. (Earlsfield) Ltd., 545 Garratt Lane, Earlsfield, London, S.W.17.

Dear Sir:-In response to your editorial in The Tape Recorder magazine regarding "service after sales", we fully endorse your action in this matter and wish to inform you that we as a company have been established for over 18 years. We have a fully-equipped and staffed service department with our own transport consisting of three vans covering the London area. Efficient servicing to all types of tape recorders and Hi Fi equipment is undertaken regardless of the fact that these were sold by our own shops or not. Yours truly. M. Murray, director.

#### From: Reeves Sound Service, 416 Moseley Road, Birmingham, 12.

Dear Sir:-The recent Editorials have been of extreme interest to us, during the past seven years the activities of this Company have been solely in service. Prior to this we were also engaged in retail trading and probably the first dealers in this area to provide a specialist service in tape recording.

Our service department now enjoys a reputation that would be hard to obtain without the long-standing recommendations of our customers. Service is being currently executed for government departments, the local hospital board, therapy clinics, British Railways publicity, N.S.P.C.C., etc. We are service representatives for several leading manufacturers.

Our domestic interests until now have been by operating a trade service for twenty or so dealers who do not have the facilities available as required by the manufacturers of quality equipment. In this field we have regrets, service requested on equipment which has been maltreated making a major job of a small one. This may be due to either the customer or the dealer concerned. Charges levied from our office on a strictly timed and very reasonable basis attain an abortive figure when it reaches the customer. A flood of cheap and inferior machines with requests to cure defects which have been inherent since manufacture, due to unfounded claims by manufacturers. All this has determined that we should provide a direct contact to the public and in this connection we are now accepting service direct from customers. Our advice is given freely in respect of audio equipment, the goodwill received being of immeasurable

During the first week in January we opened our retail showroom which is exclusively "tape" both domestic and industrial, restricted to equipment of known quality and reliability. This particular time was chosen to avoid the acceptance trade of a seasonal nature which would have contained some of the problems of the previous paragraph.

Our position as a subsidary of A. J. Reeves and Co. (Birmingham) Ltd., internationally recognised as leading model and experimental engineers, we think to be unique in respect of the facilities we are offered mechanically. The substance of the company being mainly that of taking over all interests of A. J. Reeves and Co. as far as electronic sales and service are concerned. Yours faithfully. H. Reeves.

From: Holdings of Blackburn Ltd., 39-41 Mincing Lane, Blackburn, Lancs.

Dear Sir:-With reference to your letters regarding service in the March issue of The Tape Recorder Magazine.


We agree that there is a deficiency of after-sales service for tape recorders, but in all fairness, we must pass the responsibility for this on to the customer, as we feel that he buys a tape recorder at a shop which does not have any after-sales service facilities and then when the tape recorder needs attention he has to go somewhere else to find satisfaction.

We ourselves have found this in our own business, when people bring to our premises for repair tape recorders which have been purchased from other sources. We treat these in all fairness, and whilst we do not refuse to repair their tape recorders, we give attention to our own customers' requirements first.

In conclusion we would like to point out that we can offer one of the best after-sales services, as we specialise in Ferrograph, Grundig and Philips tape recorders, and also hi-fi equipment, including Leak, Armstrong, and Garrard. We also carry good stocks of speaker equipment.

Our service engineer is of the best, having passed the Certificate of the R.T.E.B. City and Guilds Radio and T.V. examination. Our workshop is equipped for tape recorder service, with equipment installed for that particular purpose. Yours faithfully.

W. Jackson, Manager.



"Now then, Charlie, what's all this nonsense about resigning?"



From his control panel the recording engineer can look into the commentary room. The picture is being projected from the panel nearest the window. On the adjoining panel the commentary is being recorded on 16 mm fully coated film. Both these panels are so coupled that it is impossible to lose sync. even when run rapidly in reverse. This makes it simple to re-record a single phrase if the commentator makes a mistake.

NOW is the time when the experienced amateur turns his filmic thoughts towards the attractive possibility of spending his holiday, with all expenses paid, on some short descriptive travelogue for a tourist agency or on a worthy instructional film for a local authority or charity. The opportunities are many and so are the pitfalls among which, not the least, is the costing of the production. It is all very well, as an amateur, to try to make the film on a shoestring, but a job suffering from patchy continuity or a shoddy soundtrack through underpricing is not fair to the sponsor who does not understand the difference that a few extra pounds could have made to his film.

The cost of a professional sound transfer, at least, should be included in the initial budget, because a top quality track is essential on the film that may be presented in all sorts of conditions by all sorts of projectionists. With this in mind, and because I have had several letters from readers asking for such information, I decided to review the facilities offered by the latest 16 mm recording studio in London, namely, Colour Film Services Ltd., where, in their basement extension, they have installed a recording suite that is the last word in sound for the 16 mm colour film producer.

### The normal procedure

In the suite which contains two sound editing rooms, a dubbing room, mixing and transfer rooms and a commentary room, I met the head of the sound department, Mr. Hanks who, after introducing me to two of his colleagues, Mr. Billing and Miss Bowden, proceeded to show me exactly what happens from start to finish on a normal production.

First of all we examined the procedure of timing a written commentary to the cutting copy of the film. This was aided by the new Acmade editing table, which enables two magnetic tracks to be run through with the cutting copy. The position of either track may be varied relative to the picture and it is possible to run either at a fixed speed of 24 f.p.s., or at a very fast speed without losing sync. The footage counter plus the second timer allows the start position of each paragraph to be pin-pointed.

### Mechanically Interlocked Equipment

With the commentary cue sheet completed, with all footages marked down, the commentary recording session can begin. The small sound-proofed commentary room contains a double desk where the narrator sits slightly in front of the cueist, who is usually the producer and who knows the film through and through. At the bottom of the screen in front of them is a

# SOUND AND CINE

AMATEURS CAN NOW EMPLOY FIRST-CLASS EDITING EQUIPMENT

By RICHARD GOLDING

footage counter and when this registers the appropriate number the producer cues the narrator who then reads one paragraph and awaits the next cue. The recording engineer, sitting behind them in another room but watching through a window, controls the projector and recording machine. These are mechanically interlocked, the recorder using 16 mm fully coated sprocketed magnetic stock. This enables the recordist to stop, start and reverse picture and track in order to pick up any precise point in sync. wherever required. This makes it quite easy to re-record a single line if the narrator makes a mistake, clever circuitry in the recording amplifiers allowing these retakes to be dropped in with no clicks to mar the track.

The continuous prism projector is mechanically locked to the 16 mm magnetic recorder. The footage counter under the screen in the commentator's booth is driven by a Selsyn motor and the master Selsyn is mechanically coupled to the main projector and recorder drive motor. The speed of film at 24 f.p.s. is 7.2 i/s. Flat frequency response ±1dB 40-12 Kc/s to C.C.I.R. characteristics. The end of this session gives a commentary track which is in complete sync. with the visuals and

free of all mistakes.

### Music and Effects

The customer is now free to choose his own music and effects, and it is possible to select material from Colour Film Services' own small library, but the use of the main music houses is encouraged for reasons of wider choice.

Tracks can be taken from disc or tape (tape is preferred at 15 i/s but lower speeds can be accepted) on to fully coated 16 mm sprocketed film which takes a 200 mil head centre track running on a four-panelled transfer machine with extra facilities



The article this month deals with the latest professional 16 mm recording studio in London. Amateurs have in the past had to edit their own films and the photograph above shows members of the Bury Amateur Cine Club at the editing table.

# SOUND AND CINE

AMATEURS CAN NOW EMPLOY FIRST-CLASS EDITING (EQUIPMENT

### By RICHARD GOLDING

for 35 mm and 17½ mm magnetic stock. The centre track is less liable to damage and its extra width gives a better signal to noise ratio than the earlier 100 mil edge track standard.

Effects from portable recorders, such as the Fi-Cord, can be transferred and it is usual to have about four separate tracks, commentary, music on A and B rolls (fading out on one track and fading in on the other) and effects. Where the effects are complicated several tracks can be pre-mixed to make one composite effects track.

#### Dubbing

The customer now has a session with the editor for laying these sprocketed tracks against the picture, and when everyone is satisfied the dubbing session can follow.

The dubbing theatre contains about twenty seats, a large screen and a smart looking console controlling the six-panelled mixing machine in another room. The tracks are run on this machine against the picture which is projected by a Bell and Howell, modified to run in sync., while the dubbing engineer listens to the composite recording and watches the screen. From this session results the master magnetic track which is eventually played off via filters and frequency correction into a sound-on-film camera to make the optical track needed for release prints.

When the married print returns from the processing laboratory, the preview may be held in the luxury 124-seat theatre on the ground floor—where, at the small bar, the delighted sponsor may buy a round of drinks for all concerned in the production.

### The budget

Quite obviously there are stages in this procedure that may be eliminated by use of one's own equipment and advice on this can be had from Mr. Hanks and his staff who would be pleased to discuss ways, means and costs with any 16 mm producer interested in dubbing his film. For those of you who would like to know how much the full treatment or any single stage would cost, here are some prices:

(1 reel equals 400 ft. 16 mm)

Cueing commentary on editing table—£2 per hour (allow two hours per reel). Recording commentary—£10 per hour (allow one hour per reel). Commentator's fee (if required) between £10 10s. and £15 15s. per reel. Selecting music, assuming that there is to be carefully fitted music through the film (allow at least a morning for a reel)—£2 per hour. (The music publishing houses sometimes provide this service free of charge.)

#### Music and Effects Transfer

Transfer of selected music and effects to magnetic sprocketed stock—£10 per hour plus cost of stock at 1½d. per foot. Track-laying on editing table with editor—£2 per hour (for a full music track with some effects allow about 8 hours for laying). Mixing—£10 per hour (allow one hour per reel for mix and playback).

The transfer of magnetic track to optical negative—normal rate is 6½d. per foot but a reduced rate applies when the commentary has been recorded at Colour Film Services. Music copyright fees by arrangement.



Mr. Hanks, the head of the recording department, at the transfer machine where 16 mm magnetic tracks are prepared, for subsequent mixing. The nearest panel carries a sound-on-film camera which makes the optical track needed for release prints.

### Two-day Courses Arranged

Rank Precision Industries Ltd., are arranging five two-day courses throughout the coming year at Mitcheldean, Glos., the main purpose of which is to give basic training in the use and routine maintenance of 16 mm sound equipment. Accommodation is arranged at a local hotel at a charge of approximately 27s. 6d. per day but there is no fee for the course. Further details from the Education Dept., Rank Precision Industries Ltd., 37/41 Mortimer Street, London, W.1.

### - Sound Alphabet

Location: is any place chosen for shooting the film or recording sound apart or away from the actual studio.

Loop: is an endless band of film or tape used in postsynchronisation or in making up an effects track via two or more recorders.

Master recording: refers to the complete composite recording of the film sound track, usually on tape, from which the final transfer to optical sound on film is effected.

Mixing: is the process of feeding signals from two or more inputs into the master recorder at the proper level and balance.

Monitoring: is listening to the recording a fraction of a second after it has been made. This is only possible with machines fitted with a separate playback head and amplifier. Comparisons can then be made with the original signal.

Mood music: is used to establish atmosphere or to heighten the dramatic impact of the scene.

Off-mike: is the delivery of lines away from the sensitive side of the microphone to give the impression that the actor is some way in the distance.

Print through: occurs when one magnetic pattern is transferred by accident from one tape layer to another.

Room sound: sometimes known as room tone, this describes the special track recorded in a particular studio and which is to be used in certain silent passages of the film. It is sometimes essential for the editor to have such a track in order to space out dialogue sequences when no other sound is required. Every room or studio has its own distinctive and different quality of silence depending on its own acoustics.



# YOU-ALONE WITH THE MUSIC



You will be amazed by the unique qualities of stereo through headphones. AKG's K 50 dynamic headphones will put you in a world apart—alone in the concert hall with conductor and musicians, thrilled by the new sense of realism and immediacy inherent in the K 50.

Only with binaural hearing through fine headphones can you eliminate every environmental influence outside the recording hall—only with K 50's three featherlight ounces can you listen for hours without discomfort.

The finest recordings are made with AKG microphones. Any recording, mono or stereo, sounds best through AKG's K 50 phones. Designed and handcrafted in Vienna "the Home Town of Music", K 50 costs you only £7-10-0. Z 50 earpads now available for 9 shillings per pair.



### POLITECHNA (LONDON) LTD. 3 PERCY STREET, LONDON, W.I

Telephone: LANGHAM 6236 Cables: POLINDUST LONDON

Telex: 23894

Amalgamated Wireless (Australasia) Ltd., Sydney, Wellington —Soundrite Ltd., Singapore, Penang, Kuala Lumpur—Hind Industrial & Mercantile Private Ltd., Bombay—The China Engineers Ltd., Hong Kong—Sandbach, Parker & Co. Ltd., Georgetown.

You are invited to the

1962

INTERNATIONAL

**AUDIO** 

FESTIVAL
AND FAIR \*\*

### THE SPECIALIST SHOW OF SOUND

New tape recorders of superb quality, betterthan-ever microphones, loudspeakers, amplifiers, pick-ups, tapes, and the latest in stereophonic techniques—all await the enthusiast and the music lover at this year's Audio Festival & Fair. Quality equipment from all parts of the world, will be continuously demonstrated by the most famous manufacturers. Every aspect of tape and tape recording will be on show.



### HOTEL RUSSELL

RUSSELL SQUARE, LONDON, W.C.I

### COMPLIMENTARY INVITATIONS

Your own local Audio Tape or Record Stockist will gladly supply you with free tickets on request: if any difficulty, please send stamped and addressed envelope to

FESTIVAL DIRECTOR, 42 Manchester Street, London, W.I.

# TAPE RECORDER SERVICE

### No. 4 THE MOTEK KIO DECK

MORE than three-quarters of the tape recorders brought to the author's workshop for service require nothing more than adjustment, cleaning and lubricating. This may be explained, to some extent, by the compact circuitry of tape amplifiers; printed panels, transformer-fed A.C. operation, and a limited range of valves developed to a high degree of reliability. But the reverse of the coin, the mechanics of the matter, causes most of the serviceman's headaches, and accounts for a higher proportion per sale total of tape recorders returned for service than other electronic equipment. Nevertheless, it is a fact that many of the machines being cursed by their owners need no more than a minor adjustment to remedy. Even more disturbing —many suffer from maladjustment by repairmen who work by the age-old method of trial and error.

The Motek K10 deck, manufactured by Modern Techniques, Wedmore Street, London, N.19 (telephone: ARChway 3114), is particularly prone to this trouble of maladjustment—possibly because the manufacturers have made it too easy for fiddling fingers to get at. Removal of the four cross-headed screws at the corners of the upper deck allows complete withdrawal of the

mechanism and access to the vital parts.

The ornamental top-plate needs careful handling, to avoid damage to the thin edges—and to one's fingers. Perhaps the best way of removing this deck from the cabinet (as in the popular Regentone models that employ it), is to remove the fixing screws and to tip the tape recorder on one side, allowing the deck to swing downwards, supported by the palm of one hand.

#### Positive Brake Action

The adjustments on this deck are principally brakes, pressure pad assembly and spool height, each of which is especially important when we consider the extremely fast *Rewind* action (1,200 ft. in approximately 1 minute).

The brakes are applied when either the Stop or Pause buttons are pressed, and released when any of the other buttons is pressed. The action is quite positive, and because of the shape of the brake bands, (See fig. 1), a servo action takes place,

according to the direction of rotation of the spool.

Referring again to the diagram, it will be seen that the brake bands are secured at their outer ends to the deck underside, and at their inner ends to swivel levers (pivoted on the bars Q) which rest against two screw heads, locknutted in a common bracket. The springs attached to lever S tend to apply the brakes in the absence of pressure from the two swivel levers. Depression of the "stop" and "pause" buttons brings lever N downwards (in plan), on its pivot O, carrying the lever and bracket P, releasing the pressure of the screw-heads and applying the brakes simultaneously.

It is obvious that application that is *not* simultaneous will result in tape spillage—even in snapping, at the extreme. Therefore it is necessary to adjust both brakes individually, in the "on" position, before adjusting the screw settings that determine

the release setting. Beware setting the screws to the "on" position—there must be some clearance as will be noted.

First, then, to set each brake, press the Stop button and ensure that the two levers pivoted on bars Q have no pressure applied to their inner ends by the screw heads. Then, grip each spool hub and turn. In the "normal" direction of rotation there should be a positive grip by the brake band, but in the opposite direction the spool should turn with a minimum of friction. To adjust, first slacken the nuts at the pivot ends of bars Q slightly, then remove the transverse bar S, which is secured by a central screw. Move the bars Q until the required tension is applied, tighten locking nuts and replace the transverse bar S.

The position of the two screws at this point should be such



that there is 1/16th inch clearance—this to avoid too precipitate a braking action. Closely tied with the braking action is an interlock device, preventing the mechanism being switched from function to function without first being set to "Stop". Reference to fig. 2 will make the interlock action clearer. Flap L (see also fig. 1), raises when the Stop button is depressed, carrying the angled lever M with it, applying spring tension to lever U, which is bearing against a brass bush T. The bush is free to slide along the edge of U as long as flap L is in the position shown, and lever on which bush T is mounted is as shown; this is when the flap D (see fig. 1) is raised by depression of Record or Playback button.

But when the flap D is not raised, the spring F pulls T into such a position that the mechanism can not be switched to Record or Playback until the Stop button is first pressed. Rewind switching is not affected, being merely a selection of appropriate connections to the motors. A small adjustment of the complete assembly, to prevent interlock action from fouling and delaying "Stop" application, is possible by slackening

nut W

### Pinch Wheel and Pressure Pads

The other important adjustment allied to these movements is the precise engagement of the pinch wheel and pressure pad assembly, and its equally vital disengagement when the mechanism is returned to neutral. Returning to the inaugural movement, the depression of either Record or Playback button raises flap D, partly rotating pivot rod E and moving the lever T against the tension of spring H, which moves lever G, (see also fig. 1). The length of the rod H is determined by the locknut h, and it will be seen that another transmission bar J is similarly locknutted to adjust compression of its spring. Both of these adjustments are important. They should not normally need alteration from their factory setting, but if maladjustment has been done, the following procedure should be carried out:

- (1) adjust nut j until \(\frac{1}{4}\) inch of the transmission rod protrudes.
- (2) With Record button pressed, adjust h so that about 1/32 inch free play is present on the transmission rod.
- (3) Depress Stop button. Note that the rod of the record switch is just touching flap D. If necessary, slacken nut j until mechanical contact is made.
- (4) Press Record and Stop buttons alternately and note that slide K springs back to its full extent. It may be necessary to tighten j slightly to ensure correct action. If so, go over the procedure again, checking clearance and clean movement.

Apropos that vital word "clean", watch for an excess of grease at these transmission bars. If some misguided serviceman has attempted rough lubrication, the end result may be sluggish action. A similar stricture applies where incorrect

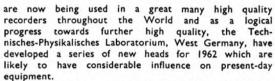
(Continued on page 119)

### MINIFLUX \_ MAGNETIC HEADS









A complete new series of stereo heads type 'N' are now available. These embody improved shielding qualities and simplified mounting arrangement. The electrical qualities remain essentially the same as the well-known standard types except that the very low frequency linearity

A new series of miniature Ferrite core erase heads is also presented having single hole fixing and obtainable in  $\frac{1}{2}$  track mono,  $2 \times \frac{1}{2}$  track stereo and  $2 \times \frac{1}{4}$  track stereo.

HALL EFFECT HEAD—it is well known that magnetic heads which use magnetic induction principles have a playback output e.m.f. which rises with frequency since the e.m.f. is proportional to the rate of change

The head shown alongside represents a scientific "break through" in the art of magnetic recording in that the head employs a Hall effect generator to produce an output e.m.f. which is independent of flux rate of change and gives a constant e.m.f. down to D.C. conditions. The head uses a special semi-conductor material to generate an output e.m.f. of 300 µV which is higher than the compensated natural output from an inductive type head.

The Hall effect head is intended for  $\frac{1}{2}$  track scanning of  $\frac{1}{4}$  in. tape and also incorporates an armature winding for recording purposes.

Complete detailed technical information and installation drawings are obtainable by writing direct to:

### MINIFLUX ELECTRONICS LIMITED

8 HALE LANE, LONDON, N.W.7. ENGLAND

## Jwo Years Guarantee

### NOT MASS PRODUCED BUT VIRTUALLY HAND-MADE FOR RELIABILITY AND CONSISTENTLY HIGH STANDARD OF PERFORMANCE

R10 SPECIFICATION: 2 or 4 track version. 10 watts push/pull

Record Replay Responses-

7½ ips. 40-16.000 C.P.S.  $\pm$  3 dBs. 3½ ips. 40-10.000 C.P.S. At optimum lights, 50-6,000 C.P.S. bias setting.

Signal/Noise ratio-

half track 50 dBs at 33 ips. quarter track 45 dBs at 33 ips.

Modified Collaro Studio Deck. Microphone and Radio/Gram inputs each with separate gain controls for mixing. Separate bass and treble controls.  $\pm$  12 dBs at 50 cycles and 12 k/cs. Adjustable monitor volume control independent of record level. Peak signal lever meter 21 in. square. Bogen heads. Record safety device. 600 ohms Cathode follower output. Two per cent total harmonic distortion on peaks. 200/250 volts 50 cycles or 100'120 volts 60 cycles. Valve line up: 3 EF86, 2 ECC83, 1 ECC82, 2 ECL86. Metal rectifier, contact cooled.

Prices: 2 Track 7" spools ... 59 gns. 4 Track 7" spools ... 69 gns.



Fully illustrated literature available on request to-

### REPS (TAPE RECORDERS) LTD.

118 Park Road North, South Acton, Phone: Acorn 4141 London, W.3

### TAPE RECORDER SERVICE—(continued)

grease has been used at flywheel and capstan bearings, or at the pinch wheel spindle (a popular, but inadvisable, lubricating point). A high grade graphite type of grease (or preferably molybdenised grease) should be used, sparingly, and great care should be taken to avoid infiltration of dirt.

Before leaving the description of the switch action, the cord Z and return spring R, which are part of the Pause mechanism, should be mentioned, and their function explained. It can be seen from fig. 2 that the pause lever is actually an extension of the brake linkage system, operated by the stop button. When it is moved toward the operator (to the right in fig. 2) the brakes are applied by a pulling motion on lever N, as previously described. This pulls the lever to which spring R is attached, swivelling it on its central pivot, and causing the cord link Z to pull the outer end of lever G, which in turn retracts the pinch wheel and pressure pad assembly from the heads.

The other relevant parts shown in fig. 1 are the intermediate drive wheel Y and spring X. Speed selection is done by rotation of a scroll spindle, a locating screw in the groove of the scroll causing the bracket to raise and lower. At the same time, a cam on the lower end of the spindle moves the idler carrier in or out, ensuring a firm contact with the appropriate step on the capstan and with the flywheel. Fine adjustment of height can be made by slackening a grub screw in the idler stem and raising or lowering the complete idler stem and oilite bearing.

#### Spool Height

Adjustment of spool height was mentioned at the beginning of this article, and this is one simple check that can be carried out without removing the deck from its cabinet. The makers have very kindly enabled access to the spool assembly grub screws from the top of the deckplate. A fine screwdriver is needed—\frac{1}{2} in. diameter, about six-inch blade can be recommended, for this, and several other jobs about the decks. The hubs should be set to the level where the tape comes cleanly from between spool flanges, horizontally passing the guide and head system.

Drive to the spools is direct, via individual motors, selected by switch action. There is thus no bother with clutches, drive belt, or intermediate drive wheels to the spools. The Record or Play button selects switch positions to energise the capstan and take-up motors, with field coils in series. (C and B, fig 1). Fast Forward also energises both these motors, but this time switches the field coils in parallel on motor B, providing full torque. Rewind selects motor A, in a similar manner.

There is, however, one point worth noting. To obtain the reduced torque for take-up, later runs of the K10 have a 1,000 ohm, 10-watt resistor in series with the motor winding. This resistor will be found mounted on a tag strip across the base of the Rewind motor. If the machine is found to work correctly in Fast Forward, but not to take-up on Record, this component is the immediate suspect. Always replace with a good quality resistor, of not less than 10 watts dissipation.

### **Adjusting Heads**

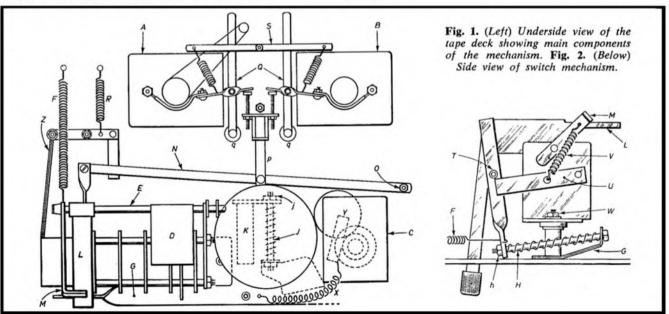
Head adjustment on this model is relatively simple, both Record/Playback and Erase heads being mounted on circular plates that rest upon two ball bearings and are held down by two screws. The vertical disposition of the gap can be altered by tightening one screw and slackening the other, and a small adjustment of height is possible by judicious slackening of both, provided the security of the head on its ball-bearings is not affected. Later models used an Erase head of double gap design, and an alternative low or medium impedance model is available. There was also a modification which incorporated a high impedance R/P head of improved design, but as there is no change in mounting or adjustment, the above remarks are not affected.

The only other adjustment, seldom needed, is the setting of the flywheel, which should spin freely with the idler disengaged, and have no side play. An Allen set screw adjustment is provided.

• The Tape Deck described and illustrated in Part One of this series (see page 583, The Tape Recorder, Vol. 3 No. 12, January 1962), was an earlier model of the BSR Monardeck, TDI/2. Since its successful production, several modifications have been brought out; in particular, in August 1959 a more powerful motor with larger stator pack was introduced, and in April 1960 the belt between the motor and the capstan wheel was replaced by a rubber jockey pulley wheel. At the same time, the capstan bearing was changed for a shorter type.

The author apologises to readers, and the makers, for omitting to mention these modifications in the original article, and for any confusion that may have resulted, especially with regard to the pulley wheel now fitted.

It should be noted that most of the decks being described in this series were first introduced two or more years ago. They are all in widespread use. Because of their length of service, attention is more likely to be needed. If, however, readers wish to discuss problems on other, newer, machines, the author will be glad to deal with letters addressed c/o the Editor.





Tape Records are fashionable SAGA Tape Records are musically exciting and technically superb. SAGA Tape Records give you GREAT music. GREAT artists. GREAT

SAGA RECORDS LTD. 127 KENSAL ROAD W.10

value



### Some SAGA Highlights

DIXIELAND BATTLE Pete Fountain Pete Daily and Muggsy Spanier Bands STG 8068





JAZZ GIANT Coleman Hawkins STG 8062 32/6

REPER-CUSSION Dick Schory Ensemble STG 8047 32/6 Stereo STE 3051 63/-





LEROY ANDERSON FAVOURITES STG 7021 25/-Mono STA 7021 35/-

LET'S SWING Wendell Tracy Orchestra STG 8060 32/6





GIGI STG 7020 25/-Stereo STE 3008 63/-

BACH Brandenburg Concertos 1, 2, 3 STG 8013 32/6 4, 5, 6 STG 8014 32/6



All packaged in attractive colourful Pictorial boxes

SAGA REGORDS use
SCOTCH tape exclusively



... is not to be found in a tape recorder's outward appearance. It lies within the deck, and by and large, a recorder is only as good as the components and engineering qualities that are built into the deck.

The Brenell Mark 5 deck, at 28 gns., has greater precision and dependability than you are ever likely to find elsewhere, at anywhere near the price.

Its main motor is an hysteresis synchronous motor, an ideal type for recorder operation. 'Wow and flutter' is below 0.1% at  $7\frac{1}{2}$  i.p.s.!

The specification below speaks for itself, but only your personal observation can give full recognition to the individual skill and thoroughness lavished on the assembly. Such care may not be fashionable these days. We find it both desirable and economic . . . we are sure you will too.



Our range of Tape Recorders

includes: 3 Star: 58 gns. Mk 5: 64 gns. Mk 5 Type M: 88 gns. 3 Star Stereo: 89 gns.

Mk 5 Stereo: £99 12s. 0d.

3 INDEPENDENT MOTORS (Capstan motor-hysteresis synchronous) • 4 RECORDING SPEEDS—1½, 3½, 7½ and 15 i.p.s. • FAST REWIND (1,200 fc. reel rewound in 45 seconds in either direction) • ACCEPTS 8½ in. REELS (Modified Deck to accommodate up to 10½" reels—7 gns. extra) • PAUSE CONTROL • DIGITAL REV. COUNTER • PROVISION FOR EXTRA HEADS (Mono or Stereo)

WOW AND FLUTTER

Below .05% at 15 i.p.s. Below .15% at 3½ i.p.s. Below .1% at 7½ i.p.s. Below .25% at 1½ i.p.s.

Sole manufacturers:



BRENELL ENGINEERING CO LTD Ia DOUGHTY STREET LONDON W.C.I Tel: HOLBORN 7356 (3 lines)

# ... tape recorder workbench

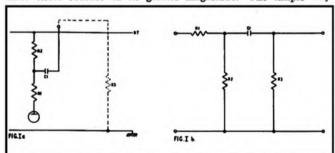
Practical suggestions for the tape handyman

by A. Bartlett Still

### No. 33 CONNECTING EQUIPMENT (Part 2)

In my column last month I tried to give some idea why practical difficulties should arise in the connection of a tape recorder to other apparatus for purposes of replay or recording, a process that, in theory, should be simple in the extreme. I explained that we were likely to meet either of two extremes, too little signal or too much, and indicated that the latter was rather more easily overcome by the enthusiast himself without outside help. I suggested that the manufacturer's advice should be sought when the signal level available was not great enough, but there is, in fact, another way in which the problem would be tackled. The use of a small pre-amplifier, which could be one of the commercially available transistorised units, would boost the signal in a simple fashion. In view of the amount of gain normally obtained from these units, however, it is likely that the problem would not be solved in this one step, but changed in character to the other extreme. This is where our simple resistive attenuator comes in useful.

My first illustration, (fig. 1a) shows one form of circuit that is in common use to supply a Hi-Z output, R3 representing the load that is applied to the output by the second piece of apparatus be it a tape recorder or amplifier. Since the three resistors and the capacitor C1 represent an attenuator I have re-drawn this (fig. 1b) so that the circuit can be more readily considered as an attenuator network. If we considered this to be the high impedance output of a tape recorder, coupled to the appropriate input of an amplifier for replay purposes, typical values would be as follows: R1, 100 K ohms, R2, 10 K ohms, (this would be specified as a 10 K ohm output impedance) C1, 0.1 mfd, while R3, the input of the amplifier in fact attenuated by R1 and R2 while R3, shunting R2, has little effect because of its greater magnitude. One simple way

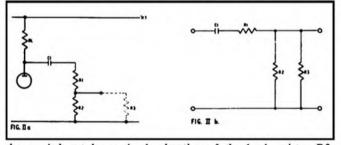


of reducing the signal level would be to reduce the value of R2. There is nothing against this, provided you are prepared to go inside the tape recorder to make a modification. Equally, it would seem that the reduction, or the shunting of, R3, would have the same effect, were this to be 10 K ohms instead of 1 M ohm the signal available would be halved due to the shunting of R2. This does introduce a danger in this particular circuit, because of the size of C1. C1 and R3 together form what is known as a time constant circuit. If this time constant, which is simply the product of the two values, is reduced below a certain level, the low frequencies of the signal waveform would be severely attenuated.

We therefore have to reduce the signal applied across R3 but maintain the load impedance seen by C1 in order that the time constant shall be kept at its correct value. The solution then is to reduce the value of R3 by means of an external shunt resistor, yet maintain the overall impedance by means of a

resistor in series with C1. Taking a typical example, supposing the signal is required to be reduced by a factor of 10, the input of the amplifier could be shunted by a resistor of 100 K ohms and a resistor of 1 M ohm should be inserted in series with the signal line between the two resistors and the condensor C1. This would satisfy all the necessary conditions for this type of circuit.

If we now turn to fig. 2a we have a similar arrangement carried out in a slightly different manner. Here the attenuator within the tape recorder (or amplifier) has been formed by separate resistors rather than a division of the anode load resistor of the valve. This again is drawn out more simply in fig. 2b and it will be noticed, by comparison with fig. 1b that the basic officence lies in the position of C1. Because C1 now appears on the other side of R1 we are less likely to influence the time constant of the circuit and so reduction in signal voltage may



be carried out by a simple shunting of the load resistor R3. Again taking the case where the signal level is to be reduced by a factor of 10, and assuming the resistor values as previously specified, a simple shunt resistor of 1,000 ohms will do the trick. With this type of output circuit the solution may still be provided in the two-resistor form of network and if you are, in fact, at all uncertain as to the type of output circuit your amplifier or tape recorder may have the first of the two arrangements should be used everytime.

I would like to close this month by saying something about the operation of four-track tape recorders, such as are becoming so popular these days. I am raising the subject because of a number of letters received recently in which readers are remarking about mysterious "dropouts" that they are noticing, even in some cases these have been apparent on new machines with brand new reels of tape. Upon investigation this is usually found to apply to tracks 1 and 4 only, i.e. the outer tracks of the tape. Any tendency for the tape to be crinkled, or any slight maladjustment of the tape recorder, can cause a loss of the intimate contact that is always required between tape and tape head, particularly on these outer tracks. There is, as far as I can see, little that can be done, other than pass the problem back to the manufacturer's service department.

It is my personal opinion, and I venture to suggest that these reports lend weight to it, that the introduction of four track tape recorders was a grave disservice to the whole field of amateur tape recording.

### RAPID RECORDING SERVICE

78s & LPs from your own tapes Master Discs and pressings

Recording Studio equipped with Bechstein Grand
Mobile Recording Van—"Off the Air" Service
Practising studios with or without accompanist
21 Bishops Close Church Lane, E.17 COP 3889



# LOEWE SOPIA Hi-Fi Tape Recorders

### PERFECTION IN

OPTACORD 403

 Twin Track 2 Speed 3½" and 1½". ● 6" reels giving up to 6 hours playing time ● Flat response 40 to 16,000 CP/S
 Push Button selection for Recording, Gram, Radio and Superimposing ● Rev. Counter, Magic Eye, Tone Control and Volume Control ● Extension Leads, 5 watt Output stage ● P.m. Dynamic Speaker ● A.C. Mains 110V to 240V Selector.

43 Gns.



As above but with 53 Gns. Track Deck.



**OPTACORD 412** 

TRANSISTOR BATTERY! 45 Gns. CAR BATTERY/MAINS RECORDER:

Twin Track Single 3₹ Speed taking 4‡ Reels ● Wide Band Speaker, Push Button Control, V/Control ● Magic Eye, Tone Control, Fast Rewind, Radio & Mic. ● Input Socket, W/ext. lead ● Operating off A/C Mains/batteries or

HIGHGATE ACOUSTICS

Ask our Representative to call, or see the complete range at our Showrooms.

71/73, GT. PORTLAND STREET, LONDON, W.I

Telephone: MUSeum 2901/6

### SOUTH LONDON TAPE RECORDING HI-FI CENTRE

RENOWNED


### PART EXCHANGE SPECIALISTS

and appointed agents for:

FERROGRAPH 4AN	 81 gns.	SONY STEREO 521			124 gns.
FERROGRAPH 422U	 110 gns.	TANDBERG Series			110 gns.
FERROGRAPH 808	 105 gns.	BRENELL MK 5			64 gns.
REFLECTOGRAPH "A"	 105 gns.	PHILIPS STEREO	•••	***	92 gns.
VORTEXION WVA	 £93.13.0	TRUVOX R7	***	***	82 gns.
BRENELL MK 5 "M"	 89 gns.	BEDS BIG		***	93 gns.

If you have outgrown your present tape recorder or hi-fi equipment and would like to own a more advanced machine, as used by professionals and serious tape recorder enthusiasts, contact us today for a free quotation.

We have thousands of satisfied customers throughout the British Isles. We also hold a large stock shop-soiled and second-hand machines at bargain prices.



FERROGRAPH 4AN, 81 gns.

Also in Stock:—
TRANSISTOR-BATTERY
Grundig TKi ... 29 gns.
Minivox B ... 23 gns.
Butoba MT5 ... 49 gns.
Philips EL3585 ... 24 gns.
Senezi ... 59 gns.

Tuners Amplifiers Microphones Transcription Units

### THE BEST NO INTEREST TERMS

20% DEPOSIT BALANCE 12 MONTHS

18-24 MONTHS TERMS AVAILABLE

FREE SERVICING—FREE DELIVERY—FREE TAPE OFFERS—200 MACHINES ON DISPLAY—OUR MAIL ORDER DEPARTMENT WILL DEAL WITH YOUR ENQUIRY BY RETURN. WRITE-PHONE-CALL FOR A QUOTATION ON YOUR MACHINE. A LARGE SELECTION OF USED TAPE RECORDERS. **TELEPHONE: BALHAM 7710** 

EARLSFIELD LTD. 266 UPPER TOOTING ROAD, LONDON, S.W.17

100 yards rom Tooting Broadway underground station: Opposite Tooting Market

### THE CALIBRATION AND USE OF TEST TAPES

PART 2——By A. TUTCHINGS

IN part one of this series we discussed the level on the tape and cleared up a few definitions. We now have to find how a recording characteristic is described in terms of a time constant of so many microseconds. It will be remembered that the surface induction of a tape defines the r.m.s. alternating flux density normal to the tape surface when the tape is not in contact with a magnetic material, and that it is convenient to use a recording characteristic which is asymptotic to two straight lines: a 6dB per octave line and a horizontal line. The dotted line of fig. 1 shows such a curve, which represents the open circuit voltage from a perfect, loss free, infinitely narrow gap head when playing a  $7\frac{1}{2}$  i/s C.C.I.R. test tape.

Now, such a voltage can be obtained from the circuit of fig. 2 if the product of C in microfarads and R in ohms equals 100. This time constant of 100 microseconds completely defines the

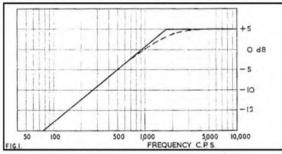
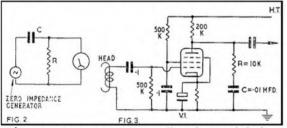


Fig. 1. 100 Microsecond Characteristic

curve and the component values could be .01 mfd and 10K, or 0.1 mfd and IK, or even 1 mfd and 100 ohms, providing the generator impedance is low, and the input impedance of the amplifier or meter is high, compared with R. At low frequencies the impedance of C is many times higher than R and the voltage across R is low. As the frequency is raised the impedance of C falls, and the voltage rises 6dB per octave until the impedance of C approaches R. When the impedance of C is equal to R the voltage across R is 3dB below maximum: this is because the voltage across C and R are not in phase. At higher frequencies the voltage remains nearly constant as the impedance of C is now less than R.

A time constant curve can be drawn very simply by making the two lines intersect at the frequency where the impedance of C is equal to R, dropping a point 3dB below the intersection, and then drawing a smooth curve to pass through the 3dB down point. The 3dB down point is known as the turnover frequency, and this is 1,600 c/s for a time constant of 100 microseconds.

A theoretical advantage of using a simple time constant recording characteristic is that the playback response can be



made the exact inverse of the recording characteristic by using the same time constant in a different circuit configuration.

Fig. 3 shows one way of using R and C in a playback amplifier. The impedance of C is high at low frequencies and almost the full possible gain of the amplifier is available to boost the low output of the head at these frequencies. The impedance of C falls with increasing frequency reducing the gain of the

amplifier to compensate the rising output of the head. At the turnover frequency the output is up 3dB, and at high frequencies the gain is controlled mainly by R, and remains sensibly constant. Fig. 4 shows the response of the amplifier circuit of fig. 2.

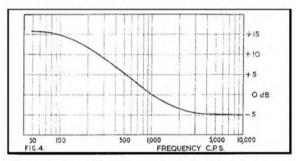
In practical recorder design the equalising time constant may be appreciably different from that of the recording characteristic because of head losses and wavelength effects which will be discussed later. This popular fallacy—that it is only necessary to use the recording time constant in the playback amplifier, must be firmly squashed. It is only valid for a non-existent, perfect head, and one of the prime functions of a test tape is to ensure that the amplifier equalisation compensates for the combined response of the tape and the head.

C.C.I.R. standards for professional recorders are: 35 microseconds (3.5 Kc/s turnover frequency) for 30 and 15 i/s, and 100 microseconds (1.6 Kc/s turnover) for 7½ i/s.

N.A.R.T.B. use a 50 microsecond time constant (3 Kc/s turnover) for all professional speeds: 30, 15 and  $7\frac{1}{2}$  i/s.

C.C.I.R. recommendations for the lower speeds are 200 microseconds (800 c/s turnover) for  $3\frac{3}{4}$  i/s and 400 microseconds (400 c/s turnover) for  $1\frac{2}{8}$  i/s. These time constants now seem to have been adopted in the U.S.A. also for the lower speeds, although earlier pre-recorded tapes used fiercer recording pre-emphasis which gave recorded time constants of 100 and 200 microseconds for  $3\frac{3}{4}$  and  $1\frac{2}{8}$  i/s respectively. These latter standards are still used by the designers of many low speed continental recorders.

With further improvements in tapes and heads, recording characteristics are being re-considered, and the latest B.S.I. re-commendation is 70 microseconds for  $7\frac{1}{2}$  i/s and 140 micro-



seconds for 3½ i/s. This at least has the merit of lining up with the 15 i/s 35 microsecond standard so that, theoretically anyway, the same test tape could be used at all speeds, and the frequencies halved or doubled according to the speed.

### **Head Losses**

So far we have been discussing the surface induction characteristic of the test tape when it is out of contact with a playback head. We should now see what happens when we put the two together. There are two kinds of head loss which may modify the response considerably from the surface induction characteristic of the test tape. They are (i) frequency losses and (ii) wavelength losses. The frequency losses of a head can be measured independently of a tape in several ways. A simple, but not absolutely accurate, method is to measure the impedance of the head over the frequency range, and to note the deviation from the 6dB per octave line which would be obtained from a pure, loss-free inductance.

A more accurate method is to feed an alternating flux into the head gap, by placing it near a current carrying conductor or a loss-free, ferrite head fed with a constant current at all frequencies, and again measuring the deviation. Fig. 5 shows such a loss curve for a typical head, and fig. 6 shows the output of this head when playing a 100 microsecond test tape.



### Lothian Tape to Disc Service

Speedy and efficient service with excellent results.

Highest Grade Professional Equipment

Used in all Cases.

### LIST OF CHARGES

### TAPE TO DISC TRANSFER

							••		
	Std.	 	45	rpm	( 31	mins)	8/9d.	per	side
7"		 	45 1	pm	(6	mins)	10/6d.	per	side
7"		 	331 1	·pm	(8	mins)	12/6d.	per	side
10"		 				mins)	14/9d.	per	side
12"	LP	 	331 1	pm i	(22	mins)	18/9d.	per	side
		(Time	s show	n are	e per	r side.)			

If tapes require editing a charge of 5/- is added.

### CUTTING ACETATE MASTERS FOR PROCESSING

7" Std.	 	45 rpm ( 3 mins)	25/- per side
7" EP	 	45 rpm ( 6 mins)	35/- per side
10" LP	 	331 rpm (15 mins)	55/- per side
12" LP	 	33½ rpm (20 mins)	75/- per side
D			

Prices for processing and supplying pressings on application.

### TAPE TO TAPE COPYING

7/6d. per half hour, plus cost of tape used.

Tapes may be full track, half-track or quarter-track recorded, at speeds of 3\frac{3}{4}, 7\frac{1}{2} or 15 ips.

### GEORGE JEFFREY LTD.

23 EARL GREY STREET, EDINBURGH, 3

Telephone: FOU 8389

FOR BEGINNERS
by John Borwick

7/6

PRICE

(plus 9d. postage)

\* THIS IS THE FIRST TITLE IN THE LONG-AWAITED SERIES OF HI-FI BOOKS, AND WE RECOMMEND IT THOROUGHLY TO EVERY ENTHUSIAST. READERS WHOSE PARTICULAR INTERESTS LIE WITH TAPE WILL FIND THAT CHAPTER 7 ALONE WILL MAKE THE BOOK WORTHWHILE. "HI-FI FOR BEGINNERS" IS THE IDEAL BOOX FOR EVERYONE WHO HAS JUST STARTED, OR IS ABOUT TO START THIS HOBBY.

MILES HENSLOW PUBLICATIONS LTD. 99 MORTIMER ST., LONDON, W.I



### THE USE OF TEST TAPES—(continued)

Wavelength losses mainly affect the ends of the frequency spectrum and they depend on dimensions of the head and gap.

Gap losses are perhaps the easiest to understand. A head with a 1 thou' gap can not "see" a 1 thou' wavelength on the tape because such a wavelength, or cycle, consists of two elementary magnets a N-S followed by a S-N for example. These exactly cancel within the gap length, and the flux around the head magnetic circuit is zero. In the same way a ½ thou' gap will give zero output at 15 Kc/s at  $7\frac{1}{2}$  i/s, or  $7\frac{1}{2}$  Kc/s at  $3\frac{1}{4}$  i/s. Most

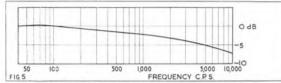


Fig. 5. Frequency losses for a typical head

modern heads try for a ¼ thou' gap, but manufacturing tolerances sometimes let through the odd one which is nearer ½ thou'.

Another gap trouble can show up if the gap is not absolutely straight, or if the sides not parallel. Thus the playback equalisation may have to include a certain amount of top lift to compensate for the short wavelength losses in the head. The only foolproof way of measuring and dealing with such effects is to play a good quality test tape and to alter the equalisation until a level playback response is obtained over the desired frequency range.

Long wavelength losses are not so well-known, and are less easy to explain. It is obvious that if the total pole face length of a head is, say, half an inch, then it cannot pick up very much flux from a two-inch magnet on the tape, so that every head has a low frequency cut off which is a function of the tape speed and the biggest dimension of the head. Such a roll off only occurs when the profile of the head is smooth and roughly semicircular in shape. If the pole pieces have any abrupt discontinuities or corners, then a much more serious effect can occur in the form of large peaks and dips in the low frequency response of the head. These are caused by the "corners" of the

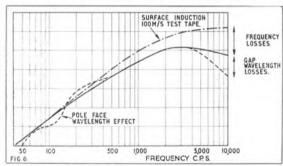


Fig. 6. Typical head response

head acting as a secondary, long wavelength gap which suffers the same maxima and minima effect as the normal gap, but which can in addition add or cancel the output of the short wavelength gap to give a ragged response which extends well into the middle frequency range of the recorder.

A sure way of identifying any wavelength effect, which is a function of the "geometry" of the head, is to see whether it moves up or down the frequency response with corresponding changes of tape speed—i.e. if halving the speed of a recorder causes a peak or dip to recur at exactly half the original frequency, then it is certainly a symptom of "wavelength wiggles".

It should be clearly understood that such effects only occur during the *playback* of a tape. Frequency losses in a head, however, affect both recording and replay.

It will be seen, therefore, that a properly calibrated test tape can give complete information on the playback characteristics of a recorder, and that, in addition it can help indirectly in recording equalisation and volume indicator calibration.



Approved by the manufacturers of the incomparable Ferrograph Recorders whose decks are drilled and fitted to accept the incomparable Bib Splicer.

### RECORDING Tape splicer

Gives you a professional touch! This handy precision tool lets you edit tapes quickly and accurately—with no tape wastage and no post-editing clicks. The Bib Tape Splicer can be mounted directly on the tape deck. It uses all your odd lengths of tape, and pays for itself in tape saving over and over again. Bib value at 18/6!





### TAPE REEL LABELS

For identifying recorded tapes. Self adhesive—for typing or writing. Space provided for title, composer, date, speed and type of tape. 24 in a packet for 2/6d.



AT YOUR DEALER'S NOW!

In case of difficulty, send remittance to: MULTICORE SOLDERS LTD.
MULTICORE WORKS, HEMEL HEMPSTEAD, HERTFORDSHIRE
MII



### WITH A Valuadio CONVERTER

A Valradio converter enables you to operate your tape recorder from car, boat or caravan battery, or any other source of low voltage or D.C. supply, making it possible for you to record outdoor events, or dictation, or to provide entertainment when you go on holiday or picnics, etc.

Prices range from £6.10.0., many models available





ALRADIO LTD.
Dept., TR/C.,
Browells Lane,
Feltham, Middlesex
Tel. Feltham, 4242



Valradio and Stereosonoscope are the registered trade marks of Valradio Ltd.

NAME\_\_\_\_\_ADDRESS\_\_\_\_\_

# **PROFESSIONAL**



DIVISION OF

### COLUMBIA BROADCASTING SYSTEM

now available to all recorder users



Specially prepared fine magnetic iron oxide dispersion; precision and uniformity in processing with quality control at all stages—these are some of the features that result in C.B.S. Tapes giving you extended frequency range, better wearing; better transients and the chance to make magnificent recordings from all sources even on quarter track at 3½ i.p.s. In all sizes—standard, long play and double play. long play and double play.

Particularly recommended for ‡ track and stereophonic uses.

### BETTER QUALITY FOR

	5"	52"	7"
Standard 1½ Mil	600′ 17/6	900′ 23/-	1,200' 27/6
Long Play   Mil	900′ 21/-	1,200′ 25/-	1,800′ 35/-
Double Play ½ Mil	1,200′ 34/-	1,800′ 45/-	2,450′ 56/-
Standard Mylar	600′ 21/-	900′ 28/-	1,200′ 35/-
Long Play Mylar	900′ 25/-	1,200′ 32/-	1,800′ 47/-
Double Play Mylar (Tensilised)	1,200′ 42/-	1,800′ 55/-	2,400′ 68/-

- \* With leaders and stop foils
- ★ Superb quality at 3½ i.p.s.
- \* Long wearing
- Recommended specially for four track instruments
- Consistently high quality in all grades

**CBS TAPES** 

DESMOND BURGESS & CO. 12-16 WATLING ST., LONDON, E.C.4 CITY 2238



typifies the interest shown by enthusiasts in the Wharfedale

## SLIMLINE 2



The Wharfedale Slimline 2 is fitted with special 12" and 4" units with polystrene cones. Patent Applica-tion No. 46738/61. The attractive cabinet is suitable for wall, floor, or table mounting.

SIZE: 25" x 20" x 7".

WEIGHT: 32 lb.

UNITS: PST 12/RS: PST4.

RANGE COVERED: 30 to 15,000 c/s. Power Handling 15 watts R.M.S. or 30 watts peak. Back fitted with glass plates for vertical and horizontal wall mounting. PRICE £22:10:0.

Tropical models available. Descriptive leaflet on request.



BRADFORD, Yorkshire

Tel .: Idle 1235/6

Grams:

Wharfdel', Idle, Bradford

## our readers write

. . . about pre-recorded tapes

From:-S. A. Cisler, 637 Upland Road, Louisville 6 Kentucky,

Dear Sir:-To comment on Mr. George's letter that there are a wealth of pre-recorded tapes at 33 i/s stereo on the Continent

and the U.S. I fear he is operating on an illusion.

Having spent almost three months in 10 countries from Moscow to Portugal running down pre-recorded tapes in Europe I can honestly say that England has the greatest variety available in the continental scene. Only about 12 were found in Germany, none in Russia, about ten in Scandinavia, none in France, Austria, Holland, Belgium, Portugal, 5 in Switzerland. This does not include some of the American titles being sold abroad. Just originals. Most of these were at 7½ i/s and were very high priced.

In the U.S.A. the use of 3\frac{3}{4} is about out of the picture. Only about 100 titles are available on the RCA and Bel Canto catalogues and these are on cartridges for the slower speed. Virtually no two-track 7½ stereo tapes are being produced any more. Everything is four track stereo at 7½, and this appears to be the speed for the future, barring any unusual new technical development which has not appeared on the horizon. The early rumours of a 17 i/s cartridge has not been borne out by any production or announcement of plans. So, quality of sound still needs in most makers' opinion the 71 speed.

The variety of items available in the English tape catalogues is only matched by the American catalogues, and because of music copyrights and recording society problems, many of these are not available for sale overseas, although the curtain is lifting slowly with the arrival on your scene of the Audio Fidelity, Concertapes, and some Capitol items through new English distributors. Meanwhile, the U.S.A. has no imported tapes of any number or quality, apparently because none are

being produced except in England.

So, Mr. George, look to your own stores to supply you with a larger variety of the 33 i/s speeds than the U.S. can or will. Yours faithfully.

... about a recording 'den'

From:-T. Robinson, "Crepello," 17a St. Anne's Road, Whitstable, Kent.

Dear Sir:-I am seriously considering having a small recording "den" built at the end of my garden. The maximum width can

be 6 ft. and the maximum length 12 ft.

I shall be interested to hear whether any of your readers have attempted a similar project, and shall be very grateful for any advice and assistance which may be available in the light of experience. I am thinking in particular of the most satisfactory methods of construction, i.e. timber, brick, concrete blocks etc. types of most suitable flooring and internal wall finishes; the best method of sound insulation at a reasonable cost, and suggested layout of equipment. My main set-up will still be indoors, but I am thinking of a small type amateur studio, with recorder, gram. FM/TV tuner, mixers etc. and associated facilities-in other words, a little studio where I can disappear from the overpowering competition of children and television to do a little peaceful tape exchanging, documentary, copying, and all the 101 other recording jobs which require a little peace and quiet. Yours faithfully.

... about 4-track recording

From:-D. Casburn, 63 Roseville Road, Leeds 8.

Dear Sir:-I feel I must reply to Mr. A. Bartlett Still's letter in the November issue of The Tape Recorder, on the subjects of 4-track recording and playing time.

To many people, such as myself, playing time is extremely important and not merely a "fetish" as Mr. Still calls it. I admit that some manufacturers have overdone things rather by

introducing 15/16 i/s, but I think a fairly slow speed such as 3} i/s, is necessary on many occasions. As a music-lover, my only interest in tape recording is in building up a libary of symphonic music on tape. Now many symphonies last for well over an hour. What should I do if I had Mr. Still's "ideal" recorder which

he mentioned-7½ i/s full track-, and wanted to record say. Beethoven's Choral Symphony? (which lasts from anything up to 70 minutes and possibly longer according to whichever conductor happens to be in charge). Even with double-play tape on a 7 in. spool, it would give me only 64 minutes recording time, and I would run out of tape before the end. Some works last longer than the example given. In cases like this, 31 i/s is absolutely necessary to ensure sufficient unbroken recording time, though I record at  $7\frac{1}{2}$  i/s whenever possible.

Then there is the question of expense. My tape library at present consists of well over 100 works, and is constantly being added to. Most of the recordings are \frac{1}{2}-track, but my more recent ones are 4-track. Altogether, I have about 40 reels of tape (mostly 1,200 ft. and 1,800 ft.), which have cost me a small fortune.

Think how many more reels of tape I should have needed to buy, if I had been unfortunate enough to possess Mr. Still's 71

i/s full-track machine!

My four-track recorder has been a great boon to me. By halving the cost, it has enabled me to record unfamiliar musical works-which I otherwise would never have thought of recording because of the expense of \frac{1}{2}-track work—and so has been of considerable educational value to me. Though 4-track recording has some disadvantages-the most serious to my mind, being that defects in the tape itself are more liable to show themselves in the form of "drop-outs"-I am glad to say that most of my 1-track tapes have turned out extremely well. All of them have been recorded from my V.H.F. tuner; and when played back through my high-fidelity equipment, they give excellent quality-far better, in my opinion, than the quality obtained from most commercial disc recordings, which have far too much top, too little bass, and very likely, surface crackle into the

No Mr. Still, unless the tape recording fraternity consists mainly of millionaires who can afford vast quantities of tape, I am afraid that 7½ i/s full-track recording, is not likely to prove very popular. Yours faithfully.

. . . about imperfect erasing

From:-Rev. D. W. Bell, The Presbytery, 5 Station Road, Stone

Dear Sir:-With reference to B.E.C.J.'s problem of imperfect erase (December, 1961, p. 528), a similar experience of mine

allows for another possible solution.

Getting at the "viscera" of the Spectone 161 is a simple and straightforward matter-one removes eight screws, lifts upwards from the front, and everything is displayed for inspection: rest the two back corners on the supporting ledges, prop the front edge against a suitably-firm object, and you may work unhampered. However, in doing all this one may pull taut the thin leads connected to the panel of jack sockets set in the rear of the case, and so snap one off.

After getting inside to change a resistor (for using a different microphone), I found that erase was incomplete: the answer, after frantic cleaning of heads, etc., turned out to be a broken lead on the "Erase Cut-out" socket! (Presumably the partial erase was from the bias voltage in the "Record" head). Yours faithfully.

TAPE RECORDERS · AUDIO EQUIPMENT · DISC **CUTTING STD & LP FROM TAPE** STUDIO FACILITIES · HIRE SERVICE · SALES · EXCHANGES

#### MAGNEGRAPH

I Hanway Place, London, W.I

Tel: LAN 2156

## FOR ONLY £8

YOU CAN BUY A PROFESSIONAL

#### RIBBON MICROPHONE COMPLETE WITH DESK STAND

The M8A is a new ribbon microphone from Film Industries; it employs the highly successful ribbon assembly that is used by recording and broadcasting studios throughout the world. By improved manufacturing methods we are now able to make these available at a price within the reach of all serious enthusiasts.

PRICE £8

All impedances and complete with desk stand and 12ft. screened cable.

Get the best from your recorder-

BUY A FILM INDUSTRIES MICROPHONE.

send for full details:

FILM INDUSTRIES LTD. 90 BELSIZE LANE. N.W.3

Tel: HAM 9632







# PHILIPS

TAPE RECORDERS

at the

# CHELSEA RECORD CFNTRF



I The brilliant new batteryoperated mobile recorder

2 The professional recorder at YOUR price 59 GNS

3 The Family Tape Recorder! Four Tracks!
Super-imposing facilities
34 GNS

and all records and equipment

203 KINGS ROAD LONDON SW3 FLA 2596

# TAPE RECORDER COVERS



Smart, waterproof cover to give complete protection to your tape recorder. Made from rubberised canvas in navy, wine, tan, grey and bottle green with white contrasting pipings, reinforced base, handy zip microphone pocket and name panel.

894 SERBOOD ERBOOG	Mark Broker	and Million Street Street	E 668			
			Philips E	L3515	57	7/6
	0000 <b>18</b> 10			L3541/15		7/6
	er e		Cossor I			7/6
	0000 <b>13</b> 000			101		3/-
COURT STATE		A STATE OF THE PARTY OF THE PAR	Stella ST	155		3/-
400 0000		Service of the last of the las	ST	15.4		1/6
400	13.30					
C	1200	****	Saja MK			16
Grundig T		49/6		icorder		3/-
	K.5	55 -	Saba			3/-
	K.8	63/-	Wyndsor	Viscount		/-
	K.14	59/6		Victor		/-
., Т	K.20	52/6	Elizabeth	an Princess		)/-
., T	K.24	55/-	100	Avon	60	)/-
	K.25	55/-		Escort	57	16
., T	K.30	60/-		Major		1/-
	K.35	63/-	1	FT.1	66	1-
	K.50	60/-		FT.3		1
	K.55	63/-	Fi-Cord			1/6
~	K.60	75/-*		4 track stere		1/-
	K.830/3D	63/- *	Harting S			1-
		201	Fidelity A			1-
Telefunker			Walter I	01		1-
	OF		Simon SP			1-
,,					63	1-
**	75/15	55/-		(complete		
**	76K	55/-	strap)			/6
n " a	77K	T	Brenell M		77	
Philips 810		57/6		star	69	
,, 810		63/-	Minivox		61	
	3538	63/-	Robuk Ri		67	10
	3542	63/-		hour nocke		
., EL.	3536	70/-	†Pric	e to be ann	ounced.	
	DD/	IAVAI	& SON	IC IT		
-	. Brc	PAAIA	a 301	13 L1	U.	

24-28, GEORGE STREET, HULL Tel: 25413, 25412

FAULTY OF RECORDING RECORDING INCOMPLETE ERASURE

DIRT

# THE ONLY REALLY SAFE SCIENTIFIC CLEANING METHOD!

Recommended by leading manufacturers

Many tape recording faults are due to oxide deposits from the tape on the record and erase heads.

You can overcome these by using . . .

# KLENZATAPE

NOISY PLAYBACK DISTORTION A completely safe cleaning method developed by sound engineers, to clean delicate and inaccessible surfaces. You merely play through the KLENZATAPE (supplied on two spools) using the special KLENZATAPE cleaning fluid.

IT'S QUICK-IT'S EASY-IT'S KLENZATAPE!

Available at leading Casters. If you have any difficulty, write to





METRO-SOUND MFG. CO. LTD

19a BUCKINGHAM ROAD,

LONDON, N.t.

Telephone: CLIssold \$506/7

Look for the bright red pack with the polythene storage wallet.
Price 12/6d

# TAPE, RECORDERS & ACCESSORIES

FIRST DETAILS OF NEW PRODUCTS

• We remind our readers that notices of equipment listed and illustrated in this monthly feature are in no sense reviews. When figures, specifications and diagrams are published, these data are extractions from manufacturers' lists. When samples of this equipment are submitted for test, they are passed to our technical contributors, whose reports are published in a separate section.



WYNDSOR INTER-NATIONAL FOUR-TRACK RECORDER


WYNDSOR RECORDING CO. LTD., have produced a new model for this year's Audio Festival—the International Recorder priced at £78 15s., with microphone.

The layout is a breakaway from the conventional design in so far that the deck is in the vertical position. The specification states that it is a four track, two speed recorder ( $7\frac{1}{2}$  and  $3\frac{1}{4}$  i/s) with a frequency response of 40-20,000 c/s ( $7\frac{1}{2}$ ) 40-12,000 ( $3\frac{1}{4}$ ) both  $\pm 3dB$ . A recording level meter is fitted together with separate bass and treble controls, 8 in. speaker, facing the rear of the machine, three inputs and three outputs, monitoring through internal speaker. Pause control with lock and tape position indicator.

A ribbon microphone can be applied for the price mentioned above but enthusiasts already well stocked with microphones may purchase the machine for £72 9s.

Further details of the International may be obtained from the manufacturers Wyndsor Recording Co. Ltd., Wyndsor Works, 2 Bellevue Road, Friern Barnet, London, N.11.

Three New Miniflux Heads



The photograph shows left to right: Type N Stereo Head, Hall effect head without shield, and a four-channel head.

DETAILS of three further Miniflux magnetic heads have now been released. The most interesting of these is a record/playback head in which the output EMF is not obtained by the normal electro-magnetic induction principles, but is dependent on a phenomenon known as the Hall Effect.

As is well known, the normal magnetic head gives an output EMF which is dependent on the rate of change of induced magnetic flux from a moving tape and the output thus rises with frequency until various losses take over and the output drops. With the Miniflux head type HK 3/3ON, an output EMF is obtained which is independent of this effect and will give a D.C. output from a stationary recorded tape. The head is also provided with normal windings for recording purposes.

Of more general interest will be the new series "N" stereo heads for domestic and professional applications. These heads which are shorter than the previous types are provided with two screw bosses at the rear of the mu-metal housing for mounting on a simple bracket for azimuth adjustment.

The third type available is a four-channel head designated as Type WN /05/4K which is adaptable to provide 4, 8 or 12

channels on 1 in. wide magnetic tape.

Production has now commenced on these new heads at the Technisch-Physikalisches Laboratorium, Munich, who have also developed a new range of full track heads (0.25 in.) which will be available in production quantities later this year. Further information can be obtained direct from: Miniflux Electronics Ltd., 8 Hale Lane, London, N.W.7.

Tape Height Adjusters

DETAILS were given in last month's issue of Tape Height Adjusters. These ensure that tapes are not damaged due to contact with the spool rim. Manufacturers: Rawson and Panton Ltd., 107a Lion Road, Bexleyheath, Kent.



A New Fi-Cord

FI-CORD announce a new recorder—the 202. This is a mains battery machine with speeds of  $7\frac{1}{2}$  and  $3\frac{1}{4}$  i/s and is the successor to the Fi-Cord IA. Other features of the 202 include: fast forward and rewind, Vu-meter, four inch spools, resettable counter, manual and automatic volume control, built-in loudspeaker and low and medium impedance input sockets. The batteries are loaded into a easy-to-remove cassette and a warning light indicates when the batteries should be replaced. A safety record switch is fitted and the machine may be remote controlled if required. Accessories available include carrying case, choice of microphone and power packs for mains and car. The price, £69 6s., includes long life mercury batteries and tape. Makers Fi-Cord International, 40a Dover Street, London, W.1.

## **AUDIO LEARNING**

USE YOUR TAPE RECORDER OR GRAMOPHONE FOR SELF-IMPROVEMENT

Here are a few of the tapes and discs issued by Educational Recordings Ltd.

SLEEP LEARNING MIND MANAGEMENT SELF-HYPNOSIS
PRACTICAL HYPNOTISM SAFE SLIMMING POSITIVE PERSONALITY
"PERSONAL" RECORDINGS

INTERESTING BROCHURE

describing our full range of helpful recordings gladly sent post free under plain cover and without obligation. Write now!

To EDUCATIONAL RECORDINGS LTD.

Dept. 13, 21 Bishops Close, Church Lane, London E.17

# For High Fidelity Stereo and Monitoring...



# S. G. BROWN SUPER

#### **HEADPHONES**

The "Super K" Headphones are the newest product of S. G. Brown Ltd. and are designed especially for High Fidelity Stereo requirements. They are attractive in appearance, extremely comfortable to wear and incorporate plastic head band and earpieces.

Low impedance type list price £6.10s. per pair



Ask for fully detailed and illustrated leaflet from:

S. G. BROWN LTD.
SHAKESPEARE STREET, WATFORD,
HERTS. Tel. Watford 27241

Technically Luxurious"
HI-FI TAPE UNITS

The most economical way to add tape to your existing system. These units consist of a "Series 80" Deck with pre-amp and recording amplifier, push-pull erase bias oscillator and power supply, all mounted in an attractive plinth. Easy connection to mains and hi-fi amplifier, radiogram or even goodclass radio. Precision engineered by Truvox—the ideal add-on unit.

Model PD82 Standard 2-Track £42.0.0 Model PD83 Professional 2-Track £48.10.0 Model PD84 Standard 4-Track £46.0.0

Model PD85 Professional 4-Track £52.10.0 Model PD86 Stereo {-Track £63.0.0 Model PD87 Stereo}-Track £63.0.0

# TRUVOX 80

Full technical details of these units, complete Tape Recorders and Tape Decks from

TRUVOX LIMITED

Model

NEASDEN LANE, LONDON, N.W.10 Tel.: Dollis Hill 8011

# Ferrograph (Appointed Dealer)



AMPEX and Ferrograph Tape Recorders—see and hear these fine instruments at Nusound's London Showrooms, where we display a representative range of high quality Recorders and Audio equipment. You are cordially invited to visit us.

IT PAYS TO DEAL WITH A SPECIALIST.

# Accessories For Your Ferrograph

#### The Nusound "Numix"

The "NUMIX" is a convenient mixer which enables a Ferrograph user to mix and fade at will two programmes, from microphone and radio/radiogram. Alternatively, speaker output sockets from power amplifiers can be used. Any combination of two programmes is possible with the Nusound "NUMIX" device. Price: £4.7.6. Radio Lead complete 7/6.

Write for leaflet on "NUMIX" and "MONITOR"



# NUSOUND RECORDING CO.

35 CRAVEN STREET, W.C.2. TELEPHONE TRA 2080

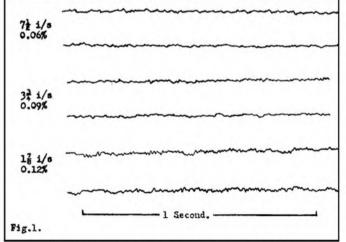
# EQUIPMENT REVIEWED



THE TANDBERG SERIES 6 TWO TRACK STEREO RECORDER

Specification: Tape speeds: 7½ i/s, 3¾ i/s and 1¾ i/s. Speed accuracy: relative accuracy, repeated playback ±0.2% or ±3.6 secs in 30 mins. Absolute speed tolerance: ±1%. Frequency response:  $7\frac{1}{2}$  i/s, 40-16,000 c/s  $\pm 2dB$ ,  $3\frac{3}{4}$  i/s, 40-10,000  $\pm 2dB$ ,  $1\frac{7}{8}$  i/s, 55-5,000 c/s  $\pm 2$ dB. Signal noise ratio: 53dB for 3% tape distortion, 58dB for 5% tape distortion. Recording amplifier distortion at peak recording level: below 0.5% Crosstalk: better than 70dB at 400 c/s, better than 30dB at 50 c/s. Wow and flutter: Better than 0.15% at 7½ i/s, better than 0.2% at 3½ i/s, better than 0.3% at 17 i/s. Output: a tape recorded to 3% distortion will give 1.5 volts out. Inputs: Microphone 1.25 milli volts at 5 meg. impedance, low level input 5 milli volts at 100K impedance high level input 50 milli volts at 1 meg impedance. Heads: three heads for erase, record and playback respectively. Erase and bias frequency: 78 ±2Kc/s. Motor: Hysteresis synchronous motor, system Papst. Wind: approx 2 mins in either direction for 1,200 ft. of tape. Dimensions: teak cabinet 16 × 12 × 6 in. Weight: 25 lb. Retail price £115 10s. from Elstone Electronics Ltd., Edward Street, Templar Street, Leeds, 2.

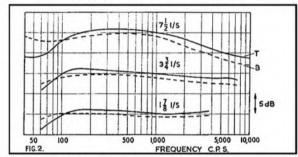
THE four track version of this machine was reviewed in the February 1961 issue of this magazine and it is interesting to see how closely the replay and record-replay responses agree on two models spaced nearly a year apart in production. The signal noise ratio is improved by 3 to 6dB because of the wider



track width, but meter readings do not tell the full story, and it is necessary to listen very carefully to the reproduction and background noise to appreciate the subtle improvement provided by the wide track.

In the early review I mentioned that that almost the only effect of switching to the lowest speed was a slight increase in the "grain" of the noise; now this clue has almost disappeared, and operation of the A-B switch, which gives an immediate comparison between the original and recorded signals, simply limits the bandwidth by about one octave, i.e. from 10 Kc/s to 5 Kc/s, at  $1\frac{\pi}{8}$  i/s. If wow, flutter and inter-modulation are sufficiently low it is amazing how many programmes "get by" with the curtailed frequency response, and I would like to shut up a few dozen advertising copy writers in a room with this machine for a few hours to demonstrate to them that frequency response is not the most important factor in a high quality tape recorder.

For readers who did not see the original review, let me explain that this is a two track stereo recorder with separate record and replay amplifiers and heads, but with no power amplifiers or



inbuilt loudspeakers. Cathode follower outputs provide up to 1.5 volts r.m.s. output for feeding external power amplifiers. The incoming programme can be compared directly with the recorded signal by operation of the A-B switch, and facilities are provided for cross recording from one track to the other so that very complex tracks may be built up without degrading the quality by crude superimposition.

#### Wow and Flutter

The fluttergrams of fig. 1 show that the short term speed constancy far exceeds the specification, with total wow and flutter readings of 0.06, 0.09 and 0.12% r.m.s. at the three tape speeds of 7½, 3½ and 1½ i/s. Two pen traces are given for each speed, one at the beginning of a reel and one near the end. There seems to be no speed disturbance due to any rotating component, and there was no trace of the usual adding and cancelling effect as the recorded and replay flutters came in and out of step. The integrated meter readings were rock steady and repeated exactly each time the machine was switched on. Once again, tribute must be paid to the Papst external rotor hysteresis synchronous motor and to the superb finish' of the capstan and bearings of this machine.

The absolute speeds were checked and found to be exact within the confidence limits of my test equipment which is well within plus or minus 0.5%! A glance at the service manual shows why the mechanical performance is so good; no less than 10 pages are devoted to the exact alignment and setting up of each component of the tape transport system.

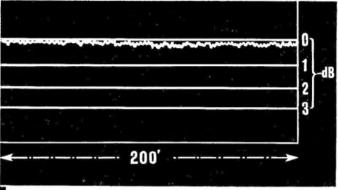
#### Play only Responses

The curves of fig. 2 show the responses from 100, 200 and 400 microsecond test tapes at the three speeds of  $7\frac{1}{2}$ ,  $3\frac{3}{4}$  and  $1\frac{7}{4}$  i/s. The 6dB fall in high note responses at  $7\frac{1}{2}$  i/s indicates that the playback equalisation is matched to the N.A.R.T.B. 50 microsecond characteristic at this speed, but that the lower speeds conform to the C.C.I.R. recommendations of 200 and 400 microseconds.

It will be seen that the bass response of the top track channel (solid curve) falls below 100 c/s, but that the bottom track response is more level.

Fig. 3 shows the overall record-replay responses. The same bass cut persists on the top channel, and as the difference re-

(Continued on page 133)



# This is an outline . . .

of the penrecording made by F. C. Judd, A. Inst. E., Technical Editor "Amateur Tape Recording"

# On Doubleplay Polyester 'ELECTRONIC WORLD' TAPE

Mr. Judd's other test findings include:-Maximumdrop-out, on any grade, less than 1.5 dB. Uniformity of output; Double Play Polyester  $\pm$  0.25 dB; Long Play Polyester better than  $\pm$  0.5 dB; Standard Play Acetate  $\pm$ 0.5 dB. Noise level measurement recording and erase tests: Satisfactory in every way, even on a domestic tape recorder.

# DE VILLIERS (Electronic World) LTD. 16d Strutton Ground, London, S.W.I

#### STANDARD PLAY (Acetate base) 3in. spool 175ft. 4 spools for 18/or 48/- dozen 300ft. 4 spools for 25/-4in. spool 5in. spool 600ft. 2 spools for 25/-5¾in. spool 850ft. 15/- per spool 7in. spool 1,200ft. 17/6 per spool LONG PLAY (Polyester Base) 3in. spool 225ft. 4 spools for 22/or 60/- dozen 450ft. 2 spools for 20/-4in. spool 5in. spool 900ft. 2 spools for 33/-53in. spool 1,200ft. 22/6 per spool 7in. spool 1,800ft. 29/- per spool DOUBLE PLAY (Special polyester base) 3in. spool 375ft. 4 for 36/or 100/- per dozen 4in. spool 600ft. 2 for 27/6 5in. spool 1,150ft. 25/- per spool 53in. spool 1,750ft. 33/- per spool

7in. spool 2,400ft. 42/6 per spool

I enclose remittance for £

BLOCK LETTERS PLEASE

Name

# BUTOBA

TRANSISTOR BATTERY
MAINS RECORDER



"The Butoba looks so good, is so cleverly designed, performs so well, that your reviewer had to be firm with himself to keep his superlatives within bounds."

- Mr. John Borwick, Technical Editor of a leading tape recording magazine.
- Two speeds, 3<sup>2</sup>/<sub>4</sub> and 1<sup>2</sup>/<sub>8</sub>, with frequency response of 50 to 13,000 cycles at 3<sup>2</sup>/<sub>4</sub>, i.p.s., giving true mains machine high fidelity.
- Very high quality playback through large-sized 7" × 5" internal speaker, with full 1.2 watts output (not just milli-watts).
- Adjustable Treble Control operative on playback and record, giving high fidelity from widely different sound-sources.
- Monitoring facility, with magic eye and 'phones, off mike or radio/gram. recordings.
- High sensitivity level—no lack of gain with this machine.
- Very low background noise level—lower than on many mains machines, 40dB.
- Playback through radio or amplifier, with or without recorder's speaker operating.
- "Buy-anywhere" normal flashlight U2 batteries—not special radio-type batteries. Life up to 50 hours with standard cells.
- 5" reels of tape can be used, giving 4 hours, with d.p. tape on 1\frac{1}{8} r.p.s.
- Interchangeable Mains converter for home use or use with car battery.
- Prompt service facilities.
- Designed and engineered by an old-established firm which for years has produced precision clocks and watches, then clockwork tape recorders, and now, for the last five years, all-battery recorders. This valuable experience has culminated in the unique Butoba MT5.

Full details of the machine and accessories from:

DENHAM & MORLEY LTD.,

Denmore House, 173-175 Cleveland Street, London, W-1 Tel. EUSton 3656-7

Mail only, cash with order

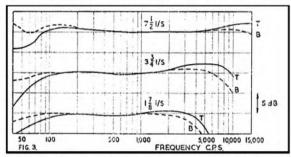
#### EQUIPMENT REVIEWED—(continued)

mains roughly constant at all three speeds, it would seem to indicate an amplifier rather than a head effect. The high note fall on the lower track is, however, obviously a wavelength effect and, as it does not show on the test tape responses, can only be due to recording pre-emphasis or bias. I would guess that a slight reduction of bias on the bottom track would match the responses very closely.

The magic eye beams closed at a recorded level 11dB above test tape level and the input signal could be increased by a further 3dB before the tape distortion reached 5%.

#### Signal noise ratio

Hum and noise, with no tape, was 43dB below test tape level on the top track, and 46dB below test tape level on the bottom



track. Thus the channel with the bettter bass response also gives the best signal noise ratio. Listening tests and visual examination of the noise on a cathode ray tube showed that hum and noise were present in almost equal proportions, but that the main background noise was due to very low level microphony in the input stages of each amplifier. If we add the 12dB margin between test tape level and the 3% peak recording level we obtain the very satisfactory figures of 55dB and 58dB for the top and bottom channels respectively. The composition of the residual noise is of academic interest only and I only mention it to indicate that valve hiss was of completely negligible proportions.

I could measure no difference between bulk erased tape noise and the noise of tape recorded on the machine, in fact most of the latter readings were a fraction fo a dB lower, but this probably only means that a little hum or microphony was recorded and cancelled a little of the playback noise. This "splitting of hairs" on the last remnant of the noise only underlines the fact that it has been reduced to the absolute limit and is an order of magnitude lower than a normal domestic recorder with a signal noise ratio of 40dB or so.

#### **General Summary**

Comment: This machine can be inserted between a V.H.F. tuner, or hi-fi control unit, and the widest range amplifiers and loudspeakers and you literally "do not know it is there" at a tape speed of  $7\frac{1}{2}$  i/s. At  $3\frac{1}{2}$  i/s there is a just discernible "thickening" of complex high frequency programme content, due almost certainly to intermodulation in the recording medium, the tape itself. Even at the lowest tape speed of  $1\frac{1}{2}$  i/s it needs a sharp ear and a really good programme source to be sure, every time, whether you are listening via tape or directly.

The only snag I can see in owning such a machine is that you would have nothing left to look forward to in the way of actual recording improvements—better recording tapes perhaps—or better microphones or auxiliary equipment—but the little A-B switch would always convince you that the recorder itself was blameless!

Has it no vices then? Yes, one very little one: If you thread a tape through the recording channel and into the take-up reel slot, and then try to take up the slack by rotating the take-up reel, you find that the supply reel rotates in the other direction and promptly pulls the tape clear of the right-hand reel. Even

so I think I could learn to live with it!

\*
SHURE
UNIDYNE III
MODEL 545
CARDIOID
DYNAMIC
MICROPHONE
\*

Manufacturer's Specification: Type: Dynamic. Frequency response: 50-15,000 c/s. Output level: Low, -77dB. High, -55dB (0dB=1 volt/dyne/cm²). Impedance: Dual, choice of 50-250 ohms or high. Polar pattern: Cardioid, uniform, with frequency, symmetrical about axis. Magnetic circuit: Uses Alnico V magnet. Case: Die cast zinc and "Armo-Dur". Finish: Satin chrome and black. Cable connector: Equivalent to Amphenol MC4M plug. Cable: 18 ft., 3-conductor shielded. Dimensions: Length 5½ in.; diameter 1½ in. Nett weight (less cable): ½ lb., packaged weight 2½ lb. Furnished accessories: A25B swivel adaptor. Optional accessories: A86A cable type transformer, S33B desk stands. List price: £28 6s. 8d. From Shure Electronics Ltd., 84 Blackfriars Road, London, S.E.1.

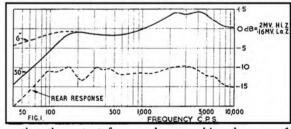
THIS is a single element cardioid microphone which works on the moving coil principle. Both sides of the diaphragm are open to the sound field, but sound only reaches the back of the membrane after passing through a resistive phase changing network. The force moving the coil is proportional to the difference in sound pressure between the front and back of the diaphragm.

#### Operation

A logical point to start an analysis of this microphone is at 200 c/s, where the mass of the diaphragm tunes with the compliance of the surround to give maximum coil velocity for a given applied force. Above this frequency the force moving the diaphragm must increase linearly with frequency to overcome the mass reactance of the moving system. This is achieved by making the path length from front to back of the diaphragm small compared to the wavelength of the incident sound so that the phase difference, and therefore the pressure difference, rises with frequency to maintain a constant coil velocity at all frequencies. Below resonance the response falls when the microphone intercepts a plane wave front, but if the wave front is spherical, as in close talking, the phase difference is increased and the response is nearly level.

#### Response

The top curves of fig. 1 show the frequency response for normal and close talking positions. The dotted lower curve



shows that the output for sound approaching the rear of the microphone is down 10 to 12dB over most of the frequency range. This is because the phase change in the acoustic resistance

(Continued on page 135)

A. Tutchings.

# BUY BEFORE THE BUDGET! AND NO PURCHASE TAX

WE HAVE THE BIGGEST SALES IN THE COUNTRY! WHY?
BECAUSE WE GUARANTEE YOU THE BEST TERMS.

They include:

DEPOSITS FROM ONLY 10% 

UP TO 2 YEARS TO PAY 
SPECIAL FREE OFFERS COMPLETELY FREE SERVICING—NO LABOUR CHARGES FREE DELIVERY ANYWHERE IN U.K. 
NO PURCHASE TAX—AT PRESENT COMMISSION PAID ON SALES YOU MAKE FOR US 15% INTEREST PAID ON YOUR DEPOSIT SPECIAL CUSTOMER DISCOUNTS ALL TAPES, MICROPHONES ACCESSORIES ALWAYS IN STOCK and lots more besides.

As THE APPOINTED MAIN AGENTS for ALL the best makes, our Mail Order Department specialises in orders by post with thousands of sales throughout the whole of England, Scotland, Wales & N. Ireland—order from us wherever you live—You get cheaper terms, faster delivery, better service from us.

Nearly 500 machines in stock—dozens of different mains, battery & stereo models—both new & second-hand—on permanent demonstration in our showrooms. Open to 8 p.m. FRIDAYS & 6 p.m. SATURDAYS.

If you want proof of how you can actually save money by buying from us, write, phone or call in NOW for free brochures and full details of our terms:

# HOWARD TAPE RECORDERS

218 HIGH STREET,

BROMLEY,

KENT.

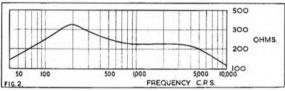
RAVensbourne 4477 & 4000

#### EQUIPMENT REVIEWED—(continued)

element is almost exactly matched by the phase change suffered by the sound on its way round to the front of the diaphragm. Thus the sound pressure difference on either side of the diaphragm is almost zero for sounds reaching the back of the microphone, and the output level is also low. Conversely, the pressure difference acting on the diaphragm is high for sound striking the front of the microphone because the acoustic network phase change adds to the path difference phase change. The lower curve of fig. 1 was the actual measured rear response in my laboratory, where there was quite appreciable reflection from the walls which probably obscured the exact degree of cancellation, but it does give some indication of the practical usable front to back ratio.

#### Impedance

Fig. 2 shows the measured impedance over the frequency range on the low impedance output; the rise in impedance at 200 c/s confirms the diaphragm resonance at this frequency. The rise in impedance would indicate that the microphone should work into a bridging impedance which is high compared with



that of the microphone, and that a low loading impedance could alter the frequency response from my open circuit measurements. The mid low resonant frequency could make the microphone very sensitive to stand and handling noise, but the actual microphone capsule is rubber mounted on the main body of the microphone and, in fact, the unit can be handled normally with no perceptible disturbance.

#### Sensitivity

The sensitivity was measured and found to be 2 millivolts per microbar on the high impedance outlet and 0.16 millivolts per microbar for the low impedace line. This corresponds to levels of -54dB and -76dB below 1 volt/dyne/cm<sup>2</sup>, respectively, which agree with the specified output levels within the confidence limits of my test equipment, or about 1dB.

Comment: Objective tests show that the low note roll-off has been nicely chosen for normal speech pick up to avoid bass accentuation due to "proximity effect", and that the quality is well balanced and free of room effects at distances up to 3 or 4 feet. More distant sounds are slightly "thin" due to the plane wave response, but the compromise response is a good choice for announcing and interview work. A. Tutchings

> you'll be glad you recorded it on

# levasonor

magnetic tape



Ask your dealer for free descriptive leaflet

GEVAERT LIMITED . BRENTFORD . MIDDX.

#### YOUR TAPE DEALER —

Specialists in Hi-Fi Equipment and Tape Recorders

## CHELSEA RECORD CENTRE

203 KINGS ROAD, S.W.3 FLA 2596

Open till 8 p.m. (except Thursdays)

Disc and Tape Reproducing Equipment and Tape Recorders by Leading Manufacturers

CUSTOM BUILT INSTALLATIONS
All High Fidelity Requirements and Services Available

Estimates Free

Personal Service Custom High Fidelity

371 Green Lanes, Palmers Green, London, N.13 Tel. PALmers Green 5228

## FOR ALL LEADING AUDIO EQUIPMENT

## hampstead HIGH-FIDELITY

91a Heath Street, Hampstead, London N.W.3 Telephone HAMpstead 6377



ALL LEADING MAKES IN STOCK Cash or Easy Terms LONDON'S FINEST SERVICE 207 EDGWARE ROAD, W.2 PAD 3271/2

42 TOTTENHAM COURT ROAD, W.I MUS 2605

LEONARD G. FRANCIS PRESENTS . . .

### SHEEN TAPE RECORDER CENTRE LTD.

SPECIALISTS IN TAPE RECORDERS AND ACCESSORIES, ETC., YOUR CENTRE FOR FRIENDLY HELP-SALES AND SERVICE

8 STATION PARADE, SHEEN LANE, SHEEN, LONDON, S.W.14

Showrooms Open until 7 p.m.
PROSPECT 0985
(Next to Mortlake Station S.R.)

## -Country and Provincial -

BOURNEMOUTH

## NATIONAL RADIO SUPPLIES

66 Holdenhurst Road. Bournemouth

Tape, Hi-Fi & components

Tel. 25232



Specialists in High Fidelity 150 HIGHER BRIDGE STREET Phone: 23093

BOLTON

#### CANTERBURY

FERROGRAPH—REFLECTOGRAPH FI-CORD — SIMON — PHILIPS ETC TAPES ALWAYS IN STOCK ACCI **ACCESSORIES** 

GOULDENS, 36, High Street.

Telephone: 4034

#### YOUR TAPE DEALER -

R.E.S. (COVENTRY) LTD.

SPECIALISTS IN HIGH FIDELITY

and all makes of Tape Recorders
All leading makes of High Fidelity Equipment stocked and demonstrated under ideal conditions. 

The Best Selection—Terms and After Sales Service in the MIDLANDS.

R.E.S. (Coventry) Ltd. 128 Far Gosford St.

Coventry 28781/2

EXETER-DEVON

99 FORE STREET EXETER

PHONE: 74161/2

over the whole of Devon—Dorset—Cornwall and West Somerset with perg—Brenell—Philips—Grundig, Tape Recorders etc. Main Ferrograph distributors for area.

FARNHAM, SURREY

★ Stockists of all the leading makes of High-Fidelity Equipment
★ Comparative Demonstrations
★ Cabinet Manufacturers and Designers
★ Personal service and satisfaction guaranteed
★ Specialists in custom-built Hi-Fi Equipment

LLOYD & KEYWORTH LTD, The Record Shop

26/7 Downing Street, Farnham, Surrey. Telephone: Farnham 5534
SURREY AND HAMPSHIRE'S HI-FI DEALERS

#### TAPE RECORDER CENTRE (HALIFAX)

Stock all the best Tape Recorders; Hi-Fi Equipment;

Tape; L-P Records, etc.

DEMONSTRATIONS DAILY BY EXPERT STAFF
2 years FREE SERVICE ON NEW RECORDERS OVER £35

30 King Cross Street, Halifax.

'phone 66832

#### LEICESTER ALL YOUR HI FI REQUIREMENTS

H.M.V. QUAD LEAK ROGERS
Speakers by: TANNOY MORDAUNT LOWTHER
WHARFEDALE GOODMANS.
Tape: FERROGRAPH REFLECTOGRAPH C
SIMON BRENELL.
Record Department: ALL LABELS-PARASTAT SERVICE. W.B. GRUNDIG

LEICESTER CO-OPERATIVE SOCIETY LIMITED, High Street, Leicester. Tel: 20431

#### MANCHESTER

See the sound SPECIALISTS for your New Tape Recorder Stockists of FERROGRAPH, PHILIPS, BRENELL, GRUNDIG and other well-known makes

LANCASHIRE HI-FI LTD.

Home Music Centre - 8 DEANSGATE (near Grosvenor Hotel) MANCHESTER

**TAPE** RECORDERS and HI-FI

The Largest Electrical store in the North -enham Fadio

158, NEW BRIDGE STREET, NEWCASTLE UPON TYNE I Telephone: 29866

WESTWOOD'S

**46 GEORGE STREET** PHONE: 47783

OXFORD

#### CLASSIFIED ADVERTISEMENTS

Advertisements for this section must be pre-paid and accompanied by a postal order, money order, or cheque. The rate is 6d. per word with a minimum charge of 7/6d. Box numbers may be used for an extra charge of 1/6d. The trade rate is 9d. per word, plus 2s. for a box number, conditions on application. Send replies to box numbers, c/o "The Tape Recorder", 99 Mortimer Street, London, W.1.

All advertisements for the May issue must arrive not later than April 2nd.

#### For Sale

Pre-recorded tapes. Unique complete catalogue listing all makes, mono, stereo. 7½ and 3½ i/s including World Record Club tapes. Call for free copy or send 1s. mailing fee. Dept. T.R.3 Teletape Ltd., 33 Edgware Road, W.2. PAD 1942.

Accessories for your Ferrograph recorder The "Numix" and "Monitor" units, write for lists, tel' or call.—Nusound Recording Co., 35 Craven Street, Trafalgar Square, W.C.2. Tel.: TRA 2080.

At Electrical and Radio Supplies, 29 New Street, St. Neots, Huntingdon, your Tape Recorder and Hi-Fi repairs receive the personal attention of the proprietor, D. G. Frost, Assoc.Brit.I.R.E. Telephone: St. Neots 236.

Recording Tape. Save up to 30%. Send for list. Also 50 second-hand Recorders in stock. E. C. Kingsley & Co., 132 Tottenham Court Road, London, W.1. EUS 6500.

Ask your dealer for American Ferrodynamics "Brand Five" recording tapes. The best tape value!

Hi-Fi for you: Amplifiers, recorders, mixers, etc. Built to your own requirements. Fully guaranteed. Estimates free.—Harmel Electric, 81 Ram Gorse, Harlow, Essex. Tel.: Harlow 25589.

Recording Tape. See my advertisement on page 132. Nobody has yet asked for his money back.—Villiers.

Find that review you want—get a copy of the index to volumes 1 & 2 Tape Recorder. Price 2s. each posted.

Use up those odd lengths of tape, splice them together professionally after reading "How to Splice Tape", price 2s. 6d. posted from The Tape Recorder, 99 Mortimer Street, London, W.1.

#### REEVES of BIRMINGHAM for

Sales or Service on all quality recorders and audio equipment.

Over 14 years' specialist knowledge at your disposal. Service agents to Government departments, leading Manufacturers and Industry. Retail showrooms open for personal demonstrations.

REEVES SOUND SERVICE, 416 Moseley Road, Birmingham, 12. Telephone: Calthorpe 2554.

Repairs and modernising of Tape and Gram equipment. New heads, Amplifiers, etc., fitted by Experts. Prompt service. Specialised Hi-Fi equipment built to order for private or Studio use.—Harding Electronics, 120a Mora Road, London, N.W.2. GLA 1770.

"Brand Five" American Tape. Standard Play 5 in. (600 feet) 16s., Long Play 5 in. (900 feet) 18s. 6d.; 5½ in. (1,200 feet) 23s. 6d.; 7 in. (1,800 feet) 35s Sent by return. Post Free!—Watts Radio, 54 Church Street, Weybridge, Surrey

All makes of tape recorders repaired or modified. Miniflux heads supplied. Audio installations built to your specification by John C. Latham, Deimos Ltd., 8 Corwell Lane, Hillingdon, Middx.

Free of all faults and 100 per cent. tested. New top-quality PVC and Polyester LP recording tape. 200 ft. LP 3s., 600 ft. PVC 9s. 900 ft. LP or PVC 11s. 6d. 1,200 ft. LP or PVC 16s., 1,800 ft. LP 23s. Refund guarantee, post and packing 1s. per spool. N. Walker, 28 Linkscroft Avenue, Ashford, Middx.

E.M.I. T.R.50 Professional Tape Recorder, mint condition, bargain, £50. Box No. (London) 291.

FAMOUS MAKE OF STEREO TAPE DECK AND PRE-AMP (NORMALLY OVER £100), REDUCED TO ONLY 69 gns. or £15 9s. deposit and 12 monthly payments of £5 5s. NEW. Full details on request. TELESONIC LTD., 92 Tottenham Court Road, London, W.1. LANgham 1381.

Reflectograph Model B, ½ track, regularly maintained, factory overhauled, perfect condition, £75. Tel.: Bickerton, HUNter 9851.

(Continued on page 138)

# Tandberg series 6

## TRACK

and now also by special request

## TRACK

EACH MODEL 110 gns

Tandberg<sup>GB</sup>

# Stereo Tape Deck

#### 3 speeds -3 heads

## 4 amplifiers

The Tandberg Series 6 is a "no compromise" instrument capable of delivering consistently fine "professional" quality when used with comparable amplifier and speaker systems. Booklet of 4-track technical reviews on request.

ELSTONE ELECTRONICS LTD · EDWARD STREET · TEMPLAR STREET · LEEDS 2 · Tel: Leeds 3-5111 (7 lines)

Ferro-sheen process MAGNETIC RECORDING TAPE

A. C. FARNELL LTD · HEREFORD HOUSE · VICAR LANE · LEEDS 2 Tel. LEEDS 3-5111

# FRANCIS OF STREATHAN

#### TAPE RECORDERS AT 169/171

*Brenell Mk. V			•		-110
Brenell 3 star	Brenell Mk. V Mo	del M		88	gns.
Brenell 3 star stereo				64	gns.
Cossor 4 Tr. 1602 37 gn Cossor 4 Tr. 1601 59 gn Elizabethan FT.1 4 Tr 34 gn Elizabethan FT.1 4 Tr 45 gn Elizabethan FT.3 4 Tr 45 gn Elizabethan Tr.3 4 Tr 45 gn Elizabethan Tr.3 39 gn *Elizabethan Tr.3 39 gn *Elizabethan Major 65 gn *Ferrograph 422 or 424 110 gn *Ferrograph 4AN 81 gn *Ferrograph 4AN 81 gn *Ferrograph 4AN 88 gn Fidelity Argyll Major 28 gn Fidelity Minor 22 gn Grundig TK 14 55 gn Grundig TK 14 55 gn Grundig TK 60 Stereo 128 gn *Harting HM8 Stereo 86 gn *Harting HM8 Stereo 86 gn *Harting HM8 Stereo 86 gn *Haltips 4 Tr. 3541 34 gn Philips 4 Tr. 3541 34 gn Philips 4 Tr. 3541 36 gn *Reflectograph 'A' † Tr 105 gn *Reflectograph 'B' † Tr 115 gn *Reflectograph 'B' † Tr 115 gn *Reflectograph 'B' † Tr 115 gn Simon SP5 93 gn Simon SP4 95 gn Sony \$tereo 75 gn Sony \$tereo 75 gn Stellaphone 4 Tr 59 gn Stuzzi 4 Tr. Junior 59 gn Stuzzi 4 Tr. Junior 59 gn Stuzzi 7 Tr. Corder 59 gn *Tandberg Series VI Stereo					gns.
Cossor 4 Tr. 1601 59 gn Elizabethan FT.1 4 Tr 34 gn Elizabethan FT.3 4 Tr 45 gn Elizabethan FD.3 4 Tr 45 gn Elizabethan FD.3 4 Tr 39 gn *Elizabethan TT3 39 gn *Elizabethan TT3 39 gn *Elizabethan Major 65 gn *Ferrograph 4AN 81 gn *Ferrograph 4AN 81 gn *Ferrograph 4AN 82 gn Fidelity Argyll Major 22 gn Fidelity Minor 22 gn Grundig TK14 35 gn Fidelity Minor 22 gn Grundig TK4 55 gn *Grundig TK60 Stereo 128 gn *Harting HM8 Stereo 86 gn Korting MT 157 4 Tr 85 gn Philips 4 Tr 35 gn Philips 4 Tr 35 gn Philips 4 Tr 59 gn Reflectograph 'A' ½ Tr 105 gn *Reflectograph 'B' ½ Tr 115 gn Reflectograph 'B' ½ Tr 105 gn Reflectograph 'B' ½ Tr 105 gn *Reflectograph 'B' ½ Tr 105 gn Simon SP5 93 gn Simon SP4 95 gn Sony ½ and ½ Track 24 gn Stellaphone 4 Tr 59 gn Stuzzi 4 Tr. Junior 26 gn Stuzzi 1 Tri-Corder 37 gn Stuzzi 1 Tri-Corder 37 gn Stuzzi 1 Tri-Corder 37 gn Stuzzi Tri-Corder 37 gn Stuzzi Tri-Corder 63 gn *Tandberg Series VI Stereo		reo		89	gns.
Elizabethan FT.1 4 Tr 34 gn Elizabethan FT.3 4 Tr 45 gn Elizabethan Pr.3 4 Tr 45 gn Elizabethan Popular' 24 gn Elizabethan Popular' 24 gn Elizabethan Popular' 39 gn *Ferrograph 422 or 424 110 gn *Ferrograph 422 or 424 110 gn *Ferrograph 4AN 81 gn *Ferrograph 4AN.S 88 gn Fidelity Minor 22 gn Grundig TK.14 35 gn Grundig TK.24 55 gn Grundig TK.24 55 gn *Grundig TK.24 55 gn *Grundig TK.24 55 gn *Harting HM8 Stereo 86 gn *Harting HM8 Stereo 86 gn *Harting HM8 Stereo 87 gn Philips 4 Tr. 3541 34 gn Philips 4 Tr. 3541 34 gn Philips 4 Tr. 3541 34 gn Philips 4 Tr. 3541 36 gn *Reflectograph 'B' ½ Tr 105 gn *Reflectograph 'B' ½ Tr 115 gn Reflectograph 'B' ½ Tr 115 gn Reflectograph 'B' ½ Tr 115 gn Simon SP5 93 gn Simon SP4 95 gn Sony Stereo 75 gn Sony ½ and ½ Track 124 gn Stellaphone 4 Tr 59 gn Stuzzi 4 Tr. Junior 59 gn Stuzzi 4 Tr. Junior 69 gn Stuzzi 4 Tr. Junior 63 gn *Tandberg Series VI Stereo 63 gn *Tandberg Se				37	gns.
Elizabethan FT.3 4 Tr	Cossor 4 Tr. 1601	***		59	gns.
Elizabethan FT.3 4 Tr. 45 gn Elizabethan 'Popular' 24 gn Elizabethan 'Popular' 24 gn Elizabethan TT3 39 gn *Elizabethan Major 65 gn *Ferrograph 42 or 424 110 gn *Ferrograph 4AN 81 gn *Ferrograph 4AN 88 gn Fidelity Argyll Major 28 gn Fidelity Minor 22 gn Grundig TK14 35 gn Grundig TK14 55 gn Grundig TK 24 55 gn *Grundig TK 24 55 gn *Harting HM8 Stereo 86 gn *Harting HM8 Stereo 86 gn *Harting HM8 Stereo 87 gn Philips 4 Tr. 3541 34 gn Philips 4 Tr. 3541 34 gn Philips 4 Tr. 3541 35 gn *Reflectograph 'A' † Tr 105 gn *Reflectograph 'B' † Tr 105 gn *Reflectograph 'B' † Tr 115 gn *Reflectograph 'B' † Tr 105 gn *Simon SP5 93 gn Sony \$tereo 93 gn Sony \$tereo 75 gn Sony \$tereo 75 gn Stellaphone 4 Tr 59 gn Stellaphone 4 Tr 37 gn Stellaphone 4 Tr 59 gn Stuzzi 4 Tr. Junior 63 gn *Tandberg Series VI Stereo  *Tandberg Series VI Stereo *Tandberg Series VI Stereo *Tandberg Series VI Stereo *Tandberg Series VI Stereo *Tandberg Series VI Stereo *Tandberg Series VI Stereo *Tandberg Series VI Stereo *Tandberg Series VI Stereo *Tandberg Series VI Stereo **Tandberg Series VI Stereo ***Tandberg Series VI Stereo ***********************************	Elizabethan FT.I	4 Tr.		34	gns.
Elizabethan 'Popular' 24 gn elizabethan T73 39 gn *Elizabethan T73 39 gn *Ferrograph 420 or 424 110 gn *Ferrograph 4AN 81 gn *Ferrograph 4AN 81 gn *Ferrograph 4AN 82 gn Fidelity Argyll Major 28 gn Fidelity Minor 22 gn Grundig TK14 35 gn Fidelity Minor 22 gn Grundig TK4 55 gn *Grundig TK60 Stereo 128 gn *Harting HM8 Stereo 86 gn Korting MT 157 4 Tr. 85 gn Philips 4 Tr. 3541 34 gn Philips 4 Tr. 3542 35 gn Philips 4 Tr. Stereo 3536 92 gn Philips 4 Tr. Stereo 3536 92 gn Philips 4 Tr. Stereo 3536 92 gn Reflectograph 'A' ½ Tr 105 gn *Reflectograph 'B' ½ Tr 115 gn Reflectograph 'B' ½ Tr 115 gn Reflectograph 'B' ½ Tr 115 gn Robuk 36 gn *Simon SP5 93 gn Sony \$2 gn ½ Track 24 gn Stellaphone 4 Tr 59 gn Stellaphone 4 Tr 59 gn Stuzzi 4 Tr. Junior 26 gn Stuzzi 1 Tri-Corder 63 gn *Tandberg Series VI Stereo 64 gn *Tandberg Series VI Stereo 64 gn *Tandberg Series VI Stereo 67 gn *Tandberg Series VI Stereo 68 gn *Tand	Elizabethan FT.3	4 Tr.		45	gns.
*Elizabethan Major	Elizabethan 'Pop	ular'		24	gns.
*Ferrograph 422 or 424	Elizabethan TT3			39	gns.
#Ferrograph 4AN 81 gn #Ferrograph 4AN 81 gn #Ferrograph 4AN 88 gn #idelity Argyll Major 28 gn Fidelity Minor 22 gn Fidelity Minor 22 gn Fidelity Minor 22 gn Fidelity Minor 22 gn #Grundig TK14 35 gn #Grundig TK24 55 gn #Harting HM8 Stereo 86 gn #Norting MT 157 4 Tr. 85 gn #Nilips 4 Tr. 3541 34 gn Philips 4 Tr. 3542 59 gn #Reflectograph 'A' ½ Tr 105 gn #Reflectograph 'B' ½ Tr 115 gn #Reflectograph 'B' ½ Tr 115 gn Reflectograph 'D' Deck 75 gn Robuk 36 gn *Simon SP5 93 gn Sony ½ and ½ Track 24 gn Stellaphone 4 Tr 37 gn \$tellaphone 4 Tr 59 gn Stellaphone 4 Tr 59 gn Stuzzi 4 Tr. Junior 26 gn Stuzzi 7 Tri-Corder 63 gn #Tandberg Series VI Stereo 63 gn #Tandberg Series VI Stereo 63	*Elizabethan Majo	or		65	gns.
#Ferrograph 4AN 81 gn #Ferrograph 4AN 81 gn #Ferrograph 4AN 88 gn #idelity Argyll Major 28 gn Fidelity Minor 22 gn Fidelity Minor 22 gn Fidelity Minor 22 gn Fidelity Minor 22 gn #Grundig TK14 35 gn #Grundig TK24 55 gn #Harting HM8 Stereo 86 gn #Norting MT 157 4 Tr. 85 gn #Nilips 4 Tr. 3541 34 gn Philips 4 Tr. 3542 59 gn #Reflectograph 'A' ½ Tr 105 gn #Reflectograph 'B' ½ Tr 115 gn #Reflectograph 'B' ½ Tr 115 gn Reflectograph 'D' Deck 75 gn Robuk 36 gn *Simon SP5 93 gn Sony ½ and ½ Track 24 gn Stellaphone 4 Tr 37 gn \$tellaphone 4 Tr 59 gn Stellaphone 4 Tr 59 gn Stuzzi 4 Tr. Junior 26 gn Stuzzi 7 Tri-Corder 63 gn #Tandberg Series VI Stereo 63 gn #Tandberg Series VI Stereo 63	*Ferrograph 422 o	r 424		110	gns.
*Ferrograph 4A N/S Fidelity Argyll Major 28 gn Fidelity Mrgyll Major 22 gn Grundig TK14 35 gn Grundig TK4 35 gn Grundig TK 24 55 gn *Grundig TK60 Stereo 128 gn *Harting HM8 Stereo 86 gn Korting MT 157 4 Tr. 85 gn Philips 4 Tr. 3541 34 gn Philips 4 Tr. 3542 59 gn Philips 4 Tr. 3542 105 gn *Reflectograph 'A' ½ Tr. 105 gn *Reflectograph 'A' ½ Tr. 115 gn *Reflectograph 'B' ½ Tr. 115 gn Reflectograph 'B' ½ Tr. 115 gn Simon SP5 93 gn Simon SP5 93 gn Sony \$2 gn Stuzzi 4 Tr. Junior 26 gn Stuzzi 4 Tr. Junior 26 gn Stuzzi Tri-Corder 63 gn *Tandberg Series VI Stereo				81	gns.
Fidelity Argyll Major				88	gns.
Fidelity Minor 22 gm Grundig TK14 35 gm Grundig TK 24 55 gm Grundig TK 24 55 gm 'Grundig TK 26 Stereo 128 gm 'Harting HM8 Stereo 86 gm Korting MT 157 4 Tr. 85 gm Korting MT 157 4 Tr. 85 gm Phillips 4 Tr. 3542 59 gm Phillips 4 Tr. 3542 59 gm Phillips 4 Tr. 54 Tr. 105 gm 'Reflectograph 'A' ½ Tr. 105 gm 'Reflectograph 'B' ½ Tr. 115 gm 'Reflectograph 'B' ½ Tr. 115 gm 'Reflectograph 'D' Deck 75 gm Robuk 36 gm 'Simon SP5 93 gm Simon SP4 95 gm Sony Stereo 75 gm Sony ½ tre 37 gm Stellaphone 4 Tr. 37 gm Stellaphone 4 Tr. 59 gm Stuzzi 4 Tr. Junior 26 gm Stuzzi Tri-Corder 63 gm 'Tandberg Series VI Stereo	Fidelity Argyll Ma	ajor		28	gns.
Grundig TK 24 55 gn  *Grundig TK 24 55 gn  *Grundig TK 60 Stereo 128 gn  *Harting HM8 Stereo 86 gn  Korting MT 157 4 Tr. 85 gn  Philips 4 Tr. 3541 34 gn  Philips 4 Tr. 3542 59 gn  *Reflectograph 'A' ½ Tr 105 gn  *Reflectograph 'B' ½ Tr 115 gn  *Reflectograph 'B' ½ Tr 115 gn  Reflectograph 'B' ½ Tr 115 gn  Reflectograph 'D Deck 75 gn  Robuk 36 gn  *Simon SP5 93 gn  Sony Stereo 75 gn  Sony ½ and ½ Track 124 gn  Stellaphone 4 Tr 37 gn  Stellaphone 4 Tr 59 gn  Stuzzi 4 Tr. Junior 26 gn  Stuzzi 4 Tr. Junior 26 gn  Stuzzi 7 Tri-Corder 63 gn  *Tandberg Series VI Stereo 63 gn  *Tandberg Series VI Stereo 63	Fidelity Minor			22	gns.
Grundig TK 24	Grundig TK14			35	gns.
*Grundig TK60 Stereo 128 gm *Harting HM8 Stereo 86 gm Korting MT 157 4 Tr. 85 gm Philips 4 Tr. 3541 34 gm Philips 4 Tr. 3541 59 gm Philips 4 Tr. Stereo 3536 92 gm Philips 4 Tr. Stereo 3536 92 gm Reflectograph 'B' ½ Tr 105 gm *Reflectograph 'B' ½ Tr 115 gm Reflectograph 'D' Deck 75 gm Robuk 36 gm *Simon SP5 93 gm Simon SP4 95 gm Sony Stereo 93 gm Sony ½ and ½ Track 124 gm Stellaphone 4 Tr 59 gm Stuzzi 4 Tr. Junior 26 gm Stuzzi 1 Tri-Corder 63 gm *Tandberg Series VI Stereo 63 gm *Tandberg Series VI Stereo 63 gm *Tandberg Series VI Stereo 66 gm *Tandberg Series VI Stereo 67 gm	Grundig TK 24			55	gns.
*Harting HM8 Stereo 86 gn Korting MT 157 4 Tr. 85 gn Philips 4 Tr. 3541 34 gn Philips 4 Tr. 3542 59 gn Philips 4 Tr. 547 2 59 gn Philips 4 Tr. 547 2 59 gn Reflectograph 'A' ½ Tr. 115 gn *Reflectograph 'B' ½ Tr. 115 gn *Reflectograph 'B' ½ Tr. 115 gn *Reflectograph 'B' ½ Tr. 115 gn *Seflectograph 'B' ½ Tr. 115 gn *Simon SP5 93 gn Simon SP4 93 gn Sony Stereo 75 gn Sony ½ and ½ Track 124 gn Stellaphone 4 Tr 37 gn Stellaphone 4 Tr 59 gn Stuzzi 4 Tr. Junior 26 gn Stuzzi 4 Tr. Junior 63 gn *Tandberg Series VI Stereo 63 gn *Tandberg Series VI Stereo 63 gn *Tandberg Series VI Stereo 63 gn	*Grundig TK60 St	ereo		128	gns.
Korting MT 157 4 Tr. 85 gn	*Harting HM8 St	ereo		86	gns.
Philips 4 Tr. 3542         59 gn           Philips 4 Tr. Stereo 3536         92 gn           *Reflectograph 'A' ½ Tr.         105 gn           *Reflectograph 'B' ½ Tr.         115 gn           *Reflectograph 'B' ½ Tr.         115 gn           Robuk         36 gn           *Simon SP5         93 gn           Simon SP4         95 gn           Sony Stereo         75 gn           Sony ½ and ½ Track         124 gn           Stellaphone 4 Tr.         37 gn           Stellaphone 4 Tr.         59 gn           Stuzzi 4 Tr. Junior         26 gn           Stuzzi 7ri-Corder         63 gn           *Tandberg Series VI Stereo	Korting MT 157	7 4 '	Tr.	85	gns.
Philips 4 Tr. Stereo 3536   92 m	Philips 4 Tr. 3541			34	gns.
*Reflectograph 'A' \( \frac{1}{2} \) Tr 105 gn *Reflectograph 'B' \( \frac{1}{2} \) Tr 115 gn Reflectograph 'B' \( \frac{1}{2} \) Tr 115 gn Reflectograph 'B' \( \frac{1}{2} \) Tr 15 gn Robuk 36 gn *Simon SP5 93 gn Simon SP4 95 gn Sony Stereo 75 gn Sony \( \frac{1}{2} \) and \( \frac{1}{2} \) Track 124 gn Stellaphone 4 Tr 37 gn Stellaphone 4 Tr 59 gn Stellaphone 4 Tr 59 gn Stuzzi 4 Tr. Junior 26 gn Stuzzi Tri-Corder 63 gn *Tandberg Series VI Stereo 63 gn *Tandberg Series VI Stereo	Philips 4 Tr. 3542				gns.
*Reflectograph 'B' \( \frac{1}{4} \) Tr. \( 115 \) gn Reflectograph 'D' Deck \( 75 \) gn Robuk \( \) 36 gn *Simon SP5 \( \) 93 gn Simon SP4 \( \) 95 gn Sony Stereo \( \) 75 gn Sony \( \frac{1}{2} \) and \( \frac{1}{4} \) Track \( \) 124 gn Stellaphone 4 Tr. \( \) 59 gn Stuzzi 4 Tr. Junior \( \) 26 gn Stuzzi 4 Tr. Junior \( \) 63 gn *Tandberg Series VI Stereo \( \) 75 gn Stuzzi 7 fri-Corder \( \) 63 gn *Tandberg Series VI Stereo	Philips 4 Tr. Stere	eo 3536	5		gns.
Reflectograph 'D' Deck       .75 gn         Robuk        .36 gn         *Simon SP5        .93 gn         Simon SP4        .95 gn         Sony Stereo        .75 gn         Sony ½ and ½ Track         .24 gn         Stellaphone 4 Tr. <td>*Reflectograph 'A</td> <td>' ½ Tr.</td> <td></td> <td></td> <td>gns.</td>	*Reflectograph 'A	' ½ Tr.			gns.
Robuk	*Reflectograph 'B'	Tr.		115	gns.
*Simon SP5 93 gn Simon SP4 95 gn Sony Stereo 75 gn Sony \( \frac{1}{2} \) and \( \frac{1}{2} \) Track 124 gn Stellaphone 4 Tr 37 gn Stellaphone 4 Tr 59 gn Stellaphone 4 Tr 59 gn Stuzzi 4 Tr. Junior 26 gn Stuzzi Tri-Corder 63 gn *Tandberg Series VI Stereo		Deck		75	gns.
Simon SP4   95 gn   Sony Stereo   75 gn   Sony ½ and ½ Track   124 gn   Stellaphone 4 Tr.   37 gn   Stellaphone 4 Tr.   59 gn   Stuzzi 4 Tr. Junior   26 gn   Stuzzi Tri-Corder   63 gn   4 Trandberg Series VI Stereo					gns.
Sony Stereo					gns.
Sony \( \frac{1}{2} \) and \( \frac{1}{2} \) Track         124 gn           Stellaphone 4 Tr.         37 gn           Stellaphone 4 Tr.         59 gn           Stuzzi 4 Tr. Junior         26 gn           Stuzzi Tri-Corder         63 gn           *Tandberg Series VI Stereo					gns.
Stellaphone 4 Tr 37 gn					gns.
Stellaphone 4 Tr 59 gn Stuzzi 4 Tr. Junior 26 gn Stuzzi Tri-Corder 63 gn *Tandberg Series VI Stereo					gns.
Stuzzi 4 Tr. Junior 26 gn Stuzzi Tri-Corder 63 gn *Tandberg Series VI Stereo					gns.
Stuzzi Tri-Corder 63 gn *Tandberg Series VI Stereo					gns.
*Tandberg Series VI Stereo					gns.
				63	gns.
		VISte			
‡ or ½ Track 110 gn	t or t Track		***	110	gns.

*Tandberg M	lono, 3B		76 gns.
*Telefunken	85 KL		79 gns.
*Telefunkon	95		59 gns.
*Telefunken			69 gns.
*Telefunken			95 gns.
Truvox Serie			55 gns.
Truvox Serie			59 gns.
Truvox R7			82 gns.
Veritone 16			91 gns.
Uher Univer			79 gns.
*Vortexion V			£93.13.0
*Vortexion V			
		***	£110.3.0
*Vortexion C			£148.10.0
Wyndsor He	ron		25 gns.
Wyndsor Vic	tor		45 gns.
NEW 4-TRAC	K MODELS	BY	HILIPS,
COSSOR, STE	ELLAPHON	I AS	ADVER-
TISED.			
	RY PORT	ABL	ES
Philips Porta	ble		24 gns.
Butoba			69 gns.
Grundig TKI			29 gns.
Clarion .			19 gns.
Clarion Twin	Set		8 gns.
Clarion Phon	otrix		39 gns.
Minivox C .			23 gns.
Fi-Cord .			59 gns.
Stolla		***	
Stella Stuzzi Memo	· c i'	***	
Stuzzi Memo	-Cora	***	25 gns.

\*Microphone extra WE SPECIALISE IN

FACTORY-FRESH BATTERIES ALWAYS IN STOCK

Tape to disc service Tape copy service RECORDER HIRE SERVICE LEADING STOCKISTS OF EQUIPMENT FOR

### TAPE, DISC and RADIO . . . and NO EXTRA FOR CREDIT TERMS

\* Minimum Deposit

No Interest or Service Charges on H.P. up to 18 months

\* Free Service during Guarantee Period

Prices subject to alteration as announced by manufacturers.

#### MICROPHONES AND MIXERS

Grampian DP/4 Dynan	nic	£8. 0.0
Lustraphone LD/66		£4. 2.6
Lustraphone VR/64		
Ribbon		£7.17.6
Lustraphone LFV/59		
Dynamic		£8.18.6
Simon 'Cadenza' Ribbo		£10.10.0
Reslo Ribbon or Dynar	mic	£9.12.6
Reslo Cardioid		£10.12.6
AKG Stereo		
Dynamic D.88		£19.19.0
TSL 3 Channel Mixer		£2. 2.0
Grundig Mixer		£16.16.0
Also in stock microphe		
ACOS, FILM INDUS	TRIES	TC1
		, ISL,
G.B.C., TELEFUNKEN	4	
All WALGAIN PRO	DIIC.	TS

#### TAPES & ACCESSORIES

Standard, Double Play and Long Play in all sizes by all leading makers.

© Pre-recorded Tapes by Columbia, H.M.V., Saga, etc.

Bib, Bond and Romagna splicers. Matching transformers. Plugs, sockets, etc.

AT OUR HI-FI DEPT. AT 181 Streatham High Road STEREO AND MONO
AMPLIFIERS by
Quad Walgain Rogers
Leak Dulci Armstrong

OTUNERS by Quad Rogers Leak Dulci ●LOUDSPEAKERS by Quad G.E.C. W.B. Armstrong Quad G.E.C.
W.B. Wharfedale
Goodmans Tannoy
Audistatic Mordaunt Leak

MOTORS, PICKUPS, by Garrard Tannoy Goldring Lenco Shu Connoisseur Decca Stereo Philips Ronette All-Balance. B&O Ortofon SME Ortofon

All types of Diamond and Sapphire styli, stereo and mono. Microlifts, Garrard SPG3. Acos Dust Bug. CABINETS Record Housing Leak 'Southdown'

Please note our only addresses as below

## 169-171 STREATHAM HIGH ROAD, LONDON, S.W.16

Hi-Fi Dept. 181 STREATHAM HIGH ROAD, S.W.16

Between St. Leonard's Church and Streatham Station

STReatham 0466/0192

137

#### CLASSIFIED ADVERTISEMENTS — (continued)

#### For Sale

Amplifier and carrying case for Clarion tape Richardson, 8 Wollaton Cres., Beeston, Nottingham. tape recorder, £4.

Petcorder Midget battery operated recorder. Ideal for dictation, note taking, telephone recording. Only 12 gns. Tutchings Electronics Ltd., 14 Rook Hill Road, Friars Cliff, Christchurch, Hants.

Ferrograph 4A/N. 12 months old. Perfect. Monitoring. 65 gns. ffers. Connor, 27 Lancaster Gate, Paddington 2577.

Philips 3536 Stereo Recorder. Excellent condition, regularly mainined. £70. No offers. Box No. (Ruislip) 292.

#### SPECIAL OFFER

10 copies only of fully-bound editions of "The Tape Recorder" Volume 2, February 1960 to January 1961 individually hand-stitched and covered in black buckram, gold-blocked on spine. Perfect condition originally 46s. now offered at 35s.

Complete 35 mm Cinema Projection Equipment. Two "Kalee-12" Projectors with Lens and sound heads, a G.K. "18" duosonic amplifier complete with change-over equipment and speakers, 4 speed record-player, screens, curtains &c. Offers Invited. Apply:—Andrew & Ashwell, 45 London Road, Leicester. 'Phone 25222 (6 lines).

Cossor CR 1602. Excellent condition, five months old. Cost gns., bargain at £28 o.n.o. Bark-Jones, West Bank, Uppingham,

American Pre-recorded Tapes supplied. Send 3s. for complete catalogue, all makes. Postal business only. Imported Records, 9 Warwick Street, London, W.1.

Test Tapes as used in my reviews. C.C.I.R. and White Noise. Send S.A.E. for leaflets Tutchings Electronics Ltd., 14 Rook Hill Road. Friars Cliff, Christchurch, Hants.

Grampian Parabolic Reflector with metal Tri-Pod (Cine), £5. 58 Park Crescent, Harrow Weald, Middx. Harrow 4736.

Sony Professional Portable Tape Recorder as used by all radio stations in Far East. Cost £225. Offered £150 unused. Fullest specifications. Dr. M., The Grove, Lincoln.

American Recording Tape, new boxed, long-play tape, 1,800 ft. on 7 in. 27s.; lots of 4, 100s.; 900 ft. on 5 in., 16s.; lots of 4, 60s. Satisfaction guaranteed and post free. Empty reels available. J. L. Darvell, 31 Hamilton Crescent, London, N.13.

#### Wanted

Disc recording apparatus in mint condition for direct and tape ubbing purposes. Details and prices, Wilson, Barcapel, Newton dubbing purposes. De Mearns, Renfrewshire.

#### Miscellaneous

L. Bishop Ltd., Tape Recorder Services, 1708 Bristol Road South, Rednal, Birmingham. Telephone: Rubery 709. Grundig Specialists.

#### Personal

Phenomenal Success of Worldwide Tapetalk . . . over 300 memin 8 months! S.A.E. for particulars: 35 The Gardens, Harrow. over 300 members

#### Tape to Disc

Tape/Disc/Tape transfer, editing, duplicating. If quality and durability matter (especially with L.P.s from your precious tapes) consult Britain's oldest transfer studio. Recording equipment supplied with home maintenance guarantee. Generous part-exchange. 48-page photographically illustrated Hi-Fi catalogue 2s. 6d. 1,800 branded tapes 30s. Sound News, 10 Clifford Street, London, W.1.

Tape to Disc service, editing, and dubbing, all speeds. Studio available for musical groups. Outside recordings our speciality. Ilford Sound Recording Service, 63. Aintree Crescent, Barkingside, Ilford, Essex. Telephone: CRE 8947.

Quality Service, quantity discount, printed labels/covers. Audio equipment supplied: callers welcome. MJB Transcription Service, 7, High Street, Maidenhead. Tel.: 230.

Tape to disc recording service. All speeds. Photographic sleeves with all recordings. Details from E.R.S., 162 Shirland Road. London. W.9.

#### WORTHING, SUSSEX

We stock Hi-Fi Equipment by Leak, Quad, Goodsell, RCA, Acos, Garrard, Collaro, Tannoy, Wharfedale and Goodman and give fully comparative Demonstrations

#### BOWER & WILKINS LTD.

I Becket Bldgs., Littlehampton Road Worthington 5142

#### YOUR TAPE DEALER -

PETERBOROUGH, NORTHANTS

Tel: 5545

## CAMPKINS RECORD SHOP

RECORD TAPE AND HI-FI EQUIPMENT SPECIALISTS

NEW ADDRESS

#### 15 LONG CAUSEWAY

(IN CITY CENTRE)

LARGE STOCKS

#### HAMILTON ELECTRONICS

TAPE RECORDERS 35 LONDON ROAD HIGH FIDELITY

TEL. 28622

SOUTHAMPTON

#### SOUTHAMPTON—SALISBURY

\* All the best makes of Tape Recorders

★ Hi-Fi Systems and Records
 ★ Expert knowledge and advice

The West of England High Fidelity Specialists J. F. SUTTON 421 SHIRLEY ROAD, SOUTHAMPTON 15-18 QUEEN STREET, SALISBURY

## ADVERTISERS' INDEX

W. 17 E. 18 C. 18										rage
A.K.G	***	***		***				***		116
Audio Festival & Fairs	***		***				***	***		116
B.A.S.F. Chemicals Ltd.	***							***		140
Bosch Ltd	***	***						***		108
S. G. Brown Ltd		***								130
Brenell Engineering Ltd	1.	***								120
A. Brown & Sons, Ltd.										128
C.B.S. Ltd										126
Chelsea Record Centre		***						***		128
City & Essex Tape Reco	order (									91
Denham & Morley Ltd.								***		132
R. E. W. Earlsfield Ltd.						***		***		122
Educational Recordings	Ltd.							***		129
Elstone Electronics Ltd.								***		137
E.M.I. Tape Ltd										102
Ferrograph Co. Ltd.										90
Fi-Cord Ltd										112
Film Industries Ltd.										128
Francis of Streatham								***		137
Gevaert Ltd							***	***	***	135
Grampian Reproducers					***	1	***	***	***	139
Grundig (G.B.) Ltd.						***	***		***	94
Heathkit				***			***	***	***	92
Highgate Acoustics										122
Howard Tape Recorder					***		***	***	***	134
Geo. Jeffreys Ltd.			***	***	***		***	***	***	124
Lee Products (G.B.) Ltd	***		***		***		***	***	***	97
Lustraphone Ltd.		***	***	***	***	***	***	***	***	124
	***		***	***	***	***	***	***	***	127
Magnegraph Miniflux Electronics Ltd	***		***	***	***	***	***	***	***	118
Metro-Sound Manufactu		- 1 +4	***	***	***		***	***		128
Multicore Solders Ltd.				***	***	***	***			125
Nusound Recording Co.	***	***	***	***	***			***	***	130
		***	***	***	***	***				101
Philips Electrical Ltd.	***	***	***	***	***	***	***		***	121
Rapid Recording Service		***	***	***	***	***	***	***	***	139
The Recorder Co. Reps Tape Recorders Lt		***	***	***	***		***	***		118
		***	***	***	***	***		***	***	120
Saga Sound Scotch Brand Magnetic	Tana	***	***	***	***	***	***	***	***	110
Shure Electronics Ltd.	Tape	***	***	***	***	***		***	***	99
		***	***	***		***		***		98
Simon Equipment Ltd.		***	***	***	***	***	***	***		95
Tape Recorder Centre I		***	***	***	***	***	***	***	***	93
Teletape of Marble Arch		***	***	***	***		***	***	***	130
Truvox Ltd		***	***	***	***	***	***	***	***	
Valradio Ltd	***	***	***	***	***	***	***	***		125
D. Villiers			***	***	***		***	***	***	132
Wharfedale Wireless W			***	***	***	***			***	126 96
Wyndsor Recording Co			***		***	***			***	
Zonal Film (Magnetic Co	oatings	Ltd.		•••	***		•••		***	100



# Alive to every sound

Like the ears of this wary fox, the Grampian DP4 microphone is sensitive to an extremely wide range of sounds. With its uniform frequency response from 50 to 15,000 c/s, the reliable, medium-priced DP4 will greatly improve the standard of your recordings.

# Grampian DP4

-also for broadcasting, public address and call systems.

Low impedance microphone, complete with connector and 18 ft. screened lead . . . . . . £8. 0. 0. Medium and high impedance models . . . £9. 0. 0.

A complete range of stands, swivel holders, reflectors and other accessories is available.

#### GRAMPIAN - sounds like the real thing!

Write or phone for illustrated leaflets:

GRAMPIAN REPRODUCERS LTD
Hanworth Trading Estate, Feltham, Middlesex. Feltham 2657

## 18 Months to Pay

								-	
		Deposit			18 Monthly Payments				
		£	5.	d.	£	s.	d.	Gns.	
MAINS 2-TRAC	СK								
Truvox R82		11	11	0	2	11	4	55	
Brenell 3 Star		12	4	0	2	14	0	58	
Reps R.10		12	8	0	2	15	-	59	
Brenell Mk. 5		14	4	0	2	18	11	64	
Telefunken 85KL		17	19	0	3	12	3	79	
Ferrograph 4A/N		18	1	0	3	14	6	81	
Brenell 5 Type "M	1"	18	10	0	4	2	2	88	
Simon SP/5		19	11	0	4	6	10	93	
Reflectograph " A		22	5	0	4	17	6	105	
4-TRACK MON	IA	UR	AL						
Grundig TK24		11	11	0	2	11	4	55	
Brenell 3 Star		12	4	0	2	14	2	58	
Philips EL3542		12	8	0	2	15	1	59	
Stella ST455		12	8	0	2	15	1	59	
Truvox R84		12	8	0	2	15	1	59	
Elizabethan Major		14	5	0	3	0	0	65	
Reps RIO		14	10	0	3	4	5	69	
Grundig T.K.40		15	15	0	3	10	0	75	
4-TRACK STER	EO	M	10	IAL	JRA	L			
Korting MT 157		17	17	0	3	19	4	85	

# WHAT?

What type of Tape Recorder, among all the machines now on the market should I buy? What are the various characteristics, for instance, of a Grundig TK40, a Simon SP/5 or a Telefunken 97 and other recommended machines?

## WHERE?

Where can I see all the leading makes demonstrated? Where can I go for unbiased help and advice, where technical points are patiently explained, where the service is willing and friendly, and, above all, where purchase terms are the most reasonable?

- \* INTEREST FREE terms
- \* FREE INSURANCE COVERING YOUR PAYMENTS IN THE EVENT OF SICKNESS OR UNEMPLOYMENT
- \* FREE DELIVERY \* PART EXCHANGES

# 9 Months to Pay

		Deposit			non yme	Casn			
		£	5.	d.	£	s.	d.	Gns.	
MAINS TWIN-	TR	AC	K						
Argyll Minor		2	6	3	2	6	3	22	
Grundig TK!4		3	13	6	3	13	6	35	
Elizabethan TT3		4	2	0	4	- 1	11	39	
Reps RIO		6	3	11	6	3	11	59	
Spectone " 161 "		5	2	11	5	2	11	49	
Telefunken 95	•••	6	3	11	6	3	11	59	
4-TRACK									
Stuzzi		2	16	6	2	14	6	26	
Philips 'Star Maker	·	2	16	9	2	16	9	27	
Argyll 4-T		3	4	0	3	4	0	291	
Elizabethan FT1		3	11	5	3	11	5	34	
Philips EL3541		3	11	5	3	11	5	34	
Stella ST 454		3	17	9	3	17	9	37	
Sound		4	15	0	4	14	6	45	
Elizabethan FT3		4	15	0	4	14	6	45	
BATTERY									
Clarion Mk. I		1	19	11	- 1	19	11	19	
Philips EL3585		2	10	5	2	10	5	24	
Stella ST 470		2	15	0	2	12	3	25	
Clarion Mk. 2		2	16	9	2	16	9	27	
Grundig TK1		3	1	0	3	0	11	29	
Optacord Battery									
Ma	ins	4	15	0	4	14	6	45	
Ficord IA		6	3	11		3	11	59	
Stuzzi Magnette		6	3	11	6	3	11	59	
Butaba MT5		6	18	8	6	18	8	66	

Open all day Saturday— Friday 6.30 p.m.

Philips EL3536

Telefunken 77K ... 17 17 0

... 19 12

# THE RECORDER CO.

If unable to call, write for free brochure or send deposit now for quick delivery.

(Dept. R) 188, WEST END LANE, WEST HAMPSTEAD, LONDON, N.W.6.

Telephone: SWI 4977



BASFCHEMICALS LIMITED 5a Gillespie Road London N5