the TAPE price 2/MARCH 1963 Vol. 5 No. 2 REGORDER

INCORPORATING "SOUND AND CINE"




* BUILDING THE TW/PA4*

You'll be glad you chose GEVASONOR

MAGNETIC RECORDING TAPE



GEVAERT LIMITED · GREAT WEST ROAD · BRENTFORD · MIDDX.



Ask a dealer why you buy a REVOX

. . . and he'll give you the simple facts, as Mr. Allerhand of City and Essex Tape Recording Centres is doing in the picture above. The simple facts that he'll give you are firstly, much envied mechanics and secondly, electronics, arranged without regard to cost. These combine to produce the long dreamed of ideal in tape recording. See one yourself, though beware—for once you've tried one you'll find non-ownership is quite unjustifiable.

Price: 112 gns in portable case 107 gns chassis only

REVOX - YOU CAN'T BUY BETTER - ONLY DEARER

REVOX (U.K. CONCESSIONAIRES) LIMITED, 296 KENSINGTON HIGH STREET, W.14. WESTERN 4342

For highest quality equipment

HI-FI FM TUNER, Model FM-4U

HI-FI FM TUNER, Model FM-4U
Available in two units which for your convenience are
sold separately: Tuning unit (FMT-4U-£2 15s, 0d. incl.
P.T.), despatched wired and tested, and 1.F. amplifier
(FMA-4U-£12 6s.). Printed circuit for 1.F. amplifier
and ratio detector. Built-in power supply: 7 valves.
Tuning range 88-108 Mc/s. (Illustrated bottom right.)
Total price £15.1.0

HI-FI AM/FM TUNER, Model AFM-1
Also available in two units as above: Tuning heart
(AFM-TI—£4 13s. 6d. incl. P.T.) and I.F. amplifier
(AFM-AI—£20 13s.). Printed circuit board; 8 valves;
consecutive FM limiting and ratio detector. Tuning
range FM:88-108 Mc/s; AM: 16-50, 200-550, 900-2,000m.
Switched wide and narrow AM bandwidth. Built-in
power supply. Total price. £25.6.6



at lowest possible prices

TO ALL MUSIC LOVERS AND HI-FI ENTHUSIASTS

Our wide range does not permit adequate con what large does not permit acequate coverage here of all models. A FREE CATALOGUE and full specifications of any particular model will be gladly sent on request without obligation on your part.

ASSEMBLED MODELS NOW

AVAILABLE, PRICES ON REQUEST.

All prices include free delivery in U.K. Deferred terms available on orders over £10.

Tape Recording and Replay Hi-Fi Amplifiers Models TA-IM (Mono) and TA-IS (Stereo)

For use with most tape decks. Thermometer type recording indicators, press-button speed compensation and input selection, 3-position bias level and printed circuit

construction.	
TA-IM	£19.2.6
TA-IM and Collaro "STUDIO"	£30.10.0
TA-IM and Truvox D83	£47.2.6
TA-IM and TRUVOX D84	£45.5.0
TA-IS (illustration Centre)	£24.10.0
TA-IS and Collaro "STUDIO"	£35.14.0
TA-IS and Truvox D83	£52.6.0
TA-IS and TRUVOX D84	£50.9.6
THOLE DANCE OF DACKACED I	DEALS (INC

A WHOLE RANGE OF PACKAGED DEALS (INCLU-DING "CONNOISSEUR CRAFTSMAN" TURN-TABLE and DECCA ffss PICK-UP) NOW AVAILABLE TO SAVE YOU FURTHER MONEY.

THE "MALVERN"

S-33

IMA-5

SSU-1

AG-911

HI-FI EQUIPMENT CABINETS

A range of over a dozen equipment cabinets is now available to meet the differing needs of enthusiasts. Designed for maximum operating convenience or for where room space is an overriding consideration, this range includes kits accurately machined for ease of assembly and "left in the white" for finish to personal taste, ready assembled cabinets or assembled and fully finished cabinets, and has at least one model to meet your requirements. Why not send for full details? Prices from £6.19.6 to £29.8.0.

"COTSWOLD" HI-FI FREE SUSPENSION SPEAKER SYSTEM

This is an acoustically designed enclosure 26 in. × 23 in. × 14½ in. housing a 12 in. bass speaker with 2 in. sreech coil, elliptical middle speaker, together with a pressure unit to cover the full frequency range of 30-20,000 c/s. Capable of doing justice to the finest programme source, its polar distribution makes it ideal for really Hi-Fi Stereo. Delivered complete with speakers, cross-over unit, level control. Tygan grille cloth, etc. All parts precut and drilled for ease of assembly and left "in the white" separeted for finish to personal laste. veneered for finish to personal taste.

COTSWOLD MFS SYSTEM

Similar performance to standard "Cotswold" but designed for the smaller room. Size 36 in. high × 16½ in. wide × 14½ in. deep. Either model. £23 4s. 0d.



Here are some other easy-to-build Heathkit Models for you:

USC-1

TA-1S

TRUVOX DE

STUDIO

NEW DELUXE 6 WATT STEREO AMPLIFIER Model S-33H. A low powered stereo/mono amplifier with the high sensitivity necessary for light-weight ceramic pickups (e.g. Decca Deram) Deluxe version of the S-33 with two tone grey perspex panel.

HI-FI STEREO 6-WATT AMPLIFIER Model S-33. Attractively styled, completely self-contained. Printed circuit makes it easy to build. Only 0.3% distortion at 2½ W/chal. U/1 output, ganged controls. £13 7s. 6d.

HI-FI MONAURAL AMPLIFIER Model MAS. An ideal general purpose reasonably priced mono amplifier, 5 watts output at only 0.5% distortion, has inputs for Gram, Radio. Printed circuit board. Size 11" × 6\frac{g}" × 4\frac{3}{2}" high. 10 s. 6d.

HI-FI SPEAKER SYSTEM Model SSU-1. This kit is easily assembled. It contains twin speakers and balance control in its direct ducted port reflex cabinet. It is equally suitable for stereo or mono in average room. (Legs 14/6 optional extra.)

£10 17s. 6d.

HEATHKIT ELECTRONIC WORKSHOP KIT, Model EW-1. This new kit will help your boy to understand electronics, by making at least 20 exciting experiments, including Transistor Radios, Intercom Sets, Burglar Alarm. Electric Eye, etc. £7 13s. 6d.

AUDIO SIGNAL GENERATOR Model AG-9U. Delivers up to 10 volts pure sine-wave (less than 0.1% distortion, 20 c/s to 20 kc/s). Decade switch-selected frequencies from 10 to 100,000 c/s. Internal 600 Ohm N/1 load, or external.

POWER-AMPLIFIER 12-WATT Model MA.12. POWER-AMPLIFIER 12-WALL Store Single channel, ideal for stereo conversion.
£11 9s. 6d.

COLLARO "STUDIO" TAPE DECK. Two tracks. "Wow" and "flutter" not greater than 0.15% at 7½" p.s. Long Term Speed Stability better than 0.5%. £17 10s. 0d.

SUGDEN MOTOR UNIT "CONNOISSEUR CRAFTS-MAN". Heavy duty motor, operating at 33½ and 45 r.p.m. Very heavy 12" turntable. £16 6s. 6d.

HI-FI STEREO 18-WATT AMPLIFIER Model S-99.
Within its power rating, this is the finesestereo amplifier available, regardless of price. U/L push-pull output.
Printed circuit construction. £27 19s. 6d.

TRANSISTOR INTERCOM. Models XI-1U and XIR-1U. Ideal for office or home. Each Master operates up to five Remotes. 9v battery operated. XIR-1U £4 7s. 6d. XIR-1U £4 7s. 6d.

STEREO CONTROL UNIT Model USC-1. A de luxe stereo control unit with variable filter, switched rumble filter, printed circuit boards and many other refinements. Operates direct from tape heads.

STEREO CONTROL UNIT Model USC-1. A de luxe stereo control with variable filter, switched rumble filter, printed circuit boards and many other refinements.

TRANSISTOR PORTABLE RADIO Model UXR-1. Superbly styled hide case, with golden relief and crystal easy-to-tune dial; this completely self-contained 6-transistor dual-wave set performs brilliantly everywhere, even in a car. Reproduction is exceptionally good. Printed circuit.


SHORTWAVE TRANSISTOR PORTABLE Model RSW-1. Four wave-band seven transistor portable with telescopic and ferrite aerials, slow-motion tuning. Covers Medium, Trawler, and 6-26 Mc/s in four switched bands. Uses printed circuit board and latest circuit technique. Superbly styled leather case.

TRUVOX D83 AND D84 TAPE DECKS.
High quality mono/stereo Tape Decks
D83 2-track for highest-fidelity. £31 10s. 0d.
D84 (identical presentation) 4-track for most economical use of tape. £29 8s. 0d.

GARRARD AUTO/RECORD PLAYER Model
AT-6. A 4-speed stereo/mono unit with manual or
fully automatic record selection; adjustable counterbalanced arm. Fitted with Decca Deram ceramic
cartridge £14 6s 1d. or Ronette 105 mono/stereo cartridge.
£12 11s. 10d.

GOLDRING-LENCO TRANSCRIPTION RECORD OPLAYER Model G.L.58. Fitted with the G.60 pick-up of arm and Ronette 105 mono/stereo cartridge, it has of infinitely variable speed adjustment between 33\frac{1}{2} and of 80 r.p.m. and four fixed speeds. 3\frac{3}{2} lb. turntable to reduce of rumble, "wow" and "flutter". £17 18s. 11d.





0000

S-99











F.M. TUNER

JUST POST THIS COUPON FOR FURTHER INFORMATION

Without obligation please send me TICK FREE BRITISH HEATHKIT CATALOGUE . . . FULL DETAILS OF MODEL(S)..... Kindly write below in BLOCK CAPITALS NAME.....

HT3

World's largest-selling VALVE VOLTMETER
G/P OSCILLOSCOPE (5 in. Flat-face screen)
AMATEUR TRANSMITTER
VARIABLE FREQUENCY OSCILLATOR
TRANSISTOR RADIO for the youngsters
RESISTANCE/CAPACITANCE BRIDGE
AUDIO VALVE MILLIVOLTMETER
....
AUDIO WATTMETER

SOME OTHER HEATHKIT MODELS AVAILABLE ... Model V-7A
... Model O-12U
Model DX-40U
... Model UF-1U
... Model UF-1
... Model C-3U
... Model AV-3U
Model AV-3U £13.18.6 £38.10.0 £33.19.0 £11.17.6 £2.13.6 £9.5.0

DAYSTROM LTD., DEPT. HT.10 GLOUCESTER, ENGLAND

A member of the Daystrom Group, manufacturers of THE LARGEST-SELLING ELECTRONIC KITS IN THE WORLD







DICTATING



BATTERY TAPE DECK

* SMALL * LIGHT * PORTABLE * WILL PLAY AND RECORD IN ANY POSITION * IDEAL FOR HOLIDAYS AND PARTIES

* FITS CAR POCKET * SIMPLE TO OPERATE

* TAKES SPOOLS OR GARRARD MAGAZINES

A companion to your transistor radio

The Garrard Battery Tape Deck opens a new and exciting field for the manufacturer of tape recorders and the home constructor. Highly suitable for use with portable transistorized equipment it weighs only 3 lb. and measures $9'' \times 6\frac{5}{8}'' \times 1\frac{5}{8}''$ above and $2\frac{1}{4}''$ below top of Motor Board. Two speeds, two tracks— $3\frac{3}{4}$ and $1\frac{7}{8}$ i.p.s. it plays for 1 hour 10 mins. per track using a 4'' spool of double-play tape at $1\frac{7}{8}$ i.p.s.

Half Track Battery Tape Deck £12 5 0

 Magazine containing 650 ft. Double Play Tape
 £1 13 4

 Magazine only with one empty spool
 8 0

 Reel of 650 ft. of Double Play Tape
 £1 4 0

 Garrard Spool only
 3 3

THE GARRARD ENGINEERING AND MANUFACTURING CO., LTD. . SWINDON . WILTSHIRE

WORLD RECORD CLUB OFFERS YOU THE CHOICE OF ANY 3 PRF-RFCARNFA TAPFS



31. Rimsky-Korsakov: Scheherazade. Sir Eugene Goossens conducts the LSO in Scheherazade. Sir Eugene Goossens conducts the LSO in a breathtaking performance of this rich and exotic master-nice.

piece. Also on disc: mono/stereo





30. Ian Carmichael, Joyce Blair, star cast/orchestra. As Long as He Needs Me, Con-sider Yourself, all the hit numbers from Lionel Bart's great show. Also on disc: mono/stereo




34. Stardust, How High the Moon, Nearness of You, 'Round Midnight, King David—eight numbers by the vibraphone genius, Lionel Hampton.

Also on disc: mono/stereo



44. Leopold Ludwig and LSO combine brilliantly in an exciting 'double': two of the world's greatest symphonies receive vivid new interpretations.

Also on disc: mono/stereo



42. Jericho, Swing Low, Shadrak . . . 12 of the best loved Negro Spirituals mov-ingly sung by George Browne, Isabelle Lucas and Linden

Singers. Also on disc: mono/stereo



32. Star cast and orchestra stage all the famous songs: Getting to Know You, Hello Young Lovers, I Whistle a Happy Tune, Shall We Dance,



39. Great ballet conductor John Hollingsworth and the Sinfonia of London in a sparklingly fresh interpretation of Tchaikovsky's famous Ballet.

Also on disc: mono/stereo



48. Deep in My Heart, Drinking Song, Screnade—all the old favouries fresher than ever with Marion Grimaldi, Linden Singers and Orchestra. Also on disc: mono/stereo



45. Crazy Rhythm, Bijou, I Cover the Waterfront, North-west Passage, Blowin' Up a Storm, etc. The master clarin-ettist plays 12 numbers in great style. Also on disc: mono/stereo



36. Beale Street Blues, After You've Gone, The Sheik of Araby, My Kind of Love, 12 tremendous hits by one of the world's greatest jazz trom-bonists. Also on disc: mono only



53. These two suites, containing some of Bizet's most thrilling music, are given magnificent performances by the Sinfonia of London under Muir Mathieson.

Also on disc: mono/stereo



20. Answer Me, Nature Boy, Ruby and the Pearl, these plus 8 more favourites sung especi-ally for you by the unique Nat King Cole. Also on disc: mono only



37. Revolutionary Study, Polonaises A and A flat, Fantalsie-Impromptu— 12 favourites in all played by the pianist of Dirk Bogarde's 'Song Without End'.
Also on disc: mono only



38. Hervey Alan, Ian Wallace, Marion Grimaldi and chorus sing the immortal favourites: Cobbler's Song, Robbers' Chorus, Chu Chin Chow, etc. Also on disc: mono/stereo



49. Beethoven's Fidelio Over-ture. Brahms' St. Anthony Vars, Mendelssohn's Hebrides, Wagner's Siegfried Idyll. All under Britain's greatest young conductor. conductor. Also on disc: mono/stereo



19. Look Over Your Shoulder, My Lean Baby, White Christ-mas, Don't Worry About Me, Melody of Love. 12 top numbers sung by the fabulous Sinatra. Also on disc: mono only



40. Superb singing by Bruna Rizzoli and Giuseppe Savio with the chorus of the Teatro Nuovo di Milano and orches-tra conducted by Napoleone Annovazzi.

Also on disc: mono only



22. 12th St. Rag, Isle of Capri, Smile, Blue Moon, Bunny Hop Mambo, Satin Doll. 12 top numbers played in charac-teristic style by the Duke and his band. Also on disc: mono only

TCHAIKOVSKY

Sir Malcolm Sargent

14. Tchaikovsky Symphony No. 5. Sir Malcolm Sargent and LSO combine to give this famous symphony a dramatic and colourful rendering. Also on disc: mono/stereo



50. David Hughes, Barbara Leigh, Andy Cole and chorus sing Indian Love Call, Rose Marle, and all the other tunes from Frimi's well-loved musical. Also on disc: mono/stereo







29. Me and My Shadow, Among My Souvenirs, Mean to Me, How About Me... the fabulous Judy Garland sings 11 of her greatest songs. Also on disc: mono only



2. Grieg Piano Concerto, Alexander Jenner in an electri-fying performance with the Bavarian State Radio Orch-estra conducted by Odd Gruner-Hegge. Also on disc: mono only



43. Andy Cole, Barbara Leigh, Mike Sammes singers: High Society, Three Coins, Harry Lime, Gigl, The High and the Mighty, II top film hits. Also on disc: mono/stereo



41. Night and Day, King Porter Stomp, Pennies from Heaven, Christopher Colum-bus, Don't Be That Way, with the top American bandleader/ trumpeter. Also on disc: mono only

BEETHOVEN

33. Beethoven 5th. plus Egmont. Josef Krips and LSO in a titanic interpretation which matches the tremendous power of this celebrated music. Also on disc: mono/stereo

outh Pacific

25. Ian Wallace, Joyce Blair and chorus. Some Enchanted Evening, I'm In Love With a Wonderful Guy, and all the unforgettable songs from this great musical.
Also on disc: mono/stereo

Symphony Na 5



LIN CONCERTO IN D MAJOR

47. Brahms Violin Concerto. Superb playing by Endre Wolf and Sinfonia of London under the baton of Anthony Collins makes this a truly memorable performance.

Also on disc: mono/stereo



46. Elizabeth Larner, Andy Cole, Peter Knight singers. Exciting 'double' featuring highlights from two famous shows by Frederick Loewe and Cole Porter. Also on disc: mono/stereo



FOR ONLY 30'-

THE GREATEST BREAKTHROUGH SINCE TAPE RECORDING!

Here is the greatest World Record Club introductory offer ever made . . . a unique offer never before matched by any record club or company anywhere in the world!

EVERY ONE OF WORLD RECORD CLUB'S UNRIVALLED RELEASES AS 12" LPs IS NOW AVAILABLE ON 37 ips TAPE!

Now you have the opportunity to play any WRC release on your tape recorder. Each of these 'tape records' runs at 3½ ips, mono, on 5" spools and can be played on either 2 or 4 track recorders. New electronic techniques of tape-to-tape transfer give these 31 ips WRC pre-recorded tapes a standard of reproduction unattainable previously at less than 71 ips.

1. AN UNPARALLELED INTRODUCTORY OFFER.

Choose now, any three of the superb 32 ips pre-recorded tapes shown here, for only 10/- each and number them on the attached coupon. (if you wish, of course, you can choose 12" LPs instead. Introductory discs and tapes are both the same price.) Please send no money until after you have received, played and approved them. We want you to prove to yourself, before paying, that our tapes are equal to the world's best.

2. THE OPPORTUNITY TO BUILD A UNIQUE TAPE COLLECTION.

The WRC plan offers you an exciting and varied annual repertoire of more than 60 selected tape releases, covering classics, jazz, shows, ballet music, light music and 'pops' Every one is a superlatively recorded 37 ips mono tape (or 12" LP-mono and stereo). Tapes are offered to you at the privilege club price of 29/- (12" LPs at 26/6) plus a small charge for post and packing-much less than you would pay elsewhere for recordings of anything like this quality. Your only obligation, as a Club member, is to agree to buy four more tapes (or 12" LPs) over the year. Beyond this, there is no subscription or membership fee.

3. A PLANNED PROGRAMME.

Every World Record Club release is hand-picked by an independent panel of Britain's top musical authorities. The Countess of Harewood, Lord Montagu of Beaulieu, Sir Arthur Bliss, Richard Attenborough, Cyril Ornadel, Ray Ellington, Leon Goossens, Malcolm Arnold, Steve Race, John Hollingsworth, Antony Hopkins-and, as special adviser on tape, Miles Henslow.

4. FREE MONTHLY MAGAZINE.

A monthly magazine, packed with fascinating musical articles, reviews, news and pictures, is issued free to all members.

5. SPECIAL CONCERT PRICE CONCESSIONS.

Many concert halls and theatres throughout the country (including the Royal Festival Hall) allow special concession rates to club members for many performances.

6. FREE BONUS TAPES.

The more you buy, the more you save! After fulfilling the minimum membership obligations, you earn another tape of your own choice free for every extra three you buy!

7. EXCLUSIVE EXTRA RELEASES.

In addition to the regular monthly selections, the club offers members exclusive extra tapes at the standard Club

World Record Club is unique-the first and greatest Record and Tape Club in Britain, with the largest show catalogue (on tape and mono/stereo disc) in the world. No other method of tape-or record-buying offers you so many additional benefits, so much freedom and variety of choice, with no 'high-pressure' selling. And, of course, there are no subscriptions or membership fees of any kind.

Don't miss this great opportunity. Send off the coupon today, for your 3 introductory selections for only 30/-



... AND IF YOU OWN A STEREO TAPE RECORDER hear the fantastic reproduction of

STEREO 21

THE NEWEST. TRUEST SOUND ON TAPE TODAY!

Revolutionary new STEREO 21 pre-recorded tapes (71 ips twin-track) are issued exclusively by World Record Club. But they are offered without membership commitments of any kind. The first list of all new STEREO 21 releases is now available. It features 30 superb stereophonic tapes ranging from Beethoven's Eroica with Josef Krips conducting the LSO, to a lavish full-cast production of Oklahoma.

As always, WRC prices present unparalleled value -all STEREO 21 releases cost either 50/- or 60/depending on playing time (up to 50 minutes). STEREO 21 tapes are now obtainable through leading retailers or direct by post from World Record Club. Send for full catalogue now-STEREO 21 must be heard to be believed!

7-DAY FREE TRIAL OFFER-POST TODAY!

To WORLD RECORD CLUB (Dept TRR8) PARKBRIDGE HOUSE, RICHMOND, SURREY.

SEND NO MONEY NOW

33 ips pre-recorded tapes

12" LPs

Tick which you want

Please send me, without obligation, on 7-day free trial, the three selections indicated, (Your 3 selections must be either all tape or all disc.) If satisfied, I will pay you 30;-plus 3;-postage, packing and insurance. Only at that stage may you enrol me as a full member of World Record Club, entitled to all the benefits described. My only Obligation as a member would be to agree to purchase 4 more top quality 3; fps tapes over a 12-month period at the special club price of 29 - each for 412. LPS at 26 6 each. If I am not completely satisfied with my 3 selections I will return them to you within 7 days in good condition, and owe you nothing.

this offer applies in Gt. Britain and N. Ireland only.

MY 3-SELECTION PACKAGE' COMPRISES

Choice No. 1 Choice No. 2 Choice No. 3



(place tape disc key numbers only in the circles)

Tick here if stereo 12" LPs are required where available Mr/Mrs/Miss

(BLOCK CAPITALS PLEASE)

ADDRESS	

FREE STEREO 21 BROCHURE

To WORLD RECORD CLUB (Dept TRR8)


Box 11 PARKBRIDGE HOUSE, RICHMOND, SURREY.

Please send me your free colour brochure. showing the full range of your new STEREO 21 releases.

NAME	
(BLOCK CAPITA	ALS PLEASE)
ADDRESS	

51

'The Emitape guide to better recording' by John Borwick



'No tape user can afford to be without this book'

PERCY WILSON, TECHNICAL EDITOR OF 'THE GRAMOPHONE'

Emitape shows everyone the way to better recording.

First, Emitape's six highly successful Emiguide tapes told you all about sound—through sound.

Now John Borwick caps the series with *The Emitape Guide to Better Recording*—56 pages, filled with ideas, examples and illustrations, giving you all the essentiations.

ET 86

tials of tape recording in straightforward language. At only 2/6, this is a *must* which every tape user can afford.

There's no mystery about tape technique when you get Emiguidance. Ask your local dealer for a copy of *The Emitape Guide to Better Recording*. Or write direct to E.M.I. TAPELIMITED, Department EG, Hayes, Middlesex.

E.M.I. TAPE LIMITED · HAYES · MIDDLESEX

Please send me a copy of The
Emitape Guide to Better Recording.
I enclose a postal order for 2/6.
NAME
ADDRESS
Emitape
Emilyape

AMAZING FOUR-TRACK


PHILIPS

STARMAKER
MAINS TAPE RECORDER
GIVES YOU BIG-MACHINE
PERFORMANCE
FOR ONLY 27 GUINEAS!

You think you can't afford a top-quality tape recorder? Forgive us, but you're wrong. For just 27 guineas the fabulous Philips Starmaker gives you four-track operation, slim space-saving styling, easy error-proof controls plus an extra-big $6\frac{1}{2}$ loudspeaker. And easy terms are always available. Have your dealer put Philips Starmaker through its glittering paces today.

big sound on a shoe-string

- * Four-track operation gives you up to 4 HOURS' recording on one 5" reel of DP tape—saves you tape and saves you cash.
- * Easy, error-proof controls—just six of them—are mastered in minutes.
- * Slim, space-saving styling—means easy standing anywhere.
- * Punchy 6½" loudspeaker gives you extra sound, extra clarity.



PHILIPS

-the friend of the family

PHILIPS ELECTRICAL LTD · CENTURY HOUSE · SHAFTESBURY AVENUE · LONDON W.C.2
(PTRA144)

Amateur Tape Recording & Hi-Fi

(MADE IN HOLLAND)

NEWS FROM THE WORLD OF TAPE

EMI Equipment on Show at Audio Festival

AT this year's International Audio Festival and Fair to be held at the Hotel Russell, Russell Square, London, from April 18 to 21, the EMI Group of companies will display a full range of professional tape recorders, a new domestic stereo tape recorder with general purpose loudspeaker enclosures, professional loudspeakers and Emitape.

Among professional equipment being shown by EMI Electronics Ltd., will be a studio tape recorder type TR90. Variations of this machine have been supplied to almost all the broadcasting and TV organisations in the United Kingdom and many major

networks abroad.

The equipment is in two parts; a mechanical unit and an amplifier unit. They are available in a form suitable for vertical mounting on standard 19 in. racks, or housed together in a console cabinet. In addition, there is available a fully stereophonic version which includes an additional unit containing a second channel, loudspeaker amplifier, power unit and control

Although having the custom built quality of the big machine, tape recorder type RE321, which will also be shown, is a light, easy-to-handle portable machine, much favoured by roving

reporters.

Other machines in the professional range to be shown will include the RE301 and TR52/2.



M.S.S. MINI-VOICE LETTER

S.S. RECORDING CO. LTD. have introduced the Mini-Voice Letter. This is identical with the Voice Letter except that it gives ten minutes' playing time at $3\frac{\pi}{4}$ i/s instead of twenty minutes. These tapes have been produced specially for those people wishing to send tapes overseas. The cost of the Mini-Voice Letter complete in a box with two envelopes is 2s. 8d. Manufacturers: M.S.S. Recording Co. Ltd., Poyle Trading Estate, Colnbrook, Slough, Bucks.

Two Speeds for Truvox R62

TRUVOX LTD., announce that in response to public demand the R62 Tape Recorder selling at £40 19s, will in future be available with speeds of 7½ and 3¾ i/s.



News From Imhofs

IMHOFS have built yet another hi-fi listening room at their New Oxford Street store. This room has been acoustically treated and sound proofed to enable hi-fi equipment to be selected under the best possible conditions. Here one may sit in air-conditioned comfort in a room of similar size to an average living room and choose the hi-fi system to suit their individual requirements. Each of Imhofs hi-fi listening rooms is equipped with one of their mono/stereo comparators. These are instruments devised and made by Imhofs and are connected to every worthwhile player, tuner, amplifier and speaker so that thousands of alternative combinations may be compared at the click of a

Another unique feature of their latest hi-fi listening room is a tape recorder comparator. As its name implies, this offers a similar facility with tape recorders and allows a number of high fidelity recorders, both mono and stereo, to be heard through the widest possible range of speakers—once again just by the click of a dial.

Construction System by Apton

REVOLUTIONARY new idea, the Apton Construction A System, means that whether the tape or hi-fi enthusiast is a handyman or not, he can design and quickly build strikingly attractive cabinets to house his equipment. The main component of the Apton Construction System is black, satin-finished 1 in. x 1 in. steel angle which may be bought in lengths of up to eight feet.

What laymen find to be an impossible, or at best, a most difficult and tedious task-that of making firm and accurate corners-is dealt with in the system. By means of hidden corner-pieces, 2-way or 3-way, the lengths of angle lock together to form the sound framework of the unit to be built, Panelling and surfacing materials simply slide in or clip to the Apton angle. These materials do not form part of the system. This leaves the individual free to choose these items from the wide range of hardboards, panelling, plywoods, veneered and laminated materials.

With the system come hinges, sliding door tracks, adaptor strips to hold glass, shelf supports, castors and feet-all very easy to fit. The system is not sold in kit form. The individual buys only what he requires to build the unit he wants, All types of furniture can be made with Apton and in addition to the new "How to Build with Apton" booklet and other informatory literature available, Apton regularly issue design sheets giving assembly instructions for standard units. So far these include details of a room divider, a sideboard, trolley, coffee table, bench seating and a bar. Number Four in the series features a hi-fi cabinet. Further information can be obtained from the Manufacturers:-Apton Ltd., 65 Maygrove Road, London, N.W.6.



MALLORY MANGANESE ALKALINE

in standard sizes give at least three times the power of conventional types in all battery operated recorders.

The unique properties of Mallory batteries ensure better performance throughout their extended life. Insist on Mallory to eliminate those troubles that occur when normal batteries tire.



for new ideas in batteries

MALLORY BATTERIES LIMITED CRAWLEY SUSSEX Crawley 26041

NEWS FROM THE WORLD OF TAPE — continued

RCA to Market Language Laboratory Equipment

RCA Great Britain Limited are to market, in the United Kingdom and the Republic of Ireland, the language laboratory

equipment manufactured by Cedamel of Paris.

The Cedamel equipment, which is already installed in a number of educational establishments in this country, was developed in conjunction with the French education authorities at St. Cloud, and is in use at the University of Besancon. The equipment is well known to those teachers of modern languages who have been fortunate enough to attend one of the summer courses sponsored by the Ministry of Education in co-operation with the British Institute in Paris.


The basis of the Cedamel equipment is the student twin-track tape recorder, which was specially designed for language laboratory use with robustness, flexibility and ease of operation in mind. The control console and booths are attractively styled with simple layout of controls which can be mastered, by teacher or pupil, in a matter of minutes.

RCA Great Britain Limited, with a service organisation of some 70 field engineers, will survey, install and provide aftersales service from service depots located in Belfast, Birmingham, Cardiff, Dublin, Glasgow, London and Manchester and by service engineers strategically situated to provide country-wide coverage.

Dukane Sound/Slide Projector

A NEW, compact and simple to operate American sound slide film projector made its British debut quietly and unobtrusively in a classroom of one of Britain's newest Ten-Pin Bowling operating companies—Fairlanes Bowling Ltd.—last week. Every new Fairlanes £4m, centre is to have one, and eleven centres are scheduled for 1963.

The equipment, a combination slide/strip projector-cumrecord player, provides sound synchronisation for its visual component from 33½ r.p.m. 12 in. discs is revolutionary in terms of simplicity. There are five lessons in each of three categories, aimed at teaching would-be ten-pin bowlers, men, women and children, how to play the game. The equipment is made by the Dukane Corporation of St. Charles, Illinois.



PHILIPS SPLICING KIT

PHILIPS have introduced two new products, a tape splicing kit and triple play tape. Selling at £1 3s., the kit, housed in a clear perspex box, contains reels of red, white, blue and green leader tape, a reel of switch foil for automatic tape stop and a reel of adhesive splicing tape in addition to a cutter and adhesive tape labels. The lid of the box forms the splicing iig.

The triple play tape, marketed in grey colour coded boxes is available in three sizes, 3, 4, and 5 in. The prices and lengths of tape are 3 in. 450 ft. £1 2s., 4 in. 900 ft. £1 19s., 5 in. 1,800 ft. £3 6s. Manufacturers: Philips Electrical Ltd., Century House, Shaftesbury Avenue, London, W.C.2.



EMI Tape Recorders for Tannoy's New Studio

A NEW sound studio for additional dubbing and transcribing of tape recently opened in South East London, forming part of the many facilities available from Tannoy Products Ltd. The studio will be equipped with professional tape recorders supplied by EMI Electronics Ltd. Tape-recording equipment will include two twin-track stereophonic TR90 machines, four TR52s and four TR51s.

Increasing demand for verbatim reports of conferences and pre-recorded tapes is the reason for this additional development. A shorthand writer cannot record amusing incidents and applause, the very factors which symbolise the success of a conference.

Use of TR51 and TR52 tape recorders in conjunction with the twin track TR90s gives Tannoy a 16-channel copying system which can be split up, allowing the TR51s and TR52s to be employed for outside recording and the TR90s in the studio for major recording work. This would be impossible when using a conventional copying system, which would also be far more expensive.

Recording a conference enables the organisers to make copy tapes available to interested personnel who were unable to be present. Invited speakers who find it impossible to attend, can pre-record their speeches to be played back at the conference. Reports of conferences, once on tape, can be rushed to broadcasting companies or copied on to other tapes for delivery to delegates, as a permanent record of proceedings.


Tape Recorder Sales Figures

ANNOUNCING their latest sales index figures, covering the last four months of 1962, The Radio Traders' Retailing Association stated that there was a slight increase in the sales of tape recorders over September, October and November, but the most encouraging figures for some time came out for the month of December.

	Average Units	Sold Per Shop
Month	1962	1961
September	1.9	1.8
October	2.5	1.5
November	2.9	2.4
December	8.4	4.8

Tape Prices Altered

FROM February 1st, the price of a 4 in. reel of Philips Standard-play tape is 10s. 6d., a reduction of 3s., and a 5½ in. reel of Philips Double-play tape costs £2 15s. 6d., an increase of 3s.



Soundcraft Tapes are so good that they were chosen by the United States Government for use in their weather satellites, Tyros I and II. Still transmitting back to earth, Tyros II is an ever present reminder of the quality and proved ability of Soundcraft Tape. Soundcraft, also, were awarded Hollywood's coveted Oscar for their work in magnetic oxides. Now, this side of the Atlantic, this superlative tape has been sought after by discerning enthusiasts. Already well known British Tape Recorder manufacturers such as **ELIZABETHAN** and **MAGNAVOX** use and recommend Soundcraft for their machines. To do justice to your recording skill your recorder needs the finest tape. Try New Soundcraft tape this week and know the new recording experience that's out of this world!

SOUNDCRAFT ... the tape that speaks from space

On 3", 5", $5\frac{3}{4}$ " and 7" 4 spoke reels on DuPont Mylar and Soundcraft tri-acetate. Coloured Mylar Leaders and Trailers. All packs colour coded with timing charts and cellophane sealed for protection.

our readers write....

... about the Collaro Studio Deck

From:—N. J. E. Ellis, 61 Greencourt Road, Petts Wood, Orpington, Kent.

Dear Sir:—I was very interested to read of the difficulty experienced by Mr. N. C. B. of Harrow with flutter on his Collaro Studio Deck when the feed spool is nearly empty. I have two of these excellent decks; one was bought shortly after their introduction and the other is a recent acquisition, but both have suffered from this trouble.

I think that the difficulty arises from the fact that although the rotational force exerted by the feed and take-up motors during playing is constant, the actual tension on the tape varies inversely to the effective radius of the spooled tape, so that the tension at the centre of a 3 in. spool, where the radius may be only three-quarters of an inch, is more than four times as great as that at the beginning of a 7 in. spool, where the radius is nearly $3\frac{1}{2}$ in.

For the same reason the speed of rotation of the spools, at any given tape speed, may vary by this same ratio of over four to one. Since the tape speed itself can be varied on this deck by a ratio of four to one, it follows that the full range of speed of spool rotation covers a ratio of over 16 to 1. In these circumstances I think it must be accepted that the feed and take-up tensions, as set by the 2,000 or 2,500 ohm resistor, must be a compromise, and no doubt represents the results of Messrs. Collaro's experience as giving the best results in general, and as avoiding any risk of tape spillage at $7\frac{1}{2}$ i/s.

If Mr. N.C.B. normally uses a speed of $3\frac{1}{4}$ i/s or $1\frac{7}{4}$ i/s it may well be that his tape tension is too high for best results, and he may find the following simple modification of help. The present 2,000 or 2,500 ohm resistor should be removed and in its place fitted a 2,000 ohm 0.1 amp mains dropper resistor of the type which is normally supplied with two movable tapping clips. The outer ends of this resistor should be taken to the black and white wires as at present, one tapping clip should be removed, and to the other should be soldered a wire of a new colour, say brown. This brown wire may be taken to the spare position on the terminal block, and from there a further brown wire should be run to the switch. At the switch the white wire, at present connected to contacts on the start and fast wind wafers, should be wired to the contact on the latter only, and the brown wire connected to the now vacant contact on the start wafer.

As a result of this modification the part of the resistor which is in shunt with the feed motor can be varied, the rest of the resistor being in series with both motors. If the tapping is right at the end of the resistor where the white wire is connected, conditions will be as they were before the modification was carried out. As the tapping is moved from this point the tension of both motors is reduced, but that of the feed motor to a greater extent than that of the take-up motor until, when the tapping is at the other end of the resistor, the feed motor is shorted out, and exerts no tension at all, while the take-up motor has the whole 2,000 ohms in series with it.

I have carried out this modification on both my decks with every satisfaction and find that with tapping clip about half-way along the resistor there seems to be no trace of the flutter referred to. At this setting the tension on the feed spool is so small as hardly to be able to turn it against the resistance of the counter. The price paid is some slowness in take-up at 7½ i/s, but I have not experienced any difficulty through this. With regard to the heating of the motors I can only say that it is normal for these motors to run hot, but provided sufficient

ventilation is allowed this should not cause any trouble and is allowed for in design.

Yours faithfully.

... about two and four track again

From:—C. Braddock, The Tape Recorder Centre (Blackpool), 266 Waterloo Road, Blackpool, Lancs.

Dear Sir:—Being an avid reader of all publications on tape, etc., I read your magazine and the other excellent publication Hi-Fi News with great interest and I might add sometimes getting hot under the collar with some of the opinions of "So called Hi-Fi people" such is the case of Mr. Ferguson of Eastbourne, Sussex, in the September Tape Recorder.

I have little time to reply to the many letters I consider need answering, but in this case I must reply and trust that it may be published. If Mr. Ferguson considers that Hi-Fi reproduction is limited by the use of 4 track I would like to ask, exactly how much experience he has of excellent 4-track machines, genuine experience and not the "Round Robin" of certain "Hi-Fi" enthusiasts who decry all but what they consider, or have been told themselves, about 4 track. He mentions that he is building a 2-track stereo machine and "Would not consider 4 track" again I ask what experience has he of 4 track?

There are many people today enjoying 4-track recorders by firms of repute, i.e. *Tandberg, Revox*, to name in my humble opinion two of the finest machines available to the public today outside the professional field. As is known and has been proved by Miniflux, the only disadvantage, all other things being equal, i.e. tape transport, tape, etc., of 4 track is the signal/noise ratio, which need only be -3 dB, or just audible on a *perfect* source signal, the latter of which is very rarely available, even with FM.

Also as is widely (although possibly not in Mr. Ferguson's case) known, 4-track stereo has certain advantages over two track, namely crosstalk figures, head alignment, etc., and whether Mr. Ferguson is concerned or not, a great saving in tape costs, when an extensive library is contemplated. I have access to any amount of tape at trade prices, being a retailer in the tape field, but still consider a saving of £2 10s. on each ten-inch spool of tape more than compensates for slightly higher noise level, on most recordings the difference is almost negligible. Tape costs must be a consideration.

Every single tape enthusiast has his opinion, or in many cases as is apparent, the next man's and unless he has wide experience of matters he is talking about, should in my opinion remain silent.

Should he require further proof of 4-track machines giving excellent results I would advise him to contact Messrs. Tandberg, Oslo, and Willie Studer (Revox) of Zurich, also many other people in the know, re 4-track working. It would be interesting to know just what ccts., type of heads, deck, etc., that Mr. Ferguson contemplated using for his "TWO track" but never 4-track stereo. Certain manufacturers of repute have also voiced this opinion, only to confound it later.

Yours faithfully.

This correspondence is now closed (Editor).

Stereo hi-fi is cheaper than you think

a postcard will bring you IDEAS IN HIGH FIDELITY

LISTEN — LOOK — COMPARE — good sound and good looks — NEW SCANDINAVIAN LINE FURNITURE 10 a.m. to 10 p.m. daily (Sundays from 6 p.m.) Closed Thursdays. MAI 8655

STUDIO 99 57, FAIRFAX ROAD, SWISS COTTAGE LONDON



TAPE RECORDER SERVICE BY H. W. HELLYER

STUZZI MAGNETTE AND STEELMAN TRANSITAPE No. 15

Stuzzi Magnette Portable Recorder

IN response to several requests, this article deals with two of the battery models in popular use. There have been a number of queries about battery-operated, transistorised machines, and correspondence indicates that many readers have a mistaken idea that most of these are no better than the "novelties" the Editor spoke about last December. (See Page 475, Vol. 4, No. 11). Even the better-informed majority, well aware of the successful use of "roving recorders", have among them the mistrustful folk who consider transistors to be a "new-fangled mystery" and any battery-operated mechanism as a toy.

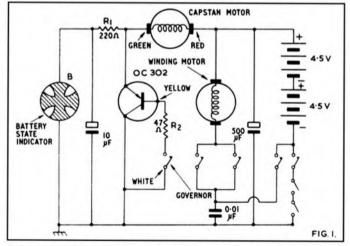
If this brings down a storm of protest about my ears, I shall probably deserve it, but confess I am unrepentant. Transistors are nowadays quite dependable, and, in the simple, associated circuitry, capable of doing all that the designer of a portable tape recorder needs. Witness the current trend of Philips machines, whose recent mains-driven models are also

fully transistorised.

As for decks; it must be obvious, even to those of us who only have time to read the reviews, that modern machines have less and less "ironmongery". The fully-portable machine can be made adequate for its purpose-which is generally a recording-plus-monitor function, with replay through a more ambitious amplifier and loudspeaker system. There are, admittedly, a number of cheap and rather nasty "portables" about. But the two models to be described have stood the test of time and certainly do not come into that sad category.

Stuzzi Magnette

This is a two-speed, two motor machine, push-button operated, with several special features that merit our attention. Chief among these is the drive system. The relevant circuit is shown

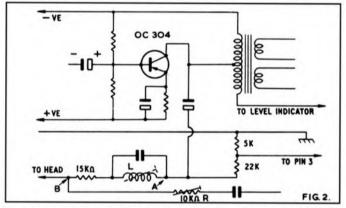


in fig. 1. Note the two 4.5 volt batteries in series, supplying the motors with 9 volts. The amplifier has a separate power

A battery state indicator, a simple electro-magnetic device which rotates partially when the voltage applied to the capstan motor is greater than 5 volts, has a series resistor, R1 in fig. 1. If this resistor is correct, there should be a flutter of the indicator at this voltage, and a white series of segments showing steadily

for 6 volts or more. The resistor is on the motor board, and should be checked first, if voltages are correct-it may be necessary to reduce this component, from the 330 ohms of most of the later models down to about 220 ohms, or even lower. But beware of increasing motor noise if this reduction is carried

The motor current should be between 30 and 50 mA. If it is greater, check first that there is not an untrue transport drive. The motor is suspended in a cradle, tensioned by two springs which are attached to anchor tags. The pressure of the pulley of the motor against the flywheel should be from 40 to 45 grams when the speed selector is at 33 i/s. This pressure can be adjusted by movement of the anchor tags or, if necessary, small



alterations to the springs. But ensure that the capstan spindle is true, i.e., at right angles to the front plate, before deciding the motor needs altering. The flywheel cradle has shim washers beneath its three fixing screws. When checking these points. take care not to disturb the self-aligning bearing.

Test Methodically

From the above, it is evident that tests on the machine should be carried out methodically. As has been stated before in these articles, hit-or-miss servicing only leads to greater complications. Sorry to have to reiterate this; but my postbag makes it clear that very often a machine gets the blame for what may have been a minor fault before the attempts at "repair" began!

However, to resume. If the foregoing points are checked, and in order, yet current consumption remains high, or the battery state indicator functions erratically even with good batteries, see that the speed change cradle swivel is springing into place. There is a pulley with a step at the right-hand end of the motor (viewed from beneath), which engages the flywheel lower rim as the motor is moved bodily, its suspension bar riding in the crescent cut-out of the mounting bracket. Action should be quite positive, aided by the springs.

Fine speed regulation is possible by alteration of the regulator screw. A hole in the motor cover reveals a grub-screw which is a setting for the centrifugal regulator. A 45-degree turn clockwise gives approximately a 2 per cent. increase in speed. To check, run through a 375 in. marked length of tape, which should take 100 seconds to traverse, with a plus-or-minus two second tolerance.

When all these things have been checked, the motor current should lie between the limits stated. If it exceeds 55 mA, very likely the motor itself is at fault. Usually, this is evident by a marked increase in motor noise. But there are several

TAPE RECORDER SERVICE—(continued)

modifications that can be made to reduce this annoyance (prevalent on some earlier machines).

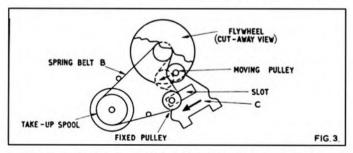
Referring again to fig. 1, we see that the special transistor which is part of the motor drive circuit has a resistor R2 between the base connection and the regulator switch. This is a useful addition if your model is without it. Check also that the common earthing is adequate. Earth the regulator cover separately with a length of soldered braid to the nearest point—say the screw holding the front spring on the motor board. Try short-circuiting the noise-cancelling coil and putting a 0.01 microfarad capacitor between the nearest of the lugs and the black lead of the motor wires where it passes under its clip.

Reducing Motor Noise

To reduce motor noise still more, try re-wiring the motor in the following way. First, unsolder the wires from the tag board, leaving them attached to the motor end and taking care not to disturb the lugs. Take away the springs, the front pivot screw and the lifting lever (fitted to later models only) and remove the motor, take it from its outer sleeve, untwist the wires and straighten them. Then, bind the wires to the motor housing at a point near the tags and lay two inches of braid along the housing opposite the screw that holds the governor cover, binding this tightly so that on reassembly, the fixing screw can pierce the braid and make a better earth. Lay the wires in a convergent form so that, without crossing, they emerge together from the other end of the motor housing in their correct sequence (green, white, red, yellow). Bind them securely and reassemble the motor in the sleeve. Next, twist the wires carefully into a plait so that yellow and green are together, red laid over them and white over all three, and refit the screw in the regulator cover. We now have a motor assembly with a twisted length of four cables and a piece of braid emerging at the one end. Reassemble the motor, setting it to the slower speed position, and solder the end of the braid to the tag that carries the front spring.

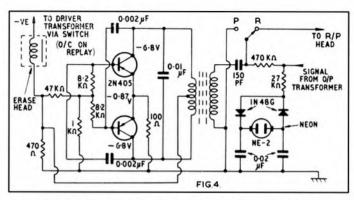
When resoldering the wires to the tags on the board, measure off the shortest length that will allow a connection without their fouling the flywheel. The colour sequence is: White No. 1, Yellow No. 3, Green No. 4, Red No. 6.

The action of the winding motor is quite obvious, but it should be noted that the fast wind (4 minutes for a three-inch



spool) depends on the driving axle at each end of the motor engaging its appropriate rubber ring beneath the spool carriers. These axles should be equidistant from the rubbers, and a little judicious bending of the brackets to which the springs are attached may be needed. But note that there is an axial play of 0.08 in. of the Rewind motor, which is quite normal.

Brakes are held "on" by spring tension, being simple rubber pads on a transverse bar. Action of the central control bar holds



them off. Braking is only tight when the Stop button is pressed firmly down.

The pressure roller has an adjustment through an elongated slot, at the axle, and a separate lever is used for the engagement of the pressure pad, with a dual-spring tension that should be checked. The longer of the two springs is fitted to a screw in front of the pressure bar, seating in an elongated slot, allowing a small variation of tension. The pause rod, in an angle-piece adjacent to the take-up wheel and close to the front plate, should lift off from tape pressure no more than a 0.04 in. clearance when the Pause control is operated.

Head adjustment is three-screw, but final setting should be by the rear right screw. The top of the gap shows 0.004 in. above the edge of the tape.

Adjustments

Adjustment should be made while replaying a test tone—4 Kc/s at the 3½ i/s speed is suggested—and the output can be measured by application of a valve-voltmeter to the yellow and black plugs of the transcription socket, pins 2 and 3. Fig. 2 shows the output and head circuits with two important test points. The oscillator has a bias suppressor coil, L, with an adjustable iron core. Taking a measurement at the same pins. 2 and 3, noted above, with the machine at Record, this core should be adjusted for not more than 80 mV output. Bias voltage can be adjusted by the 10,000 ohm preset resistor R so that between 27 and 30 volts is registered at point B. A check can be made for final setting, measuring 0.32 volts maximum at the oscillator end of the suppressor coil, point A. This gives an erase voltage of 20 to 25 volts—but variations have been noted because of the use of differing heads in later production runs.

If the magic eye fails to light on Record, and a whistling noise is noted on the recording, check the connections of the erase coil, particularly the fine lead-out wires. This fault, accompanied by distortion and weak volume, may also result from a battery with high internal resistance. A general word of warning here—always check battery voltage under working load conditions, and test the current consumption as various functions of the tape recorder are switched in. Check for poor battery terminal connections, corrosion, weak spring contacts, faulty soldering, and finally, in this particular machine, try the inter-stage coupling capacitors. These are miniature electrolytics, 10 microfarad at first and third stages and 25 microfarad to the second stage. The prime suspect for weakness and distortion is the coupling between second and third stages.

If the magic eye lights, but normal recording level does not produce good indication, check that the preset adjustment is correctly set. This should give a two-thirds "length" of light line when a 1 Kc/s signal is fed to pins 1 and 2 (green and black plugs) to give an output of 0.45 v across pins 2 and 3. Under these conditions, the full line shows with the volume control at minimum and the line should disappear entirely when a 0.6 v output is registered.

A modification to adjust the response can be made by altering the value of the 120 ohm resistor labelled RH, which is part of the equalisation circuit. Reduce to 95 ohms to increase top-note response and increase to 160 ohms for improved "bottom". Note that the equalisation switch is operated by a rod on the motor casing worked by the speed-change control.



For genuine advice on the selection or service of the best in audio equipment by qualified staff.

AUDIO ENGINEERS AND CONSULTANTS TO FAMOUS PEOPLE AND PLACES FOR OVER 14 YEARS.

416 MOSELEY ROAD, BIRMINGHAM 12 Telephone Calthorpe 2554

announcing . . .

EXPERIMENTAL RECORDING

for beginners

by A. Tutchings

This is the second book in our new "Hi-Fi Books" series and presents in convenient form the series of articles by A. Tutchings on "Twenty Practical Experiments in Magnetic Recording" and full instructions on "Building a fully portable recorder". This uses a clockwork motor and has been acclaimed from all parts of the world for its ingenious design and high quality recording. Limited print order.

NOW AVAILABLE

Obtainable only from the publishers, price 5/9 inc. p. & p. HI-FI BOOKS, 99 MORTIMER STREET, LONDON, W.I



AMERICAN HI-FI RECORDING TAPES (made by C.B.S.)

5	ins.	600 ft.	Std.	13/-
5	ins.	900 ft.	L.P.	17/6
5	ins.	1200 ft.	D.P.	30/-
5	ins.	900 ft.	Std.	16/-
5	ins.	1200 ft.	L.P.	19/6
5	ins.	1800 ft.	D.P.	35/-
7	ins	1200 ft.	Std.	21/-
7	ins.	1800 ft.	L.P.	28/-
7	ins.	2400 ft.	D.P.	45/-
	With	leader and	Stop F	Foil

9

SPECIAL PRICE 2 OFFER

ONLY

GRUNDIG GCM 3 CONDENSER MICROPHONES

suitable for all GRUNDIG & TELEFUNKEN
TAPE RECORDERS ONLY

CASH WITH ALL ORDERS : BY RETURN : POST FREE : ALL CALLERS WELCOMED

K. & K. ELECTRONICS LTD. DEPT. T.R., 25/39 ROMAN ROAD, LONDON, E.2



500 SERIES

	Standard Play Tape	Long Play Tape	Standard Play Mylar	Long Play Mylar	Double Play Mylar
5″	15s.6 d.	£1. 2s.6d.	£1. Is.0d.	£1. 6s.6d.	£2. 2s.0d.
53"	£1. 2s.6d.	£1.10s.0d.	Not available	£1.13s.6d.	£2.16s.0d.
7"	£1. 6s.6d.	£1.19s.6d.	£1.12s.6d.	£2. 5s.0d.	£3.12s.6d.

NUSOUND RECORDING COMPANY
35 CRAYEN STREET, W.C.2. TELEPHONE TRA 2080

TAPE RECORDER SERVICE—(continued)

Steelman Transitape 2-7111

This is another two-speed machine, of compact design and robust construction. It should not be confused with a much earlier machine in the "Clarion" range which also went under the trade name of "Transitape". This one is of American origin, and has some interesting features that we have not met before in this series.

It is powered by thirteen mercury cells, giving an 8 v supply line for the amplifier and 9.4 v for the d.c. motor, which revolves at 3,100-3,300 r.p.m. and has a novel type of governor. This latter acts as a kind of "chopper" rapidly making and breaking the circuit and providing pulses which are stepped up by a transformer and used to light the neon indicator. This gives a "battery state" indication, but also serves to lengthen battery life, for as the power falls, the governor tends to stay closed, reducing consumption. It is worth noting that on some earlier models, the two sections of the battery were switched into series operation to give extra power during Rewind.

The mechanical functions are best explained by reference to fig. 3. The motor drives an intermediate wheel via a stepped pulley. This causes the flywheel F to rotate, but note that the actual position of engagement of the idler is at right angles to the lower face of the flywheel, and for the faster speed it is at a point one inch from the centre, moving out a quarter-inch for $1\frac{1}{8}$ i/s selection. (On some models, a 15 ohms resistor was also shunted by speed switching.) The actual tension is adjustable, the mounting bracket being laterally sprung by three screws, and vertically by a single screw. But note that there must be a 15/32 in. clearance between the end of the motor pulley and the flywheel, to prevent slippage.

Fast Wind and Rewind

Take-up torque is provided by spring belt B, with two pulleys and a carrier bracket C giving correct tension. The diagram shows the Take-up position, during Record and Replay. For Rewind, the bracket moves outward, releasing the tension, and increasing it by inward movement, as indicated, during Fast Forward winding. A further belt drives the Rewind spool, by the action of another idler contacting the flywheel. This is aided by a yoke spring, released by a stud on the slide bar. The latter item is also used to control the brakes. The flywheel is separately braked on switching to fast wind and the spool brakes are applied between functions. This action is important, and the spring-leaf arms should be checked to ensure good release.

The pressure roller and pads are mounted on a long arm, held away from the heads in the disengaged position, and gravity is used to assist the dropping of a release rod, allowing this arm to lower for Record/Play action. It is thus important that the deck is used vertically, to allow free action of this assembly. The spring at the right-hand side should be checked and the pressure pad adjuster arm, held by a screw inside the main pressure bracket.

Of interest also is the oscillator circuit of this machine. This is illustrated in fig. 4. Note that, although bias is provided by a 25-30 Kc/s oscillator, with an adjustable core for fine frequency control, erase is not conventional. The collector current of the two 2N405 transistors is arranged to pass through the erase head, giving d.c. erase, and the negative line is open-circuited during playback. To counteract the effects of d.c. erase, a direct current is also passed through the R/P head, by taking one side of the high impedance winding (1,600 ohms) of the output transformer to the negative line instead of chassis during Record, returning it to chassis during replay by the rear contacts of the switch.

In the same circuit is the neon indicator, which is fed by a full-wave doubler arrangement, consisting of two diodes and two 0.02 mfd ceramic capacitors. This gives peak-to-peak voltages to fire the neon, and has least effect on the audio circuit.

With its 100 mW output from the internal 4-inch loudspeaker, this machine is suitable for a monitor during replay, but facilities for connecting an external loudspeaker enable remarkably good replay response to be obtained.

TAPE RECORDER WORKBENCH

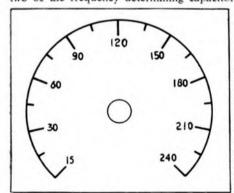
No. 44 AUDIO OSCILLATOR

Part 2

L AST month I described and gave the circuit diagram of a transistorised Audio Oscillator that is primarily a Mullard design. With certain exceptions the components are not critical, it will probably be gathered, from my photograph, that my unit was made up largely from components that were readily to hand. It therefore follows that anybody interested in making such an oscillator for themselves need not be too concerned about getting exactly the component referred to in my list, except for the transistors and the thermistor; these, I feel, are critical to the circuit.

It is for pieces of equipment such as this that I personally feel "Veroboard" really comes into its own, and so I had no hesitation in choosing it for this piece of test gear. I have in fact used $6\frac{1}{2}$ in. of the standard board $4\frac{3}{4}$ in. wide, and on this have room for a battery of the hearing aid type.

The layout of components is not critical, and since it will vary with, for instance, capacitors of different sizes, I think there would be little point in my specifying it too closely. Indeed, two of the frequency determining capacitors shown in the photo




are 1 mfd 50 VDC If I electrolytics. were building a second unit I would use the larger type I have shown in the parts list. The reason? Electrolytics of this type have a capacity tolerance of -20% +100%, which would imply that the average capacity is high. This I found to be the case, and I had to choose a pair

from several capacitors before I had the correct frequency on the lowest range.

Tubular paper capacitors, on the other hand, are quoted as correct to $\pm 20\,\%$, the average presumably being to the nominal capacity, and therefore more likely to give the right frequency range. Such capacitors will be considerably bigger, instead of about 3/16 in. dia. and $\frac{3}{4}$ in. long, they will be 1 in. dia. and $\frac{24}{4}$ in. long. Some of this space can be recovered from the output capacitor. This should have a capacity of 1,000 mfd, and the one I used was 25V working. This measured 1 in. dia. and $\frac{34}{4}$ in. long whereas the same capacity, but 12V working, can be obtained $\frac{3}{4}$ in. dia. and $\frac{13}{4}$ in. long.

You may be wondering why such a large value of capacitor should be needed. It is in order that, with a low value of load impedance connected, the "time constant", (Capacity X Resis-



tance), of the circuit shall be long enough to pass the low frequencies without attenuation. In a valve oscillator most circuits would be high impedance, capacitors are correspondingly small, and a cathode follower stage has to be added in order to have the low output impedance that is necessary. With transistors the circuit impedances are already relatively low, and so it is simpler to increase the capacitor value rather than add what would here have to be an emitter follower.

Looking at the photograph again, the three transistors are in the top right-hand corner, above the double-gang frequency setting potentiometer. Below this are the two sets of bridge capacitors and their selector switch. In the centre of the panel is the thermistor, in its glass bulb, and the output capacitor I have already referred to. Over on the left are the output attenuator resistors, together with a switch for the coarse setting and a small potentiometer for fine control.

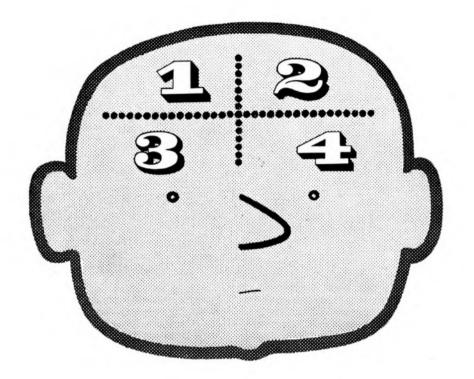
My second illustration is of a calibration dial that may be readily drawn and is reasonably accurate, sufficiently so for non-professional purposes. Those who may be lucky enough to be able to calibrate against a suitable standard will be able to draw their own scale.

The following is a list of the components required, suitable types being indicated. It is, however, only where I have marked with an asterisk that some other type might give different results.

RI	1.5 Kohm	Erie	Type	16	C1 1,000 mfd 12V TCC type
R2	1.2 Kohm		**	44	CE118B
R3	100 ohm			**	C2 1 mfd 350V TCC type CP91N C3 0.1 mfd 200V TCC type
R4	6.8 Kohm		**	**	CP36H
R6	470 ohm			**	C4 0.01 mfd 200V TCC type
R8	6.8 Kohm		**	**	CP112H
R10	680 ohm		**	**	C5 0.001 mfd 350V TCC type CP110N
R12	680 ohm		**	**	C6 As C2
R13	2.2 Kohm	**		**	C7 As C3
R14	2.2 Kohm	**		**	C8 As C4
R15	2.2 Kohm			**	C9 As C5
R16	10 Kohm	**		**	*TR1 transistor Mullard OC45
R17	1.8 Kohm	**		**	*TR2 ,, ,, OC140
R18	3.3 Kohm	**			*TR3 ,, ,, OC41
R19	5.2 Kohm	.,		.,	Miniature wafer switches:-
R20	4.7 Kohm	**	**	**	1 off 2 pole 4 way.
R21	2.2 Kohm	**	**		1 off 2 pole 6 way.
*R5 T	Thermistor S	TC t	ype R	53	
*RV9	+ RV11 Pot	entio	meter	10 Kol	hm + 10 Kohm Colvern type CLR5018/18F
Semil	og A.				
Semil	og A.				ern type CLR1106/18F.


Just one final point about the wafer switches. The attenuator switch only needs to be single pole, 5-way, but by using a six position two pole switch, an "off" position can be added. The second pole, with all contacts but the "off" joined together, can be used to switch the battery.

Next month I shall be answering, to the best of my ability, some more readers' problems that may be of general interest.



FOUR TRACK MIND?

Obsessed with problems of reproduction? If it is unrepeatable, capture it on Mastertape magnetic recording tape. For both ½ track and ¼ track recordings there is nothing better. Don't spoil them for a ha'porth of tape.



Mastertape

British Mastertape Makes Sound Sense

MAGNETIC RECORDING

Send for free full colour brochure of tape prices and tape recording accessories

MSS RECORDING COMPANY LTD, COLNBROOK, BUCKS. Tel: Colnbrook 2431 A MEMBER OF THE BICC GROUP OF COMPANIES



Readers' Problems

* Readers who encounter snags, or who run into trouble with their tape recording equipment, are invited to write to this editorial office for advice, marking the envelopes "Readers' Problems—Tape". Replies will either be sent direct by post, or published in this column if the subject is of general interest. However, we must emphasise that this advisory service cannot include requests for information about manufacturers' products when such information is obviously obtainable from the makers themselves. It is also essential to keep the queries reasonably short and to the point, and to limit them to one specific subject if at all possible. And, please, in no circumstances confuse such letters with references to other matters which have to be dealt with by other departments in our office.

High Impedance Ribbon Microphones

Dear Sir:—My recorder takes only a hi-Z microphone and when I use an extra long lead (screened, of course) the signal drops considerably. Is there anything I can do to increase the signal to a reasonable level, such as putting it through an amplifier of some kind? If so, could you give me details of a suitable amplifier?

My second problem also concerns microphones. At the moment I have two, one of which is a hi-Z ribbon type. The signal from this microphone is rather weak, even using a normal length cable. This microphone is a dual impedance model and, if I cannot amplify it, would I be better to get the low-Z cable and build a matching transformer?

Finally, how do you tell when your head needs demagnetising? I have the feeling that my recordings are not quite as clear as they once were and I wondered if this could be the trouble. I can borrow an "instant" bulk eraser to demagnetise the head but, if I do the job with the head in position, the erase head will also be demagnetised. Will this have any adverse effects?

Yours faithfully, J.M., Glasgow.

Unfortunately one always has to expect a certain amount of difficulty if connecting a high impedance ribbon microphone directly into a tape recorder. The signal level is not high, and hum and noise is likely to be picked up. If the signal can be amplified, as close to the microphone as possible, and then passed down the cable, results can often be considerably improved. If the microphone lead is to be extended this should certainly be done on the low impedance side of any matching device whether it be transformer, amplifier, or both.

The "Workbench" column for July 1962 gave a transistor-operated circuit which included an emitter follower stage and an amplifying stage. These could be used as microphone pre-amplifying devices, the output of the amplifier being connected to the high impedance input of the tape recorder through a condenser of about 0.1 mfd. A low impedance microphone should feed directly into the amplifier while a high impedance version would need the addition of the emitter follower stage. A battery supply of about 3 to $4\frac{1}{2}$ volts would be suitable.

Finally, to answer your query about magnetised heads, these are normally indicated by an increase of background hiss. If your machine has permanent magnet erasing do not take a bulk eraser anywhere near it, but if the more usual type of erase head, fed from the bias oscillator, is used, you need have no fear.

A Tape Drive Problem

Dear Sir:—I have a Philips Model EL 3585 tape recorder and, after six months' satisfactory performance, I was annoyed to find that the motor was beginning to faulter. Every few seconds it would slow down and then speed up again; all moving parts are oiled according to instruction, and there is no noticeable wear on any parts. Several of my friends possessing similar machines have experienced the same inconsistency in speed. Could you offer any explanation for this fault, and suggest any means of correction?—Yours faithfully, N.M.J., Cardiff.

The problem of occasional slowing of the tape drive on the Philips EL 3585 can have several causes, most of them cured by slight adjustment. If you refer to my notes on this machine, which appeared on pages 203 and 204 of the June 1962 issue of this magazine, you will see details of these adjustments, and a diagram, fig. 3, which helps explain the matter. (If you do not have a copy, I am sure the Back Numbers department will be

able to assist you if you would care to drop them a line, including the cost plus return postage.)

In addition to the pressure wheel bracket adjustment, there is an important point that should be checked. The clutch drive wheel should make constant good contact to the flywheel, and a stop bracket which is adjacent to the drive spindle should have a clearance of about a half millimetre from the insert hub during Record/Play. This bracket will be recognised by the line of holes along its lower edge: a slight bend with the aid of a pair of electrician's pliers should do the trick.

Apart from this, and the adjustments mentioned formerly, there is the matter of motor regulation. Beneath the motor itself there is a bracket, with a grub screw setting for speed regulation. Make sure this it not loosened. Check also the spring that applies tension to the bracket on the side of the motor housing, providing regular pulley pressure to the flywheel.

Tape Slip

Dear Sir:—With reference to the article "Tape Recorder Service" in the December issue, I would be grateful if you would let me have your opinion on a modification I am thinking of carrying out to the deck of my Brenell Mk. V 'M' recorder.

I often use this machine with 5 in. reels at 15 i/s, and find in these conditions tape slip occurs at the beginning of the reel. This I have found is due to the take-up motor running at full power, and this produces too much torque with these small reels. There is no fault in the pinch wheel pressure. In theory it seems that it would be a simple matter to disconnect the 10 watt 500 ohm resistor from its connection to the speed change switch and connect it to a small toggle switch which could possibly be mounted in the left-hand corner of the deck adjacent to the rewind switch. The resistor could then be switched in and out of circuit independent of the speed change switch.

—Yours faithfully, G.E.W., Ruddington. The problem you are experiencing, sluggish drive or excessive take-up on the 15 i/s position of the Brenell Mk. V 'M' tape recorder, when using 5 in. spools, is, as you correctly deduce, too much power to the right-hand motor. It is a problem we have had to face, even with the larger spools, at the commencement of a recording.

I have not actually tried your device of fitting a toggle switch to re-insert the 500 ohm resistor in series with the take-up motor but have simply disconnected the existing switch connection to leave the resistor in, and have found that there is still adequate take-up torque.

However, while you are undertaking a modification, it may be of some benefit to try alternative values of resistance in this position for 15 i/s. I would suggest a 250 ohm, 10 watt resistor in series with a 250 ohm 5 watt wire-wound potentiometer, adjusting the latter until a suitable value is found. These potentiometers are linear, and with careful mounting it may be possible thus to determine the angle of rotation and make a fairly accurate assessment of the resistance in circuit for overall even take-up.

THE WAL D-MAG, head demagnetiser, long nylon covered probes. £2.10.0 WAL GAIN transistorised pre-amplifiers, Mono £5.10.0, Stereo £7.10.0 and Hi-Gain (latter CCIR equalised). £7.16.0 THE WAL BULK ERASER. £7.18.6

Available from all leading dealers. (Wholesalers include A. C. Farnell Ltd., Leeds and Harris & Russell Ltd., London).



WELLINGTON*ACOUSTIC LABORATORIES LTD. Allways, Kings Lane, Wrecclesham, Farnham, Surrey (6461)

BUILDING THE TWIPA4 TAPE AMPLIFIER

By A. W. WAYNE*

PART TWO

COMMENCE by fitting the valve-holders, the octal socket, and SK3. To pins 6 and 7 on the octal socket solder two pairs of 22 g. solid covered wires, take one pair forward across the floor of the chassis, solder to pins 4 and 5 on V2 socket, and then wire the heaters of V1V3V4 from V2. V5 and V6 heaters are wired to the other pair, which is taken along the angle of the chassis at the rear. Solder 22 g. T.C. wire from pin 2 to the spigots and continue across to pins 7 and 8 on V2 and V3 valve-holders, and on V4 valve holder, should the output method of fig. 2 be decided upon, solder, using covered or sleeved wire, pin 6 to pin 1, pin 8 to pin 3, and pins 2 and 7 to the spigot.

Next, solder R14 between pin 3 and pin 5 on the octal socket, as well as about 6 in. of the covered wire to pin 5, and 10 in. to pin 3, bringing the 10 in. wire along the rear apron of the chassis to SK3. Fit SK1 and SK2, the co-axial sockets, to the chassis, using 6BA screws and nuts and serrated washers, first placing under the two inner nuts soldering tags, to which, after the nuts have been thoroughly tightened, a bridge of 16 g. T.C. wire is soldered. This is the only earth point, and care must be taken to ensure really good contact with the chassis.

Fit Potentiometers and Jack Sockets

All chassis fixtures, such as pots, jack-sockets, inductors etc. should now be fitted, and the earth bus between the recording and replay amplifiers soldered into position, as shown in fig. 6. This, incidentally, is a composite of fig. 1 and fig. 2, and is basic-

CONSTRUCTIONAL DETAILS

ally of the Ferrograph amplifier, but with fig. 1 recording signal inputs. Translation of one circuit to the other will offer little difficulty.

The earth bus, in 18 g. T.C. wire, is run as follows. Join the spigots of V1V2 and V3V4 with lengths of the wire, and join V4 spigot to the soldering tag under SK2. Wire across earthy contacts of VR1VR2, and from VR2 continue the bus to the earthing tags on J1 and J2. At a convenient point between the sockets, wire the bus to the spigot of V2, and the earthy contact of VR1 to the spigot of V4.

Solder Components in Position

The recording amplifier group board is now made up, the layout as shown in fig. 6 being as convenient as any; but before adding the components, thread 6BA × 1½ in. screws through holes 1 and 9, securing them with nuts and lock-washers. For the home-constructor, it is easier to solder the components into their places on the board first, and then wire the coupling and cross connections under it, as by proceeding in this rather backwards way while following the circuit carefully, it is almost impossible to go wrong—we hope!

Note that C2 and C6 are below their complementary resistors, and that C11 is under the board, lying from tag 9 front to rear, and that tag 9 rear is connected to tag 8 front. A 10 in. length of covered 22 g. wire is soldered to tag 15 rear, this being the future h.t. supply line to R19 etc. (Care must be taken to ensure

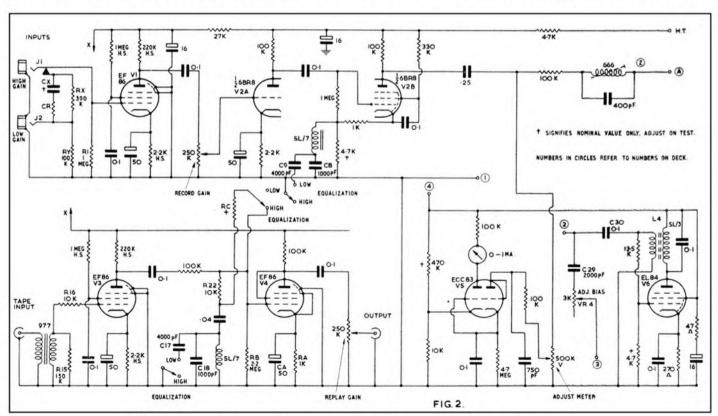


Fig. 2: Circuit diagram and component values for use with the Ferrograph tape deck.

BUILDING THE TW/PA4 TAPE AMPLIFIER (continued)

that this is soldered to tag 15 and not to some point earlier in the h.t. chain, as it is very easy to make a mistake here; and the result of such an error could be hum and L.F. instability in the replay pre-amplifier.) Solder a 6 in. piece of 20 g. covered wire to tag 13 rear, bend it forward under the board, and solder also a 6 in. length of 22 g. covered wire to tag 1 front and bring it rearwards and under; and then solder C7 between pins 2 and 9 on V2 holder, and C4 from pin 9 on V1 holder to the fixed live contact on J1.

Group Board Sub-Assembly

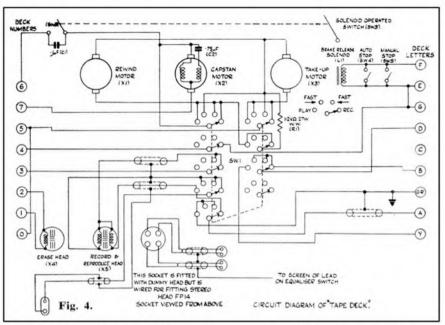
Fix the group board into position on the chassis, using $\frac{3}{4}$ in lengths of $\frac{1}{8}$ in. i.d. copper or brass tube as spacers between board and deck, and wire the necessary connections between the board and V1 and V2 holders. These connections are quite clearly to be seen in fig. 6, as can also the connection between J1 and pin 9 V1 holder, and where the 20 g. wire is soldered to V1 holder spigot. It will be observed also that a covered wire comes from under the lip of the chassis to pin 1 on V2 holder, this being the connection between the slider of VR1 and the grid of V2A. It is in 20 g. wire covered in appropriate sleeving, and is brought up into the lip angle, finally being sharply bent down to the pin. 20 g. wire is chosen for rigidity. The movable live tag on J2 is connected directly across to the top contact on VR1.

Join one of the terminations of L1 to the junction of R10R11, leaving the other termination free for the time being, and solder the wire attached to pin 5 on the octal socket to tag 10 rear on the board. Thread a 4 way power harness through the hole adjacent to the socket, and connect to the pins as follows: 1.t. to 6 and 7, h.t. to 3, earth to pin 4; and solder a wire from pin 1 to the nearest convenient chassis point. Solder C3C5 into place, the common earth going to group-board tag 18 rear, and the two live leads to tag 11 and 14 rear. Fix a piece of tag-strip—TS1 in fig. 6—in a convenient place, solder C8 from a tag to pin 5 on the octal socket, and the free termination of L1 to the free end of C8. Fix L2 into its place, solder C12 across the live tags, join tag 9 rear to one tag, and pin 2 on the socket to the other.

Oscillator and Meter Box

The oscillator and meter box follow, and hardly warrant detailed instructions. However, one or two hints may not be out of place. Start by making the cross-connections on V5 holder according to fig. 1, and then solder the wire from the junction of R30R31 to pin 8. Fix a piece of tag-strip—TS2 in fig. 6—to the chassis, mount R39 on it, and then join one end of this resistor to the free end of R30. From this junction take a lead to tag 1 on SK3, and wire in all the relevant components as indicated in fig. 6, taking all earthing terminations to tag 2 on SK3. Make up a 12 in. twisted pair of 22 g. covered wires, join one to the free end of R39, and the other to pin 6 on V5 holder. Pass the pair up through the chassis deck for later connection to the meter, having first provided means of identification as to which wire is what; and then solder a 6 in length of 20 g. wire to tag 2 on SK3, bringing it out to the left as seen from the underside of the chassis.

Make up a screen of aluminium or tin-plate strip 17 in. wide by 6 in. long, bent 12 in. from one end to form two sides of a rectangle as in Fig. 6 lower left-hand section. Small pieces of angle—Meccano brackets are ideal—should be screwed to



the longer side of the screen so as to provide means of fixing it to the chassis, although, on the commercial amplifier, this is done by the bending of integral lips; but it seems hardly worth while to take this trouble for a one-off. About \(\frac{1}{2}\) in. below the edge of the screen remote from the fixing clips fix a piece of tag-strip—TS3 in fig. 6—extending the full width of the longer side, 12 tags, including anchorage points, being about correct, and on this mount the components as shown. Put the screen aside for the time being, and wire R20, C15, C14, R17, R33, R24, R23, R25, C21, etc., into place, noting that C22, R27, R28, R9, C23, C24 do not show in the illustration.

Fixing the Screen

Offer up the screen to the chassis, and strike off with a scriber the fixing holes as well as a line showing where it will finally lie. Now, bring the 20 g. wire from pin 2 SK3 along and around the line to SK1 and firmly solder it to the tag. If the amplifier is for the Ferrograph deck, punch a 1½ in. hole as indicated, mount the 977 transformer above the chassis but with the tags projecting in through the hole, join green and blue tags together and to SK1 solder tag, join the tip of SK1 to the white tag, solder R16 between the red tag and pin 9 on V3 holder, R17 across pins 9 and 2 on this, and R15 between the red and blue tags on the transformer. For decks other than Ferrograph, solder R15 between the tip of SK1 and earth, and join R16 from between the tip of the socket and pin 9 of V3 holder.

Fix the screen into position, first ensuring that C16 and R21 are on TS3, underneath R18 and R19, and complete the wiring of the replay box, the 12 in. covered wire from the record group-board going to the junction R18R19. If the output circuit of fig. 2 be used, run the connection between the slider of VR2 in the angle of the lip of the chassis, bringing it down sharply to SK2. For rigidity, it is of 20 g. or 18 g. covered wire, and is the rather fat-looking lead to be seen in fig. 6 lying across RACA. (The cathode-follower circuit of fig. 1 is rather easier to arrange, in spite of the extra components.) Finally R34 and R35 are soldered across L4 secondary tags, the drive to the grid of V6 being taken from their junction.

Front Panel Construction

The front panel can now be made up and fixed to the chassis by means of the jack-socket and control nuts; but it is best to mount the meter and switches on it first. The wiring to the panel is very simple, S1A leads being those in fig. 7 passing by the side of V1 towards the rear of the chassis. S1B and S1C leads go directly down from the switch and along the chassis to a hole above the replay box. The pair of leads from TS2

are connected with the lead from R39 to + on the meter, the other, going down to anode V5A, being connected to the - terminal

Note that the absence of a "pause" position on S2 in fig. 8 is intentional, as the Ferrograph deck-switching already has the necessary disposition; and that the dashed line between SK1 and SK2 in fig. 7 indicates the position, under the chassis, of the earth link between the sockets. Before proceeding, see appendix.

Final Assembly and Checking

Setting up. It is assumed that a power supply with the necessary 6.3 v. c.t. @ 3 amps and 290-320 v. h.t. @ 50 m.a. is available. After final assembly of the amplifier, check the wiring carefully against the circuit diagram, shake out the odd bits of solder etc., and then, without inserting the valves, switch on and sniff around for smells of burning. If results are negative, switch off, insert valves, and connect SK2, via a co-axial cable, to the input of the main amplifier, which should be adjusted for full output for 1 v. r.m.s. in. Check that the valves light up and that h.t. appears at all anodes and screens, cover the replay box with an earthed screen—a piece of tin lid will do—and turn VR2 to maximum.

There should be only a faint "breathing" from the loud-speaker, and if hum is at all obtrusive, suspect (1) the position of the mains transformers and similar radiators in relation to the TW, and/or the h.t. feed to V3 and V4, tracing this to its remote termination. If transformers are not responsible, almost certainly this feed will have been connected to the junction R14C5 and not to R5C3, as, for some unaccountable reason, this first connection appears to exercise a Lorelei sort of fascin-

ation, and is almost invariably made by new operatives in the author's own works.

The replay characteristic can now be checked and set, the E.M.I. TBT1 tape being the most convenient standard. Connect a VTVM between the top contact of VR2 and earth, and switch it to its 1 volt range. Using band 1 on the tape, align the R/R head azimuth for maximum indication on the meter, not omitting checks on pad pressure and bearing. The next band is the 1,000 c/s reference level, and its reading must be carefully noted.

All the following frequency bands should show the same figure on the meter, but they probably will not, and the first consideration is to a possible peak around the 4,000 c/s-8.000 c/s region, which may reach as high as 10 dB. This peak, if present, will be due mainly to resonance between the inductance and self-capacitance of the head and/or transformer windings, as mentioned previously, and damping of the input, which may have to be quite savage, is the easiest cure. R15, at between 180K and 220K, is correct for most Ferrograph and Bradmatic decks, but the Brenell can need as low as 10K to eliminate its sometimes violent peak. The Miniflux head usually gets by with 100K, as does the Marriot, but nearly all heads, even if of identical make, vary one from the other, and all that can be done is to experiment. However, it is not necessary at this juncture to clear the peak entirely, as its height is modified to some extent by subsequent adjustments; but it must not be permitted to dominate the proceedings.

The response at the lower frequencies is the next check, and it should be within $\pm 1\frac{1}{2}$ dB from 45 c/s to 1,000 c/s. The values for R22, RC and C9 are a reasonable commencing combination, but possibly will require to be varied to suit the head





Fig. 6: Layout of the recording amplifier showing group board assembly and positioning.



in use. As given, they are correct for the average Ferrograph head, but if 45 c/s-60 c/s is noticeably deficient, reduce the value of RC. The procedure here is to bring the response at 1,000 c/s down to that at 60 c/s, the lower frequencies representing the maximum gain available under the required conditions; and the TBT1 is most useful from this point of view, as the 40 c/s and 60 c/s bands follow immediately after the 1,000 c/s reference band, and shunting of the tape is reduced to the minimum.

Some juggling with C19 may be necessary, too, as is sometimes quite a lot of patience. For guidance, the *Brenell* heads will probably need 10K and 0.03 mfd, the Bradmatic 8.2K and 0.02 mfd, and the *Miniflux* 8.2K and 0.04 mfd. C.C.I.R. 100 μ s recommendations notwithstanding, these are representative true figures for a level response from a standard test tape, and are the fruit of long experience and unimaginable exasperation. (For further reading on this important subject, it would be difficult to suggest anything better than Tutchings' interesting and informative article in the April 1962 issue of *The Tape Recorder*, where his exposition of the usual fallacies is masterly.)




Fig. 3: Underside of the Ferrograph 4S Deck, showing: 1. Take up motor. 2. Flexible drive cable. 3. Hold in solenoid. 4. Turns counter. 5. Rewind motor. 6 and 7. Holding springs. 8. Motor switch. 9. Manual stop switch. 10. Main selector switch. 11. Grommets. 12. Main starting bar. 13. Speed change and equaliser switch. 14. Auto stop switch. 15 Pressure arm springs. 16. Idler wheel carrier springs. 17. Idler wheels. 18. Capstan motor. 19. Hold in spring. 20. Brake springs. (Photograph, and Fig. 4 on page 67 by courtesy of Wright and Weaire Ltd.)

Com	ponents	List

	Resistors		Capacitors
RI	1 meg	Cl	.l mfd
2	1 meg*	2	50 mfd 25 v.w.
3	220k*	3	16 mfd 350 v.w.*
4	2.2k	4	.l mfd
5	27k	5	16 mfd 350 v.w.*
6	100k	6	50 mfd 25 v.w.
7	2.2k	7	.01 mfd
8	l meg	8	1000 pf
9	100k	9	3000 pf
10	1k	10	50 pf
	10k +	11	.25 mfd
12	330k	12	400-500 pf
13	100k	13	.1 mfd
14	4.7k + 2 watt	14	.1 mfd
15	10k +	15	50 mfd 25 v.w.
16	10k	16	
17	l meg	17	3000 pf
18	220k*	18	1000 pf
	1 meg*	19	
20	2.2k*	20	
21	100k	21	50 mfd 25 v.w.
22	10k	22	.1 mfd
23	2 meg	23	
24	10k	24	
25	2.2k	25	
26	220k	26	
27	l meg	27	16 mfd 350 v.w.
28	lk l watt	28	10,000 pf
	47k 1 watt	29	
	470k +	30	.01 mfd
	10k	-	composite unit
32	4.7 meg		adjust on test
33	100k		aper conds 400 v.w.
34	$13.5k = 2 \times 27k +$		fs. 10% or better
	4.7k +		F86 Mullard
	270Ω 2 watt		BR8 Brimar
	47Ω		F86 Mullard
38	22k		CC83 Mullard
* =	hi-stab		(see text)
	adjust on test	5 E	CC83 Mullard
	watt except where stated		L84 Mullard

Sundries

SK1, SK2	Belling-Lee co-axial
SK3	Carr-Fastner or similar
S1 3 p 2 way	A.B. Metals
L1 and L3	Shirley Labs. type SL/7
L2	W. & W. type 666
L4	W. & W. type 726
M1	Shirley type 9, Sifam type M
J1, J2	Igranic P72
Chassis and Front Panel	Shirley Laboratories Ltd.
Valve-holders	McMurdo
VR1 250k log A.B. Metals	
VR2 250k log A B Metals	


VR4 30k w.w. pre-set A.B. Metals (But see text and Fig. 2). Where to get the parts

500k lin. A.B. Metals

Most of the parts are obtainable from the majority of dealers, but following on the experiences in regard to the large number of enquiries regarding kits for the TWA/1515D amplifier, Shirley Laboratories have made arrangements with the following suppliers, who are prepared to stock either full kits or individual items. They are:

- The Wayne Acoustic Laboratories, 7 Longfellow Road, Worthing, Sussex.
- (2) Home Radio Ltd., 187 London Road, Mitcham. Surrey.
- (3) The Photo Centre, Keymer Parade, Burgess Hill, Sussex.

For Radio . . For Records . . For Tape . . an Armstrong Chassis



Two complete AM/FM Stereo chassis are also available.

STEREO 12 MK.2 STEREO 55

Post this coupon for leaflets or call at your high fidelity or tape recorder dealer or at our showrooms for demonstration. Open 9—5 including Sats. NAMETMC

An Armstrong chassis is more than just a radiogram chassis. It is a carefully designed combination of tuner, control unit and amplifier in one compact and convenient unit which can be used as the basis of a complete reproducing system. A system which can include tape recording and playback as well as AM and FM radio and record reproduction. All Armstrong chassis are suitable for use with a complete tape recorder or with a tape deck and its associated tape pre-amplifier.

AF208 CHASSIS (illustrated)

£21.4.0

5 watts output with 20db negative feedback ● Full VHF band (87-108m/cs) and medium waveband ● Two inputs for pick-ups ● Tape recording output and playback input • Separate bass and treble tone controls • Dimensions (as for Jubilee Mk 2) 12in. x 8in. x 7in. high.

JUBILEE MK. 2 CHASSIS

8 watts push-pull output ● Full VHF band, medium and long wavebands
■ Inputs for all pick-ups and tape playback ● Tape recording output
■ Separate bass and treble tone controls ● Automatic frequency control on VHF • Ferrite rod aerial and magic eye tuning.

ARMSTRONG WARLTERS ROAD, HOLLOWAY, LONDON, N.7

£29.18.0

NORth 3213

FRANCIS OF STREATHAM

Akai M6 + & + Tr. St	130 gns.
Akai de luxe 69	70
Brenell Mk. V Model M	00
*Brenell Mk. V	
Brenell 3 star	FO 8
Cossor 4 Tr. 1602	20
Cossor 4 Tr. 1601	FO
Cossor 1603 4 Tr	20
Elizabethan 200	22
Elizabethan 2230	22
Ferguson 3200	24
Ferguson 3202 2 sp. 4 Tr.	33 gns.
*Ferrograph 5AN	0.
*Ferrograph 422 or 424	110
*Ferrograph 4A N	01
*Ferrograph 4AN/S	00
Fidelity Minor	22
Grundig TK14	25
Grundig TK23 4 Tr.	45
Grundig TK40 4 Tr.	
Grundig TK4I 2 Tr	**
Loewe Opta 404 2 sp. 4 Tr.	
Loewe Opta 403	40
Philips 4 Tr. 3541	24
Philips 4 Tr. 3542	FO
Philips 3514 4 Tr	27 gns.
*Reflectograph 'A' + Tr	105 gns.
Robuk	36 gns.
*Simon SP5	93 gns.
Sony Stereo 462 4 Tr	. 75 gns.
Sony 521 Stereo	124 gns.
Stella 4 Tr. 454	38 gns.
Stella 4 Tr. 459	62 gns.
Stella 456	28 gns.
Stuzzi 4 Tr. Junior	
*Tandberg Series VI Stere	0
tor Track	110 gns.
*Tandberg Mono, 3B	76 gns.
*Telefunken 85 De Luxe	83 gns.

r l eletunken 75	***	or gns.
*Telefunken 96 4 Tr.		69 gns.
*Telefunken 98 1/4 Tr.St		95 gns.
Truvox 60 2 or 4 Tr.		39 gns.
Truvox Series 80/2 Tr.		55 gns.
Truvox Series 80/4 Tr.		59 gns.
Truvox R7	***	82 gns.
Uher Universal		83 gns.
*Vortexion WVA		£93.13.0
*Vortexion WVB		£110.3.0
*Vortexion C Stereo		£148.10.0
*Vortexion CBL Stereo		£160
Wyndsor International		69 gns.

BATTERY PORTABLES

Grundig P	temor	ette		22	gns
Philips Po	rtable	***	***	24	gns
Loewe Op	ta 412			47	gns
(Mains/	Batter	(Car)			-
Butoba				66	gns
Clarion Pl	nonotr	ix			gns
Fi-Cord 20	2	***			gns
Stella			***		gns
Stuzzi Me	mo-Co	ord			gns
	crophor		a		
Mains Pov	ver Pa	ck fo	-		
Philips or		ck io			5.0.0
Grundig M			Dark		gns

Truvox Decks with Pre-Amps
PD 82—Standard Twin Tr. £42.0.0
PD 85—Professional 4 Tr. £52.10.0 PD 86—Professional 4 Tr. £63.0.0

Tape Decks by Brenell, Wright & Weaire. Tape to disc and copy service

LEADING STOCKISTS OF EQUIPMENT FOR TAPE and HI-FI

... and NO EXTRA FOR CREDIT TERMS

Minimum Deposit

No Interest or Service Charges on H.P. up to 18 months

* Free Service during Guarantee Period

Prices subject to alteration as announced

Grampian Reflector £5.15.0 MICROPHONES AND

MIXERS Lustraphone VR/70 Lustraphone VR/64

Ribbon £7.17.6 Ribbon
Lustraphone LFV/59
Dynamic
Grampian GR/2 as advertised
Grampian DP/4 Dynamic
Simon 'Cadenza' Ribbon
Reslo Ribbon or Dynamic
Reslo Cardioid
TSL 3 Channel Mixer
Grandin Mixer £8.18.6 €8.0.0 £8.0.0 £10.10.0 £9.12.6 £19.19.0 £2. 7.6 £16.16.0 TSL 3 Channel Piles Grundig Mixer AKG K 50 Headphones ... Also in stock microphones by ACOS, FILM INDUSTRIES, TELEFUNKEN, A.K.G.

ALL WALGAIN PRODUCTS

- Stands of all types and accessories
- TAPES by all leading makers in all grades and sizes as advertised.
- Pre-recorded by Columbia, H.M.V. Saga, Music-on-Tape.

HI-FI

STEREO AND MONO AMPLIFIERS Quad Chapman Rogers Dulci

Tripletone
OTUNERS
Quad Ro Rogers Pye Dulci Armstrong

Quad Rogers Pye
Leak Dulci Arms
Chapman

LOUDSPEAKERS by
Quad Kelly
W.B. Wharfedale Kelly Wharfedale W.B. Whatevalue
Goodmans Tannoy
Mordaunt Leak
MOTORS, PICKUPS
Garrard Tannoy EMI
Goldring Lenco Shure

Connoisseur Decca Stereo
Decca Deram Mk. II
Philips Ronette Philips Ronette
All-Balance B & O
Ortofan SME Mk. II

All types of Diamond and Sapphire styli, stereo and mono. Microlij Garrard SPG3. Acos Dust Bug.

CABINETS Record Housing Leak 'Southdown'

169-173 STREATHAM HIGH ROAD, LONDON, S.W.16

Between St. Leonard's Church and Streatham Station

STReatham 0466/0192

PLEASE NOTE THIS IS OUR ONLY ADDRESS. OPEN ALL DAY SATURDAY

SOUND AND CINE

PART THREE_

PLACING SOUND EFFECTS

In my last two articles of Sound and Cine I dealt with, first, the making up of sound effects at home with all sorts of domestic equipment and what have you and, next, the sources of available recorded effects on disc and on tape. Now, I think we ought to consider the means available of transferring these required effects to spot positions on the master soundtrack.

Using a suitable disc, with the entry points marked with a grease pencil, even a complicated synchronisation system may be attempted with just a turntable and one tape recorder loop-coupled to an 8 mm projector. Various means of screen synching may be used from the pilot number track, where the tape is marked visually with cue points at each physical entry, to actually screening the film and placing the effects spontaneously as each appropriate visual comes up. Levels may be superimposed at subsequent dubbing sessions using the same sync system until a quite complicated master soundtrack has been assembled. It all requires, however, a considerable amount of work, patience and dexterity on the part of the turntable operator and his assistant.

Superimposing

Some people find, too, that their efforts at superimposing seldom come off satisfactorily however much they try to effect a clean recording. The trebles invariably vanish and all they finish up with is a muffled recording. The greatest fault, I find, with the single tape recorder system is that although sounds can be added at a later date, once a track is assembled on a single tape track it is impossible to alter any level afterwards if the balance is found to be incorrect. Although it is possible to remove sections of the track (even one half inch can be removed with a magnet), to fade in or out at certain points after the superimposition has been made, or even to remove single words or even a single syllable (1/15th of a second at $7\frac{1}{2}$ i/s represents one half inch of tape) any erasure will automatically effect any other sound level existing at that point.

The position may be eased considerably, however, by the use of one of the new recorders such as the fully stereophonic Grundig TK46. This machine has separate erase, recording and playback heads as well as separate recording and playback amplifiers, thus permitting recording techniques previously only possible with the use of more than one tape recorder and mixer units. With the TK46, a second recording may be made in synchronisation with an earlier one, and while listening to the playback from the first track a second recording may be placed on the second track. Both recordings can then be played back together, or the operation repeated, thus adding more and more levels to the previous recording.

Echoes can be introduced on either track, the delay being governed to the tape recorder speed. The intensity of echo is controlled by an internal feedback control. Monitoring can be effected with or without the equivalent time-delay. Superimposition is possible without erasing the previous recording, and output levels from both channels can be controlled independently or, after the correct balance has been obtained, together with one button.


For a simple example of how the four-track recorder may be used to overlay spot effects let us take the car crash.

Effects "A"	Effects "B"	
Normal engine noise	Passing traffic	
Gear changing etc.	Passing traffic	
Engine noise Tyre skid	Motor horn	
Tyre skid	Shout	
Engine noise	Wood breaking	
Car hits fence Glass crashing	Scream	
Wreck noise	Shouts	

(Continued on page 73)

	L.S.	L.S.	M.S.	M.S.	M.S.	ZOOM	M.S.	C.S.	C.S.
ACTION	WATCHMAN ON TOWER	HORSEMAN GALLOPING	HORSEMAN GALLOPING	HORSEMAN GALLOPING	SOLDIER STRIKES GONG	QUEEN RAISES ARM	LOVERS FLEEING THRU WOOD	LOVERS FLEEING	LOYERS STOP SUDDENLY
FOOTAGE	2	31/2	5	7	81/2	П	15	18	20
DIALOGUE				(8 CHANT	ING BKGD.			
MUSIC									
FX LOOP	(5) B	IRDSONG		(3)			(3)	BIRDSONG	(5
FX I	6 HORN				(12) con	vG			
FX 2		0	6 HOOVE	ES (2)	>			() HOOVES
FX 3				(a) MHINN.	>			GROWTH NOISE	>

Section of dubbing chart from "The Magic Ring" 16 mm colour film.



. . . . until you have tried us!

We offer 10 years' experience of the biggest sales in the British Isles * Terms which include very low interest rates * Any machine is yours for only 10% deposit * Up to 2 years to pay * Free Delivery anywhere in the U.K. * Special Insurance Policy on H.P. Sales * Free Home Demonstrations anytime, anywhere in Greater London Area * The biggest stock in the country—500 machines, 80 different models—Mono, Stereo and Battery—on show * We specialise in Mail-Order Customers wherever you live * Special Cash Terms * 12 months Free Servicing * All Hi-Fi equipment, Tapes, Microphones, Accessories, Cameras and Cine equipment *

Interested? Want full details? Then write, phone or call in for Free Brochures and terms:

HOWARD TAPE RECORDERS

218 HIGH ST., BROMLEY, KENT

> RAVensbourne 4000/4477

SOUND AND CINE - continued

Effects "A" is the subjective track and is our foreground and will be recorded at a high perspective level. Effects "B" is partly shot-background and middle distance and should be recorded at a lower gain to "A" so that the aural perspective is realistic. If we are using the pilot track system, e.g. we have cue-marked the tape against the visuals and we are using the tape recorder on its own without running the projector and each part of the whole sound effect is cued in the same way, we know exactly where to place each part of the whole effect. Of course, it may be better to divide the soundtrack up so that dialogue and music are kept together on one track and the effects are kept together on the other track. With a single recorder this will require superimposition, so record the distance track first and place the foreground track on last of all. With dialogue and music the music should be the first to be recorded.

Using two four-track recorders

It should not be impossible for the owner of one four-track recorder to borrow another machine of the same type and two of these machines will give, to the amateur, something comparable to the professional dubbing studio bench normally equipped to handle four separate tracks in sync. By keeping dialogue, music and all effects tracks separate throughout all the early stages, complete control of volume and tone may be exercised until the final dubbing session when the master soundtrack is compiled with music and dialogue on the one track and all effects on the other track.

The stage missing, of course, is the professional studio bench facility of being able to adjust any one of the four tracks to any one of the other tracks by simply lifting the sprocketed film off the synchroniser and placing it some few sprockets in either direction. But this can be managed, not simply of course, on our system providing you are prepared to devote some time and patience to it.

Let us begin with our new two by four-track system by taking as an example the section of the dubbing chart from Herman Wuyts' "The Magic Ring". This scene deals with the flight of the two young lovers from the Queen's palace. The watchman on a far tower gives another warning. The horseman approaches them through the woods. We cut back to the palace and the Queen's chamber where the glowing gong is struck suddenly by a soldier. From a full zoom-in to the Queen we cut to the lovers struggling through the undergrowth. They stop suddenly as they hear the approaching hooves.

The whole system depends on establishing one track in complete sync. with the visuals and placing the other tracks in



"Why can't you use coconut shells like anybody else?"

their proper relationship thereafter. We must assume that the synchronisation system, whether using strobes, loop-coupler, sprocketed-tape timer or a measuring unit such as the Synchrodek, is fairly tight so that when the establishing track is laid sync can be picked up at any point with the visuals. Quite obviously, it is not desirable to have to keep on re-running the picture, and when we have this first track just right we can dispense with the visuals until the whole master tape is needed to be checked.

The Simplest Method

The simplest way to begin is by making up the cue-spot pilot track where each sound entry point is marked visually on the tape with a number (I go into this quite fully in my book "Sound and Cine for Beginners"). Taking our dubbing chart example, we cue-spot tape "A", and, having re-run the tape against visuals for sync, we place our dialogue on track-one and our music on track-two. Here, in our example, there is no music entry shown but it does exist to quite some extent on other sections (I found it impossible to find a short section of thirty seconds' duration showing entries for all six tracks).

Both tracks are then played back together to check balance before transferring them to track-one on tape "B" on the other machine (the ringed numbers on the dubbing chart indicate volume levels determined beforehand). The FX loop of bird song is faded down at the end of shot 4 and faded up into shot 7 on track-one of tape "A". FX 1 is placed on track-two of tape "A". These two tracks are then transferred to track-two on tape "B". Both tapes, of course, will have start marks and will have to be started in sync. During the transfer, tape "B" can be monitored so that each time the number spot comes up on tape "A" the appropriate section of music and dialogue is heard in sync. If the sync is out then manual adjustment of tape "B" can be effected there and then. The master tape in this system is always tape "A" and is the guide at all times.

Compiling the Master Tape

The remaining FX 2 and 3 tracks are then placed in sync on tracks one and two on tape "A". Both machines are then rewound to start marks and played back together to test the total effect by ear. The whole effect being satisfactory we now transfer FX 2 and 3 to a new tape "C" (it may be equally well to use tracks 3 and 4 on tape "A" for storing the sound if there is a shortage of tape, but, in any case, if perforated tape is the medium then a third tape must be employed).

We now begin compiling the master soundtrack. The music and dialogue track on tape "B" is now transferred to tape "A" track-one. This is taken off the machine and stored. Tape "C" is then transferred to track-one on tape "B" which will now have all the effects on the two tracks. Tape "A" is then replaced and the two tracks on tape "B" are then placed on track-two of tape "A". This tape now contains all six original soundtracks on the tracks one and two.

This sounds very involved and indeed it is but we must remember that we are using equipment that is not designed for our specific purpose. By this method we are at least able to exercise a great deal of control of volume and tone and, if we are prepared to take the system even further by running the visuals against each track before each transfer, a very high degree of synchronisation. We have, too, effected a highly complicated track laying procedure without recourse to superimposition.

Next Month

In the next issue of Sound and Cine I hope to describe further methods of placing spot effects, bringing in more advanced equipment.

PLEASE MENTION "THE TAPE RECORDER"
WHEN REPLYING TO ADVERTISEMENTS

ELECTRONIC WORLD

is by far the cheapest HIGH QUALITY TAPE on the market

- Acclaimed by experts Reprints of reviews available
- * Backed by our Guarantee

 If you are not completely satisfied
 with any purchase, we undertake to refund

the full price plus your return postage

POST COUPON NOW!

DE VILLIERS (Electronic World) LT	D.
16d Strutton Ground, London, S.W.I	
STANDARD PLAY (Acetate base)	
3 in. spool 175 ft. 4 spools for 18/-	
or 48/- dozen	
4 in. spool 300 ft. 4 spools for 26/-	
5 in. spool 600 ft. 2 spools for 26/-	
5¾ in. spool 850 ft. 16/- per spool	
7 in. spool 1,200 ft. 19/- per spool	
ARCHIVE GRADE (S.P. Polyester)	
7 in. spool 1,200 ft. 22/6 per spool	
LONG PLAY (Acetate Base)	_
7 in. spool 1,800 ft. 28/-	
LONG PLAY (Polyester Base)	
3 in. spool 225 ft. 4 spools for 22/- or 60/- dozen	
4 in. spool 450 ft. 2 spools for 21/-	-
5 in. spool 900 ft. 2 spools for 35/-	
5 ³ / ₄ in. spool 1,200 ft. 24/- per spool	
7 in. spool 1,800 ft. 31/- per spool	
DOUBLE PLAY (Special Polyester base) 3 in. spool 375 ft. 4 for 40/- or 108/- per dozen	П
4 in. spool 600 ft. 2 for 30/-	
5 in. spool 1,150 ft. 27/- per spool	
5 ³ / ₄ in. spool 1,750 ft. 35/- per spool	
7 in. spool 2,400 ft. 45/- per spool	
	st Free
Name	
Address	
BLOCK LETTERS PLEASE Cash with	h order

GRUNDIG TK 60



STEREO

SPECIAL OFFER!

We have a number of the fabulous TK60 STEREO TAPE RECORDERS available at the fantastic price of 89gns. This recorder is listed at £134 and at the price offered shows a saving of over £40!! Absolutely complete in the last detail with two superb detachable acoustically designed speakers, 9 watts output, frequency response 50–16,000 c/s, bass and treble controls, automatic tape stops, etc. Superb value and an absolutely unrepeatable offer, BRAND NEW in sealed cartons with full maker's guarantee. Hire Purchase terms available. We specialize in mail order. Write to our HEAD OFFICE at Stratford – address below.

- ★ HIGHEST PART EXCHANGE ALLOWANCES
- ★ OVER 250 NEW & S/H RECORDERS ON DISPLAY
- ★ H.P. TERMS OVER 9-24 MONTHS
- **★** FREE HOME DEMONSTRATIONS
- * TAPE RECORDER REPAIR SPECIALISTS
- **★ FREE DELIVERY. FREE TECHNICAL ADVICE**

NOTE.—OUR CITY SHOP OPEN MON.-FRI. 9-6. CLOSED SAT. OPEN SUN. 9-2 p.m.

CITY & ESSEX

TAPE

RECORDER CENTRES

228 Bishopsgate, E.C.2. Opp. Liverpool St. Station. Bis 2609 2 Maryland Station, Stratford, E.I5. (Adj. Station) Mar 5879 205 High St. Nth. (Opp. East Ham Station), E.6. Gra 6543

TAPE, RECORDERS & ACCESSORIES

FIRST DETAILS OF NEW PRODUCTS

• We remind our readers that notices of equipment listed and illustrated in this monthly feature are in no sense reviews. When figures, specifications and diagrams are published, these data are extractions from manufacturers' lists. When samples of this equipment are submitted for test, they are passed to our technical contributors, whose reports are published in a separate section.




GRUNDIG TK18 TWO-TRACK RECORDER

THE TK18 recorder is a fully automatic machine which does not require manual recording level adjustment. Fitted with the "Magic Ear" which contains a unique memory system, this machine retains the correct recording level so that the full dynamic range of music or speech is reproduced without distortion. The memory system provides different storage durations for radio and microphone recording to meet the requirements of speech recordings in rooms which are not acoustically prepared.

The recording signal after the frequency correction network is sampled, is fed to a two stage control amplifier, rectified and fed as a control signal into the first two stages of the recording amplifier. This ensures that the correct frequency response is maintained at all times with no increase in harmonic distortion whatsoever. To prevent an increase in background noise and hum under no signal conditions, the "Magic Ear" will operate only after a very low signal input level has been exceeded.

The specification quotes a frequency response: 40-12,000 c/s + 3 - 5 dB. Tape Speed $3\frac{3}{4}$ i/s. The maximum spool size is $5\frac{3}{4}$ in providing a playing time of 1 hour per track using long play tape. Other details are signal to noise ratio: Better than 50 dB. Wow or flutter: Less than \pm 0.2 per cent. Inputs: Microphone Radio/Gram P.U. Outputs: High Impedance Low Impedance. Output Power: 2.5 watts. Dimensions: $14\frac{3}{4} \times 11\frac{1}{2} \times 6\frac{3}{4}$ ins. Weight: Approximately 20 lb. Price £40 19s. complete with microphone and tape. Manufacturers: Grundig (Great Britain) Ltd., Newlands Park, Sydenham, London, S.E.26.



GRUNDIG STEREO MIXER

ALTHOUGH the description of this accessory indicates that it is intended for stereophonic operation, the Mixer type 608 is in fact an instrument that can be used for monophonic working. It is now the only mixer unit offered for sale by Grundig (Great Britain) Ltd.,

Fully transistorised and fed from two batteries type PP3 (or

equivalent), the Stereo Mixer 608 is immediately ready for use after switching on. It is fitted with connecting sockets for two microphones (left-hand channel and right-hand channel), a further monophonic microphone, for the connection of a radio receiver and a stereophonic gramophone pickup. A monophonic/stereophonic output socket is also provided.

Studio type linear fading controls are fitted, permitting exact adjustments of levels and fading operations. Inputs from a monophonic microphone or a radio receiver connected to the appropriate socket can be mixed with a stereo programme and with the aid of a "Directional Control" these monophonic inputsmay be mixed with either the left or right-hand channels, or combined with both channels.

The frequency response of the mixer unit is substantially flat between 30 and 20,000 c/s. The unit weighs 3 pounds 12 ounces and measures $9\frac{1}{2} \times 8 \times 3$ in. The price is £18 18s. Manufacturers: Grundig (Great Britain) Ltd., Newlands Park, Sydenham, London, S.E.26.



COSSOR CR 1605 FOUR-TRACK FOUR-SPEED RECORDER

A NEW four-track, four-speed tape recorder has been introduced by Cossor to replace the successful model CR1601. Designated model CR1605, the new machine has many advances over its predecessor, notably the all-transistor amplifier and the fourth speed. A newly designed deck-layout has also been used for this machine with clear labelling of all the controls.

The newly introduced speed of 15/16 i/s is particularly suitable for speech recording, over four hours' recording can be made on a 3 in. reel of D.P. tape.

Housed in a wooden cabinet covered in washable two-tone brown and beige P.V.C., the new machine, by using transistors instead of valves, weighs only 26 lb. The use of transistors also ends warm-up time and gives the instrument long-term reliability.

A parallel track facility has been incorporated for simultaneous playback of two separately recorded tracks. In addition there are facilities for mixing microphone with radio or gramophone inputs, and for monitoring through headphones and internal loudspeaker while recording.

Rotary controls are provided for volume, tone and microphone and radio input levels, with push-buttons for record, pause, play, stop and fast wind and rewind. Inset symmetrically placed switches operate track and speed selection. The modulation level indicator is of the moving coil meter type.

The price of this new machine, together with a moving coil microphone, screened connection lead, 7 in. reel of long play tape and empty take-up spool, is £65 2s. Manufacturers: Cossor Radio and Television Ltd., 233 Tottenham Court Road, London, W.1.

Jwo Years Guarantee

NOT MASS PRODUCED BUT VIRTUALLY HAND-MADE FOR RELIABILITY AND CONSISTENTLY HIGH STANDARD OF PERFORMANCE

R10 SPECIFICATION: 2 or 4 track version. 10 watts push/pull output.

Record Replay Responses-

 $7\frac{1}{2}$ ips. 40–16,000 C.P.S. \pm 3 dBs. $3\frac{3}{4}$ ips. 40–10,000 C.P.S. At optimum $1\frac{7}{8}$ ips. 50– 6,000 C.P.S. bias setting.

Signal/Noise ratio-

half track 50 dBs at 33 ips. quarter track 45 dBs at 3\frac{3}{4} ips.

Modified Collaro Studio Deck. Microphone and Radio/Gram inputs each with separate gain controls for mixing. Separate bass and treble controls. \pm 12 dBs at 50 cycles and 12 k/cs. Adjustable monitor volume control independent of record level. Peak signal lever meter 21 in. square. Bogen heads. Record safety device. 600 ohms Cathode follower output. Two per cent total harmonic distortion on peaks. 200/250 volts 50 cycles or 100/120 volts 60 cycles. Valve line up: 3 EF86, 2 ECC83, 1 ECC82, 2 ECL86. Metal rectifier, contact cooled.

Prices: 2 Track 7" spools 4 Track 7" spools 69 gns.



Fully illustrated literature available on request to-

REPS (TAPE RECORDERS) LTD.

AND

118 Park Road North, South Acton, London, W.3 Phone: Acorn 4141

BRITAIN'S LARGEST

PART EXCHANGE SPECIALISTS

AND APPOINTED AGENTS FOR

CENTRE

WE HAVE THOUSANDS OF SATISFIED CUSTOMERS

69 gns.

us today !!!

TAPE

rerrograph sant		os gus.	WEHAVEING	, 0
Wyndsor Internati	ona	1 75 gns.	THRO	UG
Ferrograph 422/4		110 gns.	TRA NSISTOR-BATTE	
Reflectograph 'A'		105 gns.		:NI
Tandberg 6 Stereo		110 gns.	Grundig TKI	
Vortexion WYA		£93.13.0	Optacord 412	
Brenell Mk. 5 'M'			Butoba MT5	
Simon SP.5		93 gns.	Fi-Cord 202	
Brenell Mk. 5			Philips EL3585	
Akai M6 Stereo		130 gns.	Stuzzi Magnette	
Philips Stereo		92 gns.	Uher 4000	
Sony 521 Stereo		124 gns.		_
Reps RIO		59 gns.	Large stocks of	
Ampex Stereo 971		225 gns.	used tape record	
Revox Stereo		110 gns.	gain prices. As	k f

Ferrograph SAN

ABOVE RECORDERS AVAILABLE FROM STOCK

Tape recorders

24 gns. 59 gns. Stuzzi Magnette Uher 4000 ... 93 gns. Large stocks of new and used tape recorders at bargain prices. Ask for list. 30% to 60% reductions on original price.

...

...

...

...

THROUGHOUT THE BRITISH ISLES

Complete High-Fidelity

If you have outgrown your

present tape recorder or hi-fi equipment and would like to own a more advanced machine, as used by profes-

sional and serious tape recorder enthusiasts. Contact

... 29 gns. systems supplied in parts 45 gns. or built to customers' 69 gns. requirements. The latest equipment and cabinets in stock. Agents for all leading makes.

MAIL ORDER EXPERTS

HI-FI



ALL GOODS AVAILABLE ON OUR FAMOUS

INTEREST TERM

10% deposit, balance 12 months. 18 to 24 months terms available


FREE SERVICING - FREE DELIVERY - 300 MACHINES ON DISPLAY - OUR MAIL ORDER DEPARTMENT WILL DEAL WITH YOUR ENQUIRY BY RETURN. WRITE—PHONE—CALL FOR A QUOTATION ON YOUR MACHINE. A LARGE SELECTION OF USED TAPE RECORDERS. HOME DEMONSTRATIONS IN THE LONDON AREA.

RECORDER

EARLSFIELD LTD., 266 UPPER TOOTING ROAD, LONDON, S.W.17 Telephone: BALHAM 7710

100 yards from Tooting Broadway underground station: opposite Tooting Market

EQUIPMENT REVIEWED



PLANET UI/15 THREE SPEED TAPE DECK

Manufacturer's Specification: Heads: Three-head two-track system fitted to standard deck. High impedance record and playback coupled with special triple-field erase head all of Miniflux type. Any other combination of heads can be fitted upon request. Tape speeds: 15 i/s, 7½ i/s and 3¾ i/s. Reels: 7 in. max. Rewind: Tight even stacking. 90 secs. 1.200 ft. Tape position: Four digit counter. Obtainable frequency response: 15 i/s 30-22,000 c/s, $7\frac{1}{2}$ i/s 30-18,000 c/s, $3\frac{3}{4}$ i/s 30-15,000 c/s. Wow and Flutter: 0.06% R.M.S. at 15 i/s, 0.08% R.M.S. at $7\frac{1}{2}$ i/s and 0.12% R.M.S. at 34 i/s. Speed: plus or minus 0.2%. Motor: Papst Hysteresis Synchronous. Auto Stop: By Solenoid (6-12 V. A.C. or D.C.) operates by metal foil on tape and removes all idler and pinch reel pressures. Power: 200-250 volts A.C. 50 c/s. 32 Watts. 100-145 volts A.C., 50 or 60 c/s to order. Tape pressure system: Stainless steel pins wrap tape across face of head (reduces wear to minimum). Balanced drag: Wow and flutter same at beginning and end of tape. Clutch: Variable speed magnetic. Smooth take up. No uncontrolled spinning of free spool. Extra heads: Space for fourth head. Can be supplied complete with mounting plate and tape pin plate at small extra cost. Head to amp. connections: Via co-axial sockets below deck. Controls: Press button. Record with interlock to prevent accidental erasure, Playback, Stop, Fast Rewind, Fast Forward, all with interlock. Pause control with lock. **Dimensions:** Top mask 14 in. x 12½ in. Bottom plate 11½ in. x 10¾ in. Depth between mask and bottom plate 2 in.; motor protrudes a further 21 in. Weight: 121 lb. Price: £44 10s. Manufactured by Planet Projects Ltd., Goodman Works, Belvue Road, Northolt, Middlesex.

THIS is not so much a review as a report on the testing of one of the new *Planet U1* 15 tape decks with the *Stern STP-1* stereophonic tape pre-amplifier. The Planet deck was fitted with Miniflux heads: a VLF4 double quarter track ferrite erase head and a VKH4 quarter track R/P head. The pre-amplifier was built by News Editor Alan Lovell to the exact assembly data and diagrams given in the Stern Kit book. All the suggested modifications for Miniflux heads were incorporated. A quick listening test confirmed that no major errors had been made in the wiring, and the complete outfit was packed and sent to me for detailed technical tests.

The one hundred mile journey from Waterloo to Christchurch proved a very effective vibration and bump test. The wiring and assembly had passed the test very well, the pre-amplifier worked perfectly.

Wow and Flutter

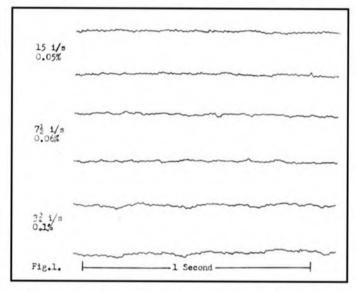
A 3 Kc/s tone was recorded at the three speeds of 15 i/s, $7\frac{1}{2}$ i/s and $3\frac{1}{4}$ i/s and the rock-steady flutter bridge meter readings proved that the tape deck had not suffered any damage.

The fluttergram pen recordings of fig. 1 show that short term speed variations are very small indeed, with total rms wow and

flutter readings of 0.05 per cent. at 15 i/s, 0.06 per cent. at $7\frac{1}{2} \text{ i/s}$. and 0.1 per cent. at $3\frac{3}{4} \text{ i/s}$. At the lowest speed a slight capstan wow can be seen on the pen traces; it could just be heard on a steady tone but could not be detected on music recordings at all.

It is interesting to compare the fluttergrams with those of the U1 deck reviewed in June 1962. The total integrated rms readings are almost identical, but the traces look appreciably smoother. This indicates that cyclical speed variations due to the motor, stepped pulley and idler wheel have been reduced to vanishing point; the very slight capstan effect can be picked out more clearly as the rotation frequency has been halved for any given speed by doubling the diameter of the capstan.

Let me emphasise once again that this detailed analysis of the last remaining trace of wow is of academic interest only



and is in the nature of a progress report on the continued development and detail improvement forecast in my review of the original U1 deck.

Play Only Responses

The deck was next loaded with pure tone test tapes recorded with surface induction characteristics of 35, 100 and 200 microseconds to check the combined head and pre-amplifier responses at the three speeds of 15, $7\frac{1}{2}$ and $3\frac{1}{4}$ i/s. The pre-amplifier output on each tape was in the order of 0.15 V. and the responses are shown in fig. 2.

There is a small wavelength head contour effect (see my article in April 1962 issue) which causes a series of small bumps and dips which move down in frequency as the tape speed is reduced, but the playback responses are within plus or minus 2 dB over most of the frequency range at each speed.

Noise and hum could be reduced to 40 dB below test tape level (1.5 millivolts at pre-amplifier output) by very careful orientation of the power unit with respect to the pre-amp and deck; but such critical placement indicated that there was a certain amount of hum cancellation taking place between valve hum and hum picked up on the heads from the power transformer. Such cancellation could change markedly with small variations of mains voltage or harmonic content and should not be relied upon for serious work.

The leads to the power unit were extended so that it could be placed well "out of sight" of the deck and pre-amplifier and the hum was then 32 dB below test tape level. Later

YOUR RECORD & EQUIPMENT SHOP

203 KINGS ROAD CHELSEA FLAXMAN 2596

a revolutionary step forward in

tape control

STOP

TAPE RECORDER AUTO-STOP

Now available, for the first time, a positive method of activating the AutoStop Mechanism on Tape Recorders by means of a pure Silver Dispersion—METRO-STOP. Makes splicing and jointing with stop-foil unnecessary. Reduces Tape Head wear. The IDEAL Method for the synchronisation of Tape and Cine-Film—simple to apply, accurate in effect. May be used any number of times upon a Tape without causing bulges or distortion. Each METRO-STOP set includes Rod Applicator and Removing Fluid.

Other accessories in the METRO-SOUND range include: KLENZATAPE The approved method for cleaning playing and crase heads. KLENZATAPE KIT 12/6. FLUID REFILLS 3/11. TAPE REFILLS 5/-.

METRO-SPLICER For both recording tape and 8 mm. CUTTING UNITS 2/6. SPARE FILM EMULSION SCRAPER 1/-.

METRO SOUN

METRO-SOUND MFG. CO. LTD.

19a Buckingham Road, London, N.I Telephone: CLIssold 8506/7

TAPE RECORDER



Grundi

Telefun

Philips

tion to your tape re Made from rubberised canvas in navy, wine, tan, grey and bottle green with white contrasting pipings, reinforced base, handy zip microphone pocket and name panel. Philips EL3536 ... ,, EL3515 ... EL3541/15

	100 (80)		1000		,, EL:	541/1	5		57/6
100		0.00	0.(369)	1000000	Sta	rmake	r		66/-
	医 田	988	_		Cossor 160)2			57/6
	基据	100 miles			160	1			63/-
		-			Stella ST45	5			63/-
	NEGO PER				ST45				57/6
-					Saja MK.5				57/6
g TK.I	***		9/6		Stuzzi Tric				58/-
TK.5			5/-		Saba			***	63/-
TK.8	***		3/-		Wyndsor '	···	***	***	
TK.148	23	5	9/6					***	55/-*
T.K.20		5	2/6	- 1		Victor		***	60/-*
TK.24		5	5/-		Elizabetha			***	60/-
TK.25			5/-		**	Avor			60/-
TK.30			0/-			Esco		***	57/6*
TK.35			3/-			Majo	г	***	63/-
TK.40			+			FT.I			66/-
TK.50			0/-			FT.3			75/-
	***				Fi-Cord				52/6
TK.55	***		3/-		Korting (4				63/-
TK.60	120		5/-*		Harting St			-,	66/-
TK.830	30		3/-		Fidelity A				55/-*
Cub			5/-*		Simon SP4				63/-*
rken 85			0/-		Clarion (w			***	52/6
85		6	5/-	- 1				***	
75/1	5	5	5/-		Brenell MI		***	***	77/-
76K		5	5/-			tar	***	***	69/-
95		6	9/6		Minivox C		***	***	61/-
8108			7/6		Robuk RK			***	67/6
8109			3/-		Ferrograp	n	***	***	80/-
EL3538			3/-		Sony 521				90/-
EL3542				*With	out pocket.	Price	to be	20001	need
EL3342	***	0	31-	· · · itili	out pocket.	rince	LO DE	annot	meed.

BROWN & SONS LTD. 24-28, GEORGE STREET, HULL Tel: 25413, 25412

CBS TAPES

BACKED BY WORLD-FAMOUS NAME IN SOUND

Specially prepared fine magnetic iron oxide dispersion Specially prepared fine magnetic iron oxide dispersion precision and uniformity in processing with quality control at all stages—these are features that result in CBS Tapes giving you extended frequency range, better wearing; better transients and the chance to make magnificent recordings from all sources even on quarter track at 3½ i.p.s.! Start using CBS now and note the difference!

SIZES—STANDARD LONG PLAY AND DOUBLE PLAY Particularly recommended for ½ track and stereophonic use.

BETTER QUALITY FOR LESS COST

		5″	53"	7″
Standard	I½ Mil	600′ 17/6	900′ 23/-	1,200′ 27/6
Long Play	I Mil	900′ 21/-	1,200′ 25/-	1,800′ 35/-
Double Play	½ Mil	1,200′ 34/-	1,800′ 45/-	2,400′ 56/-
Standard Myla	ır	600′ 21/-	900′ 28/-	1,200′ 35/-
Long Play		900′ 25/-	1,200′ 32/-	1,800′ 47/-
Double Play II (Tensilised)	0	1,200′ 42/-	1,800′ 55/-	2,400′ 68/-

WITH LEADERS AND STOP FOILS
SUPERB QUALITY AT 3½ I.P.S.
LONG WEARING
RECOMMENDED SPECIALLY FOR FOUR-TRACK INSTRUMENTS
CONSISTENTLY HIGH QUALITY IN ALL GRADES

CBS TAPES

DESMOND BURGESS & CO. 12-16 WATLING STREET, LONDON, E.C.4 **CITY 2238**

PRICE

17/6

EQUIPMENT REVIEWED — continued

recording tests confirmed that a peak level of 12 dB above test tape level could be recorded without waveform distortion, so that the basic dynamic range between maximum signal and hum is 44 dB, and, using some cancellation, it could be improved to better than 50 dB. I would suggest that careful selection of input (EF86) valves, or the fitting of a heater "hum bucking" potentiometer, would give an improvement of at least 6 dB in the signal hum ratio in the "non-critical" layout.

Even under the worst conditions the playback response can be said to be very satisfactory, and listening tests on a wide range power amplifier and speaker, using a selection of pre-recorded tapes, gave excellent results.

Record Play Tests

Previous experiences in testing kit pre-amplifiers with separate decks (May and June 1961 issues) led me to expect trouble at this stage and my worst fears were confirmed. Recordings sounded

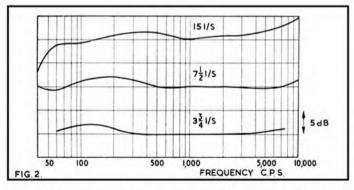


*
STERN STP1
STEREO
TAPE
PRE-AMPLIFIER

thin and rather shrill and slightly distorted unless the recording level was kept well below half scale on the record level meter.

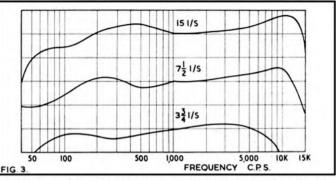
As usual, my first move was to check the bias voltage across the record heads. It was less than 30 volts and the Miniflux specification for this head called for 50 volts. The voltage across the parallel erase heads was also low at 9 volts instead of the specified 12-14 volts.

The mains tapping on the power unit transformer was altered to give an exact 300 volts on the main H.T. line, but this did not appreciably alter the bias voltage. A new ECC82 was substituted for the bias oscillator valve—still no change. The 390 ohm damping resistor across the secondary of the bias oscillator coil was removed and this brought the erase head voltage up to 12 volts, but the bias voltage was still low at about 40 volts. Attention was next directed to the bias feed condensers C18 which were the specified 47 pf. Increasing them to 100 pf raised the bias voltage to 50 volts and further recording tests showed a vast improvement in quality and recorded level. Test



tape level was recorded at a scale reading of 2 on the record level meter and peak recording level (plus 12 dB on test tape level) was recorded at a meter reading of 6. At this reading, waveform distortion was small but increased appreciably when the meter reading was raised to 8.

It was now considered that the bias was a good compromise value for the three tape speeds and frequency runs were recorded and plotted to give the curves shown in fig. 3. These responses show the same peaks and dips as fig. 2 together with a small fall in bass response. The fall in recorded level above 5 Kc/s



at $3\frac{1}{4}$ i/s confirms that the bias was indeed about right for the tape speeds provided by this deck—a little high for $3\frac{1}{4}$ i/s—2 little low for 15 i/s—and just right for $7\frac{1}{2}$ i/s. For a lower speed deck 40 volts bias would probably be all right. The response on the lower track was next tested and found to be almost identical to that of the upper track.

Erase on both tracks was complete and the recorded noise was within 1 dB of that of bulk erased tape. At one point the recorded noise came up by several dBs and this was found to be due to magnetised heads. The heads were degaussed and the noise disappeared. The usual cause of such magnetisation is switching transients caused by operating the Record-Play switch with the gain control fully advanced. However, subsequent operation of the controls at all settings did not cause any further trouble and it was concluded that experimental circuit changes with the H.T. on may have caused the voltage surges which magnetised the heads.

Comment

These tests demonstrate once again that playback equalisation can be designed to suit a given head and tape speed with a fair certainty of obtaining good results, but that the recording process is much more difficult, due mainly to bias and erase problems which can only be solved by a certain amount of experience in dealing with such problems and by the use of elaborate and expensive test gear. I would suggest that all recorder kits should be fitted with a pre-set control of some kind so that the bias can be varied by known amounts, and playback listening tests used to select the best recordings. If such a control is fitted, more than adequate bias should be available on the highest settings to overcome the effects of long leads, weak oscillator or off standard heads. A three or four position switch is the ideal as the bias levels can be repeated with precision. A variable resistance is the next best as the angular position of the control gives some indication of the bias level. A compressor type of variable condenser is better than nothing, but the capacity, and bias, will not repeat on each angular setting of the control due to hysteresis effects, and it is difficult to duplicate results without meter monitoring of the actual bias voltage across the head. A fixed C is ideal if all tolerances are tightly held, but bitter experience has shown that high frequency bias is the most unpredictable of all recording variables and, even when all parts of a recorder are under the control of a single manufacturer, it is extremely difficult to use fixed components in the critical bias feed circuits.

(Constructor's Note)—Stern Radio, specialists in constructional kits, have again produced a worthy addition to their range of tape pre-amplifiers. The latest is the STP1 tape record/replay stereo pre-amplifier. This unit, taken from stock, was checked through for parts before construction commenced, and everything down to the last washer was supplied. The price is £22 (kit) £28 assembled.

A. Tutchings.

The instruction manual divided the building of the preamplifier into five sections, giving point-to-point drawing and a complete circuit diagram.

All the condensers and resistors are mounted on tag strip giving the constructor an opportunity of producing a really neat layout. Providing each stage is fully checked, before moving on to the next, there is no reason why anyone with the ability to

Take your Ears



AT THE HOTEL RUSSELL

RUSSELL SQUARE, LONDON, W.C.I

where you will hear a wonderful array of sound reproducing equipment for the home. At this year's International Audio Festival and Fair the world's finest loudspeakers, amplifiers, tape recorders, pickups, discs, tapes and many new and unusual accessories will be continually demonstrated. There is as much for the newcomer to the world of quality sound as for the expert . . . with equipment at prices to suit all pockets. No one whose pleasure is to make harmony in the home, should miss this "Audio Fair".

THURS	April 18th	4.0 p.m. — 9.0 p.m.
FRI	April 19th	11.0 a.m. — 9.0 p.m.
SAT	April 20th	11.0 a.m. — 9.0 p.m.
SUN	April 21st	11.0 a.m. — 8.0 p.m.

TO OBTAIN COMPLIMENTARY INVITATIONS

Just ask at your nearest Audio, Radio, Music or Record Shop, or write direct (enclosing stamped and addressed envelope) to:

AUDIO HOUSE, 42 MANCHESTER STREET, LONDON, W.I

MAKE HARMONY IN THE HOME

NUSOUND RECORDING Co.

35 CRAVEN STREET, W.C.2.

TELEPHONE TRA 2080



The new SERIES 5 Tape Recorder is on permanent demonstration, in addition to the 420 STEREO SERIES. Hear these recorders linked with QUAD Amplifiers and TANNOY Speakers.

See the range of accessories we carry:

Mixers — Tapes — Microphones — Stands — Tuners, etc.

OUR TECHNICAL AND PRACTICAL EXPERIENCE IS AT YOUR DISPOSAL

IT PAYS TO DEAL WITH A SPECIALIST

The 'NUMIX 2' is a two-channel unit (Mic and other source) low- or high-impedance feeds. The 'NUMIX 2' can be used with ANY TAPE RECORDER WHICH WILL ACCEPT A HIGH-Z MICRO-PHONE. Near professional results are guaranteed.






Write for leaflet on 'NUMIX I', 'NUMIX 2' and 'MONITOR' UNITS.

The 'NUMIX MK. 3' (fully transistorised) 2-channel Microphone Mixer is now available, price: £8-19-6

NUSOUND RECORDING COMPANY

PLANET PROJECTS LTD.

We are pleased to announce that for 1963 the production of the U1 tape deck will continue unchanged. In addition we are introducing the U1/15, this is identical to the U1 but operates at $3\frac{3}{4}$, $7\frac{1}{2}$ and 15 i.p.s.



The Planet U1 deck is regarded by many of this country's leading experts as Britain's finest tape deck and it is now being used by many professional studios. This is the ideal deck for the serious amateur who wants the best results at a realistic cost. The model U1 fitted with 3 $\frac{1}{2}$ track monaural heads can be obtained for as little as—

£39 10 0

Write now for illustrated brochure and independent test reports to:

PLANET PROJECTS LTD.

GOODMAN WORKS, BELVUE ROAD, NORTHOLT, MIDDX.

EQUIPMENT REVIEWED — continued

produce a well-soldered joint should not be capable of building this pre-amplifier.

Depending on the type of deck selected the enthusiast can now build a piece of equipment, capable of stereo recording for as little as £39. A stereo power amplifier will be required together with speakers, but many readers will already be using this equipment. However, for those contemplating stereo, the same company produces the Mullard 10/10 power amplifier and the dual control stereo pre-amplifier which is constructed to take the inputs from the STP1.

Manufacturer's Comment

We are unable to understand the necessity to increase the bias feed capacitors to 100pF, the investigations completed in our laboratories and which are now commonly and successfully employed, establishes that a capacitor of 47 to 68pF achieves correct operating conditions for VKH 4 and VLF 4 Miniflux heads. Other factors such as type of lead and length could contribute to low HF bias measurements, but before commenting further we would prefer to examine the STP1 unit in conjunction with the Planet deck used for the purpose of this article.

TAPE CLUBS

New Secretaries

Bethnal Green: R. Gentle, 24 Hyde Road, London, N.1.

Bromley: J. Beric, 212 Kent House Road, Beckenham, Kent.

Clacton: J. Heavens, "Oak Bungalow," Jaywick Lane, Clactonon-Sea, Essex.

Kettering: M. F. York, 31 Green Lane, Kettering, Northants.

Medway: K. G. Whyborn, 7 Wellington Road, Gillingham, Kent.

New Clubs

TAPE Recording Section has been formed at the South A Reach County Boys' Club, Manor Road, Erith, Kent. It has been designed to interest those in the 14 to 21 age group. Any adults interested in assisting this club should contact the Warden, Mr. F. Brett, at the above address.

THE first meeting of the Hoylake and District Tape Recording Society was held on February 6th. Anyone living in the area wishing to join this club should contact Mr. L. Wright, T.W. and Guy Warbrick, 128-130 Market Street, Hoylake, Cheshire.

THE St. Andrews Tape Recording Club has recently been formed and meetings are held fortnightly in the Torch Club, South Street, St. Andrews. Further particulars may be obtained by contacting S. M. Fitzgerald, 109 North Street, St. Andrews, Fife.

Index to Volume 4 of THE TAPE RECORDER Available shortly -Price 2s. 6d.



AUTOMATIC CONTROL over radio and/or tape recorder. Will switch ON/ OFF or OFF/ON once every 24 hours at any manually pre-set time. Minimum time lapse 30 minutes. It has a current rating of 1 amp sufficient to carry radio and/or tape recorder. Complete with key and mounting bracket. Used but in perfect condition. Fully guaranteed.

YOUR TAPE DEALER -

Specialists in Hi-Fi Equipment and Tape Recorders

CHELSEA RECORD CENTRE

203 KINGS ROAD, S.W.3 FLA 2596

Open till 8 p.m. (except Thursdays)

Disc and Tape Reproducing Equipment and Tape Recorders by Leading Manufacturers CUSTOM BUILT INSTALLATIONS
All High Fidelity Requirements and Services Available

Estimates Free

Personal Service

Custom High Fidelity

371 Green Lanes, Palmers Green, London, N.13

Tel. PALmers Green 5228



FOR ALL LEADING AUDIO EQUIPMENT

call, write, or telephone

hampstead HIGH-FIDELITY 91a Heath Street, Hampstead, London N.W.3 Telephone HAMpstead 6377

ENGLAND'S BIGGEST SPECIALISTS:

218 HIGH STREET, BROMLEY **RAV 4000**



ALL LEADING MAKES IN STOCK Cash or Easy Terms LONDON'S FINEST SERVICE 207 EDGWARE ROAD, W.2 PAD 3271/2

33 TOTTENHAM COURT ROAD, W.I MUS 2605

SHEEN TAPE RECORDER CENTRE

SPECIALISTS IN TAPE RECORDERS, ACCESSORIES, HI-FI EQUIPMENT YOUR CENTRE FOR FRIENDLY HELP—SALES AND SERVICE

8 STATION PARADE SHEEN LANE, SHEEN LONDON, S.W.14

Showrooms Open until 7 p.m. PROSPECT 0985 (Opposite Mortlake Station S.R.)

Country and Provincial -

BOURNEMOUTH

NATIONAL RADIO SUPPLIES

66 Holdenhurst Road, Bournemouth

Tape, Hi-Fi & components

Tel. 25232

hi-fi books

HI-FI YEAR BOOK . . .

The 7th edition of this world renowned annual publication has been enlarged and now contains 272 pages and includes articles by leading authorities. The disc Stereo Picture and Microphones by Stanley Kelly; New developments in Transistor Amplifiers by George Tillett; Radio Tuners by Arthur Wayne; The Dynamic Decibel and Time on Tape by Graham Balmain. Loudspeakers for 1962-3 by Ralph West. Technical specifications are given of over 1000 items of Hi-Fi and Tape Equipment, and over 500 of these are photographically illustrated.

Price IIs 6d post paid.

CINE YEAR BOOK . . .

For the first time ever, a comprehensive survey in one complete volume of the cine market for the cine user. The new reference book for the professional, the enthusiast, and the photo dealer. This valuable book follows the unique pattern set and maintained by the "Hi-Fi Year Book"—separate and detailed directories for every product group—Cameras, Lenses, Exposure Meters, Lighting, Film Stock, Screens, Projectors, etc. Some 200 photographic illustrations, Suppliers' addresses, product specifications, Library lists, Cine services are all included in this hard bound book. **Price 11s 6d post paid.**

HI-FI FOR BEGINNERS . . .

This work is thoroughly recommended to every enthusiast; it has been acclaimed from all sides as being the ideal book for everyone who has just started or is about to start their hobby. Those whose particular interest lies in tape will find that Chapter 7 alone will make this book worthwhile.

Price 8s 3d post paid.

EXPERIMENTAL RECORDING . . .

This book presents in convenient form the series of articles by A. Tutchings on "Twenty Practical Experiments in Magnetic Recording" and full introductions for "Building a Fully Portable Recorder", using a clockwork motor and transistor amplifier.

Price 5s 9d post paid.

SOUND & CINE FOR BEGINNERS . . .

An up-to-date guide for the beginner by Richard Golding with an introduction to some advanced methods including the latest means of producing experimental soundtracks. Contents include making up separate tape tracks; sound stripe; optical sound-on-film; special recording apparatus; recording sessions; how to write commentaries etc.; with photographs and line illustrations. "The most comprehensive small book ever to be written on the subject of adding sound to film."

Price 8s 3d post paid.

HOW TO SPLICE TAPE...

If you use tape, sooner or later you will need to know how to splice tape, how to repair simple or complicated breaks, how to edit material, how to cut out words or syllables, etc. All this is described in this well-illustrated booklet.

Price 2s 6d post paid.

In Preparation . . . Cabinet Making by Wheater Smith . Stereo for Beginners by B. J. Webb

MILES HENSLOW PUBLICATIONS LTD. 99 MORTIMER ST., LONDON, W.I

BUILDING ROUND THE HARTING DECK POSTSCRIPT

By A. G. WATLING -

SINCE the publication of the three articles on the construction of this recorder, I have had some interesting correspondence with people working on similar lines. The following points are important enough to pass on.

Oscillator (Fig. 4 in part 2)

Our old friend Mr. R. Williamson points out that the H.T. for the oscillator circuit, switched on by the microswitch under the "record" button, puts a charged capacitor (C4B) straight across an uncharged one (C4A). The resulting surge is, in his experience, enough to damage the microswitch contacts and even weld them. The surge can be reduced by fitting a 100 ohm resistor in the "C" lead from the microswitch and is a worthwhile insurance.

Motor Noise

The brief remarks in the opening article on noise from the deck referred to proper alignment of the motor grommets. These are very soft rubber, and if the deck has been standing on edge in store for some while the weight of the motor often cuts into these or displaces them. They should be checked before wiring begins. Check that the idler pulleys are correctly at right angles to the flywheel surface and drive spindle, otherwise they may "hunt" up and down and cause vibration.

Another cause of intermittent noise is the smaller idler pulley which bears against the main drive belt on "rewind". This should clear the belt altogether on "playback" or it will rotate at high speed on its stub axle and give an annoying rattle. The mechanical decoupling of the whole deck from the chassis and cabinet is best done again with rubber grommets-the fatter, the better. Where the chassis is to fit into a static cabinet it can be laid on plastic foam to minimise the transference of vibration. An empty reel sitting on the deck when the motor is running will often "buzz" alarmingly, but this is avoided by having the motor switch on the speed change shaft mentioned in Part 2 (fig. 5).

Microphone input

This works well with a cheap crystal insert and no trouble was found in getting sufficient gain with a reasonably low hum. For those with a better quality microphone who want a higher sensitivity input at minimum cost, a transistor stage can be added on the lines of the "High gain pre-amplifier" which appears in the Mullard book: "Reference Manual of Transistor Circuits". Using an OC 70 and + 250 volt supply this will provide a low impedance input without the expense of a transformer. Coupling this to the existing microphone stage, one can omit the 1.5 megohm series resistor, reduce the 3.3 megohm grid resistor to 100 K and bypass the cathode resistor with a 50 mf electrolytic. While not as quiet as a suitably designed valve stage, it is very economical and hum-free.

BRAND NEW TOP QUALITY 100% TESTED RECORDING TAPE

(As supplied to the Far East Broadcasting Corp.)

				Size	Length	Price
5	TANDARD			3"	160'	2/6
				5"	600'	9/-
				51"	900′	11/6
	1211 D 20100			7"	1,200	16/-
ı	ONG PLAY		***	3"	220'	3/-
				5"	900′	11/6
				51"	1,200	16/-
				7"	1,800′	23/-
	DOUBLE PLAY	***	***	5*	1,200	23/6
				54"	1,800'	28/6
				7-	2 400'	41/-

Postage 1/- per spool 4 or more P.F. Refund Guarantee (never ever requested) Recorder repairs at reasonable prices. (Collected and delivered in London Area)

N. WALKER, 28 Linkscroft Avenue, Ashford, Middlesex

YOUR TAPE DEALER -



Specialists in High Fidelity ISO HIGHER BRIDGE STREET

Phone: 23093 BOLTON

R.E.S. (COVENTRY) LTD.

SPECIALISTS IN HIGH FIDELITY and all makes of Tape Recorders

All leading makes of High Fidelity Equipment stocked and demonstrated under ideal conditions.

The Best Selection—Terms and After Sales Service in the MIDLANDS.

R.E.S. (Coventry) Ltd. 128 Far Gosford St.

Coventry 28781/2

FARNHAM, SURREY

- ⟨NHAM, SURKEY
 ★ Stockists of all the leading makes of High-Fidelity Equipment
 ★ Comparative Demonstrations
 ★ Cabinet Manufacturers and Designers
 ★ Personal service and satisfaction guaranteed
 ★ Specialists in custom-built Hi-Fi Equipment

LLOYD & KEYWORTH LTD, The Record Shop

26/7 Downing Street, Farnham, Surrey. Telephone: Farnham 5534 SURREY AND HAMPSHIRE'S HI-FI DEALERS

TAPE RECORDER CENTRE (HALIFAX)

Stock all the best Tape Recorders; Hi-Fi Equipment;
Tape; L-P Records, etc.

DEMONSTRATIONS DAILY BY EXPERT STAFF
2 years FREE SERVICE ON NEW RECORDERS over £35

30 King Cross Street, Halifax.

'phone 66832

W.B.

GRUNDIG

MANCHESTER LANCASHIRE Limited

and now incorporating The Tape Recorder Specialists

DIXONS ELECTRONIC (Sales and Service) next to Grosvenor Hotel 8 DEANSGATE

LEICESTER

ALL YOUR HI FI REQUIREMENTS

H.M.V. QUAD LEAD ROGER
Speakers by: TANNOY MORDAUNT LOW
WHARFDALE GOODMANS.
Tape: FERROGRAPH REFLECTOGRAPH
SIMON BRENELL
Record Department: ALL LABELS-PARASTAT SERVICE. LOWTHER

LEICESTER CO-OPERATIVE SOCIETY LIMITED, High Street, Leicester. Tel: 20431

TAPE RECORDERS and HI-FI



NEWCASTLE UPON TYNE I Telephone: 29866

ESTWOOD'S

46 GEORGE STREET PHONE: 47783

– YOUR TAPE DEALER –

PETERBOROUGH, NORTHANTS

Tel: 5643/5644

CAMPKINS RECORD SHOP

RECORD TAPE AND HI-FI EQUIPMENT SPECIALISTS

NEW **ADDRESS**

15 LONG CAUSEWAY

LARGE STOCKS

(IN CITY CENTRE)

HAMILTON ELECTRONICS

HIGH FIDELITY TAPE RECORDERS 35 LONDON ROAD

TEL. 28622

SOUTHAMPTON

18 QUEEN STREET SALISBURY

J. F. SUTTON RECORDS — RECORDERS — HI-FI

421 SHIRLEY ROAD SOUTHAMPTON

Audio Electronics (Midlands) Ltd.
Specialists in Dictation Mcs., Tape Recorders, Inter-Com., Tapes and
Accessories

Full After Sales Service on all Equipment PHILIPS, GRUNDIG, TRUVOX, UHER, ETC.

203 STAFFORD STREET WALSALL

Tel.: 21086

WORTHING, SUSSEX

We stock Hi-Fi Equipment by Leak, Quad, Goodsell, RCA, Acos, Garrard, Collaro, Tannoy, Wharfedale and Goodman and give fully comparative Demonstrations

BOWER & WILKINS LTD.

I Becket Bldgs., Littlehampton Road Worthington 5142

TAPE TO DISC SERVICES -

The following are members of the Association of Professional Recording Studios who can be relied on to give satisfaction

RECORDING & TRANSCRIPTION SERVICE

MJB RECORDING & INANGENTIAL PROPERTY OF THE SPECIAL SPECIAL PROPERTY OF THE SP Professional and Amateur recordings (Acetate copies; Processing Masters and Pressings at 16\frac{1}{2}; 33\frac{1}{2} & 45 r.p.m.) Extended playing times achieved by controlled cutting. Editing, Label printing, Mobile and "Off the Air" Services.

7 HIGH STREET, MAIDENHEAD Tel: (230)

TAPE RECORDERS · AUDIO EQUIPMENT · DISC CUTTING STD & LP FROM TAPE STUDIO FACILITIES · HIRE SERVICE · SALES · EXCHANGES

MAGNEGRAPH

I Hanway Place, London, W.I

Tel.: LAN 2156

CLASSIFIED ADVERTISEMENTS

Advertisements for this section must be pre-paid and accompanied by a postal order, money order, or cheque. The rate is 6d. per word with a minimum charge of 7/6d. Box numbers may be used for an extra charge of 1/6d. The trade rate is 9d. per word, plus 2s. for a box number, conditions on application. Send replies to box numbers, c/o "The Tape Recorder", 99 Mortimer Street, London, W.1.

No responsibility will be accepted by the editor, the publishers, or the printers of The Tape Recorder for the quality of any goods offered, bought or exchanged through the medium of these columns, or for any failure in payment, etc., though the greatest care will be taken to ensure that only bono fide advertisements are accepted.

All advertisements for the April issue must arrive not later than March 4th.

FOR SALE

Pre-recorded tapes. Unique complete catalogue listing all makes, mono, stereo. $7\frac{1}{2}$ and $3\frac{1}{4}$ i/s including World Record Club tapes. Call for free copy or send 1s. mailing fee. Dept. T.R.3 Teletape Ltd., 33 Edgware Road, W.2. PAD 1942.

Find that review you want—get a copy of the index for "Tape Recorder", volumes 1, 2 and 3. Price 2s. each volume, post free.

Use up those odd lengths of tape, splice them together professionally after reading "How to Splice Tape", price 2s. 6d. posted, from The Tape Recorder, 99 Mortimer Street, London, W.1.

All makes of tape recorders repaired or modified. Miniflux heads supplied. "Audiomaster" equipment serviced. Audio installations built to your specification by John C. Latham, Deimos Ltd., 8 Corwell I ane, Hillingdon, Middlesex.

Tape Recorders. Save from 30 per cent. to 60 per cent. on the original price. Large stock of secondhand, new, shop soiled machines. All guaranteed. Obtainable on our No Interest Terms. Best part exchange allowances on your existing equipment. Call, write, 'phone today for free list. Quotation and details. Our mail order covers the whole country. R. E. W. Earlsfield Ltd., 266 Upper Tooting Road, London, S.W.17. Balham 7710.

Full building instructions for the remarkable "Tricolumn" loud-speaker are available in reprint form from Hi-Fi News, 99 Mortimer Street, London, W.1. Price 2s. 6d. post free.

Tape Bargains in all sizes. Example: Top Brand 5½ in. 1,200 ft. 19s. 6d., P. & P. 1s. 3d. S.A.E. for list. Large choice of new and used recorders.—E. C. Kingsley & Co., 132 Tottenham Court Road, London, W.1. EUS 6500.

Ferrograph 5A/N, 422 and 424. Revox E36, etc., always in stock.— City and Essex Tape Recorder Centres. (see page 74).

Tape and gram equipment repairs/mods.—Harding Electronics, 120A Mora Road, Cricklewood, N.W.2.

Easysplice Tape Splicer makes accurate splicing easy, patented, guaranteed, 5s. 6d.—Easysplice, 30 Lawrence Road, Ealing.

Fi-Cord 1a. Complete with two sets of batteries, charger, and microphone with on-off switch, £27 o.n.o. Box No (Cheshire) 305. (Continued on page 86)

PERMANENT BINDING

We can undertake the permanent binding of all volumes of The Tape Recorder. Send your copies to us, the price is 36s, which includes index and postage. They are individually hand stitched and covered in black buckram, gold block on spine. Other colours and leather bindings are also available, details on application.

THE INDEX TO VOLUME 4 TAPE RECORDER WILL BE AVAILABLE SHORTLY PRICE 2/6 (Post Free)

99 Mortimer Street · London · W.I



Alive to every sound

Like the ears of this wary fox, the Grampian DP4 microphone is sensitive to an extremely wide range of sounds. With its uniform frequency response from 50 to 15,000 c/s, the reliable, medium-priced DP4 will greatly improve the standard of your recordings.

DP4

-also for broadcasting, public address and call systems.

Low impedance microphone, complete with connector and 18 ft. screened lead £8. O. O. Medium and high impedance models . . . £9.0.0.

A complete range of stands, swivel holders, reflectors and other

GRAMPIAN - sounds like the real thing!

Write or phone for illustrated leaflets:

GRAMPIAN REPRODUCERS LTD

Hanworth Trading Estate, Feltham, Middlesex.

18 Months to Pay

		D	еро	sit		Mor		Cast
		£	s.	d.				Gns
MAINS TWIN-	TR	AC	K					
Truvox R82		5	15	6	2	17	9	55
Reps. R.10		6	4	0	3	2	0	59
Brenell Mk. 5		7	2	0	3	6	10	64
Brenell 5 (Meter)		7	5	0	3	12	6	69
Grundig TK41		8	0	0	3	18	8	75
Telefunken 85 de								
Luxe		8	15	0	4		2	83
Brenell 5 Type "M	1"	9	5	0		12	5	81
Simon SP/5				0		17	8	9
Reflectograph "A	,	11	5	0	5	10	0	10
4-TRACK MON	A	JR	AL					
Grundig 1K23		4	15	0	2	7	3	4.
Truvox R.84		6	4	0	3	2	0	5
Philips EL3549		6	12	0	3	5	0	6
International		7	5	0	3	12	6	6
Reps. R.10		7	5	0	3	12	6	6
Grundig TK40		8	0	0	3	18	8	7
Akai Model 69		8	6	0	4	3	0	7
4-TRACK STER	EC	M	01	IA	URA	L		
Philips EL3534		9	16	0	4	16	6	9
Telefunken 97		10	0	0	4	19	9	9
Grundig TK46		10	12	0	5	3	9	9
Akai M.6		13	13	0	6	16	6	130

THE RECORDER CO.

features GRUNDIG **TK46** Price 99 gns.

Fully Stereo/Mono: Separate recording and playback amplifiers · 3-heads · Superimposition facilities · Direct tape monitoring · Reverberation control · 2 output stages · 2 Loudspeakers.

We will be pleased to demonstrate this remarkable model. Send for full details.

- * INTEREST FREE terms
- FREE INSURANCE COVERING YOUR PAYMENTS
- IN THE EVENT OF SICKNESS OR UNEMPLOYMENT * PART EXCHANGES
- FREE DELIVERY

12 Months to Pay

								-
		D	epo	sit			nthly	Cash
		£	S.	d.	£	s.	d.	Gns.
MAINS TWIN-T	TR.	AC	K					
Elizabethan LZ30		3	7	3	2	10	5	32
		3	13	6	2		2	35
		6	3	11	4	13	ō	59
		6		11	4	13	0	59
		8	19	0	6	13	0	85
4-TRACK								
Philips "Star Make	r"	2	16	9	2	2	7	27
		3	7	3	2	10	5	32
		3	15	8	2	16	9	36
		3	15	8	2	16	9	36
		4	2	0	3	- 1	5	39
Grundig TK23		4	15	0	3	10	10	45
BATTERY								
Philips EL3585		2	10	5	- 1	17	10	24
		2	15	0	1	19	2	25
Optacord 412								
Battery/Mai	ns	4	19	0	3	14	0	47
		6	4	0	4	12	11	59
Butoba MT5		7	0	0	5	3	10	66
Ficord 202		7	0	0	5	3	10	66
TRUVOX HI-FI	Т	AF	E	UN	ITS			
Twin Track								
PD.82 Standard		4		0	3	3	0	£42
PD.87 Stereo		6	6	0	4	14	6	£63
4-Track								
PD.84 Standard		4		0	3	9	0	£46
PD.86 Stereo		6	6	0	4	14	6	£63

Open all day Saturday-Friday 6.30 p.m.



If unable to call, write for free brochure or send deposit now for quick delivery.

(Dept. R) 188 WEST END LANE, WEST HAMPSTEAD, LONDON, N.W.6

Telephone: SWI 4977

CLASSIFIED ADVERTISEMENTS — continued

FOR SALE-continued

£10,000 worth of Hi-Fi equipment and Tape Recorder accessories. Due to purchase of wholesaler's entire stock we can offer hundreds of bargains in pickups, cartridges, styli, motors, etc., at greatly reduced prices. Send 3d. stamp for comprehensive lists. Lee Electronics Ltd., 400 Edgware Road, London, W.2.

Diemos Ltd., announce an outstanding new type of amplifier. This is the most versatile unit ever offered to the tape enthusiast, mono or stereo, magic eye or meter up to 7 mono channels etc. Specifically suitable for the Planet Decks. Send for full details to 8 Corwell Lane, Hillingdon, Middx.

Recorder need Repairing? Then let City and Essex Tape Recorder Centre do it for you expertly and economically (see page 74).

Cinesmith Depolariser. Demagnetises your record/playback head in situ. Use occasionally for better recordings without hiss and with background silent as the grave no matter how often played. 45s. from your dealer or Cinesmith Products, Regent Street, Barnsley. Write for leaflet.

Collaro Studio tape decks fitted with Bradmatic 4-track heads, £10. With extra monitoring head, £11. As above but fitted with Mitchigan 4-track heads, £13; or with extra monitor head, £15. Record/Playback amplifiers for above available at £12 12s. Immaculate secondhand Philips EL3536 stereo tape recorder, £70. Film industries M8A ribbon mic., £5 10s. Official service and spares for Collaro Studio decks and Hi-Fi repairs. Hampstead Hi-Fi, 91b Heath Street, London, N.W.3. Tel.: HAM 6377.

Vortexion W.V.B. Excellent condition, little used, 12 months old, £75, offers. Robinson, 21 St. Johns Road, Clifton, Bristol.

Grundig Tape Recording equipment, TK8 and Mixer GMU3 with 3 microphones, 6 speakers, splicer, Radio/T.V. connections, 7,000 ft. tape £70. Martin, 9 Trinity Road, Sale, Cheshire.

Grundig TK20 tape recorder, new condition, several tapes £25. Moss, 55 Queenstown Road, S.W.8.

Revox latest F36, Telefunken series 75, 85 and 95 and Truvox series 80 (latest 3 speed versions) always on demonstration and for immediate delivery at the hi-fi tape specialists. 48 hours' service for professional tape copying. N.R.S. 16 Kings College Road, London, N.W.3. PRI 3314.

"The Tape Recorder", Vols. 3 and 4, 21s. lot. Ferrograph take-up motor, 39s. 6d.—Box No. (Liverpool) 307.

Brand New P.V.C. Recording Tape, L.P. 5½ in. 1,200—14s. 6d.; 7 in. 1,800—21s. Postage 1s. 3d. each. McLuckie, 83 Loanhead, Coatbridge, Lanarkshire.

Stuzzi Magnette with accessories—overhauled, guaranteed—30 gns. Ian Penfold, 5 Pennant Terrace, Walthamstow, London, E.17.

TAPE EXCHANGE

Armchair Travel with "Worldwide Tapetalk"... Britain's biggest and friendliest Tape Exchange. S.A.E. for particulars ... 35 The Gardens, Harrow.

TAPE TO DISC

Tape to Disc Recordings. Finest professional quality, 10 in. L.P. 35s. (32 min.); 12 in. L.P. 40s. (45 min.); 7 in. E.P. 17s. 6d. 48-hour Postal Service, S.a.e. for leaflet to: Deroy Sound Service, 52 Hest Bank Lane, Hest Bank, Lancaster.

Tape to Disc service, editing, and dubbing, all speeds. Studio available for musical groups. Outside recordings our speciality. Ilford Sound Recording Service, 63 Aintree Crescent, Barkingside, Ilford, Essex. Telephone: CRE 8947 and GRA 5107.

Rapid Recording Service, 78s and L.Ps from your own tapes.

(48-hour Mobile recording Foreign language courses available for sleep-learning. Brochures and price lists on request from Dept. T.R. 21 Bishops Close, London, E.17.

WANTED

Microphone Stand Wanted, suitable for Grampian DP4. State price and maximum-minimum height to—Box (Shetland) 306.

Can You Help? Need May, August, November 1959 issues to complete file. Glad to pay your price and postage. John Berridge, 19 Wigan Crescent, Downsview, Ontario, Canada.

EDUCATIONAL

French, German, Italian, Spanish by Tape Recorder postal tuition. No tapes to buy. Linguatape, Cheriton Fitzpaine, Crediton, Devon.

ADVERTISERS' INDEX

										Page
Armstrong Audio Ltd.		***	***	***		***	***		***	70
Audio Festival & Fair		***		***	***					80
B.A.S.F. Chemicals Ltd.		***	***	***	***	***	***	***		98
A. Brown & Sons Ltd.				***	***	***	***	***	***	1,5
C.B.S. Tapes	***	***	***					***		73
Chelsea Record Centre		***	***	***	***			1444		78
City & Essex Tape Reco	order	Centres		***	***	***	***	***		74
De Villiers (Electronic	World) Ltd.				***	***	***	***	74
Elstone Electronics Ltd.		***	***	***						87
E.M.I. Tape Ltd		***	***	***	***	***		***	***	52
Francis of Streatham			***				***	***		70
Gevaert Ltd	***	***	***					***	***	46
Grampian Reproducers	Ltd.				***					85
Heathkit		***	***	***			***	***		48
Howard Tape Recorder	s					***	***	***	***	72
K. & K. Electronics Ltd.								***		62
Kingswood Supplies		***	***	***			***	***	***	81
Mallory Batteries Ltd.					***		+++	***		56
Metrosound Manufactur	ing C	o. Ltd.								78
M.S.S. Recording Co. L.	td.	***	***		***	***	***			64
Nusound Recording Co			***		***	***	***			80-62
Philips Electrical Ltd.							***	+++		54
Planet Projects Ltd.	***			***	***		***			80
Recorder Co		***				***	***	***		85
Reeves Sound Service !.	td.				***		***			62
Reps Tape Recorders L	d.									76
Revox (U.K. Concession			***	***						47
R. E. W. Earlsfield Ltd.		****	***		***		***			76
Soundcraft Magnetics L					***		***			58
Studio 99				***						59
Telesonic Ltd							***			87
The Garrard Engineering										49
Valradio Ltd								***		86
N. Walker		***		***			***	***		83
Wellington Acoustic La				***				***	***	65
World Record Club		or ies					***			50-51
necord cido				***			***		***	

FROM ANY D.C. SUPPLY

You can operate your recorder from a car, caravan or boat battery, or from any D.C. mains supply with a VALRADIO D.C. CONVERTER. These D.C. converters enable you to operate T/RECORDERS, etc., for play-back music, telephone conversations and reports whilst on long journeys, in addition to making outside recordings.

Electronic types of converters are also available for 200/250 D.C. with outputs up to 200 watts 50 c/s. from ships' supply or D.C. mains.

Available for practically all makes of recorders, record players, radiograms, amplifiers, etc., with prices ranging from £7.3.0., VALRADIO D.C. CONVERTERS add versatility to your equipment.



For further details just post coupon below to:

VALRADIO LTD.

Dept., TR/C.,

Browells Lane,
Feltham, Middlesex.
Tol. Feltham 4242



To Valradio Ltd., Dept. TR/C., Browells Lane, Feltham, Middlesex.

Please send me fully descriptive folder for converters
suitable for Tape Recorders.

suitable for	rape	Recor	a
NAME			
ADDRESS			

Published by Miles Henslow Publications, 99 Mortimer Street, London, W.1.

Printed by Staples Printers Limited (Incorporating F. Howard Doulton Ltd.) Warton Road, Stratford, London, E.15

for Professional Performance....Iandiber



- and cathode follower outputs.
- "On and off the Tape" monitoring.
- Sound-on-Sound simultaneous record and playback.

Booklet of Technical Reviews on request.

Tandbera GB

ELSTONE ELECTRONICS LIMITED. Edward St., Templar St., Leeds 2. Telephone: Leeds 3-5111 (7 lines)

and 2 Power Amplifiers Two Indicators.

*4 TRACK and 2 TRACK

SERIES

Send for leaflet.

BUILD-IT-IN OR CARRY-IT-AROUND!

52 weeks

Deposit

€26 4 0

4 track model 74 2 track model 72

(Luggage type carrying case. £7 1s 8d. extra).

speakers or Hi-Fi.

Two Monitor Speakers.

Two outputs for additional

RECORDER

3 SPEEDS

2 HEADS

WEEKLY for 50 weeks and will bring

MAGNETOPHON TELEFUNKEN MA 96 TAPE RECORDER

£27 16.0

WEEKLY for 50 weeks and Deposit £2. 16. 0 will oring you the Armstrong ST3 Mk II AM FM

WEEKLY

40 weeks

esonic

110 gns



you the SONY 521 STEREO £130 4 0

Deposit £3 12 6

bring you the

LEAK TROUGHLINE Mk II



Deposit £22 13 0 will UHER "4000 REPORT" TAPE

30 WEEKLY 50 weeks

> will bring you the DULCI FMT 5 FM VHF TUNER

SPECIAL TAPE OFFERS

1.800 ft. L.P. Brand New. 27 6 1,200 ft. Std. Brand New. 176

P & P I - per spool

Many other types-

SPECIALISTS IN HI-FI

Hi-Fi equipment

can be supplied to your own specification. Let us quote

makes of Tape Recorders and

OUR INTEREST FREE TERMS



RECORDER

30 WEEKLY Deposit will BRENELL MARK 5 TAPE



40 for 50 weeks and Deposit £15 10 0 will bring

REVOX E36 STEREO RECORDER

Buy your Hi-Fi and

FREE Packing, Carriage, Insurance anywhere in the U.K. plus the advantage our famous INTEREST FREE H.P. TERM

you pay no extra for extended credit

92 Tottenham Court Road, London, W.I

Open weekdays 9-6; Thursday 9-7; Saturday 9-1. Between Warren Street and Goodge Street Tube Stations. Tel: Museum 8177 Langham 1381

Export

to any part

of

the

world

minutes per track of

PRECISION SOUND RECORDING

at $3\frac{3}{4}^{"}$ i.p.s. on a $4\frac{1}{4}^{"}$ spool of



There are 1,200 ft. of BASF TRIPLE PLAY magnetic recording tape on a 44 spool. BASF, the pioneers of tape recording, produce the finest tapes in the world; now the revolutionary new TRIPLE PLAY TAPES give you three times more continuous playing time on 3", 4", $4\frac{1}{4}$ " and 5" spools than Standard tapes. BASF TRIPLE PLAY TAPES are 0.0007" thin-surely the finest tapes ever made. They have been especially developed for portable and small spool recorders and of course, they retain all the superb qualities of all BASF Tapes-dimensional and magnetic stability, full frequency response, negligible print through and mirror finish surface.

BASF TRIPLE PLAY TAPES give small spool recorders big time potential



AUTHENTIC SOUND

BASF CHEMICALS LIMITED.

5a GILLESPIE ROAD, LONDON, N.5, TEL: CANONBURY 2011

To: BASF CHEMICALS LIMITED, 5a Gillespie Rd., London, N.5.
Please send me a copy of the BASF Tape Manual. I enclose
Postal Order No. Value 1/6d.
NAME

$the \\ TAPE \\ RECORDER$

Editor MILES HENSLOW
News Editor Alan Lovel
Advertisement Editor Julian Berrisford
Editorial Offices 99 Mortimer Street, London, W.1
Telephone MUSeum 3967 to 3969





EDITORIAL

MEMBER OF THE AUDIT BUREAU OF CIRCULATIONS OF CIRCULATIONS

SOME of our readers, both of *Hi-Fi News* and *Tape Recorder*, have written to us about a new trouble which they have experienced. It concerns the recording of BBC stereo broadcasts by the FM Multiplex system, and an irritating high-pitched whistle which is found on both stereo tracks on replay. The reason for this is beating of two high frequency signals, one produced by the circuitry of the tape recorder, and the other being an unwanted by-product from the radio receiver. Either, on its own, is inaudible: together, they produce this audible note. In more detail, but still avoiding technical explanations in this column, which is not the place for such subjects, the bias/erase frequency of the average, domestic tape recorder may be anything from 40 to 100 Kc/s, and the stereo output from an FM tuner and Multiplex adapter contains a residual frequency of 38Kc/s. It is the difference of these two frequencies which is heard-whatever that difference frequency may be-because it is automatically but unwantedly recorded when the two pieces of equipment are used together. This trouble was quickly discovered in America when FM Multiplex Stereo was introduced about a year ago, and it was equally quickly pounced upon and cured. The cure is simple, and merely consists of fitting a 38Kc/s filter to the radio tuner, or to the amplifier which follows it. Today, amplifiers are advertised as "fitted with inbuilt 38Kc/s filter", and the fact is used as a selling point. Over here, as and when FM Multiplex stereo broadcasts become regular, and when equipment is made and built in quantity for their reception, the same cure will be applied; but in the meantime the experimenter who wishes to obtain good stereo recordings from the air will know what to do-or what to ask his dealer to do for him.

It was this matter which persuaded us to write this month about the subject of standards. In the above paragraph we mention the bias/erase frequency as being anything from 40 Kc/s to 100 Kc/s in an average selection of domestic tape recorders. This in itself is of no consequence, and if one manufacturer happens to choose a frequency of, say, 50 Kc/s, his product will not be appreciably different, as a result, from the product of the next manufacturer who may happen to have decided to fix his bias frequency at 80 Kc/s. But there is perhaps something significant in the apparent slap-happy, help-yourself attitude, because it is symptomatic of a lot of other apparently standardless procedure which prevails. For good example, take recording characteristics. We know that in America tape records are recorded to the NARTB formula, and that in England and the rest of Europe the CCIR basis is adhered to—in general. This is all perfectly sound up to a point—when the tape records are made by efficient companies, employing recording apparatus built to these standards. But if good

MARCH	-	-	-	-	-	-	-	-	-	-	-	-	-	-1963
VOL. 5 -						-				-		-	-	No. 2

	COI	NTEN.	rs —				_
						Page	
News From the World	of T	ape				55	
Our Readers Write		***				59	
Tape Recorder Service Stuzzi Magnette and By H. W. Hellyer						60	
			***	***	***	00	
No. 44. A Transistor		Audio	Oscilla	ator (Pa	rt 2)		
By A. Bartlett Still						63	
Readers' Problems		***				65	
Part 2. Constructions By A. W. Wayne	Tape al De	Pre-An	plifier		***	66	
Sound and Cine Placing Sound Effects By Richard Golds			***	***		71	
Details of New Produc	cts	***	***			75	
Equipment Reviewed		***			***	77	
Building Round The H. Postscript By A. G. Watling						83	
Classified Advertiseme			4.00			84	
						7.75	
Advertisers' Index	***		***	***		86	

professional equipment is not used, then there is no guarantee at all that the CCIR standard has been achieved, despite the fact that the box and the sales literature says so.

At the moment—so we hear, and so we think we discovered quite by accident—tapes are now being recorded in Europe ($7\frac{1}{2}$ i/s tapes, that is) to a new standard which has been talked about for some time. The idea behind the proposed change was to build replay circuitry into tape recorders which would produce almost identical results from American (NARTB) and European (CCIR) recorded tape records. It is a good idea. As those who have played American tapes will know, they sound appreciably "brighter" than English tapes when played on English equipment. Similarly, American users would find English tapes "duller" in sound, in comparison with US tapes, when played on their recorders. The "loss" in either direction, by choosing a middle road characteristic, would not be detectable by normal ears, but the gain in uniformity would be considerable. Fair enough, but why not have a standard and stick to it?

Standards are important in any form of manufacture. The world of audio demands very precise standards. If even minimum standards were fixed for tape recorders—mechanical and electronic—standards to which everyone could at least begin to work, something progressive would surely result. It is not our job to lay down the law. Let the manufacturers get together with the proper Body and sort things out. But, for the sake of two examples, would it be a bad thing to state a maximum temperature that a recorder should reach, lid open, after so many minutes? Would it not be a good thing to know that brakes should stop tape within so many inches?

SUBSCRIPTION RATES

The subscription rate to *The Tape Recorder* is 27/6 per annum (U.S.A. \$4.00) from The Tape Recorder, 99 Mortimer Street, London, W.1. Subscription + Index, 30/(U.S.A. \$4.25). The same rates apply to *Hi-Fi News*.