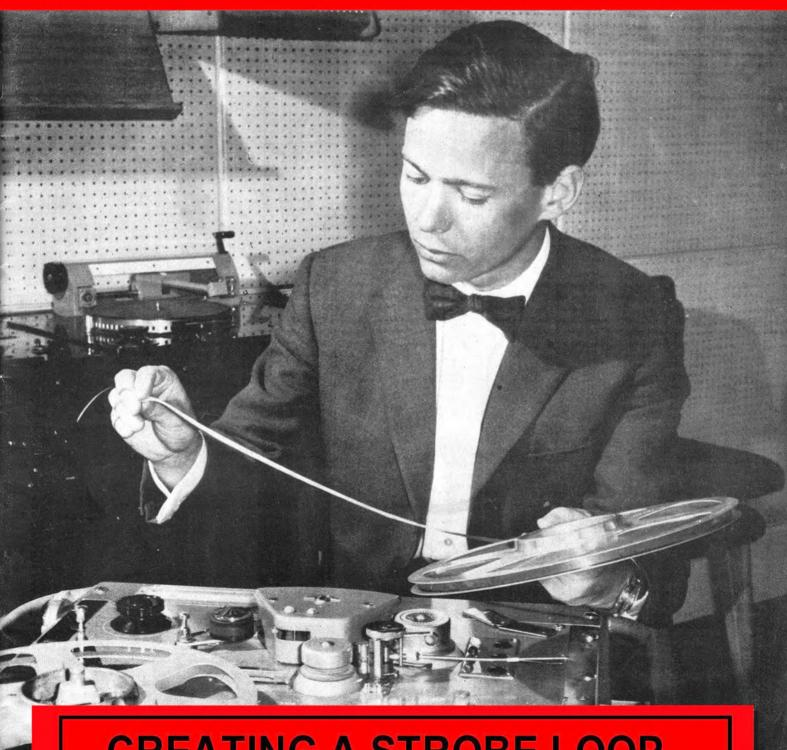
"SOUND AND CINE"

tape recorder

FEBRUARY 1964

Vol. 6 No. 1

Price 2/-



CREATING A STROBE LOOP





PHILIPS TAPE

GREEN for standard RED for longplay BLUE for doubleplay GREY for tripleplay



Capture a sound on Philips Tape and it's yours for ever—yours to play back and enjoy whenever you like. Available in all current reel sizes of standard, longplay, doubleplay and tripleplay, Philips Tape gives you all these advantages: great sensitivity, wide frequency range, low noise level, high resistance to stretching on breakage, powerful adhesion of the magnetic coating. And of course, they're colour-packed for easy identification. Whatever tape recorder you own, get the best out of it—with Philips Tape.

FINE PRODUCTS FROM PHILIPS—THE FRIEND OF THE FAMILY

PHILIPS ELECTRICAL LTD., ELECTRO-ACOUSTICS DIVISION, CENTURY HOUSE, SHAFTESBURY AVENUE, LONDON WC2

can build any

of our models

-and save money

TO ALL MUSIC LOVERS AND HI-FI ENTHUSIASTS



TA-IS

No electronic or soldering experience is necessary to build any Heathkit model: our simple, well illustrated manual guides you step by step. A FREE CATALOGUE of the full range, and detailed specifications of any item, will be gladly sent without obligation on your part, on request.



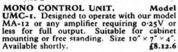
TAPE AMPLIFIER UNITS
Models TA-IM and TA-IS
The monophonic version (TA-IM) can be
modified to the stereo version (TA-IS) by
modification kit (TA-IC). Special features
include the provision of a bias level control
easy-to-read thermometer-type recording
level indicators; large printed circuit
boards. Both models
presentation.
TA-IM £19.2.6
TA-IS £24.10.0
TA-IC £6.15.0



TRUVOX D83/2 AND D83/4 High-quality stereo tape decks. D83/2, 2-track for highest fidelity £31.10.0 With TA-IM £47.2.6 With TA-IM £47.2.6 With TA-IM £45.5.0 With TA-IS £50.9.6

"COTSWOLD" MFS SPEAKER SYSTEM

A minimum floor space model. Size 36in. high \times 16 $\frac{1}{2}$ in. wide \times 14 $\frac{1}{2}$ in. deep with performance similar to the standard model. Specially designed for small rooms.





NEW! "OXFORD" TRANSISTOR RADIO Model UXR-2. Luxury solid leather case, full long and medium wave coverage. Printed circuit facilitates assembly. 7" × 4" high-flux speaker. Send for full details. £14.18.0 incl. P.1.

POWER AMPLIFIER 12-WATT Model MA-12. 0-1% THD at 10W. Wide frequency range. Ideal for use with USC-1 and UMC-1. £11.9.6



CHOOSE FROM — EVEN A NOVICE CAN BUILD ANY KIT-SET OVER 50 MODELS TO



STEREO CONTROL UNIT Model
USC.r
Push-button selection, accurately matched ganged controls to ± 1dB. Negative feedback, rumble and variable low-pass filters.
Printed circuit boards. Accepts inputs from most tape heads and any stereo or mono pick-up.

ALTO PECORD

GARRARD AUTO/RECORD
PLAYER Model AT-6. 4-speed stereo
and mono unit, manual or automatic record
selection, Ronette 105 cartridge f13.12.1
With Decca Deram cartridge f14.6.1

NEW! GUITAR/PA AMPLIFIER Model PA-1 50 W. rms output, 4 inputs for guitars, mic; record player; 2 heavy duty loud-speakers, vol. indicator, variable tremolo; Available soon, Send for details now. £54 15s. 0d.



MALVERN

HI-FI EQUIPMENT CABINETS

HI-FI EQUIPMENT CABINETS
A range of over a dozen equipment cabinets is now available to meet the differing needs of enthusiasts. Designed for maximum operating convenience or for where room space is an over-riding consideration, this range includes kits, ready assembled cabinets or assembled and fully finished cabinets, and has at least one model to meet your requirements. Why not send for full details?

Prices from £6.19.6—£29.8.0

HI FI MONO AMPLIFIER. Model MA-5. A general purpose 5 w. amplifier with inputs for Gram., Radio. Presentation similar to S-33. £10.19.6 HI-FI FM TUNER, Model FM-4U For your convenience, this model is available in two units sold separately: Tuning Unit (FMT-4U-f2.15.0 including P.T.) with 10.7 Mc.s 1.F. output, and Amplifier Unit (FMA-4U-f12.6.0). Built-in power supply; 7 valves.



AM/FM TUNER. Model AFM-1.

This model is available in two units sold separately. Tuning heart (AFM-TI £4.13.6 incl.



P.T.) IF Amplifier (AFM-AI £20.13.0) range 88-108 Mc;s (FM) 16-50, 200-550, 900-2000 (AM). Printed circuit hoard. Total price £25.6.6

HI-FI STEREO 6-WATT AMPLIFIER

Model S-33. Attractively styled. Printed circuit construction. 0-3%, distortion at 2½ W/chal. 20 dB N.F.B.; sensitivity 200 mV. U/L output, ganged controls.

DE LUXE STEREO AMPLIFIER Model S-33 H. De luxe version of S-33 with many refinements. Ideal for use with Decca Deram pick-up. £15.17.6

WE GUARANTEE PERFORMANCE TO OUR PUBLISHED SPECIFICATIONS



AUDIO SIGNAL GENERATOR Model AG-9U. Delivers up to 10 volts pure sine-wave (less than 0·1 % distortion, 20 c/s to 20 kc/s). Decade switch-selected

frequencies from 10 to 100,000 c.s. Internal 600 Ohm N/I load, or external

AUDIO SINE SQUARE WAVE GENERATOR AO-IU. Covers 20 c/s—150 kc/s in four ranges. Choice of sine or square waves, the latter up to 50 kc/s.

SUGDEN MOTOR UNIT "CON-NOISSEUR CRAFTSMEN". Heavy duty motor operating at 331 and 45 r.p.m. Very heavy 12 in. turn-table. Virtually no rumble.



TRANSISTORISED TELEPHONE AMPLIFIER, Model TTA-I. Provides instant group listening and conversation. Freely portable for use with any telephone; hands-free operation; automatic switch; 9v battery operated; compact and elegant cabinet. £7.9.6

HI-FI STEREO 18 WATT AMPLIFIER Model S-99. Within its power rating, this is the finest stereo amplifier available, regardless of price. Printed circuit board construction; ganged controls. U/L push-pull output. o-2% distn. at 9 W chal. £27.19.6

TRANSISTOR INTERCOM, Models XI-IU AND XIR-IU. Designed for use in the business office or the home, the Master unit (XI-IU) can operate up to five Remote units (XIR-IU) which give instant service without warming-up delay. "Private" switch. 9 volt battery operated. Supplied with assembled sapele-mahogany cabinets XIR-IU £4.7.6. XI-IU £10.19.6



speakers and balance control in its ducted port reflex cabinet. It is equally suitable for stereo or mono in average room. (Legs 14/6.) Less legs, £10.17.6

HI-FI SPEAKER SYSTEM Model SSU-I. This kit is easily as-sembled. It contains two



A WHOLE RANGE OF PACKAGED DEALS (INCLUDING "CONNOIS-SEUR CRAFTSMAN" TURNTABLE and DECCA fiss PICK-UP) NOW AVAILABLE TO SAVE YOU FUR-THER MONEY.

ALL MODELS ARE ALSO AVAILABLE ASSEMBLED—PRICES ON REQUEST All prices include free delivery in U.K. Deferred terms available on orders over £10

JUST POST THIS COUPON FOR FURTHER INFORMATION	N
Without obligation please send me TIC	
FREE BRITISH HEATHKIT CATALOGUE HER FULL DETAILS OF MODEL(S) Kindly write below in BLOCK CAPITALS	E
NAME	
ADDRESS	T 10

A WIDE RANGE OF OVER 250 AMERICAN HEATHKIT MODELS AVAILABLE Under our international mail order scheme. Send for Fully Illustrated Catalogue for the nominal charge of 1/- including postage.

DAYSTROM LTD. DEPT. H.10
GLOUCESTER, ENGLAND

A member of the Daystrom Group, manufacturers of


THE LARGEST-SELLING ELECTRONIC KITS IN THE WORLD

'COTSWOLD" SPEAKER SYSTEM

This is an acoustically designed enclosure 26in. × 23in. 14in. housing a 12in. bass speaker with 2in. speech coil, elliptical middle speaker, and a pressure unit to cover the full frequency range of 30-20,000 c/s. Capable of doing justice to the finest programme source. Delivered complete with speakers, cross-over unit, level control, Tygan grille cloth, etc. Either Model £23.4.0

MFS MONO CONTROL UNIT.

UMC-I



FORTE!


Forte. Allegro. Legato. Pianissimo. However the music is to be played, it will be played well, and recorded that way, too—on "SCOTCH" Magnetic Tape. Good music deserves the best tape.

"SCOTCH" Magnetic Tape is made, in the most modern tape plant in Europe, in clinical conditions where dust and dirt are banished from the production areas. Purity of product is strictly maintained right through to final packaging.

And now, you pay an average 10% less for "SCOTCH" Magnetic Tape than you did a few months ago—all adding up to the most inexpensive high quality tape on the market.

Colour-coded, too! The new "SCOTCH" colour coding makes for easy recognition: Standard Play—black; Long Play—green; Double Play—blue. Now you can spot the tape you want across a crowded shop.





THE TAPE WITH THE OSCAR-WINNING RECORDING QUALITY

Zonatape is available in four grades and four spool sizes. Each is colour coded as follows:

Clear Spool: Diacetate Standard Play.
Red Spool: PVC Standard Play.
Green Spool: Polyester Extra Play.
Blue Spool: Polyester Double Play.

A full range of Zonatape recording accessories includes, printed leader and timing tapes supplied in 5 colours, splicing tapes and metal stop foil.

These professional quality tapes are obtainable from good class dealers but in case of difficulty send to us for name and address of nearest Zonatape stockist.



ZONAL FILM (MAGNETIC COATINGS) LTD, ZONAL HOUSE, WESTFIELDS RD, W.3. ACORN 6841.



WORLD OF TAPE

Ampex Mobile Video Recording Unit

A COMPLETELY self-contained mobile video recording unit, the Ampex Minicruiser, has been placed on the market by the Ampex Corporation. The heart of the compact vehicle is an Ampex VR 660 weighing 97 lbs. Designed around a Studebaker Wagonaire, the Minicruiser is equipped with a sliding roof, enabling the cameraman to shoot directly from the vehicle. A swivelling operator's chair with elevation adjustment is attached to the camera mount allowing 360 degrees panning. Sufficient deck space is allowed for the cameraman to work in a standing position with the camera protruding through the roof opening. Both camera and recorder can be removed for use in other locations, up to 200 ft. from the Minicruiser.

A self-contained power supply gives complete freedom of movement although provision is made for operation from normal domestic

supply.

The first mobile video recording unit, the *Videotape Cruiser*, was developed by Ampex in 1959. It incorporated a flexible bus chassis, an Ampex *VR* 1000 video recorder, and associated camera and power equipment.

TAPE recorders turn up in many odd places and it was with no great surprised that we learnt of the use to which a Philips EL3586 was being put by the South West Electricity Board. With 7,000 miles of high-voltage overhead cable, every inch of which has to be inspected at least once every year, the task would prove almost impossible had it not been for some original thinking on the part of certain senior engineers. The recorder is used in conjunction with a new Augusta-Bell helicopter, purchased by the Board last October. An observer examines and tapes a report on the condition of each section of cable, frequently fixing his position by describing landmarks and intersections.

On returning to the control centre, the information is transcribed from the recorder to a large-scale plan of the area under examination.

The only difficulty so far experienced has been the high backgroundnoise level of the helicopter. This has been overcome to a degree by using microphones less sensitive than were supplied with the Philips. Vibration has been further reduced by mounting the microphones, which are worn by both pilot and observer, to the neck, where they pick up the throat-vibrations.





TAPE takes to the road in cartridges in the U.S.A. The Wayfarer Car-Stereo, distributed by a division of Telescript in Los Angeles, uses endless-loop cartridges, similar to the original Fidelipac development, to provide the equivalent of up to four LP discs on one cartridge.

Two 4-track heads are switched to select either pair of four tracks. These feed transistorised replay electronics capable of delivering 3W per channel to left and right speakers, which in turn can be installed very quickly in any convenient and suitable locations. The playback unit is fitted, with minimum connections, underneath the car dashpanel, and is completely self-contained (apart from the speakers). It is styled to match the interior of the average American car, but can be



rapidly removed for use in the home. Several accessories are now being developed that will allow the machine to be used under a wide variety of circumstances; it has already been successfully used in boats and light aircraft.

Retail prices are given as about £18 for the reproducer and £2 10s. for a cartridge. No plans have been considered for marketing this unit in Britain or elsewhere outside North America.

GOMPLETE "SLEEPOMATIC" UNIT FOR ONLY £20

Comprising transistorised tape machine, auto time-switch, microphone, batteries, and under-pillow speaker.

INTERESTING FREE BOOKLET

and details of our range of tapes, discs, and equipment gladly sent on receipt of postcard.

(We are the pioneers of Automated Sleep-learning in Gt. Britain.)

EDUCATIONAL RECORDINGS LIMITED (Dept. TR) 21 Bishops Close, Church Lane, London, E.17.

Professional Performance



Head De-magnetiser

De-magnetises tape heads quickly and simply. Also for pin-point erasing on striped film and tape recordings removes local unwanted noises without detriment. Has nylon-cushioned twin probes with a concentrated demagnetising field in the 1/8" gap between the arms. Pistol grip. A.C. mains. Professionally designed for professional recording engineers. £2.10.0.



Tape Eraser

Erases both sides of a 7" tape reel in 30 seconds and positively removes even the very low frequency portions of a recording. Use the WAL Tape Eraser, the only way to ensure an absolutely clean tape—quicker and better. Mains operated. Also erases sound from 16 mm, film, 10" aluminium reels. Professionally designed for professional recording engineers.



Pre-amplifiers

WAL pre-amps are made for every purpose. Fully transistorised, batteryoperated, give high gain, completely hum-free. Laboratory built and fully tested. Professionally designed for professional recording engineers. Ask for details of WAL-GAIN Mono £5.10.0. STEREO WAL-GAIN £7:10.0. and the superb WAL HI-GAIN with built-in switched equalisation for monitoring, dubbing etc. etc. £7.16.0.

Free leaflets available on these professional aids to perfection . . . please write: ELSTONE ELECTRONICS LIMITED Edward Street, Templar Street, Leeds 2.

SPECIAL OFFER!!

AKAI M69

PROFESSIONAL TAPE RECORDER

Our large purchasing power has enabled us to obtain a quantity of the fabulous Akai-M69 Tape Recorder and offer them to you at an unbelievably low price. Renowned throughout the world as one of the finest tape recorders available, the M69 is sought everywhere by discriminating purchasers.

Normally priced well beyond the means of the average enthusiast, we are able to present you with this unique opportunity of obtaining one of these fabulous recorders at only 59 guineas complete with Tape, Spool, Instruction Book, and including superb ultra sensitive moving coil dynamic microphone. Look at the wonderful specification and we know you will be convinced that this is indeed the buy of 1964.

Don't miss this wonderful opportunity as we shall be unable to repeat this offer. Available to personal callers only.



TECHNICAL SPECIFICATION

CITY & ESSEX

OUR FRICE 59 GNS.

(INC. SUPERB DYNAMIC MICROPHONE) Total weight-28 lbs.

2 speeds, $3\frac{3}{4}$ " and $7\frac{1}{2}$ " p.sec. Freq. resp. 30–15,000 c.p.s. 6 watts undistorted output. Superb Twin Cone Speaker. Ultra sensitive V.U. Meter. Vertical & Horizontal operation. Direct from head output socket. 4-pole Induction Motor. Total weight—28 lbs.

TAPE

Note: OUR CITY SHOP OPEN MON.-FRI. 9 a.m.-6 p.m. CLOSED SAT., OPEN SUN. 9.30 a.m.-2 p.m.

RECORDER CENTRES

228 BISHOPSGATE, E.C.2 (OPPOSITE LIVERPOOL ST. STATION)
2 MARYLAND STATION (ADJ. STATION) STRATFORD, E.I5
205 HIGH ST. NORTH (OPPOSITE E. HAM STATION) E.6

GRA 6543

our readers write

... about mobile hi-fi

From: W. R. Sears, Room 44, Cambridge Hotel, Scarborough, Yorkshire.

Dear Sir, I recently brought a new dimension into music listening by installing a \(\frac{1}{4}\)-track stereo tape playback unit in my car, a 1962 Chevrolet Corvette. It is suspended underneath the dash panel and operates on 12V. There are four speakers in the car situated in the front and rear, left and right. A double-pole switch allows the speakers to accept inputs either from the tape playback unit, or from the car radio.

The tapes are pre-recorded on cartridges which are on a single reel and enclosed in a clear plastic case. They are in the form of an endless loop, unwinding from the centre, passing the tape heads, and rewinding on the outside of the spool. All four channels are recorded with the tape moving in the same direction; the tape heads can be moved vertically to scan either pair of tracks.

To operate, the tape cartridge is inserted between guide arms on top of the playback unit. A single lever is moved which brings a rubber idler wheel up through a hole in the bottom of the cartridge where it engages the tape to press firmly against the capstan drive. This action also locks the cartridge in position and releases a spring-rachet on the teethed outside circumference of the tape reel. It also supplies power to the amplifiers and capstan drive motor.

The unit was built by *Muntz* of California who also supply a large selection of pre-recorded cartridges, totalling some 4,000 items.

The cartridges are available in three sizes, giving a playing time of 30 minutes, one hour, and two hours duration.

The frequency response is in the order of 50 c/s to 10 Kc/s, at least twice the range of the car radio. The stereo effect is simply amazing, and the ability to select my own musical programme has rendered the car radio obsolete as I only use it to get the news.

By ordering cartridges direct from the manufacturer I can record my own tapes, a considerable saving in the cost of pre-recorded ones. This technique, of course, will only permit ½-track recording, since on the mains machine the direction of the tape must be reversed to record on the remaining two tracks. Any questions?

Yours faithfully.

... about tape records

From: Michael Moore, 58 Ashton Gardens, Chadwell Heath, Romford, Essex.

Dear Sir, Your news item describing the Revere tape-player ("The World of Tape", January) is significant of the slow downward evolution that may eventually turn the tape recorder into nothing more than a glorified, and simplified, competitor to the gramophone.

In all aspects of life, so we are told, history repeats itself. Edison's original phonograph provided the owner with facilities for making his own recordings. Then someone came along with the idea of selling what amounted to pre-recorded cylinders. In a short time phonographs were being manufactured without the facility to record. With the advent of discs the hobby of recording (if it ever was a hobby in those days), fell completely by the wayside.

Similarly, when the tape recorder came within financial reach of the general public the hobby of amateur recording bloomed, causing clubs to spring up all over the country. Recording enthusiasts were responsible for many original developments in the audio field, until the day, only a few years ago, when the first tape records began to appear on sale in this country. At first they seemed doomed to failure; recording enthusiasts argued then, as I am maintaining now, that this was an unforgiveable trespass into the world of tape, with the result that very few people bought them. However in the last twelve months the tape record has come into its own. The majority of those who were once recording enthusiasts are now little more than music-lovers, passively spending their time listening to, rather than creatively recording on, their machines.

Slowly tape-playback machines are appearing, which, like the late phonograph, are not equipped with facilities to record. What is wrong with the tape-clubs of today? Surely they should be the centres of amateur recording activities. Quite the contrary, they are choked by committee meetings, presidents, secretaries, seaside-outings, chairmen, everything, it seems, except tape-recordists.

Surely I am not alone in my opinions; do none of your other readers want to see the art of amateur sound-recording develop into the absorbing activity it once was?

Yours faithfully.

... about ditto

From: M. G. Duncan, 2 King Edward Avenue, Aylesbury, Bucks. Dear Sir, An article on stereo tape records by Rafe Seabrook, in the December issue, has finally prompted me to write to you. Let me say, initially, that I agree with everything Mr. Seabrook says, even to the extent of listening in bed via headphones, and my only comment is that any movement of the head causes the apparent movement of the orchestra. Thus, to take an extreme case, listening in bed with one's head upside-down creates the effect of an orchestra playing upside-down

The subject of availability of tapes should also be mentioned. While I do not dispute that there are 222 stereo tapes available in this country, I have found most of them to be sub-standard (assuming the standard to be stereo disc), and come out very poorly either through speakers or headphones. The American scene is, as you say, very different, judging by the few examples available over here, all of which are excellent.

For my personal listening, I should say that the only tapes made in England which are as good as, or better than these are the EMI and WRC 7v i/s stereo tape records, and these are, without exception, the best I have heard from anywhere. All other English issues suffer from one or more of a variety of faults which make listening something of a bind for me, in view of this, I wonder when these two concerns are going to restart their issues; we have had none from EMI since 1958 (apart from Fidelio), and WRC have issued none for over a year. I cannot emphasise too strongly how superior these tapes are to any other form of recordings I have ever heard, and how much I, and many others, would like to see more of them.

Yours faithfully.

... about a solo quartet

From: R. S. Finlayson, 64 Downlands Road, Purley, Surrey.

Dear Sir, It is comparatively easy to sing a duet with oneself, given moderate vocal ability and a tape recorder. Given two tape recorders this achievement can be taken one stage further to record a single voice in three parts. My fourteen year old daughter has done this. She first sang and recorded the soprano, or melody, with piano accompaniment (tape t). This recording was played back and re-recorded through the high-level input of a second recorder while, at the same time, recording through the low-level input, she sang the second or alto part. Tape 2 thus carried two parts. This tape was similarly re-recorded on tape 3 while the tenor part was added through the low-level input. Tape 3 thus carried three parts.

Unfortunately the pass part was beyond her range.

It should be possible to add the fourth part, on the principle that doubling the speed of the tape halves the frequencies and so lowers the pitch of the recording by one octave. Unfortunately I only have single-speed machines, and I would be interested to know if any readers have tried this.

If tape 3 is played back at double the recorded speed and rerecorded at the same double speed on to tape 4, the bass part could be sung one octave higher than the proper pitch. The pitch and tempo would revert to normal when reproduced at the original speed.

Yours faithfully.

■ We invite readers to write in and comment on any subject raised in these letters but point out that the views expressed do not necessarily reflect editorial opinion.



How to get great sound effects with Emitape

If you finger-walk a couple of thimbles over a pad of cotton wool, your recorder will pick it up as footsteps in the snow. If you play quite ordinary sounds backwards you can emulate the eerie twitterings of creatures from outer space.

Sound effects add a new interest to recording.

FREE EMITAPE LEAFLETS Emitape have written a new leaflet called 'Emitape

for Sound Effects'. It is packed with practical examples of how to produce the right sound at the right moment. It is free, and you can get it by simply filling in the coupon on the right.

While you are at it, ask for another new Emitape leaflet 'Emitape Jointing'. This tells you not only how to splice without tears but shows how intelligent jointing can actually improve a tape programme.

E.M.I. TAPE LIMITED, HAYES, MIDDLESEX

	'Emitape for Sound Effects'.
	'Emitape Jointing'.
NAME(Block lett	ers please)
ADDRES	8

REVERE TAPE PLAYER

REPORT ON A NEW TAPE CARTRIDGE RECORDER

By J. W. Berridge

READERS of American audio and technical periodicals will no doubt know that the Revere Camera Company, a subsidiary of the giant 3M Corporation of St. Paul, Minnesota, introduced a radically different tape cartridge recorder in April of last year. They did so quietly and with very little fanfare. Many writers and engineers were quick to point out that an apparently similar machine was shown as a prototype by CBS Laboratories back in the early months of 1960. Now that some months have passed however, it has become obvious that there are some very essential differences between that early prototype and the present Revere/3M machine.

The possibility that tape in cartridges could offer all the advantages of long-play discs on record-changers, plus better quality and the ability to record, has intrigued many for some time, but up to now no one has introduced either cartridge or machinery which would compete with such record-changers, not even RCA or Garrard.

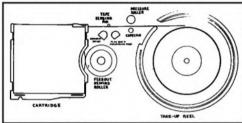


Fig. 1. This shows the Revere mechanism just before it snaps into action.

A stiff tape leader moves across and is gripped by the flanges of the take-up reel, then things proceed as in fig. 2.

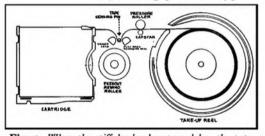


Fig. 2. When the stiff leader has passed by, the tape sensing pin drops down to engage the tape with the heads; the feedout drive roller is disengaged and the pressure roller and capstan come together.

After a relatively short while, the Revere/3M equipment began to be reviewed with great enthusiasm by most technical magazines associated in any way with tape recording. Without exception, every test report showed that the machine, running at I_8^2 i/s produced the equivalent of semi-professional results from a repeatable cartridge—a feat which may perhaps prove to equal the advent of the micro-groove long-play disc. The initial library of some 20 or so cartridge records was mostly from the Columbia files (interestingly enough, many were brand-new releases). Since then the library has been increased, the advertising and sales campaign has been stepped up to the point of full-page spreads in such magazines as Life, and enough machinery is being produced to ensure that there is no particular problem about getting a demonstration.

As for the restrained and startlingly un-American approach to the machine's introduction, this reporter can make two conjectures. Either the company acknowledged possible failure of the basic idea, and wanted to be able to back out without too much loss if necessary, or they were sensibly biding their time until a good selection of cartridge records was built up so that the market would expand on its own merits without too heavy promotion. Whichever it was, it is beginning to seem likely that a thoroughly practical tape cartridge may be stealing on to to the scene with none of the fanfare that was expected. In correspondence, a spokesman for the 3M Corporation was emphatic that no plans are being made to market either cartridges or recorder in Britain or Europe, and that if and when machinery of this type does appear there, it will have undergone a long period of refinement.



As shown in figs. I and 2, actual transport of the tape during operation is almost conventional reel-to-reel, with capstan and take-up reel (hub) as normal. Under these conditions both play and fast forward modes are possible. The major difference lies in threading the tape past the appropriate heads and the capstan on to the take-up hub. This is accomplished by rim-driving the spool of tape through a slot in the side of the cartridge. A stiff springy leader attached to the free end of the tape is pushed out through a small slot in the corner of the cartridge (which is moulded inside to guide the leader to this opening), and is then pushed further until it is gripped at its edges by spring-loaded flanges on the take-up hub. Its own stiffness (and suitable guides of course) keep it in the required path. Once enough leader has been pushed out (the same amount every time is a good enough indication), the machine converts to normal tape operation, as in fig. 2. Pushing the appropriate control button will also run it in fast forward mode when required.

Rewind is accomplished automatically, in that the tape is permanently attached to the spindle of the cartridge. At the end of a "play", this causes back tension which pulls the tape taut, tending to straighten out its path past the heads and throwing back the tape sensing pin. This same pin, incidentally, also serves to wrap the tape around the face of the two heads (in the record/playback mode) for optimum tape/head contact.

From then on, the sequence is as follows: The pressure roller drops back from the capstan and the feedout-rewind roller again rimdrives the tape, this time in the opposite direction, to rewind the tape. Because of the stiff-leader threading system, no accurate stop is required for the rewind operation.

Once the tape is fully rewound, four pins are pushed out from the sides of the cartridge well, between the cartridge in the "play" position and the one immediately above it. A tray on which the played cartridge has been resting then tilts, causing the cartridge to slide to the other end of the tray. The tray then returns to the horizontal. The four pins supporting the stack of cartridges to be played are retracted. This causes the stack to drop and brings the bottom one into position for playing. At this juncture, the feed-play-rewind cycle starts again with the new cartridge.

Meanwhile, as the tray comes back up, it pushes the reject cartridge past four spring-loaded pawls set in the sides of the reject half of the cartridge well. When the tray tilts again, the already-rejected cartridge stays up on these one-way pawls while a newly rejected cartridge slides underneath. The tray just keeps building up a stack of rejects from underneath with the bottom one always resting on the pawls.

Ingeniously Designed Cartridge

The whole simplicity of the idea lies in designing a cartridge such that rim-driving the tape will push out a stiff leader, and also moulding the outside of the cartridges so that the four supporting pins can be slipped between two cartridges to support all but the bottom one of a stack. Added convenience features are also included as part of the cartridge design. Other advances include a radically improved tape only $\frac{1}{2}$ in. wide, a vastly improved record/playback head and some unconventional thinking. The tape and head combination produces optimum quality at a speed of $\frac{1}{3}$ i/s while the narrow tape width and slow speed combine to produce a small cartridge with a fast rewind time. The one serious problem not yet solved by Revere/3M is how to get enough information about the contents of the tape records on to the outside of the cartridge. It's too small!!

As yet, no details have been made available concerning the radical nature of either the tape itself or of the record-playback head.

By J. A. Hamilton

THE WHY AND HOW OF

A MUSICAL friend asked for a copy of one of my recordings. Having bought a second tape recorder for this very purpose, I was delighted to be asked, and soon despatched what I regarded as a fairy copy. It was disconcerting to receive it back by return of post with the message: "Please re-copy in proper key. This is *sharp* by a minor third."

My machines are both two-track Reflectographs, Models A and RR101 respectively; my friend's is a four-track Stella. Obviously I had to rebut the criticism, but I felt that the fellow had a nerve to make it. A minor third is the interval between me and soh and the frequency ratio is 6:5. It was therefore alleged that my copy was 20% (or three semitones) different in speed from the original. My friend's musical sensibilities and my pride in my recorders were equally affronted.

Both were Sharp

I put the offending copy on one machine and the original tape on the other, and could hear no difference. To clinch the matter I tried the keynote on the piano and was put out to find that both recordings were sharp by a vague amount exceeding a whole tone. Apostraphising piano tuners, I sat down to think it out and to re-listen to the copy. Apart from this keynote query it still seemed good to me. At the end, half an hour later, I idly rechecked the keynote. To my horror the whole orchestra had drifted down more than a semitone and slipped into one of the cracks. Keeping in tune seems to me to be the most elementary musical requirement; and I was faced with the unpalatable conclusion that my friend's instrument was by this definition more musical than either of mine. Credulity was overstrained. Complacency was shattered. Something was wrong!

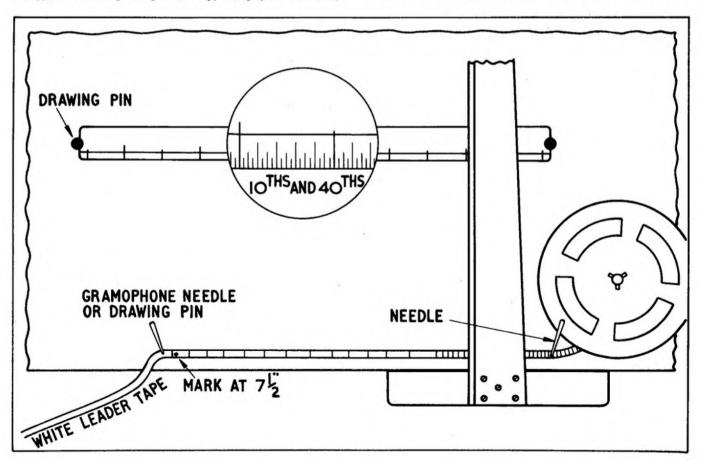
It was clear that my machines were out of step. I soon found that the approximate tuning of original and copy on replay had been luck, and was due to cancellation of errors. Transposing the spools gave an appalling disparity of keynote. I tried measuring the amount of tape passing in a few seconds, and was immediately impressed by its vast amount. The transport mechanisms of my two machines are very different, so that starting and stopping could not be included in the observations. A patch of Jointing Tape was attached where it could be seen after the motors had gained speed, and I attempted to measure the tape spooled from that mark in a few seconds. The difficulties were:

1. Co-ordination of observations on two unlike mechanisms; 2. Watching simultaneously the second-hand on my watch and the moving tape;
3. Measuring the tape.

Operation I introduced as many errors as there were trials. 2 convinced me that I would soon have a divergent squint. As for 3, my particular inch-tape never agreed on re-check with its previous findings. Even pursuing great lengths of slippery tape across the hard floor soon made me wonder if I was catching housemaids' knee. After an After an exhausting afternoon I decided that only a statistician could compute a result from my figures. At this juncture Mr. G. A. Cloud very kindly wrote his article "Construct a Stroboscope Disc" (The Tape Recorder, May 1963).

Where to put it

The practical location for a Stroboscopic Disc was the top of the pinch wheel, and the question was, how many divisions had to be marked on the circumference. Its length was πd . I was immediately in trouble. I could not make up my mind what effect compression of the rubber by my unusually narrow capstan had on the effective circumference. Did compression really reduced the diameter or did the capstan, while visibly sinking in the wheel, ride on rubber of length equivalent to the undistorted circumference? I inclined to the latter view, but shelved the problem because the pinch wheel of one of my



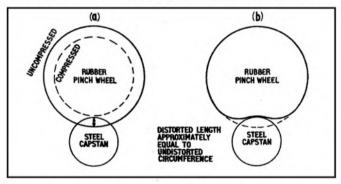
A STROBOSCOPIC TAPE

machines was so inaccessible and small that I judged my draughtsmanship unequal to the task. Consequently I gave up pretending to do things mathematically and decided that since in this case ignorance was not bliss, arithmetic (which I have always disliked) would have to serve. I wanted a length of tape with stroboscopic markings which I could apply to either machine at any time. A loop would not suit because I wanted to test not only the capstan motors, but also any drag or acceleration of the spooling motors. The solution seemed to be to mark the centre of a considerable length of white leader tape, thus allowing concentration of attention on a minimum length, without the need to worry about starting and stopping.

Strobe Requirements

One flash per half cycle of 50-cycle Mains, means 100 flashes per second. For a steady image, each flash must show both black and white in the same relative positions. My speeds were $7\frac{1}{2}$ and $3\frac{3}{4}$ inches per second. Taking the latter or more exacting requirement gives 100 flashes on $3\frac{3}{4}$ inches and the width of either black or white markings is therefore $3\frac{3}{4}$ ins. \div 200, or 3 ins. \div 160. A glance at a ruler shows this to be a highly inconvenient fraction to mark, far less to shade. Ordinary ink blots on lead tape, so a ball-point pen was preferred. This involves an uncertain distance between the ruler-edge and the mark made by the pen.

By this time I was sure that if I thought the matter out carefully I would again find excellent reasons for its impracticability: so I hastily persuaded myself that if I could make narrow lines in some of the right places and no lines in the wrong places, persistence of vision would have a double effect. First, it would broaden my lines to a uniform degree, eliminating the need for shading; and, second, it would fill in anything I was unable to draw, provided that the background was white. Experiment justified this view. I therefore decided that it would not be hard to mark intervals at three-fortieths of an inch.




A ruler marked in fortieths of an inch was fastened to a drawing-board, parallel with the edge and a few inches from it. White leader tape, to take the strobe marking, was pinned nearer the edge. A T-square over all completed the preparations. It happened that my T-square was opaque and the markings on the ruler were so monotonous that I began to forget what the next position should look like. To avoid tiresome counting, a self-checking routine was devised as follows:

1. Mark off $7\frac{1}{2}$ ins.; 2. Divide into intervals of $\frac{1}{10}$ in each mark being three wide divisions on the ruler; 3. Subdivide each $\frac{3}{10}$ into four, each mark being three narrow divisions on the ruler.

In practice I marked the narrow divisions consecutively, and every fourth mark was of course found to be already there because of operation 2. This prevented error and eyestrain. The result was 100 marks per $7\frac{1}{2}$ ins. When this was finished I shifted the leader tape so that the last mark became the first of a new series—making due allowance for parallax between rule and mark. A marginal reference mark was also made, to indicate one second, and to facilitate any count-back to the beginning of the section. 4. Repeat for as many sections as are required.

The procedure is easily mastered in the first section and subsequent lengths are soon added. Minor errors do not matter—the grand imparti-



ality of the 50-cycle Mains obliterates them. A clear, well-spaced scale at either speed is given by the light of an Osglim Neon Night Light.

My early adventures were now explicable with the utmost ease. The stroboscopic markings ran steadily from right to left on the RRIOI. This is a variable-speed machine and a small adjustment on the control stabilised the image. It was only necessary to mark the new positions for each speed on the dial. This is controlled by a sort of windlass and I suspect that the fastening of the line must have slipped.

Accepting that this error made a difference of over a tone, the sequence of events must have been: 1. An original recording was made on the machine which I have possessed for some years and which, unsuspected by me, was running slow. 2. In making a copy, no harm would have resulted if the same recorder had been used for replay. By chance the newer machine, running at normal speed, was used for replay, and a copy was made on the slow-running recorder; thus doubling the error and increasing it by more than another whole tone. 3. Replaying the copy on a normal machine therefore sounded sharp by three semitones. 4. The puzzling drop of a tone or more on playing the whole recording, was due to not following the instructions of the maker, who explains that before serious recording the motors must be warmed up for some minutes. On my original machine the three Garrard Motors are of similar design and seem to settle down almost at once. The tape however showed that on the Model A the heavy Papst capstan motor tends to run fast until it and the spooling Garrards settle down. About ten minutes is needed, in my case, after which synchronism is perfect.

A check with the BBC

As a cross-check I recorded the BBC Tuning Note, 440 c/s. The tape was cut in two, and each half was simultaneously played on the two recorders, which were deliberately thrown out of step. Recording had been at full strength. The result was massive beats which could be instantly tuned to the null point. This gave a most convincing verification of the stroboscopic synchronism.

Note: In comparing recorder speeds there is no fear of confusing beats with the ordinary standing waves set up by the tuning note. The latter, while impressive, are the merest ripples compared with the beats produced by the above experiment. If the machines under test have no speed control, beats can immediately be heard should a finger be delicately placed on the tensioning spool. Alternatively, the stroboscopic tape can be made to show the gamut of variations down to the half speed. This manipulation must be done with the sensitive deliberation of a dishonest trader assisting a scale pan. The trick is rewarding.

GREAT NEW SOLNTY SOUND!



SONY TC. 500

TO THE SERIOUS AMATEUR COME THE LATEST, THE FINEST TECHNICAL ADVANCEMENTS IN STEREOPHONIC TAPE RECORDING AND PLAYBACK. THE SOUND IS SONY, THE VERSATILITY IS SONY, THE QUALITY IS SONY. THIS IS FOR THE CONNOISSEUR—THE SONY TC. 500

106 GNS with 2 Sony F87 Cardoid Dynamic microphones and all accessories.



Detailed specification of this tremendous Sony tape recorder freely available from the Sole U.K. distributors:

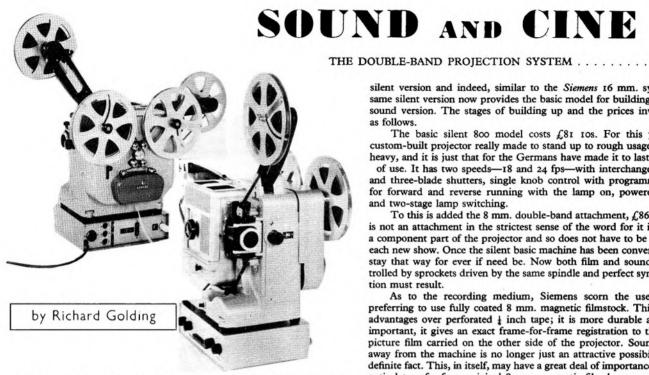


EXTRACTS FROM SPECIFICATION:

Full stereo facilities with independent recording and playback amplifiers, providing professional mixing facilities. Manual cueing, digital tape counter, instant stop, automatic tape lifter. Instantaneous selection of $7\frac{1}{2}/3\frac{3}{4}$ ips. Response — 30-18000 cps at $7\frac{1}{2}$ ips. Harmonic distortion — less than 2% at 3 db below rated output. Detachable speakers for stereo separation.

TELLUX LIMITED

High Fidelity Division GALLOWS CORNER, ROMFORD, ESSEX. Ingrebourne 43971



The Siemens 800 projector showing the double-band attachment side with sprocket and four film guides. The magnetic heads are contained in the lower housing which is hinged, allowing free access to the heads for marking up. Both picture and sound spools are fitted with easy-loading device.

HE petty complexities sometimes encountered by separate-tape enthusiasts in setting up projector, tape recorder and synchronising agent, be it strobe, disc, coupler or what-have-you, brought about what is perhaps the ultimate in separate-tape projection-"the double-band system"

This system, which is more popular in France and Germany than it is over here, consists of using the same motor to drive both film and tape (or fully coated magnetic filmstock) on the same machine. It is compact, extremely portable and synchronisation is assured at all times. For a number of years, however, the choice has been fairly small, being divided between the British Dominus and the French Sonoclub. The two machines are completely different in styling and application.

The Dominus

The Dominus, with which many readers will be fairly familiar, has the traditional tape recorder design with the projector added to the other side. It can of course be used as a tape recorder in its own right separately from the projector. It has the following main features: tape speeds of 3\frac{3}{4} and 7\frac{1}{2} i/s, projection speed 16 fps, superimpose control, forward and reverse running, fast rewind. Weight 33 lbs. Sprocketed capstans can be fitted for perforated tape. Through the past few years the Dominus has gained a good reputation as a mobile 8 mm. cinema and recording studio in backward countries, working with the Bayflex back-projection unit, but it doesn't seem to have caught on so much over here as a double-band projector. This is probably because many people thought it over-priced at £120, but even so it is still cheaper than most 8 mm. mag/stripe machines and the least expensive in the double-

The Sonoclub (available in G.B.) is of conventional projector design and the tape spools are carried at the rear of the machine. As with the Dominus, the tape recording mechanics can be used separately but with only the one speed of 7½ i/s. In spite of the single speed, the tape recording side is very versatile, including 3 heads for top and bottom track recording for music and effects and for mixing with a commentary on the centre track. Erasing of a previous recording is possible from 0-100%, permitting perfect superimposing. Facilities are provided for using perf. tape or fully coated 16 mm. filmstock. The price of the Sonoclub is £290 (with Xenon arc £380).

These two models are now augmented by the very fine Siemens projector. This machine had been available for a number of years in a

silent version and indeed, similar to the Siemens 16 mm. system, the same silent version now provides the basic model for building up to the sound version. The stages of building up and the prices involved are as follows

The basic silent 800 model costs £81 10s. For this you get a custom-built projector really made to stand up to rough usage-it looks heavy, and it is just that for the Germans have made it to last a lifetime of use. It has two speeds-18 and 24 fps-with interchangeable twoand three-blade shutters, single knob control with programme switch for forward and reverse running with the lamp on, powered rewind and two-stage lamp switching.

To this is added the 8 mm. double-band attachment, £86 10s. This is not an attachment in the strictest sense of the word for it is fitted as a component part of the projector and so does not have to be set up for each new show. Once the silent basic machine has been converted it can stay that way for ever if need be. Now both film and sound are controlled by sprockets driven by the same spindle and perfect synchronisation must result.

As to the recording medium, Siemens scorn the use of tape, preferring to use fully coated 8 mm. magnetic filmstock. This has two advantages over perforated 1 inch tape; it is more durable and, more important, it gives an exact frame-for-frame registration to the 8 mm. picture film carried on the other side of the projector. Sound editing away from the machine is no longer just an attractive possibility but a definite fact. This, in itself, may have a great deal of importance if 8 mm. optical transfer from original 8 mm. magnetic film becomes desirable.

With this stage, a tape recorder can now be connected to the attachment and used, quite normally, to dub sound on to the magnetic filmstock. The track-width of the perforated filmstock is 3 mm., the same as halftrack on tape, but almost four times the width of the soundtrack on 8 mm. mag/stripe.

At 18 fps the track will travel at 2.7 i/s; at 24 fps it will travel at 3.6 i/s. So the recording and reproduction potential at 24 fps is almost that of tape running at 33 i/s. This, as you know, can be exceedingly good nowadays and it is quite certain that when using a tape recorder of Ferrograph quality coupled to the Siemens 800 that this combination will result in results finer than are possible on the best 16 mm. optical machine.

The Siemens Amplifier

Although the system is complete with this addition of a tape recorder, Siemens have introduced their own amplifier. This normally fits under the projector, making one compact unit of the three parts; but it can be used apart from the other two stages if desired. It costs £71 10s. and contains the following main features:

Superimposing of additional effects, commentary or music at correct volume to a recording already made on the magnetic filmstock.

Mixer inputs for microphone and record player.

Built-in recording interlock to prevent accidental erasure.

Neon volume indicator.

Headset jack for monitoring recording level.

Jack for radio or additional amplifier.

Frequency response at 18 fps: 70-7,000 c/s. 24 fps: 70-9,000 c/s.

Flutter less than 0.5%.

The three units in what Siemens fondly describe as their "building block principle" cost together £239 10s. which is about £25 more than the dearest 8 mm. stripe projector. A carrying case, however, costs an extra £30, but I should imagine this to be an essential if any sort of mobile projection is planned, for the three units together weigh, I should think, about 40 lbs.

Using the Siemens

Now, just what is possible with this system? In the first place, it is obvious that recording to picture is a simple matter for as the picture comes up and, the cue mark flashes on the screen so can the related effect be laid in sync. As with magnetic stripe, if the picture is hit late with the commentary then it either has to be just left that way or rerecorded. With the Siemens, adjustment of track to picture can be effected from one frame to as many as you like by simply re-lacing the

(Continued on page 18)



for the professional

IRISH


—the recording tape that gives the finest fidelity possible. How? Through the unique Ferrosheen process. Exclusive to Irish tape, this process produces a mirror-smooth surface to a magnetic tape with distinct technical advantages to satisfy even the most meticulous professional. The Ferrosheen process makes for exceptional high frequency response (due to precise perfection of tape/head contact) . . . head wear is minimal . . . external lubrication unnecessary — less oxide abrasion, no lubricant build-up on recorder head . . . minimum drop out . . . maximum reduction of background noise. Your Irish Tape stockist, and other details including technical data, from A. C. Farnell Ltd. Hereford House, Vicar Lane, Leeds 2 Tel: 35111.

'IRISH', 'FERROSHEEN' and 'Signature Binding' are registered trade marks of Orradio Industries Inc., Opelika, Alabama.

SOUND AND CINE-continued

magnetic film in its sprockets. This is an important facility for it means that you can go on from there to the re-adjusting of separate sections along the track. You can fit the first section to match its visuals, mark up sound and picture and then go on to re-adjust the following section and so on. When all the sections are correctly marked to sync., the superfluous frames can be spliced out between the cue marks, resulting in a perfectly synchronised soundtrack to one frame. This means that pace in sound cutting is possible within certain limitations. The limitations, surely, being that the whole track is assembled on the projector and that the series of sounds which are laid first must serve as a pilot track for all subsequent superimpositions.

With extra apparatus there is no need to accept these limitations, for sound editing is possible and track reading or frame counting can be carried out on the bench. One of the many interesting things that can be done away from the projector is, for example, the breaking down of the track into beats so that the visuals can be matched to it for the purpose of "Micky Mousing".



As far as I know, there is no 8 mm. sound editing apparatus available on the market but there are many useful accessories that can be adapted with a minium of effort.


I have lately been experimenting with a *Thomas* 16 mm. Frame Counter linked to a professional two-way synchroniser in breaking down soundtracks for cartoons. The *Thomas* Frame Counter costs £5 retail and is supplied by Eight-Sixteen Products Ltd., 115 Baltimore Road, Birmingham 22B, and is a useful little unit

The Counters (Eight-Sixteen also do a Seconus Counter and can supply a sprocket for Cinetape A) are primarily intended to be used with a viewer/editor, and are fitted with a 10-tooth sprocket and a pair of film guide rollers and are supplied for 8 or 16 mm., but not dual-gauge. The film can be laced either over or under the sprocket, depending on the direction of film travel. The 4-figure-in-line counter reads every ten frames, the individual frame being indicated on the dial round the sprocket. If the sprocket on the counter is removed, you are left with a $\frac{3}{16}$ in. diameter shaft which may be coupled to a synchroniser by intermediate gearing. As a matter of interest, the small plastic gears available at model shops are useful for experiments in this line.

The sprocket on the Frame Counter permits the addition of an extra magnetic head, either plugged into a tape recorder or functioning through something like the Wal transistorised Hi-Gain pre-amplifier, for there is enough room for it to be fitted without it interfering with the normal run of the Counter. When the first magnetic trackreaders appeared they had sprung heads so that the reading heads would always maintain very close contact with the film. Now, it is recognised that it is not necessary to apply tension and most modern trackreaders have heads which just lie on the soundtrack and for the purpose of reading beats this system is quite adequate.

The home-made 8 mm. trackreader can therefore be constructed with little trouble or expense (it is a general rule in Cine that the more ambitious you are, the more it will cost you) and will give good results for sprocketed tape or 8 mm. magnetic film. For 8 mm. mag stripe, however, it would require a little precision engineering but it could be done without heartbreak or great expense.

The Frame Counter has at least one more application for doubleband. It can be used as a read-out counter for placing commentary while the projector is running. It could be mounted on some sort of platform so that the film could pass over it from the bottom projector sprocket to the take-up. Conversely, intermediate gearing could be fitted to get a drive from the projector itself and the Counter turned so that the digits would be visible from the commentary box or position.



THERE is a new disease at large today. It has not a pet name, and I will not attempt to give it one, but it is very closely associated with other, horrible, recently coined names which cover the activities of tape letter senders. It is the practice of recording and posting spools of useless nonsense, under the heading of "Tape Letters". Now, having got so far, I am aware that I have already invited the wrath of many people who post these "tape letters"; so may I close this introductory paragraph with the reminder that I have specifically referred to "spools of useless nonsense". If the cap does not fit, do not wear it!

I often receive spools of recorded tape from friends abroad, and I enjoy listening to them. I return the compliment, and I sincerely hope that what I send is as interesting as what I receive. But I have often suffered the impact of tapes which deserve the description in the previous paragraph; and this is what I want to write about first, for I am certain that I am not alone in the matter. Let me give just one example.

Some three months ago a box arrived from Tasmania. It contained a seven-inch tape spool and a short note from an acquaintance I had last seen in London some two years back. The note said: "I hope you will like this recording. Pléase record something else on it and let me have it back." I found time to play it recently, when I was away from work and in bed. It was full to overcrowding on both tracks with music dubbed from gramophone discs, with occasional remarks about the very ordinary domestic type equipment that was being used to make the recording. Now, why on earth was it necessary for this person to inflict that lot on me—or on anyone else for that matter? What a waste of time. What a waste of energy. What a waste of postage.

I think it is time for a lot of people to get this whole business of tape-sending into proper perspective, so let us examine it from what seems to be a sensible beginning—the art of letter writing.

The post, today, is a very different kettle of fish from the post of about a century ago. Commerce has seen to that. So has the telephone, and the aeroplane, and everything else that has contrived to kill distance between remote points and close friends. A century ago, when a person sat down to write a letter to a friend it was an event that held real significance. It was usually preceded by a planning of the sequence in which the items of news should be told. It was also an effort, for the labour of writing many pages in a good, legible handwriting, and with not always friendly nibs and ink, took care and patience. The news value of such letters, then judged by today's standards, may appear trivial; but in those days, remember, with the distance between, say, London and Bath a considerable barrier, it really meant something to Cousin Anne to learn that Tibby had a litter of six tortoise-shell kittens, and that the postman's wife had won the first prize for her marrow at the local fête. Much more important, however, was the art of telling the story-of stringing together a chain of events.

Going a stage further, let us consider the masterpieces of letterwriting which have been preserved and published in recent years. Many of these collections have given us a valuable insight to the characters of well-known people who wrote to each other in order to describe the nature and details of their work, and to ask for advice on this and that. And now, with those very vital thoughts in mind, let us have a look at the possibilities of the new medium—tape. How is it abused? How can it be properly used?

Just imagine, for a minute or two, the tremendous appreciation of a Victorian who had on the writing desk a tape recorder and a microphone; and then think of the unbelievable excitement that would have greeted the arrival of a recorded voice by post. Think of those things against a background in which there were no telephones or motor-cars.

Now think again of the average "tape message spool", and think of it against the modern background which does contain every modern distraction and time and detail killer. Depending upon the amount of thought expended to fill the demands of the last two paragraphs, the reactions should be interesting. And, for final emphasis, throw in the

tape that reached me from Tasmania. I think the last syllables of that country's name just about sum it up.

Surely the first thought, before getting down to the job of tape posting, should be: "I must tell so-and-so about such and such"—not, "I want to send a tape: who can I send it to?" For there is no doubt at all that the recording of a tape letter is a real art—almost more so than the writing of a letter was in the bygone days. Good dictation is an art, and that is a sensible prelude to the more difficult business of tape letter writing. In other words, the mere possession of a tape recorder and some spools of tape and some spare time does not ensure a good product. On the contrary, it is this very combination, coupled with an over-abundance of enthusiasm, which is responsible for most of the bad products. If half the available enthusiasm can be diverted into effort to acquire the art, then a very marked and rapid improvement will result.

For the would-be tape poster I can suggest nothing more useful than a quiet hour, alone with a microphone. And of that hour I suggest that at least the first fifteen minutes can be profitably used in silent thought. The very first exercise should be to tell oneself a story—not a "joke", but an account of something that has happened—just as one would tell it to a friend in the room. Next, play it back and ask (and answer honestly) would that be interesting if my friend had recorded it for me? There should be no ers and ums in it. No pauses, because the fifteen minutes of thought should have been followed by a rehearsal telling of the story without the recorder. The subject matter is of no initial importance. This is practice. And after several such sessions, armed with pencilled notes to help continuity, the time will come when there is really an urge to pick up the microphone and, without hesitation, to say . . . "George, I have just realised why you couldn't get your car to start the other night . .

There are many people who look down the proverbial nose at the tape letter. But there are very many of these people who would adopt the medium gladly if they were to spend time on acquiring the art. I was visiting a friend some while back when he said suddenly, "just a moment. I think you would like to hear this," and he switched on his recorder. A voice said: "John, I wonder if you would like to give this problem a bit of thought for me." And it continued by outlining an experiment which had ended up with a frustrating obstacle. "It could be caused by so-and-so, but I've tried that without success, etc., etc."

"I've found the answer, I think," said my friend," and I'm just about to pull his leg and tell him what a nitwit he is!" I listened to the reply that was recorded, and admired it. Apparently this form of tape memorandum passed quite regularly between the two friends, both of them electronic research workers. It is in its way a very true modern counterpart of the intelligent, well-written letters which passed between people in the old, pre-electronic days, exchanging views, asking for advice, and including really worthwhile items of news.

Lest it should be thought, from all that I have written, that I am directing a sneer at the growing movement of tape exchanges—the equally modern counterpart of the not yet out-moded "pen friends" clubs—let me say emphatically that I am not. Indeed, I can well understand the sense of adventure that prompts this, and I can equally well imagine the pleasure that it brings to many people. My point is, or should be, a perfectly clear one. It is that far too many people are destroying something potentially bright and useful by thinking—as with all too many things these days—that everything happens by pressing a button. It does not.

Relatively few people write letters because they want to put an envelope in the post box. Fewer still write long letters about nothing. An effort is required, and there is nearly always an urge to tell something, or to ask something, before the effort is made. So should it be with the tape memorandum or letter. But the tape recorder can make things too easy, so the potential tape poster should think first, and then think again—and then, if there is nothing to talk about, put the lid back and wait till there is.

19







A PROFESSIONAL MICROPHONE AT A POPULAR PRICE

The STC 4118 is a light-weight, tubular, omni-directional, moving coil microphone offering high performance at a very moderate price. It is eminently suitable for use with loudspeaker amplifying equipment and for recording speech and music. The microphone is designed for amateur and professional use. The 4118 can be fitted to desk or table stands, held in the hand, or worn as a neck microphone, either with a neck halter or a clothing clip. A length of thin, flexible PVC insulated, screened cable is provided. Abbreviated Technical Data—Frequency range: 100c/s to 15kc/s. Impedance: 200 ohms (50,000 ohms to order). Sensitivity: -65dB ref. 1 volt dyne/cm² (50,000 ohms type). -80dB volt/dyne/cm² (200 ohm type). Polar response: Omnidirectional. STC are suppliers of microphones to the BBC, ITA contractors and overseas broadcasting administrations. At a cost of £4.19.6d. (plus 3/6d. p. & p.) this microphone is available only from: Standard Telephones and Cables Limited, Electro-Mechanical Division, West Road, Harlow, Essex. Telephone Harlow 21341. Telex 81184.

world-wide telecommunications and electronics

TAPE RECORDS











REVIEWED

A N opera, a musical, jazz dance-music, cha-cha dance-music, a folk-pop singer, pure jazz and a piano recital—these make up our selection this month, comprising five 3\frac{3}{4} i/s mono tapes and one 7\frac{1}{2} i/s stereo.

The first mono is World Record Club TT 253, carrying songs from The Threepenny Opera and Irma La Douce. Performers are Stella Moray, Mike Sammes and his singers, Mary Preston, John Huw Davies, Grahame Laver, Ruth Little and the New World Show Orchestra under Alan Braden.

The Threepenny Opera is one of the results of the collaboration between musician Kurt Weill and dramatist Berthold Brecht (in English translation here); from the same source came the City of Mahogany and Seven Deadly Sins. The Threepenny Opera is a barely disguised satirical protest set in the dismal semi-slum society of Germany in the 1920s; it is between an opera and play in character and the influence of jazz, Stravinsky and others is apparent. The Overture and nine songs are recorded here, including Mack the Knife; the items are well-sung and convey something of the hard down-to-earth flavour of the work—the recording is clear and clean.

Irma La Douce, on the other track, is a bitter-sweet French show with music by Marguerite Monnot and lyrics by Alexandre Breffort (also in translation). This, for English listeners, is very French, with its nostalgic accordian music. The Overture and five set-pieces are included, and apart from Grahame Laver, whose style is rather too ponderously English, the songs are well put over.

Less engaging, but quite suitable for party background music, etc., is In a Sentimental Mood on WRC TT189. This features Jimmy Hamilton (clarinet), Paul Gonsalves (tenor sax), John Anderson (trumpet), Mitchell ("Bootie") Wood, Britt Woodman and Dave Wells (baritone horns), Jimmy Rowles (piano), Sam Woodyard (drums) and Aaron Bell (bass). Ten pieces, mostly played in modern jazz style and suitable for dancing, are competently played and clearly recorded.

Also for dancing, but recorded vividly with a wide frequency range and great "punch" in stereo at $7\frac{1}{2}$ i/s (\frac{1}{2}\tance track), is Dance Tempo Cha Cha Cha on Crown ST 123 (available from Teletape). This features Manuel Rivera and his Orchestra playing ten pieces in cha-cha rhythm; this is good solid "slick beat" music performed with great precision and aplomb in the best American tradition. The stereo is also very American, however, having been produced with widely spaced microphones and no cross-mixing—consequently there is rather a gaping

hole-in-the-middle. But for people who play their tape recorders via a sterogram or who are compelled to place the loudspeakers rather close together, this tape will show its channel separation to advantage.

Returning to mono, we have Gather Round on WRC TT316, featuring Tennessee Ernie Ford singing 18 songs accompanied by a small band. This American singer covers a remarkably wide range of songs very effectively, going from folk/traditional (Barbara Allen, Grandfather's Clock), through farming songs and ordinary anecdotal and love songs, to almost (but not quite) modern "pop". It is all beautifully done, with tasteful and well played instrumental accompaniment. For unabashed sentiment without slush we particularly liked Black is the Colour of my True Love's Hair and First Born—this is a delightful tape.

From sentiment to uninhibited noise and energy in the form of two famous jazz drummers "battling it out". Gene Krupa meets Buddy Rich on WRC TT248, and they are supported by Flip Phillips and Illinois Jacquet (tenor sax's), Dizzy Gillespie and Roy Eldridge (trumpets), Ray Brown (bass), Herb Ellis (guitar) and Oscar Peterson (piano). These two drummers are almost classic exponents of the art—Krupa, particularly, is a real old-timer, having been with Benny Goodman in the pre-war swing days. Five extended pieces show that some jazz men can keep going long after anyone else would collapse with exhaustion. These are really showpieces for the two drummers, and they certainly show terrific fire and energy, but they receive virtuoso support from the other players, any listener who likes the tension of sustained high pressure rhythm will enjoy this tape.

Our last tape takes us to quite the opposite musical extreme in the form of gentle and expressive piano playing by Shura Cherkassky on WRC TT247. The programme consists of Sonata in B flat by Clementi, Schumann's Der Contrabandiste (arranged for piano by Tausig), Consolation No. 3 in D flat major and Grande Etudes de Paganini, No. 3 in G sharp minor by Liszt, and Scherzo No. 3 in C sharp minor, Barcarolle in F sharp major, Nocturne in F minor, and Waltz in E minor by Chopin.

All the many moods and styles are well expressed; the Clementi is very attractive and most people will recognise the Liszt Paganini Etude as La Campanella. The recording is satisfactory for playing on a small tape recorder, but wide-range equipment shows up a slight "fizziness". Otherwise the piano tone is very natural.

HUM AND NOISE IN TAPE RECORDERS

NO. 3 —THE RECORDING CHANNEL

THE removal of unwanted hum and noise from the playback chain sometimes reveals that some from the recording amplifier is being recorded on the tape. Recorded hum is most likely to arise either in the microphone amplifier or, oddly enough, in the output stage or the HF ease/bias oscillator. Localise the source first. If the hum (or noise) is controlled by the recording gain setting, then it obviously comes from the input stage(s), and these can easily be dealt with according to the suggestions in the first two parts of this series. Since there is no bass boost in microphone amplifiers, signal-to-hum-

Should the recording gain control have little or no effect then some or all of the *hum* must arise elsewhere (apart from gross faults, wideband noise is hardly likely to be troublesome outside the microphone amplifier). Shorting the signal output between the feed capacitor C and the head series resistor R (see X in fiig. 9) will remove hum due to the output stages—for temporary test purposes only, of course—and anything remaining must be due to the HF oscillator. In either case there is likely to be too much ripple on the HT supply line; this is usually curable by increasing smoothing capacitances.

and-noise ratios of 70-100 dB can readily be achieved if necessary.

However, it may be difficult to increase smoothing of the oscillator supply without upsetting the "anti-click" switching arrangements, especially if that switching is in the HT line. In this case look first for faults if the hum is really bad: the oscillator valve, for instance, or insufficient main HT smoothing. Otherwise, establish whether the hum is recorded via the erase head or the record head, by lifting the tape off the former for a moment (use pre-erased tape, of course). About the last expedient available now is to tune either or both heads as necessary; but more of that later.

Recorded Noise

A common trouble is excessive noise on the tape which has apparently no cause in the recording channel—no audible cause, anyway. Such noise is distinctively rougher than simple recorded amplifier noise, sometimes quite bubbly. There are several possibilities, falling into two main groups: AC—excited noise, and that caused by direct magnetisation of the tape.

AC noise is, in fact, always present on tape under the name of "modulation noise" or the "noise behind the signal", whether or not the signal is of an audible frequency. Normally it is obscured by the

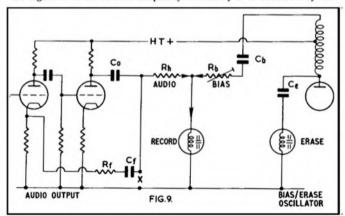


Fig. 9. Possible DC leakage paths, causing high background noise on tape, through Co, Cf, Cb, and Ce.

programme which produces it, but infra- or ultrasonic signals obviously cannot do so: hence the "noise-without-a-cause".

Infrasonic signals are most likely to be low frequency self-oscillations of the amplifier—"motor-boating"—which are sometimes audible and sound like amplified heartbeats or like the thudding science-fication background noises heard on radio or TV. If otherwise inaudible, they produce a corresponding "whoosh, whoosh, whoosh" background

By GRAHAM BALMAIN

noise on the tape. The effect may be visible on the recording level meter. The cause is generally insufficient or unintelligent HT decoupling between stages, or too good an amplifier response at low frequencies. Beyond saying that increasing smoothing capacitors and/or decreasing coupling capacitors may work a cure, this subject can hardly be pursued here.

Ultrasonic signals can arise either from self-oscillation of the recording amplifier at a high frequency or from interaction between some external interfering source and the bias/erase oscillator. The former is usually accompanied by severe signal distortion and its cure is a matter of finding the fault. Again, the condition may be detected by a reading on the recording level meter, this time a steady one.

Preventing interference between external sources and the bias/ erase oscillator usually involves examining the screening and earthing of the recorder and its input leads, and also, wherever possible, of the source of interference. Again, the possible conditions and cures are too many to be examined here.

Some conditions akin to these may actually produce interference within the audio range, either in the form of a steady tone or as vague but irritating twitterings at the treble end of the range.

The latter is a sure sign either of excessive high frequency content in the audio input or of an insufficiently high bias frequency. Under these conditions, ultrasonic harmonics of the high audio frequency signals react with the bias frequency to produce various beat tones,

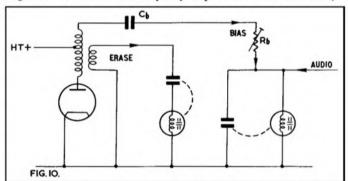


Fig. 10. Typical resonant feed circuits for low-impendance erase head and high-impedance record head. Resonant combinations shown by dotted lines; erase in series, record in parallel.

some of them audible. There are only two cures. One is to ensure that the bias frequency is at least four or five times that of the highest useful audio input frequency, either by restricting the input bandwidth or by raising the bias frequency. The other is to reduce the recording level, since the effect is associated with the onset of tape overloading.

DC Noise

Probably the most common cause of excessive tape noise is DC magnetisation, and it can often be eliminated simply by demagnetising the deck and heads regularly as described in Part 1. Heads do become magnetised accidentally for various reasons: switching surges, sudden transient signal peaks, removing the signal input abruptly instead of fading down, uncontrolled oscillator switching, and so on. But if DC magnetisation persists in spite of everything then there is probably a direct current through the erase or record head or a DC component in the erase/bias supply.

An explicit direct current through a head must obviously be due to a direct leakage path. Fig. 9 shows some of the possibilities with faulty or unsuitable capacitors, which are the most likely causes. Capacitors used in these positions *must* be good paper types (for audio stages) or mica (for bias/erase feeds) of at least sufficient voltage rating, and the higher the better, according to the space available. Remember that a leakage DC of only one-thousandth of the normal audio current

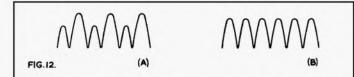


Fig. 11. Push-Pull Oscillator for erase/bias supplies. Frequency about 80 Kc/s when loaded. Half-primary inductances 5-10 mH, equal within 1%. Fig. 12. Waveforms across 470 ohm cathode resistor of oscillator (fig. 11): (a) incorrect, (b) correct, obtained by adjusting 250 K balancing pot

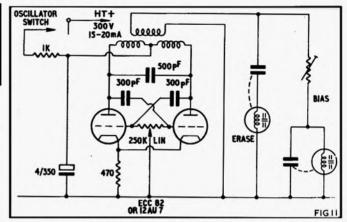
will cause an appreciable rise in tape noise. With modern high-impedance recording heads this means that leakages of hundredths of microamperes may cause trouble.

Erase heads are not nearly so susceptible—hundredths of milliamperes and above will be needed to raise the tape noise—and ferrite types do not become permanently magnetised at all, of course. Although permanent head-magnetisation is not a requirement for causing noise, these heads do remove the necessity for demagnetising the erase head on most modern machines.

Heads which receive bias and erase supplies via HF transformers cannot experience direct leakage from those suppliers unless the transformer has a leakage path. It could happen, but I have never met one yet.

The tape may still experience an effective direct magnetisation, even though no direct leakage path exists, by virtue of asymmetry in the bias/erase supply waveform. Most single-ended valve oscillators produce some even-harmonic waveform distortion (which causes the asymmetry), but how much actually appears in the bias and erase current waveforms—current being the important quantity here—depends critically on the overall design of the oscillator and feed circuits.

Tuning the heads at the bias/erase frequency is often very helpful, although arriving at suitable capacitor values and deciding whether to use series or parallel resonance may be difficult and cannot be done safely without the help of a cathode ray oscillograph to check current waveforms. Tuning the heads, particularly the erase, will usually lower the oscillator frequency, and this may involve raising the unloaded oscillator frequency to arrive at the correct value with the tuned load connected. Too much or too little tuning capacitance may cause peculiar unwanted modes of oscillation. Series resonance is best used where the head impedance is high compared to the oscillator output source impedance; parallel resonance where it is comparable or lower. The current magnification in resonated ferrite erase heads is generally about ten times, and in radio-metal erase heads two or three times, so some extra control may be needed to restore suitable current values. Fig. 10 shows a typical resonant feed circuit for a low-impedance erase head and a high-impedance record head; the actual circuit



arrangement and values will obvious depend on the particular oscillator and heads used.

Inexperienced readers are strongly advised to consult the makers of the heads before embarking on this sort of exercise. And please note, if you are trying to reduce recorded hum by resonating heads, that only *series* resonance is effective for the purpose.

A very powerful method of reducing bias/erase waveform asymmetry (and also recorded hum due to HT ripple) is by using a push-pull oscillator, in which even-harmonic products tend to cancel out. A simple and economical circuit is shown in fig. 11 and recommended to home constructors. The coil should have two equal half-primary windings with the secondary between. If a ferrite core is fitted it should be locked firmly in the position which gives equal half-primary inductances, or removed entirely. Any attempt to tune the oscillator by moving the core will unbalance the half-primaries and cause waveform asymmetry.

The primary/secondary ratio will depend on the heads used (consult the makers!) and should be such as to reflect a load of some 50-100 K across the valve anodes from all secondary loads, with tuning. Unless the secondary is suitably tapped, the heads must be chosen so that the tuned erase head requires a voltage drive about twice that needed across the record head, or no control of the bias current will be possible.

The 250 K potentiometer is adjusted to balance the outputs from the two valves for the best waveform symmetry, either by listening for minimum tape background noise or, with a CRO across the 470 ohm cathode resistor, making alternate cathode current peaks equal (see fig. 12). This adjustment may need trimming if any circuit changes are made subsequently.

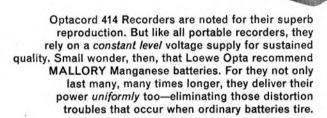


Continued on page 42



MALLORY MANGANESE **BATTERIES**

for sustained HI FI in **Optacord 414 Recorders**



How is this possible?

MALLORY Manganese batteries are based on an entirely new system, capable of providing far more energy than the conventional system in any of its forms.

They can supply heavy, continuous currents without need for rest. They can lie idle for two years or more without losing energy, without leaking, without corroding.

Powerful MALLORY batteries will fit your portable recorder. Give it the lasting performance it deserves-ask for MALLORY batteries by name when replacement time comes round. You'll be pleased you made the change!



for new ideas in batteries

MALLORY BATTERIES LIMITED CRAWLEY SUSSEX Crawley 26041

TAPE RECORDER SERVICE

No. 26—Telefunken 75-15, 76 by H. W. Hellyer

A GROWING number of readers request information on the Telefunken machines. From their remarks, it would seem that there is a prejudice against Continental design, and a fear that in the event of failure, spares would be hard to get, and expensive. They are suspicious of these models, which may be offered at what seem reasonable prices on the second-hand market, and want more information before risking those hard-earned savings.

Prejudice Against Continental Design

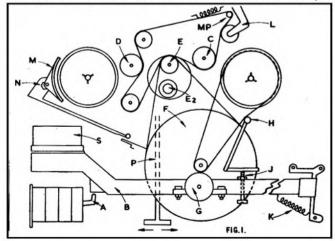
Let us squash one prejudice immediately: Messrs. Welmec Corporation Ltd., (Lonsdale Chambers, 27 Chancery Lane, London, W.C.2) have been distributing the Telefunken range in this country for a number of years. They are the sole distributors, and their outlets are well established. From personal experience, I can say that their technical advisors are always most helpful, and the spares situation is no more difficult than with home-produced equipment.

As to value for money: this is not the place for a review, or a comparison of designs. If Continental design appears over-fussy to some correspondents, it may be only the result of judging the ambitious construction of the machines marketed in this country, and forgetting that a whole world of different models never crosses the Channel. When buying any second-hand machine, one can only consider first, the points mentioned above, and next the condition of the actual piece of equipment. Articles have appeared before in these pages on choosing and buying second-hand tape recorders, and although there is much I would like to argue on the subject, this is not the place to say more than: never buy without trying. Test the "bargain" thoroughly; the tiny knock or the hint of harshness may well betoken a deep-seated, quite incurable fault. The best bargain is the machine put aside by the owner who is graduating to something better.

The Basic Machine

Which brings us, by devious routes perhaps, to our brief. The Telefunken 75-15 is one of the "basic" machines in the Welmec range. Many enthusiasts cut their teeth on the 75 and have now gone on to the 75, 85, 89, etc., leaving behind them a machine that is perhaps four or five years old and still capable of results comparable to new machines at twice the price.

To sum up the specifications: this is a two-speed machine, $3\frac{3}{4}$ and $1\frac{7}{8}$ i/s, with $5\frac{3}{4}$ in. spools. (The earlier model, the 75, had smaller spools, but was similar in most other respects. The later model, the 76, is a $\frac{1}{4}$ -track machine. Other differences between these and the earlier models are the replacement of the EM71, an exclamation mark type of magic eye, with a conventional EM84, and the separation of the input selector from the volume control and on-off switch. A transistorised pre-





amplifier stage is added, and parallel playback facility is incorporated on the 76.)

The model 75-15 has an EF86 first stage, a dual-triode ECC83 and EL95 output-cum-oscillator. HT is supplied by a B250, contact-cooled rectifier, and the single motor is fed from the 165 volt tapping on the mains transformer for 50 c/s operation. The rewind time for a full, $5\frac{3}{4}$ in. spool, is approximately 4 minutes. Wow and flutter at the higher speed is given as less than $0 \cdot 4^{\circ}$ 0, and signal-to-noise ratio better than 40 dB. The frequency response is sensibly level between $60 \cdot c/s$ and 16 Kc/s at the higher speed on the 75-15 and extends to 30 c/s on the model 76. Inputs are 2 mV into 2 Megohms-microphone, and 2 mV into 50,000 ohms-Rad/PU. Output at the Audio socket is 1.5 V into an 18 K load, or 0.5 V into a low impedance earphone, and 2.5 W to a 3-5 ohm loudspeaker.

Tape Transport System

The mechanical drive system is shown in fig. 1. This is drawn in the Playback position, selected by the appropriate key, which pushes the small lever A forward and impels the long arm B toward the solenoid S, which is energised by a separate 25V supply from the mains transformer. Normal current is 300 mA. The motor is a two-pole, synchronous type. A flat rubber belt is linked over the pulley MP, two idlers C and D, over tensioning guide pulleys, and around the speed selector idler E. The latter is mounted on a disc plate which can be swivelled through 180 degrees to engage E_2 , of a lesser diameter for the correct speed drive. From these idlers, another belt drives the flywheel F and its capstan, with which the capstan idler G engages. Another flat belt is coupled to the capstan pulley and drives the clutch of the right-hand turntable. Allowance for the difference in speed as the spool fills is made by letting the belt slip on the capstan spindle, and tension is adjusted by the running idler H on its angled arm. Note the adjustment screw \mathcal{J} in the pressure lever arm, which sets the position of the angle, and should be turned for correct take-up torque (actually 70 to 100 gms. pull), but not to the extent of its travel. If it is necessary to compensate, bend the lower part of the tensioning lever a little. Before doing this, check the inward pressure of the main arm. The pivot is between the chassis and a bearing support, and is held by three screws. By slackening these screws, the bearing support can be moved slightly. If a spacer of 0.3 mm. is available, clamp this between the capstan idler holder and the lever, compressing the right-hand pressure spring. Then hold the armature to the solenoid and move the support bracket until the capstan idler engages correctly. Tighten the screws and note that the return action of spring K is adequate. When the Quick-Stop button is operated, the clearance between the solenoid and armature should be 3.5 to 4 mm. This can be adjusted by bending the small operating lever on the push button assembly. Note that for fine capstan idler pressure adjustment, two screws are provided on its mounting bracket. Do not forget to tighten the locknuts on these after adjustment, or you may end up with

Another tensioning device will be seen in $\mathbf{fi.r.}$ This is an idler on a sprung arm L, which keeps the main drive belt at correct tension. It is important to check both the speed selector swivel disc for correct positioning and the tension of the spring that is hooked to this arm.

Ingenious Brakes

The braking system of these machines is quite ingenious, depending on the tape tension for adjustment of pressure to enable even winding. Part of the assembly is shown in fig. 1. The hub-brake M is pivoted on a



with R.E.W

A friendly welcome awaits you at our new, recently extended showrooms where you will find a large array of fine equipment at all price levels. With a comprehensive service geared to you'r personal satisfaction we can provide generous part exchange facilities, immediate delivery and—if you cannot visit us—a fast and friendly Mail Order Service. Remember, your guarantee of a better deal is in the name and reputation of R.E.W. (Earlsfield) Ltd.

MACHINE OF THE MONTH



PAMPHONIC
REFLECTOGRAPH Type A 105 gns.
A new machine with a redesigned amplifier giving improved frequency response at all speeds on both record and playback.
2 speeds: 3½ and 7½ i.p.s.
Separate playback amplifier.
V.U. M. Meter Semi-prof.
No interest terms, £11.5.0. deposit and 12 monthly p'ments of £8.5.0.
Also available on H.P. Terms, 18-24 months to pay.

Bargain Basement!

We have an unrivalled stock of leading makes of new and used machines at unbeatable bargain prices—30%-60%, reductions on original prices! Make a point of asking for our Special Bargain List. You're guaranteed maximum satisfaction with the **R.E.W.**

"PLUS FIVE" SERVICE

- Generous part exchange allowances.
- No interest terms lowest deposits.
- Off-the Shelf
 delivery from the
 biggest range
 under one roof.
- Free servicing and free delivery.
- Optional personal insurance.

NO INTEREST TERMS!

Take your pick from our wide range and have any machine you want for 10% deposit, balance twelve months and no interest charged. (18-24 months H.P. terms also available).

Home demonstrations in the London area gladly arranged. By return enquiry service. Agents for all makes.

LOWEST





R·E·W

Mail Order Department 264/266 (TR) Upper Tooting Road, London, S.W.17. Telephone: BALham 7710

Tape Recorder Service-Contd.

lever which has a pin at its forward end, over which the tape runs. As the angle of the tape increases with the growing amount spooled on, so the pressure on the pin increases. Conversely, the pressure on the feed spool decreases. Difference in diameter ratio of a full and empty spool is about 1:3, and this system allows an even pressure over this quite wide difference, without the need for complicated clutch devices. It will be noted that the actual shape of the brakes follows the wedge design, familiar to users of *Philips* machines, for example; this enables the spools to receive proportionate braking force dependent on the direction of rotation. From this it follows that brake shape is important and evidence of wear should be checked if spillage is reported. Note also that the pivot has an eccentric bush N, which allows a fine adjustment. For a spot check, load a full spool and hold the tape firmly so that from the outer turn of the spool it just sits against the nearest tape guide. The control pin of the brake lever should then just touch the tape.

Fast-wind and rewind are effected by swivelling of the reversing assembly so that the appropriate idler engages the rubber ring of its turntable. In the neutral position, the clearances should be equal, and an adjustment is provided on the arm of selector *P*. The method of adjustment is to adjust the spring along the length of this lever, after slackening the lock screw, then rewinding from empty to full in each direction, re-adjusting as necessary. Some patience is needed when making this adjustment, and it should always be done when the machine is thoroughly warmed up—never on a "cold" machine.

The Recording Heads

The head assembly is completely screened by a flap during Record and Play. The setting of this flap is important. There are slotted holes in the plate spring, and two screws securing it. After making any azimuth changes, remember to check the correct seating of this flap, and note that on neutralising the mechanism, it springs back clear of the tape loading aperture.

The azimuth alignment screw is the one to the left of the head, but the complete head assembly can be adjusted by first removing the screening shield. Note that the level run of the tape may be altered slightly by adjustment of the left-hand tape-guide near the capstan. This is a screwdriver adjustment, but should be made with circumspection.

Note that the speed selector disc is adjustable within small limits to keep the belt in the middle position of the upper diameter step at the higher speed. Elongated holes, with screws accessible from beneath allow adjustment of the bearing bracket. A locking ring on the axle of the disc limits end play. Remember that the belt alignment also depends on motor positioning, and it may be necessary to adjust the three nuts holding the motor, through rubber buffers, to the chassis. These are accessible after removing the take-up spool carrier. To do this, first withdraw the two securing screws and take off the upper portion, then take off the grip ring. This allows the lower portion of the turntable to be lifted from its shaft. Care must be taken with the washer at the top of the spindle, and it should be noted on reassembly that a clearance of about a millimetre is necessary between this washer and the grip ring. Less than this will result in erratic take-up.

Another cause of this fault, not always obvious, is a loosened nylon sleeve on the capstan itself. The only effective cure is to use a good—but thinly coated—adhesive. If it is necessary to remove the flywheel assembly, the head component mounting plate, the right-hand turntable, brake and slipping belt should all be removed and then the capstan idler lever, by taking off its three screws at the right-hand support. The capstan shaft bearing has three screws, accessible through holes in the flywheel. Remove these, and the belt, and the complete assembly can be withdrawn. On reassembly, the adjustment of the capstan idler lever should be checked, as outlined previously. Note that this adjustment is extremely important on this range of machines. Curious faults can occur through, for example, incorrect solenoid setting. A hum may be noted, and much fruitless testing can be avoided if the solenoid and idler lever are first checked.

Electrical adjustments are few and simple. Normal test bench procedure requires the use of a screening plate with holes for access to adjusting points, but the best method of *in situ* checking is to replay a good test tape or wide range recording, first set the azimuth alignment with the left-hand screw, and then check the bias.

The bias trimmer on the 75-15 is a single unit, but the 76 has, of course a separate trimmer for each track. Turning these clockwise

(Continued on page 33)

TAPE, RECORDERS & ACCESSORIES

FIRST DETAILS OF NEW PRODUCTS



AMPEX SERIES F-44



FERGUSON 3024



Q-Cord 203

SISTER machine to the R119K, reviewed in our November 1963 issue, is the Q-Cord 203. Priced at £34 14s., it is a battery portable recorder, with a tape speed of 32 i/s. Frequency response is given as 60 c/s to 10 Kc/s, with 0.5% wow and flutter. Several accessories are available, including a mains adapter, price £5 5s., a microphone transformer, permitting low-impedance microphones and consequential long leads to be used with the recorder. Distributor: C. Braddock Limited, 266 Waterloo Road, Blackpool, Lancs.

Unicorder SR-F6IRT

A NEW mains/battery portable tape recorder has been been announced by Denham & Morley. Made by Standard of Japan the SR-F6IRT measures 8 x 6½ x 3 in. and weighs 6 lbs. The machine has two speeds, 17 and 32 i/s, and two tracks. Maximum spool size is 3 in. Output power, into a 21 in. internal speaker, is 300 mW. The microphone supplied is a 400 ohm moving-coil unit. A separate highlevel input is incorporated, requiring an impedance of 100 K.

The Unicorder can be operated while inside its leather carryingcase; it incorporates fast forward and rewind facilities, and has sockets for remote control., for which foot switch and microphone with built-in switch are available. The machine cost: £37 16s. complete with remotecontrol microphone, leather case, recording and mains leads, earphone, shoulder strap and microphone case. Distributor: Denham & Morley Limited, Denmore House, 173/175 Cleveland Street, London, W.I.

Dynatron Specialist 1200

A N interesting new recorder, using the well-known Pamphonic Tape Deck, is the Specialist 1200. The machine is extremely versatile, offering such facilities as echo, variable bias, three-channel internal mixing, and speeds of 33 and 7½ i/s. Frequency response at the faster speed is 50 c/s to 10 Kc/s (± 2 dB), 50 c/s to 13 Kc/s (± 3 dB). Response at 3\frac{3}{4} i/s is 45 c/s to 7.5 Kc/s (± 2 dB). Signal-tonoise ratio is given as 50 dB (unweighted including hum). Wow and flutter is 0.2% RMS at 7½ i/s. A ½-track recorder, the 1200 takes spools of up to 81 in. diameter. It is equipped with an automatic stop and has outputs from head pre-amp and main 3W amplifier. A 10 x 7 in. Goodmans speaker permits internal monitoring. Separate inputs are available for three microphones, two high and one low impedance; modulation level is indicated on a meter. Retail price is £145 19s. Manufacturer: Dynatron Radio Ltd., St. Peters Road, Furze Platt, Maidenhead, Berks.

UNICORDER SR-F6IRT

DYNATRON SPECIALIST 1200

Ampex Series F-44

COMPLETE new line of stereo tape recorders, comprising four different models for domestic and educational use, has been announced by Ampex.

Several advances have been made over the Series 1200 which the F-44 replaces, these include, on the service side, an individual performance record showing the specification of each machine. A new hysteresis-synchronous motor has been designed, providing smooth, quiet operation through a dynamically balanced rotor and fan. The improved amplifiers now incorporate separate bass and treble controls, and a horn-type tweeter with crossover network has been added to the speaker system.

The F-44 line includes the following models:

F-4450: Unmounted for use in custom installations, or in optional wooden cabinet. Includes playback volume control and microphone inputs.

F-4452: Unmounted, for use in components systems with central volume control. There is no playback volume control.

F-4460: Portable for on-the-spot stereo recordings. Mounted in carrying case.

F-4470: Portable for on-the-spot recording, monitoring, and play-

back. Has built-in stereo amplifiers and speakers. Model 2044: Portable, self-contained amplifier and speaker system.

For use with F-44 recorders, AM/FM tuners, or as a portable PA system.

Ferguson 3024

ATEST addition to the Ferguson range is the 3024 tape recorder. Incorporating an entirely new tape-deck, the FTD 4, the recorder has several interesting facilities. The most unusual, on a domestic machine of this type, is a pause control built into the microphone. Also, an automatic stop and superimposition facilities give an added touch of luxury.

Using various special accessories it is possible to play back stereo tapes, and to synchronise the recorder with a slide projector. The 3024 operates at 17/8, 31/4 and 71/2, 1-track, and has storage space for the microphone and connecting leads in its two-tone blue cabinet. The list price is £34 13s. Manufacturer: Ferguson Radio Corporation, Upper Saint Martins Lane, London, W.C.2.





are now available in beautiful, permanent, easy-access LIBRARY CASSETTES*

 $(5'', 5\frac{3}{4}'', and 7'' spools: P.E. 31 Long play, P.E. 41 Double play and P.E. 65 Triple play)$

*If not obtainable from your local dealer, please write to
AGFA LTD Deer Park Road Wimbledon SW19 giving his name and address.

<u>``</u>

EQUIPMENT REVIEWED

TRUVOX PD99 STEREO TAPE UNIT



Manufacturer's Specification: Reel size: Up to 7 in. diameter. Tape speeds: 7½, 3¾, 1½ i/s. Tracking sense: International top track left-to-right. Drive: Three motors, including external-rotor capstan motor driving a heavy balanced flywheel. Drive completely disengaged in "off" position. Brakes: Mechanical, compensated. Fast wind and rewind: 1,200 ft. in 60 seconds. Wow and futter: 71 i/s-better than 0.1%; 33 i/s-better than 0.15%; 17 i/s-better than 0.25%. Record-Play heads: High impedance. Erase heads: Low impedance. Counter: 4 digit. Frequency response: 7½ i/s, 40-17,000 c/s. ±2 dB, 30-20,000 c/s ± 4 dB. $3\frac{3}{4}$ i/s, 40-10,000 c/s ± 2 dB. 40-12,000 c/s ± 4 dB. $1\frac{7}{8}$ i/s 60-8,000 c/s ± 3 dB. Hum: Less than 45 dB. Signal noise ratio: Better than 50 dB. Input 1: Microphone, 1.4 mV at 2.2 M. Input 2: Radio/PU, 150 mV at 500 K. Output: Across 100 ohms. Oscillator frequency: 62 Kc/s. Recording level indicators: Meters. Price: £82 198. Manufactured by Truvox Ltd., Neasden Lane, London, N.W.10.

THIS stereo tape unit is designed to be incorporated in a Hi-Fi system, as it contains no loudspeakers or power amplifiers of its own. The deck and pre-amplifiers are mounted on a dark wooden plinth which blends unobtrusively with other equipment. The deck is the new *Model 90*, which replaces the *Model 80* reviewed in the July issue of this magazine. The action of the keys is much lighter due to a change of shape and the provision of a finger plate which allows the keys to be operated by a squeezing action rather than a push.

A Novel Feature

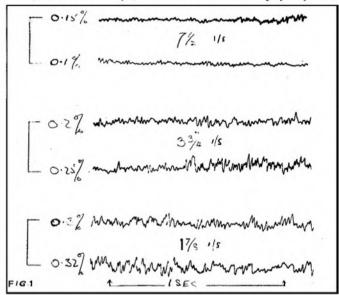
A novel feature is a splicing block mounted on the underside of a flap which opens to give access to the heads. When the flap is folded back the block is in precisely the right place for quick and easy splicing, and is hidden when the lid is closed.

The control panel is separate from the deck, with clearly numbered edge-type mixing controls for the two channels grouped in the centre, flanked by Record-Play push keys with neat little red and green indicator lamps to indicate the state of the circuits. The two microphone input jacks are on the extreme left, and the two edge-type record level meters and line output switches are to the right. Phono type sockets for line outputs and RPU inputs are sited in a cut-out on the right side of the cabinet.

Subjective Tests

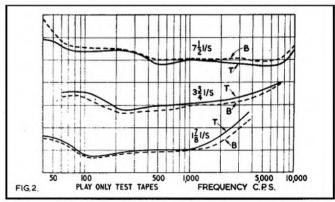
The machine was loaded with mono and stereo tapes of known performance and careful listening tests carried out through wide-range speakers and power amplifiers. The first impression was of slightly too much extreme top and bass at all speeds—a slight "hole-in-the-middle" effect in terms of frequency response, not stereo placement. At the two lower speeds quality sounded super wide-range, but not quite clean.

Record-Play tests were excellent at $7\frac{1}{2}$ i/s with a better frequency balance and less of the bass and top emphasis, but with a little low frequency tape noise and extreme high frequency tape hiss which showed that the playback response was still affecting things a bit. At the two lower speeds, record-play quality was even more obviously unclean, with intermodulation products of some kind "clogging up" the high frequency response. Also "drop outs" were very obvious on the top track, and these certainly had not been noticed on the play only tests.



At no time was there any suspicion of speed unsteadiness. A sustained musical note sounded dead on pitch although there was this constant feeling of slight roughness. I can usually recognise the effects of under-biassing, overmodulation or various types of tape flutter, but this was different, and I proceeded with my measurements with some interest to try and uncover the exact cause of the trouble.

Fig. 1 shows the fluttergrams or pen recordings of short-term speed variations at the three tape speeds. It will be seen immediately that the flutter is well above the specification at all speeds and at the two lower speeds in particular it has an almost completely random quality which prevents it being recognised as "gargle" or "warble", symptomatic of cyclic speed variations due to rotating parts of the tape drive mechanism. It is this random frequency modulation of the high frequencies which is responsible for the roughness noticed at the two lower speeds. The July review of a recorder using the type 80 deck had



(Continued on page 31)



INTERESTED IN MONEY?

Want the best in Tape Recorders and Hi-Fi without wasting your money? Object to paying high interest rates? Object to paying for servicing? Tried Howard Tape Recorders?

You can buy from us on FREE H.P. TERMS UP TO 18 MONTHS ** You pay NOTHING for delivery, anywhere in the U.K. ** You pay NOTHING for servicing in the first 12 months ** You get special cash terms ** You deal with the biggest Tape Recorder Specialists in the country, who have sold more machines over the last 10 years than any other dealer, for one simple reason — WE GIVE YOU THE BEST TERMS YOU CAN GET.

Think we are lying? Go on, risk 3d.—write or phone us now for free brochures and full details of all our offers. If we don't convince you, we'll buy you a new straight-jacket—you deserve it.

218 HIGH ST. BROMLEY KENT

RAVensbourne 4000/4477

HOWARD

TAPE RECORDERS . CAMERAS . HI - FI

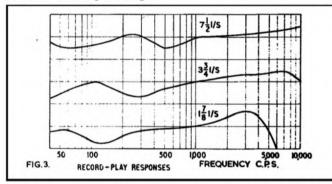
Equipment Reviewed—(continued)

shown excellent wow and flutter figures, and I therefore looked to see what differences there were between the type 80 and type 90 decks.

Removing the head cover revealed one very obvious difference: the individual head pads had been replaced by a long block of foam rubber, faced with a fabric ribbon, and I would guess that there is some "stick and release" effect, or resonance between the tape tension and the rather "live" foam, which is particularly affecting the central record head (separate record and play heads are fitted to ease switching problems and to allow cross-recording from track to track without trouble from bias break through).

Test tapes recorded to the CCIR 100, 200 and 400 microsecond time constants were used to plot the responses shown in fig. 2. The solid curves are for the top track, and the dotted curves for the bottom track. Agreement between top and bottom track responses was very close, but both showed the bass and top rise noticed in the listening tests. Readings were fairly steady on the top track, but there was a very slow wander in level of about plus or minus I dB which seemed to be due to up and down movement of the tape caused by the pressure pad

System-noise and hum was only 28 dB below test-tape level on the bottom track and 30 dB below test-tape level on the top track at 71 i/s. The difference is due to the extreme low-note equalisation in the two channels, and both hiss and hum are exaggerated by the boost at the extremes of the response range.



The record play response of fig. 3 show peaks and dips which shift down the spectrum as the tape speed is reduced; these are caused by the short pole-face heads used in this recorder (see July review and my article in April '62 issue). The high frequency roll-off (compared to the play-only responses of fig. 2) indicates that bias is near optimum at the highest speed, and this was confirmed by peak-level recording tests which showed that a level 14 dB above test-tape level could be recorded with only just perceptible waveform distortion. At this level the record level meter pointers were just entering the red overload sector of the

Measurement of the bias voltage across the record heads indicated that the bias was slightly above the recommended 40V. Thus underbiassing is not the prime cause of the roughness noted in my listening tests. Further recording tests, however, continued to show slight distortion and intermodulation, even at 7½ i/s, where tape flutter effects were quite low. CRO tests at a fixed playback level, compared with known properly recorded tapes, indicated that tapes recorded on this machine were considerably over-modulated even when the record level meters were not allowed to kick above mid-scale.

It was eventually found that correct level recordings were made with the meter needle hardly leaving the stops, and with absolute peaks barely reaching the -12 dB mark. Steady tone tests had shown that the calibration of the meter was correct, so that these tests prove that it is the dynamics of the meter or the time-constant of the associated circuits

(Continued on page 33)

SUBSCRIPTION RATES

The Subscription rate to The Tape Recorder is 30s. per annum (within the British Isles) and 32s. 6d. per annum overseas (U.S.A. \$4.50). This includes a free copy of the annual index. The same rates apply to Hi-Fi News.

The Tape Recorder, 99 Mortimer Street, London, W.1



SAVBIT ALLOY saves wear on soldering iron bits

The world-famous copper loaded alloy containing 5 cores of noncorrosive flux, that saves the soldering iron bit. Ersin Multicore Solder is also available in high tin quality alloys. 60/40 in 22 s.w.g. for printed circuits, transistors,

THE HANDY DISPENSER

Easy to find in the tool box-simple to use. Virtually a third hand for tricky soldering jobs.15 feet 5-core 18 s.w.g. ERSIN MULTICORE SAVBIT alloy in a continuous coil used direct from free-standing dispenser. 2/6 each

SAVBIT SIZE 1 CARTON

Contains approximately 45 feet of 18 s.w.g. SAVBIT. It is also supplied in 14 s.w.g. and 16 s.w.g. Obtainable from radio and electrical stores. 5/- each



BIB WIRE STRIPPER AND CUTTER

Strips insulation without nicking wire, cuts wire cleanly, adjustable tomostthicknesses. Splits extruded pla-

stic twin flex. 3/6 each

MULTICORE SOLDERS LTD.

MULTICORE WORKS · HEMEL HEMPSTEAD · HERTS. (BOXMOOR 3636)





It's tense in the studio before the tapes begin to roll (and Telefunken stands by to capture every sound in thrilling high-fidelity)

HERE IS A LOT of work to be done, and tape-recorders, and their long experience is after the musicians and artists have left, Telefunken's work still continues. No wonder that top studio engineers like Telefunken, it's the machine the professionals trust. Precision-made, capturing every sound and nuance, they are the perfect instruments for the job. And you can't achieve that overnight. Telefunken made the world's first

There is a range of 6 models from 43 gns to 95 gns. Write for free descriptive brochure and price-list

WELMEC CORPORATION LIMITED

27 CHANCERY LANE · LONDON WC2 Telephone: CHAncery 9944

built into every machine. Telefunken were first, and they still are, manufacturing taperecorders with studio features for you to have at home.

Telefunken manufacture a wide range of tape-recorders and accessories for amateur and professional use.

Call in at your dealer and hear them Telefunken has sound quality taped.

demonstrated. Examine their ease of operation. See how easily they will integrate into your present sound system. Telefunken will amaze you with its sheer breadth of range, the fidelity of its reproduction. There is a Telefunken tape-recorder for you, equal-in quality to your favourite music.





Tape Recorder Service—Contd.

increases the treble response. Quite a small difference in bias setting

can make a great improvement in overall response.

Hum is a problem that needs some care in solution. It is first necessary to check the heater balance control. This is a pre-set resistor situated (on the 75-15) roughly at the centre of the machine, viewed from below. It is against the vertical screening plate, easily accessible. The procedure is to run the machine at the higher speed on playback, with no tape loaded, adjusting for minimum hum, as measured with a valve-voltmeter at the output. To reduce hum still further, it may be necessary to reverse the wires to the solenoid, and to adjust the head screening flap.

The 76 requires no heater balance control, as the heater supply is DC. The use of the transistorised input stage also makes for a better noise factor. However, the minor points mentioned above still apply, and should be checked.

Much of the foregoing also applies to the Stereo 77 model, which, apart from its push-button assembly, is similar to the 75-15 and 76. There are, however, a number of small but important changes in the later model, the 85, and for details of both these machines, we shall have to spend a little more time and space than is available here. Till next month, then . . .

Equipment Reviewed—(continued)

which are at fault. I would hazard a guess that the circuits are OK, and were designed for the light-movement meters used on the mono machines, but that the heavier edge-type meter pointers are not correctly indicating true peak levels. (See articles by Grahame Balmain in August, September and October '62 issues).

Comment: Last month we had a recorder which had been designed "by ear" and which sounded all right despite some rather poor frequency responses. This month we have one where all the facilities of a well equipped laboratory have been used during the design stages, but nobody has had time to take it into a quiet corner and live with it, to sort out the little snags which are not revealed by steady-state meter readings, but which the ear can pick out straight away as "something wrong"

I think a little attention to the pressure pad system, a check on the meter dynamics and a slight re-distribution of the frequency correction between the record and play circuits will make this recorder live up to its very professional finish and styling. A. Tutchings.

Readers' Problems

Poor Erasure on the Viscount

Dear Sir, I was interested in your reply to E. H. of Swansea, in the November issue of Tape Recorder, regarding faulty erase on his Elizabethan tape recorder. I have experienced the same trouble with my Wyndsor "Viscount", which defies all remedy.


Both right- and left-hand erase heads of its Collaro Mk IV deck have been thoroughly cleaned, and the HF, bias and erase oscillator valve (6BW6) changed. Is it possible that the information you gave, concerning the erase feed capacitor, can apply in this case?

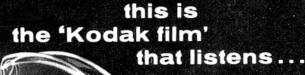
Yours faithfully, A. C. M., South Benfleet.


The poor erasure on your Wyndsor "Viscount" has a different origin than in the case of E.H., Swansea, with his Elizabethan. In your case there are four separate capacitors which could be faulty-and if your recordings on clean tape are also below standard, the likelihood is that you will have to replace at least three of these. Luckily, they are quite inexpensive. The reason for the poor recording is incorrect bias, which can be caused by the two 0.002 mfd capacitors associated with the primary of the oscillator transformer, or the anode feed capacitor, which is 197 pF, and fairly critical. (But unless the last mentioned is leaky, which can be proved by disconnecting, erase should not be impaired.) Best cure is to replace the two 0.002 mfd caps and the 0.007 mfd across the secondary. Use good quality, 500V WKG capacitors in these positions, and if necessary to replace the anode feed capacitor, use disc ceramicons, a 250 pF and a 47 pF in parallel, because 197 is not a preferred value.

(Continued on page 35)

stereo tape deck. Three speeds, three heads, four amplifiers. Four-track and two-track models. High and low universally acknowledged leader—that's the Tandber mixer inputs and cathode follower outputs. 'On and Sound-on-sound simultaneous respect, beautifully made—unsurpassed precisior STEREO TAPE DECK the connoisseur, and playback. Fully professional engineering-strictly for tape, monitoring. ANDBERG record evel every







... and it plays back exactly what it hears. No more, no less. The uncanny trueness of Kodak Sound Recording Tape comes primarily from an oxide layer of consistent thickness, manufactured to a tolerance of 20-millionths of an inch. The emulsion coating technique is the same as that used in producing multilayer emulsions for Kodak colour films, world-famous for their quality, uniformity, dependability. You like Kodak colour, and you'll like Kodak sound. Kodak Sound Recording Tape is available now at leading Kodak dealers. "Expose" a roll of it soon ... and listen.



Kodak

SOUND RECORDING TAPE

Kodak Limited, London.

Readers' Problems

Microphone Mismatching

Dear Sir, I am experiencing some difficulty with hum in tape recordings made on my Hi-Fi system. I use a Collaro Studio Tape-Deck with the Mullard Type "C" Tape Preamplifier. The hum is present on replay when the recording is made with the BM-3 (Japanese) Crystal Microphone connected to the appropriate input jack of the Tape Preamplifier. However, when the signal from the Tape Recorder Output of a Heathkit AA-60 (American) control unit is fed into the high level (Radio) input jack of the Tape Preamplifier, the recordings when replayed are quite satisfactory. Also when the microphone, control unit and power amplifier are used as a PA system, the results again are satisfactory. I wonder if you can help me eliminate this hum from my recordings.

Yours faithfully, A. J. V., Poona.

The hum you are experiencing when recording through BM-3 (Japanese) crystal microphone, Mullard Type "C" preamp to Collaro Studio Deck is almost certainly due to severe mismatch of microphone to

As the input impedance of the Mullard Type "C" is nominally 2.2 megohms, I would suggest that there is a high resistance connection in series with the microphone at some point. The actual connections to jacks, microphone connector, etc., are easily checked. But the BM-3, in one version, has a "stud" fixing, with screw clamp, relying upon the pressure of the fitting to maintain electrical contact. This is hardly the most satisfactory way of connecting a crystal microphone, and I would advise you to first make a temporary direct connection of the cable from the microphone capsule to the connecting léad inner, and to connect the outer screen to the other capsule lead, isolated from the casing. Also, if this is the switched version, bypass the switch.

If the hum now disappears, resume the original state by connecting each joint individually, until the hum returns, to show which connection is at fault.

If, when bypassing these possible sources, the hum is still present, check the actual capsule connections, with especial regard to the rivets. Great care must be taken not to break these-they cannot be re-soldered by normal methods, and an attempt to use the greater heat necessary for aluminium solder would ruin the crystal.

Finally, ensure that the microphone lead is not too long, and, if the reduction in gain can be tolerated, shunt the input, near the grid connection of the 1st stage, with a 2.2M resistor.

A Squeaking Effect

Dear Sir, I have an Ekco RT 366 tape recorder which has been giving considerable trouble due to a squeaking effect that occurs about once a second. It does not seem to be a mechanical fault as it is affected by the volume control. I have replaced several capacitors and inserted a new valve at the first stage, but the noise continues. Please could you advise me as to what may be wrong.


Yours faithfully, D. D., Tottenham.

The intermittent "squeaking effect" on your Ekco RT366 is probably due to high grid loading of the first stage. If the fault is apparent with the machine switched to Playback and the screened lead from the switch to the 0.04 mfd coupling capacitor disconnected, replace the 10 Megohm resistor which is the grid load. You can quickly check the cathode conditions by short-circuiting the corrector coil, but even a high-resistance joint at the coil ends would hardly give these particular symptoms.

As you say you have replaced relevent capacitors, I am presuming the fault is not the coupling capacitor from the anode of the EF86 to the next stage. This is a prevalent cause of the fault, but this usually progresses rapidly to distortion, hum and weak signals. Reason it vanishes when the EF86 is removed is the change in conditions, not the lack of voltage.

Superimposition on the EL3527

Dear Sir, I recently decided to add superimposition facilities to my Philips EL3527 by switching the erase head out of circuit and substituting a shunt resistor of equivalent value. Not having a reliable meter, I wrote to Philips' Birmingham branch to discover the impedance of the head. I was informed that this was 500 ohms. I experimented with shunts of this, and similar values, but for some reason the set-up (Continued on page 37)





-The most reliable and easy to use.

All metal—beautifully plated—compact in size mounted on flock covered base. Easily and permanently attached to your tape recorder. Ferrograph, Vortexion, Reflectograph and Wearite decks already have fixing holes for the Bib splicer.

Complete with razor cutter only 18/6

Clamps hold the magnetic or leader tapes in the precision cut channel—no danger of damaging the edges—most important with 4 track recordings. Right angle and oblique cutting slots are provided to facilitate editing to a syllable.

The Blb tape splicer saves tape and makes

editing a fascinating hobby.

More Bib splicers have been sold in recent years than any other make. It is incorporated in the "Scotch" Tape Accessory Kit and is used by recording studios and broadcasting organisations.

MULTICORE SOLDERS LTD.

MULTICORE WORKS, HEMEL HEMPSTEAD, HERTFORDSHIRE

THE RECORDER CO.

for best machines on advantageous terms

£ s. d. £ s. d. Gns. 4-TRACK STEREO/MONAURAL Ferrograph 424 1 12 0 8 13 2 110 Sony TC 500 1 6 0 8 6 8 106)epos	sit	12 M Pays			Cash
Ferrograph 424 . 1 12 0 8 13 2 110 Sony TC 500 . 1 6 0 8 6 8 166 Grundig TK 46 . 10 12 0 7 15 7 99 Telefunken 97 . 10 0 0 7 9 7 95 Siemens Mod. 12 9 16 0 7 4 8 92 Sony TC 200 . 8 19 0 6 3 4 79 79 79 79 79 79 79		£	s.	d.				
Sony TC 500	4-TRACK STEREC	OMC	NA	LUE	RAL			
Grundig TK 46 10 12 0 7 15 7 99 Telefunken 97 10 0 0 7 9 7 95 Siemens Mod. 12 9 16 0 7 9 5 95 Philips EL3534 9 16 0 7 4 8 92 Sony TC 200 8 19 0 6 3 4 79 2-TRACK STEREO/MONAURAL Brenell STB 1 12 0 0 9 0 0 £120 Ferrograph 422 11 12 0 8 13 2 110 Telefunken 98 10 0 0 7 9 7 95 MAINS 2-TRACK Brenell 5 Type 'M' 9 5 0 6 18 7 88 Ferrograph SA/N 8 19 0 6 13 10 85 Telefunken 85 8 15 0 6 10 8 83 Grundig TK41 8 0 0 5 17 11 75 Brenell 5/2 (Meter) 7 15 6 5 16 7 74 Brenell 5/2 7 5 0 5 8 8 69 Truvox 92 7 5 0 5 8 8 69 Reps R10 6 4 0 4 12 11 59 Grundig TK14 4 2 0 3 1 5 39 Grundig TK14 3 13 6 2 15 2 35 Wyndsor Trident 3 10 0 2 11 11 33	Ferrograph 424 .	. 11	12	0	8	13		110
Telefunken 97 10 0 0 7 9 7 95 51 51 52 53 53 54 54 54 54 54 54		. 11						106
Siemens Mod. 12	Grundig TK 46 .	. 10				15		99
Philips EL3534				0				
2-TRACK STEREO/MONAURAL Brenell STB I								
2-TRACK STEREO/MONAURAL Brenell STB I	Philips EL3534 .							
Brenell STB I	Sony TC 200	. 8	19	0	6	3	4	79
Brenell STB I	2-TRACK STEREO	MC	NA	UF	LAL			
Ferrograph 422 11 12 0 8 13 2 110 Telefunken 98 10 0 0 7 9 7 95 MAINS 2-TRACK Brenell 5 Type "M" 9 5 0 6 18 7 88 Ferrograph 5A/N 819 0 6 13 10 85 Telefunken 85 815 0 6 10 8 83 Grundig TK41 8 0 0 5 17 11 75 Brenell 5/2 (Meter) 7 15 6 5 16 7 74 Brenell 5/2 7 5 0 5 8 8 69 Truvox 92 7 5 0 5 8 8 69 Truvox 92 7 5 0 5 8 8 69 Truvox 92 7 5 0 5 8 8 69 Telefunken 95 6 4 0 4 12 11 59 Grundig TK18 4 2 0 3 1 5 39 Grundig TK18 4 2 0 3 1 5 39 Grundig TK18 3 3 6 2 15 2 35 Wyndsor Trident 3 10 0 2 11 11 33						0	0	£120
MAINS 2-TRACK Brenell 5 Type 'M' 9 5 0 6 18 7 88 Ferrograph 5A/N 8 19 0 6 13 10 85 Telefunken 85 8 15 0 6 10 8 83 Grundig TK41 8 0 0 5 17 11 75 Brenell 5/2 (Meter) 7 15 6 5 16 7 74 Brenell 5/2 (Meter) 7 15 6 5 16 7 74 Brenell 5/2 7 5 0 5 8 8 69 Truyox 92 7 5 0 5 8 8 69 Truyox 92 7 5 0 5 8 8 69 Grundig TK18 4 2 0 3 1 5 39 Grundig TK18 4 2 0 3 1 5 39 Grundig TK14 3 13 6 2 15 2 35 Wyndsor Trident 3 10 0 2 11 11 33								
Brenell 5 Type "M" 9 5 0 6 18 7 88 Ferrograph 5A/N 8 19 0 6 13 10 85 Telefunken 85 8 15 0 6 10 8 83 Grundig TK41 8 0 0 5 17 11 75 Brenell 5/2 (Meter) 7 15 6 5 16 7 74 Brenell 5/2 7 5 0 5 8 8 69 77 Truvox 92 7 5 0 5 8 8 69 89 Reps R10 6 4 0 4 12 11 59 Telefunken 95 6 4 0 4 12 11 59 Grundig TK18 4 2 0 3 1 5 39 39 Grundig TK14 3 13 6 2 15 2 35 Wyndsor Trident 3 10 0 2 11 11 33		. 10		0				
Brenell 5 Type "M" 9 5 0 6 18 7 88 Ferrograph 5A/N 8 19 0 6 13 10 85 Telefunken 85 8 15 0 6 10 8 83 Grundig TK41 8 0 0 5 17 11 75 Brenell 5/2 (Meter) 7 15 6 5 16 7 74 Brenell 5/2 7 5 0 5 8 8 69 77 Truvox 92 7 5 0 5 8 8 69 89 Reps R10 6 4 0 4 12 11 59 Telefunken 95 6 4 0 4 12 11 59 Grundig TK18 4 2 0 3 1 5 39 39 Grundig TK14 3 13 6 2 15 2 35 Wyndsor Trident 3 10 0 2 11 11 33	MAINS 2-TRACK							
Ferrograph SA/N 8 19 0 6 13 10 85 Telefunken 85 8 15 0 6 10 8 83 Grundig TK41 8 0 0 5 17 11 75 Brenell 5/2 (Meter) 7 15 6 5 16 7 74 Brenell 5/2 7 5 0 5 8 8 69 Truvox 92 7 7 5 0 5 8 8 69 Reps R10 6 4 0 4 12 11 59 Grundig TK18 4 2 0 3 1 5 39 Grundig TK18 3 13 6 2 15 2 35 Wyndsor Trident 3 10 0 2 11 11 33		9	5	0	6	18	7	99
Telefunken 85 8 15 0 6 10 8 83 Grundig TK41 8 0 0 5 17 11 75 Brenell 5/2 (Meter) 7 15 6 5 16 7 74 Brenell 5/2 7 5 0 5 8 8 69 Truvox 92 7 5 0 5 8 8 69 Reps R10 6 4 0 4 12 11 59 Grundig TK18 4 2 0 3 1 5 39 Grundig TK18 4 2 0 3 1 5 39 Grundig TK18 3 13 6 2 15 2 35 Wyndsor Trident 3 10 0 2 11 11 33								
Grundig TK41								
Brenell 5/2 (Meter) 7 15 6 5 16 7 74 Brenell 5/2 7 5 0 5 8 8 69 Truvox 92 7 5 0 5 8 8 69 Reps R10 6 4 0 4 12 11 59 Grundig TK18 4 2 0 3 1 5 39 Grundig TK18 4 2 0 3 1 5 39 Grundig TK14 3 13 6 2 15 2 35 Wyndsor Trident 3 10 0 2 11 11 33								
Brenell 5/2 7 5 0 5 8 8 69 Truvox 92 7 5 0 5 8 8 69 Reps R10 6 4 0 4 12 11 59 Telefunken 95 6 4 0 4 12 11 59 Grundig TK18 4 2 0 3 1 5 39 Grundig TK14 3 13 6 2 15 2 35 Wyndsor Trident 3 10 0 2 11 11 33	Brenell 5/2 (Meter)							
Truvox 92 7 5 0 5 8 8 69 Reps R10 6 4 0 4 12 11 59 Telefunken 95 6 4 0 4 12 11 59 Grundig TK18 4 2 0 3 1 5 39 Grundig TK14 3 13 6 2 15 2 35 Wyndsor Trident 3 10 0 2 11 11 33	Brenell 5/2						8	
Reps R10 6 4 70 4 12 11 59 Telefunken 95 6 4 0 4 12 11 59 Grundig TK18 4 2 0 3 1 5 39 Grundig TK14 3 13 6 2 15 2 3 Wyndsor Trident 3 10 0 2 11 11 33		. 7		0		8		69
Telefunken 95 6 4 0 4 12 11 59 Grundig TK18 4 2 0 3 1 5 39 Grundig TK14 3 13 6 2 15 2 35 Wyndsor Trident 3 10 0 2 11 11 33		. 6	4	0	4	12	11	59
Grundig TK14 3 13 6 2 15 2 35 Wyndsor Trident 3 10 0 2 11 11 33		. 6	4	0	4	12	11	59
Grundig TK14 3 13 6 2 15 2 35 Wyndsor Trident 3 10 0 2 11 11 33	Grundig TK18 .			0		- 1		39
Wyndsor Trident 3 10 0 2 11 11 33	Grundig TK14 .							
Ferguson 3200 2 16 6 2 0 10 26						11		
	Ferguson 3200 .	. 2	16	6	2	0	10	26

If unable to call, write for free brochure, send deposit now for quick delivery or telephone SWI 4977 for FREE HOME DEMONSTRATION

	De	posi	it	12 M		hly		
	£	5.	d.		S.		Gns.	
MAINS 4-TRACK				- 7				
Grundig TK40	8	0	0	5	17	11	75	
Reps R10	7	5	0	5	8	8	69	
Truvox R94	7	5	0	5	8	8	69	
Philips EL3549	6	12	0	4	17	6	62	
Truvox R84	6	4	0	4	12	11	59	
Grundig TK23	4	15	0	3	10	10	45	
Philips EL3541/H	4	12	0	3	5	10	42	
Truvox R64	4	2	0	3	- 1	5	39	
Elizabethan LZ29	4	0	0	2	19	10	38	
Philips EL3541	3	15		2	16	9	36	
Fidelity Major de Luxe	3	13	6	2	15	2	35	
Ferguson 3202	3	10	0	2	11	11	33	
Philips "Star Maker"	2	16	9	2	2	7	27	
BATTERY								
Uher 4000S	9	16	0	7	6	5	93	
Ficord 202	7	0	ŏ	ś	3	10	66	
Butoba MTS	7	ŏ	ŏ	5	3	10	66	
Stuzzi Magnette	6	4	ŏ	4	12	ii	59	
Optacord 414 Bat/Mains		19		3	14	0	47	
Stella ST470	2	15	ŏ	í	19	2	25	
Philips EL3585	2	io	5	i	17		24	
TRUVOX HI-FI TAP	'Ε	UN	NITS					
TWIN-TRACK								
PD.93 Mono	6	4	0	4	12	11	59	
PD.97 Stereo	8	19	0	6	3	4	79	
FOUR-TRACK								
PD.95 Mono	6	4	0	4	12	11	59	
PD.99 Stereo	8	19	0	6	3	4	79	
	-	.,	-		3		.,	

H.P. also over 18 and 24 months

3 speeds— $7\frac{1}{2}$, $3\frac{3}{4}$ and $1\frac{7}{8}$ i.p.s. Matches any external amplifier or headphone. Recording level meter. 4-digit counter. Autostop. Superimposition mi facilities. Forward facing speaker.



NEW TRUVOX MODEL

We will be pleased to demonstrate this fine model or send full details.

Open Saturday until 6 p.m .- Friday 6.30 p.m.

FREE DELIVERY PART EXCHANGE

(Dept. R) 188 WEST END LANE, WEST HAMPSTEAD, LONDON, N.W.6

Telephone: SWI 4977

Nearest Station: West Hampstead, Bakerloo Line



Alive to every sound

Like the ears of this wary fox, the Grampian DP4 microphone is sensitive to an extremely wide range of sounds. With its uniform frequency response from 50 to 15,000 c/s, the reliable, medium-priced DP4 will greatly improve the standard of your recordings.



also for broadcasting, public address and call systems.

DP4

Low impedance microphone, complete with connector and 18 ft. screened lead £8. O. Q. Medium and high impedance models . . . £9. 0. 0.

A complete range of stands, swivel holders, reflectors and other accessories is available.

GRAMPIAN—sounds like the real thing!

Write or phone for illustrated leaflets:

GRAMPIAN REPRODUCERS LTD

Hanworth Trading Estate, Feltham, Middlesex. Feltham 2657



Readers' Problems

did not work. I then wrote to their London branch and was told that I could not cut the erase head from the circuit. I would be grateful if you could tell me why this is.

Yours faithfully, J. E., Birmingham.

It is not possible to substitute the erase head of the EL3527 for a shunt resistor as the coil-windings in the head play an important role in the oscillator circuit. It would, however, be satisfactory to insert a non-magnetic shim between the head-facing and the tape. However, we do not favour this method and think it better to re-design the oscillator circuit to operatin a shunt-fed mode, so that it can be substituted by a resistor for superimposition. A more recent method is to employ \(\frac{1}{2}\)-track operation and parallel-play, but this would entail much more ambitious changes.

Intermittant Wow

Dear Sir, I am the owner of a Ferrograph tape recorder, which has not been extensively used, and is nearly three years old. Recently wow occurs when the instrument is first switched on, disappearing after five or ten minutes. If the machine is left for some time without use the trouble is not evident. I have scrupulously followed all the cleaning operations described in the instruction book and am unable to discover the cause of the trouble.

Yours faithfully, W. F., Edmonton.

You do not state which model this is, but we presume, from its length of service, it is one of the later series 4 decks. The probable cause is a need for lubrication, and as you say you have the Ferrograph handbook, there is no need for us to go into detail in this respect.

Although you say that you carry out the cleaning most scrupulously, we presume this to mean the top deck parts only, and suspect that you have not attempted to clean or oil the lower motor bearing. The problem arises when a bearing runs at a certain heat. If the machine is standing for some time, it is not always apparent until after two or three recording sessions, then shows up on initial play, as you describe, disappearing as the machine warms up.

Check, particularly, the flywheel bearings and the lower bearing of the capstan motor.

It is worthwhile inspecting also the engagement lever of the idler wheel assembly and the two small return springs, to make sure of positive engagement. A smear of grease at the selector rod can help here.

Magnetised Heads

Dear Sir, I have a Philips EL3536 stereo tape recorder which has given very good service until recently. Now, when recording from my radio tuner, the recording level has to be advanced almost half-way to obtain reasonable modulation, instead of a quarter, as has been usual. Also, the recordings have begun to suffer from loss of high and low frequencies. I have inserted a new EF86 valve, and cleaned the heads, but this has had no effect. I should be obliged if you could tell me where I might look for the fault.

Yours faithfully, S. P., Walsall.

Either reduction of HF bias, or a severely magnetised head, appear to be the most suspect causes of the trouble on your EL3536. There are a number of tests that can be made to determine the fault. First, if a pre-recorded tape of known high quality plays back well, and at full modulation level, the head is not likely to be magnetised. If the replay is poor, the head should be de-gaussed. This should, in any case, be regular procedure for the enthusiast, even on a machine such as yours, which has a preventative decay circuit.

Next, check the erasure by playing through a fully modulated tape, while switched to Record, and note if complete erasure is obtained on the first run-through. If the erasure is poor, swop over the oscillator with the other EL84 and check again. From this point it gets rather complicated so we can only hope that the fault is no more serious than suggested above.

PLEASE MENTION THE TAPE RECORDER WHEN REPLYING TO ADVERTISEMENTS

YOUR TAPE DEALER .

Specialists in Hi-Fi Equipment and Tape Recorders

CHELSEA RECORD CENTRE

203 KINGS ROAD, S.W.3 FLA 2596

Open till 8 p.m. (except Thursdays)

Disc and Tape Reproducing Equipment and Tape Recorders by Leading Manufacturers

Custom Built Installations

All High Fidelity Requirements and Services Available
Estimates Free Personal Service

Custom High Fidelity

371 Green Lanes Palmers Green N.13 PALmers Green 5228



FOR ALL LEADING AUDIO EQUIPMENT

call, write, or telephone

hampstead HIGH-FIDELITY
91a Heath Street, Hampstead, London N.W.3 Telephone HAMpstead 6377

ENGLAND'S BIGGEST T/R SPECIALISTS

HOWARD

218 HIGH ST. - BROMLEY - RAV. 4000



ALL LEADING MAKES IN STOCK

Cash or Easy Terms
LONDON'S FINEST SERVICE
207 EDGWARE ROAD, W.2
PAD 3271/2

152-153 FLEET STREET, E.C.4. FLE 2833 33 TOTTENHAM COURT ROAD, W.I. MUS 2605

★ PART EXCHANGES WELCOMED ★

- ★ ALL MAKES Hi-Fi and Tape Recorders supplied ★ PART EXCHANGES. Terms 12, 18 or 24 months ★ SONY Specialists. Full Range Stocked ★ GUARANTEED Recorder Repair Service
- MAC'S CAMERA SHOPS LIMITED

250-252 KING STREET, HAMMERSMITH, LONDON, W.6
RIV 8581-2 Hours 9-6 Thursday 9-1

SHEEN TAPE REGORDER CENTRE

SPECIALISTS IN TAPE RECORDERS, ACCESSORIES, HI-FI EQUIPMENT YOUR CENTRE FOR FRIENDLY HELP—SALES AND SERVICE

8 STATION PARADE, SHEEN LANE, SHEEN, LONDON, S.W.14 Showrooms Open until 7 p.m.

PROSPECT 0985
(Opposite Mortlake Station S.R.)

CROYDON'S

TAPE RECORDER CENTRE

All leading makes in stock, Hi-Fi equipment, cabinets, etc. Service agents for AKAI Tape Recorders

SPALDING ELECTRICAL LTD.,

352/354, Lower Addiscombe Road, CROYDON.

ADDiscombe 1231/2040

A NEW RANGE OF TUNERS by...

armstrong

224 FM TUNER

Self powered with full provision, including space on the chassis, for simply plugging in an Armstrong Stereo Multiplex Decoder when regular stereo transmissions begin. Featuring precision tuning meter, dual audio outputs with pre-set gain control on each, and exceptional sensitivity. The styling is similar to the 223 Tuner as illustrated. Price £22.10.0

Coverage 87-108 M/cs.

SPECIFICATION Sensitivity 1.5 µV for 20 db quieting.

Output Stages

0-2 volts variable to match any amplifier or tape recorder. R.F. Stage, Two IF Amplifiers, Limiter Stage and Foster Seeley Discriminator.

223 AM-FM TUNER (illustrated)

Identical in performance to the 224 above but with the addition of the Medium Price £28.15.0 waveband.

FM Band as the 224 above.

AM Band

Coverage 180-600 metres.

SPECIFICATION Sensitivity 5µV for 20 db quieting.

Automatic Variable
Selectivity 2 to 8 K/cs. depending on signal strength.

Built in Heterodyne rejection filter.

The new 224 FM Tuner and 223 AM-FM Tuner are designed to provide outstanding facilities and per-formance with any tape recorder or amplifier.



Optional cases of teak and vinyl-hide are available for all models.

222 STEREO-AMPLIFIER-a new Integrated Stereo Amplifier matched in styling and performance to the NEW Armstrong Tuners. Price £27.10.0

Vortexion WVA

Full descriptive literature available from Dept. No. RFT.

Warlters Road, London, N.7. Telephone: NORth 3213

FRANCIS OF **STREATHAM**

* Brenell Stereo STR'I	£120
* Brenell Stereo STB, I * Brenell Mk. V Model M	88 gns.
* Brenell Mk. V Series 2	69 gns.
Cossor 1603	28 gns.
Cossor 4 Tr. 1604 2 sp	39 gns.
Cossor 4 Tr. 1605 4 sp	62 gns.
Elizabethan 'Popular'	22 gns.
Elizabethan LZ29	36 gns.
Ferguson 3200	26 gns.
Ferguson 3202 4 Tr. 2 sp.	33 gns.
* Ferrograph 422 or 424	110 gns.
* Ferrograph Series 5	85 gns.
Fidelity Playmaster 2 Tr.	20 gns.
Fidelity Playmaster 4 Tr.	23 gns.
Grundig TK6	65 gns.
Grundig TKI4	35 gns.
Grundig TKIS "Magic Ear"	39 gns.
Grundig TK23 4 Tr Grundig TK40 4 Tr	45 gns.
Grundig TK40 4 Tr.	75 gns.
Grundig TK4I 2 Tr	75 gns.
Grundig TK46 4 Tr. St.	99 gns.
Philips 3541 4 Tr.	36 gns.
Philips 4 Tr. 3541/H	42 gns.
Philips 4 Tr. 3549	62 gns.
Philips 4 Tr. stereo 3534	92 gns.
Philips Starmaker 4 Tr.	27 gns.
	105 gns.
Robuk	36 gns.
*Simon SP5	93 gns.
Sony 200	79 gns.
Stella 458 4 Tr	39 gns.
Stella 459 4 Tr	62 gns.
Stella 456	28 gns.
* Tandberg Series 6	HO gns.
* Tandberg Series 7	93 gns.
*Telefunken 55	43 gns.
* Telefunken 85 de luxe	83 gns.
* Telefunken 96 4 Tr.	62 gns
* Telefunken 97 + Tr. Stereo	95 gns.
* Telefunken 98 Tr. St.	95 gns.

Vortexion CBL Ster	•••	£160.0.0
Wyndsor Trident	٠	33 gns.
TRUVO	×	
R.92 2 Tr. Recorder		69 gns.
*R.94 4 Tr. Recorder *PD.93 (2 Tr.) or PD.9	. ;;	69 gns.
Tr.)	• (-	59 gns.
*PD.97 (2 Tr.) or PD.99 (4 Tr.) Stereo		79 gns.
BATTERY POR	TAR	FS
Cossor 1621		26 gns.
Philips 3586	::	25 gns.
Loewe Opta 414 (Mains/Battery/Car)		47 gns.
* Butoba		66 gns.
• Fi-Cord 202		66 gns.
Stella 471		26 gns.
Stuzzi Memo-Cord Uher 4000S	::	25 gns. 93 gns.
* Microphone		75 gile.
MAINS POWER	PA	-KC
Philips Carlle Car		

€93.13.0

Tape Decks by Brenell, Wright & Weaire.

Tape to disc and copy service

LEADING STOCKISTS OF EQUIPMENT FOR

TAPE and HI-FI

... and NO EXTRA FOR CREDIT TERMS

* Minimum Deposit

★ No Interest or Service Charges on H.P. up to 18 months ★ Free Service during Guarantee Period

MICROPHONES,

MIXERS, ETC		
Grampian Reflector		£6.0.0
Grampian Ribbon		£11.10.0
Grampian DP/4 Dynam	nic	€8.0.0
Lustraphone VR/64		€7.17.6
Lustraphone LFV/59		€8.18.6
Simon 'Cadenza' Ribbo	n	£10.10.0
Resio Ribbon		£10.2.0
Resio Cardioid Dynami	ic	£10.15.6
AKG Stereo D.77A		£15.10.0
AKG D.19C		£17.10.0
TSL 3 Channel Mixer		€2.7.6
Grundig Mixer Stereo		18 gns.
AKG K 50 Headphones		€7.10.0
Also in stock micropho	nee	by
ACOS, FILM INDUS		
TELEFUNKEN, etc.		

All WALGAIN PRODUCTS

TAPES & ACCESSORIES Standard, Long, Double, Triple Play in all sizes by all leading makers.

DEFLUXERS BY WEARITE, WALGAIN

Pre-recorded Tapes by Columbia, H.M.V., and all E.M.I. Labels, Saga,

Tutor-tope, etc.
Bib, Bond and E.M.I. splicers. Matching transformers. Plugs, sockets, etc.
Prices subject to alteration as announced

o STANDS OF ALL TYPES

HI-FI DEPT. STEREO AND MONO

MAPLIFIERS—
Quad HMY Pye Rogers
Leak Aveley Armstrong
Tripletone Scott B & O
Chapman Eagle
TUNERS
Quad Rogers Pye H.M.V.
Leak Aveley Armstrong
Chapman B. & O. Tripletone
LOUDSPEAKERS
Quad Pye Rogers W.B. Kef
Wharfedale Goodmans Tannoy
Colrad Lowther Mordaunt
Leak Lockwood

MOTORS, PICKUPS

Tannoy EMI Lenco Shure Decca Stereo Pickering Garrard Goldring Connoisseur Decca Deram Philips Ortofon Acos Ronette B & O SME Mk. II ADC BSR

All types of Diamond and Sapphire styli, stereo and mono. Microlifts, Gar-rard, Goldring and Acos Pressure Gauges. Disc Preener. Acos Dust Bug. Cabinets by Record Housing and G.K.D.

169-173 STREATHAM HIGH ROAD, LONDON, S.W. 16

Between St. Leonard's Church and Streatham Station

STReatham 0466/0192

Please note this is our only address

TRADE

"Tru-Cord" Name Change

T APE Recorder Centre (Blackpool), have announced a change of name for the *Tru-Cord* recorders they are handling in this country. To avoid confusion with a similar trade name they have altered it to Q-Cord

LCC Contract for Rank Language Laboratory

ORK commences this spring to install a Rank Language Laboratory at the City of Westminster College. Comprising 16 booths and a control console the complete laboratory will cost £2,450. Described in our issue of December 1963, the units are claimed to be the first specifically designed for education, and are the result of four-way collaboration between Rank Audio Visual, Raymond Hart Associates Limited, Intra Design Limited, and Truvox.

Library Cassettes

FOLLOWING the news of reduced tape prices Agfa have just rintroduced a plastic library cassette. Attractively designed, it provides a neat and sturdy way of storing recordings. The cassettes are available to all purchasers of Agfa tape at an extra cost of 2s. 6d. Manufacturers: Agfa Limited, Deer Park Road, Wimbledon Factory Estate, London, S.W.19.

Grundig Open New Showrooms

N EW and larger showrooms were opened, early last month, by Grundig. Situated at 15 Orchard Street, London, W.1, they will take the place of the firm's new Oxford Street premises which closed just after Christmas. The new showrooms provide space to house a wide range of tape recorders, radios, radiograms, and dictating equip-

B.S.R. Acquire Scottish Factory

S.R. Limited recently announced the acquisition of a factory B S.R. Limited recently announced the large of 180,000 sq. ft. the at East Kilbride, Scotland. With a total area of 180,000 sq. ft. the factory is expected to give employment to at least 500 personnel by December 1964, and has potential capacity for a staff of over 5,000. The company hope to gain a substantial share of the contracts for equipment in a £900,000,000 scheme to modernise and expand British telephone services.

Cosmocord Export Microphones

RDERS for a total of 20,000 Mic 48 crystal microphones were received recently by Cosmocord Ltd., from Canada and the United States. This compares with the 22,000 Mic 40's that were sold in all markets during the whole of 1962.

Change of Address

HE Precision Instrument Company, of Palo Alto, California, have THE Precision instrument company, or their European Sales Manager, T. D. Dalzell. He can now be contacted at Oak Gables, Cannon Hill, Windsor Road, Maidenhead, Berkshire. Telephone Maidenhead 22217. The company manufacture a wide range of instrumentation tape recorders.

CITY & ESSEX BRITAIN'S FINEST Recorder Repair Specialists RECORDER CENTRES See Page 10

YOUR TAPE DEALER .

WIMBLEDON'S

TAPE RECORDER CENTRE

Agents for: FERROGRAPH, VORTEXION, SIMON, BRENELL, GRUNDIG, PHILIPS, COSSOR, ETC.

GET IT TAPED THE EXPERT WAY—By letting us install your apparatus

TEL-LEE-RADIO

LiBerty 4946

220 The Broadway, WIMBLEDON, S.W.19

-Country and Provincial -

BOURNEMOUTH

NATIONAL RADIO

66 Holdenhurst Road, Bournemouth

Tape, Hi-Fi & components

· Tel. 25232



Specialists in High Fidelity 150 HIGHER BRIDGE STREET Phone: 23093

BOLTON

CHELTENHAM

MODERN RADIO (Cheltenham) LTD.

Service and Hi-Fi Dept.

40/42, St. James Street

Ferrograph, Revox, Telefunken and Truvox always in stock

TELEFUNKEN appointed Service Agent. Phone: Cheltenham 21216/7

COVENTRY & DISTRICT GO-OPERATIVE SOCIETY LTD.

HIGH FIDELITY SOUND EQUIPMENT TASTEFULLY DISPLAYED FOR YOUR "BROWSE AROUND" ENJOYMENT

All leading makes: Amplifiers, Control Equipment, Loud-speakers, Cabinets, Tuners, Microphones, Tape Recorders and Ancillary Items in stock or quickly obtainable.

Coventry & District Co-operative Society Ltd., High Fidelity Sound Section, Electrical Dept., First Floor, Central Premises, Corporation Street, Coventry Tel. Coventry 24031-10 lines

R.E.S. (COVENTRY) LTD.

SPECIALISTS IN HIGH FIDELITY and all makes of Tape Recorders

All leading makes of High Fidelity Equipment stocked and demonstrated under ideal conditions. * The Best Selection—Terms and After Sales Service in the MIDLANDS.

R.E.S. (Coventry) Ltd. 128 Far Gosford St.

Coventry 28781/2

FARNHAM, SURREY

LLOYD & KEYWORTH LTD, The Record Shop

26/7 Downing Street, Farnham, Surrey. Telephone: Farnham 5534 SURREY AND HAMPSHIRE'S HI-FI DEALERS

TAPE RECORDER CENTRE (HALIFAX)

Stock all the best Tape Recorders; Hi-Fi Equipment; Tape; L-P Records, etc.

DEMONSTRATIONS DAILY BY EXPERT STAFF 2 years FREE SERVICE ON NEW RECORDERS over £35

30 King Cross Street, Halifax.

'phone 66832

To avoid any possible confusion arising between our excellent products and any other manufacturers goods, the name "Tru-Cord" has been replaced, by the name "Q"-Cord.



Type 203 Price 34gns complete

WILL OPERATE IN ANY POSITION

Weight only 5 lb. size 10" . 4" . 10". Supplied with dry-cells, radio lead, cct. diagram, inst. book, and grade one microphone, empty spool and tape.

BE SURE YOU HEAR THESE MACHINES BEFORE YOU DECIDE UPON A PORTABLE. THE QUALITY IS COMPARABLE WITH A PORTABLE. THE QUALITY IS COMPARABLE WITH MAINS MACHINES AT SAME PRICE AND HIGHER

C. BRADDOCK LTD., 266 WATERLOO ROAD, BLACKPOOL, LANCS.

All discerning dealers will stock the "Q"-Cord, write for your nearest dealers name Agencies required, Midlands, South and West of England.

Q-CORD

THE FINEST MAINS/BATTERY PORTABLE RECORDER UNDER £40

Response, 60c/s to 12,000c/s 60-10,000c/s + 3db.

44" spools, over 2 hrs. playing time, Speed, 34"/sec. constant enabling "Dubbing" and replay of pre.rec. tapes.

Unique, wide range tone control.

Wow and flutter, < .5% RMS., normally better than this modest claim. Sig/noise > 50dbs. (from tape).

Inputs for mic, radio, phono, diode, 50K, 2mv.
Output, speaker, low level, phones.
Powered from, dry cells, AC adaptor, 6/12volt car battery.

(6v. accumulator also, on 203 which also, has remote control fitted)

Type R119K Price 33 gns. complete



Always in stock an unrivalled selection of

- Tape Recorders
- Hi-Fi Equipment
- Tapes
- Microphones

Free demonstrations—Honest advice



Sony 521—7‡, 3‡ i.p.s		 £130	4	0
Akai M6-71, 31 i.p.s		 136	10	
Pair extension speakers for above		 31	10	0
*Telefunken M.97-71, 32, 12 i.p.s.		 99	15	0
*Tandberg Series 7-74, 32, 14 i.p.s.		 97	13	0
Sony 464 CS-71, 31 i.p.s		 98	14	0
Philips EL.3534-71, 32, 12, 12 i.p.s.		 96	12	0
OUTSTANDING TWO-TRACK RECORDER TELEFUNKEN M98. SI RECORD/REPLAY HEADS. ALL F/	PAF	99	15	

STEREO TAPE UNITS

*Ferrograph 422 U, 2 track-71, 31 i.p.s	£115	10	(
*Ferrograph 424 U, IT playback-71, 31 i.p.s.			
*Tandberg Series 6, 2 or 4 track—7½, 3½,	115	10	
Sony 464 (one replay amplifier)-71, 31 i.p.s.	75	12	(

FOUR TRACK MONO TAPE RECORDERS

*Telefunken	M.96-7	, 31.	1 i.p.s			£72	,	•
Philips EL.35	49-71.	34. 17	. # i.p.	S		65	2	
Philips EL.35	41-3£ i	.p.s. c	nly			37	16	
Philips EL.35	41/H-3	1 i.p.s	. only			44	2	
Elizabethan	LZ.29	(illu	strated)—7±.	32.	37	16	
Elizabethan l	Popular 4	100-3	i.p.s.	only		26	5	0

TWO TRACK MONO TAPE RECORDERS

*Reflectograph Model A (3 head system)— 7½, 3½ i.p.s		5	
*Vortexion WVB (3 head system)-71, 31 i.p.s.	110	3	
*Vortexion WVA standard system—7½, 3½ i.p.s	93	13	
*Ferrograph 5A/N (modernised)-71, 31 i.p.s.	89	5	
*Telefunken 85 "The Classic"-71, 31 i.p.s	87	3	ì
*Telefunken 95-71, 32, 17 i.p.s	61	19	i
Elizabethan LZ.30-74, 32, 17 i.p.s	33	12	,
Optacord 403 (with monitoring)-32, 12 i.p.s.	47	5	1
Elizabethan Popular 200-31 i.p.s. only	23	2	-
Sony TC.103—7‡, 3‡ i.p.s., with built-in medium wave radio	66	3	
*Telefunken "Automatic" with automatic	F2		

ALSO AVAILABLE-**BATTERY RECORDERS**

*Butoba MT.5—32, 12 i.p.s		 €69	6	
Optacord 414 (inc. Mains)-32 i.p.s	. only	 49	7	0
Philips EL.3585—17 i.p.s. only		 25	4	0
Stella ST.470-17 i.p.s. only		 26	5	

*Microphones EXTRA.

HI-FI IN STOCK

- Quad
- · Leak
- SME
- Rogers, etc., etc.
- Garrard
- Telefunken

TAPES

- Philips Scotch
- EMI, etc., etc.

All types of Microphones.

For free delivery, competent demonstrations, good after sales service, and the best of Hire Purchase terms call at:-



82 High Holborn, London, W.C.I

Open from 9 to 5.30 weekdays Close 12.30 Saturdays

Telephone: CHAncery 7401

CLASSIFIED ADVERTISEMENTS

No responsibility will be accepted by the editor, the publishers, or the printers of "The Tape Recorder" for the quality of any goods offered, bought, or exchanged through the medium of these columns, or for any failure in payment, etc., though the greatest care will be taken to ensure that only bona fide advertisements are accepted.

Advertisements for this section must be pre-paid and accompanied by a postal order, money order, or cheque. The rate is 6d. per word with a minimum charge of 7s. 6d. Box numbers may be used for an extra charge of 1s. 6d. The trade rate is 9d. per word, plus 2s. for a box number, conditions on application. Send replies to box numbers, c/o "The Tape Recorder", 99 Mortimer Street, London, W.1.

Advertisements for the March issue must arrive not later than February 3rd.

SITUATIONS VACANT

Tape Recorder Specialists have a vacancy for a junior salesman with previous experience. Apply The Manager, R.E.W. Earlsfield Ltd. 266-8, Upper Tooting Road, London, S.W.17. Tel. BALham 9174/5

TAPE EXCHANGES

Join in the world's greatest hobby of today. Open up your own Tape Station by joining Worldwide Tapetalk, 35, The Gardens, Harrow. S.A.E. for particulars.

FOR SALE

Mylar Tape. Example: 7 in. 2,400 ft., 22s. 6d., P. & P. 1s. 6d. S.A.E. for list. Leda Tapes, 12 Montague Road, E.11.

"Tape Recorder", Volume 1 and Volume 2, complete in binders, good condition. Best offer secures. Box No. 364 (London).

Fi-Cord 101 with transcriber, foot control, lapel microphone, stethophone. Little used. Cost £86. Accept £50. Box No. 362 (Herts.)

Ferrograph Model 808 as new, absolutely perfect £93. Box No. 363 (London).

Complete vols. No. 1, 2, 3, 4, loose bound and Nos. 1, 2, 3, 4, 5, of vol. 5. "The Tape Recorder"—immaculate condition, any offers. C. J. Sage, 20, Dawlish Drive, Pinner, Middx.

Clearance of surplus equipment, first reasonable offer accepted for any of the following items, all in first class condition. Quad AM tuner, pair STC 4035 Microphones (600 ohms) one with floor stand: AKG, D88 stereo microphone; Shure M33–5 pickup cartridge: two pairs of S.G. Brown "Type K" headphones. Box No. 364 (London).

TRADE

Vortexion WVA/S Recorder, mono R/P plus stereo replay, list £112; new, maker's guarantee, 85 gns. cash. Brenell series 5, new, 59 gns. Heathkit equipment. Several slightly used loudspeakers. Buswell & Son, Rothwell, Northants.

(Continued overleaf)

BRAND NEW TOP QUALITY 100% TESTED RECORDING TAPE

(As supplied to the Far East Broadcasting Corp.) All English tages now P.V.C. All American tages now Acetate and Mular

	Size	Length	ENGLISH	AMERICAN
STANDARD PLAY	3"	150'	2/6	
	5"	60G'	9/-	8/-
	53"	90C'	11/6	10/9
	7"	1200'	16/-	15/-
LONG PLAY	3"	220'	3/-	
	5"	900'	11/6	11/-
	52"	1200'	16/-	15/-
	7"	1800'	23/-	19/-
DOUBLE PLAY	5"	1200'	21/-	16/-
	52"	1800'	24/-	19/~
	7"	2400/	20/	241

Post and Packing I/- per Spool. 4 or more post free Money refunded in full if not delighted (refund still never ever requested) SPECIAL OFFER. Brand New Stereophonic Tape Recorders

Retail price 48 gns, our price £24.0.0 Guaranteed for 12 months N. WALKER, 28 Linkscroft Ave, Ashford, Middx. Tel: Ashford 53020

YOUR TAPE DEALER -

LEICESTER ALL YOUR HI FI REQUIREMENTS

H.M.V. QUAD LEAK TANNOY MORDAUNT WHARFEDALE GOODMA ROGERS LOWTHER Speakers by: GOODMANS

Tape: FERROGRAPH REFLECTOGRAPH SIMON BRENELL
Record Department: ALL LABELS-PARASTAT SERVICE. GRUNDIG

LEICESTER CO-OPERATIVE SOCIETY LIMITED, High Street, Leicester.

Tel: 20431

W.B.

STOCKPORT -

FAIRBOTHAM & CO. LTD.

47 LOWER HILLGATE

FERROGRAPH, REVOX, TANDBERG, BRENELL, SIMON, TRUVOX, SONY, PHILIPS, MAGNAVOX, GRUNDIG, TELEFUNKEN

> All models on comparison demonstration Evening demonstrations by appointment

MANCHESTER LANCASHIRE HI-FI Limited

and now incorporating The Tape Recorder Specialists

DIXONS ELECTRONIC (Sales and Service) 8 DEANSGATE next to Grosvenor Hotel

TAPE RECORDERS and HI-FI

The Largest Electrical Store in the North enham

OPEN FRIDAYS TILL 8 O'CLOCK

158 NEW BRIDGE STREET, NEWCASTLE UPON TYNE I Telephone: 29866

WESTWOOD'S

46 GEORGE STREET

PHONE: 47783

PETERBOROUGH, NORTHANTS

Tel: 5643/5644

CAMPKINS RECORD SHOP

RECORD TAPE AND HI-FI EQUIPMENT SPECIALISTS

NEW ADDRESS

15 LONG CAUSEWAY

LARGE STOCKS

(IN CITY CENTRE)

PLYMOUTH

TOM MOLLAND LTD.

102 CORNWALL STREET

Phone 69282

FERROGRAPH, REVOX, TANDBERG, SIEMENS, AKAI, UHER, SONY, B & O STEREOMASTER, FI-CORD, AND

The largest selection of Hi-Fi equipment in the West

HAMILTON ELECTRONICS

TAPE RECORDERS 35 LONDON ROAD

TEL. 28622

SOUTHAMPTON

CLASSIFIED ADVERTISEMENTS

Cinesmith Depolariser demagnetises your record/playback heads in situ. Use occasionally for better recordings without hiss and with background silent as the grave no matter how often played. From your dealer or Cinesmith Products, Regent Street, Barnsley, £2 5s. Write for leaflet.

Pre-recorded tapes. Unique complete catalogue listing all makes, mono, stereo, $7\frac{1}{2}$ and $3\frac{3}{4}$ i/s including World Record Club tapes. Call for free copy or send Is. mailing fee. Dept. T.R.3, Teletape Ltd., 33 Edgware Road, W.2. Phone: PAD 1942.

Lee Electronics, The Tape Recorder and Hi-Fi Specialists, can now undertake Wow and Flutter Tests with their latest 'Gaumont Kalee' Wow and Flutter Meter. Test Report supplied. 24-Hour Service. Price -25s. 400 Edgware Road, Paddington, W.2. Paddington 5521.

Personalised Gummed Address Labels suitable for "mailers". Cost you only 7s. per 100 after your own design. Items sent post paid within five working days. For information or order, please write to: Studio 9, Fack, Stockholm 10, Sweden.

We specialise in Tape Recorder and Hi-Fi Repairs and offer a speedy service. Telesonic Ltd., 92 Tottenham Court Road, W.1. MUS 8177. Leading Hi-Fi Dealers.

A Unique Buy! Recording tape top brand, 53 in. 1200 ft. 19s. 6d. 7 in. 2400 ft. D.P. 28s. 6d. P. and P. Is. 6d. per spool. Bargains in all sizes. S.A.E. for list. E. C. Kingsley & Co., 132 Tottenham Court Road, London, W.1. Phone: EUSton 6500.

If quality matters consult Audio Supply Association for better terms. 60 page photographically illustrated Hi-Fi catalogue 4s. 6d. Part exchange, servicing. Your precious tapes transferred to unbreakable L-Ps by specialists. Specify requirements. 10 Clifford Street, London, W.1.

WANTED

Lee Electronics. The Tape Recorder and Hi-Fi Specialists wish to purchase good quality Tape and Hi-Fi Equipment for cash. 400 Edgware Road, W.2. Phone: PADdington 5521.

Highest cash prices offered for good quality Tape Recorders and Hi-Fi. See our ad. page this issue. R.E.W., 266 Upper Tooting Road, London, S.W.17.

STUDIO FACILITIES

Tape to Disc service, editing, and dubbing, all speeds. Studio available for musical groups. Outside recordings our speciality. Ilford Sound Recording Service, 63 Aintree Crescent, Barkingside, Ilford, Essex. Phone: CRE 8947 and GRA 5107. S.A.E. for list.

Rapid Recording Service, 78s. and L.Ps. from your own tapes. (48hour service.) Master Discs and pressings. Recording studio. Mobile recording van. Manufacturers of the Sleep-o-Matic Unit. Foreign language courses available for sleep-learning. Brochures and price lists on request from: Dept. T.R.21, Bishops Close, London, E.17.

Tape to Disc Recordings. Finest professional quality, 10 in. L.P. 35s. (32 min.); 12 in. L.P. 40s. (45 min.); 7 in. E.P. 17s. 6d. 48-hour Postal Service. S.A.E. for leaflet to: Deroy Sound Service, 52 Hest Bank Lane, Hest Bank, Lancaster.

HUM ON TAPE—POSTCRIPT

Graham Balmain was ill in bed when he wrote this, part three of his series. The diagram numbers skipped fig. 8 so we thought he, and our readers, might be amused at this possible cause of hum which he overlooked. Ed. Errata, line 15 should read:

> C_0 and the head series resistor R_h (see X in fig. 9) will remove hum

YOUR TAPE DEALER -

18 QUEEN STREET

SALISBURY

I. F. SUTTON

RECORDS - RECORDERS - HI-FI

421 SHIRLEY ROAD III EAST STREET

SOUTHAMPTON

Audio Electronics (Midlands) Ltd.

Specialists in Dictation Mcs., Tape Recorders, Inter-Com., Tapes and Accessories

Full After Sales Service on all Equipment PHILIPS, GRUNDIG, TRUVOX, UHER, ETC.

203 STAFFORD STREET WALSALL

Tel.: 21086

WORTHING, SUSSEX

We stock Hi-Fi Equipment by Leak, Quad, Goodsell, RCA, Acos, Garrard, Collaro, Tannoy, Wharfedale and Goodman and give fully comparative Demonstrations

BOWER & WILKINS LTD.

I Becket Bldgs., Littlehampton Road Worthington 5142

TAPE TO DISC SERVICES

The following are members of the Association of Professional Recording Studios who can be relied on to give satisfaction

MJB RECORDING & TRANSCRIPTION SERVICE

specialise in the production of microgroove records from Professional and Amateur recordings (Acetate copies; Mono and Stereo pressings). Extended playing times achieved by controlled cutting techniques. Studio, Mobile, "Off the Air" and all recording services. Detailed booklet available.

7 HIGH STREET, MAIDENHEAD (Tel: 25630)

TAPE RECORDERS - AUDIO EQUIPMENT - DISC CUTTING STD & LP FROM TAPE - STUDIO **FACILITIES - HIRE SERVICE - SALES - EXCHANGES**

MAGNEGRAPH

I Hanway Place, London, W.I.

Tel: LAN 2156

ADVERTISERS' INDEX

Agfa Ltd							 	 28
Armstrong Audio Ltd.				***	***		 	 38
C. Braddock Ltd							 ***	 40
A. Brown & Sons Ltd.							 	 31
B.A.S.F. Chemicals Ltd.						***		 11
City & Essex Tape Reco	order (Centre	s				 	 10
Chateau Productions L	td.					***	 	 35
Educational Recordings	Ltd.						 	 9
E.M.I. Tape Ltd							 	 12
Francis of Streatham							 ***	 38
Grampian Reproducers	Ltd.			***			4.74	 36
Heathkit							 	 3
Howard Tape Recorder	s						 	 30
Irish Tape (A. C. Farne	II Ltd.						 	 18
Kodak Ltd							 	 34
Mallory Batteries Ltd.							 	 24
Multicore Solders Ltd.							 	 31
N. Walker							 	 41
Philips Electrical Ltd.							 	 2, 43
Recorder Co							 	 36
R. E. W. Earlsfield Ltd.							 	 26
Scotch Magnetic Tapes							 	 4
Standard Telephones &	Cable	Ltd.					 	 20
Tandberg (Elstone Elect							 	 33
Tape Recorder Centre							 	 10
Tellux Ltd							 	 16
W. A. L. (Elstone Elect	ronics	Ltd.)					 	 40
Welmec Corporation L	td.						 	 32
Zonal Film (Magnetic C	oating	s) Ltd.					 	 5

Published by Miles Henslow Publications Ltd., 99 Mortimer Street, London, W.1 and printed for them by Portia Press Ltd., London.

Magnificent

Philips offer you today's top range of tape recorders





EL 3586 PHILIPS NEW BATTERY

Records and plays back anywhere, any time-even while being carried. All transistor for economical running and lightweight portability.

25 gns. Carrying case and mains unit available as optional extras

EL 3514

PHILIPS STARMAKER MAINS TAP RECORDER



The first mains tape recorder ever to feature the new, space-saving upright styling. Four track recording and playback.

27 gns.



This truly remarkable four-track tape recorder incorporates many advanced features. An ideal machine for the family man.

36 gns.

EL 3541/H PHILIPS FAMILY DE-LUXE TAPE RECORDER

All the features of the EL3541 plus the added advantage of a leathercloth-covered wooden cabi-



EL 3549 **PHILIPS** 4-SPEED HI-FI TAPE RECORDER

This all-transistor, 4-track, 4-speed tape recorder has no equal in the medium price class. Many professional features.



EL 3534 **PHILIPS**

4-SPEED HI-FI STEREO TAPE RECORDER -WITH MULTIPLAY

Impeccable stereo and mono sound plus multiplay-the feature that permits the combination of many monitored recordings on one track.




See the complete range at your Philips dealer's

ALL BEAUTIFULLY MADE BY



-THE FRIEND OF THE FAMILY

PHILIPS ELECTRICAL LIMITED, CENTURY HOUSE, SHAFTESBURY AVENUE, LONDON, W.C.2



BASF—first to produce magnetic recording tape, so opening up channels which affect every one of us. Today, the imagination, initiative and craftsmanship which made this possible are invested in maintaining BASF tapes at a standard of technical perfection unequalled throughout the world.

BASF magnetic recording tapes are recognized for qualities of dimensional and magnetic stability, full frequency response, negligible print through and mirror finish surface. The wide range ensures that there's a BASF tape for every type of machine and every possible requirement—INCLUDING YOURS.



SYMBOL OF AUTHENTIC SOUND

BASF CHEMICALS LIMITED
5a Gillespie Road, London N.5. TEL: CANonbury 2011