# studio sound

più cresc

più cresc

101

March 1976 355

\*\*\*\*

# AND BROADCAST ENGINEERING

americanradiohistory.con

DUCU

# SOUND REINFORCEMENT

Estudios Gema Barcelona

ondon Ments. AL5 5EL 64351 Telex 620323 Cadac.

# is the name of the sou

The most versatile console in the wo

The leaders in music and techniques.

The sound of the name

あたちのかい

1212222222222222 . 1111

5

1

-

888

i ni THE PROPERTY.

A Contraction of the contraction

EDITOR MICHAEL THORNE ASSISTANT EDITOR FRANK OGDEN EDITORIAL PRODUCTION DRUSILLA DALRYMPLE EXECUTIVE ADVERTISE-MENT MANAGER DOUGLAS G. SHUARD ADVERTISEMENT MANAGER TONY NEWMAN MAGAZINE SALES MANAGER DON BAILEY

# THE LINK HOUSE GROUP

LINK HOUSE, DINGWALL AVENUE, CROYDON CR9 2TA Telephon3: 01-685 2599 Telex: 947709, EXCHMART CROYDN Telegrams: Aviculture Croydon © Link House Publications Ltd 1976

© Link House Publications Ltd 1976 All rights reserved.

STUDIO SQUND is published on the 14th of the preceding month unless that date fails on a Sunday, when it appears on the Saturday.

#### DISTRIBUTION

STJDIO SOUND, published monthly, enables engineers and studio management to keep abreast of new technica' and commercial developments in electronic communication. It is available without charge to qualified readers; these are directors, managers, executives and key personnel actively engaged in the sound recording, broadcasting and cinematograph industries in any part of the world. Non-qualifying readers can buy STUDIO SOUND at an annual subscription of £5.80 (UK) or £6 (Overseas). Express (air mail) as follows (extra charge over paid or free subscription: Argentina (B). Angola (B), Australia (C), Austria (X). Barbados (B), Belgium (X), Sermuda (B), Botswana (B), Brazifi (B), Bulgaria (X), Canada (B), Chile (B), Colembla (B), Cyprus (X), Denmark (X), Finland (X), France (X), Ghana (B), Greece (X), Holland (X), Hong Kong (B), Hungary (X), Iceland (X), India (B), Indonesia (B), Japan (C), New Zealand (C), Nigerla (B), Monaco (X), New Zealand (C), Nigerla (B), Norway (X), Peru (B), Philippines (C), Poland (X), Portugal (X), Sri Lanka (B), Rumania (X), Singapore (B), South Africa (B), Spain (X), Sri Lanka (B), Sweden (X), Switzerland (X), Tanzania (B), Thailand (B), Trinidad (B), USA (B), Virgin Islands (B), West Germany (X), Yugoslavia (X), Zambia (B).

## Zonas

X Europe goes air mail regardless 2nd class air mail

- A £18.78 (12 issues)
- E £18.84 (12 issues)
- C £22.56 (12 issues)

#### BINDERS

Loose-leaf binders for annual volumes of STUDIO SQUND are available from Modern Bookbinders, Chadwick Street, Blackburn, Lancashire. Price is £1.50 (UK and overseas). Please quote the volume number or date when ordering.



Totał average net circulation of 8535 per Issue during 1974. UK 5663, overseas 2872.

# studio sound

# AND BROADCAST ENGINEERING

London is a good place to live. But in the music area particularly it has enjoyed an unusually prominent position for a long time—measured, if you like, in hundreds of years rather than record sales figures. Traditionally, it has been a clearing house for a vast range of musical styles and activities; at present, the spectrum feels at least as wide as anything else anywhere else. On the classical side, it enjoys more major orchestras than any other world city, with a correspondingly huge spread of more modest performing forces. These receive public and some private subsidy in order to survive, which is a fair solution to the daunting economic problem facing them. And despite the rising cost of admission, audiences are reasonable and comprised of all age groups.

As a result of what happened in and after 1963, London has become the centre of a flourishing music industry adrift from the old concepts and hierarchies of Tin Pan Alley, and a record and recording industry has grown up out of all proportion to what might reasonably have been expected. A lot of music is very loud. It means a lot to a lot of people. And it is anathema to a lot of others. But on it, and its continuing performance, depend the musicians who are the centre of the whole business.

Music in London has become a true popular culture: it is self-supporting and has a wide spread. But the electric folk music of our time has the misfortune not to appeal to the bureaucrats whose job it is to pass legislation of critical importance to its survival.

We are now faced with the spectacle of the Greater London Council imposing a ludicrous sound level limitation on performance and possibly on a studio control room. In their wisdom, they have assumed moral responsibility for our well being, which is one way if not the only or best one. But it is now painfully obvious from the lack of information about proceedings and the insistence on keeping any responsible press away from these discussions that the committee responsible is blundering into a decision it is neither qualified nor fit to make. There is apparently complete lack of open discussion with the many technicians and musicians in London capable of giving an involved, responsible and experienced viewpoint on the new music.

If the Leeds Corporation fiasco is repeated, live performance in London will stop, as by the same token should many acoustic events. The music will go elsewhere. What remains will be castrated. Of course, a state subsidy for the minority arts might rescue this ailing form. Lunchtime recitals by Black Sabbath CBE and Deep Purple in the V & A, tea provided in the interval.

Museums are for looking at, not living in.

This city is *alive*. Lobotomy is not the solution.

contents

# FEATURES

FEATURES	
LIVE SOUNDENGINEERING AND PRACTICE Frank Ogden	30
SURVEY: SOUND REINFORCEMENT SYSTEMS	34
SOUND AT THE ROYAL OPERA HOUSE Philip Leaver	48
SPEAKER TECHNOLOGY FOR SOUND REINFORCEMENT Dave Martin	50
AES 53rd CONVENTION, A PREVIEW	56

# COLUMNS

LETTERS	22
NEWS	24
AGONY	<b>38,</b> 66
WORK	40
REVIEWS	
SURREY ELECTRONICS STEREO DISC AMPLIFIER	44

Hugh Ford	44
ACCUPHASE M-60 MONOPHONIC POWER AMPLIFIER Hugh Ford	58
QUAD 405 POWER AMPLIFIER Hugh Ford	<mark>6</mark> 1

MARCH 1976 VOLUME 18 NUMBER 3

20



# WHY CHILTON MIXERS?

We are manufacturers in the true sense of the word; producing Teak Cabinets, Sheet Metal Work, Tooling, Front Panel and Printed Circuit Artwork etc., our products are accurate with an attention to detail that is second nature to us.

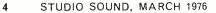
The popular M10/2 (10 in 2 out) portable mixer shown is supplied as a basic unit with 10 Line inputs inc PPM, Oscillator, LF/HF Equalisers, 1 Aux and PFL. You choose the number of Microphone or Gram inputs, the channels to have Presence, Switchable HF/LF Filters or Ducking. In addition a 2nd Aux channel, Talk-Back, and/or Compressors can be fitted.

Ring or write for full information, if however our standard range is unsuitable it may be modify one to suit your possible to requirements.

M10/2 Mk4 BASIC	2		$\pounds 365 \cdot 00 + VAT$
16 input version	• •		$\pounds 530.00 + VAT$
12 in 4 out Mk2	• •	••	$\pounds 580.00 + VAT$

MAGNETIC TAPES Ltd., Chilton Works, Garden Rd., Richmond, Surrey, TW9 4NS

Telephone 01-876 7957



}



The Monitor H.P.D. represents a further outstanding improvement of a loudspeaker system which has become regarded as a guality standard over the last 25 years by Recording Studios throughout the world. There is a very good chance that your favourite records and tapes were monitored on Tannoy Dual Concentric loudspeakers, and to select these superbly engineered, individually hand-assembled speakers for your music system assures you of the same professional performance.

	260 mm 10″	310 mm 12″	410 mm 15″
Power Handling Capacity*	50W	60W	85W
Frequency Response	27-20,000 HZ	25-20,000 HZ	23-20,000 HZ
Intermodulation Products	less than 2%	less than 2%	less than 2%
Impedance via Crossover network	8 ohms (5 ohms min.)	8 ohms (5 ohms min.)	8 ohms (5 ohms min.)

**'INTEGRATED PROGRAMME MATERIAL** 






The High Temperature Voice Coll The Tanoplas Surround assures absolute climatic stability gives low bass resonance with and great mechanical strength excellent mechanical stability and together with much improved power handling capacity.




Patented Magnetic Shuht combined with specially treated and selected steel gives maximum Tannoy twin gap system. Improves servitivity and dampion servitivity and dampion







High Power Crossover Unit with solid dielectric condensers throughout, combined with treble and roll-off controls.






# With their latest advance in VCR recording, Philips make pictures stand still.

PHILIPS

PHILIPS



Suppose there's a diagram you want to study closely on TV. Or a piece of action you'd like to take apart, frame by frame.

Can you do it with a VCR recorder?

Yes–now Philips have developed stopmotion for the new N 1501 Video Cassette Recorder.

The N 1501 also has time control, so you can record TV programmes while out of the office. And facilities for recording from a camera.

It's one of a full range of Philips VCR



machines covering every need, at prices from  $\pounds$  346.09 (ex VAT). The table on the right will help you choose the one

www.americanradiohistory.com

Simply years ahead.

that's best for you.

# Alice an establishment

We have been building mixers for a long time. It seems only yesterday that we were the newcomers in a relatively new industry. Today there are flurries of new names, faces, shapes, sizes and performances. Our original aim in business was to produce equipment to fulfil a specific requirement at a sensible economic cost. Over the years we developed three ranges of mixers to cover any eventuality: our AD series was always the 'production line' type mixer—the lowest possible cost for high performance. The latest version, ALICE 62/3, has a performance comparable to the best mixers anywhere at any price. Our SM system demonstrates our only failurewe tried to kill it off. Two years ago it was becoming obvious that because of the increasing cost of labour, a hand built mixer like the SM would soon become uneconomic. We stopped advertising it and developed a new system to take its place (at a development cost of many thousands of pounds). Our customers would not let it die and today we have a section of a factory devoted to these 'old fashioned' but delightful mixers.

Our modular system arose in the development lab from a study of production techniques and an investigation into distortion in transistor pre-amplifier systems. Shortly after its introduction, the IBA announced the setting up of its network of independent Local Radio stations.

We always prided ourselves on our versatility, so what con-stitutes an ideal broadcasting mixer? We decided to do it the hard way and start from first principles; after all, the IBA network was completely new and did not necessarily owe anything to previous broadcasting practice. The results of our efforts are a major portion of the ILR network equipped with ALICE, and a system of mixing and programme control as advanced as any in the World.

A radio station is a complex system consisting of a large number of separately functioning parts. To make it work as well as possible, it is necessary to insure the best possible interfacing of the elements. To do this, we undertake to supply the complete system and construct everything except the recorders. This represents an enormous development project that is only now drawing to a close, including items as diverse as distribution amplifiers, a precision clock system, telephone balancing systems, quality assessment monitor loudspeakers, test equipment and gram units. During this development period, we took time out to design and build a mixing system specifically for the new National Theatre on the South Bank and a sound switching system now in use in television and radio throughout the Middle East and Africa. The range of ALICE equipment is constantly growing and with the growth, we are ever mindful of the need to maintain adequate testing and quality control. Our new outside broadcast mixer is still on field trials and the prototypes of our A701 quality assessment monitor are starting to look somewhat sad with severe overdriving-but the equipment must work even under misuse.

We still maintain that we produce equipment to fulfil a specific purpose at a sensible economic cost-the only difference now is that there is more to choose from.


TED FLETCHER

Managing Director

ALICE BROADCASTING ALICE INSTRUMENTATION ALICE MIXERS

Alice (Stancoil Ltd.) Alexandra Road, Windsor Berkshire, England Telephone: Windsor 51056

STUDIO SOUND, MARCH 1976



14/4 **Custom Console based** on Mini Mixer modules.

STANDARD MIXER (October issue for illustration) 10 Input Channels, 4 Output Groups. Auxiliary Sends and Echo Returns. XLR Connectors to balanced Mic Inputs and Line Returns. Normalled Insert Jacks. Low Noise and High Output levels. Portable. Extension units, PPM's, Limiters etc. also available.

A Mini Mixer with a true

PROFESSIONAL STUDIO SPECIFICATION

South African Agents:

E. J. S. AUDIOVISUAL SERVICES 242 D. F. Malan Drive, Blackheath, Johannesburg Tel. 678-6613

Tel. 2165 and 3617

RAINDIRK LTD., Downham Market, Norfolk.

# POWER AMPLIFICATION **BY MUSTANG**



Our SS.100 and SS.50 are economical amplifiers with outputs of up to 150 and 80 Watts RMS into 8-15 ohms, typical THD figures being 0.1%, slewing rate >  $10v/\mu s$ , noise > 90dB down, zero level input, and full electronic protection.


Considering these points with their proven reliability and robust construction, plug in output transistors and driver board, optional balanced input and 100V line output, and virtually ex stock despatches we reckon we take some beating! Contact us now for the full technical specifications.

Manufacturers of mixers, integrated mixer amplifiers and slave amplifiers, studio power amplifiers, transformers, lighting control equipment and cabinets for the home and export markets. Contact us for full illustrated technical brochures.





# ...and this is standard equipment!



# **COMPARE YOUR REQUIREMENTS WITH** THESE FEATURES THEN **DESIGN YOUR MXT-200**

OR ASK US TO.


# **Input Facilities**

- Up to 15 plug in Mono, 2 group, or stereo input modules per combiner.
  Modules for Microohone, gramophone, Tape, Radio Cine and line sources.
  Exceptionally versatile bass and treble equalisation on one easy to use control.

- \* Linear motion fac∈rs for smooth mixing. \* Interlocked pre-fade listen switching.

## Output Facilities

- \* Mono or Stereo Combiners with large scale VU or PPM matering, fit two combiners for 2 group working.
- \* Linear motion fader and separate Bass and Treble controls for output s gnal adjustment.
- \* Line level output with high overload capability.
- \* Monitor Module with PFL/Output switching, headphone socket and ine level output.



# MXT-200 THE MIXER

The standard equipment is built up in 19 inch frames, each 9 modules wide. The frames may be stacked or placed end to end and housed in a console, rack or cabinet. You only order the input modules you now need. Additional modules may be plugged in the frames as your requirements change.

# ASK FOR FURTHER INFORMATION

AUDIX LIMITED WENDEN, SAFFRON WALDEN ESSEX CB11 4L9 TEL: SAFFRON WALDEN (0799) 40888 TELEX: 817444

audix

## MANUFACTURERS OF SOUND SYSTEMS AND ELECTRONICS

7

F

\$

8

7



AUDIO MEASURING INSTRUMENTS

RADFORD



### LDO3. LOW DISTORTION OSCILLATOR

A continuously variable frequency laboratory oscillator with a range 10Hz-100kHz, having virtually zero distortion over the audio frequency band with a fast settling time.

10Hz-100kHz (4 bands)

10 volts r.m.s. max.

150 ohms unbalanced

Specification:

Frequency range: Output voltage: Output source resistance: Output attenuation:

Output attenuation accuracy: Sine wave distortion:

Monitor output meter:

Mains input:

Size:

variable) 1% Less than 0.002% 10Hz-10kHz (typically below noise of measuring instrument) Square wave rise and fall time: 40/60 n.secs Scaled 0-3, 0-10 and dBV 110V/130V, 220V/240V

0-100dB (eight, 10dB steps plus 0-20dB

17" (43cm) x 7" (18cm) high x 8<sup>3</sup>/<sub>4</sub>" (22cm) deep £275.00

## LDO3B. LOW DISTORTION OSCILLATOR

As LDO3 but additionally fitted with output amplifier and transformer providing a 600 ohm floating balanced output. Unbalance: --80dB 1kHz, ---60dB 10kHz. £375.00

DMS3. DISTORTION MEASURING SET (illustrated above) A sensitive instrument with high input impedance for the measurement of total harmonic distortion. Designed for speedy and accurate use. Capable of measuring distortion products down to 0.001 %. Direct reading from calibrated meter scale.

File Folder (4 hondo)

#### Specification: Fr

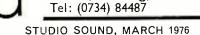
Frequency range:	SHZ-SUKHZ (4 Dands)
Distortion range (f.s.d.):	0.01 %-100 % (9 ranges)
Input voltage measurement	
range:	50mv-60V (3 ranges)
Input resistance:	47K ohms on all ranges
High pass filter:	12dB/octave below 500Hz
Power requirement:	2 x PP9, included
Size:	17" (43cm) x 7" (18cm) high x 8≩" (22cm)
	deep £225.00
HSV1. HIGH SENSITIVIT	Y VOLTMETER
Average reading: 10µV to 30	0V f.s.d £125.00
HSV2. HIGH SENSITIVIT	Y VOLTMETER

True r.m.s. reading: 10µV to 300V f.s.d. £175.00 AUDIO NOISE METER AND HIGH SENSITIVITY ANM1. VOLTMETER Average reading: 10µV to 300V f.s.d. Includes Wide band, Audio band, IEC curve 'A' and CCIR weighting networks. £150.00

AUDIO NOISE METER AND HIGH SENSITIVITY Δ N M2 VOLTMETER As **ANM1** but true r.m.s. reading £200.00 .. Size of all Voltmeters 114" x 74" x 71

Send for leaflets for further details :

**Radford Laboratory Instruments Ltd** ASHTON VALE ROAD, BRISTOL BS3 2HZ, AVON Tel. 0272 662301



Green, Reading, Berks. RG2 9BE

# **Roger Squire's** the specialists in deejay equipment for radio studios

# PROFESSIONAL EQUIPMENT AT COMPETITIVE PRICES FOR BOTH BROADCASTING STUDIOS-AND RADIO RECORDING STUDIOS



**DELIVERY ANYWHERE IN UK** plus **EXPORT SERVICE** Most items available ex-stock. Prices subject to change without notice.

Showrooms open Tuesday—Saturday Closed Mondays OPENING TIMES 10.00 a.m. - 5.00 p.m. LATE NIGHT WEDNESDAYS UNTIL 8.00 p.m.

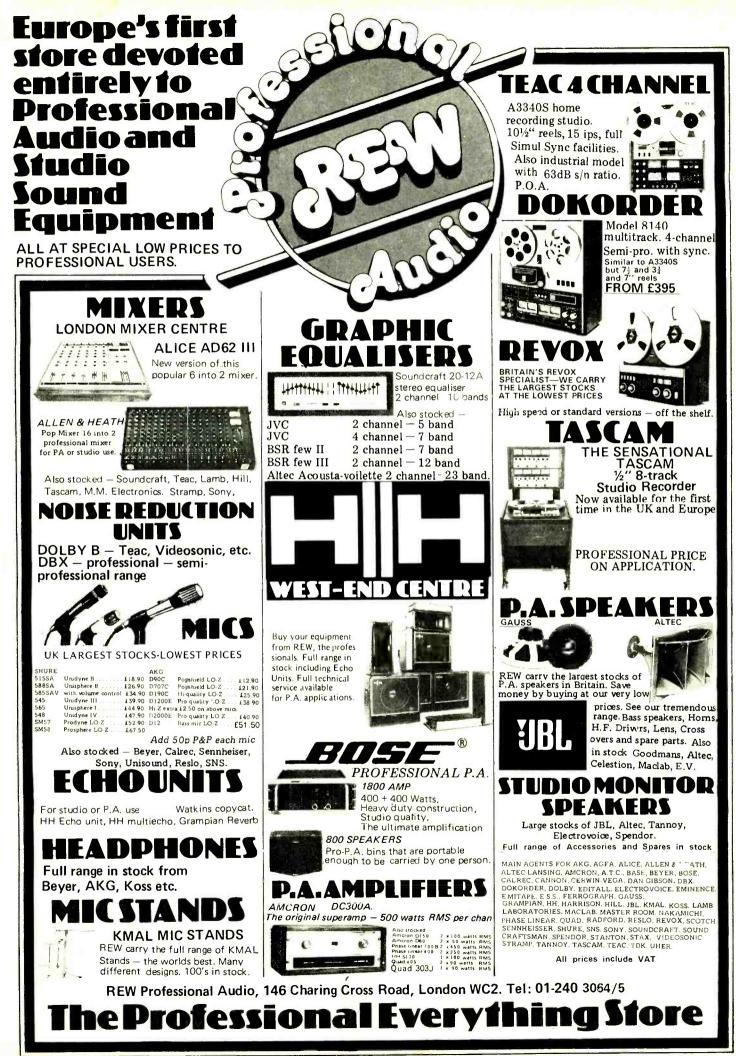
Talk to our Manager Terry Way. He knows about Radio Studios.

SOME ITEMS ALSO AVAILABLE FROM OUR MANCHESTER BRANCH.

STUDIO EQUIPMENT DIVISION 55 CHARLBERT STREET, LONDON NW8 6JN Telephone 01-722 8111

Roger Squire's

9



www.americanradiohistory.co

# Soundcraft-Series II



5-8 Gt Sutton Street London EC1V 0BX Tel: 01-251-3631/2/3 Telegrams: Soundcraft LDN EC1 Systems & Technology in Music Inc., 2025 Factory Street Kalamazoo Michigan 49001 USA Tel: (616) 382 6300

# TAKE YOUR PICK

BIAS ELECTRONICS and LEEVERS-RICH EQUIPMENT

Following the merger between the two companies we are pleased to announce that, with the increased production capacity now available we can offer the Leevers-Rich and Bias range of professional recorders on much shorter delivery. For all your requirements in the broadcast, studio and educational fields enquire about our range of 6.25mm recorders, cartridge machines and bulk erasers.



LEEVERS-RICH EQUIPMENT LIMITED incorporating BIAS ELECTRONICS 319 TRINITY ROAD, WANDSWORTH, LONDON SW18 3SL 01-874 9054



# WILMSLOW AUDIO

THE Firm for speakers !

Tannoy - Gauss - Radford - Kef - Goodmans -Celestion - Fane - Decca - Peerless - Baker, etc.

# From stock:

RADFORD ZD22 Zero distortion stereo preamp RADFORD HD250 High Definition Stereo amplifier RADFORD Low distortion oscillator

RADFORD Distortion measuring set

Expected soon: RADFORD ZD100 and ZD200, 150 watt and 250 watt per channel, zero-distortion power amplifiers!

(Speakers) Wilmslow Audio, Swan Works, Bank Square, Wilmslow, Cheshire

(P.A. etc.) Wilmslow Audio, 10 Swan Street, Wilmslow, Cheshire

(Hi-fi etc.) Swift of Wilmslow, 5 Swan Street, Wilmslow, Cheshire

Tel. Wilmslow 29599 (speakers), 26213 (Hi-fi, PA etc.)



# Current Dumping Strom Ablade Asservissement des étages générateurs de courant Stroomtoelevering

Whatever the language, "Current Dumping ' is a term that is rapidly becoming familiar to audio engineers and hi-fi enthusiasts.

To the engineer it means an end to such problems as crossover, crossover distortion, quiescent current adjustment, thermal tracking and transistor matching.

To the hi-fi enthusiast it means an

absolutely predictable and impeccable performance which cannot change with time.

Current dumping is another QUAD development.

Details from your nearest QUAD retailer or write directly to Dept. SS Acoustical Manufacturing Co. Ltd., Huntingdon, Cambs., PE18 7DB.

# **QUAD** for the closest approach to the original sound

QUAD is a Registered Trade Mark

ſ





A full frequency range graphic equaliser YOU can afford !!

For JUST £33.00 plus VAT You can tune out all unwanted noises at seven different frequencies!

Bring all your recordings, P.A., discos, lead guitar, bass guitar, organ, **anything** amplified to life at the touch of a **slider**!!

No more annoying amplifier noises — just clear, true sound! Frequencies from 60 Hz to 10 kHz! Cut or boost each frequency by maximum of 15 dB!

Hi and lo gain inputs, Powered by just two PP3 batteries which last for ages. Or built in mains power unit available at  $\pm 9.50 + VAT$ .

Try it and you'll buy it—it will change your concept of sound. Trade enquiries welcomed,

**Condensed Technical Spec.** condensed lechnical Spec. Max. output: terminated to  $600\Omega$   $\pm 10$  dB>1. 6 volts peak to peak, 2.5 volts R.M.S. Signal to noise ratio: input ter-minated with 47K resistor. All filters at max. better than -70 dB. Frequency response: All filters at central better than  $\pm 2$  dB. Filter slope: Better than  $\pm 13$  dB

per octave. Filter ranges: Max.  $\pm$  15 dB at 60, 180,480 Hz, 1, 2.4, 5 and 10 kHz.

that two batteries are included.

Name .	22	2	-	1	1	e,	1	2	2	1	2	-			1	1	2	2	t	•		2		•
Address	,	•	,	,	ł			2	•	è	ł	4	•	5		ł	1	ì	•	i	•	;	8	1
	66	ġ	•	•	è	4	•	ł	•	•	-	•	•)	•	•	,	1	•	•	,	ł	9	**	ł
Tel			2	5	È,	2		5	ŝ	Q	ę,	2	0	1	2	2	ç		2	3	1	3		ì



easy to use 10 different MODELS

> Mic(Low-Z, Hi-Z), Mag. Phono, NAB Tape, Active Equalizer, Line Amp, Power Amp.

From \$16.50 to \$43.50 Pro-NET(domestic) check your nearest distributor for local prices

**AUDIO MODULES** 

BUILD YOUR OWN Mixers, Consoles, or add on to old equipt.

Send for NEW Catalog over 280 items for Audio

# SESCOM foreign distributors:

Australia:	Klarion Enterprises Pty. Ltd., So. Melboure
Canada:	Chas. L. Thompson, Ltd., No. Vancouver BC
	John R. Tillon Lld., Scarbough Ont.
England:	Future Film Developments, London
Greece:	Laboacustica Hellas: Athens
Holland:	lemke Roots Import, Amsterdam
Italy:	Laboacustia Srl, Roma
Norway:	Roger Arnholl Studio a.s., Oslo

"QUALITY ENGINEERED SOUND PROUDUCTS" P.O. Box 590, Gardena, CA 90247 USA (213) 770 3510, TWX 910 346 7023

# *NOW* AMCRON *INTRODUCE THE* D150A!

- \* DC coupled throughout
- \* Drives into 1 ohm
- \* Rack mounting



- \* Stereo-Mono switch
- \* 200 watts per channel
- \* Ex-stock delivery

As a logical follow-up to the world-beating DC300A, AMCRON have introduced the D150A power amplifier to replace the old D150. This superb new amplifier will operate into load, down to 1 ohm, is DC-coupled throughout, provides up to 200 watts rms from one channel, and has newly designed heatsinks to handle the extra power. Other features include level controls on the front panel as well as a mains power switch, and mains warning lamp. On the rear of the D150A is a switch which allows the user to select either a Mono or Stereo operating mode. As a monitoring, or PA amplifier, the D150A is really a delight, and is said to be a 'Baby' DC300A! Certainly where the higher power of the DC300A is not required, the D150A is the obvious choice.

Our London stockists for all AMCRON equipment are REW (Audio Visual) Ltd., 146 Charing Cross Road, London WC2. Tel. 01-240 3883, and also at 10-12 High St., Colliers Wood, London SW19. Tel. 01-540 9684, and K. J. Leisure Sound, 48 Wigmore Street, London W1. Telephone 01-486 8263.

www.americanradiohistory.com

Or Direct to sole agents:



MACINNES LABORATORIES LTD.

MACINNES HOUSE, CARLTON PARK INDUSTRIAL ESTATE, SAXMUNDHAM, SUFFOLK IP17 2NL TEL: (0728) 2262 2615 ſ

# "I PAY LESS THAN 38p FOR A DUPLICATED C60 CASSETTE"

Recordings are equal in quality to major record labels

Stay as you areyou must be using duplitape

# DUPLICATING COSTS

1000 up 38p free mastering 500 up 40p 250 up 43p 100 up 46p including library case

Based on C60 length

Recordings are poor and inconsistent because cassettes are low quality and produced by "in cassette" method of copying. Also programme lengths are fixed not flexible

> USE duplitape FOR THE SAME "READY FOR RETAIL" QUALITY AS EMI, DECCA, CBS, ETC., WHO'S CASSETTES ARE ALSO RECORDED BY THE "LOOP BIN" METHOD. ANY PROGRAMME LENGTH FROM C1/2 TO C131 WITH ABSOLUTE CONSISTENCY.

# "I PAY MORE THAN 38p FOR A DUPLICATED C60 CASSETTE"

Quality is poor

Avoid bankruptcy----

bring your product

quality into line with

consumers' requirements

and reduce prime costs

Quality is good

You are too benevolent

Your regular duplicating company probably sub-contracts to duplitape. Pocket the difference-go direct

# duplitape

**5 PRATT STREET** CAMDEN TOWN LONDON, NW1 OAE Tel. 01-485 7833


STD 05732

**TELEPHONE 2983** 

# Tight budget's have some sound advice PORTABLE for a quotation.

**Specialists in Audio Control** equipment for the Broadcast and Sound Recording Industries

www.americanradiohistow.com








# sound reinforcement by

Grampian, proud to have been the pioneers in development of versatile plug-in module systems, cater for the actual needs of the installation engineer and the lasting satisfaction of the user. Over 40 years experience in manufacturing.



GRAMPIAN REPRODUCERS LTD. HANWORTH TRADING ESTATE FELTHAM, MIDDLESEX. TELEPHONE 01-894 9141 x219

# Broadcast pattern audio jackfields from Future Film Developments



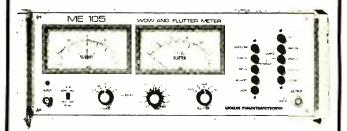
ALSO Audio Patch Cords • Microphone Cable • Installation Cable • Multiway Cable • Post Office & Rendar Jacks • Cable Markers • Lever Keys • Linear Faders • Cannon Connectors • Preh Connectors • Tuchel Connectors • Switchcraft Connectors • Military Tri-Lock Bayonet Connectors • Audio Attenuators • Wahl and Weller Soldering Irons • PML Microphone Accessories • Hellermann Sleeves and Tools • Crimp Terminals • Cable Drums • A.B. Engineering Wire Strippers and De-Solder Guns.

# FUTURE FILM DEVELOPMENTS, 90 Wardour Street, London W1V 3LE.

90 Wardour Street, London W1V 3LE. Tel: 01-437 1892 Telex: 21624



# WOW and FLUTTER METERS



Illustrated is the ME105, the very latest type of Wow and Flutter Meters manufactured by Woelke Magnetbandtechnik, Munich, Germany, and distributed exclusively by us in the U.K. Anyone concerned with the most accurate measurement of drift (down to plus/minus 0.1%) and wow and flutter (down to plus/ minus 0.03%) should be interested in the ME 105. Fuller details on application.

# LENNARD DEVELOPMENTS LTD. 206 CHASE SIDE, ENFIELD EN2 0QX MIDDLESEX Tel. 01-363 8238

# WE CARE FOR OUR REVOXES-WHY NOT LET US CARE FOR YOURS?

We can do anything you can dream up for the A77 within reason, and without detriment to the normal performance of the A77, such as:

- 1 Any speed from 30 i.p.s. down to  $\frac{15}{16}$  i.p.s. without any of the usual problems.
- Improving specifications to the most amazing standards for the professional user.
- 3 Pause control.
- Balanced line mic inputs with or without phantom speed up to 21 volts.
- 5 Cannon input and output.
- 6 RAPID SERVICE.

WE PROVIDE IMMEDIATE SERVICE TO THOSE WHO URGENTLY REQUIRE THEIR REVOXES.

Radio Recordings

Tel. No. 01-586 0064

ALL MACHINES WE REPAIR OR MODIFY LEAVE US WITH A SPECIFICATION SHEET

# SOUND INSTALLATIONS

Design, installation and commissioning of recording and broadcast studios, sound reinforcement equipment, theatre communication and other systems.

# SOUND EQUIPMENT

Supply and, where required, manufacture of equipment to customers' specifications.

We also specialise in television, lighting and other systems.

# PHILIP DRAKE ELECTRONICS LTD.

165 LANCASTER ROAD NEW BARNET HERTS Telephone: 01-445 1144

STUDIO SOUND, MARCH 1976 18






# 

# makers of the world's finest recording equipment\*

\* look at it closely . . . there's no alternative



MCI (PROFESSIONAL STUDIO EQUIPMENT) LTD, 21 CLAREMONT SQUARE, LONDON N1 91X 01-278 8190/99



# SOUND ECONOMICS With the new PMR2 Series consoles from ZOOT HORN

H.F., 3 turnover frequencies ± 15dB.

Sweep equaliser 1, 30 Hz—15 KHz  $\pm$  15dB.

Sweep equaliser 2, 30 Hz—15 KHz  $\pm$  15dB.

L.F. 3 turnover frequencies  $\pm$  15dB.

High and Low pass filters 12dB/Octave.

## Input Module Spec.

Frequency Response:—within  $\pm \cdot 25$ dB 20 Hz—20 KHz. T.H.D.:—Typically less  $\cdot 01\%$  for 0dB out. Headroom:—22dB for 0dB out.

## Other Module Options Include:-

- Stereo Disc and Tape inputs with continuously variable high and low pass filters.
- Auxiliary send and return with 4 band E.Q.
- Output module with stereo monitor facility.
   Foldback master module with 3 band
- Foldback master module with 5 band E.Q.
   P.F.L./Talkback/Stereo Monitor
- Compressor/Limiter.
- Sub-Mix module.


1

# Other Features Include:-

- 1, 2, 4 or 8 track routing.
- Illuminated v.u. (or P.P.M.) per channel.
   Modular construction.

# Overall Specification of System.

Frequency Response:—within  $\pm \frac{1}{2}dB$ 20 Hz—20 KHz. T.H.D. Typically  $\cdot$ 01 % for + 4dBm output. Output Clip Point + 28dBm balanced + 22dBm unbalanced. Noise:—For -50dBm input, + 4dBm output -75dBm.



31 STATION ROAD, LONDON, S.E.25. 5AH Telephone: 01-653 6018/8483



# MULTI-TRACK

Vari-band sweep equaliser.

Five selections, 20-100 Hz, 100-600 Hz, 600-3 KHz, 3 KHz-6 KHz, 6 KHz-20 KHz.

Each section continuously tunable.

+15 dB boost or cut.

Bandwidth variable between 2 dB per Octave and 16 dB per Octave.

The most flexible equaliser on the Market—at a down-to-earth price.

Coming shortly-the Multi-Track Delay Line.




Sole Distributors :---

Mellotronics Ltd., 35 Portland Place, London W1N 3AG. *Tel: 01 637 0692* 

For details ring Peter Granet



# **STEREO POWER AMPLIFIERS**



A range of professional stereo power amplifiers designed and manufactured to a very high standard.

The A Series (Professional Studio Monitor) amplifiers feature dual power supplies to maintain full RMS power on both channels. The B Series (Professional) amplifiers feature single power supplies suitable for most music applications.

MODEL A500<br/>MODEL A300250+250 watts RMS. 4 ohms<br/>150+150 watts RMS. 4 ohms<br/>150 watts RMS per channel<br/>100 watts RMS per channelMODEL B300<br/>MODEL B200150 watts RMS per channelTURNER ELECTRONIC<br/>175 Uxbridge Road, London W7 3TH

Tel. 01-567 8472

# **PROFESSIONAL AUDIO PRODUCTS**



Nagra Recorder. Battery or Mains powered.

QGB \* Nagra 10<sup>1/\*</sup> NAB Spool Adaptor. Suits any Series 3 or 4

1S\* Latest Kudelski Model. 3 motors. Fast spooling. Push

2 speeds. Pilotton version available with built-in crystal.

button controls. Size 11" x 8" x 3". Weight exc batteries 8½lb.

NAGRA 10½" Spool Adaptor

NAGRA IS

**∢MODEL** 



# sondor Libra

Brand new 16mm sprocketed Magnetic Film Recorder/ Reproducer for transfer or dubbing. 2 channels (mike or line inputs) plus Cue Channel (for mike or time code signals). Syncs with mains, pilot, any projector and any other Sondor. Built-in Xtal. Rock and roll up to 10 times

speed. Stops at any preset zero position.

Detachable control panel for local or remote control. Straight line lacing. Video version now available. 19" rack or table top mounting.

# TELEFUNKEN studio tape recorders

Model M.12—"The wow and flutter as measured to the DIN weighted quasi-peak method was the lowest that I have ever encountered."—*Studio Sound* magazine, May 1975.

Ask for details also of M.15 model, multi-channel machines and the range of Telefunken Automatic Tape Duplicating and Cassette loading equipment.

# SENNHEISER microphones

Phantom powered RF Condenser Microphones now available.

Free 96-page Review and Catalogue on request.

	æ				ST
	4	400			-
				24	-
11		Contraction of the second	4.	27	hi
120	E.				7
		- and a state of the			



# NAGRA 4.2 ∢SERIES

\*Stereo and Mono versions. With or without Pilot. Old Nagra 3 models bought in part exchange.

Optional extra cover for 7" spools now available (see photo)

# NAGRA SN ▲ MINIATURE RECORDER

**SN\*** Nagra Pocket Recorder. Size 6" x 4" x 1". Weight 18oz. 3 versions now available. Accessories now include: Add-on Xtal pilot generator, playback synchroniser and mains Power unit.

\*All above items ex stock.

Ask for details of our Leasing/ Purchase Plan for all Nagra models.

Hayden Laboratories Ltd Churchfield Road Chalfont St. Peter, Bucks. SL9 9EW Tel. Gerrards Cross 88447 Please send me details of	
Name	
Address	
Telephone Noss2	





letters

Dear Sir, I would like to comment on the recent audio mixer survey published in the October and November issues of Studio Sound.

While I appreciate that the survey was intended to be international by nature, I was very surprised at the general lack of emphasis placed on British equipment in the accompanying photographs. Out of a total of 18 photographs published, only seven (it may have been eight but one picture had no reference in the survey) were of English equipment and this I find quite disheartening.

In these days of much published British economic gloom and despondency, rising unemployment etc, British products need promotion more than ever.

ł,

¥

Unlike many other British products facing competition from Overseas by way of price cutting or quicker deliveries we do not have these problems. English sound recording equipment is acknowledged worldwide as being possibly the finest available and is often chosen without hesitation in preference to US or European competition. Since most companies making this kind of equipment are fairly small and are therefore not subject to industrial disputes our delivery dates are also just as competitive as our overseas rivals.

British recording equipment manufacturers are therefore in a unique and enviable position and I for one take exception to a British magazine excluding equipment of domestic origin for the sake of showing equipment that in at least two cases is not available in this country.

I am surprised that your magazine has not come to this realisation earlier but can only put it down to the generally apathetic view of our own ability which has not only permeated our own country but which has in some cases spread abroad to give foreign newspaper coverage out of proportion to our problems.

In conclusion I would like to point out that this is not a 'sour grapes' letter because the photographs we submitted were not published. None of the other major English console manufacturers were represented to any degree either so we have no reason to feel victimised. Yours faithfully, Malcolm F. Toft, Managing Director, Trident Audio Developments Ltd, 4/10 North Road, Islington, London N7 9HN.

STUDIO SOUND aims to serve an international industry with an international magazine, albeit with an English accent. But that accent does not mean that it is a promotional magazine for either the British recording industry or the British hardware industry. We take what comes, and hopefully do it justice whether it's from England, America or Outer Mongolia (where we have a small circulation). In Triad's case, the omission certainly does not reflect their prompt help with information, but rather that their consoles have been shown frequently in these

22 STUDIO SOUND, MARCH 1976

pages before. A broader point is that, given the balance of world console output, eight photos out of 18 represents a British bias anyway.—Ed.

Dear Sir, In 'News' on p26 of your December issue, John Dwyer makes a kind reference to Pennine Radio, the ILR service for the Bradford area. However, unfortunately he gives details of the MW station incorrectly. The station uses 235m (1277 kHz) not 246m and the transmitters have a power of rather under 150W (300W is the maximum authorised power but has not been found necessary to match VHF coverage).

Yours faithfully, Pat Hawker, Engineering Information Service, Independent Broadcasting Authority, 70 Brompton Road, London SW3 1EY.

C' I

Dear Sir, I was most interested in the article by Michael Gerzon in May 1975 STUDIO SOUND on Dummy Head Recording, as at last it seemed as if the horse was gaining on the cart, and we were beginning to look at sound as heard by the listener, rather than as reproduced by the loudspeaker. The article dealt with three important criteria in dummy head recording (and thus in the way we hear direction) ie microphone spacing, the acoustic shadow of the head, and the influence of the pinnae.

The article provided a good review of some research work relating to the influence of the ridges of the pinnae in providing directional 'coding' (in terms of sound coloration) to the inner ear. While in no way disputing the validity of this approach, I would like to draw attention to a paper by Brown in the Journal of the Proceedings of the Physiological Society, 1910.

In this paper, Brown hoped to demonstrate an analogy between three-dimensional perception of sight, and the three-dimensional perception of sound. He placed one end of a stethoscope on a watch, while the ear-pieces were placed in the auditory meata of a subject's ears. Thus the sound by-passed the pinnae and was transmitted to the inner ear via the auditory meatus. The sound of the watch was heard outside the subject's head, central, and in the front. Closing off one of the flexible tubes to either ear transferred the sound directly to the other ear (ie not in front), while a gradual closing off of the tubes could make the watch move from a central position outside the head, to either ear in the plane of the ear.

This simple experiment can easily be repeated, and gives the results indicated by Brown, our sense of hearing being unlikely to change over the last 60 years! Thus, the precise role of the pinnae in providing horizontal direction location may not be so marked as previously thought. Where they may be more effective is in the location of sounds in a vertical plane, ie above or below the plane of the head. This is borne out 1) by the fact that the sound via the stethoscope appears in the same horizontal plane as that of the ears, irrespective of the watch position relative to the listeners head, and 2) from figs. 5a and 5b of Gerzon's article showing the relative time delays in the horizontal and vertical planes.

Only further inter-disciplinary research into hearing mechanisms will elucidate the complexities of auditory transmission, and is perhaps unfortunate that this important sense of perception is the least understood in basic scientific terms.

Yours faithfully, Dr James Crabbe, University of Manchester, St Anselm Hall, Victoria Park, Manchester M14 5BX.

Dear Sir, In my recent article on Radio in Eastern Europe (STUDIO SOUND Nov 75) I inadvertently referred to the death of President Svoboda of Czechoslovakia. This should have read 'departure'. Gen. Svoboda suffered a long and serious illness, and was succeeded in office by President Gustav Husak; but he celebrated his 80th birthday on November 25, as the Czechoslovak press reported. I can only apologise and say that I hope Gen. Svoboda will enjoy better health for many years to come.

Yours faithfully, John Fisher, Naille, Upper Swainswick, Nr. Bath, Avon.



# The Studer B62's



# Versatility with Proven Reliability

The Studer B62 has a well earned reputation for reliable operation and as a compact space-saving professional tape machine has become the accepted standard by numerous studios and broadcast companies.

Manufactured to the exacting standards of Swiss precision engineering in the Studer tradition, with fully transistorised modular construction, electronically controlled tape tension, servo controlled capstan, remote controllability in mono, stereo, two track or pilot-tone. Available as a chassis, in carrying case, or trolley mounted the B62 is equally suited to studio or O.B. situations. You can now appreciate why we say reliability with proven versatility — either way it all adds up to the Studer B62.

# F.W.O. Bauch Limited

49 Theobald Street, Boreham Wood, Hertfordshire, WD6 4RZ Tel: 01 953 0091 Telex: 27502



# Function generator

The *119* provides sine, triangle square waves over a range 0.02 Hz to 2.2 MHz. A front panel control allows adjustment of the time symmetry of all waveforms. The voltage controlled master oscillator can be operated by an external control voltage providing three decades of frequency over 10V.

There are two front panel outputs; the high one delivers 10V p to p into 50 ohms, or 20V into an open circuit. The corresponding low output levels are 316 and 632 mV. An amplitude control allows 30 dB of level adjustment for both outputs which are available simultaneously. A front panel switch inverts the pulse and ramp waveforms while an offset control will superimpose up to  $\pm 10V$  dc on the output signal. A further ttl compatible pulse output will sink up to 20 ttl loads.

The instrument costs £155 basic. Dana Electronics Ltd, Collington Street, Luton, Beds. Phone: 0582-24236.

#### Trident move

Trident Audio Developments, the manufacturing facility, recently moved their plant to premises at Shepperton Studios, Squiresbridge Road, Shepperton, Middlesex. The new phone no is 09328-60241. Reasons given for the move include 'increased demands for their products and projected future growth'.

EMS Synthi-phase frequency shifter

Among the latest orders received are a 28 input 24 output A series console for Cherokee Studios, California. There is also a 40 input version in the pipeline. They also plan to manufacture a pa/reinforcement / mini studio portable mixer of modular construction incorporating new features 'and a particularly radical approach to flexibility for expanding the system to multichannel operation.'

#### Was Herod right?

To continue our policy of putting the well intentioned Leeds and GLC sound level regulations in their own peculiarly daft perspective, we now draw readers attention to an spl test run at a Christmas Bazaar in a Hampstead Primary School. This leaves no doubt as to why teachers feel tired and irritable and suffer from headaches after a day at school. But it also suggests that if local authorities ban loud music they should also ban children as well.

For the test, incidentally at 2p a time to raise funds for the school PTA, children were encouraged to scream as loud as they could into a Castle precision sound level meter mounted one metre away. A prize was offered for the loudest female and male scream recorded. In all, nearly 200 separate attempts were monitored with the outright winner a girl of 12 notching up the literally ear-shattering level of 122 dBA. The loudest boy, a year

younger, reached 120 dBA. Both these levels are on the border of what is generally accepted to constitute the threshold of pain.

Moreover, analysis of the results shows surprisingly high mean level. For 92 female screams, the average was 114 dBA; for 85 male screams the average was exactly the same. Even a four year old girl managed to register 111 dBA and virtually everyone broke the Leeds and GLC 'laws' photo, p.28.

Particularly interesting is the contrast with a similar test run recently in the USA. The winners there achieved a mere 107 decibels. Adrian Hope

## Limiters

Universal Audio has added two further units to its range of compressors. The LA-1 and LA-5 feature rms action of the control elements which, although claimed to be 'more natural sounding', makes them unsuitable for direct use with disc cutting or transmitter over-modulation protection. In both models, the gain reducing element is opto-electronic. The attack and release times, defined as a 63% shift in respect of the ultimate steady state level, are quoted as 1 to 10 ms and 100 to 500 ms. The actual value depends on the signal period within the limiting area.

The LA-1 includes the usual front panel facilities associated with compressor limiters intended for recording studio use. The LA-5 offers a more simple control arrangement in line with applications in public address and sound reinforcement. Both units feature suitable interfaces for use with balanced line. The LA-4 costs S346, £198; LA-5, S286, £164. United Recording Electronics Industries, 11922 Valerio Street, North Hollywood, Ca 91605, USA. Phone: (213) 764 1500. Telex: 65: 1389.

#### Frequency shifter

In line with other modules in the

EMS Synthi range, the latest addition is essentially voltage controlled over a range of shift .05 to 1k Hz. It uses the quadrature oscillator/linear multiplier technique to obtain the shift deriving the quadrature signal from a Walsh function generator. This type of circuit digitally generates a 32 step sine/cosine signal, the harmonics of which are filtered out by voltage controlled two pole filters tracking with the master oscillator. This should give better quadrature accuracy than is possible with linear sine/cosine generation resulting in less intermodulation of input signal with oscillator.

The frequency phase shifter generates two output signals; the first shifts everything upwards by a given amount, the second shifts the output down the frequency spectrum by a similar amount. Naturally, the tonic relationships fall apart when the shift is much in excess of 5 Hz. But interesting 'new' sounds are produced when higher shifts are utilised. Mixing either up or down shift signals with the cleanfeed produces heavy phasing effects. Frequency shifts in the order of 3 to 5 Hz find use in sound reinforcement situations to reduce howlround by lifting the output away from the closely spaced acoustic resonances. Typically, a 6 dB increase in usable spl can be expected.


Features of the EMS device include full panning facilities between up, down and cleanfeed, switchable noise gating and a meter for level indication. Various quadrature outputs are available for use with other equipment. The manufacturers quote oscillator signal in output as below 50 dB (noise gate off) and overall signal-tonoise ratio of 66 dB. Power requirements are normal ac line. EMS (London) Ltd, 277 Putney Bridge Road, London SW15 2PT. Phone: 01-788 3491. US: EMSA Inc, 460 West Street, Amherst, Mass 01002, USA.

# Two Pye TVT OB TV for Denmark

Originating at the Montreux Exhibition, the order for the supply of two colour ob vehicles has been valued at over £750 000. The vans are of the four and two camera type, although the smaller truck will carry three cameras—one studio LDK 5, and two colour portable LDK 15.

Of the smaller ob, there is enough room to include a full complement of video and sound mixing appara-





24 STUDIO SOUND, MARCH 1976




# Orban Parasound's Model 516EC Dynamic Sibilance Controller

An elegant solution to one of recordings oldest problems.

Featuring three independent de-essing channels in a single unit 19" x 1<sup>2</sup>" rack panel. This newly introduced Orban product has been designed to eliminate the current compromise between desired vocal equalisation or limiting and acceptable levels of sibilance.

The model 516EC provides effective and *automatic* sibilance control during the recording and re-mixing of vocal tracks for record, cinema and broadcasting use.

- Simple and repeatable operation.
- Constant de-essing over a wide (20db) input level range.
- Low noise and distortion.
- No audible 'pumping' effects.
- LED indication of de-essing operation.
- Click-free in/out switching for each channel.



For full information on the Orban 516EC D.S.C., the 621B Parametric Equaliser and other Orban products contact:

www.americanradiohistory.com

Scenic Sounds Equipment, 27–31 Bryanston Street, London W1H 7AB. Phone No. 01-935 0141

Orban/Parasound San Francisco, California 94109

Ļ,

Ł.

ſ

# NEWS

tus including both audio and video tape recorders. The larger van includes separate production, vision and audio control rooms, and is fully equipped for independent programme origination and transmission.

#### Music prize

A £1000 travelling scholarship is to be given to a young British classical musician in a scheme arranged by The Royal Society of Arts and sponsored by the EMI group of companies.

Young professional string players are invited to take part, and the finalists will be auditioned by a panel of judges, both pro musicians and other distinguished musical luminaries. Keith Grant, secretary of the Royal Society, commented: 'The purpose of the scholarships in the Royal Society of Arts scheme is to enable singers and players to travel and study abroad. Public money is virtually unobtainable for this purpose, and therefore, we are extremely grateful that a company such as EMI has agreed to sponsor our scheme.'

# French Crown

M. Claude Venet has taken over as commercial director of Macinnes France, the French importers of Amcron. The Paris based subsidiary has just completed a move to a new location. This will provide sales, service and stores under one roof. Macinnes France, 45 Rue Fessart, Paris 19. Phone: 203 30 01.

## **Cassette duplication**

This one is so simple to use that the manufacturers claim that it 'can truly be operated by a child.' Very useful for all children in the audio-visual industry. Actually, the machine is a one for one copier working at 32 times normal playing speed. The master cassette (of which a copy is required) slots into the left hand bay, the blank cassette fits into the right hand one. Press the button, wait about a minute and you have a good copy with all tracks copied on one pass.

Other features include automatic rewind, track selection, monitor light, and built in level control. The *C1* Super Cassette Copier costs \$695 or \$795 export. Pentagon Industries Inc, 4751 North Olcott, Chicago, 111 60656, USA. Phone: (312) 867 9200. Telex: 253058.

## Wind of change?

The traditional stability of the British broadcasting system may soon be undermined, according to a recently published article by three university professors. The reasons they give are that developments in cable and other dissemination systems weaken the argument that central control of broadcasting is necessary because of a shortage of frequencies; that rising costs and falling revenue have produced a financial crisis in broadcasting; and that society itself has grown less stable, so that the values reflected in broadcasting are less generally accepted and increasingly attacked. The existence of the Annan committee has caused further uncertainty.

The article, *The Political Economy of Broadcasting*, appears in the January issue of Lloyds Bank Review. The authors are J. D. Abel, Assistant Professor of Television and Radio at Michigan State University, R. A. Hill, Research Fellow in Economics at the University of Exeter, and M. W. Spicer, Lecturer in Economics at the same university.

They argue that what is needed from broadcasting is diversity, which they begin by defining as satisfying the broadest possible range of tastes. This offers true freedom of choice for the viewer, and allows the greatest possible outlet for creative talent in broadcasting. The greatest restriction on diversity is the amount of money that can be spent on programmes. The coming of commercial television made it imperative for both channels to maximise audiences, the ITV companies because they needed advertising, and the BBC because it became increasingly clear that the public was not willing to pay a compulsory receiving licence fee to support an organisation whose programmes they did not watch. The result was that BBC tv and ITV programmes competed at a lower level than the BBC had been used to, and diversity suffered.

The Pilkington committee recommended that the BBC should have the second tv channel, when it came, and they got it. The BBC was able to say, when critics pointed at BBC 1, that they were still fulfilling their public service function by putting out prestige programmes on the second channel. The authors argue: 'BBC 2 was still-born . . . Never intended to have a minority character, still less to compete with other channels, it failed to attract a substantial audience and became increasingly indistinguishable from its peers.'

In radio central control (neces-

sary it was argued because of the need to control frequencies to secure finance and to obtain adequate standards) became corrupted into the BBC ethos under John Reith; the idea that the BBC was entitled to a monopoly and must defend it at all costs. The evidence was the refusal to allow rediffusion in the Thirties (see STUDIO SOUND Dec 73, p53), the opposition to commercial television and then local commercial radio, and the opposition to the pirate stations.

But the authors maintain that the number of frequencies available is greater than is supposed. The radio services are full of duplications on vhf and medium and long waves. When the present duplication of tv services on 405 and 625 lines can end, three more tv channels will be available, including TV4, not to mention the possibilities opened up by cable television. The frequency allocation is a shortage which exists solely in the mind of the BBC and is used as a weapon to enforce its monopoly. When the question of local radio came up, the authors say, the BBC ducked the issue and went for what were vhf-only local stations, so that they could move into and take over local radio as well.

The last shadow that clouds the face of diversity is the selfimposed impartiality of the BBC, a tactical weapon, they say, 'to justify its existence as a state monopoly independent of government'. This impartiality has come to mean a reflection of the middle ground consensus. The same is true of the IBA, which is restricted by the legal arrangements within which it works. Social change is inhibited and access outside a well defined range of opinion is restricted.

They propose three remedies to the ills of the present television system: a reduction of competition between BBC and ITV; the introduction of pay tv, and an increase in the number of channels. The BBC would produce less competitive programmes, leaving the ITV companies to the mass audience. They offer financing from direct taxation as a solution to the then inevitable outcry against increased licence revenue; saturation of the colour television market and rising inflation will in any case require higher and more frequent increases in licence revenue, so that the BBC will be just as dependent on government as if it were financed from taxes.

Pay tv would mean that those who wanted to watch minority programmes could pay more for them, justifying their cost per thousand viewers. The number of channels could be increased as already outlined.

In radio, the duplication should be ended and the additional frequencies allocated to competing commercial broadcasters.

Lloyds Bank Review is an unexpected source for an article of this kind, though they publish all kinds of articles of general interest. But the analysis of broadcasting offered seems superficial and selfserving. At one moment, for example, 'diversity' means 'diversity of programming'. At another, where the authors complain that the IBA chose areas to operate local radio stations where BBC stations already existed, the word seems to mean geographical diversity. They suggest that the experiments in pay tv conducted in 1966 and 1967 were successful, though they don't labour the point. The results of those experiments generally showed that the average viewer would pay for little except old films. The paradox between the suggestion that the BBC should be castrated as they suggest in order that the commercial companies should clean up, and the suggestion that the radio services be made more competitive speaks for itself.

Above all, their suggestion that BBC 2 is 'indistinguishable' from its peers does nothing more than approach the truth. BBC 2 for all its faults, is both worthwhile and different. It may be that the BBC is trying to overcome the fusty image of BBC 2, as they see it, but their guilt complex doesn't hide the fact that British Broadcasting would be immeasurably worse off without it.

John Dwyer

#### UK-4

Neat and tidy it certainly is not--the current surround sound scene that is. To confuse the issue still further, here is the news.

After an initial flurry of commercial activity, SQ system seems to be sinking in the United Kingdom. The extent to which CBS in London is out of touch with anything and everything relating to quadraphonics would bring tears to the eyes of its founding fathers. At one time the company had a succession of quadraphonic sales managers but the post no longer exists and the records press office currently knows of no one in the company qualified to talk on the subject. However the situation, as gleaned from a variety of mainly USA CBS sources, is as follows.

STUDIO SOUND, MARCH 1976

26

AD 007 MINI



Mix professionally with the AD 007 or AD 031. The portable mixers with a reputation for quality and reliability.

Both mixers have 8 inputs into 4 or 2 groups. XLR and P.O. Jack connectors Auxiliary for echo and foldback. Choice of VU, PPM or EBU metering. Compressor limiters (extra on AD 031). Tone inject (extra on AD 031). Battery or external 24V operation. Plug in extender units up to 12 ways.

Variation from the standard are available. Contact Antony Levesley or Roger Tromans for details. Also ask about the NEW SUPER MINI AD 075



HALL LANE WALSALL WOOD WALSALL WS9 9AU

BROWNHILLS 5351/3

Look for us at the

# **AES ZURICH**

# Our agents are

AUSTRIA	Mr. Drott, M. R. Drott, K.G., Johannes- gasse 18, A-1015 Wien. Tel. 0222/524545
CANADA	Mr. Derek Roughton, Double Diamond Electronics Ltd., 200 Consumers Road, Suite 105, Willowdale, Ontario. Tel. 494 1453
FRANCE	M. Gerrard Buisset, R.E.D., Rue de Telegraphe, 705020 Paris. Tel. 636 73 10
NETHERLANDS	5 Mr. D. Zijlmans, Sound Techniques, Postbus 206, Alkmaar. Tel. 072-12944
ITALY	Dr. Paulo Curti Gialdino, Laboacustica, Via Muggia 33, 00195 Rome. Tel. 381 965-355 506
NORWAY	Mr. <mark>B</mark> jorn Benum, Siv. Ing. Benum & Co., Boks 2493, Solli, Oslo 2. Tel. (02) 56 57 53
SWEDEN	Mr. Jan Setterburg, Tal & Ton, Brev- kortsgatan 11, 431 36 Molndal, Sweden. Tel. 031 130205

AD 031 MICRO MIXER

# NEWS

CBS have never pressed any SQ material in this country (the reason given is lack of demand, which is hardly surprising when it is only on supply at inflated import price!) and originally imported its quadraphonic pressings from the USA.

But legal problems arose because these pressings carry the trademark 'Columbia', which is owned by CBS in the USA but EMI in the UK, and it is considered too difficult to obliterate each mention of the offending word on sleeve and label with an oversticker before sale in the UK.

It is thus easier to import SO (whether labelled as such or as stereo) from the Dutch plant. which does press in SQ, as, incidentally, do the Japanese and Israeli plants.

One suggestion that accounts for the current apparent lethargy on the part of CBS for SQ is that the company is deliberately holding fire until the Tate decoder is available domestically. This, reputedly, is the best thing for SQ since sliced bread.

Over recent months EMI has come to the forefront of UK SO promotion by adopting a single inventory approach whereby that classical product which is suitable for four channel issue is mixed down only into quadraphonic format and released as such. Mixdown direct to two channel SQ format without a four channel master, is often employed. The matrix master is used for the production of both discs and consumer tapes, with the disc label indicating quadraphonic capability and stereophonic compatibility. Those multitrack recordings which are considered unsuitable for quad release are mixed into stereo for normal issue. Incidentally, the rear-channel information on most current productions is ambient, as compared with the instrumental sound of many CBS Columbia classical and other EMI pop pro-This classical ambience duct. encoding is a safe course of action to adopt, because the stereo instrumental position is conventional, with no ambiguities introduced on playback and revealing themselves to listeners familiar with the traditional layout of a symphony orchestra, for example.

The Sansui QS system finds more favour than SQ among technicians, but because Sansui is not a record company like CBS, there is still relatively little software available. Doubtless through recognising this fact. Sansui have recently been pushing their synthesiser, which converts stereo material into four-channel material by spreading instance, don't judge QS as a sys-

28 STUDIO SOUND, MARCH 1976

the extreme left and right edges of the stereo spread out and around to rear left and rear right, while leaving centre front unambiguously where it belongs. The synthesiser produces impressive results in practice, especially where the studio engineer, mixing for both quadraphonic and stereo, has put rear left and rear right at extreme left and extreme right in the stereo mix. In such case, as if by magic, the stereo mix recreates the quadraphonic mix when reproduced via the Sansui synthesiser. Many radio stations in the USA have incorporated these synthesisers in their transmitters and now put out socalled '24-hour quadraphonics', even though all the original programme material is in fact in stereo. Cynical observers have wondered what happens when a disc jockey lays his hands on a real live quadraphonic disc and plays it over the air on such a station. Do the engineers always remember to switch out the synthesiser, or does the material sometimes go out And heaven double-encoded? knows what happens if the listener also owns a synthesiser and happens to be using it at the time, thereby ending up with tripleencoded material to decode!

CD4 moves on a pace, with the record racks of some shops (such as Imhof's in Oxford Street, London) crammed with Ouadradisc recordings. Two criticisms have been voiced on these, one minor, one significant. Firstly, because the masters are still cut at half speed, there is inevitably a loss of true deep bass, but subtle equalisation of the bass that is present disguises this on most programme material. Secondly and much more important, is the appalling quality of some of the CD4 pressings of USA origin. Words cannot describe how badly these can compare with Japanese versions of the same material, and no-one should judge CD4 on the strength of what they suspect to be a poor pressing. But there are good pressings around, and the results they produce can be technically impressive.


On the UD4 front, little or nothing is happening, but it is worth a note in passing that JVC are unhappy about the CD4 switch position on some UD4 decoders. Indeed, it is sound general policy to judge a system only when decoded by hardware produced by a manufacturer with a vested interest in the system; the chances are that the switch position to decode a rival system will have been built in primarily as a sales necessity and will do the rival system less than full justice. For

tem, using the QS position on a Sony decoder and don't judge SQ using Sansui gear.

As previously reported, the Ambisonics system is still something of an unknown quantity, and there are the potential makings of a fine patent battle between the NRDC (who own the Ambisonic rights) and Duane Cooper (who owns the BMX rights). There are of course, close similarities between BMX and Ambisonics, and BMX is used as the base matrix of the UD4 system developed by Nippon Columbia. This already confused patent situation was recently confounded further by the publication of a BBC patent (BP1 414 166) that more or less reclaims BMX. Under British Patent Law, it is quite possible for three applications for the same invention to travel in parallel through the Patent Office without hindering each other, whereas in the USA similar applications legally 'interfere' with each other. There is currently interference between the NRDC and Duane Cooper applications in the USA, and as even the simplest interference proceeding is guaranteed to take years off the life of the patent attorney involved, here is another reason for hoping that the NRDC, Cooper and Nippon Columbia can negotiate rather than litigate. On a purely financial basis, it would cripple all the parties involved to fight it out in the courts. Also, it now emerges that much of the £30 000 given to the Ambisonics team in the UK has been spent on a veritable lorry-load of further patents. These cover not only refinements of the basic Ambisonic/BMX coding system but also techniques and hardware which are readily adaptable to the reproduction of virtually any other surround sound material with allegedly enhanced results. It may yet be that Britain rules the waves in surround sound.


How do the BBC fit into all this? As their recent patent suggests the Corporation has devised its own H matrix, which resembles BMX. It has carried out various test runs on all systems. But, as disclosed recently by John Dwyer, the BBC cancelled publication of the results of these tests at the last minute. One explanation is that the results were so woolly as to be not worth publishing-another is that they favoured QS which, for some reason, was considered undesirable. Because, for better or worse, the

parameters for mono and stereo 54



# Maison Rouge isn't what it sounds. It's better.

On the other hand it also sounds better than What you thought it was.



Maison Rouge is actually the latest 24 track 32 Channel moore recording studio with simultaneous Quadraphonic and stereo mix down familities

For Further information and full colour brochure Ring Shona Learoyd Tel: 01 408 2058

# Live sound~engineering and practice

# FRANK OGDEN

Hardware for live sound, and the the associated engineering skill required to install and operate it, developed at a rate about two steps behind that employed in the recording industry. Of late, some areas have caught up.

I sound amplification and reinforcement applications two areas can clearly be defined. The first includes live theatre amplification and some music stage work, whereby the sound system should definitely play a low profile; the judgement upon system quality should rest upon lack of audible intrusion. The second category includes those applications which are fundamental to the performance and make a lot of noise to a lot of people over a large area such as at rock gigs and festivals. The requirements for each are totally different although many of the principles are the same.

The first application requires limited power carefully presented. Moreover, the quality should be such as to blend totally with the musical surroundings. For a moment it is easier to look at the basic mic techniques as this forms the fundamental link in the chain. Typically, two methods of miking are employed to obtain a reasonable power output before howl around, without the performers obviously using a microphone. The classic method is to point floor mounted or side mounted cardioid or hyper-cardioid microphones towards the front of the stage, the speaker array being placed at the top and sides of the stage. Because side sounds cause distractions to the audience, it is rare to place speakers at the sides and to the rear of the auditorium. The system works well, but even using the most highly directional rifle mikes, the resulting level increase is not dramatic. When used with this miking technique the power requirements of the speakers and amplifiers are moderate.

For some applications it can be useful to use radio microphones but these have drawbacks of their own. Without doubt the effective level obtainable with personally carried radio mikes is far higher than heavily directional microphones pointed from outside the stage area when howl around is the limiting factor in the system. Unfortunately there are several deficiencies in this method. The first of these is the discontinuity of reception by the receiving set. In the United Kingdom the situation is not helped by the 10 mW power limit on the transmitter section. Secondly, the number of microphones that can be employed is small due to channel separation, for the permissible band is narrow, and multiplicity costs a lot of money in any case. Thirdly, there must be some artistic/aesthetic consideration as to how and where to hide lavalier mikes and the associated electronic hardware. Also, radio microphone systems are inherently noisy in operation. This is because the obtainable signal to noise ratio after passing through the detector stage of the receiving set rarely gets above 60 dB

30 STUDIO SOUND, MARCH 1976

referenced to full modulation. Ideally, full modulation is something which should rarely be approached in theatre conditions. It is unpleasant to hear the top registers of a rock vocalist cracking up because of system overload, never mind a fortissimo soprano.

Where radio mic systems are at present gainfully employed, situations might be further improved by a duplex receiver array with automatic switch to feed signals from the set with the highest input signal level as outlined in the ZDF article, STUDIO SOUND, Feb 76, p34. There is a case for a new generation of radio mikes which employ a minaturised noise reduction principle. With modern design techniques these need be no bulkier or much more expensive than present systems. In the proposed radio mic scheme, companding information is encoded on a subcarrier adjacent to the audio channel. This function amounts to an extra channel which directly controls the audio gain of the receiving set in relation to the gain boost employed in the microphone compressor circuitry. Because the band width of the companding channel could be quite large or even comparable to the audio channel, noise pumping effects would be totally eliminated.

Very worthwhile improvements in overall sound quality and system level can be obtained by acoustic treatment around the stage areas and to a lesser extent throughout the auditorium where aesthetic considerations permit. Prominent examples of this technique include the famed inverted mushrooms suspended from the roof of the Albert Hall.

Regarding the practical installation of low level sound reinforcement systems, there are a couple of cautions that should be observed. The most fundamental of these ties up with the low signal level produced by the microphones in support situations. It makes them far more prone to interference from other electrical circuits concerned with stage lighting, curtain raising etc. Paradoxically, interference tends to be more troublesome in modern theatre installations where the spots and sundry stage lighting are controlled by thyristors with control hardware removed to the back of the auditorium in the lighting boxes.

Remedies are fairly obvious although suppression at source and re-routing of mic lines can sometimes be difficult. Other solutions include simple microphone to line level converters as close to the microphone terminations as possible as well as rf filters inserted in the line. Similarly induction coupling between mic lines and low impedance speaker lines can cause stability problems where close proximity is unavoidable. This situation can often be remedied by judicious use of low pass filters somewhere in the signal circuit.

In the second category, sound amplification as opposed to sound reinforcement, the hardware owes rather more to recording studio facilities than the classical column units inclined down from the ceiling. The system comprises all the essential ingredients found in the monitor chain of the control room. These include mikes, with or without antipop filters, producing levels close to 10 dB below line level on heavy peaks. There is a mixing desk which features several sends per mic channel for selective fold back and echo/reverb. Also, these channels might include a three or four section eq network. Naturally there will be at least an A-B pan and full input pads to accept input levels as high as 0 dB. The large black rotary knob of the hammer green finish box marked 'volume' has long since been replaced by a plastic track slider fader. Further, the stereo or quad output from the desk will be amplified to levels as high as 120 dB near the stacks.

Generally the whole concept of high level sound amplification results in operational methods very close to a reduction mix for a recording. Indeed, the situation can be even more involved through the interface of pre-recorded backing tracks with the live performance. This implies that, unless the crossfade procedure is very well known, the pa engineer will have to mark operating instructions in the score to keep at least one bar ahead of the band.

From the technical point of view, signal to noise ratio is not so important as an ability to cope with heavy signal peaks which can cause hardware of the wrong specification to run into clipping. When this happens, the grated tops will be only too familiar to those involved in live sound. Obvious answers include a judicious use of compressors and/or limiters. These must be used sparingly, for nothing sounds worse than to lose the first syllable of every word. Compressors with longer attack times are preferable to those with shorter times since the former are less audible in operation. When used for overload prevention, compressors require careful setting up. If the compression threshold is fixed too low, during the absence of signals the gain creeps up causing feedback. This problem can be particularly troublesome if long release times are used as running adjustments become rather awkward. Overall it seems better to use equipment with a high power capacity in reserve than opt straight for compressors.

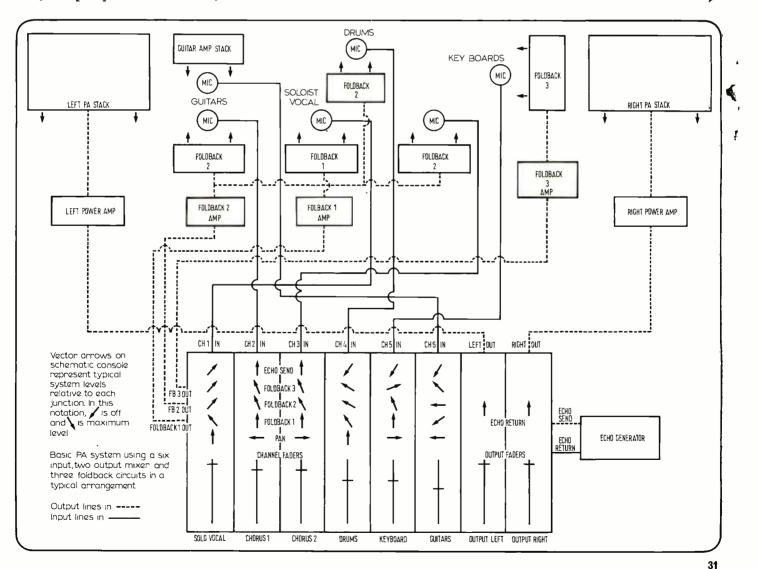
However, power capacity does not tell the whole story. In early pa systems valve preamps were the universal standard. By their nature they possessed far more head room in every operation because of the high ht voltage powering them. With transistor front ends, the ratio between output swing and dc line voltage is much less. Therefore good circuit design requires a compromise between dynamic headroom and signal to noise ratios, for even with noise gates, the latter are important. Generally front ends employ virtual earth circuitry arrangements around the attenuator pad network. For most applications virtual earths provide the best of noise and headroom, particularly when used with modern low noise operational amplifiers.

Modern sound amplification systems for stage work generally us multiple fold back circuits driven from separate sends on the mic channels as briefly outlined before. Large systems tend to separate fold back functions into several circuits to reduce acoustic feedback. problems by putting the sound where it's needed and nowhere else. Examples of this include individual fold back for vocalists with. perhaps, another circuit for other members of the band at a much higher level. This is because a guitarist with one ear against his stack needs to hear what the vocalists are trying to do rather more than the vocalists need to. The eq aspects of fold back are very individual since the prime function is to provide an audible cue more than anything else. When the ear is subjected to loud noises, sounds stand a better chance of getting through from another source if they are predominantly middle in make up. Since middle is what's required, it is pointless pumping out large quantities of top and bottom when doing so just increases the risk of feedback at these ends of the audible spectrum. Additionally, a good fold back system employs several parametric notch filters to rid the system of specific mid-range resonances without detracting from audible impact.

Until recently, public address and sound reinforcement changed little since the initial development work in the 1930s. Past history was typified by column loudspeakers driven through 100V lines powered by a battery of antiquated amplifiers whose system performance by modern standards was indifferent. It was not simply because of the valve amplification then employed; indeed many of the amplifiers were capable of extremely creditable results. The real problems with the early installations lay in the acoustic properties of the loudspeakers employed and, to a slightly lesser but still noticeable extent, the properties of the inevitable line transformers used throughout the system.



F



# LIVE SOUND—ENGINEERING AND PRACTICE

Design changed fairly radically with the advent of high quality transistor amplification; low impedance outputs means direct coupled speaker lines averaging about 20V line levels. Further, multiple drive units with passive crossovers began to appear, incorporated in full range horn loaded enclosures. This type of speaker system presents a highly reactive load to the amplifier as well as a far from ideal impedance characteristic. Where the length of speaker lines is short, life for the installation engineer is perfectly straightforward. Where lines are long, the intuitive action is simply to increase the gauge of the conductors to reduce their self resistance. Unfortunately, this provides only part of the answer. While this certainly reduces resistance, the inductance of the lines remains static and the self capacitance of the conductors increases roughly in proportion to the increase in diameter; typically, heavy duty lines create upwards of 0.01  $\mu$ F over 10m. The effect of this situation is to produce a resonant circuit, which, under certain conditions, could have a resonant frequency comparable to the transition frequency of the amplifier output transistors. Characteristics of resonance include large increases of impedance at the resonant frequency accompanied by a hefty phase change about zero point (resonant frequency peak). Virtually all transistor power amplifiers employ large amounts of negative feedback, typically about 50 dB in most designs. With the high frequency capability of silicon transistors, many amplifiers exhibit greater than unity gain around the resonant frequency of the speaker lines connected to them. This means that the feedback loop, which remains negative all the time that the amplifier has more than unity gain in normal operation, can turn positive with ill-chosen loads. This results in transient ringing or oscillation.

More insidious, the system could oscillate only on certain parts of the signal wave form, causing mysterious effects which show only when the level is turned up. This is often the cause of mysterious system failures from otherwise untraceable causes. Static checks or full power checks with dummy loads don't help. The system must be tested using sincwave drive at full power through the speakers as installed. It is essential to use gated bursts of drive signal in about a 1:5 on/off ratio to avoid damage to the drive units. Presence of hf instability can usually be traced more efficiently by a transistor radio and headphones with the ferrite rod held close to the suspect speaker lines than by looking at the amplifier output signal on an oscilloscope. This type of instability tends to show as audible spikes at twice or four times the test frequency. A mw pocket radio makes a most efficient test tool for the pa engineer; it also helps to uncover interference caused by lighting control thyristors etc.

5

As in all things there can be a compromise. With heavyweight sound reinforcement gear, the use of self-powered speaker systems (ic with slave power amps built in) driven by a small signal line source alleviates all the foregoing problems. On the deficit side, it means multiplicity of amplifier units resulting in greater capital outlay and the complication of extra mains power sources to power them. From the point of view of sheer physical sweat, they are also rather heavy to lift. The transition point from use of discrete to integral amplifiers comes about when the individual cabinets are required to handle anything in excess of about 100W. Of course, it is feasible to mount heavyweight power amplifiers in close proximity to stacks and drive them from signal lines but this means that there are more black boxes to handle, wire ups and so on to account for. Perhaps a better solution is to have one self-powered cabinet with speaker output lines for driving 'parasitic' speaker units.

From a listening viewpoint, choice of stacks is totally a matter for subjective preferences. Technical provisos include production, before burnout, of the desired spl as well as those outlined earlier whereby undue cable lengths between cabinet and amplifier should be reduced as far as possible to minimise reactive effect. It is difficult to define the best speaker arrangement. Generally cabinets for large gigs do the job most effectively when they are medium throw, mounted high up, and point towards the back of the audience. To

32 STUDIO SOUND, MARCH 1976


an extent this avoids blasting the first 12 rows with physically damaging quantities of sound . . . as such speaker placement is common sense. However, careful regard must be made to phasing since acoustic 'holes' can readily be created.

Often forgotten, it should be pointed out that the line amplifier drives in the mixing console are generally only capable of driving a definite number of inputs to slave amplifiers. This is particularly so where long balance lines are terminated by a suitably low resistance. For example, a large sound system with 24 slaves each terminated by 600 ohms gives a load impedance seen by the drive amplifier of a mere 25 ohms... There are few standard line amplifiers which will perform satisfactorily with this order of impedance. When hooking up multiple speaker systems, it occasionally happens that line connections can get switched around with acoustically disastrous results due to incorrect phasing. This particular trap can easily be avoided by the use of Cannons or other polarised connectors. Systems using unpolarised connectors cause endless hassle.

To obtain the best system performance, virtually all sound reinforcement/amplification installations require the use of graphic equalisation to even out the subjective acoustic response of an auditorium, although its use is no substitute for thoughtful acoustic design. Careful deployment of the lowest frequency centres can make up for the falling bass response inherent in most folded horn bass bin speakers. However, bass make up is only obtained at the expense of top end headroom. Graphic eq can also be used to advantage to level out mid range peaks and troughs caused by cancellations from multiple speaker arrays although these should be equalised as a last resort. Once again, it is operationally better to heave the units about to minimise colorations at source rather than correcting them afterwards.

Situations often require link ups between house pa and band pa because it may be physically impossible to get the right equipment on the stage. Or perhaps the pa function can't be properly carried out using front stacks due to bad acoustics. Whatever the reason, the house pa should be hooked in through a graphic equaliser to match up the system characteristics. Those who have ever worked with Palais de Dance sound systems will require no further explanations. Most perform so badly that, without this kind of help, they tend to make even the best band systems sound like rubbish.

Automation is a word that has been kicked round the recording industry for an appreciable time. There is a strong case for using some sort of 'automated' mixing console facility in sound reinforcement and amplification. Virtually all gigs play more than one band in a show. This means that problems arise when altering the pa from one band to another. Such problems result in the inevitable 'one, two, three, testing . . . one, two, three, testing . . . can you hear me John? ... I am not getting anything through ... Shit. That's the wrong plug', all too familiar to pa engineers. Orange Musical, the London-based equipment firm, has already written the writing on the wall with the advent of their latest programmable guitar amplifier. Ingenious in design, it uses a calculator style keyboard. This amplifier enables the user to program four combinations of volume/eq/reverb/sustain plus other effects. On this particular mode three other buttons, also mounted on the keyboard select the programming mode: channel, function and level setting. The last function gives the user the option to select one of six increments of volume, eq etc. Further, it allows the operator to up-date the level of a specific function of a channel setting without having to cancel everything and start again. A programme controller of a similar sort would be of very great help to an overworked engineer if it were incorporated into individual mic channels of a pa mixing console. The effect would be to give the sound engineer several combinations of every function on the mixer desk, if the automation circuit were designed to be suitably comprehensive. Technically, it is only a small step to increase the number of level increments of individual controls to any number that one wishes, within reason. The ultimate in automation would take the form of a black box mounted in the stage area which serves solely as a signal processing box. After the various control combinations had been set the band would need only to select the appropriate button instantly to set up and adjust the pa according to the song, thus obviating the need for the engineer to keep up with the score. The system could be interfaced with foot switches in much the same way that echo and reverb facilities are operated at the moment.



# Survey: sound reinforcement systems

The subject of sound reinforcement is too wide to deal with individual equipment specifications piecemeal. Furthermore, the following organisations and services specialise rather more in hardware for live music presentation than paging and industrial applications.

#### Forthcoming surveys

Broadcast cartridge machines (copy by March 1) We would be grateful for full details including pictures, prices and agents.

# AMEK

14

Amek, 8 Stockport Road, Altrincham, Cheshire WA15 8ET Phone : 061-928 8688

Product line MIXERS

A series of low budget mixers with eight, 12, 16 or 20 inputs and two or four outputs. Full equalisation, foldback, echo send, line and mic inputs are provided. Monitoring is on vus. The S/M series is constructed from a range of modules for eight and 16 outputs with 16 or 24 inputs.

#### ATLAS

#### Atlas Sound, 10 Pomeroy Road, Parsippany, New Jersey 07054, USA Phone: (201) 887 7800

UK: Canadian Instruments & Electronics Ltd, 38 Waverley Street, Nottingham

Product lines SPEAKERS

Environment resistant loudspeakers for public address applications.

# AUDIX

Audix Ltd, Station Road, Wenden, Saffron Walden, Essex CB11 4L9 Phone: 0799-40888 Telex: 817444

34 STUDIO SOUND, MARCH 1976

Product lines AMPLIFIERS COMPRESSOR/LIMITERS DISTRIBUTION SYSTEMS MIXERS LOUDSPEAKERS PO LINE INTERFACE RACKS SWITCHING MATRICES

The pa side is mainly based on an industrial product line although some of the mixing consoles and power amplifiers are manufactured to broadcast quality standards of performance. Amplifier ratings range between 15 and 200W per unit. Some of the speakers include multiple driver columns with additional hf units for full frequency dispersion. Suitable for permanent installation in auditoriums.

## BGW

BGW Systems, PO Box 3742, Beverly Hills, Ca 90212, USA

Phone: (213) 973 8090

Export agent: Telesco International Corp, 1 Dupont Street South, Plainview, LI, NY 11803, USA Phone: 516 433 6210

UK: Webland International Ltd, Mirabel House, 117/121 Wandsworth Bridge Road, London SW6 2NA

Phone: 01-736 0987

Product line AMPLIFIERS


The company manufacture a range of amplifiers rated between 100 and 900W/channel. Available in stereo and quad configurations within one cabinet.

#### BOZAK Bozak Inc, PO Box 1166, Darien, Conn 06820 Phone: (203) 838 6521

Product lines MIXERS POWER AMPLIFIERS SPEAKERS Six and ten input mixers, 65, 80 and 150W dual power amplifiers with 8 ohm outputs and distortion of 0.2%. Speakers for general or concert applications.

CERWIN-VEGA Cerwin-Vega, 6945 Tujunga North Hollywood, Ca 91605 Phone: (213) 769 4869 UK: Cerwin-Vega (UK), 281 Balmoral Drive, Hayes, Middlesex Phone: 01-573 1566

Product lines AMPLIFIERS



Cerwin-Vega

#### PACKAGED PA STACKS

Several basic packages up to 52 000W. The largest (2800 to 52 000W) uses a four or five way speaker system driven by active crossover networks through amplifiers of their own manufacture. All units are horn loaded, the bass rear loaded dual folded, and the lmf forward facing collapsible structure. Package includes custom designed Turner mixing desks and system (power rating to 36 000W) uses three way horn loaded drive units. The smallest system is designed for stage back up of vocals and instrumentals. (Power rating between 200 to 600W).

Amplifier range offers units between 225 and 400W per channel to FTC rating. Demonstration facilities of complete range available.

#### COURT

Court Acoustics, 50 Dennington Park Road, West Hampstead, London NW6 Phone: 01-435 0532

Product line SPEAKERS

Basic systems are a 45 cm 200W horn with 0.33 cubic metre ported back chamber, a 120W short to medium throw midrange/HF system with built-in crossovers at 7000 Hz and triamp switching, and a 120W medium to long throw JBL radial horn system. Fold back monitors consist of 150W JBL two way systems with variable level control retailing for about £350.





Court JBL stage monitor

### CUSTOM SOUND

Custom Sound, Custom House, Arthur Street, Oswestry, Salop Phone: 0691 59201/2 Germany: Gerd Mayer KG, 655 Bad Kreuznach,

Konigsberger Str 18/20 Phone: 0671 61207

Product lines AMPLIFIERS LOUDSPEAKERS MIXERS

A range comprising a mixer amplifier with five channels + reverb. Also a 12/2 console to full sound reinforcement specification. The company manufacture amplifiers based on 150W building block claimed to produce full output at less than 0.1% distortion. The speaker range includes bins cabinets and stacks as well as floor monitoring wedges. Power rating is between 75 and 300W.

#### DUKANE

Dukane Corporation, Communications Systems Division, St Charles, III 60174, USA

Product lines MICROPHONES MIXERS AMPLIFIERS SPEAKERS

Microphone range includes pocket and hand held radio mics. Modular mixers with a wide range of input boards are available. Also separate complex audio equalisers. The *1A921B* power amplifier is rated at 200W with 1.5% distortion. Radial, multicell and cabinet speaker assemblies are also manufactured.

EAGLE Eagle International, Precision Centre, Heather Park Drive, Wembley HA0 1SU Phone: 01-902 8832 Telex: 922131 Belgium: Eagle International, AS, 147 Rue du Midi, Bruxelles 1 Phone: Bruxelles 5130477

Product lines AMPLIFIERS SPEAKERS

Basically an industrial range of simple mixers, power

amplifiers and speakers with system ratings to 120W/basic block.

#### EMT

Franz Vertriebsgesellschaft mbH, D-763 Lahr 1, Postfach 1520, West Germany UK: F W O Bauch Ltd, 49 Theobald Street, Boreham Wood, Herts WD6 4RZ

Phone: 01-953 0091 Telex: 27502 USA: Gotham Export Corporation, 741 Washington Street, New York, NY 10014. Phone: (212) 741 7411

Product line DELAY SYSTEMS

Electronic delay systems for sound reinforcement.

#### FM ACOUSTICS FM Acoustics Ltd, Seestrasse 91, PO Box 18, CH-8702 Zollikon, Switzerland Phone: 01-65 51 53 UK: Feldon Audio Ltd, 126 Great Portland Street, London W1N 5PH Phone: 01-580 4314

Product lines AMPLIFIERS LOUDSPEAKERS

The company manufacture a single model of amplifier and a complete range of stacks based on horn loaded drivers, folded and conventional. The amplifier claims a rated power of 400W/channel into 4 ohms at less than 0.2% thd, typically less than 0.02%. By the FTC ruling, power output is 300W/channel into 8 ohms. Other features include led peak power indicators from 0 to 30 dB in 5 dB steps. Protection circuits claim proof against most eventualities.

Speaker range comprises two way horn full range systems supplied as a single cabinet, and a three way modular system with the driver units mounted in separate cabinets. Power ratings per cabinet or modular stack range from 100W to 400W. The *Micromixer* was designed for band reinforcement and is built to order from either PA or stereo modules. Studio consoles also manufactured.

### GOLDRING

Goldring Ltd, 10 Bayford Street, Hackney, London E8 3SE Phone: 01-985 1152 Telex: 897105 Japan: Toa Electric Co Ltd, Takarazuka

Product lines AMPLIFIERS COMPRESSOR/LIMITERS CABLES CONNECTORS MICROPHONES MIXERS GOOSENECKS STANDS RACKS SPEAKERS

A complete range of lightweight public address mainly intended for industrial and hotel applications.

ε


## H/H

H/H Electronic, Industrial Site, Cambridge Road, Milton, Cambridge CB4 4AZ Phone: 0223 65945/6/7

USA: Audiotechniques Inc, 142 Hamilton Ave, Stamford, Conn 06902 Phone: (203) 359 2312

Product lines POWER AMPLIFIERS ECHO UNIT MONITOR SYSTEM


The S500-D two channel power amplifier delivers up to 500W into  $2.5\Omega$  with less than 0.02% distortion. Frequency response is  $\pm 1$  dB dc to 20 kHz at full power. *Multi-Echo* and *Echo-Unit* are both tape delay echo units with various delay facilities.



FM Acoustics 1212 Fx

GATELY Gately Electronics Inc, 57West Hillcrest Avenue, Havertown, Penna 19083, USA Phone: (215) 449 6400

Product line MIXERS



Interface Electronics 100Q

#### INTERFACE

Interface Electronics, 3810 Westheimer, Houston, Texas 77027. USA Phone: 713-626 1190 Canada: Noresco Manufacturing, 100 Floral Pkwy, Toronto M6L 2C5 Phone: 416-249 7316 Italy: Audio Products International, Viale Rimen dI Lambrate 13, Milan 20134 France: Studio Equipment, 24 rue di l'Abbe Groult, Paris 75015 36

# SURVEY: SOUND REINFORCEMENT

Puerto Rico: Electronica Fernandez, 208 E Roosevelt, Hato Rey 00918 Phone: 767-3600

Product line MIXERS

Range of mixers for two, four and eight outputs. Fitted with quadraphonic panning. Eight, 16, 24 and 32 inputs available. The 24X4-24LS is a monitor mixer and provides eight separate mixes for group monitoring. Conductive plastic faders are incorporated.

#### JASMYN

Jasmyn Electronics, Boreland House, Blegbie Estate, Humbie, East Lothian EH36 5PN, Scotland Phone: 087-533 211

**Product lines** AMPLIFIERS SPEAKER STACKS

The amplifier range comprises a series of heavy duty pa units with ratings per channel of between 150 and 400W. All units appear to incorporate protection systems that on paper look bullet proof. Quoted im distortion by SMPTE around 0.03%. Available in one to four channel format per chassis. Things like vus and Cannons are extra. Prices range from £86 to £300.

The speaker series comprise various arrays including horn loaded hf units with overall ratings up to 200W. Active crossovers are available. Facilities for custom building.

# LEXICON

Lexicon, 60 Turner Street, Waltham, Mass 02154, USA

Phone: 617-891 6790

UK: FWO Bauch Ltd, 49 Theobald Street, Boreham Wood, Herts WD6 4RZ Phone: 01-953 0091 Telex: 27502

Product line DELAY SYSTEMS

Electronic delay systems for sound re-inforcement and sound studios.

MALATCHI Malatchi Electronic Systems Inc, 3731 East Colfax, Denver, Colorado 80206, USA Phone: 303-321 3520

Product lines MIXERS AMPLIFIERS SPEAKERS

Speaker systems include *Hornblower* horn loaded re-Inforcement speaker handling 200W, the *Gremlin* has trable horn loaded and handles 100W. Also stage monitors. Rugged mixing systems are manufactured for group mixing. Mixers are modular with four mixing busses, full equalisation and overload indicators on each channel.

36 STUDIO SOUND, MARCH 1976

MM ELECTRONICS

MM Electronics, French's Mill, French's Road, Cambridge CB4 3NP Phone: 0223 66559

Product lines MIXING CONSOLES SLAVE AMPLIFIERS STACKS

The consoles are available as either a comprehensive 12/2 or basic 6/1 mixer. The smaller model incorporates one of the standard range of 150W slaves. The larger desk has a four section eq network on each mic channel as well as the usual echo send and pan facilities. The stack comprises a three way network with passive crossovers; it handles 200W.

## MUSTANG

Mustang Communications, Nelson Street, Scarborough, North Yorkshire YO12 7SZ Phone: 0723-63298

Belgium: ARC SPRL, ru Th Decuyper, 134, 1200 Bruxelles Phone: 02/771 32 17


Product lines POWER AMPLIFIERS MIXERS LIGHTING UNITS

The four and six channel mixers are modular and accept input modules to match specific sources. 100W into 8 ohms with 0.3% distortion is delivered by the *A140* slave amplifier. Transformers available to match any speaker combinations.

#### PEAVEY Peavey Sound Equipment, Box 2898, Meridian, Miss 39301, USA. Phone: (601) 483 5365

**UK:** Top Gear Musical Wholesale Company, Harbour Way, Shoreham-by-Sea, Sussex BN4 5HS Phone: 07917 61626

Malatchi Hornblower



Product lines AMPLIFIERS LOUDSPEAKERS MICROPHONES MIXERS

Essentially oriented towards band work in pubs, clubs and small theatres. Amplifier powers range from 100 to 400W; some models also include a simple four or six way mic mixer. More complex facilities are available in the shape of 12/2 desks.

## PHILIPS

UK: Pye Business Communications Ltd, Cromwell Road, Cambridge CB1 3HE Phone: 0223-45191 Telex: 81547

USA: Philips Audio Video Systems Corporation Audio Division, 91 McKee Drive, Mahwak NJ 07430 Phone: (201) 529 3800

Product lines MICROPHONES PREAMPLIFIERS POWER AMPLIFIERS SPEAKERS

Complete systems for the sound re-inforcement of theatres, conferences and industrial applications.

## SHURE

Shure Brothers Inc, 222 Hartrey Avenue, Evanston, III 60204, USA UK: Shure Electronics Ltd, Eccleston Road, Maid-


stone, Kent ME15 6AU Phone: 0622-59881 Telex 96121


Product lines MICROPHONES PREAMPLIFIERS POWER AMPLIFIERS SPEAKERS

The Shure *Vocal Master* Sound System consists of two speaker columns and an amplifier console which accepts six microphones and is rated at 100W output. All cables are supplied. Shure produce a wide range of microphones for most applications.

83 🕨

Shure Vocal Master Sound System





### SURVEY: SOUND REINFORCEMENT

### SPECTRA

Spectra Sonics, 770 Wall Avenue, Ogden, Utah 84404, USA Phone: 801-392 7531

Product line AMPLIFIED SPEAKER SYSTEMS

Speaker systems with electronic crossovers and separate amplifiers for the bass, middle and top. Two bass speakers with 10 cm edgewound copper ribbon voice coils are driven by 200W. A radial horn loaded compression driver driven by 120W for middle and two compression drivers using single wound self supporting voice coils driven by 60W for treble. Price of the 3085 is about £3176.

### **TECH-CRAFT**

Bogen Division/Lear Siegler Inc, PO Box 500, Paramus, New Jersey 07652, USA Phone: (201) 343 5700 Telex: 710-990-5047

Product lines PRE-AMPLIFIERS POWER AMPLIFIERS SPEAKERS

The *TCB250* delivers 275W into 0.9 ohms with less than 1% distortion. Output level indicators are provided for signal monitoring. A wide range of preamplifiers and equalisers are available together with chassis and cabinet speaker systems.

### TURNER

Turner Division, CONRAC Corporation, 909 17th Street NE, Cedar Rapids, Iowa 52402, USA Phone: (319) 365 0421 Telex: 464437 UK: Canadian Electronics Ltd, 35 Waverley Street, Notts NG7 4EB Phone: 0602-71157/8

Product line MICROPHONES

A range of models suitable for sound re-inforcement and studio work.

### **TYCOBRAHE**

Tycobrahe Sound Co, 665 Valley Drive, Hermosa Beach, Ca 90254, USA Phone: (213) 372 1595

Product lines LOUDSPEAKERS POWER AMPLIFIERS MIXERS CABLES TRAVELLING CASES INTERCOMS

A 24 channel mixer designed specifically for concert re-inforcement with separate mix and pan for main and monitor outputs. Both high intensity and monitor loudspeakers are produced for concert applications.

38 STUDIO SOUND, MARCH 1976

### UREI

United Recording Electronics Industries, 11922 Valerio Street, North Hollywood, Ca 91605, USA Phone: (213) 764 1500 Telex: 65 1389 UK: FWO Bauch Ltd, 49 Theobald Street, Boreham Wood, Hertfordshire WD6 4RZ Phone: 01-953 0091 Telex: 27502

### Productlines

CROSSOVER NETWORKS FEEDBACK SUPPRESSORS GRAPHIC EQUALISERS MEASUREMENT SYSTEMS

Includes active crossover networks customer adjusted to required crossover frequencies. The feedback suppressors use the parametric notch principle to remove up to four individual notches. The UREI measuring set analyses acoustic resonances or otherwise using a pulse technique relating to the Fourier transform.

### WEM

Watkins Electric Music Ltd, 66 Offley Road, London SW9 0LU Phone: 01-735 6568

Product lines SPEAKERS MIXERS AMPLIFIERS

The X39 Reflex BIN has a 37 cm woofer in reflex section. Two twin coned 30 cm units behind tractrix rate flares for the whole middle range and Electrovoice HF Horn Flare with Italian RCF driver. Handling power 100W. The Stereomaster live music mixing console come in either 16 or 24 channel versions with stereo outputs and three foldback circuits.

'In the interests of safety, WEM will not sell systems in excess of 1000W to anybody ... in 1973 WEM equipped the Lincoln Pop Festival with a thundering 10 000W of power which promptly blew the writer (Charlie Watkins) off the stage when an organist inadvertently hammered a chord miked through the system.'

### STOP PRESS

Copy received after deadline.

EUROPA CONCERT SYSTEMS Soundcraft Electronics Ltd, 5/8 Great Sutton Street, London EC1V 0BX. Phone: 01-251 3631/2/3

Product line PA HIRE

The company, on a hire basis, provides hardware and an operating crew for most types of performance including rock, folk and orchestral venues. System hardware comprises Soundcraft mixers, Court Acoustics JBL cabinets and Crown amplifiers.

### HARWELL

Harwell Instruments Ltd, Spices Yard, South End, Croydon, CR0 1BF. Phone: 01-467 1813

Product lines LOUDSPEAKERS SYSTEM INSTALLATIONS

Bass horns and full range speaker systems up to 400W per cabinet. Also amplifiers rated at 25 and 100W/channel and discotheque mixers. The company specialises in pub, club and disco installations. Some equipment suitable for open air gigs.

### TANNOY

Tannoy Ltd, Norwood Road, West Norwood, London SE27 Phone: 01-670 1131.

Product lines INDUSTRIAL PA LOUDSPEAKERS

Generally industrial pa applications, but chassis dual concentric loudspeaker units find oem use in very high quality music and foldback situations.

### VITAVOX Vitavox Ltd, Westmoreland Road, London, NW9 9RJ Phone: 01-204 4234

Phone: 01-204 4234

Product line HORN LOUDSPEAKERS

A range on horn drivers and reflex horn loaded bass bins for concert/club pa and industrial usage.



Normally, the system of charging clients by the week on flat-rate basis worked fine, provided that no two engineers went sick or on vacation at the same time as bargain-hunting clients were booked in.

The inevitable happened. A sun-soaked beach on the Isle de Levant, a virulent strain of summer flu and a customer demanding discount on a pound of flesh... the remaining engineer and his tape op, both highly valued by their employers, were, by this time, grey in colour and zomboid in expression. They had just about had enough. The final straw came when the producer accused both skeletons of sleeping on the job and that he had come to make a record and not spend his valuable time standing around while studio operatives sat drinking coffee and yawning.

They complained bitterly to the boss who promised to do what he could bar telling the client to get lost, for the money was rolling in. The boss in turn consulted his wife, who suggested that a little tea party would do the world of good for public relations—and would also give the overworked engineers a few welldeserved hours off.

And so it was. Pots of tea, cream cakes, fondants with a centre piece of an inviting chocolate cake baked in the studio's kitchen. It was a pity that the engineers were too tired to eat for everyone else agreed that the fare was splendid, including the producer who commented that the chocolate cake was particularly good.

And so the session restarted with things going quite well for the next four hours or so. Then things started to happen. The producer paced about looking uneasy and finally exited from the control room not to return for many hours. For few people have the time to stand around making hit records having consumed the best part of a chocolate cake made with Ex Lax laxative choc bar.



## Standing Room Only for SR



Shure's SR auditorium-size professional sound reinforcement componentry is probably the only equipment that's been field-proved in Opryland, Las Vegas and Moscow. The SR's modular flexibility has proved its adaptability in outdoor rock festivals, theatres, and on the road with many of the world's popular entertainers. Best of all, the SR's rugged durability and enormous power potential make it the expandable sound investment of a lifetime. SR components can be used as a system, or inserted as individual links within a system of quality componentry in virtually unlimited combinations.

Shure Electronics Limited Eccleston Road, Maidstone ME15 6AU Telephone: Maidstone (0622) 59881



work

### **Threshold retrospective**

This Westlake scheme is all very well but it's playing hell with the competitive principle. There's a mess of people traipsing back and forth between the Manor and Threshold to see what all the fuss is about and, if they all send for Hidley on a heavy session, the freelance engineer soon won't know if he's recording in Stornoway or San Francisco. Strawberry has gone Westlake and Kingsway Recorders (among others) have shown interest.

The first British Westlake was Threshold, which used to be Decca's Studio One. The Threshold label, wholly owned by the Moody Blues but manufactured and distributed by Decca, has been around since 1969, but the studio, also wholly owned by the Moodies, was turned over to Threshold at the beginning of 1974. They spent a harrowing few months dodging three-day-weeks, electricity overtime bans and steel strikes before they began to use the place on July 10, and there was an official opening a week later.

So how has the idea worked? 1 talked to Moodies producer Tony Clarke and engineer Derek Varnals. Derek told me, 'We're very pleased with the sound of the room. It's very comfortable to work in.' There had been no standardisation at Decca and so each engineer had to get used to six different acoustics, and the Threshold control room compared very favourably. 'For a room to work well it has to be as uniform as you can get it, and the bigger the better.' In general, Tom Hidley, the man behind Westlake, didn't work on rooms less than 20 feet square. The difficulty of using small rooms was created by standing waves, which built up in any room but caused more severe problems when space was restricted. In effect, rooms were tuned to a particular frequency. As the room size increased, Varnals said, the frequency got lower and lower and so easier to deal with, as it went out of the main audio range.

I suggested to him that the use of

40 STUDIO SOUND, MARCH 1976

a symmetrical room, which is the basis of the Westlake idea, made the difficulties from standing waves more acute, not less. Before Hidley, the assumption had been that the best way to avoid standing waves was to avoid parallel surfaces, so that sound reflections didn't interact with one another to produce these waves. 'Yes, you used to arrange that if the sound strikes the wall it won't come back in the same direction, but that way it reflects back on some other poor sod. The idea works for standing waves, but not for acoustics. Acoustics is a matter of material and angles.' You wanted evenness of response, he said, especially at the bass end, which was why Westlake control rooms had so much bass absorption.

The need for a smooth room response also explained why the speakers needed to be well powered. The monitors are Westlake designs with JBL drivers, equalised in one-third octave bands to allow a flat response to be obtained at the console. This enabled both a good sound level and a good bass response. 'Now if the room has a hole in it, a dip at a particular frequency, then you have to raise the amount of power delivered at that frequency in order to fill the hole.'


The energy from the speakers was reflected back into the room by the use of hard surfaces all round them, hence the familiar rock walls at the side of the speakers. The rock has the additional advantage, as we pointed out in our Manor visit, that the high frequencies are not beamed into the room. but dispersed by the uneven but reflective texture of the bricks.

An additional check on the room acoustic that I haven't seen in other studios is a B & K calibrating microphone and Hewlett Packard Real Time Analyser. Tony Clarke thought this both useful and 'great fun'. The rta shows a small picture of the sound levels in a room at any instant and at any particular frequency. In conjunction with this they occasionally used a B & K sweep generator to see if the room had preserved its flatness. This doesn't need to be done very often. of course, but Derek Varnals said they did it among other maintenance jobs when they had a couple of days spare. Tony Clarke added that they had noticed that since they had opened the studio a dip had developed at around 1 kHz. H: thought it unusual, and couldn't explain what had caused it. 'Perhaps it was the nicotine.' The rta had shown it up and allowed them to correct it.

Several weeks of the building period were spent wiring up. There are 32 mic lines coming from five panels in the studio. All the equipment comes up on the patch bay. There are also tie lines connecting the studio with the Decca studios, control rooms and other facilities in the rest of the building. Threshold have four echo channels on which they can use a Cooper Time Cube, a Pandora digital delay, two EMT Plates, two AKG BX20s or a Master Room unit, but if necessary they can use echo units in other Decca studios. Similarly, the Decca studios can plug through to Threshold equipment.


Decca staff also do any maintenance that's needed. 'We use Decca's electricity and Decca's air conditioning', said Tony Clarke. 'There's no frontier here; they don't need passports to come in and out.' Although the two organisations were separate, the arrangement had relieved Threshold of a lot of overheads. 'It's a really good arrange-

Control room Threshold Studios



Since they had opened, he estimated, about 70 per cent of the studio time had been taken by Threshold; Decca had taken 15 to 20 per cent, and the rest was by miccellaneous other people. 'The arrangement was that it should be an independent operation, but we're always claiming priority on it, so Decca's claim on it has to come second.' It wasn't a case of running a studio for Threshold or the Moody Blues and getting other bands in while they weren't using it, to help pay the bills. 'It paid for itself in the first album. In fact I'd say it probably paid for itself in the first week. That's not being flash. The first tape we did here, the double album of golden goodies, paid for the place.' That was a compilation album called This is the Moody Blues, which took a week or ten days to mix. 'We've done six million-selling albums in this room.

A lot of people wanted to use the studio: 'We've had approaches from name people to use the studio but we just haven't been able to let them have the time.' Artists used to the Westlake acoustic in America were also interested in using the studio when they were in the country, but they, too, often had to wait. And the arrival of a West-



laked Manor and the prospect of a similar Strawberry had stimulated rather than diluted the demand, since when Manor is unavailable artists want to go to Threshold.

Was there any chance that, bearing in mind the differences between this and the other studios in the Decca building, Decca would have the other similarly treated, particularly if bands couldn't get into Threshold? Apparently not. Much of the work in the other studios is classical anyway, and the rock work could be done at Threshold: 'This satisfies a whole outlet for them,' said Tony Clarke.

Derek Varnals added that to convert the existing studios to the Westlake system would be expensive and, even if that were no obstacle, not all the control rooms would be amenable to such an alteration.

Was there anything Derek Varnals would do differently if he had the chance to build the studio again? All he could think of was that the electrics had had to be put in first because they were behind the wood cladding and decor. For that reason the lights above the desk had been put rather too far back along the ceiling, so that they weren't directly over the desk. It was a small thing that could easily be altered. He liked the dbx limiters, but they had automatic attack and recovery times, 'which is great for individual things, like piano and so on, but doesn't work so well for limiting overall.' For overall limiting the URE1 1176 had proved more versatile.


They had been pleased with the 3M tape machines, which they had bought direct through Westlake. 'We bought a lot of spares, and we haven't used much of them. But if anything did break down we might have to wait a month if we didn't have it.'

They had chosen an Automated Processes desk 'because of the speed of delivery... and it looked lovely. Everyone was crowding round it'. Tony thought artists liked working with a complicated picce of equipment.

Decca's chief electronics engineer, Bob Goodman, had spent two weeks in the United States working with AP on the desk, with good results. An example Derek Varnals gave was the improvement in the design of the frequency generator, which was made, he said, a great deal more accurate with minimal alteration. The desk had proved completely reliable.

Threshold have standardised on dbx noise reduction, the only London studio so far that seems to have done so. Tony Clarke said that he was still as enthusiastic as ever about dbx, and that the demonstrations they had given were both very impressive and, it had proved, genuine. I asked Derek Varnals if the advantages of greater noise reduction had to be traded off with some effect on the sounds of instruments. He said that occasionally you could hear the noise itself varying, as on solo bass for example, but it was only the noise varying, and the instruments were unaffected. But didn't he

The drum booth



think it would be less objectionable to hear a slightly higher level of noise if that were constant? He thought the occasions when you could hear breathing were rare in pop recording, and in any case, with dbx you could avoid the necessity to use noise gating. If you were recording a solo with other mics open around the studio, you could leave all 24 tracks up without the need to use noise gates to stop odd noises that would get on to the mix. 'You have to get the best noise level relative to the music balance, and if 90 per cent of your concentration is taken up with keeping out clicks, sniffs, bumps and coughs then you get to the stage when you need automated mixing.' Normally for solos you kept the mic down until it was needed, and with dbx there was no tape hiss.

Tony Clarke had used automated mixing: 'It was like painting by numbers.' One problem he had discovered (with one system type) was that with each update the cues got later and later because of the delay between reading and writing the data track on repeated run throughs. 'It's slipping backwards and backwards.'

'Not only that,' Varnals added, 'but they say you can come back a week later and do a mix just as you did before. But that's only true if the desk is set up exactly the same.' The levels into the noise reduction systems had to be exactly the same, and the tape machine alignment had to be exactly the same. A small change in these parameters made a considerable difference to the end result.

The main studio is almost the same as it was when Vera Lynn, unDamed, did The White Cliffs of Dover, or so they tell me. The major change is the Westlake-type drum trap. It's a big studio for the major use of a rock band, measuring 18m by 14m by 6m in height. In the old days it was used for classical music on occasions and, though it hasn't been used for that or light orchestral work for a long time, often has 30 or 40 strings occupying it. The studio handled a variety of work, I was told, and Derek thought that doing tv tracks for the Supersonic Show was good for the studio because everyone had to work so quickly.

All the microphones used, about 40 of them, are Neumann—not a dynamic to be seen. Most people like to have a few AKGs about, but 'a U47 can take a higher level than anything you like.' For bass drum, Derek preferred an older model Neumann with a built-in bass cut which he equalised at the desk. 'It gets rid of that awful clunk you get on bass drum.' The mic is type *KMS85*. 'The rest are the usual 84s, 87s and 88s.'

He's been at Decca now for 12 years. Had things changed for the better in that time? The monitoring available now made the old record sound a lot better than they did before, he thought. 'It's got a lot more complicated. I'd hate to start now because there's so much to learn.' John Dwyer

### Wood & Sparrow

In most companies the chief executive allows himself a little space for an office. Often, indeed, he thinks about where to put his four acres and a cocktail cabinet before he thinks about where the work is to be done. Not so John Wood. The only desk space he allows himself has knobs on, if you see what I mean.

The John Wood dubbing studio has been in business for three years. An unhappy Wood left De Lane Lea around Christmas, 1971, and set up his company in February 1972. He had been at De Lane Lea 14 years, having started there at 15 as a tea boy. Now his studio has a hand in 65 to 70 per cent, he estimates, of the commercials shown on ty in this country.

His fellow directors are Patrick Allen, actor and voice-over-veteran and Derek Sparrow, the technical director, who had spent nine years at De Lane Lea. They didn't have an easy start, and only now are they sufficiently confident of their own trading position to think about moving into new areas. In the beginning they could not borrow the money for new off-theshelf equipment. So Derek Sparrow designed and assembled the rerecorders himself. Wood, with the help of a bricklayer and a plumber. built the studios in the basement of 27 Broadwick Street, Soho, in ten months. Within the first four months of opening Wood had clocked up, he says, 500 hours of overtime. Since he was 19 he has spent, he estimates, 29 000 hours at the dubbing console.

He says the last two months have been the best ever. In the face of such a statement one gropes for the economic equivalent of 'Don't you know there's a war on?' 'Some types of ads,' he replies, 'carry on no matter what the economic situation is like.' He cited the example of Mars who, if they closed down their plant for even a short period, would incur a contractors' fee of £20 000 to free the pipes of

42 🕨

### WORK

solidified chocolate, not to mention the cost of laying off staff. Therefore they have to stimulate demand in order to keep sales where they are. This means putting six bars of Yucch in a pack at a special price and launching a national campaign to promote the offer. 'So some ad campaigns actually have to increase. Then there are the Save It campaigns, the COI commercials we do.'

They decided at the outset that they would not follow other studios in taking in all types of work. They do only commercials, and perhaps the advertising agencies know it. Effects are available on cartridges, the advantages of which have been adequately covered in these pages. Speed and convenience are important when you're booking up to 14 different half hour sessions in each studio. Two of the studios are built back to back, sharing the projection room. This makes it easier for staff operating in one studio to co-operate with their colleagues in another if something goes wrong. 'It has a number of advantages', said Wood.

The desks were built by Paul Brook of Sonifex, who also made the amps and pre-amps for the film reproducers and recording equipment. Those in studios one and two are 12 input desks with three track switchable outputs. They operate from re-record machines which will adapt to any format from eight to 35 mm. They work on loops and, for commercials, there is no need for rock and roll. The desk in the radio studio is an 8/2. There is also a transfer bay which can be used from any gauge to any gauge.

In the studio a cctv camera hung in the ceiling looks at the screen. The picture and sound can come up on a tv monitor at the side of the room so that the final product can be seen as it will be by the rest of us. Wood says this system is used every dub, because the way our hearing response changes with volume has to be accounted for, and the television set will add pecularities of its own. 'This saves us having to do a lot of remixing because the balance is incorrect.' Another interesting point is that the speakers are above the screen rather than behind it. John Wood recalled a university experiment which had showed that our ears place sound sources four per cent below their true position, and he thought that sound didn't improve when it had to penetrate a movie screen. Thus the treble response is better and the sound still seems

42 STUDIO SOUND, MARCH 1976

to come from the screen.

Wood told me they had been approached to build John Wood type studios in Holland, Germany, South Africa and Brazil. A project in Holland is now being studied, and another in South Africa. The money is being put up by large film companies, says John Wood, who are also prepared to give them a share in the equity. In return for that he and his two fellow directors will supervise the building, staffing, equipping and running of the studios, under the auspices of a new company they have set up called Sparrowood. Wood says that, as each commercial in South Africa will have to be made in eight

escaped much of the bad financial weather, he thought, was that the place was a friendly one to go into. We spend £80 a month on Cona coffee,' he said. Often people who used the studio dropped by for a cup even when they didn't have a session. (Normally that's the kind of hype you don't print but, on this occasion, it happens to be true; I heard someone greet a visitor while I was there with, 'I spose all you want is coffee'.) But an even more likely reason for survival is likely to be that Wood doesn't employ an accountant full time, but pays a fee to have one go over the books once a month. The coffee may help keep him afloat, but

John Wood & Patrick Allen

shortage of work there. In Holland, he has spent on it will. too, although the music studios are fairly advanced he estimates that the film dubbing studios are many years behind.

One change of approach, however, will be that the studios will handle industrial films as well as commercials and other work. Wood is approaching these projects as he approached the building of his first studio: 'The first and most important thing was to get the right people in, the right staff. Next was to get the best equipment in by custom building it yourself. Then you get nice premises for the people to work in, but getting the right people is the most important thing.' He has already been doing some talent-spotting and knows who to ask.

One reason why his studio had

languages, there should be no if it doesn't, knowing how much

John Dwyer

### Tal & Ton

The requirements of a building housing a recording studio are diverse. The ideal should possess good neighbours or better still, none at all; large rooms, easy access, solid construction, hot and cold plumbing, high ceilings and low rents. In addition, all the best establishments have a certain aura derived from a former use of the building. Inevitably, the selection process leads to the conversion of some very unlikely sites such as

country houses, sawmills, churches, castles and the like.

One of the strangest conversion jobs in recent times must surely be the installation of a recording studio, Tal & Ton, in a fortress in downtown Gothenburg, Sweden. The fortress was built 300 years ago as a defence against the Danes who, at the time, had some fairly heavy colonialist ideas. Successive members of the Swedish nobility commissioned, for reasons which aren't entirely clear, self portraits on the various ceilings throughout the building and these have remained intact to the present day. In keeping with military specifications of the day, the walls measure some 130 cm in thickness-as studio owner Jan Setterberg says: 'No sound insulation problems here.'

Setterberg, who comes from a university background, got into the business by starting together with a friend, a Swedish company called EA Produktor dedicated to the manufacture of pa and disco gear. Naturally, the desk and monitor hardware for Tal & Ton was manufactured by this company although he has since relinquished his interests to concentrate on studio matters full time. He has a partner in the new venture in the form of Bob Lander, an ex-guitarist with the Swedish group 'Spotnicks'. Bob does most of the session balance work.

The hardware complement of the 16 track facility includes most of the items normally associated with this level of recording. The multi-track is a 3M 79 coupled back to the desk through 16 separate remix channels. Twelve mic channels handle mic and line sources. For these, Setterberg claims an equivalent noise voltage of a mere 0.5  $\mu$ V although he gives no indication as to how this was measured. There is the usual collection of compressor limiters together with a high speed A77 and AKG BX20 and Master-room spring lines. He describes the latter as being 'incredibly good'. The monitors are home brewed by EA Produktor and comprise a tri-amplified system based on JBL drive units. Total system power is 325W.

Like all new conversion jobs, things are never totally smooth. The last word rests with Jan: 'Our studio is still very new and we have a lot of work and recording to do. We still have a few minor problems with electronics and acoustics. However, we feel that a good studio should never be 100% finished, so we are improving all the time. But this is what recording is all about, isn't it?"

**Richard Schofield** 

66 🕨





The console power amplifier output is 120 watts RMS minimum. Frequency

response is 20 Hz to 20,000 Hz ±1 db at all power levels, Features include a numerically graduated master reverb level with one detented 'set' position and lo and hi band continuously variable anti-feedback notch filters. Speakers are 8" special design with high power dome tweeters.

Write for leaflet to: Boosey & Hawkes (Musical Instruments) Ltd., Deansbrook Road, Edgware, Middlesex HA8 9BB

## **EVENTIDE CLOCK WORKS** your next step

## INSTANT FLANGER

### New Effects

Olc model phasing units used analog circuitry to modify the frequency spectrum The Instart flanger uses a true time delev circuit, producing many more nulls and thus a much deeper effect than previously available with an all electronic unit.

### The Eventide Instant Flanger

is the successor to the famous instant pheser, the first studio quality phasing unit. Our instant phasers have been sold to studios and professional musicians whe require the ultimate in versatility and quality. Like the phaser, the instant flanger incorporates the following 'musts' for professional use. / Internal Regulated Power supply. 'Remote control capability. 'Dual outputs for Pseudo – stereo. / Internal envelope follower / Line in/Out Indicator. / High level input and output. / Octional balanced line in/out. / Full frequency response to 15 KHZ. / Autometic Operation with Oscillator. / mode indicator lamps.

### **New Features**

Effect modifies Block allows 'Bounce' circuit to simulate true tape flanging by irritating motor or servo hunting. Exclusive "depth" control percentage of direct versus delayed signal, and relative phase.



## From the people who bring you the Omnipressor & Digital Delay Line



Feldon Audio Ltd 126 Gt. Portland Street London W1N 5PH Tel : 01-580 4314

## review/

### Surrey Electronics Stereo disc amplifier

Hugh Ford

### MANUFACTURER'S SPECIFICATION

Inputs: Separate lockable DIN 3 pole-pins 1 and 2 common. Input impedance: 47k ohms. Output: XLR 3 pole: pin 1 common, pin 2 signal blue, pin 3 signal red. Output impedance: 50 or 600 ohms balanced. Sensitivity at 1 kHz: Internal presets, 2.8-13 mV for 0 dB (V.7) output when loaded with 600 ohms. Frequency response accuracy and stability: Within 1.5 dB of BS1928/1965: RIAA using 2% components. Lf filter: 24 Hz, 18 dB/octave. Hf filter: 10 kHz, 18 dB/octave front panel push switch. Change in response below 9 kHz: Within 0.5 dB. Distortion: 600 ohm output impedance feeding 600 ohm load. Sensitivity set at maximum. 30 Hz at +10 dB(V.7) 0.3 %, 100 Hz at +17 dB(V.7) 0.3%, 1 kHz at +17 dB(V.7) 0.3%, 10 kHz at +17 dB(V.7) 0.3%. 20 kHz at +17 dB(V.7) 0.4%. With 50 ohm output impedance feeding 600 ohm load the above figures apply at levels 6 dB higher. Noise: Sensitivity set for 6 mV input at 1 kHz to give 0 dB(V.7) output. 20 Hz to 20 kHz, mean reading meter -58 dB(V.7). 20 Hz to 20 kHz, peak program meter -54 dB(V.7). Crosstalk: 1 kHz -65 dB; 40 Hz-20 kHz -58 dB; 30 Hz -53 dB. Mains input: XM connector. 110 or 200-250V 50-60 Hz, 5VA.

Mains Input: XM connector. 110 or 200-250V 50-50 Hz, 5VA. Mains fuse: Rear panel mounted. 20 mm, 250 mA.


Dimensions: 190 x 190 x 70 mm.


Weight: 2.3 kg.

3 metres mains lead with *XM* connector and two lock DIN plugs supplied.

Price: £85.

Manufacturers: Surrey Electronics, The Forge, Lucks Green, Cranleigh, Surrey.





44 STUDIO SOUND, MARCH 1976

THE SURREY ELECTRONICS stereo disc preamplifier is designed to accept signals directly from magnetic pickup cartridges and to perform the functions of applying the RIAA equalisation and of providing a line level output into the conventional line impedances. For some reason which I have never understood, there appears to be a lack of preamplifiers designed to perform this function to professional standards, and it is my belief that the Surrey Electronics preamplifier fills this gap.

The complete preamplifier together with its power supplies and output stages is mounted in an aluminium diecast box which is finished in blue epoxy paint both inside and outside, with all the external facilities being clearly identified in white printing. One end of the box accommodates a mains pilot light and the only external control, which takes the form of a low pass scratch filter with a nominal turnover frequency of 10 kHz and an attenuation of 18 dB per octave.

At the other end of the box there are the two input sockets in the form of locking DIN connectors, the two floating outputs in the form of three-pin *XLR* sockets. the *XM* type mains connector and the metric mains fuseholder. All the electronic components are mounted within the box on a single printed board which is relatively easy to remove for servicing, but is not identified with component references. However, the instruction leaflet supplied with the unit provided a circuit and also a component layout diagram.

The standard of construction and wiring was to good professional standards, and clearly much thought has been given to the provision of sensible interfacing with signal circuits. In particular it is worthy of note that the internal power supplies are fully stabilised by integrated circuit stabilisers which provided full performance when the incoming mains voltage was lowered as far as 180V from the minimal 240V setting.

During the review measurements I found only one fault with the unit, which may be attributed to too good a standard of finish! This was quite simply that the paint on the main box and its lid acted as an insulator, with the result that hum pickup occurred via the lid unless it was screwed down on the main box with considerable force. In other respects the earthing was arranged for minimum hum problems; the case of the unit was connected to the incoming mains earth, and the internal zero volt line isolated from the incoming mains earth but common to the input and output signal connectors.


### Frequency response

The overall response of the preamplifier when loaded into a 600 ohm resistive load was found to be extremely close to the RIAA curve. Fig. 1 shows the deviation of the preamplifier's response from the ideal RIAA characteristic with the scratch filter both in and out of circuit. In the 'flat' mode the response is within 0.1 dB of the ideal from 200 Hz to 20 kHz with a -1.0 dB dip in response at 50 Hz and the specified 18 dB per octave roll-off below 24 Hz, which is a very desirable characteristic to avoid rumble effects.

When the scratch filter is in circuit, the response falls at 18 dB per octave above 9 kHz with a -3 dB point around 12 kHz. The introduction of this filter into circuit has a minimal effect below 9 kHz, the only effect being a +0.4 dB boost around 7 kHz.



## Discover new dimensions in sound The HII H Multi Echo



At last an echo unit with studio applications at a price that will catch the attention of most professional users.

Probably the most versatile system ever produced, the Multi Echo is capable of an amazing 240 echo-repeated selections. The unique tape carriage arrangement eliminates the problems of tape noise and wear.


The Multi Echo is compact, robust and portable, but made to studio standards. Write for details now.



PROFESSIONAL AUDIO ELECTRONICS INDUSTRIAL SITE CAMBRIDGE ROAD MILTON CAMBRIDGE CB4 4AZ TEL. CAMBRIDGE 65945/6/7

## The Reinforcements Have Arrived

We at Tyas have for many years been designing, building and installing voice and music reinforcement systems for Theatres, Schools, Stadiums and Conference Halls, infact where ever the audible level of the voice or music needs a little help. Due to our extensive and varied experience in public address systems, we know the quality and facilities you'll require from a sound system. If your audio defences are a little weak call in the reinforcements, TYAS ELECTRONIC SYSTEMS.



AIR TECHNIQUE BROADCAST PRODUCTIONS

### A NEW PRODUCTION STUDIO

SO WHAT!

Well, we feel that once you have contacted us, you'll be interested. Our experience in all forms of creative sound productions, is extensive. Our team and facilities can undertake:

- \* Radio Commercials & Production Aids
- \* Audition & Programme Presentation
- \* Promotions & Special Campaigns
- \* Language Production
- \* Custom 'I D'S' for Entertainment

We have an excellent atmosphere ready for you—unrestricted parking—10 minutes from M1, A508 turnoff for Northampton. Oh! and lots of free coffee!!

CALL US ON (0604) 38785

### AIR TECHNIQUE BROADCAST PRODUCTIONS

12 MILITARY RD., NORTHAMPTON NN1 3EU

(independent of previous occupier at address)

\_\_\_\_\_

--) E

### SURREY AMPLIFIER

While this data was obtained with the internal preset gain controls set for maximum gain, reduction of the overall gain did not upset the overall response in any way.

### **Distortio**n

Fig. 2 shows the relation between individual harmonic distortion and frequency at an output level of +10 dBm into a 600 ohm load. It is to be seen that at all audio frequencies the second harmonic content of the output is below 0.25% and that at higher frequencies it is in the order of 0.1%. The level of the more subjectively objectionable third harmonic was less than 0.03% over the majority of the audio frequency spectrum, but rising in the bass to 0.1% at 50 Hz.

The measurement on intermodulation distortion to the SMPTE method with 50 Hz and 7 kHz tones in the amplitude ratio 4:1 before passing through an inverse RIAA correction curve showed that the intermodulation distortion at +17 dBm equivalent peak rms output was 1.0%, falling to 0.45% at +10 dBm and 0.15% at 0 dBm—all respectable performances, when compared with the common parameters of tape and disc.

### Noise and hum

As with the other parameters the noise in the two channels was to all intents and purposes identical, giving the following noise output levels into a 600 ohm load with the input shorted (see below).

The figures (below) were obtained with the amplifiers set for maximum gain, where the sensitivity is 1.1 mV for 0 dBm output at 1 kHz, such that the overall gain is approximately 58 dB.

### Inputs and outputs

The available gain as stated above is such that 0 dBm output at 1 kHz into 600 ohms requires an input of 1.1 mV at maximum gain, the input clipping point being 28 mV. With the internal sensitivity control set for minimum gain, the sensitivity for 0 dBm output into 600 ohms became 14.5 mV with an associated input clipping point at 180 mV. Provided that excessive gains are not required with high output magnetic cartridges these clipping levels are more than adequate.

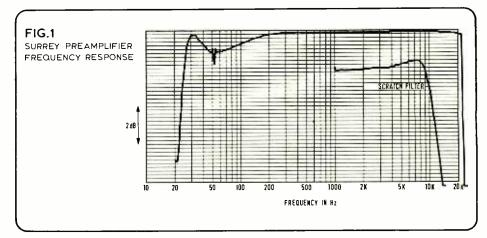
The input impedance is controlled by series resistors of nominal 47k ohms resistance running into a virtual earth point, such that the input impedance is controlled by the series resistors and is independent of the gain setting. This was confirmed by measurement, and the input impedance was within the 5% tolerance of the series resistors.

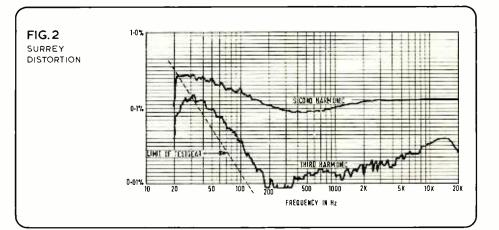
On the output end the signal circuits are transformer coupled and floating, with an earth connection available on the output sockets. The measured output impedance was 625 ohms, but when required this impedance may be lowered by shorting out the 300 ohm series resistors in each signal output connection.

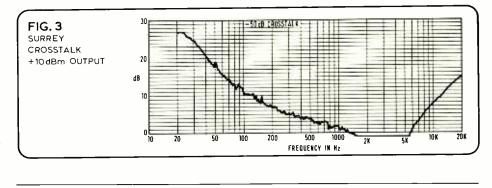
### Other matters

Crosstalk between the channels was measured with one channel delivering +10 dBm into

```
46 STUDIO SOUND, MARCH 1976
```







20 Hz to 20 kHz unweighted	57 dBm rms.
'A' weighted	60.8 dBm(A) rms.
CCIR weighted reference 1 kHz	52.5 dBm with DIN quasi-peak meter.
50 Hz and mains harmonics	less than —70 dBm.

600 ohms and the other channel with its input shorted and its output loaded into 600 ohms. The resulting measured crosstalk is shown in fig. 3, from which it is to be seen that while the crosstalk is 3 dB better than specification at 30 Hz it is very much better than specification at all other audio frequencies.

### Summary

The Surrey Electronics stereo disc amplifier offers good performance that is substantially better than the manufacturer's specification; furthermore it is clear that considerable thought has been given to the facilities offered.

While some people might prefer alternative mechanical construction, I feel that the use of a diecast box has much to be recommended in the way of strength and screening—the latter being shown by the extremely low hum levels which were measured.


The only fault found was the poor earthing of the box lid, but I am sure that Surrey Electronics will take note of this in future production.

## NEW FROM BRENELL 4, 8, 16, 24 or 32 track professional studio recorders

Equalisation, N.A.B. & D.I.N. one or two speeds all adjustable from front panel, signal to noise 60 Db overall, crosstalk 60 Db at 1kHz, VU meters, all functions Remotable.

## TAPE TRANSPORTS

We manufacture machines handling from  $\frac{1}{8}$ " to 2" tape width. Speeds from 3mm to 120 ips with heavy duty solenoid operation with remote control facilities. Cassette and slot stereo duplicating equipment available.



## **BRENELL ENGINEERING CO. LTD.**

231/5 LIVERPOOL ROAD, LONDON N1 1LY TELEPHONE 01-607 8271 (all lines)



## Sound at the Royal Opera House

### PHILIP LEAVER\*

The requirements of sound engineering for live, traditional opera dictate subtlety of deployment rather than quantity of output. The design and use of the Royal Opera House sound system gives a good example of the interface between performers and audience

\*THE ROYAL OPERA HOUSE, COVENT GARDEN, LONDON

**FORTUNATELY** for us, builders of the present opera house designed an auditorium with fair acoustics, which have been acceptable for well over 100 years; not only for listening but (so I'm told) good for singing. The situation then is such that with artists on stage and musicians in the pit needing no amplification, it leaves the way clear for attention to the special effects side of pa.

These effects normally fall into categories as follows: relay to stage of remote stage bands, chorus etc and percussion and tape effects. Although there is no general artist pa, there is however a system in use for every opera and ballet, this being the orchestra relay to stage from the orchestra pit. This is necessary mainly due to the orchestra being 2m or so lower than the stage; also the stage itself overhangs the orchestra pit by approximately 1.5m masking many instruments. There are also many people off-stage who have to hear the orchestra, including the stage manager, repetiteurs, prompter etc. Amplification of soloists is rare, normally only when they are off-stage or maybe when echo has to be added. In this case, a radio mic is normally worn.

Radio mics are occasionally used when a singer's voice needs to be lifted slightly. A singer may walk on stage from the back, singing as he walks down to the middle, or front of the stage, and owing to possible masking effects of scenery, he may not initially be quite audible. In a case like this, the artist would wear a radio mic, which would be grouped and fed to a loudspeaker concealed in the scenery. In spite of the loudspeaker being in close proximity to the radio mic, feedback is not, in this case, a problem due to the very low level of amplification required.

Going to the other extreme we do have a call now and again for really massive amplification, like the dragon's voice in Siegfried, where it thunders from the stage and also from under the stalls. The dragon himself wears not one but two radio mics—the reason being that two is better than one when it comes to possible trouble. We use one purely as a standby and the other as the main channel. If you do experience trouble halfway through a cue, pushing up the spare fader may get you out of it, depending on what the trouble is. If you have a bad interference problem caused by outside sources, then there's a good chance that you've lost that as well, but it's another small safeguard.

While on the subject of reliability, it is sad to relate a tale underlining this. During the first night of *Das Rheingold*, the worst occurred when the singer's fear of technology proved him correct. At the best he had a suspicion of such things as radio

48 STUDIO SOUND, MARCH 1976

DAS HEINFOLD. BALU
THPE TO THE STUDIO AND AND AND ADD THE AND ADDENT AND ADDENT AND ADDENT AND ADDENT ADD
ㅋㅋㅋㅋㅋㅋㅋㅋㅋㅋㅋㅋㅋㅋㅋ
nnnnnnnnnnhfinn
· · · · · · · · · · · · · · · · · · ·
TAKE STANDER PREMATING ANTHIN ANCENICH. 25 + SEAS
Alvis
LÉVELS IN SCORE

microphones and the thought of strapping one let alone two microphones to him seemed an insurmountable task indeed. In the event, he only wore one. He was inside a glass tower, and when the appropriate cue arrived, up went the fader and, apart from a burst of interference, absolutely nothing. We spent the next 20 minutes cringing in the control room box at the side of the auditorium, while the singer did his very best to sing through very thick panes of glass. Part of the scenario involved raising and lowering the singer by a manual jack, operated by two stage hands below the stage. When in the raised position the singer's head appeared above the top of the tower, at which point, the majority of the audience got the full benefit of his performance.

While we're on the subject of belt and braces, there's another little story I could relate regarding a remote stage band. This was in the studio in the office block across from the opera house where we were relaying the band, live, to the stage. Unfortunately halfway through the show, a condenser mic power supply happened to fail, which left us in a very embarrassing situation—namely 12 musicians blowing their lungs out in the office block across the road and not a peep on stage. From then on we did specify dynamics as well as condenser mikes but unfortunately mishaps like that do a lot of damage and people, including us, just don't forget. However, accidents can't always be legislated against.

There are schools of thought who would suggest that electronics and modern technology have no place in a traditional art form such as the opera. However, the advantages of modern sound technology as such, easily outweigh any disadvantages resulting from their use.

At times we have occasion to crossfade tape recorded cues involving soloists and choruses with the live orchestra. In this case, the conductor takes his cue from the sound amplified through the sound system. We take most cues ourselves from a suitably marked-up score as opposed to verbal or cue lights from the stage manager. This is mainly because cues may be only one or two bars long, spread over two or three pages. Fader settings may be altered many times during one page of music, and to have a whole string of cue numbers given one after the other would not only take up too much of the stage manager's time but also be rather confusing to us. Even more so since we will be trying to listen to the cues with one ear, and listening to the effect we are creating with the other. Thus a system relying on cue lights would be totally confusing to everybody. More often than pre-recorded tapes, we use musicians, live, in a remote studio (in actual fact it's in an office block across the road from the opera house). They have a television link, also a sound link comprising foldback from the orchestra pit to the studio. Naturally the music from the remote studio has to be blended in with the music from the main orchestra. To do this, the sound engineer normally has to bring up his faders one bar in advance of the musicians playing in the remote studio. To do this he has to fade according to instructions written in a musical score which include level changes, reverb and eq. A good example of this comes from the score of Das Rheingold, Scene 3, where the engineer has to fade up a chorus of anvils playing in the remote studio. We build up to a crashing climax over the next 16 bars progressively increasing both the volume and the number of sources around the auditorium. We then fade back down over the next 12 bars to nothing. After this sequence, we regroup and prepare to turn on the soloist's radio mic nine bars later. The following cues include a few simple level and eq changes followed by a startling application of echo to sources spread around the auditorium. Perhaps it doesn't sound much to read about, but I can tell you it's really hair-raising stuff to do.

As an attempt at consistent levels for these productions, we use as a setting plot comprising a xerox copy of a photograph of the Neve desk. This is used initially as a check that we have all the settings as they should be. Any further information on changes we always include in the score. On the same xerox sheet, we include details of microphone placing and arrangements, and the group outputs and loudspeaker positions. In these days of complicated productions, the Neve desk has shown to be a little lacking in groups, being only 16/4. To make up for this there is a lot of doubling up and use of auxiliaries such as foldback as extra groups. To give a rough idea, the grouping arrangement is as follows: Group One feeds the Bose 1801 power amplifier, which, in turn, drives the Bose 901 loudspeakers on the prompt and op (opposite prompt) sides of the stage (left and right). Group Two feeds one H/H 100D power amplifier, which then very gently powers a single AR7 in the centre footlights. This has the very simple task of enhancing the centre image, on some vocal cues. Group Three feeds six H/H 100D power amplifiers which drive an assortment of Altec loudspeakers, actually beneath the stalls. Group Four drives two H/H power amplifiers, powering AR LSTs on the prompt and op mid-perches (that's a position halfway between the stage and the flys). Here, of course, we run out of groups so we go on to a foldback channel that we're not using for any other purpose. It feeds another H/H 100D driving an Altec 1208 on the op mezzanine level. Foldback Two is also used for another group output and that feeds H/Hs driving JBL Studio Monitors in the prompt and op amphi-theatre high up above the proscenium arch, and also feeds one Crown D60 that drives an Altec 1208 in the centre of the dome above the auditorium.

Tape delay might be old hat to people in the studios but it really came into its own at the beginning of the season with Siegfried in which there was an off-stage (audible, not visible) horn player who played his piece and we had something like a four-second delay using the reverb with no cleanfeed.

We have a small pipe organ in a gallery on the prompt side of the stage; it's a single manual and pedal job and not normally loud enough to reach the audience. So usually, unless they want it very quiet, we do amplify this and add reverberation.

This is about the limit of the special effects employed by the Royal Opera. Their use is very guarded and restrained because they were, of course, never envisaged by the original composers. It all comes down to the fact that their use is to create atmosphere rather than effect.

The more mundane aspects of the job consist of maintenance of equipment, some aged and due for replacement and other equipment such as television, which is not quite so aged and not quite so troublesome. We also operate the video recording equipment for the Ballet Company, which can be very time-consuming. This is done mainly at rehearsals and purely for the ballet archives. There is one rather amusing setup that we've done, where it isn't possible to record piano sound on video at a rehearsal, thus avoiding scrapes with the musicians union. As we can't do a direct recording, we record the picture direct from the camera, of course, but we feed the picture of the conductor across to the remote studio where a pianist is waiting with headphones where he dubs the piano track back on to the video tape. So we end up



**Above:** Sound Box showing the Neve 16/4 desk. The stage set can be seen to the upper right of the picture.

**Left:** Xerox copy of sound desk control layout with basic control levels marked on for rapid setting up.

Below: An example of a specific routing arrangement.

with a performance of the ballet but with a piano sound track only. Cctv plays a very important role in the synchronisation between

conductor and stage movements and associated singers. There are two basic systems; the most important is a camera trained on the conductor. From there, it is piped to sockets round the stage and to various other parts of the building as well. There is also a sound point adjacent to the video sockets, so that you can plug in a television monitor anywhere in the building and get picture and sound. The second system isn't quite so important. Basically it's used for the latecomers. As you probably know, we don't allow them in once the show has actually started. They have to wait

	ĥ		сн							
			group 2			Fold Back 1			REV Send	
TAPE 1	1	1		1	J		1		I	
TAPE 2	2	J		J	1_		1			
STUDIO 0202	3	1		1	1	1	1		1	
STUDIO 0202	4	1		1	1	1	1		1	
	5	CHANNE	L OUTPU	T PATCH	ED DARE	<u>ti — </u>			L	PAICHED DIRECT TO STUDIO AMP & H/PHON
Auditorium Roof SM69	_	CHANNE	L OUTPL	it patch					L	PATCHED DIRECT TO SPENDOR BC1/A IN STU
studio KMB6	7	1		1	1_	1	1		1	
studid KM86	8	1		1	1	1	1	<u> </u>	1	
RADIO CHANNEL A	9		1		1	1		1		
	10		1		1		1	1		
STAGE D202	11	1.	1		<u> </u>	ļ		1	+ -	4
MEZ U87	12		1			<u> </u>	1	1	+	4
MEZ 0202	13					1			11	4
	14		-				-,	<u> </u>		4
9X20 1 RETURN	15		-		1	17			╂──	-
BX 20 2 RETURN	16	1_	ļ		<u> </u>					4
		80se 1801	1x HH		2× HH	1х Н Н	[	BX 20 1	EX 20 2	
		PS. DR	CENTRE		PS. OF	OP.	1x Altec 1208 Centre Dome			
		BOSE 901's Stage	AR7		AR LST's Perch	altec 1208 Mez	2x JBL's Amphi Theatri	SECS	4.0 Secs.	

49

.

## Speaker technology for sound reinforcement

### DAVE MARTIN

Many gigs and festivals are characterised by the indifferent performance of the pa system; the sound quality of most would not be tolerated in the domestic environment. Most causes and remedies involve design and placement of the stacks.

\* MARTIN AUDIO LTD

SHORTLY after I arrived in London from Australia, I went to a free outdoor concert hoping to see and hear a good sound system. What a disappointment, for the quality was terrible and the coverage poor. The system consisted of a large number of columns, stacked so as to form two walls on either side of the stage. This, it appeared, was a standard type of pa system. Small bands would have three or four 100W slave amplifiers driving perhaps 10 columns. larger bands several times this quantity, building up in size to the vast mountains of equipment used at that time by such as Pink Floyd. All in mono of course, with the mixing desk either at the side of the stage or right in front of the column stacks.

It was not uncommon for larger systems to grow to a height of 3m and attain a width of 6m. Unfortunately, while one column would stand on its 40 cm wide by 25 cm deep base it would not always do so with another one standing on top of it, and many precarious situations developed. It has been known for the roadie to leap for his life as part of, or all of, the pa came crashing down. This was in 1969 and very few people in the music business had heard of horn loaded sound systems although these had been standard fitment in cinemas since the early 1930s. This was soon to change.

In 1970 the American band Iron Butterfly played the Albert Hall, using fully horn loaded system. This employed two folded horn cabinets for the bass designed by RCA and known as *Cinema W* cabinets or *W* bins, with two 38 cm loudspeakers driving them. Augmenting these were compression drivers coupled to radial exponential horns for the high frequency end. The system created a minor sensation and was eventually purchased by Yes using Altec mixers and Crown DC300 power amplifiers. This system set a new standard and within the next two years many major bands were converted to the bin and horn philosophy. Stereo mixers were introduced, mixing desks were relocated in the audience and bands began to use stage monitor loudspeakers, and many more microphones than they had in the past. These new systems were very much superior to the column systems contributing greatly increased efficiency, with a more extended frequency range. The older column systems were lucky to have a usable range of from 100 Hz to 5 kHz, while the best of the new systems would cover 40 Hz to 15 kHz. This new technology ousted the old, columns and mono mixers began to disappear from the scene. The race for more power was on, helped by the new

generation of 600W power amplifiers arriving from the USA. No longer was it necessary to use 24 100W slave amplifiers to build a 2400W system, when the same job could be done with only four larger amplifiers. Heavy bands began to use more power than they had in the days of the column systems, this being fed into horn loaded systems with an efficiency many times greater than that of the older systems. Today it is not uncommon for systems having an rms input power to the loudspeakers of up to 5000W to be used in concert halls seating around 2000 people.

During the development of the horn loaded sound system, many different ideas were tried. Passive crossovers were used to separate the bass from treble, cruder systems using no real crossover at all, just a capacitor to block the bass from getting into the treble horns. It was gradually appreciated that electronic crossovers offered the best results and most systems were to be found using either a two-way electronic crossover at about 800 Hz or a three-way crossover, with crossover frequencies usually 800 Hz and 5 kHz. Many systems, in current use, use these crossover frequencies. In an attempt to improve the mid range performance, especially on vocals, there has been a recent trend towards the four-way electronic crossed over systems. Typically, using crossover frequencies of about 250 Hz, 1.3 kHz and 5 kHz, the majority of these systems use short straight axis horns, driven by 30 cm loudspeakers for the band 250 Hz to 1.3 kHz, although it has been known for 38 cm speakers to be used with less satisfactory results.

A typical three-way pa system using crossover frequencies of 800 Hz and 5 kHz is illustrated in fig. 1. Reference to measurements indicates that the total input power at the amplifier's clip point is 770W rms giving a power rating for the system used in the stereo mode of 1540W. However, many bands find that this amount of power is inadequate and it is common practice to double up the pa system thus increasing the drive power to 3080W. Some rock bands use these systems at or near their full power capability, and this has often led to situations where the audience is subjected to an spl in excess of 115 dBA. Listening to continuous levels of this order does nobody any good, and this practice tends to bring discredit on the industry. It has been instrumental in attracting the legislative attention of Leeds Council and the GLC. High sound pressure levels cause distress to some of the audience and can indeed alienate them, particularly those in the first 12 rows. The fact that people don't complain about Robin Trower suggests that they are either deaf or masochistic.

Many systems leave much to be desired in terms of quality. It is very enlightening to listen to a disc or a master tape of a band on good control room monitors and then go to a concert given by the same band. If one then judges the sound of the concert by the standard set at the studio, the results are usually disappointing in the extreme. Although hall acoustics act very often to the detriment of the sound system, not all of the blame lies with the acoustics but must be shared between the sound system and its operators. Audiences tend to be less critical of sound in a live environment than they would at home, and tend to be tolerant of poor sound quality.

Requirements for a better sound system include a reasonably uniform frequency response over the range 30 Hz to 16 kHz. A uniform spectral energy output over the desired operating range. Good polar response over as wide a band width as possible, consistent with achieving the desired angle of coverage in both the horizontal and vertical planes. Low harmonic and intermodulation distortion remaining low up to the maximum acoustic output. Good transient response with minimal resonance and stored energy effects. Adequate acoustic power output with which to establish the desired maximum sound pressure levels in the chosen environment. In the case of electronically crossed over systems, adequate power output in each frequency band in order to be able

50 STUDIO SOUND, MARCH 1976

to cope with the energy spectrum of the music to be reproduced while maintaining uniform headroom over the audio band. This is also necessary in order to avoid dynamic frequency response shift due to any one section running out of headroom. A further requirement for a transportable system is that it should be as compact as possible to minimise handling and transportation difficulties. It also follows that the system should be modular in order that the weight of any one particular item should be low enough to be easily handled.

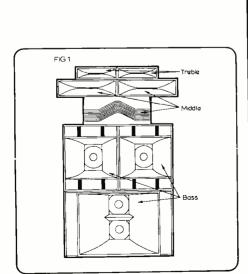
We will now analyse a typical sound system in widespread use. For convenience I have chosen a JBL based system shown in fig. 1 but the following analysis could equally apply to sound systems using any other manufacturers' components. It is to be noted that the nominal impedance of the bass drivers is 16 ohms, measured at the lowest point on the impedance curve. The average impedance is considerably higher than this over the operating band 40 Hz to 800 Hz. The impedance of the mid-range compression drivers is more uniform over the operating range, such that the actual music input power at the amplifier clip points can be considered to be nearly equal for both bass and treble. Our first observation is that incautious use of the treble controls may result in the treble drivers disintegrating in a cloud of expensive smoke. This does happen, but infrequently, since there is very little actual power in this part of the music power spectrum. A typical average pressure spectrum of a rock band indicates perhaps 20 dB down at 5 kHz compared with mid band levels, although peaks run considerably higher than this, especially during a drum solo. In order to appreciate fully the distribution of the available drive power to the horns, it is necessary to establish the relative efficiency of the bass bins and horns.

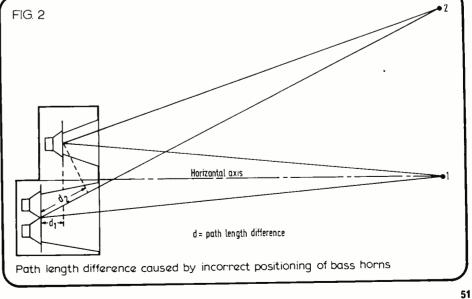
A method of doing this is to use a passive crossover at 800 Hz with a step attenuator, calibrated in dBs controlling treble level. The system is adjusted such that the nominal impedance of both bass bin and horn are equal. A balance is generally established at an attenuator setting of around 6 to 8 dB. Therefore, it follows that the effective on-axis output of the pa system at full drive power is some 6 to 8 dB greater in the mid band. However, the bass end covers about four and a half octaves while the mid covers only two and a half. Probably two thirds of the total acoustic output of a rock band lies below the crossover frequency of 800 Hz and perhaps more than three quarters. Under conditions where the system is used at maximum level, it follows that there may be a dynamic frequency response shift of as much as 10 dB, in favour of the mid band. It is commonplace for systems to be used in this manner and as each of the large radial horns in this system can produce in excess of 130 dB at a distance of 1m, audiences are often subjected to intolerably high sound pressure levels, especially in the smaller venues.

It is important to consider possible out-of-phase effects in the sound system, between the various drivers, as these will make the axial frequency response more non-linear and act to the detriment of the end result. It will be noted that there are two different types of bass cabinet used in the system (fig. 1) with equal powers being fed into the bottom bin and the two smaller top bins. As this system is set up such that the front of the cabinets are lined up, the path length difference between the upper drivers and the lower drivers is about 20 cm, fig. 2. Cancellation between two sound sources radiating in the same plane will occur when the path length difference is equal to a halfwave length. As 20 cm corresponds to a haif wavelength at about 800 Hz, the result is a tendency to create a hole in the axial frequency response maximising at 800 Hz. Angular displacement away from the axis in a vertical direction will worsen the situation as the effective path length distance between the upper and lower drivers will increase. In an optimally designed system, it is important to phase the drivers in the overlap region at the crossover point. However, because of the physical separation of the two sets of drivers, phasing only holds good for one horizontal plane. A better solution is to use an electronic crossover having a high rate of attenuation outside the operating bands, thus minimising the width of any resultant interference areas in the response curve.

With mid frequency horns, it should be noted that a combination of acoustic lens and radial horns are employed. If a mixture of different horns is used it is important to place all drivers in the same vertical plane. For instance, a displacement of 4.2 cm, representing a half wavelength at 4 kHz, will cause maximum interference effects at this frequency. Very often insufficient attention is paid to this aspect of horn use: it is not unusual for as many as three different types of horns to be used in the frequency band 800 to 5k Hz with scant attention being paid to the relative displacement of the drivers from the ideal phasing plane. It will be observed that the two radial horns are placed side by side, this effectively destroys the smoothness of the designed radiation pattern. At any point horizontally displaced from the central axis, cancellation will result because of the half length difference from the two horns to that point (see fig. 3). Similarly, the treble horns will suffer cancellation effects at any point other than on the central axis. The correct way to use radial horns is to stack them one on top of another. However, if an excessive number are stacked they will become very directional in the vertical plane.

It is interesting to examine the reasons as to why there is widespread use of mixed horn arrays in pa systems. An examination of the reasons given by people for using the large slant plate acoustic lens horn, used in this pa system include: a) it is a short throw device and will therefore cover the front rows in an auditorium; b) the lens directs the sound downwards, therefore will assist coverage of the front rows not reached by the radial horns above; c) the lens covers a very wide angle and therefore will further assist in covering the area at the front of the stage. A short throw horn may be defined as a horn which covers a wide 52





### SPEAKER TECHNOLOGY SOUND REINFORCEMENT

24

angle on its horizontal axis, and additionally a horn which by virtue of the wide angle of coverage has a lower sensitivity on axis. A long throw horn is one where the angle of coverage is restricted and in addition the vertical angle of coverage may be restricted resulting in very high sound pressure levels on axis. Such a horn may be expected to penetrate further towards the back of a hall than a short throw device. But is it necessary to use long throw horns in a pa system? Examinations of the polar response curves of the acoustic lens horn used in this pa system indicates a horizontal coverage of 140°, which compares to the 90° coverage of the radial horns above. Close investigation of vertical dispersion data, published by the manufacturer, indicates that the radial is considerably better than the lens. In no way does the sound from the lens get directed downwards by the slant plates, although it will undergo a slight displacement from the horizontal axis as it passes through them. It is doubtful if coverage of the first few rows can be obtained in this system by means other than relocating the mid and treble horns, or by tilting one mid and one treble horn downwards, as the horns are placed considerably above the heads of the audience.

Acoustic lenses have a certain air of mystique about them for their operation defies visual analysis. They appear as if they would direct sound downwards. It has been known for these big lens horns to be used upside down in order that they may cover the balcony. In one instance, the system builder, not wanting too much sound in the first few rows of the audience to the exclusion of those at the back but being unsure of how exactly the device worked, decided to compromise by angling the horn upwards at about 20° from the horizontal.

Misunderstandings of operation lead to such misuse all too frequently.

Returning to the short throw versus long throw argument, it is interesting to note that the JBL 2356 radial horn designated as a long throw with a rated distribution pattern of 40° horizontal by 20° vertical has an EIA sensitivity some 6.5 dB greater than the 2350 radial. However, we can achieve the same or greater sensitivity with wide horizontal coverage by stacking several of the radial horns. It should be noted that this will also reduce the vertical coverage is acceptable. Many people mistakenly use a mixture of acoustic lens horns, radial horns and long throw horns believing that the lens will cover the front rows, the radials will cover the middle rows and the long throws will cover the rear of the auditorium—while paying scant attention to the correct phasing of the array they have created. This results in severe frequency response irregularities.

An examination of the harmonic distortion characteristics of compression driver/horn combinations is interesting, for it helps to explain the high levels of distortion produced by many sound systems when operated at high input power levels. The dominant distortion is second harmonic, and its principal cause is the non linearity of the air in the throat region, where the spl is many times greater than at the horn mouth.

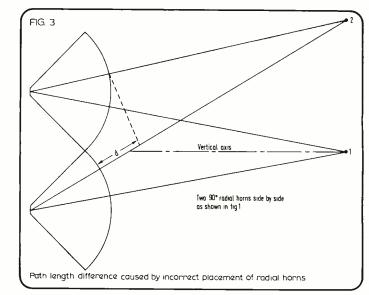
Distortion produced depends on the acoustic level per square measured frequency. The horn cut off

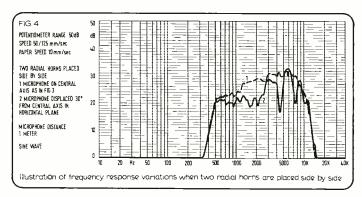
horn cut off frequency. The norm cut off

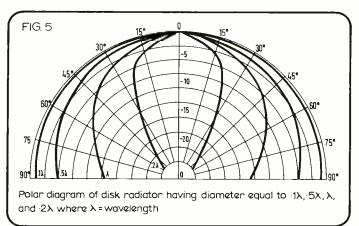
frequency is the theoretical cut off frequency due to the rate of taper, and is about 220 Hz for a typical radial horn. A long throw radial horn has a cut off frequency of about 120 Hz. Typical second harmonic distortion curves for a radial horn with a cut off frequency of 220 Hz are shown in **figs. 7** and **8**. For an input level of 60W rms the distortion at 1 kHz is about 12% while at 4 kHz it is about 20%. Third harmonic distortion is approximately 25% of these values. It can be expected that intermodulation distortion will also be considerable.

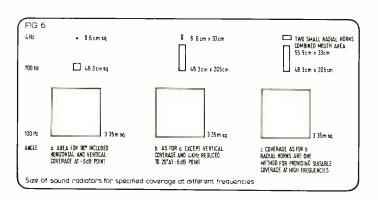
Spectral analysis of a typical rock band indicates a considerable drop in average power output above 1.5 kHz. Distortion in frequency bands below this may form a considerable part of the total acoustic output at higher frequencies, making it more noticeable. From an examination of equal loudness curves (Fletcher Munson curves) it will be seen that the ear attains maximum

54 🕨









52 STUDIO SOUND, MARCH 1976

•

### BROADCAST B.B.C. London Weekend London Broadcasting **Piccadilly Radio** Guyana Broadcasting Radio Orwell Government Communications **Radio Edinburgh** Swansea Sound Rediffusion **Radio Luxemburg Radio Fleet** Seychelles Broadcast Thames T.V. State of Bahrain

ENTERTAINMENT Decca (France) EMI Queen Kinks The Who **David Essex** London Palladium Sarm Indigo C.B.S. Virgin Records **YES music** Olympic AIR United Artists DeLaneLea Screen Gems Columbia Orange Trident **Rolling Stones** Tin Pan Alley **Alvin Stardust** Island Morgan Eamon Andrews Gooseberry Molenaire Warner

## Chappell Precision Tapes

R.C.A.

INDUSTRIAL Hawker Sidley Metropolitan Police Rank Xerox Birds Eye Ministry of Defence

Ministry of Defence Lloyds Bank Catholic Trust Wiggins Teape National City Trust State of Israel British Rail Pye T.V.T. S.T.C. Alice

UNIVERSITIES London Wales Nottingham Cardiff Kent Southampton Glasgow Bath Edinburgh Durham Lancaster Leeds **Bristol** Swansea Exeter Birmingham York Reading East Anglia

## We satisfied *their* Revox requirements. We can satisfy *yours*!

## REVOX

LONDON'S MAIN REVOX DISTRIBUTOR. 5 Pratt Street, London NW1 0AE Tel: 01-485 6162 Telex: 21879

www.americanradiohistorv.com

### SPEAKER TECHNOLOGY SOUND REINFORCEMENT

sensitivity in the band 2-6 kHz; therefore distortion products falling within this band will be particularly audible.

Horns driven to full power produce a very objectionable type of distortion, imparting a hard brittle character to the music, especially evident on vocals. For low distortion, the power input to the horns must be kept low, or the horns operated at higher frequencies, outside the maximum power band. Current practice for both studio monitor and pa loudspeakers is to avoid using horns below about 1.3 kHz.

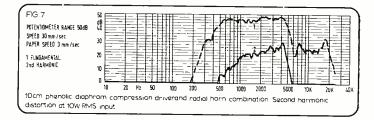
Fig. 5 provides data on the allowable size of plane radiators for various angles of polar coverage. Fig. 6 uses this data to illustrate the size of plane radiators at three frequencies for specified horizontal and vertical coverage angles (although a typical pa system is not a plane radiator, it does approximate to one, especially a large system stacked such that the individual units form a flat wall). In order to achieve a uniform horizontal and vertical angle of coverage throughout the audio band, a sound system would need to alter its size inversely with frequency. If it could do so, and possessed a flat axial frequency response curve, the total acoustic output would also be flat. In practice these conditions are not met.

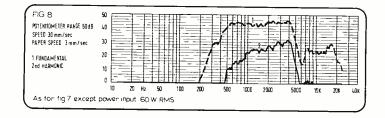
A typical four way pa system using horn loaded 38 cm loudspeakers for bass up to 250 Hz and horn loaded 25 cm loudspeakers for the band 250 Hz to 1.3 kHz may have a mid range section equal in size to the bass section. If adjusted for a flat axial frequency response it will suffer a dramatic variation of total acoustic output between 40 Hz to 1.3 kHz. Far more power will be generated in the bass region than in the mid band region.

If this system is used in an auditorium having a long reverberation time, bass frequencies will excite the resonant modes of the auditorium to a much greater extent than middle frequencies, and may lead to boomy, ill-defined bass. No amount of system equalisation can cure this condition.

Such a system will suffer from poor polar response at middle frequencies tending towards a narrow beam which becomes narrower as the frequency rises. Cancellation effects off axis. similar to those experienced with incorrectly positioned radial horns, may also result. The larger the system, the worse will be the results, and unfavourable auditorium acoustics will make matters worse still, leading to this kind of review in the musical press:

\*But the emptiness of the hall merely accentuated some of the things that were wrong with the arrangements. The sound must go down in British rock history as one of the worst to have graced a festival. Faced with disastrous room acoustics in the first place, the sound men apparently worked on the principle of when in doubt, add another megawatt . . . So the boomy and squelchy sound of the hall was emphasised with the result that vocals and announcements were virtually inaudible, guitar solos reduced to faint tinklings at the





edge of perception, and drums roared through the air like a herd of stampeding buffalo.' (An excerpt from a review in Melody Maker, January 10, 1976.)

A common myth amongst people in the music industry is that a high efficiency loudspeaker produces more output at low frequencies than a lower efficiency one (of the same size). Nothing could be further from the truth, for a high efficiency bass driver exhibits a rising response above about 150 Hz and a falling response below this point, when compared to a similar driver designated as a lower efficiency unit. A typical method of measurement is to use a warble tone in the band 100-500 Hz, a loudspeaker with a light cone and voice coil giving a higher sensitivity than one using the same magnet but with a heavier cone and voice coil. Use of a high efficiency light cone driver in a horn gives a unit strong in middle bass output but lacking in output in the low bass region. At high drive levels, heavy coned bass drivers tend to sound better than light coned drivers because cone breakup is reduced.

It has been shown that the design and operation of sound amplification systems requires great care if high quality sound is to be ensured. Large systems pose more problems than smaller ones, because of the multiplicity of drive units used in their construction and because their physical size is often incompatable with basic acoustic requirements. The author hopes that a better understanding of sound systems and their operation will lead to an improvement in live sound quality, while an awareness of the possible damaging effects of high sound pressure levels will lead users to operate at realistic levels.

### NEWS

recording and transmission are long since fixed and thus now with us for many years to come, any surround sound system must compromise between mono and stereo compatibility on the one hand and surround sound capability on the other. Were it possible to redesign our mono and stereo parameters from scratch, it would doubtless also be possible to produce a surround sound system that offered excellent compatibility and capability. But this is a pipe dream, its transmission. In this way, the and the BBC, very reasonably, sees its responsibility as more towards existing owners of mono what you do with it is your busiand stereo equipment than towards ness'. After that, natural selection those prepared to equip themselves will take over, and only the manu-

tably, the BBC is leaning more towards a compromise that favours good compatibility than one which favours good surround sound capability.

There are now signs that the BBC may eventually not clearly baptise any one surround sound system. Instead, the Corporation may issue a 'white book', similar to that issued on PAL colour and Ceefax data transmission. This will define, not the manner in which the signal is to be received, but the parameters which govern BBC will effectively be saying, 'This is what we are transmitting;

reproduction will stay in business. After all, there is nothing to prevent anyone from marketing a tv receiver which translates the PAL signals currently being transmitted into luminous pastel shades. Likewise, if the BBC ever start to transmit signals capable of surround sound reproduction, there will be nothing to prevent a manufacturer from offering hardware to produce all-round mono. But neither would sell too well.

At the time of writing, however, it is clear that the BBC has not yet decided on what set of parameters can reasonably be adopted. Equally clearly, therefore, further tests will have to be carried out. Is it too much to ask that the interested for surround sound. Thus, inevi- facturer with the best approach to sectors of the British public, who

after all support the BBC's very existence with their licence fees, might be let into the secret next time there is a series of encoded test transmissions?

Currently the American FCC is considering, albeit very slowly, which of the proposed transmission systems vetted by the NORC it intends eventually to adopt as a standard. As it is inconceivable that the BBC can go it alone in defiance of such a standard, it might be said that whatever the BBC decides is not unduly relevant. It is, for instance, inconceivable that, if the BBC were to choose OS, the rest of the world's broadcaster and record manufacturers would feel obliged to follow suit.

### Adrian Hope

54 STUDIO SOUND, MARCH 1976

www.americanradiohistory.com

### 

The only budget recorder under £400 with 15 ips! Same spec. as ubiquitous 3340 but 7 inch spools. Don't accept less!

£384 + VAT

### ITAM 805

Fully modular electronics using plug-in PCBs throughout. Separate sync and replay amps give identical levels and frequency response. Switchable VUs with slow decay. Individual oscillator for each channel. Dolby A switching facility. Comprehensive facilities include sync on all channels, servo controlled capstan providing var able speed from 7½ to 20 ips, modular electronics, relay-solenoid operation. Compact console presentation for easy portability.

**£1790** + VAT Full console optional extra


### ITAM10-4

Ten balanced inputs, four output groups, 4 limiters, bass mid and treble EQ, modular construction, headphone monitoring. Extremely high quality construction only matched by mixers costing around £1000. **£647** + VAT

Twenty input version £990 + VAT Eight output version £1260 + VAT Immediate delivery Also available for hire

## Europe's leading studio equipment distributor....

www.americanradiohistory.com





5 Pratt Street, London NW1 0AE Tel: 01-485 6162 Telex: 21879

## AES 53rd Convention, a preview

The 53rd AES Convention will be held from March 2 to 5 at the Hotel International am Marktplatz, Zurich, Switzerland. The Convention follows the usual format of a lecture programme with accompanying exhibition. In addition to the regular Convention activities, various excursions to technical Irecreational places of interest at a nominal extra fee. The Awards Banquet, a usual AES feature, will be held on the evening of March 4 at the Kursaal Casino in the nearby town of Baden. For further information contact: AES Headquarters Office, 60 East 42nd Street, New York, NY 10017, USA. Phone: (212) 661 2355. UK: Carol Atkinson. Phone: Orpington 25423. Europe: Miss T. K. Bakker, clo Polygram BV, PO Box 23, NL 2670 Baarn, Holland. Phone: 2154 9911.

### **TECHNICAL PAPERS**

THE majority of the papers will be in English, a number will be in German and some in French.

### Tuesday, March 2 09.00h INSTRUMENTATION

Chairman: Dr J. Sennheiser, Siemens-Albis AG. Zurich

EDT Investigations in small rooms and auditoria—Aristid Ducko Ing CSc, Slovak Techn University, Bratislava, Czechoslovakia.

Long-time spectra of the radio broad-cast programme signal-Denes Huszty BEAG Elektroakusztikai MSc, Guar, Budapest, Hungary.

The present status of research on transient intermodulation distortion— Prof Dr Matti Otala, Techn, Research Centre, Oulu, Finland.

Possible methods for the measurement of transient intermodulation distortion---Prof Dr Matti Otala and Dipl Ing Eero Leinonen, Techn Research Centre, Oulu, Finland.

On-line computer studies of the trombone-Dr J. M. Bowsher, University of Surrey, Guildford, England.

Fidelity index-simplified-Dr Ing Juva Mantel, Dr Mantel & Partners, Munich, W-Germany.

56 STUDIO SOUND, MARCH 1976

### Tuesday, March 2 14.00 and 19.00h PSYCHOACOUSTICS—I & II Chairman: Dr R. Kurer, Techn University,

Berlin, W-Germany.

The recognition of wind instrument sounds tested by high-pass/low-pass filtering—Dr Udo Sirker, Musikwissen-schafti Institut, Cologne, W-Germany. Psychoacoustical research of the vibration structure of superpositions of complex musical instrument tones-Rolf Dieter Weyer, Musikwissenschaft Institut, Cologne, W-Germany.

Evaluation of noise suppression sys-tems in listening tests—Dr M. Krause, Techn University, Berlin, W-Germany. Calculation of the stereophonic local-

isation area—Dezso Gaal, Kozepuletter-vezo Vallalat, Budapest, Hungary.

Automatic speech recognition with logical sequences—Denis Mellet, EPF-L Lausanne, Świtzerland.

Transmission of natural sound transient - Afred Schaumberger, Olching, W-Germany.

Ambience related transmission system -H. Lauterslager and P. H. C. Nuyten, Phonogram International, Baarn, Holland. NOTE: 'Late arrival' papers will be scheduled in the evening session.

Wednesday, March 3 09.00h Chairman: Dipl Ing E. Weiss, Georg Neumann GmbH, Berlin, W-Germany.

On cutting technology using diamond hot stylus—Isao Owaki, Shinju Nakamura and Yukio Kosuda, Victor Company of Japan, Frankfurt, W-Germany. The aspects of low inertia tone-arm design—Dipl Ing P. Rother, Geratewerk Lahr, Lahr, W-Germany.

A solution of the turntable suspension system-L. Klapproth, Geratewerk Lahr, Lahr, W-Germany.

Vibrational analysis of a stylus with a novel mechanical suspension-W. Fidi, AKG, Vienna, Austria.

Theoretical and experimental investigations on pick-ups-E. Kerschbaum, AKG, Vienna, Austria.

Tracing distortion correction-E. G. Trendell, Central Research Labs, EMI, Hayes, England.

Thursday, March 4 09.00h SOLID AND AIR BORNE VIBRATIONS Chairman: Prof Dr E. Rathe, Eidg Techn Hochschule, Zurich.

Moving sound image in the theatres-J. Borenius, The Finnish Broadcasting Co, Helsinki, Finland.

Effect of covering layers on acoustical characteristics of loudspeaker cones— Rezso Karcsay, Elekroakusztikai Gyar, Budapest, Hungary.

Vibration measurements in acoustics-Gunnar Rasmussen, Bruel & Kjaer, Naerum. Denmark.

Dauphin: an underwater acoustic system of identification—Dr Mario Rossi, EPF-L, Lausanne, Switzerland.

On the dynamics of sound transmission -influences on studio construction-Dipl Ing E. J. Volker, Hessischer Rundfunk, Frankfurt/M, W-Germany.

Sound insulating constructions for speech recording studios—Dr Dipl Ing B. Bernfeld, Elektrotechnik und Akustik, Oberursel, W-Germany.

### Thursday, March 4 14.00h SIGNAL PROCESSING

Chairman: Dipl Ing P. Rother, Geratewerk

Lahr, W-Germany.

Automated individual equipment or computer controlled broadcasting house -Jeno Radnai, Hungarian Radio Budapest, Hungary.

Real-formant VS pseudo-formant in electro-acoustical music-production— V. Nosselt, University of Gent, Belgium. Opto-electronical fader system

oto-electronical fader system — Reichlin-Meldegg, BEAG, Budapest, Hungary.

System for automatic speech/music balance of radio receivers—K. Ilmonen and M. Huotari, The Finnish Broadcasting Co, Helsinki, Finland.

The sound workshop model 500 real-time pitch shifter: a novel application of technology useful in time compres-sion and expansion of audio—Richard F. Koch, Lynbrook, USA

A versatile quadraphonic reproduction system—VORS—Prof Dr J. J. Geluk, Radio Nederland, Hilversum, Holland.

Friday, March 5 09.00h MAGNETIC RECORDING Chairman: W. Hungerbuhler, Sondor, Zollikon, Switzerland.

Design of tape speed control system in low inertia tape recorders-Steen Ander-A fast step forward in sprocketed magnetic tape equipment—W. Hunger-buhler, Sondor, Zollikon, Switzerland.

Automated system for sound dubbing on to video tape—CyriIS. Selinger, Ampex Great Britain, Reading, England.

Adjustment for tape duplicating equipments-Angelo Bosco, AEG-Telefunken Italiana, Milano, Italy.

A pilottone follow up system with digital-analog signal processing—A.E. Stosberg, Studer, Regensdorf, Switzerland. Otari MX 7308 1 inch 8 Channel

This is an entirely new 8 channel 1 inch recorder from Japan's biggest manufacturer of recording and duplicating equipment. Servo tape tension, full logic motion sensing. Full remote sync and record modes. 7½ /15 or 15/30 ips.

Early delivery £3690 + VAT

Otari DP 4050 Cassette copier Two Speed Mk 2. Superb quality makes it the only copier comparable to large scale loop-bin systems. Unquestionably the world's finest in-cassette duplicator. Ideal for 1-10,000 copies. 8 times speed — modular construction — servo controlled direct capstan drive. Immediate delivery

**£3240** + VAT


Otari MX 5050

Full capability professional machine. Front panel edit mode and cue facilities. Motion sensing. Sync and normal replay level identical. 600 ohm XLR + 4dB output. Additional ¼ track replay head. Two and four channel versions. Test and cue oscillator. Edital editing block. 7½, 15 ips. Balanced input and output options.

2 channel **£440** + VAT 4 channel **£590** + VAT 8 channel **£1920** + VAT

O/T/A/R/I The reliable answer

www.americanradiohistorv.com









		Please send details MX7308 DP4050 MX5050 D
	ame dress	
Otari,	5 Pratt Stre	et, London NW1 0AE

Tel: 01-485 6162 Telex: 21879

## review/



### Accuphase M-60 monophonic power amplifier\*



### Hugh Ford

### MANUFACTURER'S SPECIFICATION

**Power output:** (from 20 Hz to 20 kHz with no more than 0.1% total harmonic distortion) 450W, min rms at 4 ohms; 300W, min rms at 8 ohms; 150W, min rms at 16 ohms.

Total harmonic distortion: (from 20 Hz to 20 kHz at any power output from  $\frac{1}{2}$ W to rated power) 4 ohms 0.1% max, 8 ohms 0.1% max, 16 ohms 0.1% max. Intermodulation distortion: will not exceed 0.1%

at rated power output for any combination of frequencies between 20 Hz and 20 kHz. Frequency response at rated power output: 20 Hz

to 20 kHz +0, -0.2 dB; 2 Hz to 90 kHz +0, -3 dB. Damping factor:45 (at 8 ohms load, 20 Hz to 20 kHz). Rise time: 3 μS.

Slewing rate: 25V/µS.

Input sensitivity and impedance: 2V, 100K ohms, for rated output at the maximum level control. Hum and noise: 100 dB below rated output. Output load impedance: 4, 8 and 16 ohms. Subsonic filter: cut off frequency 17 Hz, 18 dB/oct. Power level meter: switchable for volume level and peak level, calibrated to read 0 dB=300W into 8 ohms and capable of reading down to --50 dB (3 mW). Attenuator: precision, 1 dB stepping type. Power requirement: voltage selector for 100V,

58 STUDIO SOUND, MARCH 1976

117V, 220V, 240V 50/60 Hz operation. Consumption 65W at zero signal output, 540W at rated output (8 ohms load), 800W at rated output (4 ohms load). **Semiconductor complement:** 47 transistors, 51 diodes, 31Cs.

Dimensions (whd): 482 x 170 x 345 mm.

Weight: 27 kg net, 32 kg packed.

Manufacturer: Kensonic Labatorary Inc, 2124-6 Motoishikawa-Chro, Midori-Ku, Yokohama, Japan.

UK agent: Belmont AV Ltd, Fircroft Way, Edenbridge, Kent. Phone: 073 271 4111.

\*Not yet freely available in Britain, except by special order.

A BRIEF look at the manufacturers' specification shows that this amplifier is a serious contender in the high quality and high power market place, but the published specification has the heading 'Guarantee Specifications' and a little delving into the instruction manual shows that a far better performance is typical.

Unfortunately the instruction book has little to say about the circuitry design, and no circuit information is included (which does not assist with servicing) except that every stage is push-pull driven.

Inspection of the amplifier reveals that there are the usual large collection of output transistors which are mounted on really heavy heatsinks, and that the power supplies incorporate massive electrolytic capacitors and an appropriately large mains transformer. Both the mechanical and electronic construction of the amplifier are to the very highest standards and in these respects and that of styling the amplifier is beyond reproach.

The amplifier is designed to be mounted in a standard 483 mm rack, but it is equipped with plastic feet so that it can be set on a bench or other flat surface. The aluminium front panel is smartly finished with two heavy duty handles which serve to protect the front panel controls and the illuminated level meter which is clearly scaled in decibels from -50 dB to +3 dB and also in watts with 0 dB corresponding to 300W into 8 ohms. Three interlocked pushbuttons select the meter function which may be either 'off', peak indication or 'volume level' indication.

In addition to these features the front panel houses a push-button power on/off switch and a step attenuator which is in 1 dB steps down to 20 dB attenuation, from when it steps to -23 dB, -26 dB, -30 dB and infinite attenuation (off).

To the rear of the amplifier are two input connectors, the common horrible 'phono' socket and also an XLR type socket. The amplifier's output is via a solid clamping type barrier strip. The mains power input is via a two pole American blade type plug. This is associated with a further similar type of connector which provides for a 100W switched power takeoff. The remaining rear panel facilities are the line voltage selector and a re-set button for the internal trip which is used in lieu of a power fuse.

### Power output and distortion

As is my usual practice great care was taken to supply the amplifier with a constant power input voltage (as the internal supplies are not stabilised) and to measure the output voltage with great accuracy across well defined loads. The input voltage was stabilised to better than $\pm 0.5\%$  and the voltage across the loads measured to within  $\pm 0.1\%$  using 0.5% load resistors capable of dissipating several kilowatts with air blast cooling.

Under these conditions, power output at the onset of clipping of a 1 kHz sinewave at nominal line input voltage was as follows:

Load	Power into load
4 ohms	608W
8 ohms	389W
16 ohms	221W

These power levels give a very substantial margin above the rated outputs, investigating harmonic distortion at the rated output

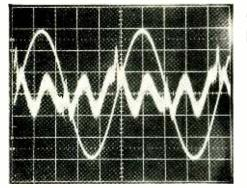


FIG. 1 .01% total harmonic. 10 kHz, 300W, 80

levels of 450W, 300W and 150W into 4, 8 and 16 ohm loads respectively proved too much for my B & K analyser to give meaningful results. In fact the harmonic distortion was at least 80 dB down (0.01 %) over the range 20 Hz to 20 kHz at any power level investigated below rated output.

Turning to total harmonic distortion, similar trouble was experienced using the high resolution Sound Technology oscillator and analyser. For the sake of giving some figures the following were the measured results at rated output:

Power and load	Total ha	urmonic dis	stortion
	1 kHz	10 kHz	20 kHz
450W 4 ohms	0+0023 %	0·012 °′	0·023%
300W 8 ohms	0.0025 %	0·01 %	0.02%
150W 16 ohms	0 0016 %	0·01 %	0.017%

All these distortion performance results are truly excellent, and examination of the distortion residual waveform showed that, at rated output at 10 kHz into 8 ohms (0.01% total harmonic), the residual was agreeably clean as is shown in fig. 1, although slight crossover distortion is evident.

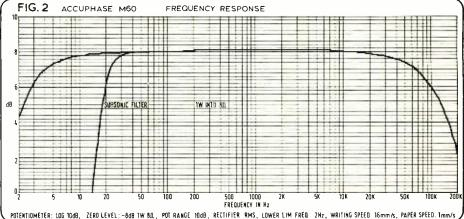
Measurement of intermodulation distortion to the SMPTE method with 50 Hz and 7 kHz tones in the amplitude ratio 4:1 showed that the amplifier was also good in this respect:

Level	Intermo	dulation di	stortion
Rated peak	4 ohms	8 ohms	16 ohms
equivalent sine	wave		
output:	0 · 024 %	0 · 014 %	0 · 01 %
—10 dB	0 · 024 %	0.012%	0.005%
—20 dB	0.024%	0.007 %	0·002%**
—30 dB	0.009%	0.004 %	0.004 %
—40 dB***	0.016%	0.014%	0.014%
***Results unre	eliable due to	noise	
**Measureme	nt instrument	residual	

It was interesting to note that the above results into 8 ohms also applied with a load of 8 ohms in parallel with a 2 µF capacitor, and that this load did not at any time give symptoms of instability when used during the various measurements.

### Frequency response and noise

The overall frequency response at 1W into 8 ohms is shown in fig. 2 which also illustrates the effect of the low frequency high pass filter, inserted by means of the front panel switch. Both the overall



response and the performance of the filter are, to all intents, in precise agreement with the manufacturers' specification. Furthermore, this frequency response held at any power level up to rated output.

Unfortunately the manufacturer fails to specify his noise measurement method, but both 'A' weighted rms measurement and band limited (20 Hz to 20 kHz) rms measurement gave figures better than the claimed 100 dB below rated output. The measured noise, with respect to 300W into 8 ohms, depended to a certain extent upon the input attenuator setting, being at its worst around the mid range of the attenuator. Here, the noise measured -114 dB(A) or -109 dB

band limited in comparison with the results at minimum attenuation of -112.5 dB band limited or -119.0 dB(A). Certainly none of these results give any cause for complaint.

### Input and output parameters

The input sensitivity of the amplifier was found to be 2.02V for an output of 300W into 8 ohms with corresponding figures of 2.01V for rated output into 16 ohms, or 1.77V in the case of 4 ohms loads. The input impedance shows a large variation with input attenuator setting, as the impedance is so large this variation is 60 🕨





In a time when everyone around you seems to be making a cheaper mixer... we're still making a better one.

Built to professional standards with quality components, the 2022 portable mixer goes anywhere, any time, with specifications comparable to the finest European and American studio consoles.

The 2022, modular in design and hand-assembled, gives you more than money can buy. Its versatility and dependability give you security on the job. And then, of course, there's our full factory support and a warrantee unique in the industry.

There are many other reasons for buying a 2022 (or two). Please write for further information; dealer inquiries invited.

### 2005AD, Inc. 2005 Naudain Street Philadelphia, PA 19146 215-545-3488

Coming in May... new products in the 2022 series, and a big surprise for everyone!

60 STUDIO SOUND, MARCH 1976

### ACCUPHASE M60

irrelevant for virtually all likely applications of the amplifier. At zero attenuation, the input impedance was measured as 99 000 ohms in parallel with 92 pF, increasing to a maximum of 196 000 ohms in parallel with 67 pF at 30 dB attenuation.

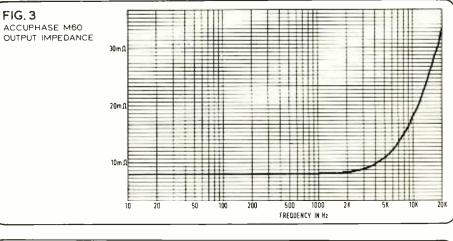
As is to be seen from fig. 3, the output impedance remains virtually constant at around 10 milliohms up to 5 kHz above where it increases at around 6 dB/octave giving a damping factor near the specified 45 into 8 ohms at 20 kHz.

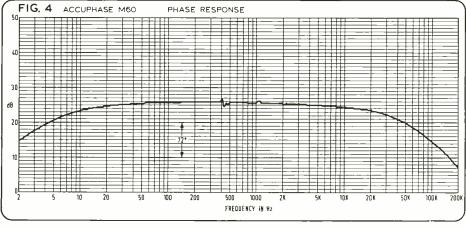
Checking the overall phase shift, from input to output, produced fig. 4 from which

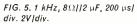
it is to be observed that the phase shift is minimal within the audio band. Even at 100 kHz, where the gain is starting to fall rapidly, there is only around 80° phase shift.

### Dynamic performance

Checking the claimed rise time and slew rate revealed figures of 3.5  $\mu$ s for the rise time (10% to 90%) at half power, with an associated maximum slew rate of 35V/ $\mu$ s which is slightly faster than the manufacturer suggests. When loaded into 8 ohms in parallel with 2  $\mu$ f, the amount of ringing on a fast input edge was rather excessive as is shown in **fig. 5** showing the effect upon a 1 kHz squarewave. Another point which may be cause for












FIG. 6. Filter in 1 kHz asymmetrical burst.





### FIG. 7. 5 ms/div, 5 ms burst of 1 kHz, 10 dB; note overload 8Ω 300W at low level; filter in

concern is the amplifier's behaviour when an asymmetrical overload is applied. Fig. 6 shows considerable shifting of the operating point, and similar results were obtained with a symmetrical burst into 10 dB overload as is shown in fig. 7. Rather peculiarly, these effects were not present when the inbuilt high pass filter was not in circuit. In other respects, the dc at the output was minimal and remained constant with temperature.

Continuous running at various power levels and at various frequencies failed to produce any excessive temperature rises, and only very severe overload led to tripping after which the amplifier restored to normal once the offending signal had been reduced to a normal level. The only thing which really upset the amplifier was very low frequency (4 Hz) full amplitude signals, but this is of little consequence and may even be an advantage from the point of view of speaker protection.

### Metering and attenuator

Investigations into the attenuator accuracy showed that the cumulative error, within the range to -20 dB (1 dB steps), was less than 0.2 dB worst case with an associated worst case incremental error of 0.06 dB. The remaining steps of 23, 26 and 30 dB attenuation were within 0.25 dB of nominal which, overall, is good linear scaling.


Similarly the meter had good linearity, but its zero calibration which should represent 300W into 8 ohms was set 0.7 dB too low. In the peak mode, the meter had genuine peak reading performance with a relatively fast rise time of 60 ms and a slow fall time of 1.5s for 20 dB fall in indication. In the VOLUME mode the rectifier characteristic was nearer rms than the average law of a vu meter, but the ballistics do not claim to be to the vu standard

### Summary

The Accuphase *M*-60 takes its place among the best high power amplifiers that I have reviewed with very good distortion performance and a complete indifference to any load, including short circuits at full power and at high frequencies. I do, however, have slight reservations about the overall stability when overloads are applied.

In other respects that standard of construction is beyond reproach, and this is a truly first class amplifier.

### Quad 405 power amplifier



### Hugh Ford

### MANUFACTURER'S SPECIFICATION Measurements apply to either channel, with or without the other channel operating.

**Power output:** The amplifier is intended for use with loudspeakers of 4-16 ohm nominal impedance. Power and distortion for various frequencies, continuous sinewave into 8 ohm resistive load. 100 Hz any level up to 100W <0.01% total, 1000 Hz any level up to 100W <0.01% total, 10 kHz any level up to 100W <0.05% total. For other impedances and frequencies see graphs alongside. Notes:

- In addition to the performance into a resistive load R, the amplifier will maintain full voltage within the same distortion rating into a load R+jX where X is any value from zero to infinity.
- With the additional power limiter inserted the maximum output voltage is limited to 20V rms ±10% (50W 8 ohm) all other performance figures unchanged.

Output internal impedance and offset : 3.3  $\mu H$  in series with 0.03 ohm. Offset <7 mV. Frequency response: Ref 1 kHz, low frequency

Signal input level: 0.5V rms  $\pm$ 0.5 dB for 100W into 8 ohms. Amplifier loads the input by 20 000 ohms in parallel with 220 pF.

Signal input slew rate limit: 0.1  $V/\mu$ s; provided the rate of change of the input voltages does not exceed this figure and the amplifier is not driven into clipping, then the total of all distortions appearing in the audio range (20-20 000 Hz) due to transient or repetitive waveforms with frequency components inside or outside the audio range will be at least 80 dB below full rated power. If the major portion of the input energy is wanted signal then —80 dB (0.01%) represents the maximum possible distortion on programme.

Signal input overload : instantaneous recovery up to +20 dB overload.

Crosstalk:(input loaded by 1k ohm) 80 dB at 100 Hz, 70 dB at 1 kHz, 60 dB at 10 kHz.

Hum and noise: 'A' weighted -95 dB ref full power. Unweighted -90 dB ref full power (15.7 kHz bandwidth).

**Protection:** The amplifier is suitable for use under the most arduous music conditions and is electrically protected by current limiters; seven amps inphase current at peak voltage and 3¼A at zero voltage. Shorting both outputs simultaneously on signal for an extended period (minutes) is not protected. **Stability:** unconditionally stable with any load and any signal.

Power input: 110-120-130V, 220-230-240V, 50-60 Hz, 30-150W depending on signal level.

Dimensions: height 115 mm, width 340.5 mm, depth 195 mm (allow an extra 38mm for plug and socket). Weight: 9Kg.

Price: £115 plus VAT.

Manufacturer: The Acoustical Manufacturing Co Ltd, 30 St Peter's Road, Huntingdon, Cambs, UK. T is always exciting when a new product appears from the stable of the Acoustical Manufacturing Company, who have a long standing reputation for very high quality audio equipment and of course were the originators of the world famous Quad electrostatic loudspeaker.


The new Quad 405 power amplifier is the practical embodyment of the 'Current Dumping Audio Amplifier' described at the 50th Audio Engineering Society Convention by Peter Walker and Mike Albinson. Before proceeding with the details of the review I think that it is appropriate to quote in full the introduction to the paper: 'A new audio amplifier output stage in which the linearity of the main current carrying output transistors has no bearing on the overall amplifier performance, hence the need for biasing and allied problems associated with crossover are eliminated.'

In abbreviated terms, the principle of operation of this new amplifier is that a low power Class A amplifier with full voltage drive capability is used to drive the load at powers up to a few watts. Such an amplifier may be of extremely high quality and not complicated if it is not required to have a high current drive capability. Now, the current drive from this Class A amplifier is sensed, and this is used to control two current dumping transistors which need not be matched as their dumping current is monitored and fed back to the input of the Class A amplifier. It follows that the high current transistors need not be matched, nor is their temperature stability of interest as there are no crossover biasing circuits.

The Quad 405 takes the form of a two channel amplifier based on these principles, each channel being rated at 100W into 8 ohms, which is more than adequate for  $62 \triangleright$ 




## IF YOU NEED JACKFIELDS . . . Why not talk to the specialists ?



### PANELS AND ASSEMBLIES

No supplier offers a wider range of panels, inserts and accessories for just about any configuration. And you can get them in any stage of assembly . . . individual components, sub-assemblies, or complete pre - wired and connectorised assemblies ready to install.



### JACKS AND PLUGS

Singles . . . twins . . . back-to-back . . . 2+1 . . . patch and switchboard cords . . . most standard types are available for immediate off-the-shelf delivery.

For information on these and our range of B.P.O. type components contact: COMMUNICATION ACCESSORIES and EQUIPMENT LIMITED.



Telex: 82362 A/B BATELCOM

STUDIO SOUND, MARCH 1976

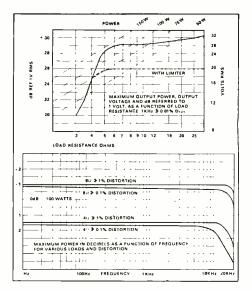
### QUAD 405 POWER AMPLIFIER

domestic applications and is sufficient for many studios—that is all studio requirements where the producer doesn't want to 'feel the sound' with less efficient loudspeakers.

The presentation of the amplifier is most workmanlike, with the entire front of the amplifier taking the form of a finned heatsink to which the individual channel amplifiers are bolted as sub-assemblies. The remainder of the housing comprises the moulded plastic sides which are bolted to the heatsink and to which the two 'L shaped' covers are bolted, metal inserts being moulded into the plastic sides to take the bolts where required. No controls as such exist on the amplifier, that is with the exception of the mains voltage selector which covers all the common mains voltages. The power input is via a standard IEC connector, with its associated IEC standard fuseholder which is properly identified with the appropriate fuse ratings.

Signal connections take the form of a four pin DIN socket for the input—I loathe DIN connectors, but this type of connector has been used for the sake of compatibility with the Quad type 33 pre-amplifier. The speaker outputs are spring loaded connectors which take bare wires or AMP pins, and whilst terminal/sockets are much more convenient these are no longer permitted on high voltage amplifiers as a result of International safety regulations. I've never heard of anyone being killed by 100W of music, but it could be a very painful shock.

Internally the standard of construction is really excellent, with first class standards of wiring and construction. Each amplifier is in its entirety accommodated on a single printed board and maintenance is facilitated by every component being identified by screen printing on the boards. Furthermore, a complete amplifier channel may be removed by taking out four screws and then only five push-on type blade connectors. In addition, the instruction book includes a full circuit and parts list, plus the specification and operating hints.



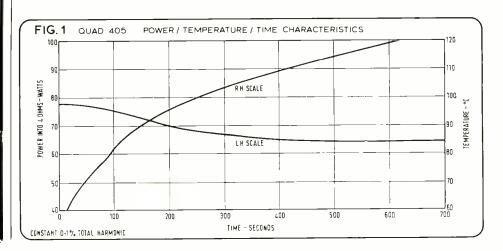
### Power output and distortion

As is my normal practice, very great care was taken to produce accurate results, stabilised power being used to feed the amplifier and accurate (0.1%) digital voltmeters being used to determine voltage levels.

Initially, the power output at the onset of clipping of a 1 kHz sinewave was determined with the following results:

	Output Left	power Right
8 ohm load, both channels driven	122W	117W
8 ohm load, single channel driven	110W	107W
4 ohm load, both channels driven	68W	84 W
4 ohm load, single channel driven	60W	78W

These levels are well above the rated power in the case of eight ohm loads and the amplifier did not take exception to driving into eight ohm loads continuously at very high levels. However, in the case of four ohm loads the available power was found to be very temperature sensitive, the above figures being obtained with the amplifier at its idling temperature; that is, the amplifier was left switched on with no





62



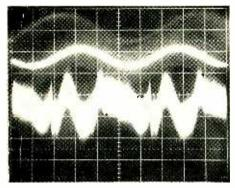


FIG. 2. Distortion components 0.011% at 10 kHz.

signals applied at an ambient temperature of 20°C. Fig. 1 shows output power for 0.1% distortion at 1 kHz into four ohms and also dumping transistor case temperature plotted against time from idling temperature. It is to be seen that after about six minutes full power (0.1% total harmonic) operation the amplifier has stabilised its continuous drive capability at around 65W into four ohms, but the transistor temperature still continues to rise.

The real point about this issue is that certain loudspeakers with a nominal eight ohm impedance can show practical impedances as low as five ohms at selected frequencies and under these conditions (as with virtually all amplifiers) we are well down in available power; in the case of the Quad  $6\theta\delta$  the published curves for four ohms loads are rather optimistic, as they display conditions as may be found with a cold amplifier.

Anyhow, returning to the eight ohm performance, the measured distortion at 100W and below into eight ohms was astoundingly good as follows:

	Total Harmo	nic Distortion
100 Hz	0.007 %	0.006 % *
1 kHz	0.007 %	0.006% *
10 kHz	0.028%	0.011 %
20 kHz	0.055 %	0.08 %
		* mainly noise

Analysis of the individual harmonics on a single channel gave results at 1 kHz and 100W into eight ohms of 0.005% second and 0.001% third harmonic, and at 1W 0.003% second and 0.004% third harmonic—really excellent results.

Likewise, the distortion performance at 50W and below into four ohms was first class, the following total harmonic measurements being made: at 1 kHz -0.14%; 10 kHz -0.02%; 20 kHz -0.05%. Harmonic analysis at high frequencies showed that the main harmonic was the second and also that there was a notable absence of crossover distortion as is shown in **fig. 2**, which demonstrates 0.011\% total harmonic distortion at 10 kHz.


As is to be anticipated, the measured levels of intermodulation distortion were very low, the SMPTE method using 50 Hz and 7 kHz tones in the amplitude ratio 4:1 giving 0.006% at 100W peak equivalent sinewave into eight ohms; it was impossible to measure meaningful results at lower levels due to noise masking the very low distortion products. A notable point made during all the distortion measurements was that the addition of a 2  $\mu$ F capacitor in parallel with the eight ohm loads made negligible difference to the distortion—an unusual feature of considerable significance.

Before leaving the power output aspect of the amplifier it should be mentioned that by adding a single resistor to each channel (the resistors are supplied with the amplifier) the available voltage drive at the amplifier's output can be limited to 20V rms, so that it is safe to use the Quad 405 with loudspeakers of lower power ratings when this modification is incorporated.

### Frequency response and noise

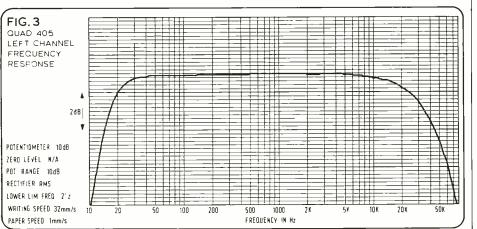
Fig. 3 shows the overall frequency response of the amplifier at 1W into eight ohms and it is noteworthy that this response curve is not only identical for both channels, but also that an identical plot was obtained at 100W into eight ohms. It is particularly nice to find that the frequency response has been carefully tailored at both the high and low frequency end—loudspeakers are just not interested in working below 20 Hz or above 20 kHz and furthermore can be easily damaged by high level 'out of band' signals.

Noise at the output was measured in 64



Perhaps it's because the performance is better than any other on the market.

Distortion          • 0.01%1KHz at ± 4dBm into a 600 ohm load • 0.05%20Hz = 20KHz at ± 18dBm into a 600 ohm load          Calibration accuracy          ± 0.5 dB Equivalent input noise 20 Hz = 20KHz unweighted <-90 dBm          Centre frequency accuracy          ± 2% Linput impedance         Unbalanced 10K ohms nominal         Output impedance          Unbalanced - 10 ohms - short circuit protected          Operating level          -20dBm to ÷ 24dBm linput protection - 60V RMS          Balanced floating inputs and outputs available           Dutput - 600 ohms          Output clipping point          + 22dBm into 600 ohm load		
Equivalent input noise       20 Hz - 20KHz unweighted <-90 dBm	Distortion	600 ohm load < 0.05% 20Hz – 20KHz at +
dBm       Centre frequency accuracy     ±2%       Input impedance     Unbalanced 10K ohms nominal       Output impedance     Unbalanced - 10 ohms – short circuit protected       Operating level     -20dBm to ÷ 24dBm Input protection – 60V RMS       Balanced floating inputs and outputs available       Input – 10K ohms     Output – 600 ohms	Calibration accuracy	÷ 0.5 dB
accuracy     ±2%       Input impedance     Unbalanced 10K ohms nominal       Output impedance     Unbalanced 10 ohms – short circuit protected       Operating level     -20dBm to ÷ 24dBm Input protection – 60V RMS       Balanced floating inputs and outputs available       Input – 10K ohms     Output – 600 ohms	Equivalent input noise	
Output impedance     Unbalanced · 10 ohms - short circuit protected       Operating level    20dBm to ÷ 24dBm Input protection - 60V RMS       Balanced floating inputs and outputs available       Input - 10K ohms     Output - 600 ohms		±2%
circuit protected Operating level20dBm to → 24dBm Input protection - 60V RMS Balanced floating inputs and outputs available Input - 10K ohms Output - 600 ohms	Input impedance	Unbalanced 10K ohms nominal
protection – 60V RMS Balanced floating inputs and outputs available Input – 10K ohms Output – 600 ohms	Output impedance	
Input – 10K ohms Output – 600 ohms	Operating level	
	Balanced floating input	its and outputs available
Output clipping point + 22dBm into 600 ohm load	Input – 10K ohms	Output – 600 ohms
	Output clipping point	+ 22dBm into 600 ohm load





### atta a sta

### QUAD 405 POWER AMPLIFIER

terms of rms noise relative to 100W output into eight ohms with the following results:

	Left channel	Right channel
Unweighted 20 Hz to 20 kHz Unweighted 15.7 kHz	88.2 dB	—88.4 dB
bandwidth	—90.0 dB	—89.9 dB
'A' Weighted	—-92.8 dB	92.5 dB
CCIR Weighted ref1 kHz	—83.6 dB	83.4 dB

It is to be noted that while the 15.7 kHz bandwidth figure is just on the manufacturer's specification, the 'A' weighted figure falls slightly short of specification. Generally, it is felt that the noise performance meets realistic requirements and it was pleasing to find that hum levels in the output were well below noise.

### Inputs and outputs

The input sensitivity for 100W output into eight ohms was found to be 0.512V on both channels, with either or both channels operating. Measurement of the input impedance gave an input resistance very close to the specified 20 000 ohms on both channels in parallel with 230/240 pF which is a realistic impedance for matching modern pre-amplifiers. It should be noted that the capacitive component of the input impedance correlates with the current specification, but that the specification has been modified from 50 pF.

Fig. 4 shows the relation between the output impedance and frequency, and serves to confirm the specified output impedance of 0.03 ohms in series with 3.3 microhenries. This works out as a damping factor of 267 relative to eight ohms, a figure which will satisy the damping factor addicts.

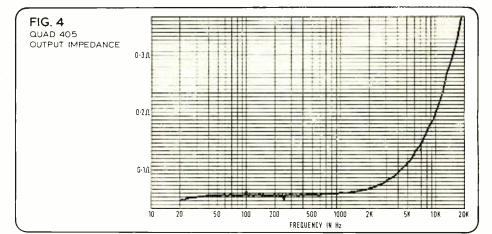
Investigations into the amplifier's stability gave first class results, fig. 5 showing the classical squarewave performance into an eight ohm load in parallel with 2  $\mu$ F. Overload recovery was also most impressive, the recovery from short tone bursts 10 dB into overload being absolutely clean with no visible distortion outside the overload burst. A less kind test is to drive the amplifier into overload with an asymmetrical waveform. Fig. 6 shows the result of such a test where 1 kHz asymmetrical waveform as shown in the lower trace has been fed to the amplifier the output of which is shown in the upper trace.


Overall phase shift is small within the audio frequency band as shown in fig. 7, and as is to be expected the phase shift increases outside the audio band as a result of the intentional band limiting filters.

Interchannel cross talk was found to be extremely low and far better than specification -7 dB better at all frequencies. In fact, during all amplifier measurements it made virtually no difference if either or both channels were driven, so the power supply design must have been given considerable attention in the design process.

### Summary

It is a reviewer's task to pick holes in 64 STUDIO SOUND, MARCH 1976






quality loudspeaker which has a peculiarly awkward impedance characteristic the Quad 405 sounds superb. From a point of view of domestic applications and of monitoring classical

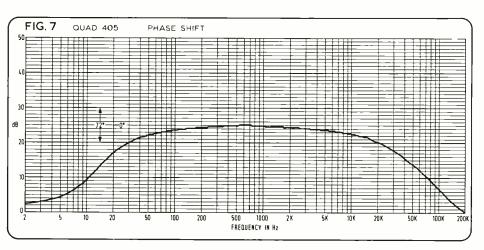
excluding subjective comments on equipment (which 1 regard as highly controversial) and stick out my neck—using a well known high

applications and of monitoring classical material 1 do not have any reservations about the Quad 405 but I would not recommend the use of 4 ohm loudspeakers—particularly if rock music is to be reproduced at high levels.

On the other hand, an amplifier more suitable for the latter type of use will cost two or three times as much as the Quad if one looks for equivalent performance, and there are few amplifiers which fit in this slot.

FIG. 6. asymmetrical waveform, response 1 kHz





G. 5, 622/12 ftt , 1 KH2

equipment and also to mention its virtues: when a well respected manufacturer produces a new model every five or ten years it is for some good reason, as opposed to the 'this year's model' attitude of the less respected organisations who just change the colour of the knobs or add a couple of extra loudspeaker terminals for some gimmick which may have an equally gimmicky name.

The Acoustical Manufacturing Company has an excellent track record for amplifier design (let alone loudspeaker design), and in spite of the few criticisms which I have of the Quad 405 there is no doubt that this new amplifier ranks amongst the world's best power amplifiers.

For once I will break my rule of





of sound equipment please fill in the coupon below and return to:

	LTE	C 1	Ē
		— — — — –	 Altec range
Name:			Allee range
	5:		 

9846B Biamphilier Studio Monitor Speaker System



### SOUND AT THE ROYAL OPERA HOUSE

until the first interval for admission. To save the poor things fuming in the bar, we do give them sound and a television picture of the stage as some small consolation. But overall the important system is the conductor picture.

There are two large screen monitors on the prompt and op sides of the stage, to allow the singers to see the conductor without having actually to stare in his direction all the time. This gives more realistic stage movement etc.

Despite the traditionalism that we have here, an ARP 2600 synthesiser finds a creative place in the sound effects side. It has been a useful source of thunderstorms and associated meteorological phenomena, tug boat whistles and, last but not least, red hot swords being plunged into buckets of water. We tried to simulate a murmuring crowd with occasional sword clinks but this had to be cut when somebody misinterpreted the effect as a noisy scene change. We don't envisage using the synthesiser live; a system malfunction could have disastrous results on a performance. The thought of a voltage controlled filter peaking into oscillation during a performance of Siegfried is totally unthinkable. Of course it's not only live synthesisers that cause problems. The sound of opera on disc tends to belie the hectic activity backstage during a live performance. A good example of this arose a few months ago where three singers were being amplified from the mezzanine level and then had to run up on stage and sing live. Shortly after that, they had to return to provide the vocal accompaniment for the doubles on stage.

This was a case where due to frenzied activity on the mezzanine it was not possible to get a consistent level relayed back through the sound system. But things can go very well provided the artist is not required to go through a series of stage movements. This was certainly the case in the 'Wood Bird' solo from *Siegfried*, where the artist performed on her own from the dome above the auditorium unimpeded by the activities of stage hands and electricians etc. The performance achieved a very uniform level from night to night. Another occasion required a singer to walk off to a microphone held by a member of the sound department, sing a few lines and walk off. Like anyone else actors and singers can become familiar with their surroundings. A few eyebrows from the upper circle must have been raised at the sight of a sound engineer crouching down holding the microphone in front of the singer— for that night a critical piece of stage scenery had been moved. This little episode underlines the fallibility of humans as well as machines.

As regards future directions, equipment-wise we'd like to see permanent positions for front-of-house loudspeakers. This is indeed a problem for us because as we're on the list of national monuments so we're not allowed to scar or mark the proscenium arch in any way. Nevertheless, with money, it certainly could be done. Future developments in the sound department really depend on forthcoming productions and the corresponding techniques required by them, and I really can't tell at this stage what the modern composers have in store for us.

At this time we have no plans for extra surround-sound loudspeakers fed through digital delay lines in the auditorium, because in opera circles there's a growing feeling that the more loudspeakers you have behind the audience the more you can distract their attention from the stage. However good an effect may be, once they've had a quick look round and acknowledged the effect—they might even like it—the spell is broken. The attention has been drawn away from the stage activity.

### WORK



Recently, they went from eight to 16 track and from all accounts, the conversion was worth it. Dave Kent-Watson, managing director of Indigo Sound Studios, reports a regular upsurgence in business, the effect of which has been to increase the staff to five.

The studio pulled quite a few names including Thin Lizzy, TRex, Jimmy Helms, Gene Pitney, Barclay James Harvest, Sarabande and Therapy. Use of their colour video and stereo facilities was called for when Chrysalis commissioned recordings of their most recent signing Mandalaband for promotion of that band's first album.

During the 16 track conversion job, an enthusiastic maintenance engineer cut his way through all the PO lines causing disruption and phone-in chaos for a couple of days. Virtue of necessity led to the installation of a new three in ten out switch board which caused more operational hassles than any of the new control room facilities.



STD 04866 5997

66 STUDIO SOUND, MARCH 1976



The competent engineer was not on the best of terms with the guvnor, a man apparently noted for his lack of humour. The engineer was perpetually disturbed by the arrangement of the reception area; the poor girl inside communicated to the outside world through a little pigeon hole in a hastily-prepared partition. Anyway, he fancied her more than a bit and thought his chances better if she worked in open-plan surroundings. So came the weekend session and the opportunity for a bit of overtime.

On the Monday, the boss walked in and was rather astonished, not to say irritated, to find the telephone wires hanging off and the whole world ogling the very attractive receptionist. Instantly aware of what had happened, he called the obvious culprit into his office to account for the handiwork. Anticipating the result of his actions, our hero got in the first blow. He presented a petty cash slip for a moderate amount and the boss, dumbfounded, signed. Only after the encounter did the great man read this document, which related to the purchase of one screwdriver and one saw . . .

Ľ





## **Classified Advertisements**

Advertisements for this section must be pre-paid. The rate is 12p per word, minimum £1.80. Box Nos. 25p extra. Semi-display rates on application. Copy and remittance for advertisements in APRIL 1976 issue must reach these offices by 16th FEBRUARY 1976 addressed to: The Advertisement Manager, Studio Sound, Link House, Dingwall Avenue, Croydon CR9 2TA.

Note: Advertisement copy must be clearly printed in block capitals or typewritten. Replies to Box Nos. should be addressed to the Advertisement Manager, Studio Sound, Link House, Dingwall Avenue, Croydon CR9 2TA, and the Box No. quoted on the outside of the envelope. The district after Box No. indicates its locality. SEX DISCRIMINATION ACT 1975: No job advertisement which indicates or can reasonably be understood as indicating an intention to discriminate on grounds of sex (e.g. by inviting applications only from males or only from females) may be accepted, unless (1) the job is for the purpose of a private householder or (2) it is in a business employing less than six persons or (3) it is otherwise excepted from the requirements of the Sex Discrimination Act. A statement must be made at the time the advertisement is placed saying which of the exceptions in the Act is considered to apply.



£4.00. 7in, 45 rpm £1.80. E.P. £2.00. Pressings— stereo/mono. Tape Copying, 14 Willows Avenue, Morden, Surrey. 01-648 9952. CUSTOM CASSETTE 22 TREE ROAD, CUSTOM HOUSE, E.16 Professional high speed stereo-mono cassette duplication. Keen prices on short or long runs. Write for rate card. Reliable service. 

★J & B Recordings. Tape to disc. 12 in. L.P.

### FOR SALE—TRADE

★Revox A77 tape machines. Sales, service and hire. Full range of modifications available, i.e. high speed, self sync, etc. Ring Midland Sound Ltd., Rugby 71419.

### STEREO DISC AMPLIFIER

SUPERLATIVE PERFORMANCE FOR BROAD-DISC MONITORING CASTING, AND TRANSFER.

Magnetic cartridge to balanced lines with HF and LF filtering. Mains powered. Meets IBA specification.

### **10-OUTLET DISTRIBUTION AMP**

A new approach, using one massive transformer with separate secondaries for each balanced output, giving both AC and DC isolation. This makes for a unit which is attractively priced compared to individual line driver and transformer arrangements even if only 2 or 3 outlets are required. The unit is mains powered, has excellent overload and distortion figures and meets the IBA 'signal path' requirements. As a complete unit or a set of all parts excluding the case and XLR connectors.

### MICROPHONE PREAMPLIFIER


Small pc board (70 x 90mm) accepting two 30-600 ohm microphones (balanced inputs) and feeding loads down to 5K ohm. Board plugs into 12-way gold edge connector (supplied) and has presets for gain. Professional specifications. Supply +24v but will adapt for 10 to 40 volts. Two-channel board built and tested, or as a kit.

### PEAK PROGRAM METERS TO BS4297 Also 200 kHz version for high-speed copying

Drive circuit, 35 x 80mm, for 1 ma L.H. zero meters to BBC ED 1477. Gold 8-way con supplied. Built and aligned or as a kit. ERNEST TURNER PPM meters. Scalings 1/7 and —22/ +4 stocked Type 642, 71 x 56mm, 643, 102 x 79mm, TWIN MOVEMENT, scale 86 x 54mm.

### SURREY ELECTRONICS The Forge, Lucks Green, Cranleigh, Surrey GU6 7BG (STD 04866) 5997

Cash with order less 5%. U.K. post free (add V.A.T.).



ľ

F.

### FOR SALE—TRADE (Continued)

## SALE

CONTENTS OF 16 TRACK STUDIO Including: Tape recorders, Mixing consoles. Microphones, Reverberation devices, Dolbys, Compressor / Limiters, Delay units, Grand piano, Microphone stands, etc.

Viewing by appointment with Malcolm Jackson, The Studios, Rickmansworth, Herts, England

Tel. Rickmansworth 72351

★Disc-cutting styli for all types of mono and stereo disc-cutting heads. Heater windings fitted, relapping and specials. County Recording Service, London Road, Binfield, Bracknell, Berks. Tel. Bracknell 54935.

★Revox A700's, 2-track, cased, guaranteed. £645 inc. VAT. Limited number only. 0734 690177.

★Infonics cassette copier, Model 102. Two fast copies from cassette master. Costs £900 new. £300 o.n.o. Mr. Higgs, P.O. Box 31, London WC2 7LX

★For multistation production intercoms made to measure call 01-891 2815.

## **RAC MIXERS**

Custom - built mixers for groups, P.A., hospital broadcasting, recording, discos, etc, RAC plug - in audio modules for building your own mixers.

Sony, Akai, TEAC, Tandberg, Marantz, Lux, Nikko, Dual, Quad and Armstrong dealers. Shure, Calrec, AKG mikes and stands, etc. APRS Manufacturing members.

**RUGBY AUTOMATION CONSULTANTS** Freemantle Road, Bilton, Rugby Warwickshire CV22 7HZ 19 Tel. 0788-810877 (Rugby) Call, write or phone us

 $\star$ Uher 4000S. Guaranteed overhauled to makers specification. £75 plus VAT. Also model 4000L. £115 plus VAT. AKG D109 mic to suit either machine. £15 plus VAT. Paul Simmon Ltd., 2 Market Street, Halifax, Yorks. Tel. 0422 52240/57442.

★Nagra III and IV and SN models available. Immediate delivery. Write or phone J. J. Francis (Wood Green) Ltd., Manwood House, Matching Green, Harlow, Essex. Tel. Matching 476.

★For on site installation Wiring and prewiring of patchbays, etc., call 01-891 2815.



STUDIO SOUND, MARCH 1976 63

★For installation hardware, racks, jacks, panels and connectors, call 01-891 2815.

\*Audiofact No. 1!! You can build 8 Cathedral Complimiters into your mixer for less than the cost of the one medium price competitorand they perform. We also manufacture a range of high quality audio modules. S.a.e. details. Cathedral Sound, Fourways, Morris Lane, Halsall, Lancs L39 8SX. Tel. Halsall (0704) 849328.

### FOR HIRE

Revox A77 (hs + standard, NAB + CCIR, Vari-pitch, Vari-speed, etc.), AKG, BX20, Quad 303, Revox A78, Spendor Speakers, mic stands, etc.

### FOR SALE

Ten different colours of 14/.0076 x 2 braided mic cable, all Revox equipment, 45in. spring tensioned mic arm, 3/in. thread for stand adaptors, designed for D202, etc.

**RADIO RECORDINGS** 

01-586 0064

### SOWTER TRANSFORMERS

FOR SOUND RECORDING AND REPRODUCING EQUIPMENT We are suppliers to many well-known companies, studios and broadcasting authorities and were estab-lished in 1941. Early deliveries. Competitive prices. Large or small quantities. Let us quote. E. A. SOWTER LTD. Transformer Manufacturers and Designers 7 Dedham Places, Fore Street, Ipswich IP4 IJP. Tabbarg 0472 5274

Transformer / Dedham Place,



## **CARDINGTON 404**

All Studio Equipment bought and sold. See our advertisement on page 12.

Dog House, Cople, Hertfordshire

### ōooqooqooqooqooqooqooqoo

★NEAL Cassette Recorders. Opportunity to own a famous machine at fabulous saving. Demonstration, display and review units all models. Thoroughly rechecked to full Full guarantee. Example: Model 102 Mk1 at only £120 plus VAT (£150). Post enquiries only please. dB Associates, 75 Marlow Road, London SE20, or phone 08926 3150.

**SPECIAL PURCHASE!** PIOI 2 x 50w. Dual Channel Power Amplifier.

**£63** incl. VAT. + **£1** carriage.

-callers welcome-



★Microphones. Two off. A.K.G. D202CS with boxes, stand adaptors and tuchal to cannon leads.  $\pounds70$  the pair. Please contact Colin McCubbin,01-7 31 2553.



Manufacturers of a quality range

of acoustic screens which

provide the discerning studio with

truly effective, attractive and

durable means of improving separation at source

Tel: 01-950-1667 36 The Four Tubs Bushey He ertfordshire, WD2 3SJ

**\*Revox G36**  $7\frac{1}{2}/15$  to sell or exchange for Ferrograph Series 6, preferably  $3\frac{3}{4}/7\frac{1}{2}/15$ . Telephone Dorking (Surrey) 711238 (office hours).

\*Audio mixer with full monitoring facilities. Comprises Allen & Heath 6 channel stereo mixer with full equalisation and stereo panning. Monitoring consists of PPM reading A, B, A+B and A-B, switchable headphone output, oscillator, and power supply. Also echo unit and foldback facilities. £170 complete. Phone 01-680 2125

**★Vortexion 10 channel mixer**, 8 mics, balanced, plus 2 high inputs. P.P.M. All XLR connections. Brand new mint condition. £180. 021-455 8552.

**★**For sale. Tandberg 9000X tape recorder. Just overhauled by Tandberg. 13 months old. Immaculate condition. £200 o.n.o. Phone 01-624 2971.

★All Nagra equipment urgently required for cash. J. J. Francis (W.G.) Ltd., Manwood House, Matching Green, Harlow, Essex CM17 ORS. Tel. Matching 476.

## FOR SALE—PRIVATE

★Pair of JBL L200 speakers. Twelve months old and in immaculate condition. At present in normal domestic use, but are also perfect speakers for studio monitoring. Current rec. retail price, including VAT, almost £1.400. Am prepared to sell for £700. Demonstration if required. Phone 0276 72897.

### SITUATIONS—WANTED

★Technician seeks position as trainee balance engineer or technician in studio. Anywhere considered. Box No. 717.

 $\star$ Sound recordist with VTR experience seeks full-time employment from April onwards. Please write Box No. 714. **X**Young man (23) seeks position in recording

studio or allied services. Maintenance and some recording experience (live). Preferably in Birmingham area, but will travel. 021-355 3345.

### OPPORTUNITIES

★Young man (22) requires partner, interested in opening professional studio (Liverpool or Manchester area). Must be competent, enthusiastic and have cash and/or decent recording equipment. Telephone John 051 652 6936 (evenings). No mercenaries or businessmen please.

## LEADING WEST LONDON RECORDING STUDIO

requires the following personnel:-

### MAINTENANCE ENGINEER SENIOR RECORDING ENGINEER

Salary will be commensurate with that of ability and experience.

The maintenance Engineer will be required to work on his own initiative and be able to develop technical ideas to practical operation.

The Senior Recording Engineer will be expected to work in close liaison with the management team.

ALL REPLIES WILL BE TREATED IN STRICT CONFIDENCE

BOX 715

### Inner London Education Authority London College of Furniture 41-71 Commercial Road London El ILA

DEPARTMENT OF MUSICAL INSTRUMENT TECHNOLOGY

Technician (Grade 4) required to be one of a team of three. The applicant should have at least seven years experience (including training) in any aspect of audio electronics but preferably relating to Electronic Music and musical instruments, Preference given to candidates with OND or ONC or two 'A' levels or Ordinary City and Guilds or equivalent. The successful applicant will also be expected to help generally in the rest of the Department.

Salary— $\pounds 2,247$  by annual increments to  $\pounds 2,628$  pus  $\pounds 441$  London Allowance. Send stamped, addressed envelope for application form and further details to the Senior Administrative Officer.

## PREVIEW TWO (SOUND) LTD.

Are opening a RADIO COMMERCIALS and  $\frac{1}{4}$ -inch STUDIO in the West End and need a top SOUND RECORDIST/MIXER with experience of Stereo Radio Commercial production and Audio Visual work. Excellent salary and opportunity to be **part owner** of a new project sponsored by an already successful recording company. BOX No. 716

## Editor ~~ Studio Sound

Michael Thorne is Editor of Studio Sound. He is leaving soon so a successor must be appointed. If you have knowledge of recording, music and production and you believe you can develop Studio Sound internationally as well as in the U.K., write in confidence to:-

Andrew Isaac, Director, Link House Publications, Dingwall Avenue, Croydon CR9 2TA.

Telephone: 01 686 2599

LINK HOUSE GROUP

## DOLBY SYSTEM

### **APPLICATIONS ENGINEER**

Dolby Laboratories manufacture and market professional noise reduction equipment which is widely used by major recording companies, recording studios and broadcasting authorities throughout the world. The Company has enjoyed successful growth from incorporation in 1968, and recent promotion leads to the present vacancy.

Reporting to and working closely with the International Sales Manager the person appointed will be involved in all technical aspects of sales, e.g. field servicing, providing technical information to overseas distributors and directly to customers, giving demonstrations and training courses, and visiting recording studios and broadcasting organisations, both in the UK and abroad.

The successful applicant will be an electronics engineer who enjoys dealing with people and problems. Aged between 25 and 35 he or she will probably have a degree and may well have experience of recording studio or broadcasting practice. European languages would be useful but are not essential.

Salary is expected to be around  $\pounds 4.000$  but the right person may justify more.

Write with brief details, or telephone:

ELMAR STETTER, International Sales Manager Dolby Laboratories Inc., 346 Clapham Road, London SW9 9AP

Tel: 01-720 1111

WANTED

★8 or 10 into 2 or 4 Studio Mixer, Garrard 301 or equivalent, with arm, small monitor speakers (Tannoy or equivalent), Jack Bay Broad Patt. STC 4038. Travelled, damaged or old equipment considered. 01-580 3184.

★Wanted: professional spring reverb unit and Neumann V47, V67 or V87 microphone. 01-794 2694.

★Pair AKG C451 Condenser Microphones, preferably with cables and power supply. Perfect condition essential. Tel. 01-851 9116.

.................

**STUDIO WANTED** Reputable, personalised audio production company, widely experienced, with good clients, seeks alliance with small/ medium size recording studio. London area, central or n/west preferred. Objective—mutually profitable partner-

ship; possibly takeover if desired. Reply in confidence, with basic details of facilities to: John Mears, 22 Southfields, Hendon, London

22 Southfields, Hendon, London NW4 4ND Tel: 01-203 4259

••••••••

★Small professional studio, just opening needs any equipment, mikes, stands, Revoxes, headphones, etc. Epsom 24870.

**Charity seeks sponsorship** from progressive electronics company who would be interested in new commercial venture. Reply in confidence to Box 718.

## **Audio Education Co**

The Language Specialists

A complete service is offered comprising master script copying, arranging commentators (for any language), recording, editing, sub-mastering and bulk cassette or open reel duplication.

Enquiries to 01-723 6635


## INDEX TO ADVERTISERS

Acoustical Manufacturing (Quad)13Acoustic Transducer Co. Ltd.33Air Technique Broadcast Productions45Alice (Stancoil) Ltd.6Allen & Heath Ltd.18Annek37A.P.R.S.22Association of Public Address EngineersAudio Centre70Audio Centre70Audio Education70Audio Education70Audio Education70Audio & Design Recording8Audix Ltd.71Bauch, F. W. O., Ltd.23Beyer Dynamics47Boosey & Hawkes43Brenell Engineering Co. Ltd.47Cadac (London) Ltd.2C.A.E, Ltd.16Eagle International Ltd.16Eagle International Ltd.43Future Film Developments17Grampian Reproducers Ltd.17Griffiths Hansen Rec. Co.65Hayden Labs Ltd.21H.H. Electronics43Leevers-Rich Ltd. inc. Bias Electronics11		(A 1)					
Air Technique Broadcast Productions45Alice (Stancoil) Ltd.6Allen & Heath Ltd.18Amek37Annek32Association of Public Address Engineers14Audio Centre70Audio Developments Ltd.27Audio & Design Recording8Audix Ltd.77Bauch, F. W. O., Ltd.23Beyer Dynamics47Boosey & Hawkes43Brenell Engineering Co. Ltd.47Cadac (London) Ltd.2C.A.E, Ltd.18Duplitape16Eagle International Ltd.65E.S. Electronics17Grampian Reproducers Ltd.17Griffiths Hansen Rec. Co.65Hayden Labs Ltd.21H.H. Electronics45Ind. Tape Applications53, 55, 57Klark Teknik Inc.63Leevers-Rich Ltd. inc. Bias Electronics11							
Alice (Stancoil) Ltd.6Allen & Heath Ltd.18Amek37A.P.R.S.22Association of Public Address Engineers14Audio Centre70Audio Developments Ltd.27Audio & Design Recording8Audix Ltd.77Bauch, F. W. O., Ltd.23Beyer Dynamics47Boosey & Hawkes43Brenell Engineering Co. Ltd.47Cadac (London) Ltd.2C.A.E. Ltd.18Duplitape16Eagle International Ltd.65E.S. Electronics17Grampian Reproducers Ltd.17Griffiths Hansen Rec. Co.65Hayden Labs Ltd.21H.H. Electronics45Ind. Tape Applications53, 55, 57Klark Teknik Inc.63Leevers-Rich Ltd. inc. Bias Electronics11							
A.F.R.S.1112Association of Public Address Engineers14Audio Centre70Audio Developments Ltd.27Audio Education70Audio & Design Recording8Audix Ltd.77Bauch, F. W. O., Ltd.23Beyer Dynamics47Boosey & Hawkes43Brenell Engineering Co. Ltd.47Cadac (London) Ltd.22C.A.E. Ltd.62Drake, Philip, Electronics Ltd.18Duplitape16Eagle International Ltd.43Future Film Developments17Grampian Reproducers Ltd.17Griffiths Hansen Rec. Co.65Hayden Labs Ltd.21H.H. Electronics45Ind. Tape Applications53, 55, 57Klark Teknik Inc.63Leevers-Rich Ltd. inc. Bias Electronics11	Air Technique Broadcast P	roduct					
A.F.R.S.1112Association of Public Address Engineers14Audio Centre70Audio Developments Ltd.27Audio Education70Audio & Design Recording8Audix Ltd.77Bauch, F. W. O., Ltd.23Beyer Dynamics47Boosey & Hawkes43Brenell Engineering Co. Ltd.47Cadac (London) Ltd.22C.A.E. Ltd.62Drake, Philip, Electronics Ltd.18Duplitape16Eagle International Ltd.43Future Film Developments17Grampian Reproducers Ltd.17Griffiths Hansen Rec. Co.65Hayden Labs Ltd.21H.H. Electronics45Ind. Tape Applications53, 55, 57Klark Teknik Inc.63Leevers-Rich Ltd. inc. Bias Electronics11	Alice (Stancoil) Ltd.	• •	•				
A.F.R.S.1112Association of Public Address Engineers14Audio Centre70Audio Developments Ltd.27Audio Education70Audio & Design Recording8Audix Ltd.77Bauch, F. W. O., Ltd.23Beyer Dynamics47Boosey & Hawkes43Brenell Engineering Co. Ltd.47Cadac (London) Ltd.22C.A.E. Ltd.62Drake, Philip, Electronics Ltd.18Duplitape16Eagle International Ltd.43Future Film Developments17Grampian Reproducers Ltd.17Griffiths Hansen Rec. Co.65Hayden Labs Ltd.21H.H. Electronics45Ind. Tape Applications53, 55, 57Klark Teknik Inc.63Leevers-Rich Ltd. inc. Bias Electronics11	Allen & Heath Ltd.	• •	•				
A.F.R.S.1112Association of Public Address Engineers14Audio Centre70Audio Developments Ltd.27Audio Education70Audio & Design Recording8Audix Ltd.77Bauch, F. W. O., Ltd.23Beyer Dynamics47Boosey & Hawkes43Brenell Engineering Co. Ltd.47Cadac (London) Ltd.22C.A.E. Ltd.62Drake, Philip, Electronics Ltd.18Duplitape16Eagle International Ltd.43Future Film Developments17Grampian Reproducers Ltd.17Griffiths Hansen Rec. Co.65Hayden Labs Ltd.21H.H. Electronics45Ind. Tape Applications53, 55, 57Klark Teknik Inc.63Leevers-Rich Ltd. inc. Bias Electronics11	Amek	• •	•	•••			
Audio Centre70Audio Developments Ltd.27Audio Education70Audio & Design Recording8Audix Ltd.7Bauch, F. W. O., Ltd.23Beyer Dynamics47Boosey & Hawkes43Brenell Engineering Co. Ltd.47Cadac (London) Ltd.2C.A.E. Ltd.18Duplitape16Eagle International Ltd.65E.S. Electronics14Feldon Audio Ltd.43Future Film Developments17Grampian Reproducers Ltd.17Griffiths Hansen Rec. Co.65Hayden Labs Ltd.21H.H. Electronics45Ind. Tape Applications53, 55, 57Klark Teknik Inc.63Leevers-Rich Ltd. inc. Bias Electronics11	A.P.R.S.	r		•••			
Audio Developments Ltd.27Audio Education70Audio & Design Recording8Audix Ltd.70Bauch, F. W. O., Ltd.23Beyer Dynamics47Boosey & Hawkes43Brenell Engineering Co. Ltd.47Cadac (London) Ltd.2C.A.E. Ltd.18Duplitape16Eagle International Ltd.16Eagle International Ltd.43Future Film Developments17Grampian Reproducers Ltd.17Grampian Reproducers Ltd.17Grampian Reproducers Ltd.21H.H. Electronics45Ind. Tape Applications53, 55, 57Ktark Teknik Inc.63Leevers-Rich Ltd. inc. Bias Electronics11	Association of Public Add	iress E	nginee	rs			
Audio Education		• •					
Audio & Design Recording8Audix Ltd.7Bauch, F. W. O., Ltd.7Beyer Dynamics47Boosey & Hawkes43Brenell Engineering Co. Ltd.47Cadac (London) Ltd.2C.A.E. Ltd.62Drake, Philip, Electronics Ltd.18Duplitape16Eagle International Ltd.43Feldon Audio Ltd.43Future Film Developments17Grampian Reproducers Ltd.17Griffiths Hansen Rec. Co.65Hayden Labs Ltd.21H.H. Electronics45Ind. Tape Applications53, 55, 57Ktark Teknik Inc.63Leevers-Rich Ltd. inc. Bias Electronics11	Audio Developments Ltd.						
Audix Ltd.	Audio & Design Recording	~ .					
Bauch, F, W. O., Ltd.       23         Beyer Dynamics       47         Boosey & Hawkes       43         Brenell Engineering Co. Ltd.       47         Cadac (London) Ltd.       2         C.A.E. Ltd.       62         Drake, Philip, Electronics Ltd.       18         Duplitape       16         Eagle International Ltd.       65         E.S. Electronics       14         Feldon Audio Ltd.       43         Future Film Developments       17         Grampian Reproducers Ltd.       17         Griffiths Hansen Rec. Co.       65         Hayden Labs Ltd.       21         H.H. Electronics       45         Ind. Tape Applications       53, 55, 57         Klark Teknik Inc.       63         Leevers-Rich Ltd. inc. Bias Electronics       11	Audio & Design Recording	g.	•		7		
Beyer Dynamics47Boosey & Hawkes43Brenell Engineering Co. Ltd.43Brenell Engineering Co. Ltd.47Cadac (London) Ltd.2C.A.E, Ltd.62Drake, Philip, Electronics Ltd.18Duplitape16Eagle International Ltd.65E.S. Electronics14Feldon Audio Ltd.43Future Film Developments17Grampian Reproducers Ltd.17Griffiths Hansen Rec. Co.65Hayden Labs Ltd.45Ind. Tape Applications53, 55, 57Klark Teknik Inc.63Leevers-Rich Ltd. inc. Bias Electronics11				•••	/		
Beyer Dynamics47Boosey & Hawkes43Brenell Engineering Co. Ltd.43Brenell Engineering Co. Ltd.47Cadac (London) Ltd.2C.A.E, Ltd.62Drake, Philip, Electronics Ltd.18Duplitape16Eagle International Ltd.65E.S. Electronics14Feldon Audio Ltd.43Future Film Developments17Grampian Reproducers Ltd.17Griffiths Hansen Rec. Co.65Hayden Labs Ltd.45Ind. Tape Applications53, 55, 57Klark Teknik Inc.63Leevers-Rich Ltd. inc. Bias Electronics11	Bauch, F. W. O., Ltd.				23		
Boosey & Hawkes43Brenell Engineering Co. Ltd.47Cadac (London) Ltd.2C.A.E. Ltd.62Drake, Philip, Electronics Ltd.18Duplitape16Eagle International Ltd.65E.S. Electronics14Feldon Audio Ltd.43Future Film Developments17Grampian Reproducers Ltd.17Griffiths Hansen Rec. Co.65Hayden Labs Ltd.21H.H. Electronics45Ind. Tape Applications53, 55, 57Klark Teknik Inc.63Leevers-Rich Ltd. inc. Bias Electronics11	Bever Dynamics				47		
Cadac (London) LtdC.A.E. LtdDrake, Philip, Electronics LtdBuplitapeC.S. ElectronicsLtdFeldon Audio LtdFuture Film DevelopmentsCriffiths Hansen Rec. CoHayden Labs LtdH.H. ElectronicsLtdKlark Teknik IncGas ElectronicsLeevers-Rich Ltd. inc. Bias ElectronicsLeevers-Rich Ltd. inc. Bias ElectronicsLeevers-Rich Ltd. inc. Bias Electronics	Boosev & Hawkes				43		
Cadac (London) Ltd62Di ake, Philip, Electronics Ltd62Du ake, Philip, Electronics Ltd16Eagle International Ltd65E.S. Electronics43Feldon Audio Ltd17Grampian Reproducers Ltd65Hayden Labs Ltd65Hayden Labs Ltd65Hayden Labs Ltd65Hayden Labs Ltd65Klark Teknik Inc63Leevers-Rich Ltd. inc11	Brenell Engineering Co. Lt	d			47		
Drake, Philip, Electronics Ltd.18Duplitape16Eagle International Ltd.65E.S. Electronics14Feldon Audio Ltd.43Future Film Developments17Grampian Reproducers Ltd.17Griffiths Hansen Rec. Co.65Hayden Labs Ltd.45Ind. Tape Applications53, 55, 57Klark Teknik Inc.63Leevers-Rich Ltd. inc. Bias Electronics11							
Drake, Philip, Electronics Ltd.18Duplitape16Eagle International Ltd.65E.S. Electronics14Feldon Audio Ltd.43Future Film Developments17Grampian Reproducers Ltd.17Griffiths Hansen Rec. Co.65Hayden Labs Ltd.45Ind. Tape Applications53, 55, 57Klark Teknik Inc.63Leevers-Rich Ltd. inc. Bias Electronics11	Cadac (London) Ltd.				2		
Duplitape16Eagle International Ltd65E.S. Electronics14Feldon Audio Ltd14Feldon Audio Ltd17Grampian Reproducers Ltd17Griffiths Hansen Rec. Co65Hayden Labs Ltd21H.H. Electronics45Ind. Tape Applications53, 55, 57Klark Teknik Inc63Leevers-Rich Ltd. inc. Bias Electronics11	C.A.E. Ltd		•	••	62		
Duplitape16Eagle International Ltd65E.S. Electronics14Feldon Audio Ltd14Feldon Audio Ltd17Grampian Reproducers Ltd17Griffiths Hansen Rec. Co65Hayden Labs Ltd21H.H. Electronics45Ind. Tape Applications53, 55, 57Klark Teknik Inc63Leevers-Rich Ltd. inc. Bias Electronics11	Drake Philip Electronics	Ltd			18		
Eagle International LtdEagle International LtdE.S. ElectronicsFeldon Audio LtdFuture Film DevelopmentsGrampian Reproducers LtdGraffiths Hansen Rec. CoHayden Labs LtdH.H. ElectronicsInd. Tape Applications53, 55, 57Ktark Teknik IncLeevers-Rich Ltd. inc. Bias Electronics	Duplitane	L.u					
E.S. Electronics14Feldon Audio Ltd.43Future Film Developments17Grampian Reproducers Ltd.17Griffiths Hansen Rec. Co.65Hayden Labs Ltd.21H.H. Electronics45Ind. Tape Applications53, 55, 57Klark Teknik Inc.63Leevers-Rich Ltd. inc. Bias Electronics11							
Feldon Audio Ltd43Future Film Developments17Grampian Reproducers Ltd17Griffiths Hansen Rec. Co65Hayden Labs LtdH.H. ElectronicsInd. Tape Applications53, 55, 57Klark Teknik IncLeevers-Rich Ltd. inc. Bias Electronics	Eagle International Ltd						
Future Film Developments17Grampian Reproducers Ltd17Griffiths Hansen Rec. Co65Hayden Labs LtdH.H. ElectronicsInd. Tape Applications53, 55, 57Kłark Teknik IncLeevers-Rich Ltd. inc. Bias Electronics	E.S. Electronics				14		
Future Film Developments17Grampian Reproducers Ltd17Griffiths Hansen Rec. Co65Hayden Labs LtdH.H. ElectronicsInd. Tape Applications53, 55, 57Kłark Teknik IncLeevers-Rich Ltd. inc. Bias Electronics	Feldon Audio Ltd				13		
Grampian Reproducers Ltd.17Griffiths Hansen Rec. Co.65Hayden Labs Ltd.21H.H. Electronics45Ind. Tape Applications53, 55, 57Klark Teknik Inc.63Leevers-Rich Ltd. inc. Bias Electronics11	Futura Film Developments	•••					
Griffiths Hansen Rec. Co65Hayden Labs Ltd21H.H. Electronics45Ind. Tape Applications53, 55, 57Kłark Teknik Inc63Leevers-Rich Ltd. inc. Bias Electronics11							
Hayden Labs Ltd21H.H. Electronics45Ind. Tape Applications53, 55, 57Kłark Teknik Inc63Leevers-Rich Ltd. inc. Bias Electronics11		d					
H.H. Electronics45Ind. Tape Applications53, 55, 57Klark Teknik Inc63Leevers-Rich Ltd. inc. Bias Electronics11	Griffiths Hansen Rec. Co.		•		65		
H.H. Electronics45Ind. Tape Applications53, 55, 57Klark Teknik Inc63Leevers-Rich Ltd. inc. Bias Electronics11	Havdan Labe Ltd				21		
Ind. Tape Applications53, 55, 57Klark Teknik Inc63Leevers-Rich Ltd. inc. Bias Electronics11	Hayden Labs Ltd	• •	•				
Klark Teknik Inc 63 Leevers-Rich Ltd. inc. Bias Electronics 11	n.n. Electronics						
Leevers-Rich Ltd. inc. Bias Electronics 11	Ind. Tape Applications .		. 53,	55,	57		
Leevers-Rich Ltd. inc. Bias Electronics 11	Klark Teknik Inc		•		63		
Letters then Ltd. met Did Lietternes til 10	Leevers-Rich Ltd. inc. Bias Electronics 11						
Lennard Developments Ltd 18	Lennard Developments Ltd	d			18		

3 3 5 6 8 7 2 4	Macinnes Labs Ltd. Magnetic Tapes Ltd. Maison Rouge Martin Audio Ltd. MCI (Prof. Studio Equip) Mellotronics Ltd. Midas Amplification Mustang Communication	 ment)	• • • • • •	• • • • • •	15 4 29 33 19 20 33 6
0 7	Philips Electrical Ltd.	• •		• •	5
0 8	Quantum Audio Inc.				59
7 .3 .7 .3 .7	Radford Lab. Instr. Ltd. Radio Recordings Raindirk Ltd Revox R.E.W. Audio Visual Ltd Rycote	• • • • • •	• • • • • •		6
2 2 8 6 5 4 3	Scenic Sounds Equipment Sescom Inc	•••		• • . • • • • • •	14 39 11 9 65
7 7 5	Tannoy Theatre Projects Trad Trident Audio Developme Turner Electronics Tweed Audio Electronics Tyas	 ents Lte	a.  	  	4 65 12 12 20 16 45
3	Ward Beck Systems Ltd. Wilmslow Audio	 	 	 	11
8	Zoot Horn	••	••	••	20



Published by the Proprietors, Link House Publications Limited, 10-12 South Crescent, Store Street, London, WC1, and printed by Arthurs Press Limited, Woodchester, Stroud, Glos. GL5 5PB.



Tomorrow's Technology Today.

Ward-Beck creates and produces custom designed professional sound control equipment for the broadcasting, film and recording industries.

Ward-Beck Systems Ltd., 841 Progress Avenue, Scarborough, Ontario M1H 2X4 Telephone (416) 438-6550. Telex 06-23469 Canada

www.americanradiohistory.com

# First to last

When the Revox A77 MK1 first appeared in November 1967 it was acclaimed "The Magnetic recording masterpiece of our time". To-day—more than 8 years and hundreds of thousands of A77's later the current MK IV version continues to outperform and outlast its contemporaries in every role-from home recording to digital data acquisition and 24 hours-a-day automated broadcast applications.

> Now save yourself the cost of experimentation in tape recording - select the Revox A77 the recorder that will neither add to nor detract from the original.

> > Contact your nearest Revox Dealer for a demonstration.

The Revox A77 **MKIV** buy it first it's built to last



REVER

Revox C. E. Hammond & Co. Ltd., 105/109 Oyster Lane, Byfleet, Surrey KT14 7LA. Revox Corporation 155 Michael Drive, Syosset N.Y. 11791 U.S.A. Revox Corporation 3637 Cahuenga Boulevard West, Hollywood, California 90068. © Admark International CFL Revox International Regendorf 8105 ZH, Althardstrasse 146, Switzerland.