









# Shelters and Enclosures

June 2012 agl-mag.com A BIBY PUBLISHING, LLC PUBLICATION

# SITING and ZONING — NEW JERSEY PERSPECTIVE

#### OSHA:

Defencting Against Citations

Burden of Proof

#### DAS:

Reducing Network Costs Pushable Fiber

#### **UPGRADES**:

Cell Sites and Backhaul





Previous Page | Contents | Zoom in | Zoom out | Front Cover | Search Issue | Next Page



## IN OUR BUSINESS, IT IS ALL ABOUT THE SIGNAL.

Our clients depend on SBA to provide the wireless infrastructure that allows them to transmit the signal to their customers. As their first choice provider of wireless infrastructure solutions, we are continuously setting the standard for customer satisfaction by "Building Better Wireless."

:: TOWER OWNERSHIP :: SITE MANAGEMENT :: CONSTRUCTION

:: LEASING :: SITE DEVELOPMENT :: TECHNICAL SERVICES





#### FIND YOUR SIGNAL TODAY

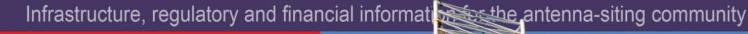
with our app SBA Sites® for the iPhone®, iPad®, Windows® 7 and Android®.

800.487.SITE | sbasite.com

© 2012 SBA Communications Corporation. All Rights Reserved. The SBA logo, Your Signal Starts Here, Building Better Wireless and SBA Sites are all registered trademarks owned by SBA Telecommunications, Inc. and affiliated SBA companies.







### ABOVE GROUND LEVEL





# Shelters and **Enclosures**

# SITING and SPERIVE

Defending Against Citations

Burden Proof

Reducing Network Cos Pushable Fibe

#### **UPGRADES**:

Cell Sites and Backhaul

Zoom in | Zoom out Contents


For navigation instructions please click here

Search Issue

**Next Page** 







Telewave transmitter combiners save valuable tower space and eliminate interference with proven technology. As many as 14 transmitters can share the same antenna system, and dual-band configurations such as 700 / 800 MHz can be provided. Hybrid combining techniques allow very close channel spacing, even adjacent channels if required.

Telewave combiners are custom-built on any frequency between 30 MHz and 960 MHz, and are compatible with any narrow or wideband, analog or digital air interface including P25 Phase I and II. Duplexers, receiver multicouplers, preselectors, and power monitors can all share the same rack.

Contact Telewave today for more information about our full line of wireless infrastructure products, designed and manufactured in the USA.




Combine your strengths.












agl

June 2012 Vol. 9, No. 6 Contents





#### on the cover

Shelters and enclosures range from large equipment buildings to small pedestal-mounted cabinets. Some shelters wear disguises. See the product showcase on page 40.

Shelter photography courtesy of Sabre Communications. Tower photography courtesy of Paul Gilbert, Texas Department of Transportation. Cover design by Scott Dolash.

AGL (Above Ground Level) is published 11 times a year by Biby Publishing LLC, P.O. Box 2090, Ashburn, VA 20146-2090, and is mailed free to qualified individuals in the United States of America.

POSTMASTER: Send address change to *AGL* Circulation Department, 28591 Craig Ave., Menifee, CA 92584



# **Features**

- **20 Defending Against a "Speculative" or "Theoretical" OSHA Citation** *By Mark A. Lies II*
- 22 AGL Tower of the Month
- **26 Court Lowers "Burden" of Proof for OSHA Citations** *By Mark A. Lies II and Meagan Newman*
- **30 Reducing Mobile Network Costs with DAS Deployments** *By Tony Lefebvre*
- **34 Pushable Fiber: Applications and Savings in DAS and Cellular Backhaul** *By Cheri Beranek*

# **Departments**

- **4 Editorial Comment "Cell Tower Deaths"** *By Don Bishop*
- **6 Publisher's Note Why bother?** *By Richard P. Biby, P.E.*
- 8 State Wireless Association New Jersey Panel Discusses State and Federal Legislation

By Gail Goldman

- 10 Questions and Answers Cell Site Upgrades and Backhaul Services
- 14 Buyers Guide Quick-Guide to Site Acquisition Companies
- 40 Product Showcase Shelters and Enclosures
- **42 Advertisers Index**
- **42 Professional Directory**





# Qmag

#### editorial comment

# "Cell Tower Deaths"

PBS aired "Cell Tower Deaths," a disturbing episode in its *Frontline* series, on May 22. Images of dead bodies of workers who fell to their deaths from



cell towers punctuated the episode, which focused on the uneven attention paid to safety and the layers of subcontracting that shield cell phone companies from accountability.

From interviews included in the broadcast to reactions document-

ed in comments posted to the PBS website and elsewhere, opinions vary widely as to who should be accountable for safety and to what degree.

For example, some give the workers themselves no excuse for failing to preserve their own safety, regardless of possible youth, inexperience, improper equipment, inadequate training or poor supervision. Others blame those factors and more, placing responsibility with supervisors, owners and managers of tower construction and maintenance service companies, general contractors, project management contractors, so-called turf vendors and on up the line to the cellular carriers and their managers and executives.

Subcontracting drives costs down, *Frontline* reported, and makes it difficult for the government to discipline the major cell carriers. "Just through their own policy they layer themselves away from it," said Randy Gray, a former OSHA inspector.

"Legally, there's no way we can really get to that company," said Jordan Barab, deputy assistant secretary of labor for OSHA. "Our problem in this industry is that you have these little contractors that may set off in their pickup truck, you know ... and may never have

**By Don Bishop, Executive Editor** dbishop@agl-mag.com

any contact, face-to-face, with their contractors."

A comment from a viewer: "Industrial accidents happen, especially to young kids who get high on the job (no pun intended). The big culprit [identified by *Frontline*] was the carriers pushing their build out too hard."

Another comment: "Suggesting that employers force tower workers into unsafe circumstances or to use unsafe or inadequate equipment fails to be persuasive because it is ultimately the worker's responsibility to refuse an unsafe assignment. In my experience, every supervisor or manager accepted without question the judgment of the technician doing the job to refuse to work when safety was an issue."

Another comment: "Our safety book was thrown out the window a long time ago. Climbing in extreme cold to the point where I can't feel my fingers, 40 mph winds or more, rain, unclimbable towers, the list goes on. If we feel uncomfortable about doing a job, we're benched and someone else will step in to replace us. A former manager told me I should be grateful I have a job. Part of my job is to be alive at the end of the day."

Although I found the episode to be well written and produced, it contains only what can be included in 32 minutes of program time. What was absent was as worth noting as what was included. There were no interviews with representatives of tower companies or the National Association of Tower Erectors, for example.

What seems clear is that a consensus about safety for tower workers never will come about. In the meantime, whether the episode deserves praise or criticism, anything that raises awareness about tower worker safety is helpful, and maybe the episode will provide some additional motivation for improvement.

To find an online version of the episode and related video and written information, Google: *Frontline* "Cell Tower Deaths."



#### www.agl-mag.com

Infrastructure, regulatory and financial information for the antenna-siting community

#### PUBLISHER/CEO

Richard P. Biby, P.E. (703) 910-5055; *rbiby@agl-mag.com* 

#### EXEC. EDITOR/ASSOC. PUBLISHER

Oon Bishop

(913) 322-4569; <u>dbishop@agl-mag.com</u>

#### CONTRIBUTING EDITOR

J. Sharpe Smith (515) 279-2282; ssmith@agl-mag.com

#### ART DIRECTOR

Scott Dolash

(913) 961-7501; sdolash@agl-mag.com

#### ADVERTISING MANAGERS

Mercy Contreras (303) 988-3515; mcontreras@agl-mag.com Phil Cook

(951) 301-5769; <u>pcook@agl-mag.com</u> Mary Carlile

(484) 453-8126; <u>mcarlile@agl-mag.com</u>

#### CIRCULATION MANAGER

 $(951)\ 301\text{-}5769; \underline{\mathit{circulation@agl-mag.com}}$ 

#### CORPORATE OFFICE

Biby Publishing LLC P.O. Box 2090 Ashburn, VA 20146-2090 (703) 910-5055

#### PRESS RELEASES and ADVERTISING MATERIALS

press@agl-mag.com

#### STATE WIRELESS ASSOCIATION NEWS

Send updates about state wireless association meetings, golf tournaments, fundraisers and other events to: <a href="mailto:swap@agl-mag.com">swap@agl-mag.com</a>

# **SUBSCRIPTION INFORMATION:** *AGL* (Above Ground Level) is mailed free to qualified persons in the United States working in the antenna-siting industry and related services.

#### To subscribe online, go to:

http://www.agl-mag.com/subscribe.html
To subscribe by mail:
AGL Circulation Department
28591 Craig Ave.
Menifee, CA 92584

COPYRIGHT ©2012 Biby Publishing LLC ALL RIGHTS RESERVED



4 above ground level www.agl-mag.com









# **Towers That Mean Business**

The art and science of tower management







#### publisher's note

# Why Bother?

I'm home after almost a week away to attend the CTIA Wireless show in New Orleans. One question I've run into a few times: Why bother? I heard that from some attendees, but also, and more



importantly, from even more exhibitors. Something *AGL* does with its regional conferences is to bring the educational information and positive aspects of a trade show to people who might benefit from them. Risking criticism, as I'm always happy to do, I'll

pull apart my reaction to the big spring show, CTIA Wireless.

Let's be honest: The problem with typical sessions at most trade shows is that the people who can attend them (high enough on the totem pole) are the folks already in the industry, not those who would benefit from another introductory session, and many of the large floor displays don't change much from year to year. I believe I've written extensively about this in my rants — oh, sorry — I mean columns, recently.

So, let's talk about the exhibitors. At many of the smaller shows, exhibitors benefit from meeting customers, even if those they meet are not the ones responsible for making the direct purchase, at least they meet people in the company, such as the users, installers and support folks. Meanwhile, at the really big shows, exhibitors have a hard time answering the "Why am I here?" question.

This year, at CTIA, many exhibitors were missing, including Motorola and Samsung. Exhibit booth traffic was light, but not embarrassingly so. Exhibitors were saying, "Almost everyone I've seen is an existing customer, or said they

By Rich Biby, Publisher rbiby@agl-mag.com

6 above ground level

are a customer of someone else or, even worse, they work for my competition."

I see a great advantage for exhibitors who show their new offerings, however. There is nothing like looking at a new product in order to understand it. Driving semi-trailer trucks full of equipment onto a show floor seems a bit excessive, but checking out a connector, pointing out what is different on a new antenna design, or even pushing the buttons on a new phone does make a difference. I see why exhibitors might want to push back on dragging everything to a show. For my part, I would encourage the thread of "simpler and lighter."


Attendees (and not necessarily the exhibitors' staffs) remain mostly satisfied. As an attendee, I was able to have a number of meetings with just the right people and companies to make the event a complete success. Many people told me they enjoyed a similar experience. Private meeting space was at a premium, and it appears to be where all of the action was. The need and interest of people to come together to exchange

tive. The sessions were well attended and favorably received. I hate to say it, but I was not able to attend as many sessions as I would have liked because I was too busy doing business. I guess that is not such a bad reason.

#### **PBS** Frontline

Just as I was finishing this column, the PBS *Frontline* episode "Cell Tower Deaths" aired. Strangely enough, I've not heard much reaction to it. As with most anything you read in the paper or see on TV, if the topic is something you know about, you can always find flaws in it. In general, *Frontline* got it right. By the time many vendors get their money for parts of the project, there is little left for the worker in the field actually doing the tower work.

The question the episode raised is good: Is the responsibility for safety assessed at the right place in the food chain? I was interviewed for this episode, and I watched it twice. It seems to me that *Frontline* may have been on a bit of a witch hunt against AT&T,




information, make deals, and do what people do (network), appears to be one of the more valuable experiences that a trade show can still facilitate.

In our small section of the world within the larger show, the Tower Technology Summit, things were more posispecifically. I'm not happy to see bias directed toward a specific carrier; however, the episode's overall message and the question it raises are good. I know we'll be talking about this more. Watch the episode when you can. Visit <a href="https://www.pbs.org">www.pbs.org</a> and search for "Frontline."

www.agl-mag.com











# When lightning strikes, will your radios keep working?

#### {They will if you have Strikesorb)

Raycap's Remote Radio Head (RRH) solutions with Strikesorb® SPDs protect RRH systems from lightning damage. Our products - engineered for distributed base station architectures - provide unique weatherproof solutions that protect your radios, manage your cables, are field upgradable, fully customizable, and significantly enhance the reliability and availability of the RRH site.

Raycap products are the only protection you'll ever need for your valuable assets atop cell towers and inside base stations. We know our surge protection technology really works because it's already protecting tens of thousands of RRH sites worldwide.

Contact Raycap today for a detailed report of how Strikesorb can help protect your cell sites and contribute to your bottom line.







#### state wireless association

# New Jersey Panel Discusses State and Federal Legislation

#### **By Gail Goldman**

What happens when you put six attorneys in a room to decipher and explain new legislation designed to streamline collocation on existing structures? Things become clear — as mud.

At the New Jersey Wireless Association's annual meeting held on March 13, 2012, at the Hamilton Park Hotel, Florham Park, N.J., a group of the wireless industry's prominent and respected legal minds formed a panel discussion with about 80 attendees to discuss the finer implications of new state and federal laws.

#### Panel members

Moderated by Rob Ivanoff, vice president of the New Jersey Wireless Association, the panel included Kara Azocar, government affairs counsel for PCIA; Michael Beck of the Hiering, Dupignac, Stanzione, Dunn & Beck law firm; Judith Fairweather of the Day Pitney law firm; Jay Perez, in-house counsel for AT&T; Rick Schkolnick of the Brown, Moskowitz, Kallen law firm; and John Zembruski, in-house counsel for T-Mobile USA.

Bill S-2989/A-3949, which exempts certain collocations of wireless equipment from site plan approval, was signed into law by Governor Chris Christie on Feb. 9, 2012. The law is effective immediately and provides that applications to collocate on existing wireless communications sites are not subject to site plan review in certain instances. An application qualifies under the following criteria:

The support structure has previously been granted all necessary

approvals by the appropriate approving authority.

- The proposed collocation does not increase the overall height of the support structure by more than 10 percent of the original height of the structure.
- The width of the structure is not expanded.
- The equipment compound is not expanded to an area greater than 2,500 square feet.
- The proposed collocation complies with the last approval for the structure and all conditions attached to the approval.

The site plan review process is put into effect when a proposed collocation creates the need for a variance.

The panel discussion crystallized the issues and highlighted the challenges and gray areas with the new legislation that could lead to delays, or worse — a zoning process that could drag on for months. Michael Beck cited a potential pitfall whereby townships could require the applicant to comply with all conditions of the original approval. "If you're the third carrier on a site and the applicant before was required to plant trees and those trees are now dead, what happens then?" he asked. "The board may say the [third] carrier has to get site plan approval."

Judith Fairweather noted that certain township zoning officers could stymie the functionality of the legislation where the original applicant obtained a variance. If the carrier received a variance for placing ground

equipment within the setback zone, a second variance should not be needed. The panel advised the wireless industry to be vigilant and educate townships in implementing the legislation. "Once you get variance you're permitted," Fairweather said. "We have case law and we need to make sure we push that we're now a permitted use."

Kara Azocar of PCIA urged that the industry have a unified voice and implement the meaning of the bill wisely. "We expect there will be some resistance and confusion on the part of the jurisdictions," she said. "It's important that we take a unified approach."

Overall, the panel and the attendees were enthusiastic about the changes in the law and hoped that industry leaders can work collaboratively and help townships interpret and implement. Rich Mohr, site acquisition manager for MetroPCS, who attended the event, expressed a cautionary note. "My biggest concern is that someone will rush too quickly into litigation, set a precedent and cause bad law to come down the pike," he said. "Litigation should be a last resort."

#### Robust build out

All agreed that as carriers ramp up for a robust build out this year, the manner in which townships approach this new legislation will be keenly observed by the industry and zoning counsel in particular.

Gail Goldman chairs the New Jersey Wireless Association's media and public relations committee. She is an account executive with Crown Castle International. Her email address is gail.goldman@crowncastle.com.


8 above ground level www.agl-mag.com











and dedicated sales support team will help you locate towers quickly and easily. Let us show you our commitment. Put our experts to work for you right away. Start your search now at att.com/towers



© 2011 AT&T Intellectual Property. All rights reserved. AT&T, the AT&T logo and all other AT&T marks contained herein are trademarks of AT&T Intellectual Property and/or AT&T affiliated companies.





u&a





From left: David Yacoub, Robert Dawson, Jake MacLeod and James Innes.

# Cell Site Upgrades and Backhaul Services

During a session conducted at the AGL East Regional Conference in Bethesda, Md., on April 13, session moderator David Yacoub of Site Link Wireless and members of the audience asked questions of panelists Robert Dawson, Jake MacLeod and James Innes. The questions involved cell site upgrades, rural build outs and backhaul services. Here are their remarks, edited for length and style.



**Question:** Can you explain how the cell site materials list is changing in the context of current network upgrades versus prior upgrades?

Robert Dawson: At Tessco, we used to sell site material kits and drop them on the site for the installers to use. They sold for \$5,000 to \$10,000. Now the typical sale is \$1,500 to \$2,000, reflecting the fact

that the volume of materials is smaller and the cost is considerably less. Most projects no longer are updates for entire sites; they involve outfitting the sites that are already out there.

Not only are we seeing the size of materials kits becoming smaller because in most cases we can't build a site from scratch, we're also seeing the kinds of components in the kits changing. The biggest difference involves fiber-optic cable. Although using big, heavy coax is good, we're seeing people who understand big, heavy coax trying to figure out which fiber design is correct. What does the architecture need to look like at that site? And, can the same tower crew do the work?

The workers who climb towers now may be great at installing coax. Are they also great at installing a remote radio head at the top of that tower? And connecting it with a breakout box of fiber at the top of that tower? And then testing the fiber?

I run into a lot of tower workers who say, "It's not that I can't install fiber. It's that I'm afraid to touch fiber because I've been told that fiber has lasers in it that will kill me." They say things that sound ridiculous. But think about it, if you've never worked with fiber and you think it's brittle and it's the size of a human hair and you believe if you touch it the wrong way fiber could bring down the world, or you believe it could cause burns, you would be reluctant to work with it. Do you have the people who are ready to tackle the necessary training?

In most cases, the answer is yes. You

David Yacoub
Panel Moderator
President and CEO
Site Link Wireless

Robert Dawson Vice President of Sales Tessco Technologies

Jake MacLeod President Gray Beards Consulting

James Innes CEO CarrierClass Site Development

just have to provide some education and some comfort level with what's going on, and then it won't be as much of an issue. The younger crews are more apt to be comfortable with the kind of tower work that using fiber requires.

**Question:** What are your thoughts about carriers going into the rural areas where microcells or picocells won't make sense? Or in suburban areas where utility infrastructure is placed underground? How will carriers deploy sites in rural areas with LTE?

www.agl-mag.com

10 above ground level



Previous Page | Contents | Zoom in | Zoom out | Front Cover | Search Issue | Next Page











Take an up close and personal look at Corning Cable Systems Solutions for Wireless Networks and discover how our fiber connectivity products make fiber-to-the-antenna (FTTA) deployment the fast, cost-effective way to upgrade and expand your network.

Visit <u>offers.corning.com/upclose</u> to view our Interactive Wireless Schematic.

# **CORNING**



© 2012 Corning Cable Systems LLC








Robert Dawson: "Younger crews are more apt to be comfortable with the tower work that using fiber requires."



Jake MacLeod: "The apps are outstanding, and M2M is going to be the dominant traffic generator in the



James Innes: "Nothing that I see with my carrier relations points to any plans for a large rural build out of macro sites."

Jake MacLeod: The problem with transporting data over the electrical network is the Part 15 spurious emission regulations. The more you try to push data through it, the higher the noise floor goes, and it begins to interfere with other systems. It is good for low-speed data, no doubt about it. But it is not appropriate for commercial transport of data at this time.

Rob Dawson: We were doing a real estate project for a utility and the same group was launching its broadband-overpowerline service. There was much talk about backhaul. It never gained any traction, and the service shut down after a year. The problem with these new technologies is that they are perfectly good for backhaul, but backhaul alone does not justify the capex for a new network. You have to have a consumer base or a business base built up first.

Relative to new backhaul architectures not yet even conceived, keep an eye on that because for backhaul alone right now, and for backhaul with which one could expect a declining cost per bit over time, it is going to be hard to support ubiquitous, high-capacity backhaul.

Jake MacLeod: There is a new backhaul technology that is probably 10 years out before it becomes commercial, but it is very interesting. It is laser backscatter, where you shine a laser up at an angle into the environment, and then you have a similar laser going up — it doesn't have to be point-to-point — that captures the reflections from particulate matter in the environment and the photons hit the receiver. You can achieve up to a gigabit-per-second performance per site.

James Innes: This is a tough question, and I'll stick my neck out a little bit. With the work I do, I have a very good view into the network engineering department of a carrier. From all the things that carrier puts vendors through, I have a good idea of its vendor policies.

The big carriers have maintained a policy of publicly proclaiming their support of rural broadband and rural coverage. In the run-up to the T-Mobile USA merger, AT&T Wireless was running ads touting that one of the main benefits of the merger would be better coverage for rural America. To a certain extent, that's the public façade.

To a certain extent, carriers have allowed rural coverage to languish for the past 10 years. Nothing that I see with my carrier relations points to any plans for a large rural build out of macro sites.

Once LTE is deployed on a site, it is simpler technology. What my network engineering group was doing was throwing T1s into a network as fast as they could to keep iPhones from affecting the quality. Then, that carrier relented and signed deals for fiber backhaul, and my group went from 16 engineers down to eight within two months because to bridge in T1s takes about 20 minutes of engineering time for each one if you bridge them in batches. Provisioning pieces of fiber within the network from all the switch elements through to the site takes five minutes or less.

I manage a high-elevation site in Delaware. It has five carriers, and one

12 above ground level

has been there for 20 years. I watched what was affecting my business with the carriers, and I watched all the T1s come out, and I watched third-party Ethernet come in. Eight months later, the thirdparty Ethernet came out and a piece of fiber came in. The telco rack went from being full to containing two boxes less equipment, less cost to provision and far lower cost to operate.

**Ouestion:** What are some examples of machine-to-machine (M2M) data transmissions, and what impact will they have on the access and backhaul networks?

Jake MacLeod: M2M communication is going to increase logarithmically with all the apps out there now for all the devices — your Bloomberg apps, your health services apps. I have one for fly fishing that tells me when it's a good time to go fly fishing. The apps are outstanding, and M2M is going to be the dominant traffic generator in the near future. There are going to be apps that we just don't anticipate right now. We're going to have a number of surprises that will generate traffic.

The traffic will affect the backhaul both from the cell site into the core and also in the core transport. The carriers are planning for the unexpected.

Question: There was a lot of discussion in the past that the electrical networks could transport data. Is that still a possible solution for the small cell sites?

The panelists spoke during the session "LTE and the Future of Wireless Systems" at the AGL East Regional Conference. For information about future conferences, visit www.agl-mag.com/events.

www.agl-mag.com








# Nobody Does It Better

## Nobody can deliver one or a package of sites that fit better, or that are more sensibly priced, than Tower Economics.



See our inventory of quality sites in: AL FL NC CO CT DE GA HI MO NJ NY PA TN TX

Who else has been doing this since 1980? Who else has the depth of RF and real estate knowledge to so thoroughly "put their arms around" your particular site objectives? Prominent developers such as The Trump Organization, McConnell Johnson Real Estate, Girard Estate Leasehold, E.B. Realty Management, The Michaels Organization, and Maguire & Partners Management Group, LLC have chosen us to market/manage their rooftops.

TOWER D

- Tower & Rooftop Site Acquisition
- Site Management & Marketing
- COMPLETE LEASE TURNAROUND **GUARANTEED IN 10 DAYS**
- Contract Installation and Supervision

New sites are always being added. For the most current update, visit our website.

#### Leonard B. Stevens

President Extension: 301

len@towereconomics.com

#### **Diane Lauro**

Director, Administrative Operations Extension: 303 diane@towereconomics.com

#### Cecilia Todd

Lease Administrator Extension: 300 ceil@towereconomics.com

#### **Michael Davis**

Vice-President, Marketing Extension: 304 sgpldp@aol.com

#### John Tallman

Director, Business Development Extension: 305

itallman@towereconomics.com

#### www.towereconomics.com

**ECONOMICS** CO.

(856) 786-7200

Fax: (856) 786-7450

700 Professional Plaza, Suite 204 700 Route 130 North

Cinnaminson, NJ 08077



#### buvers guide

# **Quick-guide To Site Acquisition Companies**

As a supplement to January's Buyers Guide, here is a list of site acquisition services companies with additional information about the services they provide. All logos and company descriptions are provided and paid for by the companies.

- 1. Environmental assessments
- 2. Land acquisition
- 3. Lease acquisition
- 4. Right of way procurement
- 5. Site design
- 6. Site management
- 7. Site prequalification
- 8. Site selection
- 9. Site survey 10. Title service
- 11. Tower mapping
- 12. Tower rental/collocation
- 13. Zoning/permitting



#### **AMERICAN TOWER®**

#### **American Tower**

116 Huntington Ave., 11th Floor Boston, MA 02116

David Brown

david.brown@americantower.com

(877) 282-7483

www.americantower.com Area served: national

Types of sites: towers, rooftops, DAS

Services: 1-13

Other: new tower development, structural engineering

#### **Company description**

14 above ground level

American Tower is a leading wireless and broadcast communications infrastructure company that provides access to approximately 45,000 communications sites worldwide. Its global solutions include wireless and broadcast towers, in-building systems, outdoor distributed antenna systems and other right of way options, managed rooftops and services that speed network deployment.



4805 Independence Blvd., Suite 100 Tampa, FL 33634 Tony Dawson tdawson@atwell-group.com (813) 889-3203 www.atwell-group.com Area served: national

Types of sites: towers, rooftops, DAS Services: 1-5, 7-9, 11-13



#### **AW Solutions**

300 Crown Oak Centre Drive Longwood, FL 32750 James Partridge james.partridge@awsolutionsinc.com (407) 260-0231, ext. 101

www.awsolutionsinc.com

Areas served: Southeast and Puerto

Types of sites: towers, rooftops, DAS Services: 1-13

#### Company description

AW Solutions is licensed throughout the United States, Canada and the Caribbean. It provides turnkey site development and build-to-suit services to the wireless, DAS, wireline and fiber industries. Services include project management, site audits, site acquisition, A&E design, structural analysis/design, regulatory, construction management, construction and warehousing/logistics.



#### Black & Veatch

10950 Grandview Overland Park, KS 66210 Kevin Bukaty bukatyk@bv.com (913) 458-7967 www.bv.com

Area served: national

Types of sites: towers, rooftops, DAS

Services: 2–5, 7–9, 11–13 Company description

Black & Veatch's nationwide network infrastructure deployment solutions include program and management, site acquisition, architecture and engineering, zoning and permitting, tower struc-

www.agl-mag.com







tural analysis and mods, procurement, logistics, construction, construction management and management. The company serves as its clients' turnkey resource for network site development and modification projects.

See ad on page 25

4133 Guardian St.

#### **BMS Communications**

Simi Valley, CA 93063
Kathleen Dell
kathy.dell@bmseng.com
(805) 526-1141
www.bmseng.com
Area served: Southern California
Types of sites: towers, rooftops, DAS
Services: 1, 3–6, 8–11, 13



#### **Cellective Solutions**

1736 Westpark Center Drive, Suite 201 St. Louis, MO 63026 Mike Grandcolas mike@cellectivesolutions.com (314) 989-9810

www.cellectivesolutions.com

Area served: national

Types of sites: towers, rooftops, DAS

Services: 1–13

Other: Photo simulations; all due diligence; project management; construction management; FAA, FCC and SHPO approvals; balloon tests; utility coordination; site audits; lease amendments; fire and highway department permits; and backhaul design

#### Company description

Cellective Solutions provides clients with the fastest, most cost-effective, and permitted telecom sites in the industry. Over the past five years, the company has completed site acquisition services on over 1,000 sites in seven states. Most of those are the difficult sites — the sites that other companies have failed to complete. When you need your network built, improved, or expanded let Cellective Solutions be your solution — your very "selective solution."



#### **ComSites West**

2555 Third St., Suite 200 Sacramento, CA 95818 Charlie Feick charlie@comsiteswest.com (530) 414-4376

www.comsiteswest.com

Areas served: California and Nevada

Types of sites: towers Services: 2–3, 6, 12 Company description

ComSites West develops, owns and operates wireless communications sites in Northern California and Nevada, including tower and rooftop communications facilities. The company also develops towers jointly with landowners and acquires towers through outright purchases and through purchase leaseback programs.



#### Crown Castle

2000 Corporate Drive Canonsburg, PA 15317 (877) 486-9377 www.crowncastle.com

Area served: national

Types of sites: towers, rooftops, DAS

Services: 1-13

#### **Company description**

Crown Castle's full line of site development services and in-market resources means you receive flexible deployment solutions. The company's understanding of local zoning and permitting processes, supported by relationships with municipalities across the country, helps ensure compliance and accurate documentation to move more efficiently through the collocation process.









# Qmags

#### buyers guide

#### **Engineering Associates**

1220 Old Alpharetta Road, Suite 390 Alpharetta, GA 30005 Tom Grigg

tgrigg@engineeringassociates.com (678) 455-7266

www.engineeringassociates.com

Area served: national

Types of sites: towers, rooftops, DAS

Services: 1-13

- 1. Environmental assessments
- 2. Land acquisition
- 3. Lease acquisition
- 4. Right of way procurement
- 5. Site design
- 6. Site management
- 7. Site prequalification
- 8. Site selection
- 9. Site survey
- 10. Title service
- 11. Tower mapping
- 12. Tower rental/collocation
- 13. Zoning/permitting



#### **Excell Communications**

6247 Amber Hills Road Trussville, AL 35173 Scott B. Smith scottsmith@excellcommunications.com (919) 771-1961

www.excellcommunications.com

Areas served: Southeast and Midwest Types of sites: towers, rooftops, DAS

Services: 1–9, 11–13

Other: engineering, construction project management, construction, maintenance, fiber/backhaul services

#### **Company description**

As a unique self-performing infrastructure development firm serving the wireless, backhaul and utility industries in the Southeast and Midwest, Excell has had great success with managing the scale, scope and schedule of the collocation application and amendment process for 4G projects. As a real estate brokerage firm throughout the Southeast, the company's licensed site acquisition agents provide excellence in raw land development and DAS projects.



#### Faulk & Foster Real Estate

1811 Auburn Ave. Monroe, LA 71201 joe.derry@faulkandfoster.com (318) 376-0840

www.faulkandfoster.com

Area served: national

Types of sites: towers, rooftops, DAS

Services: 2–4, 6–14

Other: project management, construction management, program management, sublease management, property management, market analysis and right of way services for fiber deployments

#### ForeSite Services

5809 Feldspar Way Birmingham, AL 35244 Paul Beasley pbeasley@foresitetowers.com (205) 437-3200 www.foresitetowers.com Area served: Southeast Services: 1–10, 12–13



#### KGI

Building Three, Suite 370 805 Las Cimas Parkway Austin, TX 78746 Andy Kampen andy@kgiwireless.com (512) 345-9595 www.kgiwireless.com

Areas served: Arkansas, Oklahoma

and Texas

Types of sites: towers, rooftops

Services: 1-13

#### Company description

KGI offers 15 years of experience working with U.S. wireless carriers. It provides site acquisition and project management services, including A&E services, construction management, environmental services, file audits, land owner negotiations, legal services, leasing services, permitting, RF compliance, site audits, site identification, and zoning

for both new sites and tower collocations. KGI has the human and financial resources to manage projects of any size. The company looks forward to bidding on your next site acquisition project.

#### **Ohio Valley Management**

P.O. Box 637 Owensboro, KY 42302 Larry G. Brown Ibrown@brownsvalley.net (270) 929-7196 www.ovradio.com Area served: Kentucky Type of sites: towers



#### **Pacific Telecom Services**

111 S. Jackson St., Suite 250 Seattle, WA 98104 Annette Hellmich ahellmich@ptswa.com (800) 227-1399 www.ptswa.com

www.ptswa.com
Area served: West

Types of sites: towers, rooftops, DAS

Services: 3, 5–6, 8–9, 11, 13 Company description

PTS is a full-service site development company offering architecture, structural engineering, site acquisition, project management, construction management and more. With offices throughout the West Coast and services throughout the United States, PTS can handle any project from a large-scale wireless market launch to a small architectural design solution.

16 above ground level www.agl-mag.com









#### Phillips Lytle LLP

**Phillips Lytle** 3400 HSBC Center Buffalo, NY 14203 Doug Dimitroff ddimitroff@phillipslytle.com (716) 847-5408

www.phillipslytle.com Area served: national

Types of sites: towers, rooftops, DAS

Services: 1-4, 10, 12-13 Company description

Phillips Lytle's telecommunications attorneys handle a full range of matters including site work, leasing, zoning and land use; tower and other infrastructure sales; construction and financing; federal and state tax; and litigation. The firm represents some of the world's largest telecommunications companies, tower companies, lenders and investors across the United States.



**Powder River Development Services** 

219 S. Wooddale Ave. Eagle, ID 83616 Casey Glenn

casey.glenn@powderriverdev.com (208) 938-8844

www.powderriverdev.com Area served: national

Types of sites: towers, rooftops, DAS

Services: 2-9, 11-13

Company description

Powder River Development Services offers site acquisition, zoning/permitting, and architectural and engineering services to the wireless network deployment industry. It has a nationwide staff of accomplished leasing agents and zoning managers and experience in nearly every part of the United States working on every type of wireless placement.



14432 S.E. Eastgate Way, Suite 260 Bellevue, WA 98007 Nancy Winch nwinch@realcomassoc.com (425) 274-4444, ext. 128 www.realcomassoc.com

Area served: West

Types of sites: towers, rooftops, DAS

Services: 2-4, 6-8, 10, 12-13



Clearfield's Clearview Cassette is your smart answer for fiber management. From the central office and all the way to the home, Clearview is the building block for FieldSmart fiber management and protection. With FieldSmart, deployments are guicker, required inventories are reduced and technical training is virtually eliminated. And with **CraftSmart**, pedestals, vaults and other enclosures are optimized for your complete fiber network. Be smart -- contact Clearfield for your complete fiber management needs including FTTP, business class, cell backhaul, and optical component integration.



Go to www.FiberPuzzle.com/ClearfieldCollege to "Get Smart" at Clearfield College. Our online fiber management training curricullum and white paper series will get you on your way to intelligent deployment practices throughout your fiber network.

Clearfield College White Paper Highlight: Reducing the Cost of DAS and Cell Backhaul Construction Using Pushable Fiber

www.ClearfieldConnection.com

800.932.9815

www.FiberPuzzle.com

June 2012 17









#### buyers guide

#### **SBA Communications**

5900 Broken Sound Parkway NW Boca Raton, FL 33487 information@sbasite.com (800) 487-SITE

www.sbasite.com
Area served: national

Types of sites: towers, rooftops

Services: 1–13

See ad on back cover

- 1. Environmental assessments
- 2. Land acquisition
- 3. Lease acquisition
- 4. Right of way procurement
- 5. Site design
- 6. Site management
- 7. Site prequalification
- 8. Site selection
- 9. Site survey
- 10. Title service
- 11. Tower mapping
- 12. Tower rental/collocation
- 13. Zoning/permitting

#### **SCE**

14102 Sullyfield Circle, Suite 300 Chantilly, VA 20151 Tracy Bender tbender@sceeng.com (410) 409-8063 www.sceeng.com

Area served: national

Types of sites: towers, rooftops, DAS

Services: 1-13

#### **Shared Towers**

1390 Chain Bridge Road, Suite 40 McLean, VA 22101-3904 Kamal Doshi kdoshi@sharedtowers.com (703) 893-0806 www.sharedtowers.com Areas served: east of the Mississippi

River Types of sites: towers

Services: 2–3, 5, 7–9, 13

#### Site ID

103 Carnegie Center, Suite 300 Princeton, NJ 08540 Michael Shine mshine@siteidinc.com (973) 454-0302 www.siteidinc.com

Areas served: Northeast, Mid-Atlantic,

Midwest

Types of sites: towers, rooftop Services: 2–4, 6–9, 12–13

#### **SRP Telecom**

1521 N. Project Drive Tempe, AZ 85251 Greg Carek greg.carek@srpnet.com (602) 236-2856 www.srptelecom.com Area served: Arizona

Types of sites: towers Services: 4–6, 8–9

# SUBcarrier COMmunications

#### **Subcarrier Communications**

139 White Oak Lane
Old Bridge, NJ 08857
John Paleski
subcom1@subcarrier.com
(732) 607-2828
www.subcarrier.com
Area served: national

Types of sites: towers, rooftops

Services: 6, 12

#### Company description

Subcarrier Communications has been providing rooftop and tower site management for more than 25 years, bringing together a team of professionals to offer comprehensive site acquisition, development and long-term management services. The company also provides building and tower owners with planning and design services, lease negotiations, installation, and maintenance of telecommunications sites.

See ad on page 5



#### **Tower Economics**

700 Route 130 North, Suite 204 Cinnaminson, NJ 08077 Len Stevens len@towereconomics.com

(856) 786-7200 www.towereconomics.com

Area served: national

Types of sites: towers, rooftops

Services: 6, 12

#### Company description

Tower Economics was incorporated in 1980, well before the wireless/digital industry existed as it is known today. As wireless devices became ubiquitous, consolidators and a handful of carriers dominated the landscape. Many of the fundamentals have become excessively complicated and time-consuming and are often carelessly handled. Tower Economics guarantees to get it done.

See ad on page 13

#### **Tower Maps**

38659 Bolington Road Lovettsville, VA 20180 David Ward dward@towermaps.com (540) 822-5092 www.towermaps.com Area served: national

Types of sites: towers, rooftops

Service: 11



#### **TowerCo**

5000 Valleystone Drive, Suite 200 Cary, NC 27519 Todd Boyer tboyer@towerco.com (919) 625-5160 www.towerco.com

Area served: national Types of sites: towers

18 above ground level www.agl-mag.com







Services: 3, 6, 12

#### **Company description**

TowerCo is the fifth-largest independent tower company with over 3,200 towers. Its mission is to make collocating on towers as simple as possible. The company keeps it simple in many ways, including its innovative website that provides valuable site details including height, fiber access, zoning jurisdiction and more.

See ad on inside back cover

#### **TowerSource**

3214 Blackwood Place Colorado Springs, CO 80920 David Wendlandt david@towersource.com (484) 453-8126 www.towersource.com

Area served: national
Types of sites: towers, rooftops

Services: 2–3, 6, 11



#### **U.S. Title Solutions**

3 Werner Way Lebanon, NJ 08833 Jim Kudless jkudless@ustitlesolutions.com (908) 849-3017

www.ustitlesolutions.com

Area served: national

Types of sites: towers, rooftops, DAS

Service: 10

#### Company description

U.S. Title Solutions is a nationwide provider of title search, document filing and title insurance services to the telecommunications industry. Online order entry, status and document delivery system provides up-to-date information at any time. Full deed reports, primary title reports, property detail reports and many other types of reports are provided. Nationwide pricing is available.

#### **Utility Service Communications**

535 General Courtney Hodges Blvd. Perry, GA 31069 Debbie Sullivan dsullivan@utilityservice.com (478) 988-5255 www.utilityservice.com

Area served: national

Types of sites: water tanks

#### Wireless Edge

270 North Ave., Suite 809 New Rochelle, NY 10801 John Arthur arthur@wirelessedge.org (914) 712-0000 www.wirelessedge.org Area served: national

Services: 1, 6–7, 12–13

**Wireless Siting Solutions** 


100 Overlook Center, 2nd Floor Princeton, NJ 08540 Kelly Young kelly.young@wirelesssiting.com (267) 907-9029 www.wirelesssiting.com

Area served: national

Types of sites: towers, rooftops, DAS

Services: 3, 6–8, 13

# WE UNDERSTAND EVERY TOWER OWNER FACES UNIQUE RISKS.



#### **BB&T - Atlantic Risk Management**

is a large, independent insurance agency and an expert in protecting tower owners from unexpected risks. We offer complete, competitively priced programs endorsed by PCIA and tailored to suit your specific exposures, including: self-supporting, guyed or monopole towers; support equipment; shelters and fencing; plus general liability, business auto, workers' compensation, umbrella and more.

Find out why we protect more tower owners than any other agency.
Call 410-480-4413 or 410-480-4423, visit www.atlanticrisk.com or email David Saul at dsaul@atlanticrisk.com







©2012 Branch Banking and Trust Company.

Insurance.BBT.com





safety



# **Defending Against a** "Speculative" or "Theoretical" OSHA Citation

The prudent employer will carefully analyze all citations to determine if OSHA can meet its burden of proof, particularly whether there is any exposure to an alleged hazard. Employees working near a fall hazard may require protection.

#### **By Mark A. Lies II**

As the pace of OSHA enforcement activity increases, many employers are receiving citations for alleged violations of OSHA regulations in which the employer cannot understand the basis of the citation because it appears to be founded upon "speculation" regarding whether an employee was actually exposed to a safety or health hazard at the workplace. The following information explains the elements of what is required to prove an OSHA violation and how to respond to a citation that does not appear to be based

**OSHA** has failed to prove exposure in several recent cases that illustrate the analysis that an employer must undertake in defending a citation on the grounds that it is based on "speculation" or "theory."

> upon a reasonable analysis of employee exposure to a potential hazard.

#### OSHA burden of proof

The elements that OSHA must prove to establish a violation, by a preponderance of the evidence, are well established.

1. The applicability of the standard to the hazard (fall, electrocution, confined space, etc.) at issue.

2. The employer's noncompliance with the standard's term.

- 3. Employee access (or exposure) to the hazard or violative condition.
- 4. The employer knew, or with the exercise of reasonable diligence could have known, of the violative conditions.

It is critical that employers focus on the fact that if the agency cannot prove element 3, that the employee's exposure was "reasonably preventable either by operational necessity or otherwise (including employee inadvertence), that employees

> have been, are, or will be in the zone of danger," then the citation cannot be upheld. OSHA has recently had several citations vacated because it could not establish such exposure. It cannot

prove a violation by "speculation" that an employee might be exposed to the hazard under a theoretical scenario.

#### Failure to prove employee exposure

As indicated, OSHA has failed to prove exposure in several recent cases that illustrate the analysis that an employer must undertake in defending a citation on the grounds that it is based on "speculation" or "theory."

Secretary of Labor v. Garden Ridge, OSHRC Docket No. 10-1082 — In this case, the employer was cited for a violation of OSHA general industry machine guarding standard (29 CFR 1910.212(a) (1)) when the employee stood outside of a trash compactor hatch door and pushed trash down the chute with a 10-foot-long piece of 2x4 lumber. The hatch door was approximately 10 feet from the compactor chamber and hydraulic ram. The agency argued that an employee was in the "zone of danger" of the hydraulic ram as the employee pushed the trash with the 10-foot-long 2x4 piece of lumber. To support its case, the compliance officer testified to his hypothetical scenario in which the employee would step up on the compactor chute to push the trash down, and if the employee slipped, he could slide down the chute into the area of the hydraulic ram.

The administrative law judge vacated the citation on the grounds that the compliance officer's scenario of an exposure was "speculative" and did not represent the actual experience of the employees who operated the compactor. She further found that under normal operating conditions, employees were not in the "zone of danger" of the hydraulic ram.

Secretary of Labor v. Nuprecon LP,

www.agl-mag.com

20 above ground level







OSHRC Docket No. 08-1037 — In this case, the agency cited the employer under a construction standard (29 CFR

1926.501(b)(1)) relating to failure to provide fall protection for employees who are required to walk or work in the vicinity of a fall hazard of more than 6 feet on the floor of a building being demolished. The alleged violation was premised, in part, on failure to provide such fall protection for an employee who was inside of and operating a Bobcat front end loader despite the fact that the operator

never got out of the loader and never walked or worked on the floor in proximity to the fall hazard.

OSHA based its case on its belief

that it was reasonably foreseeable that the loader operator would get out of the loader and then be exposed to the walk-



ing and working hazard. The administrative law judge upheld the citation and found exposure, but the Review Commission reversed the finding and said that OSHA had not proved exposure.

In ruling against OSHA, the Review Commission held that OSHA had intro-

duced no evidence that it was "reasonably predictable" that the loader operator would get out of the loader to perform work and be exposed to the fall hazard and that it could not prove such exposure by showing it was "theoretically possible" that any employees had been, are, or will be in the zone of danger.

Secretary of Labor v. Shaw Arena Mox Services, LLC, OSHRC Docket No.

09-1284 — In this case, OSHA cited the employer under a construction industry electrical standard, 29 CFR 1926.404(f)

(continued on page 24)

# Ever Wondered What is Happening in the Tower Industry Between Issues of AGL?

Have you ever wanted your own tower industry news service? Free of Charge? AGL Bulletin provides you with all the important developments in the tower industry from coast to coast, compiled and reported to your email in box twice a month.

- Stay on top of the news
- Find out about new products
- Stay informed on industry meetings
- Sign up for AGL Bulletin!


#### www.agl-mag.com/signup













#### ge

#### safety

(continued from page 21)

(6), for failure to ground an electrical adaptor and the plug of a fuel pump cord at a nuclear fuel conversion facility. The administrative law judge found an exposure to the hazard posed by the adaptor was reasonably predictable because it was available for use and an employee plugging ground-required equipment into it would have been exposed to an electric

shock hazard and upheld the citation.

On appeal, the Review Commission vacated the citation finding that OSHA had failed to prove "exposure" because OSHA had not proved that grounding was required for all equipment that could be plugged into the adaptor. Because OSHA had not proved that it was "reasonably predictable" that equipment that is required to be grounded "might" be con-

nected to the adaptor, it had not proved employee exposure to the hazard.

#### **Employer analytical process**

The foregoing cases clearly illustrate that employers must not accept citations at face value as being factually or legally correct. In these cases, the employers argued that OSHA had failed to prove that any employee had been "exposed" to the hazard. OSHA was unable to establish that such exposure (based on the facts involved in the inspection) was "reasonably predictable." Further, the citations were vacated because they were based upon the compliance officer's "speculation" that the exposure was "theoretically possible." This simply is not sufficient evidence to establish the citation.

#### Collateral risk of citations

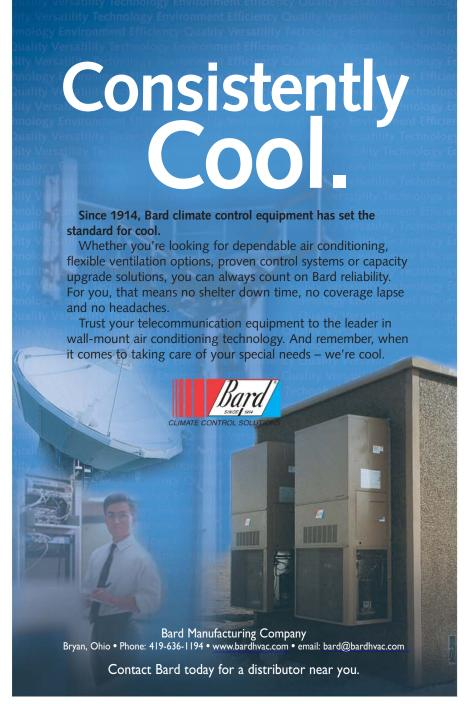
Employers should carefully analyze and contest citations in which there is no reasonable proof of employee exposure. If not, employers expose themselves to collateral risks of the unsupported citations they accept, including:

- Repeat citations for substantially similar violations within the five years after the citation becomes final with penalties up to \$70,000 per citation
- Willful citations, with penalties up to \$70,000 per citation, if OSHA considers the initial and subsequent violations to be evidence of willful noncompliance
- Enhanced future monetary penalties based on citation history
- Negative impact on future job opportunities based upon a history of OSHA violations and perception that the employer is noncompliant with the law and is therefore a liability risk as a service provider


#### Conclusion

The prudent employer will carefully analyze all citations to determine if OSHA can meet its burden of proof, particularly whether there is any exposure to an alleged hazard.

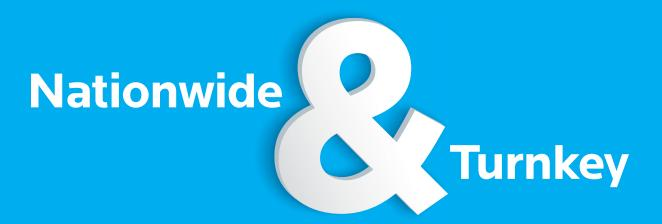
Mark A. Lies II is a partner in the Seyfarth Shaw law firm Chicago office. His email address is *mlies@seyfarth.com*.



24 above ground level www.agl-mag.com







#### Scalable delivery, top-ranked performance.

Wireless carriers nationwide turn to Black & Veatch for site acquisition, architecture & engineering, program management and construction. We are the #1 ranked engineering company for telecommunications in the U.S. (Engineering News-Record 2010, 2011 and 2012).

We're building a world of difference. Together.





Consulting • Engineering • Construction • Operation | www.bv.com









safety

# Court Lowers "Burden" of **Proof for OSHA Citations**

The use of an effective safety program, always important, plays an increasingly important role with employers' legal defenses to citations since an appeals court affirmed the Occupational Safety and Health Review Commission's decision in the Compass Environmental case.

#### By Mark A. Lies II and Meagan Newman



Shortly before the New Year, the U.S. Court of Appeals for the 10th Circuit rendered an opinion that not only altered the agency's burden of proof for OSHA citations but effectively reduced that burden to little more than a semantic impediment. In Compass Environmental, Inc. v. Occupational Safety and Health Commission; Department of Labor, No. 10-9541 (Dec.

19, 2011), the court declared that neither OSHA nor the secretary of labor needs to establish the elements of the long-established four-part Atlantic Battery test to prove a violation but instead must only prove that a "reasonably prudent employer" would have anticipated the hazard at issue and would have done more to prevent it. Further, the court found this burden met where the secretary had simply asserted that the employer at issue failed to act as a reasonably prudent employer without offering any evidence regarding whether a reasonably prudent employer in the same industry would have even recognized the hazard and, if so, what protective measures, if any, would have been taken. In effect, the employer's liability is viewed in a vacuum with

26 above ground level www.agl-mag.com







no reference to some recognized norms of safety in the employer's industry. According to the court, the secretary only needs to allege and prove that the specific employer's actions were "imprudent" and the violation will stand. This decision not only represents a dramatic change with respect to the proof necessary to sustain an OSHA violation, it also challenges traditional notions of due process and fairness in giving an employer notice of what conduct is permissible or prohibited so that it can act accordingly to be compliant.

#### The Atlantic Battery test

In Secretary v. Atlantic Battery Co., 16 BNA OSHC 2131, 2138 (1994), and several other cases that followed,

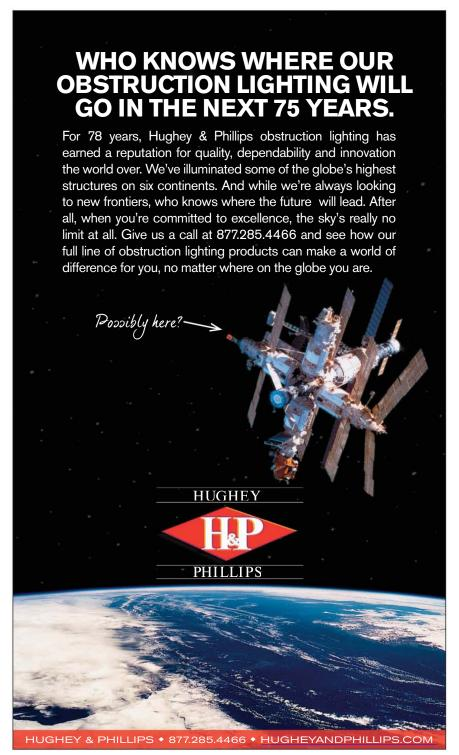
The job safety
analysis for the
excavation stated
that the operator and
trench hand were to
maintain a 20-foot
clearance between the
excavator and overhead
power lines.

the Occupational Safety and Health Review Commission set forth a fourpart test for establishing violations of OSHA standards. Under this test, to establish a violation of an occupational safety or health standard, the secretary must prove "(a) the applicability of the cited standard, (b) the employer's noncompliance with the standard's terms, (c) employee access to the violative conditions, and (d) the employer's actual or constructive knowledge of the violation (i.e., the employer either knew, or with the exercise of reasonable diligence could have known, of the violative conditions)." Id.

In Compass Environmental, rather than applying the Atlantic Battery test, the Review Commission applied a training-specific test and focused on

the issue of whether a "reasonably prudent employer" would have anticipated the exposure at issue and provided the exposed employee with training on this hazard. The 10th Circuit affirmed the commission's decision, stating that the *Atlantic Battery* test was inapt and that the secretary need only establish that

a reasonably prudent employer would have taken more action. Although this is not the first time the commission has applied this reasonably prudent employer test for a training violation, it appears that it is the first time a reviewing federal court of appeals has sanctioned its application in the absence of proof









#### safety

that the *Atlantic Battery* test factors have been established. See *Capform, Inc.*, 19 BNA OSHC 1364 (No. 99-0322, 2001); *Baker Tank Co.*, 17 BNA OSHC 1177 (No. 90-1786, 1995).

Although the 10th Circuit's decision is significant for this change in the burden of proof, it is also significant in that the court found that the secretary met her burden without actually introducing *any* evidence of what a reasonably prudent employer in the employer's industry would have done in the same

or similar circumstances as those encountered by Compass Environmental.

#### Bad facts make bad law

In 2006, Compass Environmental began construction on an underground slurry wall at a surface mine in Colorado. A two-person excavator crew, consisting of the excavator operator and a trench hand, were tasked with digging a trench for the slurry wall. The trench hand was required to walk alongside the excavator and periodi-

cally grease the excavator with a grease line, a rubber and metal hose with a dispensing nozzle, that was attached to the excavator. He also checked the trench depth and watched for problems that the operator could not see.

During the first week of the project, the company conducted a hazard assessment, prepared a job safety analysis and provided training to employees regarding possible hazards. The trench hand was a new employee who had only joined the team a week into the project. The job safety analysis for the excavation stated that the operator and trench hand were to maintain a 20-foot clearance between the excavator and overhead power lines. Because the trench hand joined the project after the initial training, he was given individual training, however, the record did not show that he received any instructions regarding the overhead power line. On March 18, 2006 the excavator operator — who had clearly been trained to maintain a safe distance from the power lines — moved the excavator close enough to the power line for an electric current to pass from the line through to the trench hand standing by, resulting in the trench hand's death.

OSHA investigated the incident and issued a two-item "Serious" citation for failing to adequately train the *operator* and *trench hand* and for failing to maintain proper clearance of the power line. Although the citations were first vacated as to both the operator and trench hand after a hearing before an administrative law judge, OSHA only appealed the vacation of the citation that related to the training of the trench hand. The Review Commission reversed the judge's decision as to the trench hand's training and affirmed that citation.

Although there is no doubt that the events of that 2006 day were tragic, there is also no doubt that the employer conducted a hazard assessment, identified the possible hazard posed by overhead power lines and trained employees with respect to this hazard. Even though the trench hand may not have received this training, the excavator operator whose actions led directly to this accident did receive that training (OSHA did not appeal the vacation of the training





28 above ground level www.agl-mag.com







citation as to the operator). Although the operator was fully trained and he caused the excavator to contact the electrical line, OSHA maintained there was still a training violation as to the trench hand, who was never expected to perform work in proximity to the elevated electrical line because he worked at ground level. It is on this point that the court's abandonment of the *Atlantic Battery* test and application of the "reasonably prudent employer" test leads to fundamental unfairness. Because the secretary was not put to her burden to show that the cited training standard applied to the trench hand, as he did not operate the excavator, or that he had "access" to the hazard as would have been required under Atlantic Battery (because he worked at ground level and did not control the excavator), the employer's ability to defend itself was materially impaired. Moreover, even though the secretary conceded that she had the burden of at least showing that a "reasonably prudent employer in the industry" would have anticipated the sort of electrical hazard that the trench hand encountered in this case and provided the trench hand with more training, the secretary failed to introduce any evidence to satisfy this burden with any evidence from any witnesses. To the contrary, the proof offered in this case indisputably showed that the excavator operator defied his training and years of experience. Although it may be a natural instinct to hold someone responsible when there is a fatality, the mere occurrence of a fatality does not establish a violation because it is critical to evaluate the employer's conduct up to the time of the accident, using established and recognized legal criteria, to determine if there was any violation. In affirming the Review Commission's decision in Compass Environmental, the court has negatively impacted employers' legal defenses to citations.


#### Recommendations

Employers can protect themselves by establishing an effective safety program that:

- Requires that a thorough hazard assessment for each worksite is performed
- Includes programs and procedures addressing the possible hazards of the workplace and ensures that training is provided to all employees who may encounter those hazards
- Communicates the importance of safety to employees and supervisors both in writing and in action
- Ensures that employees and supervisors are properly trained (including addressing potential language barriers or literacy issues involving employees), have the necessary equipment and use it properly
- Incorporates regular site inspections and work observations and corrects noted deficiencies in a timely manner
- Alters training and personal protective equipment requirements wherever site inspections and assessments identify new possible hazards
- Contains an effective and progressive disciplinary system that is routinely and consistently followed
- Documents these elements

Mark A. Lies II is a partner in the Seyfarth Shaw law firm Chicago office. His email address is *mlies@seyfarth.com*. Meagan Newman is a senior associate with the firm. Her email address is *mnewman@seyfarth.com*.

# **IF YOU CAN'T SEE OUR WORK** WE'RE DOING OUR JOB.



#### TIME IS MONEY. STEALTH® CONCEALMENT SAVES YOU BOTH.

When trying to acquire a new site, you face loads of obstacles. Getting from idea to municipal approval is tough. We know how to make it easier, and faster.

#### THINK STEALTH® FIRST.

For more than 20 years, STEALTH has been concealing wireless applications all over the country. We invented the industry, and we know how to help you sell your location. Call us today to learn more about your concealment options.



800.755.0689 | 6549 FAIN BOULEVARD | N. CHARLESTON | SC www.stealthsite.com



< Scan to download our free Zoning Guide.







#### distributed antenna systems

# **Reducing Mobile Network Costs with DAS Deployments**

Distributed antenna systems can support a leaner, more agile business model for service providers rolling out 4G networks. They improve spectrum management and offer more flexibility for future upgrades.

#### **By Tony Lefebyre**

As wireless service providers expand their networks for LTE and other services, keeping costs in line may seem impossible. Let's look at how distributed antenna system (DAS) networks deliver LTE services, and why DAS deployments can save

mobile operators deployment and operating costs.

#### LTE delivery challenges

In rolling out LTE services, service providers are challenged to deliver much more capacity per user. Mobile data

> capacity has been doubling every year, and a recent study by Cisco projects that mobile data capacity will increase 18-fold by 2016. To keep up, service providers must deploy more base stations, bring signals closer to users and reduce the population density within a given cell. This cannot be accomplished by macrocell towers alone. LTE deployments require a new network architecture known as small-cell architecture, which is deployed using either small base stations such as picocells or femtocells, or by extending base station capacity with DAS.

> To deliver the performance new applications demand, a 4G infrastruccoverage and capacity.

> Coverage — Frequencies as high as 1900 MHz and higher that are used for 4G cellular service are not as ef

fective at penetrating buildings from the outdoor macro or microcell networks. Fully penetrating a building with an 850-MHz or 900-MHz signal is relatively easy, but it is much harder to drive a signal farther than a few feet inside a building when the signal transmits at 1.9 GHz or higher frequencies. Although signals at frequencies below 1900 MHz offer value in signal penetration, they present the network operator with the challenge of controlling the signal propagation to keep intercell interference in check. Often, the propagation

**Although signals** at frequencies below 1900 MHz offer value in signal penetration, they present the network operator with the challenge of controlling the signal propagation to keep intercell interference in check.

benefits of the lower frequencies cannot be realized because shaping coverage and managing coverage between the smaller cells to deliver more capacity is of paramount importance.

ture must address both

30 above ground level

such as this one.

Photo 1. A pole-mounted DAS antenna is connected via a fiber network to the host, which distributes signals from the

base transmitter station to multiple remote antenna locations

www.agl-mag.com







Capacity — Industry experience with the iPhone and other mobile application platforms shows that data usage can increase tenfold or more as users adopt these devices, placing a real strain on the network. We've all experienced looking at our device, noting we have signal strength but being unable to upload or download content. With a promise of 10 or more times as much throughput as 3G (10 megabits to 14 megabits versus 800 kilobits to 1,000 kilobits), 4G services increase the capacity squeeze. Small-cell solutions can increase capacity by delivering it over a smaller area to fewer users. Because the capacity is divided among fewer users, the capacity per user increases.

#### LTE delivery alternatives

There are two small-cell solutions for delivering LTE.

 Small base stations (microcells, picocells and femtocells) provide coverage and capacity for a specific

- frequency to a specific area.
- DAS precisely extends multiple base stations' signals to targeted areas through dozens or hundreds of antenna points.

One big difference between picocells/microcells and DAS is that picocells/microcells deliver a specific service, so they must be supplemented or replaced as new services come online. In addition, small base stations tie coverage to capacity: Each cell must have its own backhaul to


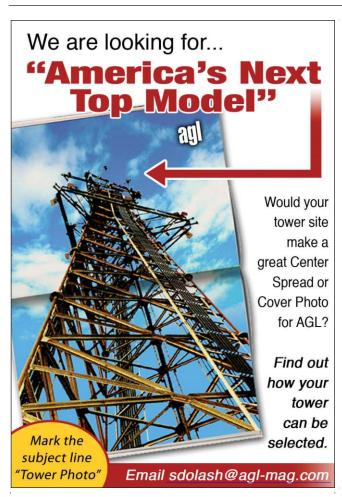


Photo 2. This is an example of a centralized base transmitter station hotel where one service provider or multiple service providers place all of the radios feeding the distributed antenna system.















RF Connect is the official DAS sponsor for AGL conferences



**Sponsors and supporters ...** 















# Your low-cost, local alternative to national conventions

AGL conferences feature AGL magazine authors and other local and national experts with information that will help you shape your business for the future.

The single-day conference schedule takes less time away from work, and the low cost lets you bring more managers and employees.

You have your choice of regional conferences in seven strategic locations that allow easy access for you and other industry professionals in the immediate area as well as the surrounding states.

Registration is only \$95 per person. To help you make the most of your time at the conference, a free continental breakfast and lunch are included.

#### Register at www.agl-mag.com/events

West – Las Vegas February 24 Las Vegas Convention Center

Northeast – Philadelphia March 9 Philadelphia Airport Marriott

> East – Bethesda, MD April 13 Bethesda Marriott

> > Central – Overland Park, KS June 22 Overland Park Marriott

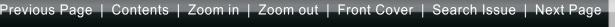
Northwest – Seattle August 22 Seattle Airport Marriott

Midwest – Detroit
September 21
Detroit Marriott Southfield

Southwest – Dallas November 9 Dallas Marriott City Center

To learn how sponsoring and exhibiting at AGL Regional Conferences can benefit your company, contact Traci Gregory at (949) 493-2320 or email her at tgregory@agl-mag.com.







#### distributed antenna systems

the network, and when more coverage is needed, another cell must be deployed. DAS, on the other hand, separates coverage from capacity because it distributes the capacity of a base station or multiple base stations throughout its antennas. The base station is backhauled at a central location, and the DAS is just a series of signal amplifiers and antennas. The DAS can be expanded as needed to cover additional areas.

A DAS is an efficient means to distribute wireless services from a common RF source, whereas the base transmitter station (BTS) signals are connected to a host. The host distributes the BTS' signal to multiple remote antenna locations mounted on poles and links them via a fiber network (see Photo 1).

An outdoor DAS can be connected to a centralized BTS hotel where the service provider or providers place all of the radios feeding the DAS (see Photo 2). An all-digital DAS can carry signals over fiber; thus, the DAS can extend miles from the BTS hotel to reach a given area. Pairing a DAS with the base stations optimizes the reach, performance and efficiency of the network. Although choosing DAS network architecture still necessitates the use of base stations, base station resource needs may be kept to a minimum because the network operator is free to direct capacity when and where needed, creating a more efficient and easy-to-manage network.

Additionally, a DAS can deliver either single-input, single-output (SISO) communications or multiple-input, multiple-output (MIMO) communications solutions. It is easy to upgrade a SISO DAS to MIMO using an integrated, dual-band amplifier. On the other hand, upgrading a picocell/femtocell setup would require adding another set of radios with associated backhaul.

#### **How DAS reduces network costs**

Because of these fundamental management differences between distributed small base stations and DAS, the cost to deploy and maintain each type of system is quite different. Compared with distributed small base stations, DAS architec-

ture reduces costs in several ways.

One solution, multiple services. Because a DAS is frequency-agnostic, it can deliver multiple mobile services.
 Some DAS products can support as

#### A DAS can reduce network build-out costs by 50 to 67 percent, depending on the number of frequency bands to be supported.

many as eight frequencies or technologies. With distributed radios, on the other hand, the service provider would have to deploy individual radios for each service to be supported.

- One backhaul versus individualized backhaul. Each distributed radio must have its own backhaul, which multiplies costs for the network operator. DAS networks, on the other hand, are backhauled once, at the base station or BTS hotel supplying the signal.
- Built-in MIMO support. To support MIMO with distributed radios, a service provider would have to deploy an additional set of distributed radios. A DAS supports MIMO with dual-band antennas.
- Lower maintenance costs. Because a DAS is fed from a centralized base station or BTS hotel (and because the DAS itself is relatively trouble free), the DAS is easier and less costly to maintain than a distributed network of radios. The primary point of maintenance the base station is centrally located in one spot, so it saves multiple truck rolls to individual small base stations scattered throughout the network.
- DAS can share fiber assets. FTTx
  deployments have multiplied and
  in many cases, the DAS can share
  existing fiber assets in the ground
  that were deployed by telcos or
  CATV companies. The DAS owner
  thus saves the cost of fiber build-

outs by piggybacking on existing fiber in the ground. Distributed radio systems can also benefit from sharing in-ground fiber.

A TE Connectivity study showed that a DAS can reduce network build-out costs by 50 to 67 percent, depending on the number of frequency bands to be supported. For example, it costs roughly \$1.5 million to build out three traditional cell sites that support four bands; a DAS delivering the same services over the same area would cost about \$500,000. In addition, given that DAS radio heads are independent of base transmitter stations, baseband units, protocol or carriers and use a multiband, upgradeable architecture, certain future upgrade expenses are minimized. Instead of network operators facing the prospect of forklift upgrades to the thousands of deployed small cells, using DAS can reduce site development expenses 47 to 58 percent as operators

Compared with distributed small base stations, DAS architecture reduces costs in several ways.

make certain changes such as spectrum refarming, adding new protocols or adding new spectral assets.

Distributed antenna systems can support a leaner, more agile business model for service providers rolling out 4G networks. With the ability to carry multiple frequencies and to simulcast signals to dozens or hundreds of antenna points, a DAS not only costs less, but also improves spectrum management and offers more flexibility for future upgrades.

Tony Lefebvre is director of product management for outdoor wireless products for the wireless business unit at TE Connectivity, Berwyn, Penn. During 17 years with Tyco Electronics (TE), he also has been a program manager for DAS products and a senior manager for IP Cable products. His email address is Tony.Lefebvre@te.com.





#### distributed ante<u>nna systems and backhaul</u>

# **Pushable Fiber: Applications and Savings** in DAS and Cellular Backhaul

Although the need for fiber is clearly demonstrated at cell sites and distributed antenna system (DAS) antennas, the cost-effective means to deliver that technology is less understood. Combining pushable fiber with microduct solutions offers impressive advantages. By Cheri Beranek

With 80 percent of the cost of a telecommunications build spent on labor, it is critical to conduct a thorough analysis of how to control labor costs. Deployment requirements include a staff of planners, engineers, field crews and construction workers who

are knowledgeable about the type of services to be offered and how they are to be delivered. Little attention has been paid to the underlying foundation of these networks — protecting and managing the physical layer. The physical fiber network must be pro-

> tected as light passes from one point to the next, ensuring no degradation of performance occurs. It is crucial, then, that adequate fiber management practices are followed anyplace where a fiber is terminated, fitted with connectors or spliced.

With the increased use of bandwidth, carriers find it necessary to reinforce their networks to just keep up with the demand. If you haven't noticed how this has happened,

look to your kids. People are using their cell phones more and letting the laptop and the desktop computers sit idle. This increase in use has pushed an already strained network to the limit. Add to this the lack of available space in both buildings and downtown areas and you have a recipe for major network failures.

To offset the risk of network failures, carriers are looking for creative ways to maximize existing space and reinforce their fiber with new and innovative technologies.

An emerging technology is pushable fiber coupled with a microduct solution. Not to be confused with air-blown fiber, pushable fiber is a practical solution that not only allows cost-effective deployment of fiber in cellular backhaul and DAS networks (see Photo 1), but also provides ongoing returns by reducing the costs of maintenance and restoration.

Installing a distributed antenna system (DAS) network calls for managing pedestrian and road traffic.

DAS is an exciting technology because it allows for greater use and bandwidth transfer in heavily populated metro areas. The challenge in a DAS environment involves how

Photo 1. Remote radio heads for distributed antenna systems, such as this node shown on a light pole, often are fed by fiber-optic cable to bring wireless carrier signals to and from the node.

34 above ground level

www.agl-mag.com











Photo 2. Microtrenching is less time-consuming and invasive, and it allows traffic to pass over the trench line without concern for causing damage. The trench width is usually 1 inch or less, and because less material is removed, it can be easily restored.

to extend fiber to the antenna sites because they are commonly situated in or on structures that are encased in concrete. The most common method is to micro-trench (slot-cut) a microduct from an existing manhole run where there is plenty of fiber and extend a fiber from the manhole splice to the DAS equipment on streetlight poles. The challenge is to find the time and space to perform such an installation. Take a project in downtown Chicago as an example of how to overcome these challenges.

Traditional trenching is an expensive, labor-intensive process. It has become such a sore spot in the deployment of cable that even Wiki-How has gotten into the act, providing a 14-step process on how to plan your excavation (<a href="https://www.wikihow.com/Image:Ditch21\_332.jpg">www.wikihow.com/Image:Ditch21\_332.jpg</a>). Challenges associated with soil types have been well documented along with the laborious steps associated with the use of a support structure to prevent cave-in, dewatering or benching the excavation.



Photo 3. A restored trench appears just to the right of the white line.

Microtrenching is a far superior alternative and is the ideal option because it is less time-consuming and invasive, and it allows traffic to pass over the trench line without concern for causing damage. The trench width is usually 1 inch or less, and because less material is removed, it can be easily restored (see Photo 2).

The need for pushable fiber and microduct is obvious because there simply is no room for a larger, more typical outside plant solution. The traditional method of digging a 1-footwide trench, placing 2-inch to 4-inch diameter conduit into it, backfilling with concrete and then repaving is long gone. This older method typically costs upward of 60 percent more to accomplish, and it also affects local traffic. Imagine closing a lane of traffic in downtown Chicago for a week. With the pushable fiber method, a slot is cut, usually at night, and then two microducts are placed in the slot. One of these microducts typically has the ability to be located. It is critical to be











able to locate the microduct because when the microtrench has been fully restored, it is virtually impossible to see where the trench is. After a season of resurfacing, it will become invisible. In Photo 3, the restored trench appears just to the right of the white line.

After the microduct is placed in the trench, a small hole is bored into the manhole where the fiber ring is located. The microduct is placed into the splice case just as a traditional cable would be (see Photo 4), and then the fiber is simply pushed through the microduct and spliced as a normal cable.

The two most attractive qualities of pushable fiber are that it allows for installation from either end, enabling the installation crew to work with the

Photo 4. After the microduct is placed in the trench, a small hole is bored into the manhole where the fiber ring is located. The microduct is placed into the splice case just as a traditional cable would be, and then the fiber is simply pushed through the microduct and spliced as a normal cable.

# We thank our members and supporters for making our CTIA reception at Pier 424 in New Orleans a success!

We look forward to seeing you again next year!

LEADERSHIP FORUM Keeping Women Connected

36 above ground level www.agl-mag.com







least amount of disruption, and its size. A 3-millimeter pushable fiber can house as many as 12 fibers, and a 4-millimeter pushable fiber can house as many as 24 fibers and still fit into a 10-millimeter microduct. Additionally, placing two ducts in a small, 1-inch footprint allows for project completion in a normal overnight shift, reducing the effect on local traffic.

#### Cellular backhaul

When fiber reinforcement in an existing duct structure such as a roof-top site is necessary, the requirements change somewhat, but there are some common threads. The lack of space and the costs associated with constructing new pathways through the riser space in buildings are just as prohibitive as digging up city streets.

Pushable fiber addresses the lack of space and the costs in the same manner as with DAS by installing microducts inside the existing structures to provide a distinctive pathway. Using the pushable fiber allows simply pushing the fiber from the top down. An advantage of installing fiber in buildings is gravity. Given the small size of the pushable fiber, it can easily be carried to the top floor. Gravity will then help with the installation.

An installation in Racine, Wis., provides an example. The cell site was on top of a 10-story building with a 1-inch conduit running down from the rooftop to an equipment room in the basement. The connection point for the local telco was an additional 450 feet away in a manhole.

#### Eight hours to install

This installation had been on hold for three years because of routing problems and the costs associated with core-drilling 10 floors and installing a new conduit. Using the pushable fiber alternative, both the microduct and fiber were placed in only eight hours.

A previously installed 1.25-inch diameter 1 innerduct extended from the building to the manhole, so that path already was established. The challenge was that the 1-inch conduit already had four Cat5 cables

and a 25-pair telco cable in it. Additionally, there were a total of 22 90-degree sweeps in the route. First, two 10-millimeter microducts from the rooftop hut to the equipment room were installed, followed by coupling on two microducts that were pushed through the 1.25-inch innerduct to the manhole. After the microducts were installed, the fiber was pulled from the rooftop to the equipment room in

one pull through 22 90-degree bends. After that, it was a simple pull to the manhole (see Photos 5, 6 and 7).

Reducing the labor cost of installing fiber from the access point to the tower or DAS antenna, while improving the long-term reliability of that fiber, is the promise of an optical fiber protection system deploying pushable fiber. In fact, by eliminating splicing, pushable fiber within a ruggedized



# THE PREMIER SOURCE FOR REGULATORY COMPLIANCE

The Waterford Consultants team guides you and your projects from start to signal. Our online project management system provides greater accuracy, faster turnaround time and access to projects and reports anywhere at anytime. Stay on top of projects with automatic e-mail status updates and retrieve all project documents and studies from our online archive at your convenience.

#### AM Screening & Detuning

- · Fast and efficient evaluation
- · Free bulk screening

#### **EME/MPE Analysis**

Expert rooftop analysis and documentation

#### Intermodulation Studies

 Evaluate potential interference before a problem arises

#### **NIER Studies**

• Theoretical MPE analysis

#### FAA Filing & Certification

- 2C/1A
- 854R

#### **Tower & Site Mapping**

- Structural & appurtenance measurement & documentation
- Nationwide mobilization capability
- · Structural analysis available

www.waterfordconsultants.com sales@waterfordconsultants.com 703.596.1022







# Qmags

#### distributed antenna systems and backhaul




Photo 5. Two 10-millimeter microducts from the rooftop hut to the equipment room were installed, followed by coupling on two microducts that were pushed through the 1.25-inch innerduct to the manhole.



Photo 6. After the microducts were installed from the rooftop to the equipment room, fiber was pulled from the rooftop to the equipment room in one pull through 22 90-degree bends.

microduct can eliminate hundreds of dollars in labor costs at every connected fiber. In its simplest form, ruggedized microduct is either aerially or direct buried and the pushable fiber is either pushed by hand or machine to its desired end-point — up to 1,500 feet. The pathway can transition from

outside plant (aerial or buried) to an inside plant environment with a simple airtight and watertight coupler that requires minimal tools to install, allowing for a single and continuous pathway. Pushable fiber is available in bulk form, or terminated with a unique, pushable connector as a single drop or multiple-fiber assembly.

To seamlessly integrate with the ruggedized microduct, new market solutions are being introduced that allow the fiber to be pushed directly into a fiber management device such as the Clearview cassette. This provides the ultimate in fiber protection and enables the field technician to splice inside a protected environment. Taking that protection a step further, ruggedized microduct and the associated pushable fiber can be installed directly to specially designed pedestals and vaults further protecting the laid fiber.

#### Why pushable fiber?

Although the need for fiber is clearly demonstrated at cell sites and DAS antennas, the cost-effective means to deliver that technology is less understood. In Chicago and Wisconsin, pushable fiber and microduct solutions, when combined, not only saved money for the carrier, they reduced the negative effects on the people who are being better served by the installation.



Photo 7. After fiber had been pulled from the rooftop to the equipment room, it was a simple pull to the manhole.

Cheri Beranek is president and CEO of Clearfield, which designs and manufactures the FieldSmart fiber management platform. Visit Clearfield at www.clearfieldconnection.com.

38 above ground level www.agl-mag.com











# NATE has something for EVERYONE in the tower industry.

**NATE STAR Initiative** Safety & Education Access to key players in the tower industry

**Annual Conference** & Exposition

NATE membership list

**Standards** 

**Training** 

Networking

Legal counsel

Tower Times magazine

Strong voice in Washington, D.C.

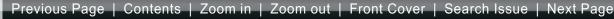
**Opportunities to feature** your products/services



www.natehome.com









#### product showcase — shelters and enclosures



## Lightweight Telecom Shelters

Lightweight, seamless shelters from Dupont Building offer telecom site equipment protection, including UL752 Level 4 protection as an option. Their light weight makes the shelters less expensive to transport to remote sites, maximizing tower site options. Dupont shelters come in a variety of finishes and colors to meet all zoning requirements. www.dupontbuilding.com



#### **Concrete Shelters**

Custom-designed and custom-built steelreinforced precast concrete buildings from **Reliant Shelters** are suited for use as ground-mounted telecommunication and equipment shelters. Because the floor structure is concrete, the shelters can be placed directly on the ground without concern for deterioration resulting from damp conditions. The six-sided concrete structure is also inherently secure, bullet-resistant and highly resistant to vandalism.

www.reliantshelters.com

#### **Satellite Uplink Collocation Facility**

**Oldcastle Precast** has completed a satellite uplink collocation facility located in North Platte, Neb. The project was a turnkey design-build facility constructed for Pinpoint Communications, which performed the land acquisition for this facility while Oldcastle Precast concurrently designed, engineered and manufactured one of its Maxi-Mod 3056 modular precast buildings for the satellite uplink facility.

www.oldcastleprecast.com





#### **Climate Control**

The Full Flow Economizer heating/cooling unit from **Bard Manufacturing** allows telecom companies the potential to save 60 percent on the energy costs of climate control and to achieve return on investment in the first year, depending on climate and utility rates. The MC4000 lead/lag controller with optional communication board allows remote monitoring over the Internet. The Economizer extends telecom equipment life and can be retrofitted to existing shelters.

www.bardhvac.com

40 above ground level



#### DC Air Conditioners

A full line of direct current air conditioners for the telecom shelter and enclosure environment is available

#### from Sun Power Technologies.

Systems are available in 24-volt DC and 48-volt DC configurations that deliver 1,500 BTU to 22,000 BTU per hour of cooling capacity.

www.sunpowertech.com

www.agl-mag.com





#### Micro Radio Site

Pepro has launched a redesigned micro radio site that provides mobile protection for communications equipment for remote, temporary and environmentally sensitive applications. The new design includes an upgraded cabinet to make the unit lighter and

more streamlined, a redesigned base to simplify the installation process for the anchoring system and more rugged axles and wheels to make the unit more roadworthy on secondary roads.

www.peprollc.com



#### All-aluminum Buildings

All-aluminum buildings from FWT offer several performance benefits including corrosion resistance and light weight, which lowers transportation and offloading costs. They provide a positive RF barrier to incoming and outgoing radio frequencies to ensure dependable performance

of RF-sensitive communications equipment. FWT shelters also feature bullet resistance, noncombustible construction and various exterior surfaces to provide a custom solution to specialized building needs.

www.fwtllc.com



Concrete equipment shelters from Fibrebond offer a number of benefits that translate to cost savings. Equipment can be reconfigured without adding additional cabinets. Also, networks can be upgraded without installing foundations or changing site footprints. Equipment is protected from temperature fluc-



tuation, severe weather, vandalism and theft. As an alternative to two-room generator buildings, Fibrebond offers a patio design to clients at a cost savings since buildings do not require additional installation of ventilation systems and other equipment. www.fibrebond.com



#### **Ethernet Backhaul Enclosure**

The Cube-RL2003 Ethernet backhaul service enclosure is part of the line of Cube environmental enclosure solutions from Charles Industries. The RL2003 can be mounted on the shelter wall, on an H-frame or on a pole to provide protection of Ethernet equipment and other electronics for wireless backhaul applications at cell sites and other remote outdoor applications. Separate 14RU equipment and 5RU customer chambers restrict access to authorized technicians and provide a clearly defined demarcation point. The RL2003 is designed to provide complete user functionality and service in a small footprint, for the compact electronics used in Ethernet backhaul. The NEMA 4X-rated solution comes with various thermal management options (heat exchangers, air conditioner) as well as an optional 1RU (19-inch) slide-out tray for storing equipment that is not rackmountable.

www.charlesindustries.com



#### **Prefabricated Shelters**

Prefabricated shelters designed and manufactured by Precision Quincy offer those in the telecommunications field different structural, aesthetic and service options when specifying an equipment shelter. Models range from lightweight, steel-framed buildings with lower transportation and installation costs up to heavyweight, ballistics-resistant concrete designs. Designed to handle diverse, inclement working environments, Precision Quincy shelters provide long-term equipment protection. www.precisionquincy.com

June 2012 41









#### advertisers index

<i>AGL</i> America's Top Model	31
AGL Bulletin	
AGL Regional Conferences	32
AT&T	9
Bard Manufacturing	24
BB&T- Atlantic Risk Management	
Black & Veatch	25
Charles Industries	
Clearfield	17
Corning Industries	11
Hughey & Phillips	27
ITL	21
National Association of Tower Erectors	39
Nello	

Raycap	
Reliant Shelters	42
SBA Communications	back cover
Slatercom	42
Specialty Tower Lighting	31
Stealth Concealment Solutions	29
Subcarrier Communications	5
Telewave	
Thermo Bond	42
Tower Economics	13
TowerCo	
Waterford Consultants	37
Wireless Towers	42
Women's Wireless Leadership Forum	
•	

#### professional directory



#### TEXAS TOWER SITES

- Willis FM1097E- 263 ft. (4 leg tower)
- LaMarque IH45–150 ft. (guyed tower)
- Houston Hobby Airport– 55 ft. (monopole
- Texas City SH3–60 ft. (Fiber on Site) (monopole)
- Raywood HY 90–45 ft. (Tower is Expandable)
- Porter US59–35 ft. (Tower is Expandable)
- Houston SE Area–35 ft. 3 sites (Towers Expandable)

www.Wireless-Towers.com 713-522-7000









- *AGL Bulletin* provides important developments in the tower industry.
- *AGL Bulletin* is compiled and reported by the *AGL* staff.
- *AGL Bulletin* is sent to your email in box twice a month.
- *AGL Bulletin* is FREE!

www.agl-mag.com/signup



42 above ground level www.agl-mag.com



Qmags





YOU'RE NOT LOOKING
FOR A TOWER.
YOU'RE LOOKING FOR
THE RIGHT TOWER.

**BULL'S EY É.** Available RADs. Zoning information. Distance to fiber. Surrounding geography. There's a lot to learn about a tower before you can decide if it's right, and TowerCo has the tools and data to help you target the perfect site. Not to mention the knowhow to get you on air easily and quickly. It's simplicity unleashed.

TowerCo<sup>®</sup>

how to get you on air easily and quickly. It's simplicity unleashed. **simplicity. found. VISIT TOWERCO.COM/AGL** 





Previous Page | Contents | Zoom in | Zoom out | Front Cover | Search Issue | Next Page



## IN OUR BUSINESS, IT IS ALL ABOUT THE SIGNAL.

Our clients depend on SBA to provide the wireless infrastructure that allows them to transmit the signal to their customers. As their first choice provider of wireless infrastructure solutions, we are continuously setting the standard for customer satisfaction by "Building Better Wireless."

:: TOWER OWNERSHIP :: SITE MANAGEMENT :: CONSTRUCTION

:: LEASING :: SITE DEVELOPMENT :: TECHNICAL SERVICES





#### FIND YOUR SIGNAL TODAY

with our app SBA Sites® for the iPhone®, iPad®, Windows® 7 and Android®.

800.487.SITE | sbasite.com

© 2012 SBA Communications Corporation. All Rights Reserved. The SBA logo, Your Signal Starts Here, Building Better Wireless and SBA Sites are all registered trademarks owned by SBA Telecommunications, Inc. and affiliated SBA companies.



