www.beradio.com

July 2005

THE RADIO TECHNOLOGY LEADER

The start of a

9

Field Reports The Neumann BCM 705 & the Great River Electronics MEO-1NV Trends in Technology Clear-transmission

EDIA Publication

After you've closed the logs, RevenueSuite starts selling!

RevenueSuite™ from dMarc

Toll Free: 888-438-7268



Scott Studeos Maestro

See Page

THIS IS THE NEXT BIG THING:



WHEATNET - FUTURE PROOF!

WHEATNET LETS YOU ROUTE <u>THOUSANDS</u> of bi-directional signals at ONCE in just 60 microseconds—all secure, virus-proof and in just 2 rackspaces! **WHEATNET** leaps way ahead of conventional stacked router or IP-based designs, interconnecting up to 48 studios (each with its own independent mix engines and I/O resources) using just one CAT-5 wire per studio, plus providing systemwide X-Y control from one central location. You can even meter and monitor (in stereo) any signal systemwide.

REDUNDANCY? We've got that covered too: just add a second WHEATNET and CAT-5 link from each studio and have an AUTOMATIC standby interconnect for the ENTIRE system!

WHEATSTONE has a proven track record for digital networking; benefit from our experience!

- - - -





4

48 CAT-5 PORTS with 128 audio channels (plus embedded control data) per port. THAT'S 6144 TRAFFIC CHANNELS IN JUST TWO RACK SPACES!





tel 252-638-7000 / sales@ wheatstone.com

copyright © 2005 by Wheatstone Corporation

We're Reshaping The Future Of Radio From A Solid Foundation Of Leadership.



The newest force in radio was forged from a rich heritage of leadership that is decades strong. We're bringing a breath of fresh air and a re-energized spirit to an industry we helped to build. At Team Harris Radio, we've brought together the industry's largest and most comprehensive range of products, services and people dedicated to advancing radio. All working together in perfect harmony and focused on the success of your business. From our innovative products to our forward-looking services, management tools and expert support teams, we're dedicated to our mutual future of pioneering and growth. So whether you're audience is around the corner or around the world, Harris Radio is on the air with the resources you need to succeed.

T O

To learn more about the new Harris Radio Team, call us at 800-622-0022 or visit us at www.broadcast.harris.com.

D



F

т н

Ł





RRIS

DIGITAL RADIO





S





T

BROADCAST STUDIO HIGH POWER AM

4 SYSTE

н

SYSTEMS & SERVICE

www.broadcast.harris.com



Contents



THE RADIO TECHNOLOGY LEADER

Radio Magazine www.beradio.com July 2005 • Volume 11, Number 7



Departments

Online O6 at www.beradio.com

Field Report: Neumann BCM 705 36 by Doug Irwin

Field Report: Great River MEQ-1NV 40 by John Landry

New Products 48 by Kari Taylor

Classifieds 56

Contributor Pro-File 57 Meet Chris Wygal

Sign Off 58

by Kari Taylor The efficiency of group ownership



ON THE COVER:

Dr. Joy Browne broadcasts her daily show from the new studios of WOR-AM, New York. Photo by Andrew Rosenberg, Creative Studio Solutions. Cover design by Michael J. Knust.

vw.beradio.con

Pulse

L1

Cı

Features

Pulse

36

18 Trends in Technology: Transmitters by Doug Irwin

Analog or IBOC, it's the power of the station.

28 Facility Showcase: WOR by Matt Sheahan A station's history is redefined.

44 Portable Affordable by Chris Wygal

Get top quality, but not for top dollar.

Columns

Viewpoint 08 by Chriss Scherer What's your take on NRSC-5?

RF Engineering 10 by John Battison A classic modulation technique

FCC Update 16 by Harry C. Martin Market definitions take the test.



Award-winning content

Radio magazine won a Regional Gold Award from the American Society of Business Publication Editors for the December 2004 article Surround Takes to the Airwaves. The article, written by Mike Pappas, detailed KUVO's experience with airing the first, live surroundsound broadcast for HD Radio.

Radło magazine

4



Tieline G3 Vs Telos Xport... You Decide.



Telos has recently published comparisons between their Xport POTS Codec and the Tieline Commander G1 Codec which has been obsolete since November 2004. Here is a comparison with the current Commander G3.

Tieline Commander G3 Vs Telos Xport

Feature	Tieline Commander G3	Telos Xport	
POTS to POTS connection	Yes	No - POTS to ISDN only	
POTS Audio Delay	100 Miliseconds	>600 Miliseconds	
Maximum POTS Audio Quality	15kHz	15kHz	
Low bit rate audio quality over POTS	7kHz as low as 9.6kbps	Telephone quality below 16kt	
5kHz Bi-Directional Audio over POTS	Yes	No - 15kHz 1 way only	
POTS Compatibility	Yes Comrex/Musicam	No	
Intelligent Gain Control	IGC + AGC	AGC	
Warranty	2 Years	1 Year	
Expansion Ports	2	1	
12 Volt DC portable power options	Yes	No	
Simultanous duplex Comms and Talkbalk*	Yes	No	
Remote Control Talent's audio Inputs	Yes	No	
Stereo 15kHz over POTS*	Yes	No	
Dual Mono 15khz POTS*	Yes	No	
Bonded POTS* Up to 48kbps mono	Yes	No No 7 lbs 9.25x12.75x3.5 inches No	
Audio Over IP Codec to Codec*	Yes		
Weight	4 lbs		
Dimensions	8.5x8.5x2.9 inches		
GSM 7.5kHz Wireless*	Yes		
ISDN Options	Mono, Stereo, J-Stereo	Mono	
ISDN Algorithms	Mpeg Layer 2, G.722, G.711, Tieline Music	AAC+, AAC LD, G.722	
15kHz stereo/dual mono over 1 x 64K channel	Yes	No	
User Remote Profiles	98	30	
Configurable Macro Function Options	Hundreds	No	
User configurable program/monitoring/comms	built in 11 x 6 cross point audio router*	No	
Split Phones - Monitoring/Comms	Yes	No	
List Price per pair **	\$5,750 (2x G3)	\$6,850 (Xport / Xstream)	
Link Renegotiation	1 second	5-6 Seconds	
Control Inputs and Outputs	2 in 2 out (Exp to 16 in/out)	3	
Automatic Failover	Yes - to 15khz POTS 2	Yes - to analog h	

www.tieline.com/be

Order your FREE demo today

800-950-0750

** Refers to base MSRP without ISDN option for POTS Codecs and MSRP for Telos Xetrearn as of 4/1/2005. The Telos logo, Zephyr, Zephyr Xetrearn, Zephyr Xport are all registered trademarks of TLS Corporation, © 2004. ascPlus (TM) Coding Technologies. Convex, Musicarn and Telos and associated trademarks are property of their respective owners. Product specifications quoted from the manufacturer's menual listed on the website 5/11/2005 * Requires additional POTS. ISDN, GSM, IP modules for operation.

Contents Online

www.beradio.com

Currents Online

File Sharers Lose in Supreme Court

The Supreme Court says that Internet file-sharing services will be held responsible if their customers use the software primarily to swap songs and movies illegally.

Solid State Logic Gets New Owners

Musician and technologist Peter Gabriel and broadcaster David Engelke have acquired the assets of the company.

The Launch of Roadcasting

Roadcasting broadcasts to wireless-capable devices within a 50km range through a long-range, peer-to-peer 802.11g wireless network.

Moseley Acquires Assets of Proxim

For \$21 million, Moseley will acquire most of the domestic and foreign operations of Proxim.

Medla Monitors Increases Monitored Markets

100 new stations and one newspaper have been added to the company's roster of monitored markets.

Find the mic goes monthly!

Since 1998, *Radio* magazine has placed the mic icon on the cover of each issue. At the end of the year we have held a sweepstakes asking you to find all of them and enter to win prizes. **To make it more fun, we're going monthly.** Each month, tell us where you think the mic icon is placed on that issue's cover and you could win a prize courtesy of Transaudio Group.

This month, enter to win

an A-designs ATTY attenuator.

Enter by July 28. Send your entry to radio@primediabusiness.com.

BROADCASTING

www.transaudiogroup.com

No purchase necessary. For complete rules, go to beradio.com.

Site Features

FM Radio Turns 70

By John Landry, CSRE, and Dave Saviet On June 11, the 70th anniversary of the first FM radio broadcast was celebrated at the site of that broadcast, in Alpine, NJ. The facility, which still stands today, was built by the inventor of FM radio, Major Edwin Howard Armstrong. A special

temporary authority was granted by the FCC for the operation of a wide-band FM station,WA2XMN on 42.8MHz, the original frequency used by Armstrong.

Armstrong was a true pioneer in the development of radio. Not only was he the inventor of



the regenerative detector circuit and later the Superheterodyne circuit, which revolutionized radio reception and is still in general use today, but he also developed early over-the-horizon RADAR systems and multiplexed wireless audio links. At the time of his death he was involved in a patent dispute over his FM radio invention with RCA and other radio manufacturers. His widow, Marion McInnis Armstrong continued the patent fight in court after his death and ultimately claimed victory.

Read the entire story at beradio.com.

Ask us about the most advanced technology in digital consoles and routers for Radio and TV

BC 2000

DAEO



BC 2000 D Digital Console

- Cost effective and flexible design.
- Flexible inputs and outputs allocated to faders.
- Design adaptable to digital and analog environments for a single studio or multi-studio installations.
- Enhanced interconnectivity between engines through MADI multi-channel links.
- Incorporating motorized faders with position memories enabling the allocation of up to 9 different channels per fader and with instant access.



HARAB COLLE

BC2000 D Router

The same router used by the BC 2000D Console works as a stand-alone router, with thousands of inputs and outputs, summing and processing, with a scalable and modular architecture.

For more information and user references please visit us at www.aeqbroadcast.com

HEAR

AEQ also offers excellent communication and audio equipment

- Fixed and portable ISDN Audio Codecs and telephone hybrids.
- Advanced multi-channel talk show system.

Multiplexers, analogue mixing consoles, AD Converters, monitors and digital commentary system for large sport events.

Fax: (954) 581 7733 e-mail: sales@aeqbroadcast.com

Hand held digital audio recorders.

Phone: 866 817 9745 (US only) (954) 581 7999

www.aeqbroadcast.com

Viewpoint

W.Deradio.Col

One step closer

ast month, the NRSC submitted its IBOC standard called NRSC-5 to the FCC. In short time, the FCC turned around and requested comments on the standard. Since the request was made, several comments have been supplied to the FCC. The deadline for the initial comments is a few days from this issue going to the printer. Reply comments are due next month. We encouraged readers to share their comments with us as well. Some of these have been posted to Reader Feedback online and used in our twice-monthly e-mail newsletter, IBOC Update.

Before the NRSC provided the data to the FCC, the information was posted on the NRSC website. Immediately people noticed that the standard did not include three items: a defined audio coding system, details on supplemental program services (multicast or Tomorrow Radio) and advanced data services.

E-mail lists and reader letters also noted that the standard did not address AM interference at night and the use of separate antennas. While these are worthy topics of discussion, these are not concerns of a transmission standard. NRSC-5 deals with the system that generates the IBOC signal.

Going back to the three missing items, should we be concerned that they are not covered in the standard? Not yet.

The lack of a codec specification protects the system from being completely proprietary. As it is, Ibiquity has stated that it will license the transmission technology without its HDC codec if it is asked. In theory, someone could create an IBOC system that uses another codec and then work with receiver manufacturers to include this alternate codec in the receivers. The development of smarter radios has been underway for some time, which makes this possible, although realistically impractical. Receiver manufacturers don't want to manufacture units with multiple codecs. It's been hard enough getting them to manufacture an IBOC receiver in the first place.

That aside, I was told that the NRSC deliberately omitted any codec specifications from the standard because legal restrictions prevent Ibiquity from divulging the actual specifications of HDC. The NRSC wanted to include it but because of the legal restrictions it was not possible.

As it is, coding technology will continue to improve, and IBOC is still in its early phases. The codec standard can be determined later.

Many have looked at supplemental program services (SPS) as a significant feature of IBOC. Commonly called multicast now, and previously called Tomorrow Radio when it was being developed by NPR and others, some see it as a way to provide new programming services to listeners. The belief is that these services could help terrestrial radio compete with the quantity of programming choices available from satellite or Internet radio.

I agree that SPS and surround sound are features that can help consumer acceptance of IBOC, but once again, we are at an early stage in IBOC. The first generation IBOC receivers are available. Kenwood, Radiosophy and some others are providing SPS-capable receivers, but they are not the norm. Not including SPS in NRSC-5 is not a problem, but it is something that needs to be addressed soon.

A long-standing promise of IBOC has been the ability to transmit additional data to listeners. Obviously displaying stock tickers and scores are information that many consumers want; These are available on Internet messaging services and cell phones. Advanced data services can offer more, but the receivers must be able to display this data. In addition, allowing the listener the ability to pick and choose data—a function of the receiver—will help drive acceptance of this.

Once again, the timing is important. Let NRSC-5 determine the basic operation of the system, which it has done. The added features and enhancements are needed, but they can wait until the next standards-setting announcement.


All I ask is that the NRSC and the receiver manufacturers not wait too long. The momentum has started. Don't let it slip away.

in Sch

Chriss Scherer, editor cscherer@primediabusiness.com

E-mail: radio@primediabusiness.com **Fax:** 913-967-1905

Radio magazine



IN THE MIDDLE OF THE ACTION... LIVE, FROM IRAQ.

Armed with little more than two microphones and a Matrix, Ted Leitner of XPRS, The Mighty 1090, broadcast his radio talk show LIVE during morning drive from the Al Asad-Marine Base in Iraq. Leitner is facilitating on-air live communication between troops and their families back home in San Diego, as well as bringing along special guests from the San Diego sports world, including several of the San Diego Charger Girls. "Keeping the spirits of our armed forces up is what its all about," said Ted, "Nothing beats bringing a little piece of home to our troops stationed abroad. Thanks, Comrex!"

Matrix Portable:

Delivering the sound of holiday cheer to listeners around the world is as simple as pressing a button. Only the advanced Comrex Matrix POTS codec delivers the highest quality audio and superior connection reliability over standard wired, and GSM wireless phone connections, and satellite terminals. Our road-proven design and construction, plus ease of operation and real-world features, make Matrix your best choice for all your POTS and ISDN remotes. The results? Your listeners become the most generous people on the face of the planet.

Matrix Rack:

Sure all the action is in the field, but a great remote needs a great home base. And there's nothing better than the Matrix Rack. It's compatible via POTS and ISDN with ALL Comrex codecs as well as those from nearly everyone else. Perfect for receiving those calls from the field. Make the Matrix Rack the center of communications for ALL your remotes.


Grab your audience by the ears and give them the full experience-not just a story.

Tol Free: 800-237-1776 • www.comrex.com • e-mail: info@comrex.com 19 Pine Road, Devens, MA 01434 USA • Tel: 978-784-1776 • Fax: 978-784-1717



RF Engineering

The Doherty linear amplifier



By John Battison, technical editor, RF

he-first kind of transmission used a spark transmitter for Morse code. This was followed by the Poulson arc transmitter where the radiation from the sustained arc provided the continuous wave (CW) transmission. Then came CW transmission using the 30kc Alexanderson rotary alternator, and later a microphone was placed in the antenna lead to modulate the carrier.

Finally, the vacuum tube opened the gateway to relatively simple and easy RF carrier generation and concurrently adequate audio amplification. This brought with it the requirements for efficient methods

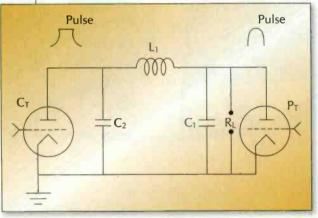


Figure 1. The basic Doherty amplifier circuit.

of modulating the carrier wave to enable speech transmission. There developed a number of different modulating circuits. Most of these required large power tubes and corresponding large magnetics (chokes, transformers and other devices that tend to create magnetic fields) to handle high-power modulation.

The original attempts to transmit audio using modulated oscillators quickly proved inadequate because only relatively low power could be handled. Modulating the oscillator also led to other problems. Class A linear modulation with 30 percent efficiency was soon superseded the by class B amplifier, which in turn led to many modified class N systems in the effort to avoid the use of high-power modulating stages with expensive high-voltage power supplies, transformers and power tubes.

Natural evolution

Throughout the years, a surprisingly large number of modulating systems were developed. Among these was a modified class C amplifier, which is cut off during the negative half cycle and its partial pulses added to another amplifier. The idea was excellent and ingenious, but proved to be difficult to operate in practice. This was partially due to the constantly changing operating load impedance problem. In 1936 a well-known engineer named William Doherty* devised an efficient operating system using this principle. This effectively made the Doherty linear

> amplifier a commercial proposition. In the following two or three years several other well known engineers such as Fred Terman, J. Woodyard and consulting engineer Jim Weldon of high-power AM transmitter and Continental Electronics fame postulated modifications that greatly improved circuit performance. Weldon took it a step further and developed a grounded grid circuit that considerably increased its efficiency.

> When first developed, the Doherty amplifier gained a reputation for difficulty in adjustment and consistent operation. This was not so much the fault of the circuit but lack of knowledge of the principles and power flow by the operators. One of the major problems was a lack of understanding of the operating characteristics of the load and difficulty in obtaining a purely resistive output load.

Triode tubes were originally envisioned for the system, but as new tubes were developed the circuit was adapted to use the new tube types. The general theory of operation of the Doherty amplifier is shown in Figures 1 and 2.

Figure 1 shows a basic triode Doherty amplifier circuit. One tube is the carrier tube and the other is the peak tube. R_L is the load across which the final RF power output is developed. This load is probably the cause of much of the misunderstanding and problems encountered in the Doherty amplifier. The problem occurs because two tubes feed power into a single load. Each source develops a voltage across the load, and when both sources feed power simultaneously the impedance will change depending on the relative powers.

Figure 2 shows the modulation generation process. Figure 2A shows the input signal. The carrier tube is biased to operate in class B and is driven to saturation

* Described in the Proceedings of the I.R.E., September 1936

Shrinking Revenues?

dMarc's new revenue solution gains momentum

The chase for new revenues has exasperated radio execs for what seems like years, yet some are now starting to see light at the end of the tunnel. RevenueSuite, a newly launched revenue-ondemand program from dMarc is finding revenue streams where none existed before.

Offered exclusively to Scott Studios and Maestro customers, RevenueSuite has been on the market only a few months, yet it is already syndicated into more than 250 stations. That makes it the fastest growing new revenue solution in the industry. An additional several hundred radio stations are in various stages of review and/or pre-installation, according to dMarc management.

> One of the early adopters is Nassau Broadcasting Partners, headquartered in Princeton, NJ, and serving multiple

markets in the Northeastern U.S. Nassau recently committed all 55 of its market-leading stations to the RevenueSuite program.

RevenueSuite's Online Control Console keeps you informed.

"We give RevenueSuite a resounding thumbs up," said Nassau's Senior Vice President of Engineer Tony Gervasi. "It's performing exactly as dMarc said it would. The best part about it is that we literally set it up, turned it on, and it operated seamlessly with our Scott Studios (SS32) systems, generating revenue. Prior to installing it groupwide, we put it through numerous performance tests. We found that RevenueSuite was easy to install, highly intuitive, hands-free and reliable. Now it's up and running, generating revenues across our network of stations."

Other managers report liking the fact that, once RevenueSuite is installed, it requires virtually no traffic management or operational maintenance. "After you close the logs for the day," said dMarc President Ryan Steelberg, "the RevenueSuite program begins to fill unsold and designated avails automatically without the need for station overhead or local trafficking. You can turn it on, and the system will run autonomously while providing real-time revenue reports and local control through a simple-to-use web-based interface. The RevenueSuite program is made available to any Scott Studios or Maestro enabled station."

For more information on RevenueSuite, check out the company's online site at www.dmarc.net.

(And how dMarc can help you avoid it.)

WHY RADIO EXECS GO BALD. Worries over revenue are enough to, well, make you want to pull your hair out.

> Before that happens, check out the new integrated digital systems and media solutions from dMarc. Through our pioneering Scott Studios and Maestro digital automation products, we've made station operations as simple as the touch of a finger on a screen or keyboard. With RevenueSuite, on-demand spot profitability is not just a goal, but a reality.

> > Instead of pulling your hair, pull some profits. Call today.

1-888-438-7268 www.dmarc.net

Scott Studios Scott Studios and Maestro are Product Lines of dMarc

Maestro

INNOVATION THROUGH AUTOMATION

RF Engineering

eradio com

at carrier level as shown in Figure 2B. In this manner all the output ranging from peak negative modulation up to saturation level is produced. At the same time the peak tube is biased to operate in class C, and its drive is adjusted to produce absolute minimum plate current at carrier level. This results in the production of positive modulation peak pulses as shown in figure 2C.

Now we come to Figure 2D. Note that the waveform is shown as being composed of two pulses (2B with 2C added together). Also note that it is larger in amplitude than Figure 2A In fact, when the amplifier is properly adjusted it yields four times the power of Figure 2A. Although the average plate current of the peak tube is considerably lower than that of the carrier tube it is essential that its cathode emission be as great as the peak tube's. This is because under conditions of maximum power both tubes contribute the same amount of power; for this reason it is

> common to use the same tube type for each stage.

This is where many people have difficulty understanding the Doherty system. We mentioned earlier that a pi network was used. This has the valuable property of inverting the load and termination impedances. It also delays the signal by 90°, which is not as useful in this instance. This calls for a phase-advancing network in a transmitter. This 90° phase shift is not a basic part of a Doherty

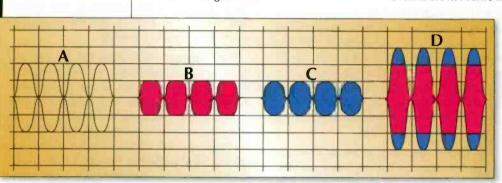


Figure 2. The various waveforms created by the Doherty amplifier to yield an output. A is the input signal, B is the signal in saturation, C is the peak pulse and D is the resulting output.

amplifier but is merely an undesired by-product of the essential 90° network.



Radło magazine

www.beradio.com

breaking down barriers

DIGITAL RADIO ON-AIR CONSOLE

- Full Audia Networking
- Any signa anywhere
- Complete format store, name and recall system
- Dynamic control matrix
- Dynamics and EQ control
- · Powerful Llix-Minus capabilities
- +Level meters for all buses and selected inputs
- + Talkback
- Macro programming
- Voice processing presets
- +16-character channel name displays
- +Ultra slim fow profile design only 1" thick!
- +Table-top mounting, no furniture cutouts required
- +Split or straight console options
- +GUI basec Autoconfig Setup Tool



Starting at \$10K! Including surface, audio engine a-d audio platform

AEON - the latest innovation from the market leader

actual height

20

10

For more information

v sit www. klotzdigital.com or call 678-966-9900



Maintaining balance

When two power sources feed a single load, complications result affecting the ultimate impedance value. This is where the phase shifting property of a network allows the Doherty amplifier to work. It is common to use the phase shifting property of a network to accomplish an impedance balance. If we merely paralleled the plate

40 Years as the World Leaders for Vacuum Capacitors

Since 1965, COMET has been manufacturing high quality fixed and variable vacuum capacitors for broadcast applications.

Our commitment to superior product quality and customer service has enabled close cooperation with leading international companies in the RF industry.

COMET vacuum capacitors are utilized in various applications in broadcasting, from mediumand short-wave broadcast and communications transmitters to antenna tuning units or couplers in avionics and mobile equipment. Our fixed and variable capacitors are proven the world over...

Contact us for information on the broadest product portfolio in the industry!

COMET North America 76 Progress Drive Stamford, Connecticut 06902 USA (203) 969-2161 (203) 969-2162 usa@comet.ch

www.comet.ch



circuits of the peak and carrier tubes across the load the system would work only as long as the grid drive voltage on the carrier tube stayed between zero and carrier level (the peak tube is biased almost to cut-off).

When excitation goes above carrier level on the positive half cycle the output of the peak tube rises. This will cause the apparent load impedance to increase and the carrier tube output would decrease as the peak tube output increased. This would not provide a four-fold increase in carrier power.

This is where the pi network formed by the inductance

 L_1 and capacitances C_1 and C_2 are used to invert the impedances seen by the peak and carrier tubes to produce the required varying load impedance value. Remember that a 90° network has the characteristic that an increase in the load impedance is matched by a reduction in the input impedance of the network. This operates

"...the Doherty amplifier is a little different from the familiar amplifiers."

in both directions so that a change in load impedance caused by the operation of one tube into the network will affect the output of the other tube.

But what about the 90° phase difference between the two voltages? The pulses won't match.

In an operational broadcast transmitter correction of the 90° phase shift lag is taken care of by means of a simple 90° phase advancing network and the peak tube input is synchronized with the carrier tube. This advancing network adds nothing to the performance of the Doherty amplifier, although without it the amplifier could not operate.

It is obvious from this rather brief description that the Doherty amplifier is a little different from the familiar amplifiers. Two networks are involved, one is a 90° lagging and the other a 90° leading. It is easy to see how a small adjustment of either of these networks will have considerable effect on the efficiency and operation of the amplifier. In normal use there should be no need to adjust the impedance of the load once tuned, except perhaps when installing new tubes. The Doherty amplifier is probably still to be found in use in a number of stations, although I can't help wondering how it would work with IBOC today.

E-mail Battison at batcom@bright.net.

Radio magazine

FM Transmitters

Reliable, cost effective FM stereo transmitters from 1 to 1000 watts





FCC VIUCILE New radio market definitions tested

By Harry Martin

o big surprise: the FCC finally gets a new local market definition rule in place and in roll petitions seeking to test the "bright lines" established by the new rule. For the moment, however, the new rule's bright lines remain clear, for the FCC has recently rejected requests to use alternative market definitions in making station counts under the radio multiple ownership rule.

One case involved stations in Ithaca. NY, an Arbitron-rated market where BIA reported nine radio stations "home" to the market. A four-station group was proposed to be sold intact. Under the FCC's local radio multiple ownership rule, in a market with 14 or fewer stations, an entity may not own more than half the stations. Thus, if there were nine stations in the market, the proposed sale would have been permitted. Petitioners opposing the application argued that, because of terrain obstructions that allegedly prevented reception of two of the nine in-market stations listed by BIA, the market should be deemed to consist of only seven stations, which would have precluded the proposed sale. The FCC rejected these technically based arguments.

The Commission said the Arbitron-based market definition is presumptively to be used, and there is a heavy burden on a petitioner to show that an alternative definition is appropriate. The FCC's staff reviewed the market in question and concluded that seven stations provide city-grade or better coverage and two other stations provide city-grade coverage to most of the market. As a result, the FCC found that the petitioner's argument regarding terrain obstructions failed to show that reliance on the Arbitron market definition was in appropriate. Thus, the FCC found that acquisition of a four-station group complied with the multiple ownership rules.

Another attempt

In a second recent case, the complaining petitioner tried a different tack. The four stations proposed to be sold were located in Pullman, WA, and Colfax, WA, neither of which is in an Arbitron-defined market. That didn't bother the petitioner, who argued that the Commission should define a new "Moscow [Idaho]-Pullman-Colfax" market to consist of stations licensed only to those three communities. Because there were only nine stations that would be considered local under this formulation, and because the proposed buyer already owned two of them, the proposed assignment would have left six of those nine stations under common control.

The Commission rejected this approach, observing that in unrated markets it has adopted an interim market-definition method using a contour overlap standard similarly modeled after the old rule. The proposed assignments easily conformed with those rules and were granted.

We can expect to see more new and novel challenges to the radio market definitions. Nevertheless, the Commission is reluctant to go beyond the confines of any new rule, especially one like the radio market definition, which was adopted only after years of debate and court challenges.

Previously,the FCC's guidelines used in reviewing merger cases were murky. The agency flagged cases where informal market concentration benchmarks were exceeded, but ended up granting most of these. The new rule,by making the market definition tighter and more rational, swept away the flagging procedure and otherwise short-circuited FCC consideration of competition issues. This does not mean, however, that the FCC won't be persuaded in rare cases that the new market definitions shouldn't apply, and the door certainly remains open to such challenges. But, the burden of convincing the Commission to look beyond the new market definition will be high given the new rule's history and agency's lack of a jurisdictional basis to deal with competition issues case-by-case.

Martin is a past president of the Federal Communications Bar Association and a member of Fletcher, Heald & Hildreth, Arlington, VA. E-mail martin@fhhlaw.com.

Dateline:

On Aug. 1 radio stations and FM translator stations in California must file their 2005 renewal applications. Radio stations also must file biennial ownership reports and EEO program reports by Aug. 1. California radio stations must broadcast their renewal post-filing announcements on Aug. 1 and 16, Sept. 1 and 16 and Oct. 1 and 16.

Aug. 1 also is the deadline for radio stations in Alaska, Hawaii, Oregon, Washington and the Pacific Islands to begin their renewal pre-filing announcements in anticipation of filing their renewal applications on or before Oct. 1.



Radio magazine

ECHNOLOGY

Smaller size, better efficiency. IBOC-ready

> amplifiers that can generate high TPO levels with the analog FM carrier and the IBOC carriers are now (almost) commonplace.

By Doug Irwin

Let's take for example an FM station that has a six-bay (full-wave spaced) antenna and an ERP of 50kW. Neglecting transmission line losses, thisstation would need about 16.7kW of power reaching the input of the antenna. In the early days of IBOC transmission, this station could have converted to IBOC transmission by installing a high-level combiner-adding 10 percent to the TPO (to make up for losses through the analog path in the -10dB combiner)-and installing an IBOC transmitter capable of putting out 1,670W to the "digital" input of the -10dB coupler (once again neglecting transmission line losses for simplification). This is not an inexpensive proposition by any means, and potentially could have necessitated the installation of a new, larger analog transmitter, a larger power feed, extra air-conditioning and more floor space.

Within the last year, Harris developed an IBOC technology that it calls split-level com-

bining, which is a more efficient variation on the original high-level combining method. A sample of the RF from the analog exciter is added to the IBOC signals and thereafter amplified with a linear amplifier. The output of this IBOC + analog transmitter is then added through a selectable ratio combiner with the analog RF from the legacy analog transmitter. A phasing adjustment allows the user to match the phase of the carrier from the linear transmitter with that of the legacy transmitter. This method actually reduces the amount of RF needed from the analog transmitter, and couples more of the IBOC signal in to the antenna and not a waste load.

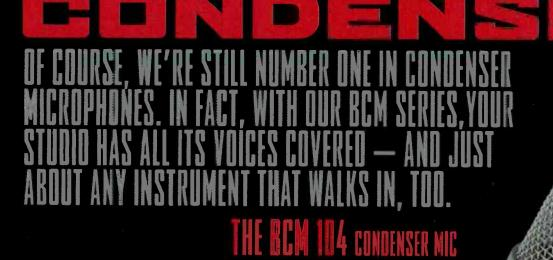
More options

While the high-level or split-level methods work for the station used in this example, the FCC has now made it easier to implement IBOC by use of a separate antenna. If this same station located another antenna on the same tower (at more than 70 percent of the HAAT) or perhaps already had a backup antenna in place, then the implementation of IBOC could be as simple as this: divide the station's analog ERP by the second antenna's gain; divide that by 100 (because the sum total of the upper and lower sideband groups is -20dB below the analog carrier level) and then size the IBOC transmitter accordingly. In this example the station would need 167W of IBOC power reaching the antenna input (antenna gain = 3). If

The most easily recognizable one is the simplification of HD Radio transmission by the introduction of more linear amplifiers (thus allowing the transmission of the analog FM signal plus the IBOC signal through the same path). A second trend is the reduction in size of standard analog solid-state transmitters, along with more use of embedded bi-directional communications links, frequency-agility, and built-in stereo generation and even audio processing.

When I first wrote about IBOC transmission in *Radio* magazine in August 2002, the three methods of IBOC transmission were discussed, although only one (high-level combining) was practical at that point. Although I don't have numbers to back it up, I believe it is likely that the majority of the early adopters of HD Radio used this method.

Two things have happened in the meantime. First, the FCC has given its blessing on the use of a separate antenna for IBOC transmission (as long as certain parameters are met); and second, high-power



ZZZZE

NeumannUSA The Choice of Those Who Can Hear the Difference

AST 75 YEARS. NE

IHŁ

BCM 705 DYNAMIC MIC

Dist In the USA by Sennheiser Electronic Corp. • 1 Enterprise Drive, Old Lyme, CT 06371 USA • Tel: 860-434-9190 • Fax: 860-434-1759 Latin America: Av. Xola 613 Ph.6, Col. del Valle, 03100 Mexico City D.F.-Mexico • Tel: 52-55-5639-0956 • Fax: 52-55-8639-9482 Canada: Tel: 221 Labrosse Ave., Pointe Claire, Québec H9R 1A3 • Tel: 514-426-3013 • Fax: 514-426-3953



an auxiliary antenna already existed, then the amount of capital needed to implement the project is reduced substantially.

If the station in this example used any sort of a combined antenna, then another possibility exists. The IBOC signals (for multiple stations) could be introduced into the antenna system by way of back-feeding the combiner, and thereafter routing the combined IBOC signals into the antenna by means of new ports built in to the hybrids at the antenna bay inputs. This also greatly reduces the TPO necessary from the IBOC transmitter.

ERI, Shively and Jampro provide interleaved antenna systems



Today Radio, Tomorrow Radio and Day-After-Tomorrow Radio.

Analog, HD Radio, Datacasting, 5.1 Surround and beyond!

Only Broadcast Electronics can provide you with easy-to-implement technical solutions for all current—as well as upcoming—opportunities to increase listenership and revenue. Our Total Radio Guarantee™ is designed for the realities of radio, including tight budgets. Your requirements are fulfilled with fewer, more powerful operational components. Content and data management is seamless. Buy confidently, without the risks of rapid obsolescence or unpredictable expenses.

- Transmission products with guaranteed migration to second-generation HD Radio™.
- The Radio Experience[™] for data services via analog FM RDS, HD Radio and Internet streaming.
- Management of HD Radio multicasting.
- Compatibility with surround sound technologies from Coding Technologies, Dolby Labs, Fraunhofer, Neural Audio and SRS Labs.



Broadcast Electronics, Inc. • 4100 North 24th Street, Quincy, Illinois 62305-3606 U.S.A. Telephone: +1 (217) 224-9600 • Fax: +1 (217) 224-9607 • E-Mail: bdcast@bdcast.com

Protocical Decenves and the BE logs are registered trademarks and Radio Data Dimensions and Total Radio Guarannee are trademarks of Recodcast Electronics, Inc. Radio is a trademark of illiquity Digital Corporation. Tomohow Radio is a service mark of National Public Radio. Other trademarks are property of their respective owne



What's old is new. Other tube transmitters have been used to pass the IBOC signal, but Continental has released the 816HD as a regular line product.

that have ports added for the introduction of the IBOC power. This is yet another way to get around the original high-level combining method.

But wait:there's more. Continental Electronics has modified its legacy designs (class-C vacuum tube) to linearize them so that they can amplify a low-level IBOC plus analog FM signal, and bring it up to the TPO necessary to feed the correct amount of RF to the same antenna that the station has always used. (Continental states that the upper power limit of this technology is 20kW of analog plus IBOC.) It essentially amounts to a new product line. It also provides a practical transition path for owners of existing 816R transmitters.

Armstrongsingle-tube transmitters have supported HD Radio for some time. Harris is investigating the possibility of retrofitting older tube transmitters similarly, so that they can transmit the IBOC plus analog signals. Broadcast Electronics will not pursue this methodology.

The station used in my example would be limited to the options already discussed: high-level, or split-level combining; use of a separate antenna, or a combined or interleaved antenna; or use of a large vacuumtube (linear) amp. At this point in the development of the technology the upper limit of solid-state common amplification is 14kW. Below that power level, there are many options available.

What about AM IBOC? Things haven't

www.beradio.com

Radło magazine

We're all talk.

And all action, too.

3

4

All talk and no action? That certainly doesn't describe any radio station we've ever seen. With guest interviews, news and traffic feeds, live reports and listener calls to juggle, a talk studio is one of the most active places on the planet. Seconds count, and there's no room for mistakes.

That's why we created Status Symbols[®] for the Telos TWOx12 Talkshow System. Instead of flashing lights to decipher, there's easy-to-understand picture icons that give talk pros the information they need with just a glance. What caller's next? Who's screened, and who's just holding? With Status Symbols, you'll know instantly. And only Telos has them.

TWOx12 has lots more benefits. Like Digital Dynamic EQ, for uniform caller audio despite lessthan-perfect lines. Twin DSP-powered hybrids for quick, no-hassle conferencing. A unique Dual Studio Mode that lets you use your 12-line phone system like dual six-line systems for extra flexibility. And TWOx12 is the world's only talk show system that can work with either POTS or ISDN lines to deliver exceptional caller clarity. Impressive? You'd expect no less from the company that *invented* the digital broadcast hybrid.

Is TWOx12 the perfect union of word and deed? Thousands of broadcasters worldwide think so. Why not see for yourself?

el AUDIO I NETWORKS



12 lines, two digital hybrids, and superior audio performance. Desktop Director controller features handset, speakerphone and headset jack. Drop-in controls available for popular consoles.



New Call Controller has Status Symbols. DTMF pad and recorder controls (Ilke Desktop Director), but lets talent use their favorite wireless phone or any standard handset for call screaning. Status Symbols show exactly what's what. Intuitive icons show calls locked on-the-air, which hybrid they're on, who's next in queue and more. So much better than a panel of blinking LEDs.

Her's

LE + 2000 Monthly) ; promotioned by the	else	-	she
Company	Phone Bp.		
Caliphone / Economy up?	300-000	08 03	1.00
Cambra press	100-000	104 197	100
N	(m-mm	94.47 (1)	0
	200-000	100 22 4	
They say that the second secon	a 200-0004	104:20 (T)	
8	100-1000	WH CT	1 C
1	338-1886	00 00 (7)	
Agrees with one pullates	390-007	M 20 - F	
1		00.16	
	105-3897		-

2.

1.1.1

Assistant Producer enables talk show production via LAN or WAN. Status Symbols, Caller ID support, instant messaging and caller database are just a few benefits. Supports touchscreens, too.

Treinsmission



RURK

BURK

changed. An AM station still cannot broadcast IBOC signals at night—it's daytime only. The majority of the new AM transmitter designs are ready to transmit the IBOC signals; if you intend to upgrade

your AM transmitter designs are ready to transmit the IDOC signals, if you mend to upgrade your AM transmitter soon with an eye towards IBOC, be sure to budget for (at the very least) a study of your antenna's bandwidth characteristics. Antenna performance is much more difficult to guarantee for an MW (especially a directional) antenna system.

Other advances

The Nautel V10 has a

serial interface to com-

municate with the Burk

The newest generation of FM exciters and lower-power solid-state amplifiers come with standard features that would have seemed overly complicated just a few years ago. One example is the switch-mode power supply, which eliminates a large power transformer, thus shrinking the unit's size and weight. Another example is the LCD user interface, now commonplace. Most of these exciters are frequency-agile, so they can potentially play multiple roles in a broadcast group.

In the case of the current generation of IBOC exciters, a computer controls the functions. This is still a little scary to most of us. These same IBOC exciters have Ethernet connections as well, allowing additional communication options. (The second generation of IBOC systems will facilitate the installation of computers at the studio location.) Another trend is direct communication from the remote control unit to a transmitter itself via serial data. Remember the last time you had to wire all of your control and command functions from a new

transmitter over to the remote control? Nautel'sV-10 can communicate with a Burk GSC3000 directly via a serial connection; all telemetry and control move over this path. This simplifies the installation process and makes it neater too.

The increasing interest in HD Radio among broadcasters has prompted radio transmitter manufacturers to invest heavily in the development of new products. It's an exciting time to work in broadcast engineering, and it's a great time to learn something new.

Irwin is director of engineering for Clear Channel Radio Seattle.

RF Specialties® Group

GSC3000.

"I didn't know you guys sold that!"

We hear that a lot. There's more to the name RF Specialties than meets the eye. We are not a run-of-the-mill "Box House." We offer many small items you use everyday in the operation of your station, including microphones, headphones, monitor speakers, tower lights, copper strap, audio cable, CD players, and hard drive systems. Select from over 300 product lines.

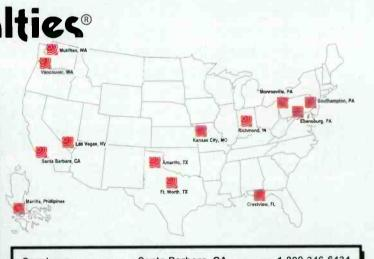
Call the nearest office for more information on even the smallest items you might need. For your added convenience, check out the full line of products and detailed information on each manufacturer by going to RF Specialties.com.

We Continue to Grow for Sound Reasons!



Visa and Mastercard are welcome. Offices Independently Owned and Operated.





Radto magazine

How to build the perfect console.



Start with a flexible routing system that can accommodate all of your facility's audio distribution, along with intercom functions, EQ and dynamics processing, profanity delays, timers, and more. Next, select the right frame size for the router's control surface. Populate the frame with the number of faders you want, along with programmable pushbuttons, countup/countdown timer controls, and meter bridge with extra graphic displays. The result? Your console, exactly as you want it, with the functionality your talent craves and a sleek design that complements the studio perfectly.



Introducing

Where art meets technology

- Multiple frame sizes allow configuration of systems ranging from 2 to 24 faders
- Support for 16-character source names, allowing you to precisely identify a source rather than guessing on unintelligible abbreviations
- Full color LCD screens on each module that provide source information, meters, clocks, timers, delay information, text messages and more
- Programmable backlight colors in ON/OFF buttons alert users to operational conditions or separate faders by source type
- Source selection, bus assigns and other controls with each fader module make operation easier and faster

Logitek Console Router Systems

Available now! Contact us today for more information.

Logitek Electronic Systems, Inc.

 5622 Edgemoor • Houston, TX 77081 USA

 713.664.4470
 1.800.231.5870

 © 2005 Logitek Electronic Systems, Inc.

www.logitekaudio.com info@logitekaudio.com



Resource Guide

A list of some manufacturers and dealers of radio transmitters

AEV +39 051 950 350 www.aev.net

Armstrong Transmitter 315-673-1269 www.armstrongtx.com Bext 619-239-8462 www.bext.com

Broadcast Electronics 217-224-9600 www.bdcast.com

Looking for a new Digital Audio System? Why not try the INNOVATOR

"OMT Technologies has always had a reputation for developing innovative products for the radio industry. We pride ourselves on being the first for so many new digital automation technologies and will continue to give our clients the tools they need to take on the future of radio."

Ron Paley - Founder, OMT Technologies

On-Air Promo builcer for on the fly promos CD Ripper and complete production tools for automation

On-Air studio or Production studio Voicetracking

On-Air Phone bit editor with full production capabilities

Non-proprietary hardware, use any audio card, any PC Supports MP2, MP3, PCM, WMA and Dolby AC31 Live Assist, Satellite or Full Automation

Complete website integration with XML or HTML output

IMediaTouch features:

RDS & HD Radio ready

Gredia ouch

Innovation has been the trademark for OMT since 1984, with an impressive list Industry firsts that have set the stage for the future of broadcast solutions

From being the only true non-proprietary broadcast automation system, to our #1 selling digital logger and our award winning Internet streaming software, our iMedia product lines provide innovative choices for your radio group or station.

Find out why over 1000 radio stations and the top consumer music providers all chose OMT products.



To find out more, call us Toll Free 888 665 0501 or visit www.imediatouch.com

Broadcast Technology 719-336-3902 www.broadcasttech.com

Continental Electronics 800-733-5011 www.contelec.com

Crown Broadcast 800-262-8919 www.crownbroadcast.com

DB Elettronica +39-49-8700588 www.dbbroadcast.com

Decade Transmitters 888-428-4323 www.decade.ca

Delta RF Technology 775-DELTA-RF www.svpa.com

DMT USA 856-423-0010 www.dmtonline.us

Ecreso - RFTS Broadcast +33 556 675 454 www.ecreso.com

Energy-Onix 888-324-6649 www.energy-onix.com

Goodrich Enterprises 402-493-1886 www.goodrichenterprises.com

Harris 800-622-0022 www.broadcast.harris.com

Henry Radio 800-877-7979 www.henryradio.com

Kenneke Communications 541-619-6490 www.kenneke.com

Radto magazine

www.beradio.com

HD RADIO? I'M GOING WITH Moseley.

My challenge is to make the right STL choice for today, as well as for tomorrow. With Moseley, it's no problem.

Check out their **Starlink SL9003Q**-**2SLAN**, the first STL to provide AES digital audio and Ethernet data over the traditional 950 MHz band.

Or add a bi-directional Ethernet LAN extension and serial data link to a new or existing STL with the license-free 900 MHz **Lanlink 900D**.

For T1 lines or license-free 5.8 GHz links, the **Starlink SL9003T1** STL/TSL transports bi-direc-



tional AES digital audio, Ethernet LAN extension, remote control, and telephones.

Your best connection to the future is a smart STL choice today. Take it from me, Moseley will insure that your station is ready for HD Radio and the new digital services of tomorrow.

Give the digital STL experts at Moseley a call for more details.



Dave Chancey 805 968 9621 Bill Gould 978 373 6303 www.moseleysb.com



Resource Guide

A list of some manufacturers and dealers of radio transmitters

Larcan 303-665-8000 www.larcan.com

LPB 877-LPB-COMM www.lpbinc.com

Marti Electronics 217-224-9600 www.martielectronics.com

> Nautel 207-947-8200 www.nautel.com

Nexus Broadcast Products 800-219-7461 www.nexusbroadcast.com

> Nicom 619-477-6298 www.nicomusa.com

OMB America 800-662-4872 www.omb.com

PTEK 408-448-3342 www.ptekpower.com

QEI 800-334-9154 www.qei-broadcast.com

> *R.V.R.* 305-471-9091 www.rvrusa.com

Ramsey Electronics 800-446-2295 www.highpowerfm.com

Rohde & Schwarz 410-910-7800 www.rohde-schwarz.com SBS/Eddystone Broadcast +44 1789 768878 www.eddystone-broadcast.com

Superior Broadcast 800-279-3326 www.superiorbroadcast.com

> Technosystem +39 06 225871 www.technosystem.it

> > **TFT** 800-347-3383 www.tftinc.com

Transcom 800-441-8454 www.trcorp.com

VBEngineering 770-529-6777 www.vernonboyce.org

Broadcast Sales: Mid-South Sales Bob Mayben > bobmayben@usa.net Voice (877) 391-2650

Central Sales Bernie O'Brien > bernieob@earthlink.net Cell (731) 695-1714

West Coast Sales Doug Tharp > dougt@scmsinc.com Sales (866) 673-9267

Mid-West Sales Mary Schnelle > marys@scmsinc.com Sales (513) 899-3036

South-Atlantic Sales Art White > whitearthur@bellsouth.net

Sales (770) 632-1295 North-East Sales

Jim Peck > jpeck001@scmsinc.com Sales (315) 623-7655

Soutt -West Sales Tyler Callis tylerc@scmsinc.com Office (877) 699-9151

ProAudio & Commercial Sound: Southeast Sales Ric Goldstein > ricc@scmsinc.com Voice (877) 640-8205



Sale Price-\$469

Sale Price-\$549

Tascam MD350 Mini Disc *

with free freight, beach cooler,

List-\$585

List-\$549

and Koozies!

and drink Koozies!

TASCAM

1/16



Ask for BOB, MIKE, ERNIE or MATT

Toll FREE 1-800-438-6040 1-704-889-4508 Fax 1-704-889-4540

> CORPORATE SALES OFFICE Pineville, N.C.

While Supplies Last!

www.scmsinc.com e-mail sales@scmsinc.com

Radło magazine

HHB 830 CD Recorder/Player *

with free freight, beach cooler,

www.beradio.com

NEW Digilink Satellite Automation ...

ONLY \$100 PER MONTH

now shipping !!!

The 'Bridge' hardware ...

supplied by Arrakis contains the audio sound cards, routing switchers, and control logic so that the PC requires NO special hardware or setup. This means that the PC can be offthe-shelf, and unmodified so that it is easily serviced locally. The Xtreme 'Solutions' program is per workstation for complete redundancy and backup. Imagine an AM/FM combo with production room for only \$300 per month. With more than 15 years of automation experience and thousands of Arrakis automation systems in the field around the world, Arrakis can provide you with the solution that meets BOTH your business AND technology needs.



Xtreme 'HARDWARE' a 16 x 3 stereo routing switcher, dual PC sound cards, & control logic



SOFTWARE' powerful Windows PC software

Xtreme

for live air, automation, scheduling, and production

No down payment Return at any time Free Factory training Free Hardware support Free Telephone support Free Software upgrades Free Hardware upgrades Free PC and Network setup

the XTREME 'Solutions' program

Xtreme is a complete solution for live & automated On Air Radio systems. Pay one very low monthly fee, and we do the rest. We supply the audio hardware, software, and support, while all that you supply is the PC. Without a large initial equipment investment there is no financial risk or capital expense; the old automation system can be upgraded out of current operating costs. With free system configuration and training you receive the help you need to make a smooth transition to the new system. With free hardware replacement, ongoing repairs are worry free. Free telephone support helps train new staff, and free software upgrades means you have the latest product features at no cost. The only hardware that is not included is the PC computer and we can help you with that too... also for free.

...the risk free automation system XTREME~digilink



now shipping !!! Arrakis

Redefining Derilege

Heritage: (her-i-tij) n. 1. Something passed down from preceding generations; tradition. [ME < OFr. < heriter, to inherit < LLat. hereditare < Lat. heres, heir.]

OR in New York City is a heritage radio station. Signing on Feb. 21, 1922, it was one of the first stations in the United States. Since that time, WOR has broadcast programming to New Yorkers and to national audiences via its syndicated network programming. It is a legacy that its owner, Buckley Broadcasting, takes seriously.

Since 1926WOR had been broadcasting from its 23rd floor Times Square location. It was a premium office space with premium lease prices (not to mention the ever-present traffic issues in that intensely congested part of midtown New York City). A complete studio rebuild was impossible to achieve at the old location. To take one studio or master control off line for weeks at a time would have compromised both local broadcasting and WOR's two national radio networks. After 79 years, it was time to move the operations.

Tom Ray, Buckley Broadcasting corporate director of engineering, and his team began the search for a new broadcast location in May 2004. After numerous site visits, Ray settled on a location less than two blocks from Ground

Zero at the World Trade Center. The site was chosen because.

as Ray explains, "that part of town is really starting to awaken with new businesses and housing. It's a much nicer part of the city, and it met our broadcast and financial requirements. It's really a perfect location for our new facility."

By Matt Sheahar

The new location was not without challenges. The building, called the Trinity Place building, is a city landmark. It was one of the first multistory business buildings in Manhattan. While historically interesting, any changes to the infrastructure had to meet exceptionally strict standards. What might be a simple process, such as putting a generator on the roof, became more complex because of the building's landmark designation.

Give and take

To remain on the airthroughout the move, Ray constructed an STL relay link at the Times Square location because the new location does not have a clear sightline to the transmitter. In addition, Ray decided to continue to use WOR's existing Enco digital audio system. The entire system would have to be relocated to the new facility while broadcast operations continued without interruption.

The routing switcher gets a new twist.

(About five twists per inch, actually.)

Everybody needs to share audio. Sometimes just a few signals — sometimes a few hundred. Across the hall, between floors, now and then across campus. Routing switchers are a convenient way to manage and share your audio, but will your GM really let you buy a router that costs more than his dream car? Unlikely.

If you need a routing switcher but aren't made of money, consider Axia, the Ethernet-based audio network. Yes, Ethernet. Axia is a *true network*. Place our audio adapter nodes next to your sources and destinations, then connect using standard Ethernet switches and Cat-6. Imagine the simplicity and power of Ethernet connecting any studio device to any other, any room to any other, any building to any other... you get the idea.

......



Routers are OK. . but a network is so much more modern. With Axia, your fas and outs are next to the undio, where they belong No frame, no cante, no sweat.



Put an Axia Microphone Node next to your mics and send preamplified audio anywhere you need st, over Ethernet — with no line loss or signal degradation.

Sur Suitu r**adio**•

Axia is alwady working with some great companies. Like Enco Systems, Scott Studios, Radio Systems, Balsyn Technology Group, and Omma. Check Axialaulio.com/parmers/ to find out who's next.

Scalable, flexible, reliable... pick any three.

An expensive proprietary router isn't practical for smaller facilities. In fact, it doesn't scale all that well for larger ones. Here's

where an expandable network really shines. Connect eight Axia 8x8 Audio Nodes using Cat-6 cable and an Ethernet switch, and you've got a 64x64 routing switcher. And you can easily add more I/O whenever and wherever you need it. Build a 128x128 system... or 1024x1024... use a Gigabit fiber backbone and the sky's the limit.

Put your preamps where your mics are.

Most mainframe routers have no mic inputs, so you need to buy preamps. With Axia you get ultra-low-noise preamps with Phantom power. Put a node in each studio, right next to the mics, to keep mic cables nice and tight, then send multiple mic channels to the network on a single Cat-6 cable. And did we mention that each Mic Node has eight stereo line outputs for headphones? Nice bonus.

With a little help from our friends.

A networked audio system doesn't just replace a traditional router — it *improves* upon it. Already, companies in our industry are realizing the advantages of tightly integrated systems, and are making new products that reap those benefits. Working with our partners, Axia Audio is bringing new thinking and

Ideas to audio distribution, machine control, Program Associated Data (PAD), and even wiring convenience.

Are you still using PC sound cards?

Even the best sound cards are compromised by PC noise, inconvenient output connectors, poor headroom, and other

> gremlins. Instead, load the Axia IP-Audio Driver for

Windows® on your workstations and connect directly to the Axia audio network using their Ethernet ports. Not only will your PC prøductions sound fantastic, you'll eliminate sound cards and the hardware they usually feed (like router or console input modules). Just think of all the cash you'll save.

Q--

...

Put your snake on a diet. Nobody loves cable snakes.

Besides soldering a jillion connectors, just try finding the pair you want when there's a change to make. Axia Audio Nodes come in AES/EBU and balanced stereo analog flavors. Put a batch of Nodes on each end of a Cat-6 run, and BAM! a bi-directional multi-channel snake. Use media converters and a fiber link for extra-long runs between studios or between buildings.

Would you like some control with that?

There are plenty of ways to control your Axia network. For instance, you'll find built-in webservers on all Axia equipment for easy configuration via browser. PathfinderPC^e software for Windows gives you central control of every audio path in

your plant. Router Selector nodes allow quick local

source selection, and intelligent studio control surfaces let talent easily access and mix any source in your networked facility.



There's a better way to geaudio out of vour PC. No more consumer grade 'k" connectors – with Axia your digital audio stays clean and pristine.



An Axia digital audio snake can carry hundreds of channels of digital anabo on one shanny CAT-6 cable We know you're not going to miss addering all that multi-multi-



Control freaks of the world, repoice: intelligent Axia mixing surface give anderst complete constrol of their working environment. Recordjour studios instantly and assign often-used sources fust where they're most useful.



"This sounds expensive." Just the opposite, really. Axia saves money by eliminating distribution amps, line selectors, sound cards, patch bays, multi-pair cables, and tons of discrete wiring — not to mention the installation and maintenance time you'll recover. And those are just side benefits: our hardware is about half the cost of those big mainframe routers. That's right... half. Once you experience the benefits of networked audio, you will never want to go back. <u>AxiaAudio.com</u> for details.



(6) YOO4 TI S Corp. All rights reserved. Asia, the Asia logie T1 course the Lowever Ligo, Telon, and the Telos logo are trademarks - r registeres trademarks of TLS C. TP All other trademarks and lakenesses are property of their respective owners.

and here...

WCBS NewsRadio New York, NY StudioHub+ connects the Klotz Digital Vadis platform with **Prophet Digital** Delivery in 7 studios.





WXPN/World Café Philadelphia, PA StudioHub+

connects the Logitek Numix consoles with RCS Digital

Delivery in 7 studios. StudioHub-/is here...

and here...



Radio Free Europe Washington, DC StudioHub+ connects the Klotz Digital Vadis platform with D.A.V.I.D **Digital Delivery** in 4 studios.





WTOP Radio Washington, DC StudioHub+

connects Pacific Recorders' VistaMax consoles with ENCO digital delivery in 3 studios.



Nassau Broadcasting Southern New Hampshire StudioHub+

connects Radio Systems' Millenium Consoles to Scott Studios' Digital Delivery in 9 studios.



and here...

XM Satellite Radio

Washington, DC StudioHub+

connects the Klotz Digital Vadis platform with Dalet digital delivery in 80+ studios.

working in these prestigious broadcast facilities and hundreds of others across the country.

and here...

KRCW Radio Santa Monica, CA StudioHub+ connects the Klotz

Digital Vadis platform with Dalet Digital Delivery in 7 studios.

WIP News Talk Radio Philadelphia,PA StudioHub+

connects SAS Rubicon surfaces and 32KD switcher with BE AudioVault in 8 studios.

StudioHub+

is the CAT-5 shielded wiring solution for plug-and-play connectivity of every analog or digital device in your facility. Save time and money on and make your next installation fully digitalready with StudioHub+. Call today for

a free custom configuration and a certified installer in your area.



manufactured by Radio Systems, Inc. 601 Heron Drive, Logan Township, NJ 08085 phone: (856) 467-8000 Fax:(856) 467-3044 www.radiosystems.com

Redefining a heritage



Dr. Joy Browne (left) originates her show from one of the three talk studios in the new WOR facility.

With the location chosen, Ray then had to begin designing and engineering a facility that would meet the requirements of WOR's local and network programming. There were several basic needs established for the new studios. The facility needed to stand up to the rigorous uses of the station and provide a durability that would stand the test of time. Because broadcast technology is constantly evolving, the new studios had to allow for change in the future. This included the ability to route data in addition to audio, because WOR sends cues to the satellite uplink for network feeds. The facility needed redundant backup systems that would prevent any single point of failure. Finally, the console and routing system would need to be tightly integrated.

It was obvious that state-of-the-art technology was essential. With these criteria in place, it was time to make decisions.

Each on-air studio/control room combination had to be identical. Each studio has the same equipment complement, the same number of microphones and the same capabilities. In this way, no one talent can own a studio, as was the case at the previous location.

To handle the systems integration, WOR chose Creative Studio Solutions of Colorado. Ray was familiar with CSS' work for major broadcast organizations around the country and wanted a team with the experience and technical acumen required for this significant transition.

WOR already had an existing new technology infrastructure in place. The station has transmitted an HD Radio signal since 2002, and added AM stereo at the beginning of 2004. The station streams its programming online.

According to Ray, the most significant new technology that was integrated into the new studios was the Axia Smartsurface and Livewire System. This was the first large-scale implementation of the new system. At WOR's old facility, the router controls were located

New! StudioDrive-USB!

Use StudioDrive's new **USB MicroSound** option for a quick and easy connection to your PC or laptop. You'll get supero digital audio...and no soundcard is needed. Just load your editing or automation software, plug in the USB cable, and go!

StudioDrive with USB is perfect for

Newsroom

- Desktop automation
 Self-contained remotes
- Production suite
- Emergency studio

Now in stock at all Henry Engineering dealers



Radio magazine

www.beradio.com



The facility is built around the Axia audio network. This is one of the conrol rooms.

outside the studios. Now, routing functions are not only within the studio, but within the console surface.

"With the ability for a user to load his own settings into the consoles, and with each studio being identical, there is no problem moving a show into a different room," said Ray.

The Axia system uses standard Ethernet switches to connect the control surfaces and utility products.

Design decisions

WOR's new facility, while in a nice part of New York, is located near a high school. The studios face an alley frequented by teenagers going to and from school. Because of the noise emanating from the alley below, additional sound isolation was needed so that Dr. Joy Browne's program would not include a detailed background discussion of how bad today's school lunch was. Ray says the station took a page right out of the Lucas Sound THX manual. The building's historical status prevented any exterior work to be done to the existing singlepane windows. Instead of replacing the windows, a duplicate window frame was made and then installed on the inside. This preserved the historical look and added a second pane of glass. While Ray concedes that the technology isn't cutting edge,"it



Each talk studio can comfortably seat a host and three guests.



www.beradio.com

Radło magazine



is a system that works very well."

WOR chose Studio Technology for studio furniture. StudioTechnology worked with the station to create



The technical operations center and master control room is the central point of the studio installation.

a custom studio furniture design that provided each studio with the needed functional and aesthetic requirements of the facility. The new studios went live On May 4 without a hitch. Dr. Joy Browne

was on the air giving advice across the country, WOR delivered news and weather, commercials were played and the production studios were in use. It was by all standards an extremely successful move.

Added benefits

The result has been better than Ray had hoped.

"The cleanliness of the audio makes the IBOC signal sound fantastic," said Ray. There is no more IM distortion and audio coloration or masked ground loop hums to deal with. Plus, with the ability to route data, we should be able to start taking advantage of Program Associated Data in the near future."

The heritage of excellence continues at WOR. With 83 years of broadcast history and counting. Tom Ray is aware of that history. While moving the station forward to the future, the station was mindful of the past. With its long history with New York, the station wanted to do its history proud. Ray notes,"I think that we have done that."

Sheahan is communictions manager with Creative Studio Solutions, Wheat Ridge, CO.

Photos by Andrew Rosenberg unless indicated.



Best of all, our customers tell us that the money they save running the X-1000B pays for itself with

the-air with the X-1000B. Call or email for a users list and decide for yourself why owning this transmitter is a no-brainer.

ARMSTRONG Tei 315-673-1269 / sales@armstrongtx.com / www.armstrongtx.com • HD Radio is a registered trade mark of iBiquity Digital Corporation

Equipment list Broadcasters General Store Adobe Audition 1.5 Air Tools 6200 Aphex Compellor Audioarts R-60 Axia Livewire and Smartsurface Belar modulation monitor system Belden wire and cable, CAT-6 Comrex Vector Crown D-75 Denon DCM-280P Denon DN-920 Electro-Voice RE-20 Electro-Voice RE-27 Enco DADpro32 ESE clock system ESE GPS master clock Eventide Harmonizer HHB CDR830 HP Procurve Ethernet switches **JBL 4408A** Kenwood HD Radio receiver Neutrik connectors O.C.White mic booms Omnia 6 **OMT Quickpix** Orban 8200ST RCS call screener Studio Technology furniture Telos 2×12 **Telos Profiler** Telos Zephyr Xstream Titus on-air lights

34 July 2005

Radio magazine

www.beradio.com

Facility Focus the technology behind WOR

Comrex Vector

Nobody does remotes like Comrex. That's why leading broadcasters and broadcast facilities like WOR Radio put Comrex on the line. WOR depends on the versatile Vector POTS audio

codec to deliver rock-solid connections with up to 15kHz frequency response over standard POTS lines. The Vector offers the functionality of a four-channel mixer with three headphone outputs and a line-level output. The Vector's universal features make it ready for remotes from across town or across the globe. Users will be up and running in minutes, thanks to Vector's logical front-panel control su face, large LCD screen and wealth of practical features. The audio quality scales automatically to compensate for poor prone lines, keeping you connected and on the air. It also includes a coupler mode to allow you to place standard phone calls.

www.comrex.com 800-237-1776

Broadcasters General Store



Since 1979, BGS has supplied broadcast equipment to radio stations, ranging from the smallest facilities to legendary stations like WOR. BGS was the primary dealer on the WOR rebuild project, supplying nearly all the new equipment ranging from the entire Axia networked audio system to the rack screws. According to Tom Ray "if you need it, BGS has it, and the antibiotics to deal with it." With offices around the country, there's always a knowledgeable broadcast professional ready to help you, whether it's a complete studio rebuild or a handful of connectors. BGS takes care of everything from the big stuff to the little stuff.

ENCO Systems DAD



More and more leading broadcasters like WOR are counting on ENCO for digital audio delivery and automation. ENCO's DAD product family provides unparalleled flexibility to meet broadcaster's needs ranging from fast-paced talk-formats and live TV, to fully automated

radio programming. When audio content counts and your reputation and revenues depend on it, ENCO is your ideal broadcast automation partner. Contact ENCO to learn more about how DAD can help you build revenues and reduce costs.

WWW.enco.com 800-enco-sys

BeldenCable Cables



Belden MediaTwist cable #1872/7989R and Brilliance Line Level Audio cable #8723 provide superior audio performance, while Belden's 51-pair Control and Instrumentation cable #8751 offers exceptional

control functionality. MediaTwist is a four-pair, 100Ω , 23 AWG UTP cable offering CAT-6 or better performance. The conductors of each pair are bonded together to maintain theirspacing and orientation despite the rigors of installation (Installable Performance). Bonded-pairs offer stable impedance performance and excellent crosstalk characteristics, or noise cancellation. MediaTwist is ideal for multimedia brcadband IP networks such as Axia; Brilliance #8723 and #8751 are low-capacitance cables with superior shielding constructions that meet Belden's exacting standards. All cables are backed by ε 10-year guarantee.

www.belden.com 800-Belden-4

ADVERTISEMENT

Radło magazine

Field Report

Neumann BCM 705

By Doug Irwin

've always considered Neumann microphones to be the "gold standard," but I've had little experience with them (save the U87). Georg Neumann founded the company in Berlin in 1928, and over the years developed and introduced 90 microphone models. Sennheiser took over the company in 1991 and has taken excellent care in maintaining the Neumann brand; Sennheiser has also facilitated a marked increase in the ability of Neumann to produce enough units to lower the price point and to likewise build up Neumann's marketshare. The TLM-103. the KMS-105 and the newly introduced BCM 104 come to mind; but unlike those three. the BCM 705 is a dynamic microphone-the first ever built with the

Neumann name.

The transducer element itself in the BCM 705 is a variation of the Sennheiser MD431; the capsule has been redesigned to reduce tolerances in frequency

response and sensitivity. The microphone is designed

for "speech reproduction at close range" according to the user manual. The capsule and the microphone itself are elastically suspended so that structure-born noise pickup is minimized; and, of course, the microphone is designed to be used with standard mic booms.

The hypercardioid pattern is obviously important in a studio environment because of the typical physi-

cal arrangement; you want to hear the announcer while not hearing much "slapback" from windows, the console and computer monitors. Figure 1 shows the patterns vs. frequency. My experience in a physically small studio was that pickup off of the backside of the mic was not a problem. As you can see from Figure 2, the free-field response of the mic has a substantial low frequency roll-off. This compensates for the proximity effect and gives the mic a fairly flat lowfrequency response in the near field.

We tested this mic against a ubiquitous dynamic mic and against a Neumann BCM 104 (condenser). As a dynamic it is not as sensitive as the condenser but had about the same output level as the other dynamic mic. (When you use a dynamic mic you will need to build up a bit more gain in your mic preamp, which will be noticeable in the output as a higher noise floor.)

Installation

As you can see in the picture of the mic, it is meant to hang vertically from the mic mount. The headgrill can be unscrewed from the remainder of the body of the mic with a few clockwise turns, and can then be easily cleaned with mild soap and water. Neumann sells the headgrills as

Performance at a glance

Hypercardioid pickup pattern Bass response designed to compensate for proximity effect Good sensitivity (1.7mV/Pa = -55.4 dB; ±1dB) Integrated pop screen Removeable headgrill for easy cleaning

> accessory parts, so each jock could have his own. According to the user manual, the pop filter, which is inside the headgrill, can also be removed and cleaned with care—not something jocks are going to do of course.

> We tested the BCM 705 in a typical broadcasting environment—a small studio otherwise known as Edit 2 at Sports Radio 950 in Seattle. This room is about 7'×7'. The other two mics used in the comparisons were the Neumann BCM 104 (which has the same physical characteristics as the BCM 705) and the ever-present Electro-Voice RE-20. All three mics were fed in a to a Mackie 1202 VLZ. Gains were trimmed to be identical from mic to mic by impressing each mic with a fixed sound-pressure level at a fixed distance, and setting gains to produce the same output level. The channel muting buttons were used to ensure that only one mic was heard at a time and that the gain settings would not be touched. The output of the Mackie was then routed through our normal mic processing into a small console, driving headphones.

> The BCM 705 had a sound characteristic somewhere between that of the RE-20 and that of the condenser; there was not a pronounced low-frequency build-up and thus it sounds less rich on the low end than the RE-20 or



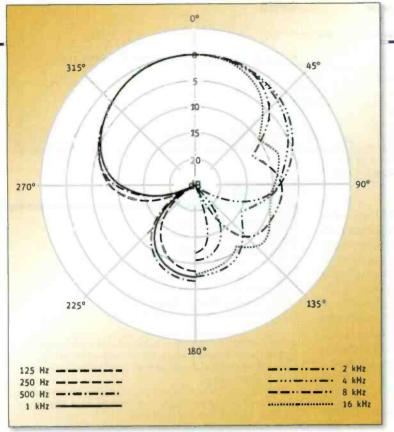


Figure 1. The mic's polar pattern at various frequencies.

Ram Broaccast Systems builds studios for most of Nerth America's major networks, group stations, and news organizations.

Ram offers comprehensive studio design, fabrication systems integration, and components. Put Ram's 35 years of

experience to work for you:

Stucio Design & Fabrication

Pre-Wirec Systems
Broadcas: Furniture

Switchers
Metering
Amplifiers

• Wire & Cable

• Used Equ pment

And More!

Racks
 Accessories

the BCM 104. It had high frequency content much like the condenser, but noticeably better than that of the RE-20. In my opinion, it provides a realistic and pleasing reproduction of one's voice. We also tried it on a voice-tracked show on one of our FM stations using the same mic processor settings as the condenser mic we normally use (except for more overall gain) and over the air it acquitted itself well.

Mostbroadcastengineers have a favorite microphone and mic preamp and processing combination—many long established—but there have been changes and new

R A M

RAM Broadcast Systems WWW.ramsyscom com 800.779.7575

www.beradio.com

Design » Build » Installat on Radio and Television Studios

Field Report

ww.beradio.com

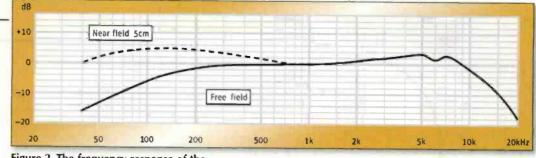


Figure 2. The frequency response of the mic in a free field (per IEC 60268-4 into 10kΩ).

trends in both during the last 10 years or so. Whether or not a mic sounds good or not is totally subjective; and what one person thinks sounds great may be anathema to the next person. In any case, if you are about to start auditioning microphones, then I recommend the BCM 705 for your list of candidates. It is a welcome addition to the Neumann product line. Broadcasters with reservations about the use of condenser mics in a broadcast environment should pay it special attention.

Irwin is director of engineering for Clear Channel Radio in Seattle.

Neumann



Editor's note: Field Reports are an exclusive Radio magazine feature for radio broadcasters. Each report is prepared by well-qualified staff at a radio station, production facility or consulting company.

These reports are performed by the industry, for the industry. Manufacturer support is limited to providing loan equipment and to aiding the author if requested.

It is the responsibility of Radio magazine to publish the results of any device tested, positive or negative. No report should be considered an endorsement or disapproval by Radio magazine.

12000 SERIES - AMALOG CONSOLE

- MODULAR CONSOLE 8, 18, G 28 CH MAINFRAMES
- ONLY ... \$4,695

12K18-12 \$4.695 MSRP



WHY PAY MORE AND GET LESS ?

970.461.0730 www.arrakis-systems.com

ererer



ZERO to 6 MILLION POUNDS OF THRUST. OH BABY!



When our clients say they need our cases to withstand "extreme conditions", they mean it – enduring the hottest heat, the coldest cold, from zero gravity to hundreds of G's. ZERO cases and enclosures keep their contents safe and secure to the edge of the earth – and beyond.

ZERO. Unparalleled Protection.

www.zerocases.com 1-800-500-ZERO (9376)

Field Report

Great River Electronics MEQ-1NV By John Landry



ith the widespread acceptance and use of digital editing systems in radio production, the need for new stand-alone microphone preamps has grown. Most digital editing systems have a built-in mixing capability. In addition, many broadcast facilities are installing signal routing systems that can mix. Without a conventional broadcast console to provide one, the need for a stand-alone microphone preamplifier has grown.

Great River Electronics has been making high-quality preamps for a long time, to much acclaim in many recording studios and production houses. In addition, the 10dB range. On the bench we set the range to 40, as the instructions indicated, and all tests were conducted here. There are switches on the front panel to select phantom power, input impedance and output termination.

Because the microphone preamp plays a critical role as the first step in any recording or broadcasting system, it follows that its specs should be as close to ideal as possible with regard to noise and frequency response. Most amplifiers are not ideal and much has been written about how different amplifiers have a different sound. For this article we tested the MEQ-1NV on the bench, and then made some qualitative tests using speech with a few varied microphones. These tests were recorded on a DAT tape and later played through a few different sets of monitors.



Performance at a glance

Four-band parametric EQ 1/4" TRS send and receive jacks XLR inputs and outputs Transformer-balanced I/O Rackmount ears and rubber feet supplied Continuously adjustable gain from 70dB to 0dB Zero to 20dB attenuation 18dB per octave low frequency roll-off Built-in power supply Discrete semiconductor circuit design

> company has designed custom analog electronics, and among its customers are the CBS Radio Network and Minnesota Public Radio. The MEQ-1NV is a standalone preamp and a separate equalizer in a 1RU package.

> The MEQ-1NV comes in basic black. Right away the bright blue power on LED on the mic preamp is a sign that this is no ordinary black box. The preamp features a large gain selector knob, calibrated in 10dB steps from -70 to +20 with a smaller gain pot next to it that sets the gain within that

Great expectations

The frequency response was as expected. With the termination turned on, we measured less than 0.2dB change in the output from 20Hz to 20kHz. It was only off 1.25dB at 40kHz. The distortion measured was 0.014 percent at 1kHz. With the termination turned off, the response changed slightly,with almost 1dB lost below 100Hz and 2.05dB gained at 45kHz. The weighted noise floor at 120Hz measured at -104dB terminated. The published noise spec is equivalent input noise of -128dB or better. This figure includes the amplifier's gain as well as the measured noise floor level. Our test results are considerably better than that.

Next we fed it with a 1kHz square wave and turned on

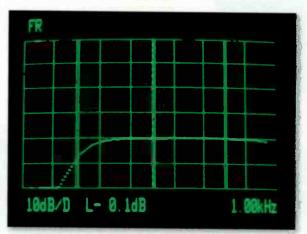


Figure 1. The response with all the bands disabled and the low frequency roll-off filter set to 150Hz.

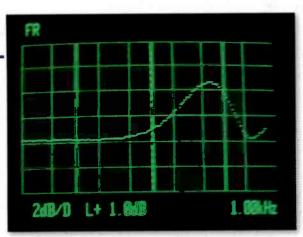


Figure 2. The response with only the midrange band in use with the broad bandwidth selected and a slight 4dB increase.

the termination. Some tilt was observed at 100Hz and there was some rounding at 20kHz, but the results are good for a transformer-balanced circuit. The square wave performance without the termination on was not pretty.

The four-band equalizer is every bit as good as other legendary units. One advantage the MEQ has is that each band can be disabled individually. Our frequency sweeps were made using a Sound Technology 1510A analyzer. With all other bands disabled, the low frequency roll-off filter was set to 150Hz, and the results are in Figure 1. This setting would tame the wildest morning zoo jock. Figure 2 shows just the midrange band in use with the broad bandwidth selected and a slight 4dB increase. Figure 3 shows just the high equalizer in use, with the shelving mode on and the gain set for a 12dB cut.

In the end we recorded speech with three microphones: an EV RE-20, an AKG C-1000 and an AKG Solitube to check the preamp's sound coloration. With the big gain knob set for 40dB, the results with all three mics showed little coloration. The instructions pointed out that the sound would be different depending on the settings of the two gain knobs, so we played. Indeed, the coloration as we heard it was noticeably different when using the low gain as it was for higher gain. And likewise, removing the termination produced a totally different sound, which was especially pronounced in the recordings done with the RE-20. We did not have a guitar handy to check the instrument input, but this amplifier would make an excellent direct box for recording.

Great River has a great product in the

Series 10 99,999

Purchase a system from BSI with the confidence that you're buying years of research into what makes an automation and harddisk play out system reliable, powerful and versatile. Dell Computers with 3-year on-site warranty, professional AudioScience multi-output sound cards and BSI software make a great combination.

Our team of broadcast professionals installs and configures your system so that everything is ready to run out of the box. We include telephone training to help you get started, and the Series 110 comes with a full year of standard telephone support and software upgrades. For added peace of mind, software mirroring synchronizes your machines, so that changes made on one computer are reflected on the other.

BSI systems are used in stations across the US and around the world.

Thousands of users have discovered how easy and versatile BSI software really is. Test and try before you buy.

Broadcast Software International 1925 Bailey Hill Road, Suite A, Eugene, OR 97405 www.bsiusa.com 888-BSI-USA1 (888-274-8721) info@bsiusa.com

Para el español, llamada Felipe Chavez, Distribuidor de los E.E.U.U. (916) 368-6332 fchavez@ommedianet.com



vw.beradio.

www.beradio.com

Radło magazine

July 2005 41

Field Report

vw.beradio.com

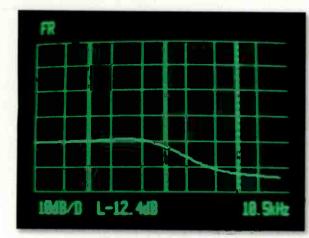


Figure 3. The response with only the high equalizer.

MEQ-1NV. The internal circuitry is discrete, using top-notch transistors such as MPS A10/A18, BC5508 and TIP41. Interstage coupling capacitors are high quality Panasonic HFS electrolytics. There is only one op-amp in the mic preamp, and it drives the unbalanced output. The equalizer uses tuned RC circuits and similar

quality semiconductors, and has no op-amps. It is a must for critical recording, and would be excellent in the air studio for that major-market sound. Such quality comes at a price (\$3,300), but it is worth every penny if you want an outstanding sound.

Landry is a maintenance technician at CBS Radio/Westwood One Technical Services, New York.

Great River Electronics

P 651-455-1846

F

- 651-455-3224
- W www.greatriverelectronics.com
 - gre_info@minn.net

Editor's note: Field Reports are an exclusive Radio magazine feature for radio broadcasters. Each report is prepared by well-qualified staff at a radio station, production facility or consulting company.

These reports are performed by the industry, for the industry. Manufacturer support is limited to providing loan equipment and to aiding the author if requested.

It is the responsibility of Radio magazine to publish the results of any device tested, positive or negative. No report should be considered an endorsement or disapproval by Radio magazine.

Unchallenged in **Quality and Dependability**



Since 1943 ERI has served the radio broadcast industry with products of the highest quality and dependability. At the dawn of a new millenium, ERI continues to raise the bar setting the standard for radio broadcast systems.

When your project demands the best, choose the reputation you can trust.

LYNX[™] Dual Input Side Mount FM Antenna for IBOC Operations

ELECTRONICS RESEARCH, INC. Call Toll-free at 877-ERI-LINE · Visit Online at www.erlinc.com



"There are sound reasons why Kintronic is on the label of every directional facility | am responsible to maintain.

After Installing a new Kintronic Wide-Band Directional Antenna System, Gary Ellingson said:

"Military specifications, craftsmanship, conservative design, precision, geometrically balanced; these are just a few terms I would use to describe phasing equipment from Kintronic Laboratories.



With Kintronic on your DA team, a successful and maintainable system is a realistic goal."

AM Antenna Systems





423.878.3141 fax 423.878.4224 Email: ktl@kintronic.com www.kintronic.con

"The NAB Radio Show[®] is a great place for the busy station owner or manager to find out what new developments are on the technical horizon, or to shop for the broadcast necessities. The last time the Radio Show was in Philadelphia, I was able to do some comparison shopping for digital automation systems. It gave me a head start on our project, saved a lot of time and led to a major purchase of our new operating system."

> **Steve Newberry** President/CEO Commonwealth Broadcasting Glasgow, KY

Rall Listen, Learn, Profi



Special offer for NAB Members Only! SEPTEMBER 21-23, 2005 PENNSYLVANIA CONVENTION CENTER PHILADELPHIA THE NAB

> Register and Book Your Hotel Rooms Online Today! www.nab.org/conventions/radioshow

Portable affordable

By Chris Wygal

Non-commercial, medium market and small staff; These are the ingredients for a sports broadcast crew that must keep the bells and whistles to a minimum. And it's the case at WRVL, the 50,000W flagship station of the Flames Sports Network, a broadcast service of Liberty University. The voice of the Flames, Jerry Edwards, has taken his small broadcast crew across the country since 1981 with frequency extender and headsets in hand, making NCAA Division I football and basketball available to listeners in the Lynchburg and Roanoke, VA, markets.

In May 2002 I came to WRVL to take on studio engineering and programming. We wanted to improve the overall sound of the football broadcasts, so Edwards' trusty frequency extender was put away, and the need for new equipment reared its expensive head. My goals were to improve the home-crowd ambience, put a pre-game crew on the concourse of the stadium and make our sideline reports easy to hook up. I also wanted to get the game in stereo back to the station. But how do we do this with a budget that leaves little room for sports broadcasting? It comes by doing a lot with little, even if you have to make it yourself.

Right away I knew that we would need more mics. The Liberty University football team draws a home crowd of about 10,000 into A.L. Williams Stadium, and I wanted listeners to hear that ambience. At most large football venues, you'll find microphones placed on the sidelines, in front of the crowd and on TV cameras to create an effects mix. With this in mind, I picked up two Audio-Technica AT815b

shotgun mics and positioned them together on top of the press box, pointing them at each 20-yard line. Not using the typical X-Y miking pattern isn't a problem in this situation because of the distance of the source. Any potential errors in phase are minimal. At \$300 for each AT815b, I've captured a great effects mix for only \$600. Of course in the future, having a guy on the sidelines with a parabolic set-up is a must.

We use Beyer DT190 headsets for the play-by-play announcer, color commentator and statistician, and I use a set as well for talkback. These older units had always been in the arsenal, so I didn't have to purchase new headsets. They work extraordinarily well and when purchased they sold for about \$300. Our color commentator is on the sidelines, and making sure he is clean and clear for the entire game is key. I decided to go wireless with the Sennheiser EM100 UHF receiver system and a SKP100 UHF wireless plug-on transmitter. The transmitter easily snaps onto a headset mic cable. We sometimes set up in stadiums where the booth is a good distance from the sidelines, so I picked up the Sennheiser directional yagi antennas to go along with the wire-





less rig. Wireless audio is an all-or-nothing case as far as quality is concerned, and a good solid system that can handle long distances is vital. The complete wireless system cost about \$660.

The three headsets and the pre-game feed are processed on two Behringer MDX1400 Autocom Pro units that provide great level control and good full sound on four channels, and for only \$138. Two other Autocom Pro units are used in the signal chain back to the station, but I'll talk about that later.

Each member of the broadcast team hears a different mix in his headset. This is accomplished through a Behringer HA4600 headphone amp. It has four separate amps, sending a program feed and an aux mix to either ear in the headsets. With this feature, I can cue and talk to individuals, or everybody at once. The HA4600 offers tons of versatility and only costs \$88.

The booth headsets connect through a homemade snake. I hated the idea of purchasing a pre-fab snake that would have had too many or too few of the features I needed. So I headed to the home improvement store and picked up a PVC electrical workbox on which I mounted the appropriate XLR and ¼" jacks. The jacks came out of an old mixing console. From the box, I ran six-channel Gepco snake cable and fanned the other end with XLR and ¼" plugs. The colorful fanned end connects to a homemade panel that holds XLR and ¼" jacks on the back of the equipment rack. This facilitates locating the headphone amp separately from the mixing board. The headphones and their mics are split from the back of the panel, to the headphone amp and mixing board respectively. The cable was \$40, the chassis mount jacks were free, the box was \$7, and a wire connector was \$2. This is a great 30-foot headset snake for just under \$50 and it's as rugged as anything you'd get in a catalog. There's nothing wrong with being frugal, and becoming a friend of local electronics suppliers is a must in the frugality department. Getting parts and accessories at cost will obviously save dollars. Never throw away a console without first stripping it of valuable parts.

A Behringer UB2222FX mixing board is the heart of the setup. This board features eight mic inputs and four stereo line-level inputs. It provides three auxiliary outputs and two sub-outputs, allowing for separate headphone mixes and submixes to send to the PA system and the speaker system out on the concourse. It is also equipped with pre-fader listen on each channel, which gives us the opportunity to chat during breaks. Effects and processors can be inserted on channels one through eight. Because of this feature, I designed a talkback button using a small Radio Shack project box and switch. When I plug the switch into the insertion point on channel eight (my headset mic) I can leave the channel on, and simply push-to-talk when I need to speak to someone. The UB2222FX costs about \$289.

On-site playback

For game elements playback, l use a Tascam MD-301 mkll Minidisc deck, which sells for \$375. For quick clips and instant replays, l use a 360 Systems Instant Replay unit, which costs \$2,700. For off-air monitoring, l bring a Shurwood FM/AM receiver from home.

I work in the Flames Sports Network home radio booth behind the play-by-play announcer and statistician, and our pre-game and halftime crew works from a setup on the concourse in the stadium. This idea came about when we decided the broadcast needed some face-to-face exposure with the fans. The pre-game guys use

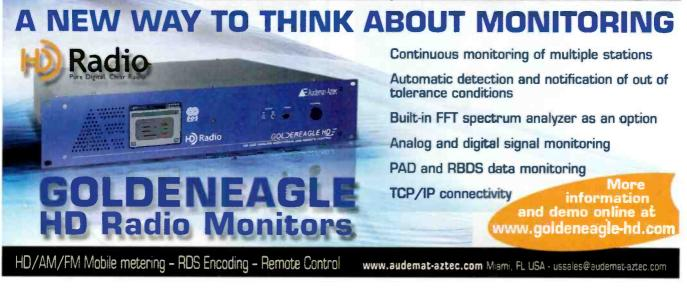


The equipment set up and ready for the game.

a Mackie 1202-VLZ mixer that picks up an IFB feed from me for their headsets. They use Audio-Technica ATM31R hand-held mics (which has been replaced by the ATM31a), and basic Sennheiser headphones bought as a five-pack for \$89.1 set up two powered Behringer B300 loudspeakers so the nearby concourse crowd can hear the entire broadcast live. Both speakers and stands cost \$778. The Mackie board goes for about \$400. Comparable ATM31a mics cost about \$140 each.

Sending the pre-game and halftime material from





www.beradio.com

Portable affordable



The flying snake uses CAT-5 cable and a run of Belden 9451.

the concourse to the booth was a challenge when the idea was first conceived. The guys needed an IFB feed, the loudspeakers needed a complete broadcast mix and their program material needed to get to the booth. They also needed computer network drops for two laptops. I constructed a snake with three CAT-5 and one Belden 9451 run, attached it to some nylon rope, and flew it overhead from the press box to a light pole that is adjacent to the concourse pre-game setup. This prevents fans from tripping on or damaging the cables. It's truly an ugly combination of cabling, but it was an inexpensive route for data and audio. The IFB and loudspeaker feeds are sent through one CAT-5, using three pairs for unshielded, balanced audio. One pair is split and used for pin one in both feeds. I put six-pin XLRs on both ends of the CAT-5 and built adapters to fan out to the headsets and loudspeakers. I wanted a shield on the program material coming from the concourse, so I sent it through the Belden 9451. The other two CAT-5s carry the network links out to the laptops. The audio to and from the concourse across the flying snake is clean. I'm a firm believer that CAT-5 cable is a cheap and effective means for carrying analog audio.

The backhaul

So how do we get all of this home game material back to the studio in stereo? Through cooperation with the folks at the campus PBX, I secured two dry copper pairs from our press box to the control room back at the studios. We're lucky in that respect, in that the lines are free, and our studios are on the same campus as the stadium. However, the line-level audio runs across nearly two miles of unshielded copper wire. There's a lot of uncharted territory in sending audio over that much cable, and the complications are endless. My theory is that signals leak into the unshielded copper at countless points along the line, and ridding the inherent sizzle and hum is nearly impossible. However, to overcome the noise and buzz on the lines, I use the Behringer Autocom Pro MDX1400 on





The stereo shotgun mics are pointed at the 20-yard lines at each end of the field.

both ends. The stadium unit spits our program material out at nearly +20dB. The studio unit pulls the signal back down to a usable +0dB, and through some compression, gives us a punchy game sound, even before the station processing. Thus, I've worked the S/N ratio to our favor. This is somewhat an unconventional approach, but the line is clean and sounds great at game time.

All of the equipment is connected using standard microphone cables and other pre-fabricated cabling or self-built adapters. Because random cabling needs happen during every project, budgeting these accessories is difficult. When equipment purchases come along, I usually throw in some XLRs and other things on every requisition.

During a period of four years, The Flames Sports Network

spent just under \$10,000 to achieve a football broadcast sound that could have cost thousands more. By building my own cabling when possible and buying solid equipment, we have achieved a great on-air product. The more expensive, wellknown equipment is always preferable, and if the funds exist, then by all means, get it. We've found however, that custom-built equipment and a little creativity go a long way, and can save the checkbook in the process.

Wygal is studio engineer and on-air programmer for WRVL at Liberty University, Lynchburg, VA.



The homemade snake uses a PVC electrical box.



gh Voltage Rectifiers Nobody Knows Them

Better Than We Do Once again, HV Components/CKE brings you a reliable retrofit rectifier package for your transmitter that saves you money and delivers the performance and reliability you've come to expect from us. Our Model 51016 shown here Is a three-phase 'ull wave bridge designed to easily drop into your AM, FM cr television transmitter. Conservatively rated for power supplies of up to 12 KV and 9 amps output,



www.beradio.com

Radło magazine

WE HAVE

RECTIFIER

New Products

By Kari Taylor, associate editor

CD burning software Acoustica



MP3 CD Burner version 4: Version 4.0 automatically applies a fade out to incomplete songs so that it sounds like it naturally faded. The software will warn the user that it is incomplete by displaying the symbol next to it. This version will automatically analyze and determine if any song needs its level boosted to increase perceived volume. Many songs have extra silence, applause or advertisements. It is possible to remove them directly in the software by selecting the sound and then clicking the mixing button. The burner no longer requires users to convert to WAV files. All effects, processing and adjustments are burned on the fly.

559-692-2224; fax 559-692-2214; www.acoustica.com

Audio master/mixdown recorder Tascam

DV-RA1000: This high-resolution audio recorder includes DSD recording to DVD up to 192kHz/24-bit. The recorder features Sony's DSD format, the basis for audiophile



Super Audio CDs, as an available recording format. Its I/O includes balanced XLR connections AES/EBU and SDIF-3.and it records standard CD-DA, WAV and DSDIFF files to CD and DVD discs. Advanced features include a USB 2.0 connector, RS-232 serial control and multiband compression and EQ. 323-726-0303; fax 323-727-7635 www.tascam.com; tascamlit@tascam.com

Exposure safety signs Richard Tell Associates

RF hazard signs: Three basic sign designs are available including notice, caution and warning versions. Designed for tower applications, the sign puts climbers on notice that RF fields near some antennas on the tower may exceed FCC rules for



be trained for working in RF environments and that they should use a personal RF monitor when working near active antennas.

702-645-3338; fax 702-645-8842; www.radhaz.com; rtell@radhaz.com

Spectrum analyzer Rohde & Schwarz

FSH6: The internal preamplifier of this analyzer provides a frequency range from 100kHz to 6GHz. The unit offers an average noise level typically of -135dBm (RBW 100Hz). Other features of this product are a 0.5dB level accuracy up to 6GHz, resolution bandwidths of 100Hz to 1MHz and a wide range of detec-

tors: sample, max/min peak, auto peak and RMS. 410-910-7800; fax 410-910-7801 www.rohde-schwarz.com: info@rsa.rohde-schwarz.com

Audio editor Sydec Audio Engineering

Soundscape Editor 4.0: This graphical interface is user-configurable and is the working environment for all Soundscape 32 and Soundscape 16 DAW configurations. It runs on Windows 9x/ME/NT4/2000/XP. It relies on the DSP in the Soundscape 32 or Soundscape 16 hardware for all audio processing, mixing, DSP effects, and disk handling and synchronization. Parts can be recorded to any one of 256 virtual tracks. During tracking the system responds like a tape recorder, with the non-destructive punch in/out, loop recording of multiple takes. The transport buttons can be controlled from the on-screen transport bar, the computer keyboard or a hardware control surface. Audio tracks can be armed for recording from the Arrange window the computer keyboard, the Mixer window or a hardware control surface.

+32-3-7650098; fax +32-3-7650104; www.sydec.be; info@sydec.be

Cobranet interface Audio Science

ASI2416: A modular 1RU Cobranet interface, this interface can be populated with four function specific modules, allowing as many as 32 channels of analog



or AES/EBU I/O and 64 relay-based GPIO outputs and 64 opto-isolated inputs. Each module has an interchangeable connector portion that may be configured with a pluggable terminal block, Studiohub or a standard 50-pin Centronics connector interface compatible with Audio Science's sound cards. The base unit features 16 channels of Cobranet I/O and a Texas Instruments 32-bit floating point DSP that allows switching/mixing and broadcast specific features such as tone decoding. A graphic display on the unit's front panel displays peak meters and network status. This device may be operated in a tethered mode, whereby it is connected directly to an ASI6416 Cobranet sound card with an Ethernet crossover cable.

302-324-5333; fax 302-738-9434; www.audioscience.com; sales@audioscience.com

Speakon combo Neutrik

NLJ2MD-V, NL4MD-V:

The speakon combo is a combination of a 1/4" jack and the Speakon chassis connector NLAMD-V in one shell. The two-pole speakon combo is compatible with the existing NL4MD-V panel cutout and vertical PCB layout. The mating connector can be a speakon cable connector (NL2FC,NL4FC,NL4FX or NL4FRX) or a 1/" TS plug (such as NP2C). According to PA-wiring, the tip of the 1/1" plug is connected to 1+, while the sleeve is connected to 1-. The combo is rated at 30A rms for the speakon contact and 15A rms for the 1/4" contact. By combining the two-pole connector with a 1/4" jack, the unit is more convenient and space saving for users

> 732-901-9488; fax 732-901-9608 www.neutrik.com: info@neutrikusa.com

Audio recorder, player Nagra

ARES-PII+: Using PCMCIA or Compact Flash memory cards, the unit records linear PCM mono or stereo audio. The unit is powered by five AA batteries or rechargeable cells to provide more than 10 hours of recording time. A 12-pin DIN connector provides the mic and line inputs. The recorder will work with the Nagra mono or stereo electret mics or with standard dynamic mics. Phantom +48V power is also provided. Instant start-up, one-button recording, a large back-lit display, automatic level control and internal loudspeaker are additional features. Optional internal software authorizations allow the machine to record MPEG compressed audio, to emulate a Digigram PCX sound card via USB and perform internal audio editing in the field.

> 615-726-5191; fax 615-726-5189 www.nagraaudio.com; mail@nagra.com





New Products

Fanless mini PC Hush Technologies

Mini-ITX: This fanless mini PC's chassis dimensions are 37cm W x 34cm D x 5.9cm H. It is constructed of aluminum alloy up to 13mm thick. The front panel provides access to a power button, is HDD

LED and an optional CD-slot is available. The power supply is 55W Morex external PSU or 90W Hush external PSU. A PCI slot is available.

802-244-8302; fax 802-244-7938 www.logicsupply.com; info@logicsupply.com

Coaxial cable RFS Broadcast

RGFlex: The RGFlex braided cable range comprises three series of cables: the RG. RGC and RF series. These differ in the construction of the inner and outer conductors-combinations of copper, steel or bare copper wire, tinned or bare copper braid-dielectric medium of solid or foam polyethylene, and jacket material of PVC or polyethylene. The cable is available with impedances of 50 or 75 Ω and in diameters up to 'h". The RG Flex range is optimized



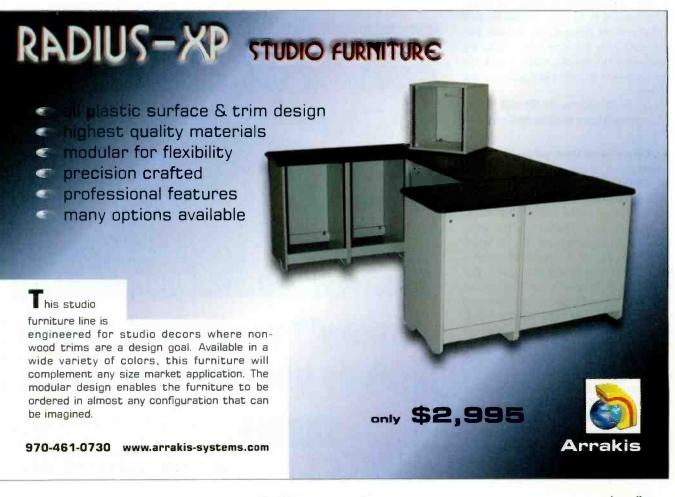
RGC-8 and RG-59 cables (left to right). 877-737 9675: fax 203-821-3852

www.rfsworld.com: literature.americas@rfsworld.com

Routable digital DA Broadcast Tools

RDDA 4×4: A routable, four-input, 16-output digital audio distribution unit, this product is capable of distributing the same format AES or word clock around a facility. Each input may be configured to feed any one or all of the four groups of outputs. Each group consists of four transformer-balanced outputs. Inputs, outputs and status are supplied on removable Euro block connectors. Input signal presence is monitored and displayed on four front-panel LEDs with remote control status provided on the rear panel. The half-rack profile allows the unit to be set on a desktop, mounted on a wall or as part of the new RA-1, Rack-Able mounting shelf. The unit accepts signals with sample rates from 8kHz to 96kHz.

877-250-5575: fax 360-854-9479 www.hmadcasttonls.com. hti@hmadcasttonls.com



50 **July 2005** Radio magazine

Audio mixer Studio Technologies

Model 740: Targeted for use in electronic news-gathering vehicles, the mixer features six microphone and line inputs, a monaural output bus, a 10-segment LED meter and a flexible monitor section. All the unit's controls and indicators are located on the front panel. The unit includes



internal configuration jumpers that allow the performance to be optimized for each specific installation. This product mounts in IRU. The mixer also features input present/peak LEDs, a studio-quality compressor and a setup oscillator with dedicated output.

847-676-9177; fax 847-982-0747 www.studio-tech.com; stisales@studio-tech.com

Music, sound effects Sound Ideas

Twisted Tiger Music, Latin Elements: Twisted Tiger Music offers 100 full version themes on four CDs, providing rock, nostalgic rock, dance, trance, chill, soul, sports, corporate and romantic. Latin Elements features more than 530 Latin themes, grooves, accents and tags on two audio CDs. This collection provides traditional, modern, mellow and dramatic music.

800-387-3030; fax 905-886-6800 www.sound-ideas.com; info@sound-ideas.com

Find the mic winner May issue

Congratulations to

Jim Schuh

www.beradio.com

retired owner of WZID-FM, Plover, WI His name was drawn from the correct entries for the May issue. He won the Sabra Som SPF pop filter from Transaudio Group.



The mic icon was the handle on the studio door.

RANSAUDIO

www.transaudiogroup.com

No purchase necessary. For complete rules, go to beradio.com.

Remote Broadcast Solutions!!!



MicTel - Mic/Line to Telephone Interface

- Outputs & Inputs for telephone handset, cellular phone or balanced line level at up to +10dBm.
- > Operates up to 36+ hours on two 9V alkaline batteries.
- > High quality, user-switchable, internal limiter prevents clipping.
- > External power input with silent, auto-switching battery backup.
- > Individual gain controls for send, receive and headphones levels.

CircuitWerkes, Inc. 352-335-6555 2805 NW 6th Street. Gainesville, Florida 32609, USA





TelTap - Pocket-Sized Manual Telephone Coupler

- Can be used as a phone tap or a passive manual telephone coupler.
- Send or receive telephone audio.
- Mute Sw tch disconects all audio to or from the phone line, but leaves the TelTap connected.
- Compact size & low cost makes the TelTap a great remote kit addition for main or backup capabilities.

Get info on these & other great remote products at www.circuitwerkes.com

www.beradio.com

Buy simplicity, reliability and service.



Equipment in-stock for immediate delivery.

Phone 740-593-3150

GORMAN-REDLICH MFG. CO. 257 W. Union St. Athens, Ohio 45701

> Scanning Ready * PRINTER NOT CONNECTED*

FAX 740-592-3898

ENTER

Now available with optional DTMF control via a phone line.



- 5 two-way RS inputs/outputs for computer, remote signboard & character generator
- 6 audio inputs on standard models. All audio inputs & outputs are transformer isolated from encoder-decoder board
- · Automatic interruption of program audio for unattended operation
- 4 line 40 character LCD display with LED backlighting
- · 20 key keypad to program unit, set modulation level, set input levels
- Now available with optional built in character generator which can crawl alert messages and station ID on the hour

Web Site: www.gorman-redlich.com •

· Will handshake with automation equipment

S


- 2 year warranty
- 2 minutes of digital audio storage
- · 25 pin parallel printer port for external printer
- 52 terminals on the rear to interface with other equipment by removable plugs
- BNC fitting with 600 OHM balanced audio cut for second transmitter

E-mail: jimg@gorman-redlich.com

•Also available: weather radios, antennas for weather radios, crystal controlled synthesized FM digitally tuned radios, remote signboards, cables for interconnection, Character generators.

Broadcast Devices, Inc.

Got composite, need AES?



The Total Digital Solution...

8 m 1 1 1 1 1



Broadcast Devices (P) 914.737.5032 (F) 914.736.6916 www.Broadcast-Devices.com Our solutions to composite distribution include the CDS series composite audio switchers and the CMP-300 Composite Audio Mixer/DA. Use your existing composite STL or stereo generator to drive AES input exciters with our new optional CTD-1 plug in module for the CDS series switchers! Don't buy an external silence sensor either! We put one in the CDS-302 for you already. We have the total solution for your distribution needs! We provided an RBDS loop through for application of RBDS to two exciters with one generator!

Today's digital broadcasting environment calls for a digital solution. The AES-302 features a two input digital switcher with automatic switching upon silence or digital errors. Digital radio means you need more outputs than ever. That's why we incorporated a four output digital DA in the AES-302. We didn't forget about analog either. There is a high quality analog output of the selected input available too. Many solutions in one package make the AES-302 indispensable for your transmitter or studio switching.

Stop by the Broadcaster's General Store booth # N3304 in Las Vegas in April to see BDI products in action.





Our client list continues to grow. We would like to Thank-You for your confidence and your purchases.

We now have in stock, SHURE, SM-5B, wind screens. These are from the OEM vendor and are priced at \$60.00 per set. Make the best voice over microphone, new again!

We recondition Pacific Recorders BMX I-II-III, AMX, ABX and RMX mixing consoles. Let us re-work your console's modules. Obtain that added value from a proven winner. Quality built products last and last and last!

Check our WEB site for great buys on pre-owned broadcast gear. All equipment is repaired, tested and shipped with the manual.

Stretch your broadcast \$\$\$ on quality, pre-owned equipment....sold with a warranty.

TEL 800-300-0733 • FAX 231-924-7812 WWW.MOORETRONIX.COM



www.beradio.com



Radio magazine

Transcom Corporation

Fine Used AM & FM Transmitters Authorized Representatives for all major equipment manufacturers

USED EM TRANSMITTERS

	USED T IVI	INANOMITTERO
1.5 KW	1987	BEFM 1.5A
2.5 KW	1984	Continental 814R
3.5 KW	1992	Harris HT 3.5
5 KW	1982	Harris FM 5K
6 KW	1995	Henry 6000D
10 KW	1980	CCA 12,000E
10 KW	1988	Harris HT-10
10 KW	2001	Henry 10,000D-95
20 KW	1978	Collins 831G2
20 KW	1991	Harris HT-20
25 KW	1980	CSI T-25-FA (Amp)
25 KW	1982	Harris FM25K
30 KW	1986	BEFM30A
50 KW	1982	Harris Combiner
	w/auto ex	citer- transmitter switcher

HEED AM TRANSMITTERS

	USED AM	INANSIMITIENS
1 KW	1983	Harris MW1A solid state
1 KW	1986	Harris SX1A solid state
5 KW	1985	Continental 315R-1
5 KW	1994	Harris Gates 5 solid state
5 KW	1996	Harris Gates 5 solid state
5 KW	1982	Harris MW5A
10 KW	1986	Harris MW10B
50 KW	1985	Continental 317C2

Used Continental 802B "New" Nicom 20 w-synthesized **NEW TV TRANSMITTERS**

EXCITERS

Special Discount Pricing On: VHF AND UHF 10w to 10kw TV Antennas TV STI

USED TV TRANSMITTERS 10kW PCN 1213 VHF NEC 30kW UHF TTU-30A RCA

USED MISC. EQUIPMENT


BGW 85 Audio Amplifier Crown D75 Audio Amplifier "New" Denon 720R Cassette Player Potomac Phase Monitor AM 19 w/sampler Potomac Phase Monitor 1901 Digital 2-tower Sola Voltage Regulator 60hz 1KVA s-phase

Please go to our web site for updated listings www.fmamtv.com

Retuning & Testing Available CALL US FOR A OUOTE ! 800-441-8454 215-938-7304 Fax 215-938-7361



www.beradio.com



Professional software packages for FCC

- applications and predicting coverage.
- Create stunning "real-world" coverage maps and interference studies using Longley-Rice, PTP, Okamura/Hata and FCC with Probe 3™
- Search FM channels under spacings and contour protection using FMCommander™
- Prepare AM skywave and groundwave allocations studies and map FCC contour coverage using AM-Pro™
- Plot STL paths and coverage over 3D terrain with Terrain-3D™



NEW Products NEW Suppliers **NEW** Technologies




NEW CATALOG EVERY 90 DAYS



(800) 346-6873

www.mouser.com lics@ are tuncemarks of Nouser Electronics, Inc



For Sale

Radyo Classifieds

www.beradio.com

StationPlaylist Broadcasting Software

Version 3.0 of our track scheduler, live DJ assistance, and automation software is now available. Designed for small to medium sized radio stations, the bundle is ideal for small commercial, LPFM, community stations, and internet broadcasting.

The full professional bundle costs less than \$400 all up, and includes artist & title separation, voice track recording, voice track / song ramp overlapping, "Now Playing" website interface, 48 cart slots for instant jingles, time-of-day announcements, advanced automatic crossfading, internet streaming, and much more.

Give your station a professional sound with StationPlaylist Creator and Studio. Testimonials are available on our website.

www.stationplaylist.com sales@stationplaylist.com



Editor – Chriss Scherer, CSRE CBNT, cscherer@primediabusiness.com Technical Editor, RF – John Battison, P.E., batcom@bright.net Associate Editor – Kari Taylor, ktaylor@primediabusiness.com Senior Art Director – Michael J. Knust, mknust@primediabusiness.com Art Director – Robin Morsbach, morsbach@primediabusiness.com

> Harry C. Martin, Legal Kevin McNamara, CNE, Computers and Networks Mark Krieger, CBT, IBOC, Contract Engineering Russ Berger, Broadcast Acoustics Donald L. Markley, P.E., Transmission Facilities

Senior Vice President - Peter L. May, pmay@primediabusiness.com Publisher - Dennis Triola, dtriola@primediabusiness.com Marketing Director - Kirby Asplund, kasplund@primediabusiness.com Senior Director of Production - Lisa Parks, lparks@primediabusiness.com Group Production Mgr. - Julie Gilpln, jgilpin@primediabusiness.com Classified Ad Coordinator - Mary Corcoran, mcorcoran@primediabusiness.com VP Audience Marketing Dir. - Barbara Kummer, bkummer@primediabusiness.com Audience Marketing Dir. - Barbara Kummer, bkummer@primediabusiness.com

MEMBER ORGANIZATIONS

Sustaining Member of

· Acoustical Society of America

Technical Consultants -

Audio Engineering Society
 Society of Broadcast Engineers

Member, American Business Media

PRIMEDIA

President – John French, *ifrench@primediabusiness.com* COO – Andrea Goldschlager, agoldschlager@primediabusiness.com





Services

Tennessee Tower Service AM-FM • Broadcast • Cellular Tower Installation • Antenna Line Installation • Complete Civil Work Blasting • Tower Painting DICK BAIN, Owner M: 1-423-526-9041

Call about our	2005 tower painting specials.
	Email: tntowerservice@yahoo.com
Tazewil, TN 37879	Fax: 1-423-626-0552
111 Allen Dr.	Ph: 1-423-626-5453

Professional Services

JOHN H. BATTISON P.E. CONSULTING BROADCAST ENGINEER, FCC APPLICATIONS AM, FM, TV, LPTV Antenna Design, Proofs, Fieldwork 2684 State Route 60 RD *1 Loudonville, OH 44842 419-994-3849 FAX 419-994-5419

Professional Services



For more information on how to advertiser in Radio Magazine, contact a salesperon today!

Angie Connley p: 913.967.7221 f: 913.514.6852 aconnley@primediabusiness.com

Scott Slocum p: 913.967.1358 f: 913.514.3789 sslocum@primediabusiness.com

Joyce Nolan p: 610.701.9993 f: 610.701.0580 jnolan@primediabusiness.com

PRIMEDIA Inc. 745 Fifth Ave., NY, NY 10151

745 Fifth Ave., NY, NY 10151 Chalrman – Dean Nelson, dean, nelson@primedia.com

President & CEO – Kelly Conlin, kelly conlin@primedia.com Vice Chairman & General Counsel – Beverly Chell, beverly.chell@primedia.com

SUBSCRIPTIONS: Free and controlled circulation to qualified subscribers. Non-qualified persons may subscribe at the following rates (prices subject to change): USA and Canada, 1 year, \$50.00, 2 years, \$95.00, 3 year, \$140.00. Outside the USA and Canada, 1 year, \$65.00, 2 years, \$125.00, 3 years, \$185.00 surface mail (1 year, \$105.00, 2 years, \$205.00, 3 years, \$305.00 afmail delivery). For subscriber services or to order single copies, write to *Radia*, 2104 Harvell Circle, Bellevue, NE 68005 USA; call 866-505-7173 or 402-505-7173; or visit beradio.com.

POSTMASTER: Send address changes to Radio, P.O. Box 2100, Skokie, IL 60076-7800 USA.

ARCHIVES & MICROFORM: This magazine is available for research and retrieval of selected archived articles from leading electronic databases and online search services, Including Factiva, LexisNexis, and Proquest, For microform availability, contact ProQuest at 80052110600 or 734-7614700, or search the Serials in Microform listings at proquest.com.

REPRINTS: Contact FosteReprints to purchase quality custom reprints or e-prints of articles appearing in this publication at 866-436-8366 (219-879-8366 outside the U.S. and Canada). Instant reprints and permissions may be purchased directly from our website; look for the RSiCopyright tag appended to the end of each article.

PHOTOCOPIES: Authorization to photocopy articles for internal corporate, personal, or instructional use may be obtained from the Copyright Clearance Center (CCC) at 978-750-8400. Obtain further information at copyright.com.

PRIVACY POLICY: Your privacy is a priority to us. For a detailed policy statement about privacy and information dissemination practices related to Primedia Business magazines and Media products, please visit our website at primediabusiness.com.

EDITORIAL, BUSINESS and CORPORATE OFFICE: Primedia Business Magazines & Media, 9800 Metcalf, Overland Park, KS, 66212; 913-341-1300; beradio.com, primediabusiness.com. Copyright 2004, PRIMEDIA Business Magazines & Media Inc. All Rights Reserved.

LIST RENTAL SERVICES Marie Briganti

Walter Karl Phone: (845) 732-7054 Fax: (203) 778-4839 marie.briganti@walterkarl.infousa.com EDITORIAL REPRINTS FosteReprints

PRIMEDIA

Phone: (866) 436-8366 (219) 879-8366

Radio magazine

ABM

Sales Offices

Regional Sales Manager East Angle Connley

Phone: 913-967-7221 Fax: 913-514-6852 E-mail: aconnley@primediabusiness.com

Regional Sales Manger West Scott Slocum

Phone: 913-967-1358 Fax: 913-514-3789 E-mail: sslocum@primediabusiness.com

Europe/UK Richard Woolley

Phone: +44 1295 278 407 Fax: +44 1295 278 408 E-mail: richardwoolley@btclick.com

Classified Advertising Joyce Nolan

Phone: 610-701-9993 Fax: 610-701-0580 E-mail: jnolan@primediabusiness.com

Online Sales & Marketing Samantha Kahn

Phone: 212-462-3401 Fax: 913-514-7006 E-mail: skahn@primediabusiness.com

Contributor Pro-file

Meet the professionals who write for Radio magazine. This month: Portable Affordable, page 44



Chris Wygal Studio Engineer WRVL, Liberty University Lynchburg, VA Wygal began

working at WRVL in 2002. In August 2002 he installed Imediatouch Oplog and updated the

WRVL control room to facilitate the new automation platform. Wygal is currently preparing the control room for a complete makeover.

He also engineers and produces football broadcasts for the Flames Sports Network, the radio outlet for Liberty University athletics.



Radio, Volume 11, Number 7, ISSN 1542-0620 is published monthly and malled free to qualified recipients by PRIMEDIA BusIness Magazines & Media Inc.,9800 Metcalt, Overland Park, KS 66212-2216 (primediabusiness.com). Periodicals postage paid at Shawnee Mission, KS, and addltional mailing offices. Canadian Post Publications Mail Agreement No. 40597023. Canada return address: DHL Global Mail,7496 Barh Road, Unit 2, Mississauga, ON LT4 1L2. Additional resources, including subscription request forms and an editorial calendar are available online at beradio.com.To order single copies call 866-505-7173 or 402-505-7173. POSTMASTER: Send address changes to Radio, PO. Box 2100,

POSTMASTER: Send address changes to Radio, PO. Box 2100 Skokie, IL 60076-7800 USA.

Advertiser Index

	Page Number		Advertis Websi
			www.acousticsfirst.co
4EQ		954-581-7999	www.aeqbroadcast.co
Armstrong Transmitters		315-673-1269	
Arrakis Systems	27, 38, 50.		
Audemat-Aztec			
			www.audioscience.co
			www.balsys.co
Bay Country Broadcast Equir	oment 54	877-722-1031	www.baycountry.co
Relar Electronics	17	610-687-5550	
Relden	35	800-BELDEN-4	
Broadcast Devices Inc	52	914-737-5032	
			www.bsiusa.co
Proadcast Worohouso	15	+11-208-510-9992	www.broadcastwarehouse.co
			www.bgs.
		800.640.6270	www.rectifiers.co
JKE/HVUA		800-849-8370	
Jomrex			
Conex Electro-Systems		800-645-1061	
Efron Computerized Studios	, LLÇ 17 .		
Gorman-Redlich Mfg. Co			www.gorman-redlich.co
Harris Corp. Broadcast Div	3.	800-622-0022	www.broadcast.harris.co
			www.henryeng.co
Klotz Digital Audio Systems		678-966-9900	www.klotzdigital.co
LBA Technology		800-522-4464	www.Lbagroup.co
Logitek		800-231-5870	
Mooretronix		800-300-0733	
Moseley Associates		805-968-9621	www.moseleysb.c
Mouser Electronics		800-346-6873	www.mouser.c
NAB		202-429-5336	www.nab.o
			www.neumannusa.c
			www.nexusbroadcast.c
			www.radiosystems.c
			www.ramsyscom.c
Ramsey Electronics	54	800-446-2295	
Tales Systems	21 20	216.2/1 7225	
Tellos Systems			
TieLine Technology		000 441 0454	www.ueiine.c
			www.fmamtv.c
			MARAAAAA MADOOTETODO C

This index is a service to readers. Every effort Is made to ensure accuracy, but Radio magazine can assume responsibility for errors or omissions.

Sign Off

By Kari Taylor, associate editor





Do you remember?

The SS3159 stereo disc reproducer from McCurdy Radio Industries was completely self-contained with a SP10D turntable, tone arm, plug-in pickup cartridge, equalized preamplifiers, audio cue switching, a power supply and pedestal assembly. In the September 1975 issue of Broadcast Engineering this product was advertised as offering "the highest quality, lowest noise operation available...the turntable minimized vertical as well as horizontal rumble."

Sample and Hold 2004 Top 10 Radio Owner Revenues

Radio magazine Per-station Revenue Rank	Owner	2004 Est. Revenue (\$000)	Owner # Stations Present	Owner # Markets	Avg Revenue per station in 2004 (\$000)	2003 BIA Revenue Rank	2003 <i>Radio</i> magazine Rank
1.1	Emmis Communications	\$311,175	25	8	\$12,447	10	2
2	Infinity Broadcasting	\$2,219,800	180	42	\$12,332	2	1
3	ABC/Disney	\$454,850	73	45	\$6,231	5	9
4	Cox Radio	\$485,600	79	19	\$6,147	3	7
5	Radio One	\$375,500	68	22	\$5,522	7	11
6	Univision Communications	\$338,675	70	22	\$4,838	8	12
7	Entercom	\$487,325	106	21	\$4,597	NR	NR
8	Clear Channel Communications	\$3,560,925	1,194	191	\$2,982	1	15
9	Citadel Broadcasting	\$412,982	225	51	\$1,835	6	18
10	Cumulus Broadcasting	\$323,625	303	59	\$1,068	9	25

BIA ranks owners by total revenue. *Radio* magazine has taken this data and then divided it by the number of stations owned, to provide a ranking based on individual station average performance, which shows the revenue efficiency of each owner. For comparison, we have included the BIA ranking, the owner's 2003 *Radio* magazine ranking and the average revenue per station.

Source: BIA Financial Network, May 2005.



How Would You Like Your SOUND?


HOW DO YOU WANT IT in MIAMI? How about NEW YORK? Should Chicago be the same as Houston? What about Boulder versus LA?

YOU GET THE POINT: today's market sound is dynamic; formats and personalities can change on a dime. Keeping up with what the competition's doing can be a fulltime job.

Our VORSIS™ AP3 processor incorporates multi-band compression, parametric EQ, high/low pass and notch filters, expansion, de-esser, AGC and a host of system and output settings that let it perform as a dual-channel mic processor OR a stereo signal processor—perfect for in-house rack use or that final HD radio signature sound shaper.

And you don't have to fly from city to city (or room to room) to stay on top— VORSIS[™] ethernet protocol lets you control all settings right from your laptop—anywhere there's an internet connection.

VORSIS[™]— Get the POWER!



VORSIS[™] trademarked 2005 by Wheatstone Corporation copyright © 2005 by Wheatstone Corporation

Buying the Right Networked Audio System

Shouldn't Require a LEAP OF FAITH

JUMP! We have the NET you can TRUST

YOUR ENTIRE COMPLEX depends on the reliability and longterm support of the digital network. WHEATSTONE has the hardware, the software, the GUI, the op manuals, and most important, the support TEAM. We'll get you up and running on time—without budget surprises.



OUR NETWORK SYSTEM? Not just a product but an entire line: CONTROL SURFACES we've got ELEVEN to choose from; CARD CAGES—three different sizes to optimize your budget and still allow for future expansion.

DIGITAL AUDIO ISN'T EASY, and reliable networks are much more challenging. Trust the company with EXPERIENCE, RESOURCES and STAYING POWER: WHEATSTONE!



- Proven designs—hundreds installed!
- 64 bi-directional signals on CAT-5 optical
- Bi-directional machine control embedded
 with audio
- Routable mixes
- Extremely low latency (audio and logic) not system size dependent
- Scheduling software
- Automation control interface
- Desktop X-Y control plug-in
- Audio over Ethernet portal to automation
- Virtual soundcard software
- Embedded router control
- Realtime operating system
- Ethernet controllers
- Redundant DSP option
- Redundant WHEATNET[™]option

AUDIO is what we do BEST!

tel 252-638-7000 / sales@wheatstone.com