THE RADIO TECHNOLOGY LEADER

When the sound NAATTERS On-Air Processing



Facility Showcase
Bob & Tom Expand Their Space

Field Reports

The Airtools and Eventide profanity delays



After you've closed the logs, RevenueSuite starts selling!

RevenueSuite™ from dMarc

Toll Free:

888-438-7268

Scott Studios

Maestro

GMarc INNOVATION THROUGH AUTOMATION

THIS IS THE NEXT BIG THING:



WHEATNET[™]— FUTURE PROOF!

WHEATNET LETS YOU ROUTE THOUSANDS of bi-directional signals at ONCE in just 60 microseconds—all secure, virus-proof and in just 2 rackspaces! WHEATNET leaps way ahead of conventional stacked router or IP-based designs, interconnecting up to 48 studios (each with its own independent mix engines and I/O resources) using just one CAT-5 wire per studio, plus providing systemwide X-Y control from one central location. You can even meter and monitor (in stereo) any signal systemwide.

REDUNDANCY? We've got that covered too: just add a second WHEATNET and CAT-5 link from each studio and have an AUTOMATIC standby interconnect for the ENTIRE system!

WHEATSTONE has a proven track record for digital networking; benefit from our experience!





48 CAT-5 PORTS with 128 audio channels (plus embedded control data) per port.
THAT'S 6144 TRAFFIC CHANNELS IN JUST
TWO RACK SPACES!





GET THE POWER!

Together We Have The Power To Move Radio Forward.



At Harris, we're taking our leadership in the radio industry to an even higher level. Shaped by the feedback of customers and audiences across the market spectrum, the newly-formed Harris Radio Team is rich with the industry's most comprehensive products, services and expert resources. All with a focused team solely dedicated to moving our industry, and your business, forward. It's a spirit of innovation built on decades of pioneering solutions for radio. So get your business heading in the right direction, turn to the new leadership of Team Harris Radio.

To learn more about the new Harris Radio Team, call us at 800-622-0022 or visit us at www.broadcast.harris.com.

THE NEW HARRIS RADIO TEAM IS ON THE AIR







AUDIO CONSOLES



DIGITAL RADIO



BROADCAST STUDIO



HIGH POWER AM



SYSTEMS & SERVICE



Radio Magazine www.beradio.com November 2005 • Volume 11, Number 11

18 Fall Convention Product Review

by Kari Taylor

Some of the new technology from the fall circuit

21 Insight to IBOC

Our quarterly supplement revisits surround

29 Innovative Product Awards

The winner of the Data & Audio Storage category

30 Trends in Technology: On-air **Processing**

> by Doug Irwin The science behind the art

40 Facility Showcase: Bob & Tom

by Scott Fenstermaker

18

The syndicated morning show plans big.

Columns

Viewnoint U8

by Chriss Scherer What's the word on IBOC?

RF Engineering 10

by John Battison Positive talk on negative towers

FCC Undate 16

by Harry C. Martin A delay on Auction 62



<u>Departments</u>

Online O6 at www.beradio.com

Field Report: Eventide BD600 48 by Michael Kernan

Field Report: Airtools 6100 50

by Robin Cross

New Products 52

by Kari Taylor

Classifieds 60

Contributor Pro-File h

Meet Robin Cross

Sign Off 67

by Kari Taylor

Remembering some classic compressors/limiters





50

ON THE COVER:

It's part art and part science, but it's all radio. Finding the right sound from an audio processor requires careful consideration and mind processing Cover design by Michael J. Knust.



Remote Broadcasting over the Internet IS HERE!

A/DSL, Cable



With more flexibility than any other codec on the market, Tieline's latest development delivers high quality mono and stereo audio from remote locations over the internet. This includes DSL, ADSL, Wireless, cable and satellite IP networks.

Existing G3 customers can upgrade their software to try Audio over IP free for 30 days.

Make 2 remote connections at once! Connect one IP remote and the second over POTS, ISDN, GSM or IP at the same time.

Learn how to set up your studio for wired and wireless IP remotes and listen to Tieline Audio samples at www.tieline.com/ip

Contact your favorite dealer today to organize a free demo. Hurry, the demo schedule is filling fast!



Tieline Commander G3
POTS, ISDN, GSM & IP Codec

800-950-0750



Currents Online

Selected headlines from the past month.

SBE Swears in New Board and Officers, Presents Awards

The new officers of the Society of Broadcast Engineers—including *Radio* magazine Editor Chriss Scherer as president and *Radio* magazine Contributor Barry Thomas as treasurer—begin their one-year terms.

Cumulus to Acquire Susquehanna Radio

A private partnership of Cumulus Media, Bain Capital, The Blackstone Group and Thomas H. Lee Partners will acquire the radio business of Susquehanna Pfaltzgraff for \$1.2 billion.




FCC Adopts Procedures for Kinstar Antenna Applications

The modified procedures eliminate the need to submit a proof of performance, current distribution measurements or a formula for the vertical plane radiation characteristic for nondirectional AM facilities.

Petition Seeks to Create Low Power AM Service

Five parties filed a petition with the FCC to establish a commercial, low-power AM (LPAM) radio service with antenna input powers up to 250W.



Rehr Named NAB President

David Rehr assumes his new duties on Dec. 5, 2005, after serving several years as the president of the National Beer Wholesalers Association.

SBE Relaunches Website

The new site, which retains the www.sbe.org address, features improved navigation, more functionality and modern Web design.

Broadcast Electronics Intros HD Radio to New Zealand

Transmitting from the Skytower in Auckland, the broadcast is under a special license from a division of the New Zealand Ministry of Economic Development.

Site Features

Currents Online Weekly E-mail

The *Radio* magazine headlines are delivered to your e-mail every Monday morning. Subscribe today for the latest radio technology headlines.

The DAB Answer Series is Online

The Insight to IBOC supplement in this issue covers a specific aspect of digital audio broadcasting. The last installment was in the May issue. The complete content of each issue is available online as well.

IBOC Update Twice a month

We know IBOC, and the twice-mothly IBOC Update e-mail newsletter proves it. Subscribe today for the latest HD Radio and DAB news.



Small processors, Big sound

From the company that brought you the DSPX, we bring to you the Xtra and the mini.

DSPXmini

- Cost effective FM only version of the DSPX
- 4 band DSP processing
- Lan & serial remote control

\$1,700.00

• Supercharged DSP engine 'outruns any turbo'

Unbeatable value for money



DSPX

- UK's most popular DAB processor
- 4 band DSP processing
- Lan & serial remote control

- Analog, Digital and MPX IO's
- FM, DAB, HD and Net processing setups

\$3,300.00

Presets and real time clock



DSPXtra

- 6 band DSP processor
- Integrated 'award winning' Ariane Leveler
- LAN, USB & Serial remote control

\$6,500.00

- Analog, Digital and MPX IO's
- FM, DAB, HD and Net processing setups
- Unbelievable sound



www.bwbroadcast.com

Viewpoint

The current view

fter spending about half of September and October on the road attending the IBC, NAB Radio Show, AES, the SBE National Meeting/BEE and some other events, I can return to some semblance of a normal routine; at least for a few months before the planning for NAB2006 begins. During each fall convention, I was able to talk with lots of people about many topics. One of the most common topics, not surprisingly, was HD Radio. The overall opinions were mixed: some hate it, some like it, many are not yet convinced.

The practical matter is that the HD Radio IBOC system is here. It's installed at many stations already. It's planned to be installed at many more.

Is it perfect? No. In reality the system is still being refined, but what is currently available has shown that it works. Like any new technology, there will be early adopters who set the course. For some, this means that they must keep pace or get out of the way.

So what about the other systems that have been mentioned? So far, Cam-D has

> allowed to learn anything about how this system works. FM Extra is the most recent, and the latest word is that receivers are supposed to be ready any day. Both these systems have an uphill struggle because of

> > A few times the idea of placing digital signals on new spectrum

was suggested. Unfortunately, the time for this idea has long passed. Eureka-147 was proposed and rejected for this reason. With the TV transition to digital, some people are looking to the vacated channels. The problem is that Congress wants to see the revenue from spectrum auctions, and I don't know of any broadcaster that wants to begin bidding for new spectrum. In addition,

there are louder pleas for spectrum for public safety and homeland security. Add to this the feeling in Congress that broadcasters horde too much spectrum already. We have to recast our image before new spectrum will ever be allocated to radio.

There is considerable discussion (and some unpleasant accusations) about surround for HD Radio. Most often, the debate is between the two basic methods used to provide a surround signal. I covered this during a session at the AES Convention. Like any decision, there are trade-offs between cost, implementation and listener return.

For many stations "good enough for consumer ears" may not be pristine and perfect, but it is a practical approach. The effort to pair an artistic stereo mix with a discrete surround mix may provide the more faithful reproduction of the original, but the reality is that few stations will want to dedicate the resources into doing this right now. This may change when the amount of surround material with a corresponding stereo downmix increases.

I'm still putting my money on multicasting being the catalyst for HD Radio, mainly because of the additional revenue stream. While some broadcasters may choose to place yet another sterile and safe format on the additional channels, those who are willing to make a small investment in creating the additional stream will reap the rewards.

The ultimate use of surround would be to place it on multicast streams. If the reduced bit-rate channel can support surround, it makes perfect sense.


The future readiness of consumer hardware is an ongoing concern. If I buy a radio today, what's my option for future capabilities short of buying a new receiver? Cell phones and media players are all software-based. Updates can be loaded as needed. The HD Radio receiver needs to follow this example. Doing so will be a departure from the current method, because that means my car receiver will be more like a PSP or a PDA than a hardware device. I realize that this presents its own challenges to manufacturers, but it is the way that technology is heading.

The HD Radio rollout is here. The time to design a dream system is behind us. We're already working on enhancements to HD Radio.

Chriss Scherer, editor cscherer@primediabusiness.com

E-mail: radio@primediabusiness.com

Fax: 913-514-7201



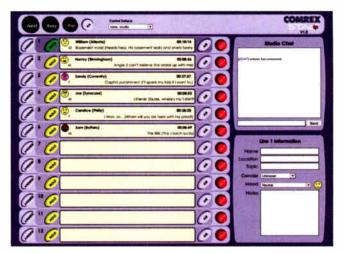


GOT CALLERS? STAC'EM!

No matter what they're talking about, STAC is the best way to manage your calls.

STAC (Studio Telephone Access Center) puts you in control of your talk shows, request/contest lines, call-ins and phoners with great sound, ease of operation and scalable configuration. Incorporating a pair of Comrex high-performance digital hybrids, STAC provides the most natural sounding telephone audio — even when conferencing up to four callers.

The STAC system is available in six (STAC 6) and twelve (STAC 12) line versions. Connect up to four control surfaces using standard CAT5 cable — no custom cabling required. Best of all, STAC is incredibly easy to use — anyone can master it in seconds.



Use STAC any place there's a web browser!

If you have a computer, you've already got all the hardware and software you need. Just log onto the internet using a standard web browser — NO SPECIAL SOFTWARE TO INSTALL — go to your STAC IP address, and you are there! STAC 'EM from home, the studio or that great beach in Cancun!

Cool features include:

- · STAC IP allows call control from multiple networked computers.
- · Busy-All makes starting contests a breeze.
- Auto-Attendant answers, plays your message and STACs callers on hold. Great stress relief for screeners and producers!



COMREX

RF Engineering

The mystery of negative towers

By John Battison, P.E., technical editor, RF

ver since the beginning days of directional antenna usage design, operational engineers have been confronted from time to time by towers that do not behave normally. This situation is probably far less frequent today than it was 25 to 30 years ago. Certainly it is better understood and more easily handled. Back in the '60s and '70s when a group of radio engineers got together it was not unusual to hear at least one engineer complaining about a negative tower.

Today there are probably fewer negative towers in operating directional antenna systems thanks to the all-powerful computer, but they still exist. In the early days conditions and changes in the mutual impedance of the system. Once the secret of these negative towers is understood they are just as easy to handle as regular towers.

What's normal?

Engineers are generally accustomed to towers that have a normal base operating impedance; for instance 35+j90 ohms. If we feed current into this tower we radiate an electromagnetic signal. But suppose the sign were -35+j90 ohms; what then?

Such a tower would radiate some RF power and try to get rid of the remainder in some other manner. If, as is more usual, the resistance is on the order of only a few ohms, the operating resistance would probably alternate between positive and negative values, and the DA parameters would go in and out of limits as the weather changed,

or something else changes the mutual impedance of the array. Fortunately negative towers, which are caused by combinations of mutual impedance, current and phase, only occur in directional antenna systems. The base operating impedances are determined by the operating parameters required to produce the desired pattern in the directional antenna.

What exactly is a negative tower, and what does it do that is so different from a normal

tower? The best definition is a tower with a negative base operating resistance. This means that instead of radiating power it will take power from the field produced by the other towers in the array. This power could be dissipated in a suitable resistance but the Commission will not allow that in most cases. The power that is absorbed from the other antennas must go somewhere, so why not feed it back, in correct phase and magnitude, into the power divider, i.e. the phasor? This is certainly more efficient than dissipating the power in a resistor.

phase control power divider in phasor transmitter phase control ATU Tower 1 Tower 2

Figure 1. Block diagram of a negative tower system. Note the direction of power flow in tower 2.

of directional antenna design the designer was usually pretty tired after four or five weeks of work on a Burroughs comptometer. When he found a combination of towers and phases and currents that would produce the desired pattern, he probably didn't look any further.

Today with a computer program that will iterate until the cows come home, development usually continues until the overall best solution is found. As a result, fewer wild towers are found in modern DA designs and many older systems have been reworked so negative tower problems have been eliminated.

Nevertheless, there are still many original DAs in use that have problem towers whose operating base resistance may swing from positive to negative depending on weather

For example

Let's assume that we have a two tower DA system with a licensed power of 5kW. Let's also assume that we need a dent in one side of the pattern with a reduction of 500W in that direction. We could actually drop a wire from one of the guys (in effect another tower), connect a suitable reactance and resistance in series between the tower base and ground and reduce radiation in that direction by 500W. The value of this resistance can be calculated so that 500W is removed from the radiation pattern in the

Shrinking Revenues?

dMarc's new revenue solution gains momentum

cus on me gr a a

RevenueSuite's Online Control Console keeps you informed.

The chase for new revenues has exasperated radio execs for what seems like years, yet some are now starting to see light at the end of the tunnel. RevenueSuite, a newly launched revenue-on-demand program from dMarc is finding revenue streams where none existed before.

Offered exclusively to Scott Studios and Maestro customers, RevenueSuite has been on the market only a few months, yet it is already syndicated into more than 250 stations. That makes it the fastest growing new revenue solution in the industry. An additional several hundred radio stations are in various stages of review and/or pre-installation, according to dMarc management.

One of the early adopters is Nassau Broadcasting Partners, headquartered in Princeton, NJ, and serving multiple markets in the Northeastern U.S. Nassau recently committed all 55 of its market-leading stations to the RevenueSuite program.

"We give RevenueSuite a resounding thumbs up," said Nassau's Senior Vice President of Engineering Tony Gervasi. "It's performing exactlyas dMarc said it would. The best part about it is that we literally set

it up, turned it on, and it operated seamlessly with our Scott Studios (SS32) systems, generating revenue. Prior to installing it group-wide, we put it through numerous performance tests. We found that RevenueSuite was easy to install, highly intuitive, hands-free and reliable. Now it's up and running, generating revenues across our network of stations."

Other managers report liking the fact that, once RevenueSuite is installed, it requires virtually no traffic management or operational maintenance. "After you close the logs for the day," said dMarc President Ryan Steelberg, "the RevenueSuite program begins to fill unsold and designated avails automatically without the need for station overhead or local trafficking. You can turn it on, and the system will run autonomously while providing real-time revenue reports and local control through a simple-to-use web-based interface. The Revenue-Suite program is made available to any Scott Studios or Maestro enabled station."

For more information on RevenueSuite, check out the company's online site at www.dmarc.net.




required direction. That, my friends, is exactly what a negative tower does although in this case it is operating as a parasitic—that is, an undriven—element.

That would be an attractive solution for a simple DA pattern requirement. Unfortunately, the FCC does not allow this solution to be used, although one or two such installations have been permitted in the

(originally WKYC and also called WTAM). The station had a Franklin antenna with a drop wire suspended from a guy in the required direction. As originally designed the drop wire element was included in the three tower DA's system and was designed to be driven by the phasor.

However, it proved difficult to reduce enough power in the desired direction. So the drop wire base was disconnected from the phasor system and a series-dropping resistor used to reduce radiation toward the Canadian







"I didn't know you guys sold that!"

We hear that a lot. There's more to the name RF Specialties than meets the eye. We offer many small items you use everyday in the operation of your station, including microphones, headphones, monitor speakers, tower lights, copper strap, audio cable, CD players, and hard drive systems.

Call the nearest office for more information on even the smallest items you might need. For your added convenience, check out the full line of products and detailed information on each manufacturer by going to #F Succession.

We Continue to Grow for Sound Reasons

RF is Good for You!

Visa and Mastercard are welcome.
Offices Independently Owned and Operated.

www.rfspec.com



Sam Lane
Bill NewbroughLas Vegas, NV1-888-737-7321
Bob Trimble
Walt Lowery
Don Jones
Wray Reed
Chris Kreger & John SimsKansas City, MO1-800-467-7373
Rick Funk
Ed Young
Dave Edmiston
Harry LarkinSouthampton, PA1-888-260-9298
Bill Hoisington
Ed EdmistonRF Specialties of Asia+63-2-412-4327 (Manila, Phillipines)



co-channel station. This station had been purchased from WKYC, and later it moved the transmitter to a more suitable site with a simple vertical radiator.

Figure 1 is a diagram of a two-tower array in which the number two tower has a negative base operating resistance. Power flow for tower one is normal from phasor to antenna one. However, the power flow

for tower two is in the reverse direction. The whole system between tower two base and the phasor is designed to accept the power abstracted from the field of tower one and combine it with the transmitter power in the phasor in the correct phase. It's important to realize that the amount of power radiated by tower one must be sufficient to produce tower one's effect on the pattern. At the same time it must supply sufficient power for tower two to return the correct amount of power to the system. This means that tower one's power will be greater than the nominal power of the station.

Design of the phasor is inevitably bound up with the design of the directional antenna system. During the latter process the consulting engineer adds up the phase shifts introduced by the components between the antenna and the power divider. These values are adjusted to produce the desired phase at each antenna. If during this process someone discovered that a tower with a negative base operating impedance will be required, then he will make another computer run to find a more convenient antenna design.

If it becomes necessary to use a negative tower a change has to be made in the equation for the phasing system. The power that the negative tower will absorb from the array has to be fed in parallel with the correct phase and magnitude back into the power divider system of the phasor.

To do this the transmission line system must present a negative impedance to the tower. In effect the ATU is located in the phasor, line matching must be created and any system tweaking must be performed at the phasor. In essence, the negative tower becomes a generator that must be properly connected to the main generator (the transmitter) with correct phase and impedance so that power taken out of the array is returned in the phasor power divider.

Another factor to consider when dealing with a negative tower is the impact of the regenerative effect of the negative tower feeding power back into the system. Because of this regenerative effect the system Q can become high, sometimes with considerable effect on the bandwidth, which may vary unstably. A point of interest—as the feedback voltage is increased, as the system comes into tune, the I_{CP} current will increase because a negative resistance in parallel with a positive resistance results in a larger resistance value than the positive alone.

E-mail Battison at batcom@bright.net.

Burroughs photo courtesy of David Freeman at thepcmuseum.net.



Multiple Personalities Aren't Disorders Anymore.

In fact, they're a powerful way to build listenership.

Multicast-capable consumer receivers will be available soon. Broadcast additional, digital program channels now using BE's IDi 10 and IDi 20 HD Radio™ Data Importers and Encoders. Enhance listener loyalty by providing program information and station branding using broadcast data software and services from The Radio Experience. Only Broadcast Electronics delivers the tools you need for HD Radio today, tomorrow and the day after tomorrow without risk of rapid obsolescence or unexpected costs.





Broadcast Electronics, Inc. • 4100 North 24th Street, Quincy, Illinois 6230S-3606 U.S.A. Telephone: (217) 224-9600 • Fax: (217) 224-9607 • E-Mail: bdcast@bdcast.com Broadcast Electronics and the BE logo are registered trademarks of Broadcast Electronics, Inc. HD Radio is a trademark of iBiquity Digital Corporation.



- Full Audio Networking
- · Any signal anywhere
- Complete format store, name and recall system
- Dynamic control matrix
- Dynamics and EQ control
- · Powerful Mix-Minus capabilities



- +Level meters for all buses and selected inputs
- + Talkback
- + Macro programming
- +Voice processing presets
- +16-character channel name displays
- +Ultra slim low profile design only 1" thick!
- +Table-top mounting, no furniture cutouts required
- +Split or straight console options
- +GUI based Autoconfig Setup Tool



Starting at \$10K!

Including surface, audio engine and audio platform

AEON - the latest innovation from the market leader

actual height

20

10

For more information


visit www. klotzdigital.com or call 678-966-9900



FCC Update

FM Auction 62 postponed

By Harry Martin



The FCC reported that the delay in Auction 62 will last only two months. It blamed the delay on the hurricanes in the Gulf Coast area and the need to allow bidders there to better prepare for the auction.

Short-form applications (Forms 175) already had been filed before the FCC announced the postponement. The FCC plans to release by mid-November a list of all such applications received by the Aug. 12 deadline.

The Sept. 30 deadline for correcting any errors in short-form auction applications (Forms 175) and the submission of upfront money has been extended to Dec. 2. Only applicants who submitted applications by Aug. 12 will be allowed to participate in the upcoming auction.

Ownership interests affect bidding credits

The postponement of the FM auction provides an opportunity for would-be bidders to reassess their bidding strategies. And those who take advantage of that opportunity should consider a recent FCC decision concerning the loss of bidding credits where the bidder's position changed after the deadline for Forms 175.

The Commission's bidding rules provide that applicants with no other media interests are entitled to a 35 percent bidding credit. Under the credit procedure, eligible entities pay the FCC 35 percent less than their winning bids. Bidders who hold one-to-three media interests are deemed to be entitled to a 25 percent bidding credit.

The purpose of the bidding credit policy

is to encourage new entrants, or those with few interests, by giving them a financial advantage.

Auction participants are required to disclose their other media holdings—and,therefore,their eligibility for bidding credits—in their short-form application (FCC Form 175), which are filed several months in advance of the auction. But, the fact that a party's application may seem to reflect entitlement to a credit does not necessarily mean that, when the time comes to pay up, the credit will still be applicable.

In that decision an applicant's Form 175 application showed that it had no other media interests. But that was only as of the date the application was filed. Shortly after the Form 175 was filed, the applicant closed on its acquisition of another media interest. As a result, the FCC reduced the applicant's bidding credit from 35 percent to 25 percent.

The applicant argued that the FCC's auction policies provide that bidding credit eligibility is to be based on media ownership at the time the auction applications were due. The FCC rejected this argument because it had previously clarified in other rulings that an auction applicant's bidding credit status is not frozen at the time auction applications are filed, and can be lost or reduced after the filing date if attributable media ownership increases.

Martin is immediate-past president of the Federal Communications Bar Association and a member of Fletcher, Heald & Hildreth, Arlington, VA. E-mail martin@fhhlaw.com.

Dateline:

Dec. 1 is the deadline for radio stations, LPFM stations and FM translator stations in Connecticut, Massachusetts, Maine, New Hampshire, Vermont and Rhode Island to file their 2005 license renewal applications. Full-power radio stations also must file their biennial ownership reports and EEO program reports with their renewal applications.

Dec. 1 is the start date for pre-filing renewal announcements for radio stations in New York and New Jersey, in anticipation of the filing of their renewal applications on Feb. 1, 2006.

Dec. 1 is the deadline for radio stations in Alabama and Georgia to file their biennial ownership reports.

Dec. 1 is the deadline for radio stations in the following states to place their 2005 EEO public reports in their public files and post them on their websites: Alabama, Colorado, Georgia, Massachusetts, Maine, Minnesota, Montana, New Hampshire, North Dakota, Rhode Island and South Dakota.

Powerful Automation from BSI



Purchase a system from BSI with the confidence that you're buying years of research into what makes an automation and hard-disk play out system reliable, powerful and versatile. Dell Computers with 3-year on-site warranty, professional AudioScience multi-output sound cards and BSI software make a great combination.

Our team of broadcast professionals installs and configures your system so that everything is ready to run out of the box. We include telephone training to help you get started, and the Series 110 comes with a full year of standard telephone support and software upgrades. For added peace of mind, software mirroring synchronizes your machines, so that changes made on one computer are reflected on the other.

BSI systems are used in stations across the US and around the world.

Thousands of users have discovered how easy and versatile BSI software really is. Test and try before you buy.

Broadcast Software International 503 E. 11th Ave., Eugene, OR 97401 www.bsiusa.com 888-BSI-USA1 (888-274-8721) info@bsiusa.com

Para el español, llamada Felipe Chavez, Distribuidor de los E.E.U.U. (916) 368-6332 fchavez@ommedianet.com





New Products *from the F*





from the Fall Conventions

By Kari Taylor, senior associate editor



8020.LSE Espresso: This multi-channel monitoring system is suited for control rooms measuring up to 2,500 cubic feet. It consists of five 8020A two way, bi-amplified active monitors matched with the 7050B LSE

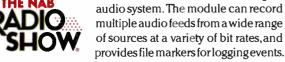
series active subwoofer. The subwoofer offers an 8" proprietary driver and a 70W power amplifier, frequency response from 25Hz to 85Hz (\pm 3dB), and delivers a short-term sine wave of 100dB SPL. The 8020A MDE active monitors, measuring 87/s" H \times 6" D \times 55/s" W, offers a 4" bass driver and 3/4" tweeter, each powered by a 20W amplifier. Free field frequency response is 65Hz to 20kHz (-3dB) and maximum peak SPL output per pair with music material is 105dB.

508-652-0900; fax 508-652-0909 www.qenelec.com; qenelec.usa@qenelec.com

Capture, archiving module Broadcast Electronics



Audiovault AV Logger: This new audiocaptureand archiving module is available for the company's Audiovault digital



It can be configured to record multiple sources at once or record audio inputs independently to capture left and right channels separately at differing bit rates. The module can be integrated with any Audiovault system in the field, or can be purchased as a stand-alone application.

217-224-9600; fax 217-224-9607 www.bdcast.com; bdcast@bdcast.com



Traffic reporting Traffic.com

Traffic One: Traffic One offers radio stations the ability to provide



their site visitors with up-to-theminute traffic information and personalization

services. The information is available with co-branding to maintain

the station's image.

610-407-7400; fax 610-725-0847; www.traffic.com

Portable stereo recorder Tascam

HD-P2: Co-developed with Frontier Design Group, this recorder captures 192kHz/24-bit audio to Compact Flash media, and its audio files are

instantly available to digital audio workstations
(DAW) through the built-in Firewire connection. The recorder features SMPTE time code input for synchronization to external devices while in record or playback. The unit records

in stereo from 44.1kHz to 192kHz, at 16- or 24-bit resolution. It features a pair of XLR mic inputs with phantom power and analog peak limiting to curb distortion. It also features unbalanced RCA ins and outs as well as S/PDIF digital I/O.

323-726-0303; fax 323-727-7635; www.tascam.com; tascamlit@tascam.com



IBOC transmitter Continental Electronics

811 HD FM: A cabinet-mounted, low-power, HD Radio-only linear transmitting system, this unit includes an IBOC exciter.



Additional options include an IBOC importer for multicasting and surround-sound broadcasting, and the Audemat-Aztec

Goldeneagle IBOC monitoring system. The transmitter is a 250W HD Radio transmitter for high-level combining or separate antenna

systems. High-intensity LEDs indicate operational status, and ac power recycling is standard.

800-733-5011; fax 214-381-3250; www.contelec.com; sales@contelec.com




ExciterHarris

Flexstar HDX-FM: This exciter provides real-time adaptive correction technology that offers noise reduction and transmitter and antenna linearity to provide a clear signal to the listener. The unit also features adaptive group delay equalization; secondary auto-switching of AES3

and composite inputs; and hybrid/straight FM outputs for the split-level combining method, which enables the implementation of FM HD Radio using a station's existing FM transmitter and antenna and offers an 10 percent reduction in operational costs over high-level combining.

800-622-0022; fax 513-459-3890; www.broadcast.harris.com; broadcast@harris.com





Coast to coast.

Border to border.

Broadcasters in markets large and small are switching to the elegant **Rubicon™** family of console control surfaces from Sierra Automated Systems.

In return, Rubicon's power, adaptability, and easy-to-use controls are turning on hundreds of DJs, operators, engineers and programmers across America.

Rubicon, and the versatile new **Rubicon SL**, are the primary user interface of a proprietary system of audio routing, mixing, distribution, intercom, IFB, and automation that we call the

Connected Digital

Network[™]

At the network's hub is the **32KD** digital router/ mixer, the proven performer in many



Rock mounted 32KD Digital Router/Mixer, RIOLink remote 1/0 and Rubicon power supply

hundreds of radio, network, and film installations around the world.

RIOLink remote I/O router/ mixer now provides stand-alone or backup mixing in addition to interconnection from the studio to the central 32KD.

To learn more about why so many broadcasters are switching to Rubicon and the Connected Digital Network, give us a call, or drop us an email.



1.818.840.6749 radio@sasaudio.com

from the Fall Conventions



RADIO SHOW

Trafficking software Wide Orbit

WO Traffic for Radio: WO Traffic offers centralized management of traffic and reporting from one location for multi-station groups, and tracks market history and conditions. WO Traffic for Radio can handle multi-station, multi-location, one terminal or 800+ users on a single database, real time inventory, real time reports, HD Radio multi-channels, electronic invoicing, EDI, Internet and

NTR revenue streams and podcasts. The software also includes several sales-oriented features like proposal writers, self-contained contact management, sales force automation and Sarbanes-Oxley compliant reporting tools.

415-675-6751; fax 415-675-6700; www.wideorbit.com

Solid state media recorder Nagra

Ares-M: This solid-state recorder captures audio at up to 24-bit/48kHz and operates over a range of -20 to 60 degrees Celsius. It measures $5" \times 2" \times 0.8"$ and it weighs less than 250g. The recorder offers a USB 1.1 connection. The equipment's sampling rate is 32kHz to 48kHz. It features an internal omni-



directional mic and a stereo mic and line input, as well as an internal speaker for playback. Its signal-to-noise ratio is greater than 90dB A-weighted. The device also offers built-in audio editing, automatic record start, menu-setting templates, markers and online software updates.

615-726-5191; fax 615-726-5189; www.nagraaudio.com; mail@nagra.com

Hi-MD portable recorders Sonv

MZ-100, MZ-10: The MZ-M100 features 1GB storage capacity with each Hi-MD removable Mini Disc, a six-line large organic electro-luminescence display, includes an ECM-DS 70P stereo microphone, and MDR-EO931 ear bud headphones for improved field monitoring. The unit records from multiple sources: mic-in jack, a USB port for uploading material to Mac or Windows PC. It comes with an extended capacity rechargeable internal battery. The MZ-M10 also features 1GB storage capacity, ECM-DS stereo mic and ear bud headphones, and a five-line LCD display.







We're Reshaping The Future Of Radio From A Solid Foundation Of Leadership.



The newest force in radio was forged from a rich heritage of leadership that is decades strong. We're bringing a breath of fresh air and a re-energized spirit to an industry we helped to build. At Team Harris Radio, we've brought together the industry's largest and most comprehensive range of products, services and people dedicated to advancing radio. All working together in perfect harmony and focused on the success of your business. From our innovative products to our forward-looking services, management tools and expert support teams, we're dedicated to our mutual future of pioneering and growth. So whether you're audience is around the corner or around the world. Harris Radio is on the air with the resources you need to succeed.

To learn more about the new Harris Radio Team, call us at 800-622-0022 or visit us at www.broadcast.harris.com.

THE NEW HARRIS RADIO TEAM IS ON THE AIR



AM/FM



AUDIO CHNSOLES



DIGITAL RAPIO



BROADCAST STUDIO



HIGH POWER AM



SYSTEMS & SERVICE



Solutions for All of Your IBOC Needs from == 7 7 °





From the beginning, ERI has been a leader in the research and development of IBOC FM technologies. Join us as we continue to work toward developing new products for this exciting technology.



LYNX™ Dual Input Side Mount **FM Antenna for IBOC Operations**

The Electronies Research LYNX® Dual Input \$ide Mount FM Antenna is designed specifically for FM IBOC applications. This new antenna is capable of transmitting both the analog and digital FM signals without requiring a high loss hybrid combiner and maintains high isolation between the digital and analog transmitters. The design meets the current Federal Communications Commission requirement for informal notification of IBOC implementation



MASK-960 IBOC **Spectral Compliance Filter**

ERI has developed a compact arrangement of our famous FM 970 band pass filter cavities to address the specific needs of FM IBOC broadcasting. ERI's mask filter configuration can provide the right response for any requirement.



Low/Medium/ High Power **Hybrid Combiners**

The quality and reliability of ERI's standard quarter wave hybrids have been adapted for use as an IBOC Hybrid Combiner. The iBOX * 10 dB Hybrid Combiner is available in two versions:

- Low/medium power version for analog FM power levels up to 30 kW
- High power version which is rated to handle up to 80 kW of analog FM power.





Your Single Source for Broadcast Solutions™

ELECTRONICS RESEARCH INC.

Call Toll-free at 877 - ERI - LINE • Visit Online at www.eriinc.com

World Radio History



Data & Audio Storage

Broadcast Electronics The Radio Experience

A system of hardware and software, The Radio Experience provides data for use with RBDS, HD Radio and webcasts. It is designed to manage all radio data requirements and integrates with the various systems in a station.

The Now Playing feature, which is available in a standard and Now Playing Plus version, feeds station branding. program information, traffic and weather and content-associated text ads and promotions. Now Playing provides program-associated data (PAD) text management for FM RBDS, HD Radio main and secondary channels and station websites. Now Playing Plus adds an Internet connection to the The Radio Experience Data Center. Both software packages include a utility to multiplex multiple RBDS data signals into a RS-232 stream

to conserve STL bandwidth. This can be extracted at the transmitter site using The Radio Experience RDI Accelerated RBDS Generators or third-party RBDS equipment.

On the hardware side, the RDI 10 and RDI 20 RBDS generators can simultaneously feed RDS data to two analog transmitters and an HD Radio exciter. One RS-232 data channel can be looped through multiple RDI units, with each encoder configured to pull data from an appropriate channel.



The Radio Experience handles the data that is displayed on RBDS and HD Radio receivers.

AND REVENUE:

atroduced in 2004, the Radio magazine Innovative roduct Awards were developed to honor excellence new product development in the radio industry. The ards demonstrate the talent and commitment of the ople in every aspect of development at each company, from concept through sales. The entrants were listed in the 2005 Radio magazine Buyers Guide that was included in the December 2004 issue.

 Manufacturers submitted products in several categories, and the winners were selected through an online form by you, the Radio magazine reader. The results were tallied at the end of February, and the winners were presented with their awards at NAB2005. Over the next few months, we will profile each of these winning products. The 2005 Innovative Product Award entries will be listed. he Radio magazine 2006 Buyers Guide, which will be



The Now Playing software updates a station's website.

The RDSX RDS Upgrade is an add-on board for Inovonics or Audemat-Aztec RBDS generators to add the data channel multiplexing capability and TCP/IP connectivity.

eased in December.

Radio



Sound matters

Great sound is always important, an the right on-air processor can mak all the difference

t's not too hard to imagine the following scenarios. You are listening to the radio on your way to work, a you notice that your new format competitor sound little louder, brighter, dynamic and with a better sterimage. 2. Your station's new program director tells

how his last station used processor X and how great it sounded. Then he asks what is used here. 3. Your station is about to embark on an HD Radio project, and you need processing for the digital portion.

Sounds to me like it's time to shop for new audio processing. With that in mind, let's look at where technology has gone over the last few years with on-air audio processing. Much of it is applicable to streaming audio processing as well.

An early start

DSP-based audio processing first became available in the early 1990s. Not counting software revisions along the way, most companies are now shipping at least the third generation of their DSP hardware. I mention this because there are so many classic, older analog processors still on the air. The advantages to DSP-based processing are manifold, but those that seem most important to me, such as look-ahead limiting and the ability to remotely control and adjust the units via RS-232 or

Ethernet, completely outweigh an prejudices I ever harbored.

Today's DSP audio processors conpletely blow their old counterparts awa Even if you disagree with this idea—if you think that analog is the only way to go for a medium that is, after all, an old-fashioned analog technology—there are new products out there for you, too. Even they have digital communications interfaces, though.

WWV.

Aside from the really big-ticket items, such as a transmitter, an antenna or a new console, an audio processor used to be one of the most expensive capital items that a radio station needed. Today there is a trend toward less-expensive versions of the big flagship products, which are perhaps more obtainable in a smaller market scenario. There are quite a few manufacturers as well, and the prices of audio processors have dropp over the last few years.

Radło magazine



November 2005

DEFINITION

orban





SSOL FOR DIGITAL AUDIO PROCESSOR

Orban's new flagship and the next step beyond the 8400, the new, all-digital 8500 offers major improvements: twice the sample rate, twice the DSF horsepower, and built-in HD Radio /digital radio/netcast processing with 20 kHz bandwidth.

The 8500's competitive sound takes 8400 version 3.0 sonics to the next level. The 8500 will import and run any 8400 preset, so anyone with carefully customized 8400 user presets can upgrade to the 8500 without missing a beat. For HD Radio broadcasters, a built-in, defeatable 8-second analog-channel delay lets you use the 8500's built-in stereo generator and patented "Half-Cosine Interpolation" composite limiter to maintain full loudness on your analog channel.

All processing structures have about 4 milliseconds less delay, making headphone monitoring even easier for talent. For the most critical off-air monitoring requirements, you can even use one of the new "ultralow latency" presets with only 3 milliseconds of delay.

Ethernet is now built-in. Of course, you can also control the 8500 via modem, serial connection, GPI, external RS-232-interfaced automation, or internal clock-based automation with Internet time sync—the 8500 is always easy to integrate into your facility, regardless of complexity. And we've retained the 8400's famous ease-of-use that makes it easy for you to brand your sound by creating your own custom presets—even if you're not an audio processing expert.

Ready for higher definition?

No matter what your audio processing challenges may be, Optimod-FM 8500 is ready when you are.



www.orban.com

Introducing Optimod-FM 8500

L 14

FN

FN

FM

FN

FN

FM

World Radio History



DSP is everywhere, and Omnia (top) and Orban use a great deal of it in their flagships processors.

Down to business

Omnia's flagship processor 6EX (or 6EXI) offers the modern features that you would expect. Its processing engine is totally DSP-based. Some of the basic features are a six-band limiter with adjustable crossover points; a built-in, DSP-based stereo generator with a composite clipper; and the now-ubiquitous Ethernet connectivity. The 6EX provides a simultaneous processing path for HD Radio; and the 6EXI option includes a diversity delay that allows the user to avoid the delay line built in to HD Radio exciters, thus completely isolating the analog transmission from the HD radio equipment.

Omnia also offers a less-expensive, DSP-based FM

audio processor called the Omnia-3. Its sibling, the Omnia-3net, is specifically built for streaming audio applications. Finally, if you have delved or are about to delve into streaming audio, you may want to consider the Omnia A/X, a software-based processor that runs on a computer and works in conjunction with Windows Media, Real and MP3 streaming encoders.

Omnia offers AM processors as well, including the 5EX and the 5EX+HD. These share many of the same features with their FM brothers, such as AES inputs and outputs, DSP-based processing and Ethernet connectivity.

Orban has a new flagship product: the Optimod-FM 8500. Again, its processing functions are completely handled by DSP, including the AGC, multi-band processing, stereo encoding and composite clipping. It also has a parallel processing path for digital radio included as a standard feature, along with a built-in diversity delay. Communications with the 8500 can be performed with simple contact closures from a remote control or automation system, via RS-232 or via its TCP/IP interface, which comes standard.

The Optimod-FM 5300 is a new product that includes many of the same features as its more expensive, bigger brother the 8500. It is a DSP-based five-band processor all in one rack unit, with the same communications means standard.

Orban also offers the Optimod-PC, which is a professional sound card designed specifically for streaming media applications. Onboard DSP performs the typical audio processor functionality:AGC, multi-band, EQ and look-ahead limiting. It also can function as a

Resource Guide

On air processing and processing accessories



AEV +39 051 950 350 www.aev.net **Aphex Systems** 818-767-2929 www.aphex.com **Broadcast Devices** 914-737-5032 www.broadcast-devices.com **Broadcast Technology** 719-336-3902 www.broadcasttech.com **Broadcast Warehouse** +44 208 5409992 www.broadcastwarehouse.com Circuit Research Labs (CRL) 800-535-7648 www.crlsystems.com **Dixon Systems** 416-261-3773 www.dixonsystems.com Harris 800-622-0022 www.broadcast.harris.com IDT Impact Development +33 472 18 19 20 www.idt-fr.com Inovonics 800-733-0552 www.inovon.com





Simil matters

mixer, because it has one stereo analog input, two AES-S/PDIF inputs with sample rate converters and one .WAV input.

And finally, Orban offers Opticodec-PC, which is encoding software that makes use of MPEG-4 AAC/AAC Plus encoding technologies. It's available in multiple versions and able to run on all the standard platforms.



Analog audio is alive and well in the Aphex Model 2020 MKIII.

Orban has a new AM processor as well, the Optimod-AM 9400. This is essentially two processors in one. Each section shares the input AGC and stereo enhancement, but then the two different paths—one for digital and one for analog—diverge into specific processing chains. Analog and digital ins and outs are standard, along with Ethernet connectivity.

You might want to think about getting rid of that plate-modulated transmitter while you're at it...l know it's an old classic, but you're never going to see a modulator balance adjustment accomplished via TCP/IP.

If you simply will not buy the idea that DSP-based

Resource Guide

On air processing and processing accessories

Linear Acoustic

888-292-3117

www.linearacoustic.com

Microcon Systems

440-546-0967 www.soundgreat.com

Modulation Sciences

800-826-2603 www.modsci.com

Neural Audio

425-814-3200 www.neuralaudio.com

Nicom

619-477-6298 www.nicomusa.com

Omnia Audio

216-241-3343 www.omniaaudio.com

Orban

510-351-3500 www.orban.com

SBS

+44 1789 768870 www.sbsfm.com

Sofratec

+33-4-93019999 www.sofratec.com

TC Electronic

818-665-4900 www.tcelectronic.com

Translantech Sound

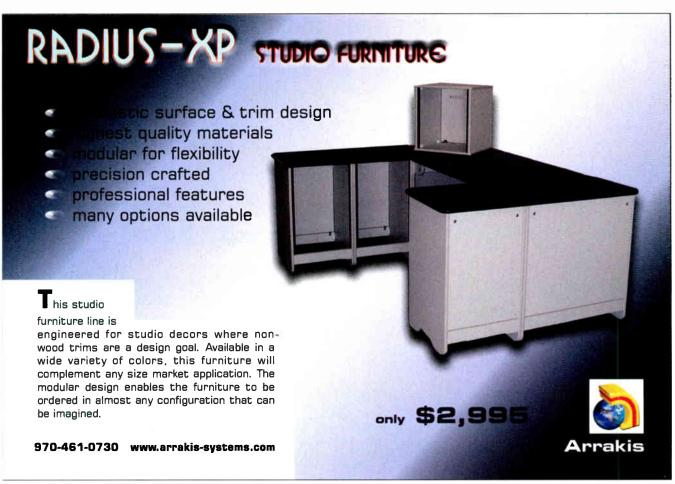
212-222-0330


www.translantech.com

Waves

865-546-6115 www.waves.com

audio processing is the best thing since sliced bread, I have good news. Aphex offers the 2020 Mklll, which carries out the processing functions (leveling and multi-band AGC) strictly in the analog domain. Pre-emphasis limiting and stereo generation can be added as options, as can the digital input and output. Remote control of the device is possible via RS-232.





Stands up to Drive Time.

When your listenership is at its peak and your operators are going full throttle, it's nice to know the Mosaic digital console from Logitek will stand up to heavy use. The Mosaic was designed with extrarugged panels and frame, which lets you relax even if someone starts getting a little rambunctious with the board. Its sturdy design, easy-to-use controls and advanced features ensure the versatility and operation you need for your facility.

Mosaic

Where art meets technology

The Mosaic is a scalable, flexible control surface for the Logitek Audio Engine, a digital router that streamlines your installations and simplifies complex audio tasks. For more information on Logitek's Console Router Systems, visit our website or call us today.

Logitek Electronic Systems, Inc.

5622 Edgemoor • Houston, TX 77081 USA 713.664.4470 **1.800.231.5870**

info@logitekaudio.com

www.logitekaudio.com

World Radio History



Console Router Systems

The new Radio Millenium Digit has many pluse teven more mi

Pluses (+)
Mic/Line/or Digital
on any input with
full simultaneous
analog and digital outputs

Minuses (-)
10 fully configurable
analog and digital
mix-minus outputs



Systems al Console

es...

Contact (!)
Radio Systems, Inc.

601 Heron Drive Logan Township, NJ 08085 phone: 856-467-8000 fax: 856-467-3044 www.radiosystems.com

or any Radio Systems dealer



SHOWCASE



hen we completed building the WFBQ-FM control room in July 1994, we thought that the space would provide more than enough room for the Bob & Tom Show, the station's morning show. At 325 square feet, it was a huge room. It was at least as big or bigger than most onair studios at the time. But when the morning show was syndicated one year later, it didn't take long for Bob Kevoian, Tom Griswold, Kristi Lee and Chick McGee to use all the space we gave them—and more. Ten years and more than 150 affiliates later, we look at the next generation Bob & Tom Show studio. It's brand new and immense, but no one has the guts to say it will be big enough.

This isn't just an on-air studio, it's a broadcast suite. An additional 5,000 square-foot wing was added to the Clear Channel Radio facility in Indianapolis. Dedicated exclusively to the Bob & Tom Show, the space is comprised of six offices, three news and production rooms, live music performance and mix rooms, a green room for show guests, a central computer server room, an electrical distribution room and the on-air studio.

Laying plans

Design of the new facility began in early 2003.

One issue we faced was that the show desperately wanted its own studio. In sharing a studio with Clear Channel's WFBQ-FM, items like headphones, CDs and novelties sent in by listeners would sometimes be moved or lost over time. The obvious solution was to put the Bob & Tom Show in its own network studio, but we just didn't have the floor space available for that kind of move. Our problems were solved when local management decided to add additional space to our existing building to provide the much-needed office and cubicle capacity for the general staff. We decided to include the new Bob & Tom Show area as a separate part of the building. It would have its own secured entry points and would be able to operate independently of the rest of the facility.

As we began the design process, we gathered as much input as possible from the show team and kept them in the loop as the design and construction progressed. While some of their suggestions were offered more for their own amusement and were less than useful (such as a retractable roof and a stripper pole in the middle of the air studio), we were able to incorporate some of their ideas and preferences into the final design. As with many broadcasters, the members of the Bob & Tom Show are creatures of habit. Moving them from the studio in which they had been working for more than 10 years was going to be a challenge for everyone, but we were determined to make the transition as smooth as possible by keeping the show involved and updated as the project went along.

The primary concern in designing the new control room was to fix the problems that existed in the old studio. Measuring nearly



THE STRONGEST LINK

Introducing WorldNet Oslo from APT. Now you can have up to eight full bandwidth audio channels with low delay, cascade-resilient, Enhanced apt- X^{TM} coding.

Each WorldNet Oslo gives you a choice of Encoder, Decoder and Duplex Audio Modules, AC and DC redundant power supplies, a flexible auxiliary data system and automatic backup. WorldNet Oslo supports 16, 20 or 24-bit Enhanced apt-XTM audio, delivering lossless audio quality with under 2ms delay.

WorldNet Oslo comes complete with an easy to use IP-based Management System so you can set up, configure and monitor your installation across town or across the globe. To see just how useful this user interface can be, download a demonstration version from www.aptx.com.

Contact us to find out what WorldNet Oslo can do for your air chain or request a demo.



Highly intuitive user-friendly interface with VU meters and programmable fault monitoring, all via IP

Features & Benefits


- Multiple Channel Audio Codec
- Designed for your STL and Studio-to-Studio Links
- Redundant Power Supplies
- Modular Architecture
- Audio over E1, T1 or Ethernet
- Up to 4 audio channels per audio card
- Up to 6 audio cards per chassis
- Analog and AES/EBU audio interfaces
- Enhanced apt-X[™] coding



BOB&TOM

570 square feet, the new studio easily solves the prob-

lems of lack of space found in the old studio. We also reduced the amount of wasted counter space in the old room where the layout was basically a circle with the four show members each spread out around it. A crawl space was built underneath to let us get in to install wiring interconnect blocks. Two guest positions were set side-by-side for the near constant stream of comedians, celebrities and show regulars, but there was little extra space if one of the guests played a guitar or if there was an electronic



The performance studio regularly hosts musical guests. The performance studio control room can also handle some light production duties when necessary.

keyboard setup on the counter. For all of our new studios, we asked Harris to design and build the broadcast furniture using its Smoothline custom furniture. In the air studio, we splurged a little and added a solid-surface countertop. Aside from the aesthetic value, Corian is much more durable than a standard Formica-type top, plus minor scratches that inevitably appear in a broadcast studio can be easily removed.

The Harris furniture designers took our many badly drawn design ideas, written and verbal notes, and the room design specifications, and were able to come up with a spectacular furniture package that met virtually all of our needs. The design is roughly in the shape of a hexagon with the back corner open. This fits the shape of the room nicely as we designed all the studios with non-parallel walls for acoustic purposes. To improve on the old furniture design, we added four guest positions (instead of the two we had) for a total of eight microphones. There is plenty of walking space around the outside of the furniture, and the middle of the hexagon is completely open, which allows us to put the cable access panels and conduits inside the back of the furniture where they won't be seen. This design also provides lots of open space to work without interfering with the show members and guests. As an interesting aside, Harris says the Bob & Tom Show air studio furniture package is the largest single piece of furniture it has ever built.

Two are better than one

One of the more unusual aspects of the Bob & Tom Show is that the hosts use two broadcast consoles. Bob runs the main console that mixes the mics for Chick, Kristi and the four guests as well as his own. Tom has his own smaller console and plays most of the pre-recorded parody songs, wacky bits and flashback segments of







DIGITAL RADIO IS IN OUR FUTURE. WE'RE CHOOSING MOSELEY T1 STL.

Introducing the Starlink SL9003T1

Whether you're rolling out HD Radio™ or planning a studio move, look to the name you've trusted for over forty



years to now provide the smart choice in T1 STLs.

The new Moseley Starlink SL9003T1 has all the payload advantages of digital including, bi-directional program audio; Ethernet LAN/WAN extension; transmitter remote control; plus, telephone voice channels delivered over a single T1 link or license-free Spread Spectrum radio.

And consider this, the Starlink is priced nearly a third less than the competition.

How can a Moseley Starlink SL9003T1 possess so much capability and still save you money? Just ask our industry-recognized experts Dave Chancey or Bill Gould for the details.

Starlink SL9003T1 Digital STL.

Good choice.

Dave Chancey 805 968 9621 Bill Gould 978 373 6303



BOB&TOM

previous shows. In this control room we chose the

Harris Pacific BMX Digital 30 for Bob's main console. For Tom, we installed the sleek Radio Mixer Digital (RMXD) 12-input console. The two RMXD consoles we installed were the first two production units Harris released. The output of Tom's RMXD 12 feeds an input on Bob's BMXD 30, but both of them can turn that input module on or off as needed. Both of these consoles interface directly with the facility's Sierra Automated Systems audio router and the Prophet Systems Nexgen Broadcast Automation system, helping to make the installation straightforward. Harris engineers also did a great job of redesigning the headphone distribution systems othat show producer Dean Metcalf could talk to the room (through an external speaker) or into individual headphones from his adjoining studio.

The layout of the studios surrounds the control room with the news room, producer's room and the performance studio. All these rooms have unobstructed sight lines into the control room. This allows any of the show members to visually communicate with Metcalf or a band that is playing in the performance room. The news and producer rooms also are furnished with furniture from Harris, and Metcalf's room is also equipped with a Harris Pacific analog Radiomixer, Audicy digital editor and miscellaneous processing and recording equipment. He also has a desktop

Growing pains

by Chriss Scherer, editor

Then I visited the Bob & Tom Show studios, I had a chance to talk to Tom Griswold about the new facility. As you can imagine, he was pleased with the new arrangement.

I asked him if there were any unexpected problems that arose from moving into the new space. He told me that the first week of being in the studio had the usual obstacles of learning the new systems, but most everything went well, except that he and co-host Bob Kevoian noticed that after the first week there was still something odd happening on the creative side that no one could identify. While the attention to show preparation was as high as ever, some portions weren't as smooth as they had been in the past.

After reviewing some shows someone realized that the one thing that they wanted in the new studio—space to move—was working against them to some degree. In the old studio, everyone was close together. In the new studio, there was space between them. The show members were compensating for the larger space by doing what is natural when you talk to someone across the room: they were raising their voices. Even though they were using mics and wearing headphones, the natural response took over.

Once this was realized, the show eased back into its regular routine and the members allowed their voices to relax, which restored the flow and interaction that they enjoyed when they were literally side-by-side.

Announcer's Consoles for Live Events

Whether used in radio, television, production, or stadium announce applications, the Model 200-series of announcer's consoles provide uniformly excellent performance. With four models to choose from, everything on your "wish list" can easily be handled. And while each unit provides a unique mix of features, all share a common core: great audio quality, a simple user interface, and reliable operation. To see which Model 200-series product is right for your application, visit our website or give us a call.

Skokie, IL USA | Ph 847-676-9177 | www.studio-tech.com





Insight to IBOC

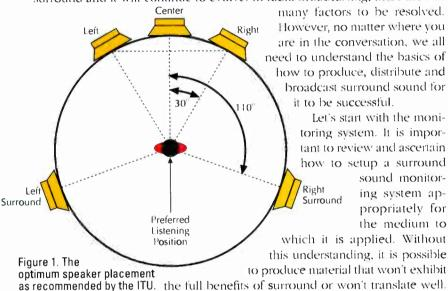
November 200

Part of the Radio magazine DAB Answer Series

Effective surround monitoring

By Alex Kosiorek

uring the past few years, I have seen the topic of surround sound grow from a small topic to one of prominence at radio and audio engineering conferences. It is considered by some to still be in its infancy, but with others it has taken flight. Certainly, we are still at the beginning stages of surround and it will continue to evolve. In radio broadcasting, there are still



Listening environments

First comes the speaker placement, which in home theater systems will be all over the map. Inconsistency is guaranteed. Room dimensions and speaker placement will be different in every household. The consumer will set up his system to fit his physical and aesthetic environment. The speakers themselves are unknown variables. Home theater systems use five or six satellite speakers, ranging from less than four inches to full-range (two- or three-way) speakers. The front speakers may be of different size and quality than the rear speakers. Correspondingly, the accompanying subwoofer can range from six to 18 inches. However, it is assumed that most consumers will acquire a system with smaller satellites and a subwoofer. Regardless, it is unlikely that many consumers in this environment will have a consistent sweet spot.

The automobile is a sharp contrast. Though the physical environment may not be ideal and is smaller than the home, the speaker placement is much more consistent. The advancements in automobile speaker design and amplification systems also make the sweet spot more consistent. An interesting similarity between home theater systems and the automobiles is that the size of the speakers and subwoofer become uncannily similar. Although the subwoofer can and will vary in size in the vehicle, it can produce low frequencies with more ease because of the size of the environment.

In most cases, the surround content will be music, talk and sports, not movies. Therefore, we will immerse the consumer in a sound field where

MPEG Surround for HD Radio

By Shawn Hopwood senior director of licensing

Coding Technologies

lash back to the early 1960s. All radio is mono and sounds like it is coming to you through string and tin cans. Suddenly a new technology arrives on the scene-FM, and it blows your mind. Not only does the music leap right out of the speakers, but it sounds as awesome as your hi-fi, thanks to stereo broadcasting. It took awhile to catch on, but today, 40 years later, no one would even think of broadcasting FM music in mono. Stereo is the obvious choice for broadcasters and for consumers.

Today, a new shift is just beginning. Stations are experimenting with a variety of ways to broadcast surround sound over the air. Although the shift from stereo to surround sound will take a few years to transpire, in much less than 40 years, the idea of stereo broadcasting for music will be just as foreign as mono is today. And just as FM was the driver for stereo, HD Radio will be the driver for surround sound.

Radio broadcasts are a perfect candidate for an upgrade to surround sound. With most radio listening happening in cars, and most of today's cars carrying at least six speakers, the rendering infrastructure is nearly in place. Additionally, the ongoing series of evolutionary changes in radio during the past couple of years, from analog FM to satellite radio

continued on page 3

Inside

HD Radio News.....4

A special supplement to Race To



New Nautel FM Digital Equipment



Ready for Digital. Ready for Anything.

Virtuoso V10

3 kW Digital, 7.7 kW Hybrid, 11 kW Analog Transmitter

More Versatility

- Frequency agile: N+1
- Programmable frequency & power
- Better than 62% overall efficiency
- Compact, light weight rack (32" W x 72.5" H x 35" D) is ideal for tight spaces

More Redundancy

- · Hot-pluggable RF modules
- Hot-pluggable PS modules
- Parallel rectifiers
- Redundant ventilation fans

More Duplication

- Dual digital exciters
- Dual IPA
- Dual IPA power supply
- Dual low voltage power supply



Maestro M50

Direct to Channel Digital FM Exciter

- Plug-and-play integration with Nautel's NE IBOC FM signal generator for digital or hybrid transmission
- Built-in programmable analog modulation time delay is ideal for HD Radio or FM synchronous applications



- Six programmable pre-selections for frequency, power and audio source
- Instantaneous remote or local selection of digital, hybrid or analog transmission modes
- Diagnostic 128 event time stamped log
- Built-in DSP stereo generator interpolates AES/EBU digital data or L&R analog audio to produce digital stereo composite
- Built-in SCA generators and RBDS/RDS coder
- Universal AC supply: 90 V to 264 V

Contact Nautel for details.

Phone: (207) 947.8200 Fax: (207) 947.3693 info@nautel.com www.nautel.com

HD Radio is a trademark of iBiquity Digital Corp. All rights reserved

Surround

the sound will be heard all around him coupled with localized events. This is different than movie mixing, where the sound usually has a central focus toward the front with a less immersive experience.

The consumer's listening environment and the content play a role in how a monitoring system is set up in the control room. A radio surround monitor setup will be different than that for film mixing. Knowing that, a few things can be said for how to produce content for surround. The first is that neither a mixing engineer nor those monitoring broadcasts should be locked to a sweet spot. The other is that the mixing engineer or broadcaster should listen on a quality monitoring system and a consumer-grade system. These should be radically different from one another in size and quality.

System setup

In an ideal situation, surround will be monitored in a room with appropriate low-frequency absorption and without two walls that are the same length. Consult an acoustician who is aware of all the variables of surroundsound monitoring. Because budgets and other constraints may not allow an ideal room to be constructed, at least pay attention to room reflections. Make every effort to minimize first-order reflections from any given monitor. Also, use as much diffusion as physically and financially possible. Reflections, especially first-order, mask problems and even create audible problems that don't originally exist. Furthermore, consumers will not have any particularly dependable pattern of first-order reflections in their environments, so we don't want reflections in our monitoring environment to create an anomaly that could result in an exaggerated problem to the consumer.

Let's address the monitor types. As I said before, install at least two surround-monitoring systems. The main system should be a professional, full-frequency system. The other should be a consumer-grade home theater system. We will address the professional system from this point forward, with the assumption that the consumer system will be placed along side the professional one, matching speaker placement and levels.

All the monitors in a surround sound system should be direct radiator speakers (not dipoles). All the monitors should be of the same make and model and provide the fullest frequency response possible. Some believe that the rear monitors do not need to have the same frequency response as the front monitors. While acceptable with the first generation of surround delivery systems, modern delivery methods and media provide full frequency response to all monitors. The selection of the correct monitors may be limited by budget, but remember, the monitoring system is most crucial, so invest wisely.

Monitor placement has some complex elements, but there are some simple rules to follow:

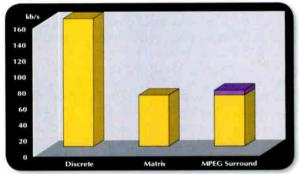
- All monitors should be the same distance away from the ideal listening position (generally six to nine feet).
- The monitors should be at the same height as the listener's head.
 - The monitors should be on stands.

MPEG Surround for HD Radio

continued from page 1

and IBOC, has made radio aficionados receptive to another upgrade to their listening experience.

There are three main techniques that can be used to broadcast surround sound over the HD Radio system; discrete, matrix/watermark and MPEG Surround. A discrete system discretely encodes 5.1channel programming on the IBOC signal, possibly using a 5.1 channel version of the already deployed HDC codec. This technique, similar to the Dolby Digital audio distributed on DVD soundtracks, is not feasible, however, because of the bandwidth limitations in HD Radio. Even with minimum quality, discrete 5.1 encoding would use up all the available bandwidth on the IBOC channel, eliminating the possibility of multiple programs or data services. At a minimum, discrete coding would require computationally expensive downmixing inside the radio for stereo-only environments, complicating implementation.



The bandwidth requirements of the various surround transmission systems.

Matrix systems, such as SRS Circle Surround and Dolby Pro Logic, use matrix encoding to encapsulate a surround signal within a stereo signal. The L-R energy of the stereo signal is used to carry the surround sound information over standard stereo infrastructure. This allows matrix-encoded surround sound programming to be transmitted on the analog and digital portions of an HD Radio signal. When such a signal arrives at a radio with a matrix decoder, the stereo signal is upmixed for 5.1. Also, because the stereo signal is already the basis of transmission, the program can play back in a stereo-only environment with no modifications. The downside of matrix techniques is accuracy. Due to the inherent limit on the amount of information that can be transmitted using matrix techniques, the quality of the surround mix cannot match the original 5.1 channel mix. Also, by encoding the surround sound as part of the stereo waveform, it does not take full advantage of the digital information path offered by HD Radio.

MPEG Surround is a compromise between the discrete and the matrix methods. It provides the ac-

continued on page 6

The DAB Answer Series is an ongoing series of supplements that cover the technology of digital audio broadcasting.

Insight to IBOC - a supplement to Radio magazine, November 2005, ©2005 PBI. All rights reserved.

HD Radio News

by Mark Krieger, CBT

AES Cincinati Holds Surround Tests

The Cincinnati chapter of the Audio Engineering Society (AES), in coordination with Sonic Arts and Cincinnati Public Radio's Corbett Studio, has completed listening tests to determine the cross-compatibility of several surround sound encoding and decoding systems proposed for HD Radio.

Specific systems placed under test were the Neural Audio 5225 Upmix and Downmix, Dolby DP563/564 using Dolby Pro Logic II, and SRS Labs Circle Surround Digital encoder/decoders.

The test data is being analyzed, and results will be used to direct further research into HD Radio surround coding techniques.

NRSC Releases Standard Revision

The NRSC's DAB Subcommittee convened during the NAB Radio Show in Philadelphia to adopt a revision to the NRSC-5 IBOC standard. Part of this action included a key decision regarding supplemental audio service (multicast) channel IDs.

The new version of the IBOC standard, called NRSC-5-A, expands on the original document released last April with the inclusion of an advanced data services transport protocol. Advanced data services are those data services not necessarily associated with audio programs, such as traffic information or subscription data services, and will be supported in NRSC-5-A using the Ibiquity Advanced Application Services (AAS) transport specification. The revision paves the way for the NRSC to consider standards and recommendations regarding advanced data service applications.

DRE Ships First FM Extra Receivers

Digital Radio Express (DRE) has begun shipping sample quantities of its FM Extra receivers. The receivers allow reception of high-speed digital subcarriers that can transmit over conventional analog or HD Radio hybrid broadcast signals using the company's proprietary digital encoders.

The sample receivers will be offered in test markets that have at least one FM Extra signal on the air, and will begin at \$99 for a basic receiver. The receivers are configured for mobile or tabletop operation.

BMW to OEM HD Radio Receivers

If you're planning on buying a new car, you'll be able order it with a factory-equipped HD Radio digital audio system-provided that it's a 2006 BMW Seven series model. The announcement marks the automaker as the first to offer HD Radio receivers in its products. BMW has not yet released the price of the option.

All about IBOC. Twice a month by e-mail.



Surround

The monitors should be positioned to give the listener the most pleasant and accurate surround experience possible. The movement of any monitor, even by a few inches or degrees can radically change how the sound is perceived.

For the most part, 5.1 (five main speakers and one subwoofer) will be used for radio broadcast, so that will be the setup addressed here. The ITU-R BS 775-1 recommended setup for small or midsize rooms as shown in Figure 1 says the following:

- The center monitor should directly face the listening position.
- The front left and right monitors should be 30 degrees off center, angled slightly towards the listening position.
- The rear speakers should be 110 degrees off center, angled toward the listening position.

Don't alter the front angles as the 30-degree spacing for the front also provides excellent stereo monitoring when the surrounds are not used. However, when it comes to the rears, I concur with The Recording Academy's Producers and Engineers Wing's recommendations, which suggest extending the rear speakers beyond 110 degrees for certain program material. About 110 degrees is appropriate for surround mixes to make the listener feel like he is in the audience, such as a classical recording. However, with some of the popular recordings where the listener is placed in the middle of the ensemble, an extended angle of the rear monitors (e.g. 120 degrees) provides a more immersive and dramatic experience. The key is to find a rear angle that works for the particular format and room and stick with it.

Subwoofer placement often depends on the room configuration. Locate the subwoofer in the front of the surround sound field and at least a foot away from a wall. Placing a subwoofer in a corner is not advised, as extreme bass build-up will occur.

Time to align

World Radio History

Alignment of the monitoring system includes bass management and overall level control. To monitor in surround successfully, you need a surround monitor controller. such as those from Blue Sky, Tascam, Martinsound and Audient. Some consoles, including those from Yamaha and SSL, have built-in surround monitor controls. Added features of some of the more elaborate controllers include the ability to monitor several 5.1 sources at once and to switch between stereo and surround. Use a device that can raise and lower the gain of the entire monitoring system universally. A decent controller includes bass management controls, separate LFE control and independent monitor level adjuestments.

Note: LFE and bass management are not the same. This is confusing because they both affect the subwoofer. The subwoofer channel or low frequency effects (LFE) channel—the key word being effects—is a dedicated playback channel that is part of the playback functions of recorded media such as SACD or DVD. Be careful when using the channel in production or surround encoding. The LFE control is often mistakenly used for bass management.

Multicasting.

It's like trying to fit —

well, you know.



Omnia Multicast with SENSUS codec conditioning, Omnia Bass Management system and distributed look-ahead limiter significantly improves the sound of HD multicast and other bit-reduced streams.



Management has decided to multicast. Which seems like a terrific idea — until you consider just how little bandwidth each channel will get. How will the sound of your station(s) survive these shrinking bitrates? Omnia can help.

New Omnia Multicast with SENSUS™ restores the fullness and depth that bit-reduction steals. Our DSP gurus teamed up with the codec experts at Telos (the folks who introduced broadcasters to MP3 and MPEG AAC). Together, they developed a unique suite of tools to pre-condition audio for HD Radio™ multicasting.

SENSUS technology enhances punch, preserves presence, and reduces artifacts. Even heavily bit-reduced channels (like multicast) can be significantly improved by Omnia running SENSUS. And like all Omnia processors, Omnia Multicast delivers the smooth, clean, pure signature sound that grabs your listeners and holds them hour after hour. No wonder the top stations around the world choose Omnia over all other processor brands.

Multicast like you mean it... with Omnia Multicast.



OmniaAudio.com

Surround

Bass management is a separate function in monitor controllers and even some consumer systems. Bass management is the playback feature where bass frequencies are taken from the five main audio channels and redirected to the subwoofer. This is used because some main monitors are unable to produce low frequencies. If bass management is used in a professional system, set the crossover frequency at 80Hz, as this is the most common crossover used in consumer systems and reduces localization of the bass frequencies.

It is time to align the levels of the surround monitors. The goal is to have all the monitors playing back at the same level. First, determine if you need bass management. With smaller two-way monitors, bass management should be used (or at least consult the monitor manufacturer).

Once that choice is made, the easiest way to calibrate the system is with an SPL meter. Choose a reference playback level. Most meters calibrate at 80dB or 85dB (I'll use 80dB for this example). Set the SPL meter for C-weighting, slow response, and position it at the central listening position. Face the meter forward when measuring the front monitors, and face the meter toward the rear for the rear monitors. Turn the subwoofer channel off for now. Play pink noise (at house reference level) and direct that signal to each speaker, one at a time. Adjust each monitor until the SPL meter averages 80dB.

Adjusting the subwoofer can get tricky. If you are not using bass management, direct low-pass-filtered pink noise (80Hz is recommended) to the LFE channel only. Set the gain on the subwoofer so that the SPL meter registers about 4dB above the level of the main monitors (84dB). Then add full frequency response pink noise to the front left and right speakers. The SPL meter should read no higher than 5dB above reference. If it rises more than that, the subwoofer may need to be turned down.

If bass management is used, a simplistic solution is available, although it is best to follow the guidelines for bass management calibration that came with the monitor controller. Send the pink noise to one of the front monitors. Then turn off that monitor off (you may need to disconnect it). You should hear the low frequencies coming from the subwoofer if the bass management system is properly engaged. Set the level of the subwoofer so that the SPL meter averages about 6dB lower than the main speakers. After that is complete, listen to some familiar commercial recordings and adjust the subwoofer accordingly.

For some in-depth resources, I suggest the Recording Academy's Producers and Engineers Wings Surround Sound Production Guidelines (grammy.com/pe_wing/5_I_Rec.pdf). Another resource of information is www.5dot1.com. Next time I will address some surround recording and mixing basics, the art and aspects of down-mixing and other general surround practices. I will also provide a detailed comparison of all of the different surround encode/decode systems proposed for HD Radio, including detailed test results of each system.

Kosiorek is the audio recording and mastering engineer at the Corbett Studio at Cincinnati Public Radio.

MPEG Surround for HD Radio

continued from page 3

curacy of discrete encoding while preserving the stereo compatibility and bandwidth efficiency of the matrix encoding. Borne out of a collaboration between Agere, Coding Technologies, Fraunhofer and Philips, MPEG Surround is a compression technique in the process of being standardized by the Moving Picture Experts Group. The goal of MPEG Surround is to provide a scalable, digital system to transmit high-quality surround sound in a way that is backward compatible to stereo. At the highest level, MPEG Surround adds digital information to a stereo mix, enabling reconstruction of an original 5.1 surround audio with little bandwidth overhead. The nature of the MPEG Surround technology allows it to scale in quality proportional to the amount of bandwidth allocated to the surround signal. Quality in this case is measured by the ability of the encoded signal to accurately reproduce the original 5.1 channel audio signal sent into the encoder. While the nominal operating bit rate for MPEG Surround on HD Radio would be around 6kb/s, MPEG Surround can scale all the way up to full transparency.

A multi-program HD Radio station would likely allocate 64kb/s out of the total 96kb/s to the main stereo program, then add 6kb/s MPEG Surround to achieve a full 5.1 surround sound broadcast. By tuning the encoder even further the stereo bit-rate could even be pulled back a bit thereby reducing the surround sound overhead to be almost negligible. MPEG Surround provides surround sound to a stereo broadcast with room for extra audio programs or other digital broadcast services.

Diffculties loom

But making the move to surround will not come easy. A major concern for broadcasters is studio and broadcast infrastructure. Regardless of the technique chosen—matrix, discrete or MPEG Surround—modifications will be required to enable the studio to take full advantage of surround sound. While the matrix method can be transmitted and manipulated using a stereo infrastructure, libraries, play-out systems, consoles and studio links may require upgrades.

For new surround facilities, there are two main techniques being considered to handle the transition. The first is shifting to a full IP audio infrastructure provided by a system like that from Axia. In an IP audio system, audio is transported over twisted-pair or fiber networks, and controllers can be configured and ganged on the fly. The second is a dedicated system that creates a parallel path for the MPEG Surround information by adding boxes that interface to the various stereo AES buses. Both methods can easily handle stereo or surround sound.

The Moving Picture Experts Group is in the process of defining and standardizing MPEG Surround with a final specification scheduled for mid-2006. Hardware implementations will be available shortly thereafter.



quest interviews, news and traffic feeds, live reports and listener calls to juggle, a talk studio is one of the most active places on the planet. Seconds count, and there's no room for mistakes.

That's why we created Status Symbols for the Telos TWOx12 Talkshow System, Instead of flashing lights to decipher, there's easy-to-understand picture icons that give talk pros the information they need with just a glance. What caller's next? Who's screened, and who's just holding? With Status Symbols, you'll know instantly. And only Telos has them.

TWOx12 has lots more benefits. Like Digital Dynamic EQ, for uniform caller audio despite lessthan-perfect lines. Twin DSP-powered hybrids for quick, no-hassle conferencing. A unique Dual Studio Mode that lets you use your 12-line phone system like dual six-line systems for extra flexibility. And TWOx12 is the world's only talk show system that can work with either POTS or ISDN lines to deliver exceptional caller clarity. Impressive? You'd expect no less from the company that invented the digital broadcast hybrid.


Is TWOx12 the perfect union of word and deed? Thousands of broadcasters worldwide think so. Why not see for yourself?



12 lines, two digital hybrids, and superior audio performance. Desktop Director controller features handset, speakerphone and headset jack. Drop-in controls available for popular consoles



New Call Controller has Status Symbols, DTMF pad and recorder controls (like Desktop Director). but lets takent use their favorite wireless phone or any standard handset for call screening



Status Symbols show exactly what's what Intuitive icons show calls locked on-the air, which hybrid they're on, who's next in queue and more. So much better than a panel of blinking LEDs

	Place St.		_
Carlos Same of	95×1000	Mark Street	
Contract on the Contract of th	511 0000	84 67 (6 2 2	40
	111 100	84 AT 45 (8.09)	
	15.001	00-21 SCA	
Designate with an examinate	100 0000	NO ESTA	
	57× 800	SHOW STATE	
	075.000p	M OF STREET	
Agents with spin patholic	100.00	NO SEC	e e
	107-000	00-10	e e
	States !	10 0	e e

show production via LAN or WAN instant messaging and caller database are just a few benefits

BOB&TOM

controller extension from the facility-wide Telos 2101

phone system. Broadcaster's General Store provided the audio equipment throughout the facility.

One of the recurring problems we had in the old studio was the number of musical guests we had on the show. When a band would come in, fitting three to five musicians with their guitars, amps and sometimes a full drum kit into the limited space was nearly impossible. It was uncomfortable for the band and it was difficult to set up because there were only a few minutes in each local commercial break when the band could move equipment and sound-check. All these problems have been eliminated with the construction of the performance studio. This is a moderately



The production studio prepares show elements and the promos for the station affiliates.



sized studio (about 21 x 15 feet) designed specifically for live music production.

The adjoining mix-down room has a 24channel Mackie 24/8 mixer, Furman HA6 headphone amp system, and basic processing and effects equipment. The performance studio is adjacent to an outside entrance at the top of a loading ramp to ease the load-in and out process for the bands. By not having to move any equipment into the control room, the bands can set up, perform a sound check and rehearse at their leisure without bothering the flow of the on-air broadcast. Restrooms and the guest green room are just outside the performance room, so food and beverages are conveniently located nearby for band members and crew.

To handle the heavy production requirements of a nationally syndicated show there



To find out more, call us Toll Free 888 665 0501 or visit www.imediatouch.com

The Original. The Standard. The Innovator.

sharing software on the market!

will be prepared for the future of radio.

We make the most innovative and easy-to-use content

Purchase iMediaTouch and we guarantee your station

is also a dedicated production studio located just down the hall from the main studio. This room is built around the second Harris Pacific Radiomixer Digital console in the facility. This one is the 20-input version. While there are two guest positions designed into this production studio, one of the advantages to having an on-air studio that is only used for the live morning show broadcast is that the show members can stay right where they are after the show and voice their production elements for affiliates. This helps to keep a consistent sound between the live and produced elements of the show at the affiliate end, which is difficult to do when voice work is done in multiple studios.

Sounds good

From an engineering point of view, I have always had a problem with spending a lot of time and money designing and building a studio that has good acoustic properties only to have the air staff and program directors come in and hang posters, dry erase boards, CD racks and other items. Obviously, there is a need for some of these things, but the negative effect they have on the sound of the room is dramatic. To alleviate this problem as much as possible, we hung acoustic sound panels on the studio walls. Each panel measures 2'x 4' and are one or two inches thick. The placement of the panels in each studio was determined by a computer program based on the design of the room and furniture locations. In addition to dramatically reducing sound reflection from the walls, the panels have the added benefit of taking up wall space so some of those posters and bulletin boards can't be installed. We also had the Bob & Tom Show logo printed on the panels, which not only adds some identity to the rooms, but also looks good on camera when a TV crew shoots the show.




Besides news and sports audio cuts, this news/network production room is used for the "Best of" shows and daily one-hour "Bob & Tom Extra" shows.

While I know you can never say never, I think I can safely say this will be the last new studio that Bob & Tom Show will need. Without a doubt, this construction project was badly needed, but it also has provided them with plenty of room for themselves and their staff, all the necessary equipment and accessories, and a solid technical foundation on which to continue the growth of their network.

Fenstermaker is the chief engineer of the Bob & Tom Show and the Clear Channel stations in Indianapolis: WFBQ-FM, WRZX-FM and WNDE-AM.

More Online

See more photos and a floor plan when you access this article at beradio.com.





Field Report

Eventide BD600

Performance at a glance

Panic feature for audio fill after full dump

Optional extended remote control

Word clock input

AES3 and analog I/O

80 seconds of delay

Micro delay adjustment

Parallel remote control

Multiple dump operations

By Michael Kernen

ventide is the originator of the digital profanity delay. Some of the first examples of this technology still haunt the Greater Media Detroit equipment archives. The Eventide BD955 units were single-channel, 2RU systems that could run as a master and slave for use in a stereo environment. They also possessed the unique capability to catch-up after being dumped, something that no tape loop ever could do. I never used that delay to its full potential because ramping was so slow and quite often objectionably audible. Also, the early delay unit possessed only seven seconds of delay meaning operators had to be good

over, several delay manufacturers found themselves in the enviable position of not being able to churn them out fast enough. These days delays offer superlative audio performance, nearly inaudible ramping, and some other cool features like the on-the-fly edit provided by a press of the cough/sneeze button and the ability to be dumped in steps so as not to leave the airchain with an unsafe amount of delay.

Progress made

The advancement of this technology is largely possible because of the reduction in scale and power requirements of random access memory. Eventide's latest product has enough for 80 seconds of stereo audio to be watchfully metered through in a bucket brigade fashion—first in first

> out. That would have taken a serial/parallel chain of some 22 of the original Eventide delay units.

> In addition to building a state-of-the-art profanity delay, Eventide has looked to the future for its flagship model and

included a precision delay mode that allows their BD600 to be used as a synchronization delay for use in HD Radio applications. This compelling new feature, called Micro Precision Fixed Delay, allows the station to separate the analog audio path from that of the digital. If you have HD Radio installed you no doubt recognize the advantage of having a stand-alone delay product to handle the digital time alignment. Since very early in the installation of HD Radio at my stations, I realized that having the stations' analog signal running through a PC (which the HD Radio signal generator undeniably is) made me a restless sleeper. You are just one CPU hang away from dead air. Another downside to that is the lbiquity-designed delay internal to the signal generator can't profit from the years of experience gained developing delays that Eventide obviously possesses. That means that ramping in and out of delay is either agonizingly slow or clearly audible. Additionally, with the IBOC signal generator operating at minimum delay, a skip is still heard when taking the HD Radio signal generator in and out of the analog audio circuit. By contrast, the Eventide BD600 can slide itself inline and ramp up to a precision delay setting and then back again without anyone being the wiser.

and lucky to keep callers' foul tirade from finding its way on the air.

day (1977), Eventide's BD955 was a fine machine that found its way into many air-chains. In the post wardrobe-failure United States of today, we find ourselves wanting much more from a delay unit. If the FCC's policy and enforcement is not enough, many stations are forced to install delays to meet compliance with corporate mandates. Since Ms. Jackson's solar-clad protuberance was exposed the world

Considering the technology of the

Put into use

There are a number of places where a delay can be inserted to accommodate the alignment for digital. The Orban Optimod-FM 8500 includes a precision delay so that a user can accurately align the analog and digital signals. I've had success with the 8500 and found alignments as close as one sample (according to my friends at Ibiquity who possess a computer to measure such things). The 8500 seems like the perfect solution until you consider that it offers no way to ramp itself up or down, nor does it allow the user to choose distinctly different audio processing between the analog and digital streams. The Eventide BD600 placed at input to the analog stereo generator opens the possibility of processing the digital and analog signals differently and allows the station to make seamless transitions between time-aligned and non time-aligned operation.

Setup and operation of the BD600 is easy. The unit offers analog and AES3 digital connections as well as a word clock input and output. The BD600 comes in two flavors: one with basic remote control capability and one with an extended remote control. The latter includes a delayed parallel remote control loop-through that can be used to delay simple contact closure remote control commands by the exact amount that the audio is delayed, as well as a synchronized RS-232 loop-through useful for aligning RBDS generating equipment or automation equipment. Configuration is fairly straight forward after having a look at the manual.

I would have preferred the inclusion of a small LCD dot matrix display instead of the LED segment display for setup. The large LED, which is fine for display of the delay time, is forced to do double duty for setup operations and its displays are sometimes cryptic making it necessary to refer back to the manual for clarity.

Another Eventide innovation is the Compact Flash card slot used for storage of audio files, which the unit can playback while simultaneously building delay. Also

Eventide

P 201-641-1200
F 201-641-1640
W www.eventide.com
E audio@eventide.com

Editor's note: Field Reports are an exclusive Radio magazine feature for radio broadcasters. Each report is prepared by well-qualified staff at a radio station, production facility or consulting company.

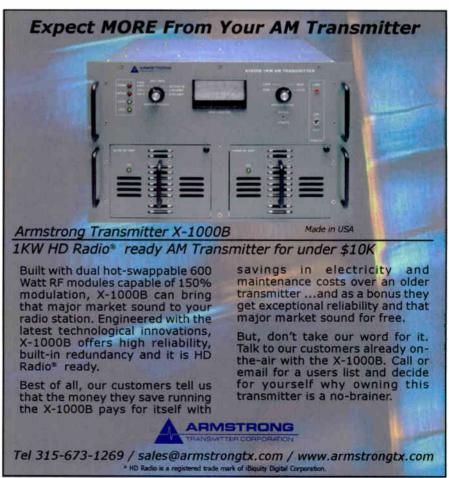
These reports are performed by the industry, for the industry. Manufacturer support is limited to providing loan equipment and to aiding the author if requested.

It is the responsibility of Radio magazine to publish the results of any device tested, positive or negative. No report should be considered an endorsement or disapproval by Radio magazine. offered is the ability to control the unit via an RS-232 serial connection to a computer, though no client software is offered.

On the whole, Eventide's BD600 is a terrific product that is ideal for HD Radio synchronization and profanity delay applications. I'll bet the producers of a certain football halftime show wish they would have had command of a dump button capable of censoring Ms. Janet.

Kernen is chief engineer of Greater Media Detroit.





Field Report

Airtools 6100

By Robin Cross

tKCUR we produce two one-hour live call-in talk shows every weekday. When I started in January 2004, I was surprised to find that they operated with no profanity delay. I immediately suggested that we purchase and install one. Because we are an NPR station and had operated for nearly 20 years with no delay, it was thought that we weren't in real danger. Then the famous Superbowl half-time show occurred and people realized that the FCC fines could put a serious dent in our budget. Then my suggestion was taken seriously. We tried a software-based

entry. There is a numeric display of the delay time. In addition, on the front panel are the familiar switches for Exit, Start, Cough and Dump. When any of these functions are engaged on the front panel or remotely via the DB-25 remote control and indicators connector, the appropriate switch flashes. A bypass switch is the last switch on the front panel. This is a mechanical bypass relay in case of disaster.

The rear panel is a busy place because of the 1RU form factor. Three TC89 time code BNC connectors, a DB-9 RS-232, an RS-485, the previously mentioned remote control and indicators DB-25, an automation DB-25, a BNC word cock in connector and six XLR connectors for stereo audio in



Performance at a glance

24-bit audio
Remote controllable
As many as 40 seconds of delay
User-selectable delay algorithms
Automation control interface
AES3 and analog I/O

option. It worked OK, but was problematic in that it depended heavily on the stability of the PC hardware. We started looking for alternatives. There were two products available that met our requirements. We needed to keep our air chain all digital. We selected the Airtools 6100.

It is a 1RU device with an IEC ac cord. There is no wall-wart.

The front panel interface is easy and I would say almost intuitive. The alphanumeric and bar graph display works with three buttons and a knob. The three buttons are labeled Previous, Next and Home. These navigate through the circular, single-level menu. When the Home button is pressed this display reverts to a bar graph of the audio passing through the unit. The knob selects the various choices for each menu

and out and AES3 in and out are all on the rear panel.

The 6100 was easy to install and interface with our Enco DAD system. Contact closures from the DAD wired directly to the remote control and indicators connector. This allows the delay to be entered on a time basis programmed by the DAD system. We enter the delay 10 minutes before the talk show starts. This allows the algorithm to have a full six-seconds delay by the time the show starts. The 6100 can be set for any delay from zero to 40 seconds in 0.1 second increments. We selected the Gap Detect and Catch Up algorithm, which for our format was the most seamless. The choices are Gap Detect, Gap Detect and Catch Up, Continuous, and Pitch Shift. The best way to select the algorithm is in the air chain. We used the AES3

Air Tools

P 425-778-7728
F 425-778-7727
W www.airtoolsaudio.com
sales@symetrixaudio.com

Editor's note: Field Reports are an exclusive Radio magazine feature for radio broadcasters. Each report is prepared by well-qualified staff at a radio station, production facility or consulting company.

These reports are performed by the industry, for the industry. Manufacturer support is limited to providing loan equipment and to aiding the author if requested.

It is the responsibility of Radio magazine to publish the results of any device tested, positive or negative. No report should be considered an endorsement or disapproval by Radio magazine. inputs and outputs but also wired the analog input as a backup. There are four user programmable SPDT form C relay contacts available. For complete control, there is a description of the functions available, protocols and syntax in Appendix D of the users guide. Because this has an embedded processor this is one powerful unit.

Things that must be said

This is a professional unit and it has XLR type balanced connectors. It can be wired and the levels set for unbalanced wiring. It also uses AES3 connections. There is no provision for S/PDIF digital audio. The input source must be selected but the AES3 and analog outputs are always

active. We used the analog output as the source to drive our mono analog line that backs up our T1.

With all the setup and connections, I cannot imagine a situation where it could not be configured. At KCUR it was easy to install and configure. Earlier versions of the firmware had some problems, but the latest version seems to be bug free.

There is an additional use for the unit. It can be used as the audio delay for HD Radio for the air chain. Because the delay can be set in 0.1 second increments, the delay

Parameter	Setting			
Input Source	analog or AES/EBU			
Nominal Input Level	-10dBu, +0dBu, +4dBu, +8dBu			
Nominal Output Level	-10dBu, +0dBu, +4dBu, +8dBu			
Digital Input Sync	internal 48Hz, word clock, AES/EBU			
Delay Time	0.0 to 40.0 seconds (in 0.1 second increments)			
Dump Length	fifth, fourth, third, half, whole			
Algorithm	gap detect, gap detect and catch up, continuous, pitch shift			
Delay Ratio	10:1 to 40:1 *			
Bar Graph Mode	pre-delay, post-delay			
Automation Trim	±300ms from Early to Late in 30ms increments			
Rear Serial Port	RS-232 (DB-9) or RS-485 (3-pin euro)			
Serial Port Baud	9600, 19200, 38400			
Unit Number ID	1 through 255			
*- ratio controls the balance of delay build/exit speed vs. overall audio quality				

The Setup Menu options

can be precisely timed for the required HD Radio delay. This eliminates the need to route the AES3 audio through the HD Radio exciter.

We view this device as insurance. We hope that we never need to use it but we know that it is there when we need it.

Cross is the chief engineer of KCUR-FM, Kansas City.



New Products

By Kari Taylor, senior associate editor

Signal processing system Sofratec

Monster FM: An integrated signal processing system, this processor offers a linear expander, a linear limiter, de-esser, a six



band parametric equalizer and multiband compressors. It offers a frequency response of 30Hz to 15kHz±0.25dBand

total distortion of 0.01 percent at 1kHz. Its total separation is greater than 85dB DIN. It provides gain riding to compensate for varying inputs levels, adjustable dynamic range control, loudness control, maximum level modulation and transparent peak limiting to prevent overmodulation. The system provides impedance of $10k\Omega$ electronically balanced and sensitivity of -35dBu to +24dBu to produce 10dB gain.

+33-4-93019999; fax +33-4-93019971 www.sofratec.com; sales@sofratec.com

Mixer

Peavey Electronics

Sanctuary S-4: The newest member of Peavey's Sanctuary series of mixers works as a stand-alone four-channel rack-mounted mini mixer or can be linked with other S-4s for more channels. The mixer features the company's Automix



technology, an automatic priority and ducking scheme for minimizing off-channel noise and interference. The system also offers Mid Morph, a dual function cut and boost EQ designed for simplifying equalization settings.

601-483-5365; fax 601-486-1486; www.peavey.com

Unidirectional mics Roland

DR10, DR20: A dynamic microphone with a hyper-cardioid pattern, the DR10 and DR20 microphones provide a frequency response from 60Hz to 15kHz. A talk switch provides on and off control. The mics offer 130dB maximum sound pressure level (less than 0.5 percent THD). They include a hardshell carrying case with a mic clip and cable.

800-542-2307; fax 323-890-3701; www.rolandus.com

Loop generator Acoustica

Beatcraft: A software drum sequencer and loop generator, this product includes a library of 265 studio



quality, professional samples recorded from drum kits, percussion instruments and vintage drum machines and synthesizers. The system features resonant filters and audio effects wrapped in an interface with a 32-bit sound engine. It requires Pentium II-400, Win95/98/NT/2K/ME/XP,128MB RAM and a file size of 8MB.

559-692-2224; fax 559-692-2214; www.acoustica.com

Status alarm system Belar



Sentry 16: An audio and logic monitoring system, it continuously scans as many as eight audio or program channels and eight logic or status inputs to detect changes in station operating parameters. It combines single-point monitoring of critical audio channels and equipment status, flexible local and remote alarm capabilities, and a computer interface for remote interrogation. The system senses changes in audio program levels, phase reversals occurring in the audio chain and changes in equipment operational status. Unit control is provided via front-panel push buttons and a 16-character alphanumeric dot-matrix display and an RS-232 interface; alarm readout through 16 front-panel tri-color LEDs, the alphanumeric display window,dry SPDT contacts from two alarm relays, an opencollector external alarm output and the RS-232 port.

610-687-5550; fax 610-687-2686; www.belar.com; sales@belar.com

Marantz

PMD671: This device records to Compact Flash cards, has no moving parts and offers multiple recording



Compact Flash recorder

modes, long record times (36 hours of stereo recording on a 1GB Compact Flash card) and long battery times (six hours with AA alkaline batteries). The recorder offers time-shift playback, XLR microphone inputs with phantom power, a built-in condenser microphone, RCA line inputs, USB 2.0 connectivity and an optional wired remote. The unit is capable of 24-bit/96kHz PCM recording and the 1GB Compact Flash card can provide 30 minutes of record time at high-resolutions.

630-741-0330; fax 630-741-0652; www.d-mpro.com; info@d-mpro.com



APHEX MODEL 230 MASTER VOICE CHANNEL

Introducing the Aphex Model 230 Master Voice Channel, the most powerful processor ever designed specifically for voice.

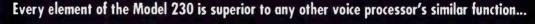
Voices will be bigger, more present, more intimate, more intelligible and more consistent. Its comprehensive complement of exclusive proprietary features brings these benefits to any voice – from a thundering bombast to a whispering waif – without changing its essential quality.











- The RPA™ tube preamplifier provides warmth, image and detail.
- The Easyrider Compressor controls output levels without pumping or breathing.
- The Logic-Assisted™ Gate won't false trigger or cut off words.
- The Split Band De-esser effectively cuts sibilance without dulling.
- The Big Bottom® and Aural Exciter® add resonance, depth, presence and clarity.
- The parametric EQ takes care of any frequency anomalies with surgical precision.
- Post-processing insert point, -10dBV and +4dBu analog outputs, 24/96 digital outputs on AES3, S/PDIF and Optical, word clock I/O, and a cough switch with soft mute allow the Model 230 to be easily interfaced into any system.

So if you are looking to touch your listeners, you should be looking at the Aphex Model 230.



© 2005 Aphex Systems. All Rights Reserved. Designed and manufactured in the USA

Genuine APHEX

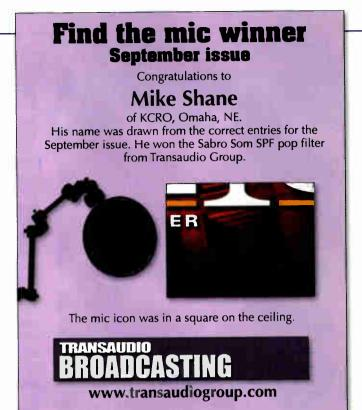
Studio recording preamp

Onyx 400F: A 10-channel,192kHz-capable Firewire audio interface, the system's onboard DSP mixing matrix allows latency free headphone mixing and routing independent of the DAW software. Front panel controls include control-room output level, dual independent headphone outputs with dedicated level control, dual instrument inputs and four-segment metering for the mic inputs. The rear panel includes four



combo mic/line inputs,balancedTRS sends and returns for the first two mic inputs,four line inputs,eight line outputs,control room outputs,word clock I/O, MIDI I/O,S/PDIFI/O and two Firewire ports. The 1RU steel chassis features an extruded aluminum front panel with machined aluminum knobs.

800-898-3211; fax 425-487-4337 www.mackie.com; productinfo@mackie.com




No purchase necessary.

For complete rules, go to beradio.com.

Broadcast Devices, Inc.

Got composite, need AES?



Our solutions to composite distribution include the CDS series composite audio switchers and the CMP-300 Composite Audio Mixer/DA. Use your existing composite STL or stereo generator to drive AES input exciters with our new optional CTD-1 plug in module for the CDS series switchers! Don't buy an external silence sensor either! We put one in the CDS-302 for you already. We have the total solution for your distribution needs! We provided an RBDS loop through for application of RBDS to two exciters with one generator!


The Total Digital Solution...



bdi

Broadcast Devices
(P) 914.737.5032
(F) 914.736.6916
www.Broadcast-Devices.com

Today's digital broadcasting environment calls for a digital solution. The AES-302 features a two input digital switcher with automatic switching upon silence or digital errors. Digital radio means you need more outputs than ever. That's why we incorporated a four output digital DA in the AES-302. We didn't forget about analog either. There is a high quality analog output of the selected input available too. Many solutions in one package make the AES-302 indispensable for your transmitter or studio switching.



Semiconductors

Taylor Eimac **Amperex** MA/Com



Motorola Toshiba Thompson Mitsubishi


• Se Habla Español

We Export

760-744-0700 • 800-737-2787 Fax: 760-744-1943

www.rfparts.com

F-mail: rfp@rfparts.com v



Broadcast Engineering

Propagation Software

- Professional software packages for FCC applications and predicting coverage.
- Create stunning "real-world" coverage maps and interference studies using Longley-Rice, PTP, Okamura/Hata and FCC with Probe 3™
- Search FM channels under spacings and contour protection using FMCommander™
- Prepare AM skywave and groundwave allocations studies and map FCC contour coverage using AM-Pro™
- Plot STL paths and coverage over 3D terrain with Terrain-3D™



The leader in broadcast engineering consulting

www.v-soft.com 800 743-3684



Transcom Corporation **AM & FM Transmitters**

Fine Used AM & FM Transmitters

Authorized Representatives for all major equipment manufacturers **USED FM TRANSMITTERS EXCITERS**

1.5 KW 1983 BE FM 1.5A Continental 814R1 2.5 KW 1984

5 KW 1982 Harris FM 5K 6 KW 1995 Henry 6000D 10 KW 1988 BE FM 10A 10 KW 2001 Henry 10,000D-95 20 KW 1978 Collins 831G2

1991 Harris HT-20 20 KW CSI T-25-FA (Amp) 25 KW 1980 Harris FM25K 25 KW 1982 30 KW 1986 BEFM30A

35 KW

50 KW

1982 Harris Combiner w/auto exciter- transmitter switcher

Continental 816R-5B

USED AM TRANSMITTERS 1 KW Dmnitronix 1000A solid state **1 KW** 1983 Harris MW1A solid state 1 KW 1986 Harris SX1A solid state 5 KW 1985 Continental 315R-1 1996 Harris Gates 5 solid state Harris MW5A 5 KW 1982

1986 Harris MW10B 10 KW 12 KW 2000 Nautel XL 12 solid state 50 KW 1985 Continental 317C2

New 20 and 30 W synthesized exciters

NEW TV TRANSMITTERS Special Discount Pricing On:

VHF and UHF TV Antennas (10w to 10kW)

USED TV TRANSMITTERS

10kW VHF NEC PCN 1213 UHF RÇA 30KW TTU-30A

USED MISC. EQUIPMENT

Bird Test Load, 25 KW Termaline, 50S Bird RF Thruline Wattmeter, 50S Denon720R Cassette Player Potomac Phase Monitor AM19 w/sampler

Potomac Phase Monitor 1901 Digital 2-tower Sola Voltage Regulator 60hz 1KVA s-phase

Please go to our web site for updated listings www.fmamtv.com Retuning and Testing Available CALL US FOR A QUOTE!

2655 Philmont Ave. Suite 200, Huntingdon Valley, PA 19006 800-441-8454 215-938-7304 Fax: 215-938-7361

FCC Certified FM Stereo Transmitter

GET ON-THE AIR, STAY ON-THE-AIR

✓ 50W RF output, continuous duty! Auto protect with auto soft fail &

auto restore! **Automatic battery backup!**

Digital display of all parameters

Perfect for LPFM and Translators, as well as stand-alone exciters

What's the bottom line? To stay on-the-air! The PX50 was designed with that in mind! Auto monitoring of all parameters, with automatic power reduction and restore on VSWR and tempera-

ture errors! No more down time, AND no more trips to the tower site! Plus the PX50 is FCC Certified under parts 2, 73, & 74 (ID: PF3PX50) and Industry Canada approved (IC: 4318A-PX50) so you will never have to worry about noncompliance! Get on the air QUICK...and STAY on the air, with the PX50!



To advertise in Radio Magazine, contact:

Angie Connley 913.967.7221 | aconnley@primediabusiness.com

Scott Slocum

913.967.1358 | sslocum@primediabusiness.com

Joyce Nolon

610.701.9993 | jnolan@primediabusiness.com



Your #1 Source **For Quality Used Radio Broadcast** Equipment.

View our latest list of equipment online at: http://www.baycountry.com or call and we will fax it to you. All equipment sold with a 15 day return guarantee.

7117 Olivia Rd. • Baltimore, MD 21220 • Ph: 877-722-1031 • Fax: 443-596-0212 http://www.baycountry.com • e-mail: sales@baycountry.com

Were You Featured In This Issue?

Reprints are a polished way to showcase third party endorsements, adding credibility to your product. company or service.

We can professionally customize you reprints with your company logo and business information.

- Trade Shows
- Sales Aids
- Media Kits

R FEETBRAND

- Employee Training
- Conference Material

- •PDF for your Company's Web Site

· Sales Presentations

- · Educational Programs

For information on how to advertise in Radio Magazine, contact a salesperson today!

Angie Connley p: 913.967.7221 f: 913.514.6852 aconnley@primediabusiness.com

> Scott Slocum p: 913.967.1358 f: 913.514.3789

sslocum@primediabusiness.com


Joyce Nolan p: 610.701.9993 f: 610.701.0580 inolan@primediabusiness.com

Today

FM Broadcast Solid State Power **Amplifiers** & Transmitters For full details see our web site www.ptekpower.com or Call Fax 408-549-9991 408-448-3342 email pteksales@ptekpower.com









(800) 346-6873

Our client list continues to grow. We would like to Thank-You for your confidence and your purchases.

www.mouser.com

We now have in stock, SHURE, SM-5B, wind screens. These are from the OEM vendor and are priced at \$60.00 per set. Make the best voice over microphone, new again!

We recondition Pacific Recorders BMX I-II-III, AMX, ABX and RMX mixing consoles. Let us re-work your console's modules. Obtain that added value from a proven winner. Quality built products last and last and last!

Check our WEB site for great buys on pre-owned broadcast gear. All equipment is repaired, tested and shipped with the manual.

Stretch your broadcast \$\$\$ on quality, pre-owned equipment....sold with a warranty.


TEL 800-300-0733 • FAX 231-924-7812 WWW.MOORETRONIX.COM



www.studiotechnology.com

Each month, the
Radio Technology Leader
brings you the latest
must-read information
about radio broadcasting:

- FCC Update
- Managing Technology
- Trends in Technology
- Facility Showcases
- •Field Reports
- New Products
- •RF Engineering





To start your own FREE subscription, go to er.pbsub.com/nn5012 and complete the on-line application form TODAY!

October 2005

For Sale



Full product line for sound control and noise elimination.

Web: http://www.acousticsfirst.com

Professional Services

Structural Analysis

Electronics Research, Inc. 7777 Gardner Road (812) 925-6000 www.FRtinc.com



Services

Tennessee Tower Service

AM-FM • Broadcast • Cellular Tower Installation • Antenna Line Installation • Complete Civil Work **Blasting • Tower Painting**

DICK BAIN, Owner M: 1-423-526-9041 111 Allen Dr. Ph: 1-423-626-5453 Tazewil, TN 37679 Fax: 1-423-626-0552 Email: tntowerservice@vahoo.com

Call about our 2005 tower painting specials.

United States Postal Service STATEMENT OF OWNERSHIP, MANAGEMENT, and CIRCULATION Required by 39 USC 3685

- Publication Title: Radio
- Publication Number: 1542-0820
- Filing Date: 09/22/05
- Issue of Frequency: Monthly Number of Issues Published Annually: 12
- Annual Subscription Price: Free To Qualific
- Complete Mailing Address of Known Office of Publication (Not Printer): PRIMEDIA Business Magazines & Media, 9800 Metcalf, Overland Park, KS 66212-2216 (Johnson County)
- Complete Mailing Address of Headquarters or General Business Office of Publisher (Not Printer): PRIMEDIA Business Magazines & Media, 9800 Metcalf, Overland Park, KS 86212-2218 (Johnson County)
- Full Names and Complete Mailing Addresses of Publisher, Editor, and Managing Editor Publisher. Dennis Thole, 9800 Metcalf, Overland Park, KS 66212-2216 (Johnson County); Editor: Chriss Scherer, 9800 Metcalf, Overland Park, KS 66212-2216 (Johnson County); Managing Editor. Chriss Scherer, 9800 Metcalf, Overland Park, KS 66212-2216 (Johnson County)
- Owner Full name: PRIMEDIA Inc., 745 Fifth Avenue, New York, NY 10151 USA
- Known Bondholders, Mortgageses, and Other Security Holders Owning or Holding 1 Percent or More of Total Amount of Bonda Mortgages or Other Securities: None
- Publication Title: Radio 13
- Issue Date for Circulation Data Below: September 2005

Owner - Sonja Rader, Audience Marketing Manager, 09/22/05

15.		Average No. Copies Each Issue During Preceding 12 Months	No. Copies of Single Issue Published Nearest to Filing Date		
l a	. Total Number of Copies (Net press run)	13.626	14.552		
	Paid and/or Requested Circulation				
	(1) Paid/Requested Outside-County Mail Subscriptions Stated on Form 3541 (Include advertiser's proof and exchange copies)	11,770	11,757		
	 (2) Paid In-County Subscriptions Stated on Form 3541 (Includes advertiser's proof and exchange copies) 	0	0		
	(3) Sales Through Dealers and Carriers, Street Vendors, Counter Sales, and Other Non-USPS Paid Distribution	314	313		
ı	(4) Other Classes Mailed Through the USPS	0	0		
١ ،	. Total Paid and/or Requested Circulation [Sum of 15b 1, 2, 3 & 4]	12,084	12,070		
4	Free Distribution by Mail (Samples, Complimentary and other free)				
l	(1) Outside County as Stated on Form 3541	579	629		
ı	(2) In-County as Stated on Form 3541	0	0		
1	(3) Other Classes Mailed Through the USPS	0	0		
•	Free Distribution Outside the Mail (Carriers of other means)	375	1,500		
1	. Total Free Distribution (Sum of 15d and 15e)	954	2,129		
9	. Total Distribution (Sum of 15c and 15f)	13,038	14,199		
h	. Copies not Distributed	590	353		
1	. Total (Sum of 15g and 15h)	13,628	14,552		
1	Percent Paid and/or Requested Circulation	92.68%	85 01%		
16.	6. Publication of Statement of Ownership - Will be printed in the Nov. 05 issue of this publication				
17.	I certify that all information furnished on this form is true and complete. Signature and title of Editor, Publisher, Business Manager, or				

A PRIMEDIA **Publication**

www.beradio.com radio@primediabusiness.com

Editor -- Chriss Scherer, CSRE CBNT, cscherer@primediabusiness.com Technical Editor, RF - John Battison, P.E., batcom@bright.net Senior Associate Editor - Kari Taylor, ktaylor@primediabusiness.com Senior Art Director - Michael J. Knust, mknust@primediabusiness.com Art Director - Robin (Morsbach) Metheny, rmetheny@primediabusiness.com

Technical Consultants -Harry C. Martin, Leggi Kevin McNamara, CNE, Computers and Networks Mark Krieger, CBT, IBOC, Contract Engineering Russ Berger, Broadcast Acoustics Donald L. Markley, P.E., Transmission Facilities

Senior Vice President - Peter L. May, pmay@primediabusiness.com Publisher - Dennis Triola, dtriola@primediabusiness.com Marketing Director - Kirby Asplund, kasplund@primediabusiness.com Vice President of Production - Lisa Parks. Iparks@primediabusiness.com Senior Director of Production - Curt Pordes, cpordes@primediabusiness.com Group Production Mgr. - Julie Gilpin, jgilpin@primediabusiness.com Production Coordinator - Dana Honn, dhonn@primediabusiness.com Classified Ad Coordinator - Sarah Goulding, sgoulding@primediabusiness.com VP Audience Marketing - Jerry Okabe, jokabe@primediabusiness.com Audience Marketing Dir. - Barbara Kummer, bkummer@primediabusiness.com

MEMBER ORGANIZATIONS Sustaining Member of

· Acoustical Society of America

· Audio Engineering Society · Society of Broadcast Engineers

Member, American Business Media, The Missouri Association of Publishers

Audience Marketing Mgr. - Sonja Rader, srader@primediabusiness.com

PBI Media, Inc.

President/CEO - John French, jfrench@primediabusiness.com COO/CFO - Andrea Goldschlager-Persily, apersily@primediabusiness.com

SUBSCRIPTIONS: Free and controlled circulation to qualified subscribers. Non-qualified persons may subscribe at the following rates (prices subject to change): USA and Canada, 1 year, \$50.00, 2 years, \$95.00, 3 year, \$140.00. Outside the USA and Canada, 1 year, \$65.00, 2 years, \$125.00, 3 years, \$185.00 surface mail (1 year, \$105.00, 2 years, \$205.00, 3 years, \$305.00 airmail delivery). For subscriber services or to order single copies, write to Radio, 2104 Harvell Circle, Bellevue, NE 68005 USA; call 866-505-7173 or 402-505-7173; or visit beradio.com

POSTMASTER: Send address changes to Radio, PO. Box 2100, Skokie, IL 60076-7800 USA.

ARCHIVES & MICROFORM: This magazine is available for research and retrieval of selected archived articles from leading electronic databases and online search services, including Factiva, LexisNexis, and Proquest. For microform availability, contact ProQuest at 800-521-0600 or 734-761-4700, or search the Serials in Microform listings at proquest.com.

REPRINTS: Contact FosteReprints to purchase quality custom reprints or e-prints of articles appearing in this publication at 866-436-8366 (219-879-8366 outside the U.S. and Canada). Instant reprints and permissions may be purchased directly from our website; look for the RSiCopyright tag appended to the end of each article.

PHOTOCOPIES: Authorization to photocopy articles for internal corporate, personal, or instructional and the properties of the propertiesuse may be obtained from the Copyright Clearance Center (CCC) at 978-750-8400. Obtain further information at copyright.com.

PRIVACY POLICY: Your privacy is a priority to us. For a detailed policy statement about privacy and information dissemination practices related to Primedia Business magazines and Media products, please visit our website at primediabusiness.com.

EDITORIAL, BUSINESS and CORPORATE OFFICE: Primedia Business Magazines & Media, 9800 Metcalf, Overland Park, KS, 66212; 913-341-1300; beradio.com, primediabusiness.com.

Copyright 2004, PRIMEDIA Business Magazines & Media Inc. All Rights Reserved.

List Rental Services **Marie Briganti**

Walter Karl Phone: (845) 732-7054 Fax: (845) 620-1885 marie.briganti@walterkarl.infousa.com

Phone: (866) 436-8366

(219) 879-8366

Editorial Reprints

FosteReprints

Sales Offices

Regional Sales Manager East

Angie Connley

Phone: 913-967-7221 Fax: 913-514-6852 E-mail: aconnley@primediabusiness.com

Regional Sales Manager West

Scott Slocum

Phone: 913-967-1358 Fax: 913-514-3789 E-mail: sslocum@primediabusiness.com

Europe/UK **Richard Woolley**

Phone: +44 1295 278 407 Fax: +44 1295 278 408

E-mail: richardwoolley@btclick.com

Classified Advertising Joyce Nolan

Phone: 610-701-9993 Fax: 610-701-0580 E-mail: inolan@primediabusiness.com

Online Sales & Marketing

Samantha Kahn

Phone: 212-462-3401 Fax: 913-514-7006 E-mail: skahn@primediabusiness.com

Contributor Pro-file

Meet the professionals who write for Radio magazine. This month: Field Report, page 50.



Robin Cross Chief Engineer KCUR-FM Kansas City, MO

Cross' career in broadcasting began at WMPS-AM/ FM in Memphis in 1973. Since then, his career led him

to KMBR-AM, Bismark, ND; KFDI-AM/FM, Wichita; WQAD-TV, Moline, IL; and WNIU/ WNIJ, DeKalb, IL, before joining KCUR in 2002. His proudest achievement was building WNII from the construction permit to being on the air in 150 days.



Written by radio professionals Written for radio professionals

Radio, Volume 11, Number 11, ISSN 1542-0620 is published monthly and mailed free to qualified recipients by PRIMEDIA Business Magazines & Media Inc, 9800 Metcalf, Overland Park, KS 66212-2216 (primediabusiness.com). Periodicals postage paid at Shawnee Mission, KS, and additional mailing offices. Canadian Post Publications Mail Agreement No. 40597023. Canada return address; DHLGlobal Mail,7496 Barh Road, Unit 2, Mississauga, ON LT4 1L2 Additional resources, including subscription request forms and an editorial calendar are available online at beradio.com.To order single copies call 866-505-7173 or 402-505-7173.

POSTMASTER: Send address changes to Radio, PO. Box 2100, Skokie, IL 60076-7800 USA.

Advertiser Index

	Page Number		Advertiser Website
Acoustics First	32	888-765-2900	www.acousticsfirst.com
Aphex Systems	53	818-767-2929	www.aphex.com
Armstrong Transmitters	49	315-673-1269	www.armstrongtx.com
Arrakis Systems	13,35,51	970-224-2248	www.arrakis-systems.com
Audio Processing Tech. LTD.	41	800-955-APTX	www.aptx.com
-			www.audioscience.com
Autogram	58	800-327-6901	www.autogramcorp.com
			www.baycountry.com
			www.bdcast.com
Broadcast Software Internat	ional .17	888-BSIUSA1	www.bsiusa.com
			92www.broadcastwarehouse.com
			www.circuitwerkes.com
			www.rectifiers.com
			www.comrex.com
			www.conex-electro.com
,			www.digigram.com
• •			www.efronstudios.com
			www.ERlinc.com
			www.broadcast.harris.com
			www.henryeng.com
			www.kintronic.com
			www.klotzdigital.com
•			www.logitekaudio.com
•			www.nognekaudio.com
			www.magersystems.com
			www.orrit.riet
			www.mooretronix.com
•			www.moseleysb.com
			www.nautel.com
			www.omnirax.com
			www.orban.com
			www.prophetsys.com
			www.ptekpower.com
			www.radiosystems.com
			www.ramsyscom.com
			www.ramseyelectronics.com
			www.rfparts.com
			www.rfspec.com
			www.scmsinc.com
			www.scottstudios.com
			www.sencore.com
			www.sasaudio.com
			www.sinesystems.com
-			www.studio-tech.com
• •			www.studiotechnology.com
			www.telos-systems.com
TieLine Technology	5	888-211-6989	www.tieline.com
			www.fmamtv.com
V-Soft Communications	57	800-743-3684	www.v-soft.com
Wheatstone	2,63,64	252-638-7000	www.wheatstone.com
This index is a service to readers.	Every effort	is made to ensure ac	ccuracy, but Radio magazine cannot

assume responsibility for errors or omissions

Sign Off

By Kari Taylor, senior associate editor

Do you remember?

In 1981 the UREI compressors and filters

were a popular choice for controlling levels and creating special effects. The LA-4 was a single-channel, half-rack unit with a patented electro-optical attenuator. It offered selectable compression ratios, a large VU meter, adjustable output and threshold levels and stereo coupling.

The 1176LN was a peak limiter that featured adjustable input and output levels; individual attack and release time controls; selectable compression ratios;

switchable

metering; and stereo coupling.

The 1178 was a two-channel version of the 1176LN in a 2RU package. It featured tracking in the selectable stereo mode as well as selectable VU and peak reading meter ballistics.

The original designs of the UREI products have been duplicated by current manufacturers, and there are even some processing plug-ins to replicate the sound of the original devices.



Sample and Hold

Music Sales in First Half of 2005: Direct downloads dominate



Source: International Federation of the Phonographic Industry, 2005. U.S. only.

That was then



The WOWO transmitter site, located in Roanoke, IN, was built and began broadcasting in 1953. This photo was taken sometime during the early- to mid-50s. The Westinghouse transmitter to the right is a 1953 Westinghouse 50 HG. This is actually a 100kW short-wave transmitter that was modified to accommodate the needs of WOWO at the time to produce the 50kW signal. Due to these modifications, the transmitter actually contains a backup modulator and RF section housed within the cabinets. When the transmitter is running, only half of the tubes in the modulator and RF cabinets are illuminated. The backup tubes can be put into service by changing a knife switch within each cabinet.

This is still the current WOWO transmitter site. This transmitter is still in place and operational and can be used should the need arise. Throughout the years, the transmitter has been affectionately known as George, named after George Westinghouse.

Also in the photo are several equipment racks containing audio and remote control equipment. In the foreground is a backup studio used in emergencies and during maintenance periods.

This Little Unit



Can Do BIG Things!


Our new AP-3 is the perfect HD Processor:



TAILOR THAT SOUND



TM



JUMP! We have the NET you can TRUST

YOUR ENTIRE COMPLEX depends on the reliability and longterm support of the digital network. WHEATSTONE has the hardware, the software, the GUI, the op manuals, and most important, the support TEAM. We'll get you up and running on time—without budget surprises.



OUR NETWORK SYSTEM: It's not just a product; it's an **entire line**—CONTROL SURFACES: we've got <u>eleven</u> to choose from; CARD CAGES: three different sizes to optimize your budget and still allow for future expansion.

DIGITAL AUDIO ISN'T EASY, and reliable networks are much more challenging. Trust the company with EXPERIENCE, RESOURCES and STAYING POWER: **WHEATSTONE!**













- Proven designs—hundreds installed!
- 64 bi-directional signals on CAT-5 or optical
- Bi-directional machine control embedded with audio
- Routable mixes
- Extremely low latency (audio and logic) not system size dependent
- Scheduling software
- Automation control interface
- Desktop X-Y control plug-in
- Audio over Ethernet portal to automation
- Virtual soundcard software
- Embedded router control
- Realtime operating system
- Ethernet controllers
- Redundant DSP option
- Redundant WHEATNET[™]option



AUDIO is what we do **BEST!**