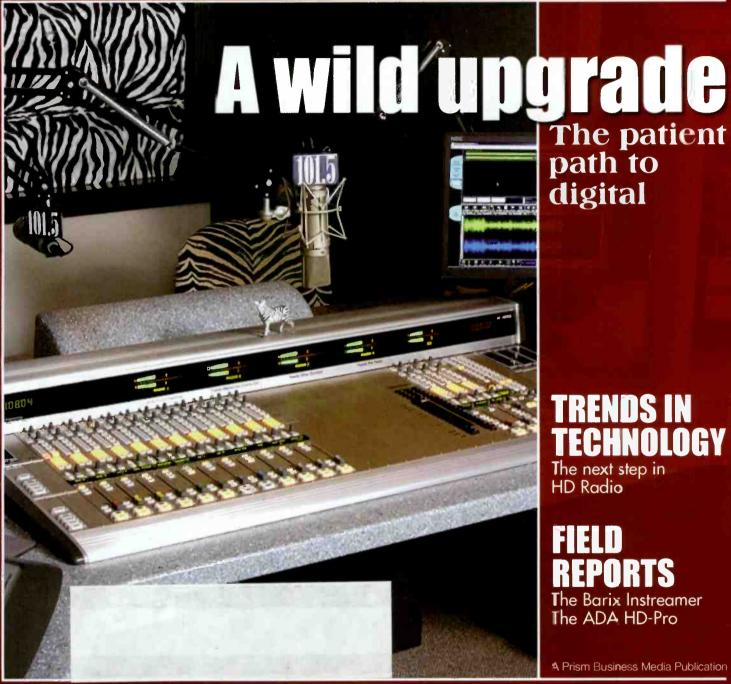
THE RADIO TECHNOLOGY LEADER

August 2006 www.beradio.com



The patient path to digital

TRENDS IN **TECHNOLOGY**

The next step in HD Radio

The Barix Instreamer The ADA HD-Pro

A Prism Business Media Publication



Our commitment stands firm.

Best digital systems, best broadcaster solutions, best support.

dMarc and you. Now more than ever.

VISIT US AT NAB LAS VEGAS BOOTH #N3511.

www.dMarc.net

888-438-7268

Seot Studios Maestro

THIS IS THE NEXT BIG THING:



WHEATNET[™]— FUTURE PROOF!

WHEATNET LETS YOU ROUTE THOUSANDS of bi-directional signals at ONCE in just 60 microseconds—all secure, virus-proof and in just 2 rackspaces! WHEATNET leaps way ahead of conventional stacked router or IP-based designs, interconnecting up to 48 studios (each with its own independent mix engines and I/O resources) using just one CAT-5 wire per studio, plus providing systemwide X-Y control from one central location. You can even meter and monitor (in stereo) any signal systemwide.

REDUNDANCY? We've got that covered too: just add a second WHEATNET and CAT-5 link from each studio and have an AUTOMATIC standby interconnect for the ENTIRE system!

WHEATSTONE has a proven track record for digital networking; benefit from our experience!






48 CAT-5 PORTS with 128 audio channels (plus embedded control data) per port.
THAT'S 6144 TRAFFIC CHANNELS IN JUST
TWO RACK SPACES!





GET THE POWER!



Managing Content. Delivering Results.

"After researching the market, I chose Harris because we knew that they could aid in the impossible—getting at least six of our new stations on the air from the ground up in less than a year. When I run out of ideas or I'm seeking a solution to a problem, I know I can call Harris and speak to a professional—a real engineer; somebody on the ground, working with new technologies and equipment—and come up with innovative solutions to my problems. As a rapidly growing company, it's also great to know that with Harris as our technology partner, we have a clear and efficient path to HD Radio." We're a small company in today's market, but Harris treats us like we're their biggest customer."

AM/FM

AUDIO CONSOLES

DIGITAL RADIO

BROADCAST STUDIO

HIGH POWER AM

SYSTEMS & SERVICE



assured communications"

Broadcast • Microwave • RF Comm • Government Systems www.harris.com



Features

- 16 Trends in Technology: Transmitters and Antennas by Doug Irwin
 The digital transition is all about the RF system.
- 32 Facility Showcase: Lincoln Financial Group Miami by Gary Blau
 A slow and steady path to an upgrade
- 38 Coaxial Transmission Maintenance by Rolin Lintag

 Basic steps to ensure the longevity of the lines.



Columns

- 8 Viewpoint by Chriss Scherer The FAA wants a hand in spectrum management
- 10 Managing Technology by Kevin McNamara Keeping up with technology through education
- 14 FCC Update by Harry C. Martin Satellite radio's anguished affairs with the FCC



Departments

- 6 Online at www.beradio.com
- **44** Field Report:
 Barix Exstreamer, Instreamer by Chriss Wygal
- **46** Field Report: ADA HD-Pro by Don Danko
- **48** NAB New Products by Kari Taylor
- 56 Classifieds
- 57 Contributor Pro-File Meet Gary Blau
- 58 Sign Off
 by Kari Taylor
 To MP3 or not to MP3, that is the question.

ON THE COVER

Every radio has its own personallity, and the studios of each LFG station in Miami take this to an extreme. Photo by William P. Gaines. Cover design by Michael J. Knust.





all the audio and communications for broadcasters

BROADCAST AUDIO CONSOLES

EQUIPMENT FOR REMOTES



ARENA Console

Ultimate digital audio console.



BC 300

Analogue audio console with built-in telephone hybrid and power amplifier at incredibly low price.



BC 500

Cost effective analogue audio console with built-in digital telephone hybrid.



BC 2500

Top level analogue audio console.



PAW 120

Palm-size digital recorder. New and improved design.



Swing

Portable codec, audio mixer and telephone hybrid.



Eagle

ISDN audiocodec with phone hybrid capabilities at a great value!



Course

The COURSE, a 4-unit chassis, with control software and dual power supplies accommodates up to 10 communication boards: dual channel ISDN codec, Digital Hybrid (analog line) or V35/X21, and soon to be released IP codec.



TH 02

Digital telephone hybrid with frequency extender.

AEQ USA

Phone: +1 954-581-7999 Toll Free: 1-800-728-0536 (US only) e-mail: sales@aegbroadcast.com For more information please visit us at www.aeqbroadcast.com



Currents Online Selected headlines from the past month.

NAB Promotes Wharton to Executive VP

Wharton's duties will be expanded to include additional outreach and public policy advocacy to the national news media on behalf of broadcasters.

New HD Radio Ad Campaign Begins

The campaign promotes HD Radio as being "free, digital-quality radio programming" that offers "stations between the stations."

Exhibit Space Sells out for 2006 NAB Radio Show

More than 100 companies have reserved booth space at the convention this year.

Burns Appointed President of Crown Broadcast

Steven K. Burns has been appointed president for Crown Broadcast by the board of directors.

Vermont Public Radio Launches State's First HD Radio Signal

Vermont Public Radio's WVPR 89.5 became the first radio station in Vermont to begin broadcasting in HD Radio.

Terrestrial Radio Shows Well in New Music Discovery

A Bridge Ratings study of music consumers reflects continued satisfaction among a sample of 12 to 54-year-olds for the role terrestrial radio plays in new music discovery.



Site Features

The DAB Answer Series is Online

Each quarter, Insight to IBOC covers a specific aspect of digital audio broadcasting. The latest installment is in this issue. The complete content of each issue is available online as well.

Currents Online Weekly E-mail

Get the Radio magazine headlines delivered to your e-mail box every Monday morning. Subscribe today for the latest radio technology news and information.

Today in Radio History

Important dates that have shaped radio are available online. These dates are also listed on the 2006 Radio Industry Calendar.

Find that article

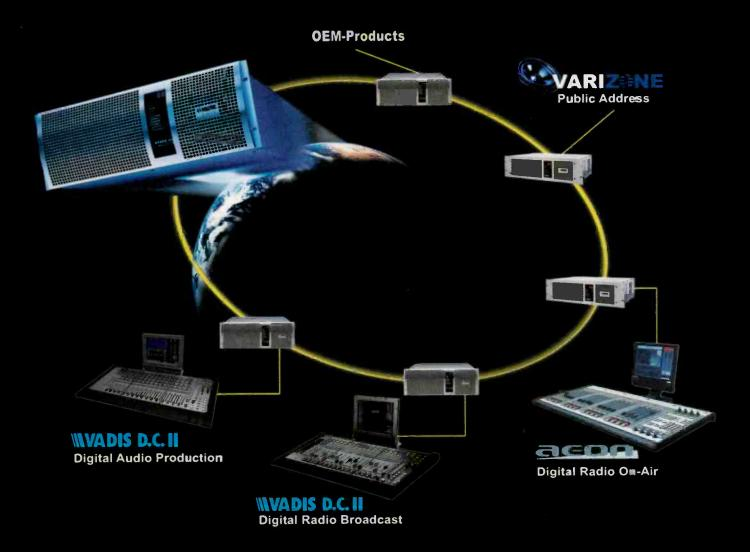
Each issue of Radio magazine is available online, and each article can be found several ways. Search by issue, topic, department or use the search window located on every page.

Technical Glossary

Need a reference for all the new technology terms?

THE COMPLETE AUDIO/MEDIA PLATFORM AND SOLUTION

Decentralized Audio/Media Network



MORE THAN JUST A DIGITAL AUDIO NETWORK

VADIS is the state of the art Audio/Media Platform for the professional audio industry with the versatility to provide solutions for numerous applications.

VADIS, the premier audio solution, integrates audio and control across multiple audio disciplines converging on-air, production, post production, live sound, and sound reinforcement onto one platform.

OUR TECHNOLOGY IS YOUR SUCCESS

- · Integrated platform concept
- Fiber optic networking
- Any audio source anywhere

For more information visit www. klotzdigital.com or call 678-966-9900



VIEWPOINT



Airways and airwayes

In June, the Federal Aviation Administration (FAA) issued a Notice of Proposed Rulemaking (NPRM) that on the surface appears to have a legitimate goal, but in reality could become a burden to most radio broadcasters if adopted. The NPRM seeks to change the name of a section of the FAA rules to Safe, Efficient Use and Preservation of the Navigable Airspace.

As you read the 73-page notice, you will see lots of explanatory language about FAA matters. This is certainly helpful to someone new to the FAA's procedures, but it makes it that much more difficult to weed through the notice to get to the meat. The summary notes that the goal of the proceeding is to add notification

requirements and obstruction standards for electromagnetic interference and amend obstruction standards as well as some other elements that pertain to aviation.

What will likely catch your eye are the details surrounding the notification requirements relating to electromagnetic interference (EMI). The details are unveiled on page 18. The FAA wants radio

spectrum users to notify the FAA for any new or modification of a building, antenna structure or any man-made structure that supports a radiat-

ing element in any of 13 frequency ranges. The frequencies range from 54MHz to 23.6GHz in the following blocks: 54 to 108MHz; 150 to 216MHz; 406 to 420MHz; 932 to 935/941MHz; 952 to 960MHz; 1,390 to 1,400MHz; 2,500 to 2,700MHz; 3,700 to 4,200MHz; 5,000 to 5,650MHz; 5,925 to 6,525MHz; 7,450 to 8,550MHz; 14.2 to 14.4GHz; and 21.2 to 23.6GHz.

Required FAA notice would cover modifications to a tower or antenna, an increase in radiated power greater than 3dB, a change in authorized frequency and other facility modifications. The NPRM also requires that such notice must be filed at least 60 days in advance.

It's troubling that the FAA NPRM deals with EMI in a broad way, but this fits with how the FAA has always viewed spectrum issues.

Page eight of the NPRM notes that the FAA and the FCC already work together on aeronautical studies and adds that "if further coordination procedures are necessary, the agencies will develop them jointly." This has an encouraging sound to it, but the NPRM does not clearly detail how the FAA should be notified of the facility changes if the NPRM is enacted.

It makes sense to have the FAA and the FCC work together to ensure that broadcast and BAS spectrum users do not interfere with aviation, but this is best done through an intra-agency effort. Requiring spectrum users to file with two agencies for the same intended use is inefficient. The intra-agency aspect fits nicely with the government's paperwork reduction efforts. Unfortunately, the FAA and the FCC are not known for their cooperative efforts.

With the current FCC rules there can be long delays while the FCC makes its review of an application. Add the FAA element will only make this worse. If the FAA NPRM is enacted, realistic time periods for resolution must be stipulated. Likewise, the FAA needs to use realistic RF models to determine EMI.

Comments are due by Sept. 11 and can be submitted online. I urge you to read the NPRM and file comments.

Remembering history

It's been one year since the hurricanes tore through the Southeastern coastal states, and five years since 9/11. Despite the tragedy, these events held bright moments for broadcasting. Stations that stayed on the air or found ways to return to the air were able to inform listeners when Internet and phone service was gone. This is the power of radio.

Chin Salar

Read the FAA NPRM

Submit comments

http://dms.dot.gov/submit

http://dmses.dot.gov/docimages/p86/406317.pdf

Internet remotes...
there's been talk.



Live from 37,000 Feet—No kidding—Live Broadcast from a Lufthansa flight!



... successfully aired his three hour talk show from a commercial airplane [using ACCESS] at 37,000 feet on a regularly scheduled flight between Frankfurt, Germany and New York, US.

Peter Greenberg—Host of the syndicated radio program Travel Today

For the complete story visit http://remotebroadcasts.blogspot.com

Radio Free Asia—Live from the Himalayas



"The results [with ACCESS] were especially reliable considering that Dharamsala has one of most "problematic" Internet infrastructures that we have come across."

David Baden, Chief Technology
 Officer Radio Free Asia

For the complete story visit http://remotebroadcasts.blogspot.com


Ski Mountain Remote



This picture, really demonstrates what ACCESS is about. This product truly has the ability to cut the wires.

For the complete story visit http://remotebroadcasts.blogspot.com

⇒ JAMN 94.5—Walk for Hunger



"ACCESS was used on the air exclusively for JAMN745 at this one. It was all over EVDD with a tremendous amount of active cell phones in the area. The ACCESS was connected to the Verizon wireless Broadband...

For the complete story visit http://remctebroadcasts.blogspot.com

Put Comrex On The Line.





By Kevin McNamara, CNF

he title of this article might be a little misleading, in that I am not going to take any space to talk about specific courses and certifications you might consider; instead, I want to help you identify what your long-term career plan might be, and to motivate you to take the appropriate steps by gaining the necessary continuing education and certifications to achieve those goals.

In the February 2006 issue, I wrote about the "value-added engineer." I made a point that engineers need to gain professional certifications in as many disciplines as possible to ensure the credentials and skill sets necessary to carry them through their career and their life. I also pointed out that there

are professional organizations created to support and enhance virtually every marketable skill and career path.

I believe that any continuing education path should serve two goals: to enhance skills and knowledge in your current career; and to gain knowledge and appropriate certifications and licenses that can be

used, marketed and profited from, independent of your current career. In my mind the fatter is the most important in the current economic climate. While these may have little to do with your current job, they could provide a viable income and alternate career path if necessary.



Furthering your own knowledge and abilities is part of furthering your career.

The reality check

Always evaluate your-self, not only for the short term (five years) but also the long term. Where do you want to be as retirement approaches? For previous generations, the common mindset was that you would stay in a particular occupation with the same employer for your entire career. It worked because employers in that day believed employees represented a valuable asset for the long-term success of a business and that it would be in their best interest to stay loyal to those individuals.

In the current environment where businesses

are routinely sold or merged, that loyalty rarely exists.

Broadcasters, and particularly broadcast engineers, have witnessed mass lay-offs of seasoned engineers as a result of yet another merger. I make this point to stress that there is clearly a trend in the industry that will likely get worse as traditional broadcasters look for ways to reduce expenses to offset their revenue losses to new and emerging technologies.

This is not to say the broadcast engineer will disappear, but the role will take a different path and require skill sets well beyond that required of the traditional engineer. Look at any job description for a qualified broadcast engineer and it probably includes significant computer and networking experience. Yet I'm amazed at how many don't even ask for transmitter experience, a fundamental requirement for most engineers.

Ask yourself these questions:

- Are you happy with your salary? Is your yearly salary increase commensurate with your contribution and where you expect it to be?
- Does your employer support your growth? (pay for continuing education or seminars relevant to your job description)
- Do you always want to be on call 24/7?
- Is your quality of life what you expect it to be?
- Are you prepared if the lay-off notice arrives?
- Are you prepared or willing to move?
- If broadcast engineering were no longer a viable career option for you, what would be next?

What now?

One of my favorite quotes from Jack Welch is "If you don't control your destiny, someone else will." Numerous studies have indicated that some of the most stressful situations that employees experience are when any significant change is introduced within the organization, which isn't surprising because no one likes change. I would suggest change is positive and it ultimately provides you control your own destiny.



BURLI. COMPLETE NEWS PRODUCTION FOR RADIO.

Burli is a computer newsroom system specifically designed for radio with tools to let you gather, edit, manage, share and deliver the news.

- → newswire ingest and management, including rss and xml feeds
- digital audio ingest, editing and play-to-air
- → radio prompter
- → shared news production across bureaus, newsrooms, groups
- one-click podcasting
- → fast indexed searching
- → complete news archive

Burli's reliability, ease-of-use and state-of-the-art features make it the choice of both small-market stations and the world's leading all-news radio operations. Booth 201 NAB Radio Show.

TO FIND OUT HOW BURLI CAN WORK FOR YOU...

www.burli.com | info@burli.com | +1.604.684.3140



MANAGING TECHNOLOGY

Important tips you should consider when choosing a certification path:

- Research classified job advertisements within industries that commonly use the service you are considering. Typically employers will list preferred certifications for the given position. This will give you a good indication of the weight a particular certification carries in the private sector.
- In some cases, there is more than one certification



Attending an association's local chapter meeting as a guest is an easy way to assess that group's offerings.

organization for a particular specialty. Understand which has the highest industry acceptance.

- Many certification organizations offer multiple paths/levels of specialties. You may choose to master all of them over time, but some of these paths might be in less demand and ultimately a waste of time and money.
- Several professional certification organizations maintain local chapters. Attend meetings as a guest at first. This allows you to network with people of similar interests. You can also learn a great deal about what you can expect in terms of future opportunities. Many of these groups also offer associate memberships that provide access to applicable trade magazines, shows and websites. As a bonus, many offer significantly reduced rates for books and courses.

Once you identify your path, determine what certifications or licenses are required. All of the recognized professional organizations support websites that provide detailed steps to obtaining certifications. In many cases, the certifying organization will require verification of educational or work experience as part of the certification process. There will also be costs associated with any required courses, the application and testing. Consider these costs an investment. Consult a tax professional to see if they qualify as a deduction. However, the certification process doesn't end with meeting all the requirements and approval of your application. Be aware of the continuing education courses prescribed to maintain your status.

Digital Radio
Is In His Future,
Belden Should
Be In Yours!

Don't Trust Your Digital Conversion to Anything Other Than Belden — The Proven Leader in Broadcast And Data Cable Technology.

Belden is the leader in broadcast cable technology, offering the best quality and the broadest line of audio and video cables in the industry. In fact, Belden Brilliance* products are the important link in any number of radio broadcasts, network and cable TV broadcasts, and post-production recording and film studios. For radio, this includes hundreds of top-quality cables for instrumentation, microphone and line-level equipment applications — including AES/EBU-compliant digital cable designs.

Additionally Belden is the market leader in Unshielded Twisted Pair (UTP) data cable design, supplying extremely high quality cables for 10 Gigabit Ethernet performance, as well



as Category 6 and 5e. And, only Belden offers UTP cables with Bonded-Pairs. Belden Bonded-Pair cables ensure good attenuation characteristics over longer distance since the pair conductors are bonded together to maintain a consistent conductor-to-conductor spacing. Bonded-Pairs also mean installable Performance — that is, unlike other UTP designs, Bonded-Pair cables maintain their superior electrical performance even after the rigors of installation.

So, for a better link to the future, stay tuned to Belden.

For a FREE Digital Studio Cable Guide or a FREE cable sample, call: Belden CDT Electronics Division 1-800-BELDEN-4 Or, go to Belden's Web site at: www.belden.com/radio



© 2005, Beiden CDT is

McNamara is president of Applied Wireless, Cape Coral, FL.



Omnia 6EXi





The Ultimate Upgrade.

Omnia-6 is the standard by which all other processors are measured. In the last few years, thousands of leading stations in the world's top markets have upgraded to Omnia. In fact, Omnia-6 has been so successful that some competitors have just given up; others are mere shadows of their former selves.

So why do broadcasters love Omnia-6? The sound. The clean, pure, crystal-clear sound (bone-shakingly loud, if you want) that's become the choice of #1-rated stations in New York, Los Angeles, Tokyo, Paris, London, Rome, Sydney and Beijing. The other guys tried to match its winning sound... and failed. So they've settled instead for trying to copy its innovative features.

Features that Omnia pioneered — like dual, simultaneous processing paths for HD Radio™ and conventional FM at no extra cost. The world's first non-aliasing digital clipping system, with composite clipping for the ultimate in competitive loudness. The high-precision Multi-Band Look-Ahead Limiter (invented by Omnia) for perfect HD Radio processing. The six-band limiter for conventional FM, with adjustable crossovers for surgically-precise control over your signature sound. An integrated Dorrough™ Loudness Meter. And of course, the groundbreaking 96 kHz, 24-bit platform that delivers full 20 kHz bandwidth for HD Radio broadcasts. Always innovating.

Which is why the new Omnia-6-EXI makes perfect sense. With Integral HD Radio Diversity Delay that helps digital broadcasters eliminate analog connections to the HD exciter, ensuring independent analog and digital program streams. And the exclusive new LoIMD Clipper that actually suppresses intermodulation distortion to deliver audio that's cleaner, clearer and more detailed than ever — no matter how aggressive your processing. (If you already own an Omnia-6, don't worry – there's a low-cost upgrade to give your processor full-fledged Omnia-6EXI power.)

A lot of muscle? You bet. No wonder the competition is running scared.

XM and Sirius experiencing regulatory problems

By Harry Martin

n May 22, 2006, XM Satellite Radio announced it would abandon its bid to acquire terrestrial Wireless Communications Service (WCS) frequencies due to failure to obtain FCC approval of the purchase. The WCS frequencies offered great promise to XM because the company could have provided broadcast-type local programming to 163 million people in the United States, including those in 15 of the top 20 markets in the country.

The NAB argued that XM should not be permitted to use the WCS frequencies to provide local radio programming and other specialized services on a market-by-market basis and sell them along with XM's satellite radio service. In its filings the NAB insisted that, before approving the purchase, the FCC must consider the

harm that XM could cause to traditional local radio stations. The matter had been pending for more than a year when XM pulled the plug in May.

The radio industry has fought for years to try to stop XM from adding localized terrestrial radio service to its complement of national satellite channels. Initially, XM sought to construct a network of terrestrial repeaters, ostensibly to fill in reception holes in urban areas. Radio broadcasters fought this plan at the FCC, saying that XM would use the repeaters to offer local programming. Recogniz-

car radio receivers "bleed through" so that persons in nearby cars receive the signals intended for the subscriber's car radio. Bleed-through is caused when the FM signal intended for the on-board radio travels along the car radio's antenna connection wire and is broadcast from the receive antenna. Some car radios have been affected for one-quarter mile by such bleed-through. Local radio stations, including Christian stations sharing the satellite companies' receiver frequencies, have complained to the FCC about their listeners receiving sexually explicit or otherwise indecent programs.

XM says it has modified the mini-FM transmitters in its satellite receivers to minimize bleed through, but Sirius refuses to acknowledge that its receivers cause bleed-through problems. XM was forced to ask suppliers of some XM receiver models to suspend shipments in May after the FCC found the receivers were not in compliance with emission limits. As of mid-June, the FCC's test lab found that a new chip introduced by XM cured bleed-through by some of the company's receivers.

Demand for regulatory parity. In a recent letter to FCC Chairman Martin, the NAB pointed to the ubiquity of satellite radio programming as a result of promotion and marketing by XM and Sirius and that the satellite services for this reason should be made subject to the same regulatory scheme as broadcasters. For example, the NAB points out that satellite radios are available in cars from the major rental car companies. Also, satellite radios are installed in new cars at the factory, with car buyers receiving satellite radio programming for months without subscribing. Because this represents free distribution of the service the argument that the subscription model for the service should exempt it from content regulation, particularly the indecency rules, no longer has a legal basis.

FTC launches probe into XM marketing activities. XM reported receiving a letter from the Federal Trade Commission (FTC) in April informing it that the FTC is investigating whether XM's marketing activities, including billing and rebates, comply with federal laws, including the Telemarketing Sales Rule and the Truth In Lending Act.

Martin is a past president of the Federal Communications Bar Association and a member of Fletcher, Heald & Hildreth, Arlington, VA. E-mail martin@fhhlaw.com.


Dateline

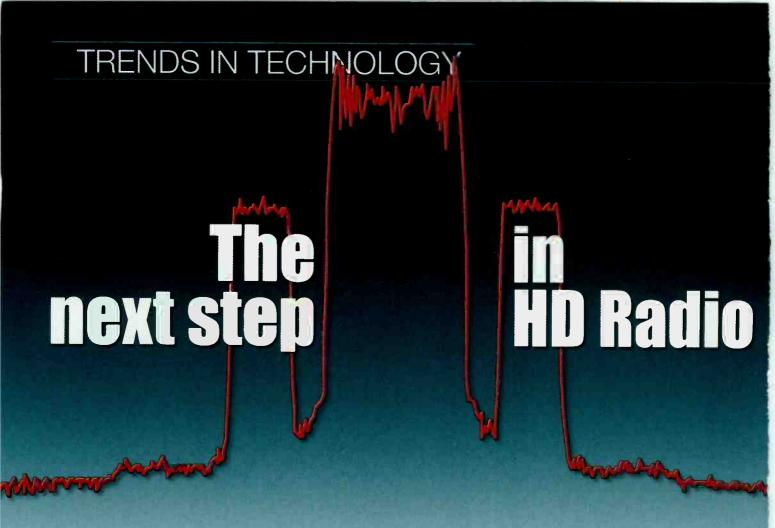
Oct. 2 is the deadline for radio stations in lowa and Missouri to file their biennial ownership reports. Oct. 2 is the date on which radio stations in Alaska, Florida, Hawaii, Iowa, Missouri Oregon, the Pacific Islands, Puerto Rico, the Virgin Islands and Washington must place their annual EEO reports in their public files and post them on their websites.

ing the harm that an XM local radio service could have on local radio, in 2001 the FCC granted XM special temporary authority for the repeaters with the condition that the temporary facilities be used only for simultaneous retransmission of XM's national satellite programming. With this avenue to local markets cut off, in July 2005, XM applied for FCC consent to acquire the terrestrial WCS frequencies.

More problems for satellite radio

Interference to FM reception. There have been widespread complaints that some satellite radio receivers that use low-band FM frequencies to transmit the incoming satellite signal to on-board





by Doug Irwin

Enhancements and refinements are all part of the technology's development.

In the intervening year since Radio magazine covered transmitters in the article titled Clear Transmissions in the July 2005 issue, much has happened with respect to RF transmission in our FM band, and in particular HD Radio. A year ago the coming killer app for HD Radio was going to be surround—but not much has happened on that front. However, HD Radio multicast has come into its own since then. This is a new technology that many believe to be the real killer app for HD Radio.

Living in Class C country and having become accustomed to using at least 35kW of RF (from one box), I find the rapid development of high-powered, vacuum tube, combined amplifiers to be of extreme interest. A year ago, Continental Electronics (CE) offered the only high-powered linear amp in its 816HD series. Evidently I'm not the only one interested in this technology, because Broadcast Electronics and Harris have stepped up development of their own vacuum tube, high-powered linear designs.

At NAB2005, the power limit of the Continental 816HD series was 20kW. At NAB2006, Continental's latest, most high-powered version on the convention floor was running into a test load to produce 25kW of analog and digital RF. One primary difference between this unit and last year's 20kW unit was the use of an external power supply, a simple way to limit the heat generated inside the main transmitter cabinet itself.

Mike Troje, sales manager of Continental Electronics, said that CE has its eye on even higher power. The key difference this time: water cooling. Don't let that scare you; UHF TV transmitters (among others) have used water cooling for years. This transmitter will use the Eimac 4CW30000A and makes use of a closed, purified water system. The tube anode will be attached to rubber hoses that make their way through the tube chimney. This tube still uses the same socket and cavity section that so many of us have become familiar with over the years. The power output of this transmitter, operating as a combined amplifier for analog and digital, is estimated to be



"We are very happy with our Logitek Mosaic.



It's a great console at a great price."

"Our experience with the three Logitek Consoles that we used for our broadcasts of the Olympics in Sydney, Salt Lake City, Athens and Torino built our confidence to purchase the new Mosaic for our NY Network sports studio. They are reliable, easy to set up and easy to reconfigure on the fly.

"The sports studio is the hub of all activity for our NCAA College basketball, NFL Football, NHL Hockey and all other sports broadcasts. It not only handles program audio, but also many IFB and intercom paths. We also have flexibility in our headphone monitoring that we never had before. Logitek's router based console has made frequent configuration changes easy with short notice. No more moving wires around. All of the routing changes are done by easy changes in the configuration software. Scene changes are fast and easy."



Conrad Trautmann SVP, Operations and Engineering Westwood One • New York City



Console Router Systems

Logitek Electronic Systems, Inc.

5622 Edgemoor • Houston, TX 77081 713.664.4470 1.800.231.5870

info@logitekaudio.com www.logitekaudio.com


© 2006 Logitek Electronic Systems, Inc.

The next step in the Ratio

between 28kW and 30kW.

Harris has introduced the HT/HD+ transmitter, which is a linearized, vacuum tube, combined amplifier based on the HT35 single tube FM transmitter. The published spec for this transmitter has an upper power limit of 22kW, but Harris said that there is ongoing development of this transmitter, and higher power levels may well be realized in the near future. This transmitter is also sold in a dual-transmitter-with-combiner package, thus allowing for 44kW of analog and digital RF. With all the talk about high-powered amplifiers, we should not forget that Harris has its line of solid-state combined amplifiers, such as the Z16HD+, that also can be doubled with a combiner, for a total of 16kW of analog and digital power.

Broadcast Electronics is working on its own version of the highpowered, vacuum tube, combined amplifier, but was not willing to







25 kW 50 kW AM transmission just right for YOUR station.



The new 25 kW 4MX 25, like the award-winning 4MX 50, is designed to meet the demands of both analog and digital transmission. Based on BE's patent-pending 4M Modulation™— they both boast unparalleled 88% typical efficiency into a small footprint with a price to match. Power amplifiers, each with their own power supply, can be removed and replaced while

15" XGA Graphical User Interface the transmitter remains on the air. Dual, low-voltage power supplies allow full operation with no loss of power or service even if one goes off line. Power levels down to 250 W meet all your power level needs, day and night.





Broadcast Electronics, Inc. • 4100 North 24th Street, Quincy, Illinois 62305-3606 Telephone: (217) 224-9600 • Fax: (217) 224-9607 • E-Mail: bdcast@bdcast.com Broadcast Electronics and the BE logo are registered trademarks and 4MX and 4M Modulation are trademarks of Broadcast Electronics Inc.

Resource Guide

Manufacturers of transmitters, antennas and RF accessories

HD Radio transmitters

Armstrong Transmitter 315-673-1269

www.armstrongtx.com

Bext

619-239-8462 www.bext.com

Broadcast Electronics 217-224-9600 www.bdcast.com

Continental Electronics 800-733-5011 www.contelec.com

Crown Broadcast 800-262-8919 www.crownbroadcast.com

Fanfare 716-683-5451

www.fanfare.com

800-622-0022 www.broadcast.harris.com

Nautel 207-947-8200 www.nautel.com

Antennas

Armstrong Transmitter 315-673-1269

www.armstrongtx.com

Bext 619-239-8462 www.bext.com

Dielectric Communications 800-341-9678 www.dielectric.com

ERI-Electronics Research 812-925-6000 www.ERlinc.com

Jampro Antennas 916-383-1177 www.jampro.com

e nextstenim

continued from page 18

Resource Guide

Antennas

(cont.)

OMB America

800-662-4872 www.omb.com

Propagation Systems

814-472-5540

www.psibroadcast.com

RFS Broadcast

877-737 9675 www.rfsworld.com

Shively Labs 888-SHIVELY www.shively.com

Superior Broadcast

Products

800-279-3326

www.superiorbroadcast.com

800-762-7743 www.swr-rf.com

RF Accessories

Altronic Research

800-482-5623 www.altronic.com

Andrew

800-DIAL-4-RF www.andrew.com

Bird Electronic

440-519-2062

www.bird-electronic.com

Coaxial Dynamics

800-COAXIAL

www.coaxial.com

omet North America

513-831-5000

www.cometnorthamerica.com

ielectric

800-341-9678

www.dielectric.com

Electro Impulse Lab

732-776-5800

www.electroimpulse.com

ERI-Electronics Research

812-925-6000

www.ERlinc.com

go in to details when I made contact at the beginning of July. The company's highest-powered solid-state transmitter is the FMI-1405, which will generate 14kW of analog and digital RF and thus 28kW total for a combined pair.

Nautel's highest power (completely solid-state) transmitter to date is the V10d, which is rated for 8kW of analog and digital RF. Add a combiner and you're up to 16kW of RF; not bad for a 100V power supply.

In the sky

Perhaps I got a little ahead of myself in talking about transmitters, though. You will base your transmitter purchase on how much TPO you need, and that is based on the antenna being used. Let's take a look at what is available, specifically for the accommodation of analog and digital, from the major antenna manufacturers.

Shively and Dielectric offer interleaved antenna designs. Dielectrc's HDR+ series of interleaved antennas provides several advantages (though they are not advantages in every situation) such as using little additional tower space (as opposed to a completely separate antenna) and high isolation between the antenna used for the analog transmission and that used for the digital transmission—due to opposite circularity (one being right hand, and the other being left hand). Because the antenna elements are similar and located on the same tower element, the azimuth patterns will effectively be identical. The other simple advantage to using a separate antenna—though in this case interleaved—is a high level of redundancy.

ERI has taken a different approach by offering its Lynx dual-input FM antenna. With two inputs (one being $3^{1}/8$ and the other $1^{5}/8$) some redundancy is built in to the system. All elements of the Lynx radiate the analog and digital signals, and with what ERI calls a controlled mounting configuration, about 30dB of isolation between the analog and digital inputs can be achieved. It is important to eliminate analog RF from returning to the digital transmitter and possibly generating and subsequently radiating intermodulation products, and vice versa.

Jampro offers an extensive line of dual-input antennas that are well suited for analog and digital use. The Jampro Dual-Input HD antenna offers separate and isolated inputs, thus providing a high level of redundancy. This is a high-power system-handling ERP levels up to 100kW. Jampro also offers the JADP-HD, which is an antenna array composed of dual-input, wideband elements that excite a cavitybacked resonator. Like the Jampro Dual-Input HD, all the elements in the JADP-HD are driven by the analog and digital signals.

Product Showcase Model DAI-2 Dialup Audio Interface · perform unattended remote broadcasts DTMF operated controller with relay outputs fully programmable output on any key press momentary and/or maintained relay outputs · four logic inputs with programmable output · balanced audio input and output with ALC Sine Systems in 615.228.3500

The next step in LD Radio

Focus on multicast

No matter how you chose to get an IBOC signal on the air, it's likely at this point that you want to be able to transmit HD multicast signals. The four transmitter manufacturers mentioned previously provide the equipment necessary to do that. The current method for generating the various HD Radio signals relies on the exgine architecture. (Exgine is a contraction of exciter and engine.) The exgine operation was discussed in the May 2006 Insight to IBOC supplement in Radio magazine, but there are five basic elements of the system: the importer lused to generate a data stream that corresponds to the secondary program service, also known to many as HD-2); the exporter, which generates a data stream that corresponds to the main program service, otherwise commonly known as HD-1, and also combines the SPS (via communication with the importer via TCP) and MPS, along with other data, in to a common data stream sent to your transmitter via UDP; an STL that can carry UDP; and finally the linearized amplifier and antenna that radiate the IBOC carriers.

Broadcast Electronics' legacy HD Radio system can be converted to the exgine architecture. The FSI-10 receives a card upgrade, and is then known as the XPI-10, and thereafter lives at the studio location. Its function is then that of the exporter. The HD Radio exciter also receives

Resource Guide

Jampro Antennas 915-383-1177

915-383-1177 www.jampro.com

Micro Communications (MCI)

800-545-0608

www.mcibroadcast.com

Myat

201-767-5380 www.myat.com

RFS Broadcast

877-737 9675 www.rfsworld.com

Rymsa

+34-91-876-0680 www.rymsa.com

Shively Labs

888-SHIVELY www.shively.com

AIRSHIFT STUDIO

NEW WAVE RADIO AUTOMATION SOFTWARE

Features for every size of radio:


- runs on XP, Mac and Linux
- "one minute setup"
- · SQL database
- Podcast and Web publishing
- built-in music scheduling
- · news wires and text editor
- · event calendar
- · plus much more

Visit us at Radio NAB, booth #227

airshift

sales@airshift.tv www.airshift.tv

redefining OIPEJ



Evolving formats. Changing listener habits. And a fluid landscape that is anything but business as usual. Tackle the top challenges facing today's radio broadcasters at The NAB Radio Show®.

The NAB Radio Show offers a one-of-a-kind opportunity for staticn professionals representing all formats and market sizes. Explore an exhibit hall showcasing technologies, tools and solutions you won't find anywhere else. Join your peers in Dallas and gain a greater understanding of everything Radio: from studio innovations to HD Radio™ to pedcasting. Plus, learn to master the latest programming trends to ensure that you and your station connect with the next-generation marketplace.

New Hours for Conference and Exhibits!

Programs begin at &00 am on Wednesday and end 12:00 noon on Friday. Arrive early for the Tuesday evening networking event and con't miss a minute of the most important week in Radio.

Register today at www.nabracioshow.com.

Radio Luncheon

Wednesday, September 20

Special Guest



Troy Aikman
NFL Hall-of-Famer
and Sports Analyst

NAB National Radio Award Recipient



David Kennedy Former CEO Susquehanna Media

Luncheon Sponsored by



Includes Admission to:



TWO MAJOR EVENTS + ONE GREAT LOWATION = THE MOST IMPORTANT WEEK IN RADIO

September 20 – 22, 2006 Hilton Anatole Hotel Dállas, Texas

www.nabracioshow.com

Introducing the FIRST Analog & HD Digital FM Translators.



The TRX-HD Series from



www.armstrongtx.com 315-673-1269

All of your listeners can now hear your analog and HD Radio® Programming!



HD Radio* is a registered trademark of iBiquity Digital Corporation





a card upgrade, afterward taking on some of the exgine functionality. The XPI-10 will then send the entire data package as UDP from the studio location up to the transmitter site. This simplifies installation dramatically. The exgine architecture is standard now with all HD Radio transmitters from BE.

Nautel's implementation of the exgine architecture makes use of its IPR importer and its XPR exporter. Continental Electronics is currently supplying the Nautel system to its customers that want to use the exgine architecture with Continental HD Radio transmitters.

Harris now makes use of the exgine architecture as well. Its system is called HDX and comprises the HDE-100 exporter, along with the Flexstar FM + HD exciter. The Flexstar has added features such as built-in SCA and RBDS generators and can accept analog, AES or even composite inputs. It comes with an internal harmonic filter should you want to use it in stand-alone transmitter applications. (LPFMs take note.)

A missing piece of the HD Radio puzzle concerns boosters and translators. Creating an HD Radio signal from the ground up for these facilities has its own challenges, and at NAB2006 we saw a practical solution introduced. Instead of generating the signal locally, one approach is to receive the datastream and retransmit it without decoding and demodulating it. The Armstrong TRX-HD series accomplishes this in one unit. Similarly, Crown and Fanfare have teamed to provide a similar system.

This year's advances in broadcast transmitter technology are almost wholly done in conjunction with HD Radio. Early adopters have learned a lot and the trails are already blazed for those just gaining interest in HD Radio and multicast. It's easier than ever to jump on the HD Radio bandwagon.

Irwin is director of engineering at Clear Channel, Seattle.

Digital Radio update

Twice each month, our e-mail newsletter IBOC Update – Insight on Digital Radio brings you the latest in digital audio broadcasting.

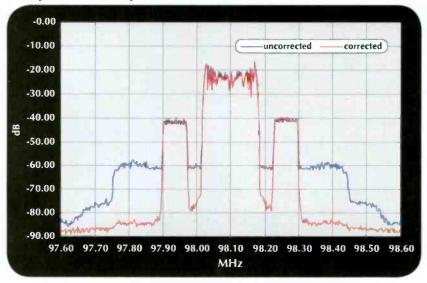
Subscribe today at beradio.com.

nsight to IBOC

Transmission precorrection Helping IBOC meet the mask

By Doug Irwin

ne of the great ironies in broadcast engineering is that we all grew accustomed to generating large of amounts of linearly modulated RF with amplifiers that were themselves very non-linear—whether it was a class-C vacuum tube amplifier in an FM transmitter, an AM transmitter full of switch-mode amplifiers or even the final amp in a high-level plate-modulated rig. Now that digital modulation has become so important, our amplifiers have to be linear.



Precorrection helps HD Radio transmissions meet the FCC spectrum mask.

Because digital modulation depends not only on the amplitude but also the phase of the modulated carrier, linearity in amplitude and phase response are vitally important in RF amplification of digitally modulated signals. After all, the receiver and demodulator need to be able to "understand" what is transmitted, so that the bit-error rate (BER) is low enough to provide good digital data out of the system. That can't happen if the relative amplitude and phase of the transmitted signal are blurred by amplitude and phase distortions in the transmitter itself.

If the overall efficiency of the system were no issue, you could just run a class A amplifier having great linearity, but low efficiency. This is just not practical in most cases because the amount of RF typically needed would necessitate larger amplifiers, and thus larger power supplies, and thus a greater need for electricity. An effective compromise is a class AB amplifier—much better efficiency and linearity that is not that far off from that of a class A amplifier.

The task of going digital By Jeff Smith, CEA CBNT

t was shaping up to be a typical NAB trip this past April when Tony Gervasi, senior VP of engineering and technology for Nassau Broadcasting, received a call asking if it would be possible to install HD Radio with a multicast signal on WFKB, Boyertown, PA. He was also asked if it could be done in 45 days. Never being one to step back from a challenge and knowing the capabilities of the Nassau engineering department, he said yes.



The new equipment is delivered.

Immediately Gervasi and I sat down with vendors to form a plan. We selected a major broadcast supplier and integrator to supply most of the equipment and decided that split-level combing would be used. This would allow Nassau to continue to use its main Continental 316R transmitter and add a new solidstate hybrid transmitter capable of transmitting an analog only, digital only or hybrid signal. Nassau also decided to use the Dielectric Dibrid IBOC combiner. This combiner allows for hot

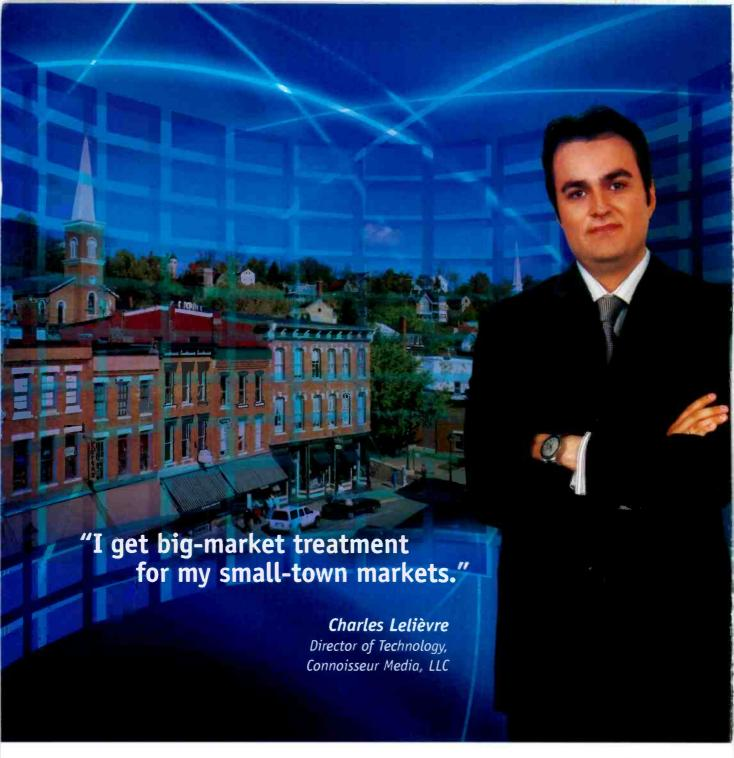
continued on page 3

Inside

Surround on the air4 Digital media growth......... 6

A special supplement to





Managing Content. Delivering Results.

"After researching the market, I chose Harris because we knew that they could aid in the impossible—getting at least six of our new stations on the air from the ground up in less than a year. When I run out of ideas or I'm seeking a solution to a problem, I know I can call Harris and speak to a professional—a real engineer; somebody on the ground, working with new technologies and equipment—and come up with innovative solutions to my problems. As a rapidly growing company, it's also great to know that with Harris as our technology partner, we have a clear and efficient path to HD Radio™. We're a small company in today's market, but Harris treats us like we're their biggest customer."

AM/FM

AUDIO CONSOLES

DIGITAL RADIO

BROADCAST STUDIO

HIGH POWER AM

SYSTEMS & SERVICE



assuredcommunications"

Broadcast • Microwave • R.F. Comm • Government Systems www.harris.com

Precorrection

But even with better efficiency, we still need the ability to transmit a non-blurred signal—one that can be decoded with a low BER on the receiver end. When multiple carriers are transmitted at the same time—as in the case of HD Radio—then the non-linearities in the amplifier lead to spectral regrowth. Spectral regrowth is the generation of intermodulation products that effectively give the digitally modulated carrier much greater bandwidth than it would have if the amplifier were completely linear.

If you consider a digitally modulated RF signal that needs to propagate through a bandpass filter as part of a combiner, for example, then another set of complications can arise. Ibiquity specifies system gain flatness of ±0.5dB with differential group delay of less than 600nS (±200kHz from the center frequency of the system). If the filter section is too narrow, or if it is tuned such that there is a gradient (time vs. frequency) in the time it takes for RF to pass through the filter, the digital modulation can be blurred and limit the BER at the receive end, and even cut back the effective coverage of the digital signal.

A technique called precorrection can be used in the RF amplifier to counteract the effects of a bandpass filter, or to minimize the effects of regrowth while maximizing the efficiency of the amplifier itself.

Put into action

For its digital transmitters, Nautel has developed a precorrection system called pre-equalization. The advantages the company points to in its methodology relate not only to the digital modulation, but also the analog modulation as well.

Let's go back to the bandpass filter example. There are two characteristics of the analog signal that can be degraded by the filter section (or the tuning of the filter section) itself: the synchronous AM noise and the stereo separation. These can easily be measured. If you consider the hybrid signal—an analog FM carrier plus the digital carriers as one package-you must also consider the possible amplitude anomalies impressed upon the digital carriers as they propagate through the system. Nautel's system works by building a digital finite impulse response (FIR) filter that has an equal and opposite characteristic to that of the bandpass filter. The analog modulating signal and the I&O baseband are added together and run through this filter. After upconversion to the carrier frequency they are amplified up to the necessary RF level. The predistortion added by the FIR effectively cancels out that which is impressed upon the RF signal as it passes through the filter section.

Harris has its version, known as real-time adaptive correction (RTAC) that uses the technology that Harris developed for DTV transmitters. RTAC is used to simultaneously correct for linear (time and amplitude) dis-

Going digital continued from page 1

switching between the transmitters, which allowed Nessau to use the new hybrid transmitter as a backup analog transmitter if necessary.

The order was finalized and a delivery date of June 12 was set for the equipment to be delivered to the transmitter site. It was critical for the equipment to arrive by this date, because a firm on-air date of June 22 was set for the new HD Radio configuration. Unfortunately, the supplier missed the delivery date and only a partial order arrived nearly 36 hours late. The remainder of the equipment did not arrive until June 17—five days after the promised delivery date. This created a serious issue for the Nassau six-man staff but the engineering team persevered in its effort to complete the project on time.

Time to begin

With all the equipment finally on site, the team began installing nearly 80 feet of Myat 31/8" rigid line and 20 elbows. Included in the install of the new transmission line were three Bird EPME series power monitors and an Electro Impluse 10kW reject load. The Bird meters provide an IP connection to remotely monitor power at certain points in the air chain.

on at the transmit er site,



While this was going into place.

engineers were also busy installing the HD Importer and Exporte⁻ and audio processing equipment at the studio site. An Omnia EXI HD+FM was chosen for the main processing. This provided the delay recessary for the digital signal to be handled in the processor. Ey delaying the audio here it allows the analog portion of the signal to not pass through the exporter, which in turn helps to keep the analog FM signal on the air in the event the Exporter needs to be rebooted. Gervasi chose an Orban Optimod 6200 to process the HC2 signal, which is a simulcast of the WBYN-AM Christian format. Also installed at the transmitter and studio sites were Audio Design Associates HD Pro Tuners. These tuners monitor the analog, HD1 and HD2 signals in one unit with balanced XLR and AES/EBU outputs.

The Moseley Starlink SL9003Q with the LAN option was used as the STL. This allowed for the analog signal as well as the UDP traffic for the digital signal to be sent using one device. Once the audio

continued on page 6

mage credits:

Page1 - Spectrum diagram courtesy of Harris Broadcast.

The DAB Answer Series is an ongoing series of supplements that govers the technology of digital audio broadcasting.

Insight to IBOC - a supplement to Radio magazine, August 2006, © 2006 Prism Business Media. All rights reserved.

Open Mic Putting surround on the air

It was announced at NAB2006 that WZLX in Boston, a CBS station, would transmit its classic rock programming in MPEG Surround beginning in mid-August. We talked to Denny Sanders, general manager of Telos-Omnia-Axia about the idea and what the station has to do to make it happen.

Radio: How much of the station's library has been converted/upgraded to surround?

DS: About 10 to 15 percent of the titles on the WZLX main playlist are available in authentic, discrete surround versions. However, the real amount of airtime that discrete surround music will be heard is probably more than that, since many of the famous hot rotation classics are available in 5.1 surround.

Radlo: Where did the surround content come from?



DS: Most music is commonly available and more is released every week. Many longform concert DVDs already have the soundtrack in discrete 5.1 surround, so there is a wealth of material there. Recordings not yet released in discrete 5.1 surround will be heard in an emulated surround version for now, with discrete surround versions to follow as released. The emulation technique that we will use is a Fraunhofer development, and is created for each title separately for maximum integrity.

Station imaging, bumpers, promos and some commercials will also be produced in discrete surround as well.

Radio: Who encoded all the music into the MPEG Surround format for storage?

DS: We are doing it for WZLX by duplicating the station's library on a second hard drive, replacing titles with discrete surround (or emulated) versions, and then swapping hard drives. This technique is actually 5.1 + 2. The original two-track version remains intact for stereo playout, sidestepping the challenges of collapsing multi-channel down to stereo or mono.

Radio: There are no radios capable of playing the MPEG Surround format. Why is WZLX undertaking this project?

DS: Paul Donovan (CBS VP engineering) and Joe Soucise (WZLX chief engineer) heard our demonstration some months ago and were intrigued. WZLX was a pioneer in the Classic Rock format, just celebrating 20 years as America's pre-eminent classic rock station, so it is only natural that this anniversary period is marked with another pioneering effort. Also, Boston is a tech center, so it was a fit for us to be able to have Bose, Boston Acoustics, Genelec, Tivoli and others in the region able to access the off-air broadcasts and hopefully give us their feedback. Genelec is providing the speakers for all of the studios at WZLX. There will be a limited amount of specially modified receivers for initial demonstration and evaluation, but it will be a while before off-the-shelf receivers are available. However, if all goes as planned, WZLX will offer the service via a 5.1 surround Internet stream for initial consumption.

Precorrection

tortions and nonlinear (AM-AM and AM-PM) distortions in the RF amplifier. The amplitude linearity distortion (AM-AM) becomes more pronounced near the amplifier's saturation point; and so by minimizing its effects you can effectively increase the amplifiers output level and utilization (vs. a reference distortion amount). The phase linearity (AM-PM) distortion causes spectral regrowth; and so by minimizing both types of distortion, the hybrid signal from the amplifier can be made to fit the FCC's spectral mask requirements.

RTAC can also be used to minimize "memory effects" that can be found in a vacuum-tube type amplifier (such as that caused by energy storage in the tuned circuits) and likewise in tuned filter sections, such as a bandpass filter. This memory effect causes the shape of the nonlinearities to continuously change with the data states being transmitted. RTAC adaptive precorrection continuously changes the shape of the precorrection curves from one data state to the next to correct memory effects.

Broadcast Electronics uses what it calls static DSP precorrection in its amplifier systems. The necessary precorrection to counter the effects of amplitude non-linearity, as well as phase non-linearity, are added to the system by way of DSP. Subsequent changes necessitated by changes in temperature or VSWR are also calculated ahead of time, and factored into the precorrection applied to the transmitter to optimize performance by the DSP. Memory-effects (such as the slew rate of a HV power supply in a vacuum tube transmitter) can also be effectively deleted by use of the same DSP.

Whether known as pre-equalization (in the case of Nautel), real-time adaptive precorrection (in the case of Harris), or static precorrection (in the case of BE), these design techniques provide greatly improved performance in terms of amplifier efficiency, spectral efficiency, efficacy of the IBOC transmission itself, and last but not least, the quality of the good old fashioned analog signal.

Irwin is director of engineering at Clear Channel, Seattle.



Twice each month, our e-mail newsletter Digital Radio Update – Insight to IBOC brings you the latest in digital audio broadcasting.

Subscribe today at beradio.com.



HD RADIO? I'M GOING WITH MOSELEY.

My challenge is to make the right STL choice for today, as well as for tomorrow.

With Moseley, it's no problem.

Check out their **Starlink SL9003Q- 2SLAN**, the first STL to provide AES digital audio and Ethernet data over the traditional 950 MHz band.

Or add a bi-directional Ethernet LAN extension and serial data link to a new or existing STL with the license-free 900 MHz Lanlink 900D.

For T1 lines or license-free 5.8 GHz links, the **Starlink SL9003T1** STL/TSL transports bi-direc-



tional AES digital audio, Ethernet LAN extension, remote control, and telephones.

Your best connection to the future is a smart STL choice today. Take it from me, Moseley will insure that your station is ready for HD Radio and the new digital services of tomorrow.

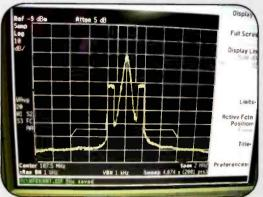
Give the digital STL experts at Moseley a call for more details.



Dave Chancey 805 968 9621 Bill Gould 978 373 6303 www.moseleysb.com Going digital

continued from page 3

at the transmitter it is fed into an exciter that powers the Continental and the new hybrid HD Radio transmitter. With split-level combining we were able to reduce the TPO of the Continental from 20kW to 16.5kW. The new hybrid transmitter made up the difference by producing 3.5kW of analog power and 800W of digital power. The two transmitters, when combined using the Dielectric Dibrid, create the power needed for WFKB.



The Agilent spectrum analyzer shows that the hybrid HD Radio signal easily fits the spectrum mask.

Nassau chose the Dibrid combiner because it features multiple modes and allows for hot switching. Mode one combines the two transmitters' analog and digital signals with 4.5dB loss. Mode two routes the Continental to the antenna. Mode three routes the hybrid transmitter to the antenna and mode four combines the full power of both transmitters with a 10dB loss. The Dibrid rejects any excess power to the 10kW Electro Impulse convection-cooled reject load.

Nassau's engineering team successfully turned on the digital signal on June 22, even with the shipment delays. The new digital signal was monitored and tested using an Agilent E4402B spectrum analyzer and shown to fit perfectly within the Ibiquity HD Radio mask.

With the WFKB signal now on the air in HD Radio and sister station WBYN-AM on the HD2 signal, it is Nassau's goal to spread the word about HD Radio in the Read-

ing, PA, area. To that end Nassau has purchased 200 Boston Acoustic Recepter Radios from BGS to distribute to listeners. Nassau hopes that by being the first HD Radio signal on the air in Reading that the WFKB classic hits audience and the WBYN Christian audience will be better served and enjoy the listening experience.

Smith is director of broadcast systems, Nassau Broadcasting Partners.

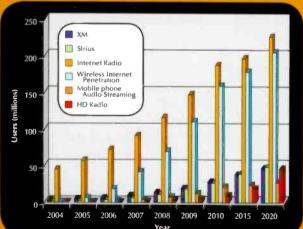
Sample and Hold

The growth of digital media

By Chriss Scherer, editor

igital radio isn't the only digital medium offered to consumers. Satellite radio, cell phones and the Internet are also delivering digital media to the same listener base. Projections show steady growth of all the sectors, with Internet radio and wireless Internet access making the biggest advances.

The success of HD Radio has a slower expectation. While the two satellite radio providers are expected to draw 15 million listeners by the end of 2007, HD Radio is not expected to exceed that number until



sometime after 2010. The promise of HD Radio shows a quicker rise closer to 2020 when usage of XM, Sirius and HD Radio are expected to be about equal.

Content delivery by cell phone providers shows a gradual increase that stays well ahead of HD Radio until about the year 2017.

The big winner is Internet radio—particularly with wireless Internet delivery. The study shows that usage of HD Radio in the year 2020 will just exceed the usage of Internet radio from 2004.

This data assumes that no other technology will be introduced, and it is taking for granted that survey respondents view the potential technology of 2020 in terms of 2006 understanding.

It appears that the more promising course for digital

delivery of audio entertainment is not through traditional terrestrial means, including HD Radio, but rather through Internet and the ever-increasing proliferation of wireless Internet access.

Source: Bridge Ratings. Sample: 3,200 persons 18+; random digit phone dialing and mall intercepts. Los Angeles; Portland OR; Dallas, Phoenix, New York, Boston, Washington, DC; Miami-Ft. Lauderdale; Burlington, VT; Denver.



Omnia 6EXi

The Ultimate Upgrade.

Omnia-6 is the standard by which all other processors are measured. In the last few years, thousands of leading stations in the world's top markets have upgraded to Omnia. In fact, Omnia-6 has been so successful that some competitors have just given up; others are mere shadows of their former selves.

So why do broadcasters love Omnia-6? The sound. The clean, pure, crystal-clear sound (bone-shakingly loud, if you want) that's become the choice of #1-rated stations in New York, Los Angeles, Tokyo, Paris, London, Rome, Sydney and Beijing. The other guys tried to match its winning sound... and failed. So they've settled instead for trying to copy its innovative features.

Features that Omnia pioneered — like dual, simultaneous processing paths for HD Radio™ and conventional FM at no extra cost. The world's first non-aliasing digital clipping system, with composite clipping for the ultimate in competitive loudness. The high-precision Multi-Band Look-Ahead Limiter (invented by Omnia) for perfect HD Radio processing. The six-band limiter for conventional FM, with adjustable crossovers for surgically-precise control over your signature sound. An integrated Dorrough™ Loudness Meter. And of course, the groundbreaking 96 kHz, 24-bit platform that delivers full 20 kHz bandwidth for HD Radio broadcasts. Always innovating.

Which is why the new Omnia-6-EXI makes perfect sense. With Integral HD Radio Diversity Delay that helps digital broadcasters eliminate analog connections to the HD exciter, ensuring independent analog and digital program streams. And the exclusive new LoIMD Clipper that actually suppresses intermodulation distortion to deliver audio that's cleaner, clearer and more detailed than ever — no matter how aggressive your processing. (If you already own an Omnia-6, don't worry – there's a low-cost upgrade to give your processor full-fledged Omnia-6EXi power.)

A lot of muscle? You bet. No wonder the competition is running scared.





Solutions for All of Your IBOC Needs from E 7 "





From the beginning, ERI has been a leader in the research and development of IBOC FM technologies. Join us as we continue to work toward developing new products for this exciting technology.



LYNX™ Dual Input Side Mount **FM Antenna for IBOC Operations**

The Electronics Research LYNX** Dual Input Side Mount FM Antenna is designed specifically for FM IBOC applications. This new antenna is capable of transmitting both the analog and digital FM signals without requiring a high loss hybrid combiner and maintains high isolation between the digital and analog transmitters. The design meets the current Federal Communications Commission requirement for informal notification of IBOC implementation.



MASK-960 IBOC **Spectral Compliance Filter**

ERI has developed a compact arrangement of our famous FM 970 band pass filter cavities to address the specific needs of FM IBOC broadcasting. ERI's mask filter configuration can provide the right response for any requirement.



Low/Medium/ High Power **Hybrid Combiners**

The quality and reliability of ERI's standard quarter wave hybrids have been adapted for use as an IBOC Hybrid Combiner. The iBOX™ 10 dB Hybrid Combiner is available in two versions:

- Low/medium power version for analog FM power levels up to 30 kW
- ☐ High power version which is rated to handle up to 80 kW of analog FM power.






Your Single Source for Broadcast Solutions™

ELECTRONICS RESEARCH, INC.

Call Toll-free at 877 - ERI - LINE · Visit Online at www.eriinc.com



STUDIOHUB+ CASTING CALL

"Back in the winter of '99, when I first knew we were going to relocate WCBS from Blackrock to West 57th Street Broadcast Center, we began our search for new digital technologies."

"I first saw StudioHub down at the Radio Show and was really intrigued by it. It appeared that it would save us a lot of time in construction and building and then again in the future with troubleshooting and station upgrades."

"Back in the old days we would build conventional analog radio stations that were hardwired—and you never had the ability to make any changes. And of course in our business, there are always changes. StudioHub is the product that allows you to make changes on the fly."

"One of the important new things we've done here at WCBS, is audio streaming. Millions of people log into our audio stream and we were able to do that very easily with StudioHub. If we had to do this wiring by hand, it would have taken a lot longer."

CONNECT EVERYTHING
THE CAT-5 STUDIO WIRING SOLUTION

Studio Hu



Join a cast of thousands who now count on StudioHub+, THE broadcast wiring solution.

StudioHub+ is the CAT-5 wiring system that lets you plug and play all your studio and rack-room equipment with an elegant system of pre-made cables and adapters.

StudioHub+ is the universal analog and digital approach to wiring all your broadcast gear.



See the Movie!

Log on to www.studiohub.com/themovie to view scenes of WCBS and hear the whole WCBS/ StudioHub+ story from Mark Olkowski, Director of Engineering and the sequel from 8 other StudioHub+ sites around the US.

Radio Systems, Inc. • 601 Heron Drive • Logan Township, NJ 08085 Phone: 856-467-8000 • Fax: 856-467-3044 • www.studiohub.com













For 20 years, this Miami facility had served its tenants well, but by 2000 the studios were showing their age.

By Gary Blau

he facility for the Lincoln Financial Group's Miami stations was an older one, originally built in 1980. At the time it was intended to house two stations, but now handles three with its eight sub-divided studios. Built the old fashioned way with Bob Hansen acoustic design, floating floors, box-within-a-box isolation, redundant HVAC and isolated UPS tech power, it was done right. The wiring was multi-pair cables and 66 punch blocks. The consoles were the original Ward-Beck analog models and were suffering from Schadow switch disease among other geriatric maladies. They served us well, but now they were maintenance money pits. The time had come for a makeover.

We would not be able to simply replace everything all at once because the cost would be prohibitive and we still needed to operate the stations in the same space in the meantime. So, we embarked on a plan to upgrade all the rooms over a few years, renovating one or two rooms per year. This allowed us to focus on each room with a great deal of individual attention without disrupting current operations or strangling the life out of our capital budget. We began in 2000 and finished the last of eight rooms in December 2005.

A few key decisions were made early in the process. The first decision related to style and function. The second was determining the best technical choice for the heart of daily operations: the audio consoles. We began the process by identifying which rooms had the greater need and priority in refurbishment. This would drive our schedule during the next few years. An important aspect of this was involving the programming and operations departments in the process. When the station across the hall is getting its room rebuilt, the other guy is going to feel neglected unless he knows what the big picture plan is because he had a hand in crafting it.

The initial steps

Before making equipment decisions, we had to determine how the newly rebuilt rooms should work, feel and look. Our three stations are proud of the fact that they each have strong identities in the market, are active in the community and are staffed with actual live people producing live radio. In an age where canned, automated McRadio is produced in lookalike radio factories seems to be the norm, we wanted to emphasize what we think

is not only a unique feel-good experience for our listeners and employees, but also a competitive advantage.

We decided to craft each room by how the room would be used most effectively by our teammates who would have to work in them. The end result was eight rooms with eight layouts, color schemes and personalities. All the rooms had to be able to function as an on-air or production studio if the future required it. Some are stand-up; some are sit-down. All have style, but function came first.

Central to the design process was involving a top-notch custom studio cabinet and furniture manufacturer throughout the multi-year process. We worked closely with Mager Systems in Phoenix, AZ, to develop each room's furniture design and layout, and solve some of the challenges that appeared. We also chose Mager's furniture because of the lumber components and build quality, and solid surface countertops that can be maintained into the future against scratches, unlike laminate.

Senior Engineer John Morris, who built the original facility in 1980, worked in Autocad LT to design the various room layouts, then worked with Mager and our operations personnel to be certain we had all the details covered. Morris' planning at this stage was vital to ensure fatal flaws were not overlooked and that the rooms would satisfy the end users.

Throughout the past 20 years a lot of equipment was replaced as technology changed, but the old furniture remained, looking shabby and not optimized for new needs. This is typical in that the last item considered in a studio project, as well as the last item that's ever replaced, always seems to be the furniture. Changing studio furniture is usually a disruptive undertaking so most people put it off or just live with what they have. Over time this tends to devolve into a less than attractive, sometimes even embarrassing, facility. Usually all the design effort and money is already spent on hardware with furniture being almost an afterthough. By then the decision is reduced to a commodity pricing exercise.

The fact is, you're going to be living with your studio furniture longer than almost every piece of equipment in the room, including the console. It's the one item that's going to receive the greatest abuse and still be expected to perform and look good. Suffice it to say that consideration of furniture design and construction is just as important as any other technical item in a facility.

Once we had our room functions and needs decided we

McRadio

looked at equipment. When the project began in 2000 the console market was still in transition. Router-based consoles were just coming out and choice was limited to a small number of models. We wanted a console that could be used as a stand-alone as well as integrate with a router. We did not want or need to rebuild the entire audio infrastructure of the facility at the same time. We wanted to be able to incorporate such a router-based backbone at our leisure in the future.

For our first rooms we chose the Wheatstone D-5000 for its simplicity of operation and capability of working with the then-new router whenever we were ready for it. Midway through our multi-year process a corporate decision was made to standardize on Harris consoles, causing us to finish the remaining projects with five more Harris BMX Digital consoles. This decision worked in our favor as we ended up with extremely capable consoles, and because we had not yet purchased a router to replace our trusty SAS 32000 there was no harm done. When the need arises we can easily incorporate the Harris Vistamax router system.

A little ingenuity

Because we had to fit everything into existing building space and room sizes, we had to create a few solutions. One is the need for significant numbers of computers in the studios. Our main distribution frame (MDF) room is a small one built before PCs were invented and when the biggest items to accommodate were patch bays and distribution amplifiers. There simply was no room to install dozens of PCs in a centralized fashion as is the common approach today.

In each studio we had to fit four to six computers for the Mediatouch automation, Vox Pro and Pro Tools audio editing, Metro Source news, Telos call screening, weather radar and utility PCs for Web browsing. Mager designed custom computer cabinets in each room, inventing pull-out rotating mounting brackets that allow full access to all computer connections for servicing. This eliminates the need to crawl into a cabinet to reach the rear of the computer. We also routed a tap of low-velocity cool air from each room's air conditioning feed into the cabinets to keep the machines at reasonable temperatures. Otherwise, placing multiple machines into a closed cabinet will eventually cause thermal problems. This is especially important with today's hot-running CPUs that will overheat quickly if not ventilated.

Some of the other unique things that Mager created for us were custom mic boom risers that mount into Ergotron mounting bases, custom solid-surface console end bells, and contactless touch switch guest mic controls built into the solid-surface counters.



Studio G, the air studio for 101.5 Lite FM



Studio A, the air studio for Majic 102.7



Control Room D, the control room for 790 the Ticket

Don't Settle for McRadio

We also standardized on a shallow, wall-mounted, floor-to-ceiling wiring and punch block cabinet for each room. This lets older guys with bad knees easily work on the wiring in each room without resorting to crawling into a cabinet or taking Oxycontin. All of the console inputs and outputs, including control wiring, are brought out to high density



Production Studio P is used by 790 the Ticket.



Production Studio C serves Majic 102.7.

Bix blocks, and all cross connects are completed inside the cabinet, making future changes easy.

The final room, finished last December, was the Majic 102.7 air studio, which we wanted to make special for the people who patiently waited until last to get theirs. Because the station regularly has guests during the Rick Shaw morning show, we had to provide talent and guest space, as well as make the room more functional for the rest of the day. Our solution was a motorized turret for the morning show that houses the telephone and headphone controls, clock and timer. This can be lowered for the rest of the day to reclaim needed countertop space.

End-to-End Solutions From SCMS Moseley SL9003Q Studio Transmitter Link

Get your STL Solution from the Dealer That Knows Radio.



right STL choice



first STL to provide AES digital audio and Ethernet over the 950 MHz STL band

For T1 lines and license-free links, Startlnk SL9003T1 has bidirectional digital audio, Ethernet LAN extension, remote control, and telephone.

Moseley Starlink is available from the most reputable supplier in radio





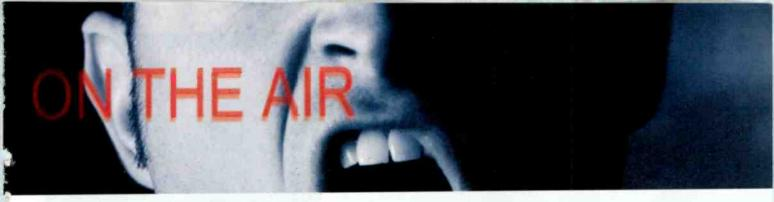
broadcast -SCMS



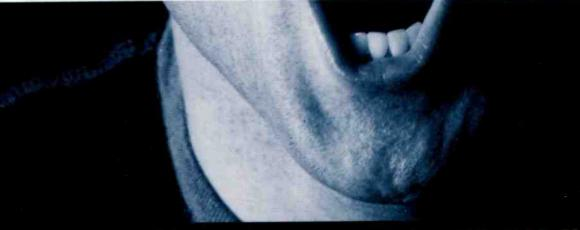
Mid-South: 1-877-391-2650 Bob Mayben Central: 1-731-695-1717 Bernie O'Brien West Coast: 1-866-673-9267 Doug Tharp Mid-West: 1-513-899-3036 Mary Schnelle South-Atlantic: 1-770-632-1295 Art White North-East: 1-315-623-7655 Jim Peck South-West: 1-877-699-9151 Tyler Callis Pro Audio: 1-877-640-8205 Ric Goldstein

Contact SCMS at any of its offices to discuss your needs HQ in Pineville, NC: 1-800-438-6040 Bob, Ernie, Matt or Mike





SANITIZED FOR YOUR PROTECTION



SOME WORDS SHOULD BE OBSCENE AND NOT HEARD



Eventide Broadcast Delays are designed to keep profanity off your air, and angry listeners, embarrassed advertisers, and the FCC off your back. We invented the obscenity celay and have a solution for stations large and small that provides up to 80 seconds of the highest quality revenue and license-protecting delay.

Our new HD compatible BD300, 24-bit delay, corres standard with AES/EBU, and provides up to 80 seconds of mamory—twice as much as other delays. There are tuly adjustable Delay and Dump functions, and a Sneeze function which "edits" audio entering the delay, allowing the nost to sneeze, cough, or make a short comment without being heard on air.

The BD600 offers two different methods of delay buildup and

reduction: Eventide's catch-up and catch-down system, and an exclusive fast-entry-and-exit feature which allows starting a broadcast with the delay already built up to a safe amount and ending it with a rapid reduction of delay.

For ⊣D, the BD600 offers MicroPrecision Delay™ mode which allows up to 10 seconds of delay to be adjusted in real time in 100 nanosecond increments. This is useful for synchronizing analog and digital signals while on-air, without audible artifacts, to maintain a seamless user experience.

Whatever your size, whatever your format, you can't expect to protect the integrity of your air and the foundation of your business without an Eventide Broadcast Delay in your rack.

Eventide

HD COMPATIBLE

Don't Settle for McRadio



Equipment List

360 System Shortcut, Instant Replay Bix blocks

Digidesign Digi-002 Pro Tools LE

E-V RE20

Harris BMX Digital

HHB CDR-850Plus

Mager Systems studio furniture and cabinets

Marantz PMD570

Neumann U87 condenser mics

OMT Imedialogger, Imediatouch

Rode Broadcaster

SAS 32000 intercom and router

Sony CDR-W88

Tascam CD-RW2000

Telos Profiler, Direct Interface Module, Delta,

Zephyr Xstream

Tieline Commander G3 POTS/IP codecs

Vox Pro v4

Wheatstone D5000

The end result of our slow but steady project is we're in good shape for the next decade and beyond with studios that are unique, functional, versatile, stylish and built like a tank. It's a facility with a strong sense of personality that we are proud of.

Blau Is director of engineering for Lincoln Financial Group's Miami stations. Photos by William P. Gaines.

innovationever gets old.



At Dielectric, you'll find the same spirit of innovation that inspired "Doc" Brown to build a better radio antenna in 1942 alive and well in our full range of broadcast solutions:

TV & FM Broadcast Systems • Tower Lighting Mobile Media • M2M Solutions

Convergence is poised to change our industry more in the next five years than the previous sixty years combined. Working together — the possibilities are boundless.



Innovative Engineering for a Digital World™

www.dielectric.com

FACITLITY FOCUS

The technology behind LFG Miami

Tascam CD-RW2000



The CD-RW2000 is the most advanced stand-alone CD recorder available. It's made for professional use with a host of desirable features. The production staff will appreciate comprehensive audio I/O, word sync input, call function for checking play cues, digital gain adjustment and digital fade in and fade out. A RAM buffer is included to ensure tight ID markers, and the SCMS code can be set via the user menu on the CD-RW2000. Digital gain adjustment allows the user to boost level adjustments without going back to the analog source, and the adjustable auto cue function lets one locate right to the start of actual audio, rather than the track ID.

www.tascam.com 323-727-7666

SAS Rubicon SL

Based on the
Rubicon, the
flagship radio
broadcast
console control
surface from SAS,
the Rubicon SL offers
a reduced feature set than
its big brother, but still includes
the same look and feel from the

same rugged components. Rubicon and SL surfaces can co-exist in the same console/router system. The SL provides full router source select, four mix puses, an unlimited number of automatic mix-minus buses, mode, pan/balance, and IFB/talkback on each input module. The surface works in a networked system with a 32KD router or stand-alone with a RIOGrande mixer/router. Frequently used controls are always right at hand, while multifunction control system provides quick access to ceeper capabilities as they are needed. The modular surface is available in frame sizes from eight to 40 modules.

www.sasaudio.com 818-840-6749

Harris BMX Digital



The BMX Digital offers broadcasters flexibility with a modular design implementing four program, four utility and two send buses, each with digital and analog outputs. Modules are hot swappable. Up to six mix-minus outputs are supported with automatic online/offline switching. To reduce cabling complexity and costs, the BMX Digital interfaces to the VistaMax audio management system, transferring 64 input and output channels over a single CAT5 cable. Networked or local sources are dialed up on each fader using an alpha-numeric display. Session fies retain the complete console setup and are stored in the BMX Digital or they can be transferred over a LAN via FTP.


www.broadcast.harris.com 800-622-0022

Tieline Commander G3

A wired and wireless IP, POTS, ISDN and X.21 network codec, the Commander G3 features two expansion slots that accept a choice of hardware and software modules. (IP audio engine now included for free with POTS allows users to connect to wired IP connections via DSL, cable and T1 for up to 25kHz

audio.) Combinations of modules provide wireless 15kHz mono or stereo over high-speed celular data networks; 15kHz mono, dual mono and stereo over POTS; mono/stereo over ISDN; GSM wireless to landline and mono/stereo audio over IP and data networks. The unit also offers simultaneous off-air communications over POTS, ISDN or GSM networks in addition to the main program channel. A digital audio matrix router in each codec configures profiles such as mono, stereo, live off-air communications with the program channel, dual mono, cue, intercom and bonded mono configurations.

www.tieline.com 888-211-6989




that line

Some insight into coaxial transmission line maintenance

By Rolin Lintag, CSTE

station's transmission line is an important, yet often neglected, part of the RF system. Most stations take it for granted until a catastrophe happens requiring a significant capital expense for its replacement. The lack of proactive preventive maintenance for transmission lines will almost always result in expensive replacements in due time. The quality and efficiency of the RF transmission can be adversely affected when the transmission line system is not at its best. This becomes more critical as stations move into digital operation, requiring better average power handling and uniform bandwidth response. Therefore, it is important to include transmiss on lines in the preventive maintenance program.

A transmission line serves as the conduit for RF power flow from the transmitter to the antenna It is supposed to deliver, without any alterations, all tne RF power from the transmitter to the antenna: However, real-world installations are not perfect. Same of the power is lost and the RF signal can be altered even before it reaches the antenna. The amount of power loss and RF signal alteration depends on a number of factors. The important factors that characterize its effectiveness in accomplishing this function are VSWR that shows the impedance mismatch along the line; frequency response that may alter the desired bandwidth of transmission; and losses due to cable attenuation and the lack of mechanical (hence electrical, 100) integrity along the line.



Watch that line

Temperature and weather

Coaxial lines—or any metal for that matter—expand when the weather is hot and contract when the weather is cold. To make matters worse, a differential in expansion occurs between the inner and the outer conductors. An adequate provision for this expansion and contraction should be implemented in a rigid coaxial cable installation to prevent undue mechanical stress on its components. This is one reason why a minimum horizontal run for a rigid coaxial line is recommended by the cable manufacturer to



Figure 1. Regular line inspection includes a check of the line hangers and mounts.

FlashMic

DIGITAL RECORDING MICROPHONE



Combining a broadcast-quality Flash recorder with a Sennheiser mic capsule, HHB's new FlashMic is perfect for interviewing, journalism and any type of voice recording.

One button press is all it takes to start recording in either linear or MPEG 2 formats. 1GB of built-in memory stores a massive 18 hours/999 tracks of recordings and it's easy and quick to transfer files for editing or onward transmission via FlashMic's built-in USB interface.



Power comes from standard AA batteries and the included FlashMic Manager software makes it easy for individual users or news organizations to configure single or multiple FlashMics for particular applications and file naming protocols.

FlashMic is all you need for broadcast-quality recording.

So just pick up a FlashMic and go.

www.flashmic.info

Distributed in the USA and Latin America by: Sennheiser Electronic Corp.

1 Enterprise Drive, Old Lyme, CT 06371 USA • Tel: 860-434-9190 • Fax: 860-434-1759 • www.hhbusa.com
1 Enterprise Drive, Old Lyme, CT 06371 USA • Tel: 860-434-9190 • Fax: 860-434-1759 • www.hhbusa.com
2 Enterprise Drive, Old Lyme, CT 06371 USA • Fax: 52-55-5639-9482
Distributed in Canada by HHB Canada: Tel: 416-867-9000 Fax: 416-867-1080



accommodate changes in vertical length due to temperature variations. Suspension hangers and connectors allow small movements on the horizontal line while keeping good electrical contact on connectors and flanges. The bullets on flanges keep these movements from causing undue mechanical stress while maintaining the required impedance. Routine maintenance involving visual inspections of the flanges, connectors and hangers needs to be done at regular intervals depending on the age of the system. Replace inner conductor components or even line sections as needed.

Cable connections must be weatherproofed when they are exposed to the weather. Use rubber tape for type N and smaller connectors if it will be exposed to the sun and rain. Moisture inside the connectors can cause corrosion and drastically



Figure 2. Matching sections can also be a source of air leaks. Ensure proper impedance match at this point at least once a year.

degrade their performance. The problem manifests itself as excessive loss of power on the line or even a burn-out for high-power applications.

Air pressurization of air dielectric cables increases the breakdown voltage between the inner conductor and the shield. This breakdown voltage is directly proportional to the power handling of the cable. This means that the better the air pressurization, the better the power handling of the cable. The air that is pumped into the coax cable should be dry. Inspect the dehydration or pressurization equipment and its ability to remove moisture as part of the preventive maintenance program.

Installation and use

Grounding the coaxial shield redirects lightning energy to the ground. Lightning during a thunderstorm can cause a breakdown of insulation between the shield and the inner conductor aside from damaging sensitive electronic equipment at the sending end of the coax line. The shield of the coax line should be grounded to the tower at least at the top, middle and bottom parts of the run.

The transmission line should be essentially flat along its length. This flatness refers to the impedance matching along the line that should be consistently 50Ω or 75Ω , depending on the system. This is determined with the use of a time domain



Figure 3. A network analyzer is useful to fully evaluate a transmission line's health.

reflectometer (TDR) where a pulse is sent through the line and the reflected pulse is monitored on a display. Impedance bumps indicate a mismatch. The location of the mismatch can be computed, and a physical inspection can often locate the problem. When reviewing a TDR read-out, there will be small bumps from flange connections, tuning sections and



41

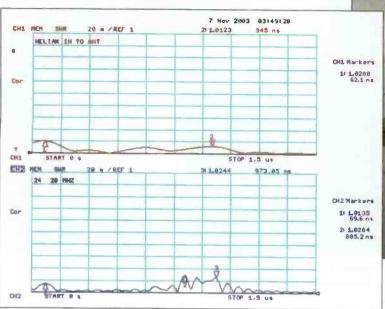


Figure 4. A network analyzer display showing a good VSWR plot.

elbows. A better way to measure the line is with a network analyzer (Figure 3) because we can do other electrical testing and tuning to flatten the line. A plot, as shown in Figure 4, can yield valuable information as to the changes in the impedance along the



Figure 5. Opening this elbow revealed an obvious problem.

coax run. VSWR changes at specific points need to be determined annually to identify abnormal deterioration of connections and other components of the transmission from the output of the transmitter's PA, through the filter and patch panel and then to the antenna. Fine matchers after the elbow, as shown in Figure 2, may need to be adjusted to compensate for aging of the system.



Keep coax healthy with this checklist

During a tower inspection or maintenance

- 1) Check for dents or bending on rigid line sections. Replace deformed sections.
- 2) Inspect all flange connections for warping and tightness. Tighten bolts and use lock-washers with all nuts. Use high-strength stainless steel bolts and nuts only.
- 3) Inspect that all line hangers are properly installed and free from corrosion.
- 4) Check that gas barriers and tuning slugs are not leaky.
- 5) Inspect that grounding kits are present and properly instal ed. Replace defective or install additional grounding kits as needed. Improve weatherproofing as applicable.
- 6) Check for signs of corrosion on all line support hardware. Replace or clean and cold galvanize as needed.

On a regular basis

- 7) Check that the dehydrator is working properly. Replace desiccant that indicates excessive moisture.
- 8) Check the air pressure on the coaxial cable. There should be enough air pressure at all times especially during humid weather. Fix leaks for good.

At least once a year

- 9) Conduct a transmission sweep from the PA output of the transmitter to the antenna. Tune coaxial fine matchers and sections as needed. You may need a tower crew (at least two) to do the handson work along the tower.
- 10) Open sections with excessive impedance bumps for internal physical inspections. Replace bullets and any suspicious inner hardware as needed and clean thoroughly before re-assembly.

 11) It is not a bad idea to check the coupling value of the coaxial directional coupler, if the system has one, for accurate RF power measurements for analog transmitters. This ensures that power measurements are calibrated

at least once a year.

Frequency response sweeps

Test the coaxial line for frequency response sweeps at least once a year. The test needs to include the filter and patch panel, and the signatures should be compared from previous years. This is more important now with digital due to the wider actual bandwidth being used. Compare signature plots to determine problems that are brewing and therefore be able to rectify the situation prior to any signal field tests.

Lintag is an RF engineer for Victory TV Network in Little Rock, AR.

The Word is Out - iMedia Touch is the fastest growing Automation System...



Broadcast Automation Software

With three new installations a week, iMediaTouch keeps beating out the competition. Why are we so hot?

"We looked at many different systems and kept getting drawn back to OMT's iMediaTouch! I speke with programmers and engineers that use iMediaTouch and those that use other systems...NO iMediaTouch user could come up with a system downfall. That's a powerful statement!"

Chris Maestle - PD Verstandig Broadcasting

- >> HD-2 Multicasting
- >>> RDS & Pad Interface
- >> Instant website integration
- >> Non-Stop Broadcasting
- >> Group Wide-Area solutions
- >> New On-Air Interface

Call our Toll Free Sales Desk Today 888-665-0501







udio engineering inherently begs two simple, yet necessary questions: How do we get audio from here to there? And will it sound good? Telephone hybrids, POTS codecs, RPU transmitters and ISDN have been staple routes for getting audio in and out of the studio. Some studios even have the luxury of having hard copper lines installed. With the right amount of impedance matching and luck, a clean audio feed is attainable. But when the copper gets old and the signal becomes marginal, it's time to look elsewhere for cost-effective remote audio retrieval.

Such is the case at Victory 88.3 FM, the 50kW flagship station of the Flames

Sports Network, which broadcasts Liberty University football and men's basketball games. Both athletic arenas are built on the same campus as the station, and engineers in the mid-1980s made game time audio available using copper telephone lines that were already in place. By cross-connecting around the campus Lucent switch, one-mile balanced audio feeds were established.

Performance at a glance

Controlled via Web browser or IR remote control

Encodes and decodes MP3

IP or RS-232 control

Connects via any IP link

Unbalanced RCA and S/PDIF I/O

This worked well until 2005, when the aging lines became too noisy to satisfy a critical listening ear. No amount of impedance matching seemed to work. The copper was simply too old (and wet). When the university IT technicians told me that our IP network was reliable for audio transfer, the audio over IP idea began to stir in my head.

Inside the box

Barix manufactures TCP/IP-based network amplified audio products that can be used within local area networks and over the Internet. I chose the Barix Instreamer and Exstreamer Gold to connect the Victory FM studios to the broadcast booth at Williams Stadium for football broadcasts. The Instreamer can be thought of as the transmitter and the Extreamer a receiver. Put simply, when connected to a network (standard RJ-45 network connection) the local network dynamic-host-configuration-protocol (DHCP) server allocates an IP

address to each unit. When a DHCP server is not available, Barix uses the IPzator function to search the network for an available IP address. A supplied ear bud allows the user to listen for a friendly voice to recite the address on power-up. This feature is known as Sonic IP, and it helps to have pen and paper in hand to write down the announced address.

Once the IP addresses are established, while within the same network, type the address in a browser (for example, http://10.40.51.32). A comprehensive online interface allows for control of each unit. The only physical control on the Instreamer and Exstreamer is a reset button. Otherwise, you have full real-time control via the LAN.

The audio inputs and outputs connect via stereo RCA or coaxial S/PDIF, which qualifies the Instreamer and Exstreamer as a prosumer solution to IP-based audio transfer. However, general managers and engineers agree that clean, affordable audio transfer is a must for radio as well. The audio stream is MPEG Layer III, and the sample rate and compression is configurable. The bandwidth requirements, depending on the configuration and selected audio quality, are between about 40kb/s and 107kb/s. When the Instreamer and Exstreamer connect to each other, there is noticeable (but normally negligible) delay depending on buffer settings. Of course, traffic and stability can affect the performance of any device connected to a network.

The Instreamer comes with a stereo ear bud, which allows for monitoring the input level of the audio and announced IP address. The Exstreamer also has an ear bud that plugs into the analog RCA output for hearing the announced IP address. When the Exstreamer is permanently installed, an infrared remote control allows for easy volume and playlist adjustments (the Exstreamer can also interface with a PC or audio server to



FIELD REPORT

stream playlists). Changes to network settings, audio and streaming adjustments on both units are made through the online interface.

I have not experimented thus far with inter-network connections, but the university IT people tell me that through cooperation with other IT networks, firewall and IP address assignments it can be set up to allow for long distance remotes. In our case, when the Liberty University football team is on the road, we can take the Instreamer to other campuses.

Setup options

The Exstreamer offers flexible options that allow for setups based on personal preference or network configuration. Using the Zserver feature, the Exstreamer will play music from playlists on any PC on the network or a Web server. The unit can be set up as a stream "puller" or stream "receiver." Also, in situations where a network connection is not available for configuring the unit, a supplied serial cable allows for RS-232 connection through a PC port.

The Instreamer shares its configuration flexibilities with the Exstreamer. The Instreamer can serve as a shoutcast/icecast source. Also, audio players

such as Winamp or Windows Media Player will play audio originating from the Instreamer. This is a great technique for monitoring the unit, or for listening to remote playlists.

While the Barix design concept accommodates consumer-based installations, the Instreamer and Exstreamer are well suited for radio stations that need to move audio in real-time. If the program material can

withstand data compression, the MP3 stream provided by Barix is more than sufficient. Using a critical ear, I have not heard digital artifacts or jitter that degrades program material.

Barix Technology

PHONE 866-815-0866

WEB www.barix.com

E-MAIL info@barix.com

Wygal is the programmer, engineer and Web designer for WRVL in Lynchburg, VA.

Editor's note: Field Reports are an exclusive Radio magazine feature for radio broadcasters. Each report is prepared by well-qualified staff at a radio station, production facility or consulting company. These reports are performed by the industry, for the industry. Manu-

These reports are performed by the industry, for the industry. Manufacturer support is limited to providing loan equipment and to ailding the author if requested.

It is the responsibility of Radio magazine to publish the results of any device tested, positive or negative. No report should be considered an endorsement or disapproval by Radio magazine.





Audio Design Associates HD-Pro

by Don Danko CBRF CBNT

adio stations finally have an HD Radio monitor that can be mounted in a rack to interface with the professional equipment within a radio station. The HD-Pro tuner was my introduction to Audio Design Associates, and I am impressed with how the unit is designed and built. This receiver is loaded with options that make it helpful in the complete implementation and integration of HD Radio broadcasting at any station.

Cosmetically, the unit features a black, brushed aluminum look and enough LEDs to impress anyone. Realistically, the LEDs provide the status of the unit and the signal at a glance instead of paging through a menu structure. The front

of the unit is well labeled. Another immediately noticeable feature is that the unit has dual HD Radio tuners built in. These tuners can also receive RBDS text along with AM and FM hybrid digital/analog signals, digital-only signals, analog-only signals and, as an added bonus, analog weather band broadcasts.

The headphone output can be switched between the two tuners with a push of a button, and the headphone amplifier has enough volume to overpower room noise or any other outside noise two stations' audio levels. Although they are relative and do not provide a percent of modulation, they provide helpful information.

To the left of the unit is the main interface, which allows the user to change channels, read a station's RBDS text or HD Radio PAD and the station's frequency and call letters. In addition to tuning one channel at a time or using the seek function to scan for broadcasts, the user interface also provides an easy way to directly tune a frequency. It was necessary to add a switch to allow for the display/control to be used for both tuners. The two buttons are clearly labeled which, along with an indicator LED for each, eliminate any confusion as to which tuner the display/controls actively affect.

Anyone who has set up HD Radio processing will tell you that syncing the analog audio and digital audio is a necessity. Complicating this matter is that broadcasters have few options to listen to the analog signal and the digital signal simultaneously. One of the most useful features of this unit is the split-mode feature. In this mode, the audio output provides the analog signal in the right channel and the digital in the left channel. This feature, along with an oscilloscope, will provide an easy method of fine tuning the delay.

Another useful feature is a toggle mode button to force the receiver to digital, analog and analog mono modes. The manual points out that the analog mono mode is useful for weak signals that float in and out of stereo mode. The unit also features a switchable high-frequency roll-off filter for AM and FM and a voice band-pass filter for the weather band.

The back panel

The real estate on the rear panel of the receiver is used for interfacing options. The tuner outputs include AES/EBU balanced digital and TOS-Link optical digital outputs. In addition, there are balanced XLR and unbalanced RCA outputs. Both tuners feature F-connectors that can be

Performance at a glance

Receives AM, FM and weather bands

Provides split mode, alarm contacts, dual tuners, LED indicators

Dual receiver design with dual audio outputs

Balanced and unbalanced analog outputs

AES3 and optical digital outputs

Front-panel headphone output RBDS and HD Radio PAD readout to allow for more controlled monitoring. The RF meters have one LED to indicate that an HD Radio signal is available, another to indicate that an analog pilot is present and a 10-segment RF level meter. The RF level is also available as a number from one to 10 on the display with a few keystrokes. I tested the receiver with an external antenna as well as a paper clip antenna to help determine the limits of the tuner. The non-technical paper clip antenna proved that the sensitivity of the tuner was sufficient to pull in weaker signals with full quieting.

Full metering

Audio meters for the left and right channels of both tuners sit between the two-tuner RF meters. They are easy to read, fast-acting 20-segment LED meters and are labeled from -40dB to +3dB. Having them side-by-side allows you to compare

FIELD REPORT

helpful if the two stations being monitored are in different directions.

Another bonus feature is the alarm capabilities built into the unit. Each tuner has an alarm relay that can be set to trip for low RF level, low left or right audio level or loss of the HD Radio signal. A set of DIP switches customize which one, two or three of the above conditions will trigger the alarm relay. The unit also provides an alarm adjustment to set the time interval between zero and 30 seconds and has a power up timer to

deactivate alarms for a programmable time period. Both help eliminate false triggering. The RF level trip set (low level threshold) is set using an adjustment pot for each tuner and the corresponding LED. The user has a choice of a normally open or normally closed contact to signal external indicators or remote control equipment. Computer

integration and control is also included via an RS-232 or Ethernet port.

The HD-Protuner can be configured and operated with a crossover cable and a PC. Changing channels, broadcasting band, audio modes, engaging the filter and reading the RBDS is accomplished

using the included software. The manual discusses the uses, features and set-up of the equipment but

doesn't delve into operational issues, which would be useful.

Overall, I found the HD-Pro tuner to be intuitive, and well designed and built.

Danko is VP of engineering and operations, Cincinnati Public Radio.

Audio Design Associates

PHONE 800-HD-AUDIO

WEB www.ada-usa.com

E-MAIL literature@ada-usa.com




The rear panel of the HD-Pro

Editor's note: Field Reports are an exclusive Radio magazine feature for radio broadcasters. Each report is prepared by well-qualified staff at a radio station, production facilify or consulting company.

These reports are performed by the industry, for the industry. Manufacturer support is limited to providing loan equipment and to aiding the author if requested.

it is the responsibility of *Radio* magazine to publish the results of any device tested, positive or negative. No report should be considered an endorsement or disapproval by *Radio* magazine.





by Kari Taylor, senior associate editor



Tower duplicator Microboards Technology

Blu-Ray Tower: The tower is available with five or 10 recorders. Its onboard high-capacity hard drive supports image storage, and the system will duplicate Blu-Ray discs and DVD-recordable discs. Systems come with a one-year warranty and unlimited phone support.

612-470-1848
www.microboards.com; sales@microboards.com

Drop-in modules, studio accessory panels Axia Audio

Accessories for Element: New accessories for the Element console include interface modules for Telos broadcast telephone systems, a Production Module and Motor-Fader modules that work with the Element's Show Profiles feature to recall preset audio levels. Six Studio Control panels interface with the Element to provide on-air hosts, guests and producers remote control of headphone selection and mic channels. Six accessory panels for the Element are available: the Mic Control/Headphone Selector Panel is equipped with an LED alphanumeric readout; the four-button programmable Smart Switch and five-button Film Cap accessory panels provide access to customized software functions; and the Producer's Mic Control Panel is for use at a dedicated producer's position.

216-241-7225; www.axiaaudio.com inquiry@axiaaudio.com



Dual-capsule mic Marshall Electronics

MXL V67I: Incorporating dual 1" gold sputtered capsules, a red LED on both sides of the mic indicates which side is currently active. The solid-state electronics can operate on phantom power. On the instrument's back is a 6dB attenuation switch that enables the microphone to better handle high sound pressure levels, along with a low frequency roll-off switch to compensate for proximity effect or to eliminate wind noise during outdoor recording.

> 800-800-6608 www.mxlmics.com sales@mxlmics.com

Programming for HD Radio multicasts OMT Technologies

HD Now: This service provides HD Radio multicast broadcasters with a way to cantrol programming and content. With one workstation, stations can create multicast programs by accessing



a music library with more than 150,000 music titles or 100 programmed channels in various music formats. Multiple HD Radio channels can be managed remotely from a central location to include customizable music, liner and commercial content that is relevant to each market.

888-665-0501; www.omt.net; omt@omt.net

EAS, wire service capture

Wireready Alert Ready:

This electronic newsroom, EAS alert and wire service capture software allows the user to capture all these events in a personal e-mail ac-



count. It stores the needed documentation if the EAS printer fails, and it can also be used to save paper and archive EAS messages. The system runs in the background of any Windows 2000/XP computer. The software generates a warning if planned tests do not occur. One computer can be used to capture and e-mail messages from multiple receivers. Users can automatically publish EAS messages to a website with the Web Ready add-on.

800-833-4459; www.wireready.com sales@wireready.com

Automation software Prophet Systems Innovations

Nexgen 2006: One enhancement to this software is that it offers an easier way to produce podcasting content. Users can butn podcasts straight to an audio or data CD using the Podcast Wizard and Podcast XLR8R. Users can also preschedule podcasts to be automatically created and transmitted. Automatically back up station content as well as restore Voice Tracs and logs. Titles now include station, date, hour and position within the hour. If stations have to do re-takes on Voice Tracs, the software lets users undo and redo them, making it easier to create multiple takes.

877-774-1010; www.prophetsys.com; sales@prophetsys.com

OUALITY BES TUBES

ZONUM'S VALUES

Customers

We listen to our customers and improve our products and services to meet their present and future needs.

Accountability

We expect superior performance and are accountable for our actions and results. We have set clear goals and expectations, seek frequent feedback.

Citizenship

We hold ourselves to the highest standards of ethical conduct and environmental responsibility.

4,000 Hour Unconditional Warranty!



7085 Eddy Road, Building B W Arbuckle, CA 95912 Phone: (530) 476-2400 • Fax: (530) 476-3210 zonumindustries@yahoo.com

www.ZonumIndustries.com
Se habla Espanol

Mixing console

Yamaha

M7CL: Available in 32- or 48-channel formats, the console features a small footprint and a lightweight self-contained design useful for fixed and mobile

designus

applications. The Centralogic interface combines a touch-panel control surface with Yamaha's Selected Channel structure that guides the user through a logical navigation system.

The console features four stereo inputs and three mini-YGDAI expansion card slots, 16 mix buses, eight matrix buses, an L-C-R bus, eight DCAs and 16 omni outputs. The built-in power supply is backed by optional single or double failsafe external PW800W PSUs. Full-length 100mm motor faders are provided for all input channels. As many as eight signal processors can be used simultaneously, and all of these onboard modules are capable of operation as graphic EQs.

714-522-9000 www.yamaha.com/proaudio

Buy-it-now service Pop 2 Life

P1 SMS: Using short message service (SMS) codes, a station listener can obtain song and artist information. The service tracks the music being played on a station and then sends a reply to the user. The message reply provides listeners with a way to buy a ring tone and receive artist alerts. A station can access a Web interface to customize SMS codes for additional events, such as contests and polls. The inter-



face also features several reporting sections that can be used for research, revenue tracking and DJ interaction.

866-767-2533; www.plsms.com littmedia@pop2life.com

Amplifier, exciter Energy-Onix

SST-1000C: This system includes SST-30FS, a 30W exciter, a broadband SSA-1000C, a 1kW amplifier, an ac line surge protector and a polyphasor lightning protector. The SST-30FS includes a built-in stereo generator. All chassis are 19" rackmountable and occupy 191/4" of rack space. The ac line surge protector features additional ac outlets that can provide line surge protection for processor and STL receiver.

888-324-6649; www.energy-onix.com energy-onix@energy-onix.com



SPECIALISTS IN RF TEST EQUIPMENT & COMPONENTS



COAXIAL DYNAMICS has been a leading manufacturer of precision equipment for the measurement and termination of RF power for over 35 years. Our equipment is used by engineers and technicians in a wide variety of applications throughout the world.

Check out our website for more information! www.coaxial.com

6800 Lake Abram Drive Middleburg Heights, OH 44130 440-243-1100 • 800-COAXIAL Fax: 440-243-1101



-- UPGRADES and UPDATES --


Millcreek Broadcasting needed to develop a new antenna site in Utah's Bountifui State Park, so the broaccaster called Jampro Antenna/RF Systems to design a low-profile tower that could deliver eight strong FM frequencies and allow for future expansion. (www.jampro.com) Backbone Networks has released version 4.1 of Backbone Racio Pro, its turnke. Internet radio station software suite. [www. backbone.com) ._ Broadcast Electronics reports that orders for its Messagecasting products from The Radio Experience have tripled in the first six months of 2006 compared to the same time period in 2005. (www bccas:.com) ... Audio-Technica has released the next generation of its Artist Series in crophones, which includes hand-held and instrument mics in a variety of co ar patterns. (www.aud otechnica.com) .. Las Vegas Pro Audic is now shipping the portable Soundfield ST350 m crophone system. The ST350 is comprised of a lightweight multi-capsule microphone and compact mic-pre/control unit that generates surround and stereo simultaneously at balanced line levels. (www.soundfield.com)

NEW PRODUCTS

USB audio interface

Digigram

UAX220-Mic: This equipment provides professional mic preamps, 2/2 balanced analog I/Os, no



703-875-9100; www.digigram.com; input@digigram.com

Silence sensor

Digital Juke Box

Silent Treatment: This silence sensor software program runs on any PC to monitor an audio channel from a radio station or Internet stream. The end user can set the listening device, threshold, delay before notification, e-mail addresses to alert, send text messages to several cell phones and even trigger a program to run.

740-282-SOFT; www.digitaljukebox.com; sales@digitaljukebox.com

GALLERY

Remote Broadcast Solutions!!!



MICTEL - MIC/Line to Telephone Interface

- Dutputs & Inputs for telephone handset, cellular phone or balanced line level at up to +10di5m.
- Operates up to 364 hours on two 9V alkaline batteries.
- High quality user-switchable, internal limiter prevents clipping.
- External power ir put with silent, auto-switching battery backup.
- Individual gain controls for send receive and headphones levels.

CircuitWerkes Inc. 352-335-6555 2805 NW 6th Street Gainesville Aprida 32609 JSA





TelTap - Pocket-Sized Manual Telephone Coupler

- Can be used as a phone tap or a passive manual telephone coupler.
- Send or receive telephone audio.
- Mute Switch disconects all audio to or from the phone line, but leaves the TelTap connected.
- Compact size & low cost makes the TelTap a great remote kit addition for main or backup capabilities.

Get info on these & other great remote products at www.circuitwerkes.com

Independent Talkback

A Headphone System with Selectable Talkback for Each User



FlexPhones Master

The FlexPhones Master is a professional Broadcast/Studio six channel distributed headphone system with independent talkback capabilities. Each of the six channels provides stereo program monitoring and selective talkback with interconnection via CATS cable to multiple Active Headphone Remotes (AHR-1) and/or Monitor Selector Interface (MSI). Multiple masters may be cascaded to form larger systems.

The FlexPhones Master is equipped with inputs for stereo program and talkback audio. Rear panel program and talkback trimmers are provided to pre-set maximum input levels. The microphone/line level talkback input is available via a rear panel plug-in euroblock connector, while the front panel XLR connector facilitates the use of a user-provided gooseneck microphone or headset. The front panel is equipped with a level control for local headphones with both 1/4" and 1/8" stereo headphone jacks. The six front panel talkback switches allow the user to independently communicate with each AHR-1 listener and can be configured to insert talkback audio into only the left or both ears and dim either or both program channels. Any combination of switches may be pressed, while the "All-Call" interrupts all listeners. The Talkback function can be remotely controlled. Six R.45 jacks are provided to distribute audio and power via CAT5 cable to the AHR-1's, which conform to the Studio Hub format. Low-Z balanced audio distribution is used to preclude audio degradation with long cable runs.

AHR-1 Active Headphone Remote

The Active Headphone Remote (AHR-1) contains a stereo amplifier designed to work with any combination of high-efficiency headphones with impedances between 24 and 600 ohms. The AHR-1 is equipped with 1/8" and 1/4" headphone jacks, level control, user-configured utility momentary pushbutton and LED indicator. Two rear panel RJ45 jacks are provided for connection via CAT5 cable to the FlexPhones Master. The AHR-1 may be desktop mounted, under counter or with the optional HR-1/MP or HR-1/MP-XLR mounting plates, which may be turret or counter-top mounted.



Manufactured with Pride in the USA


t o o l s

support@broadcasttools.com www.broadcasttools.com

INNOVATIVE PROBLEM SOLVING TOOLS FOR BROADCAST




www.beradio.com



The NEWEST Semiconductors | Passives | interconnects | Power | Electromechanical | Test, Tools & Supplies







Reach Farther, Sound BetterSM

LBA Technology is your proven, worldwide supplier of HD radio ready AM antenna systems. Our array of RF products includes directional antenna systems, diplexers and triplexers, ATU's, and components for every power level. LBA systems are designed and custom fabricated to your distinct requirements.

We put our 40 years of AM RF experience into helping you reach farther and sound better! See w hat we can do for you at www.LBAgroup.com or call us at 252-757-0279.

252.757.0279 • www.LBAgroup.com • 3400 Tupper Drive • Greenville, NC 27835



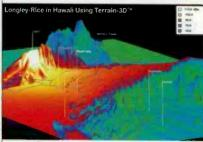
To advertise in Radio Magazine, contact:

Steven Bell

913.967.7221 • sbell@prismb2b.com

Joyce Nolan
610.701.9993 • jnolan@prismb2b.com

Broadcast Engineering Propagation Software



Professional software packages for FCC applications and predicting coverage.


- Create stunning "real-world" coverage maps and interference studies using Longley-Rice, TIREM, ITU-R P.1546-1 PTP, FCC and others with Probe 3™
- Search FM channels under spacings and contour protection using FMCommander™
- Prepare AM skywave and groundwave allocations studies and map FCC contour coverage using AM-Pro™
- Plot STL paths and coverage over 3D terrain with Terrain-3D™



engineering consulting

www.v-soft.com

800 743-3684



Taylor Eimac **Amperex** MA/Com

Immediate Shipment from Stock

Motorola Toshiba Thompson Mitsubishi


Se Habla Español

We Export

760-744-0700 • 800-737-2787 Fax: 760-744-1943

www.rfparts.com





Transcom Corporation Am & FM Transmitters

Fine Used AM & FM Transmitters Authorized Representatives for all major equipment manufacturers

	USED FI	VI TRANSMITTERS
1.5 KW	1983	BE FM 1.5A
2.5 KW	1984	Continental 814R-1
3.5 KW	1986	Harris HT 3.5
6 KW	1995	Henry 6000D
7+ KW	2005	Harris Z16 HD
10 KW	1988	BE FM10A
10 KW	2001	Henry 10,000D-95
20 KW	1990	BE FM20B
20 KW	1985	Harris FM20K
25 KW	1980	CSI-T-25-FA (Amp Only)
30 KW	1986	BE FM30A
50 KW	1982	Harris Combiner w/auto
		exciter- transmitter
		switcher

USED AM TRANSMITTERS

1 KW	1982	Continental 814R1
1 KW	1983	Harris MW1A Solid State
5 KW	1996	Continental 315D Solid State
5 KW	1974	Continental 315F
5 KW	1982	Harris MW5A
5 KW	1987	Harris MW5B
10 KW	1985	Continental 316F
10 KW	1982	Harris MW10A
50 KW	1985	Continental 317 C2

EXCITERS 'New' 20 and 30 W synthesized exciters

Used Continental 802A

Special Discount Pricing On: VHF and UHF TV Antennas (10w

USED TV TRANSMITTERS 1 KW UHF Axcerra 832A, CH 28

5 kW UHF Harris Diamond CD Solld 55 KW UHF GE TT598, CH 25

55kW UHF RCA TTU-55

USED MISC, EQUIPMENT

Bird RF Thruline Wattmeter, 50S Denon 720R cassette, NEW Patch Panel, 3 port, 1-5/8" Potomac Phase Monitor 1901 Digital Sola Voltage Reg. 60hz 1 KVA

s-phase

Please go to our web site for updated listings - www.fmamtv.com Retuning and Testing Available CALL US FOR A QUOTE!

2655 Philmont Ave. Suite 200, Huntingdon Valley, PA 19006 00-441-8454 215-938-7304 Fax: 215-938-7361 800-441-8454



Since 1979 Mager Systems, Inc. has been custom designing and fabricating award winning furniture for the broadcast industry nationwide. We are still the innovators and leaders in solid surface tops and applications which comes with a 10-year warranty. Our complete one-stopshop includes installation, turnkey prewiring,

switches and components, conference rooms, reception desks, and office furniture. Our blending of art form with cutting edge techniques, and a clear understanding of each client's application allows us to produce your showplace tailored to your budget.



CLASSIFIEDS

FOR SALE



Full product line for sound control and noise elimination.

Web: http://www.acousticsfirst.com

RangeMaster Transmitters

LPAM AM band radio station

919-367-0607 License free with 1-2 mile range! Great Sound! www.am1000rangemaster.com

CHAPTER

Who you know can make all the difference...



Get connected to an SBE Chapter

www.sbe.org • (317) 846-9000

For ad specifications and requirements, visit

WWW.PRISMB2BADS.COM

CAREER

TURN BACK THE CLOCK TO FIVE MINUTES BEFORE CONSOLIDATION

It's hard to believe, but there IS a place that still believes in local radio which serves the needs of Main Street instead of Wall Street. It's a place where radio can still be done in a non-corporate, creative environment. It's a place where the owner does not believe in the three "U B's" (Unrealistic Budgets, Uninspiring Bosses and Unbelievable Beatdowns). It's a place where the owner still believes that magic, passion and possibilities are the cornerstone of the Radio business today, AND tomorrow. It's in Chicago, at Newsweb Radio Company.

My name is Mike McCarthy, and I manage the engineering at these 9 stations in the Chicago area. Somehow, I know there is an engineer somewhere who still feels the same way that I do. I am looking for that person to join me. If you live and breathe engineering, love to get your hands dirty as much as you hate to do paperwork, still believe that engineering is in the field as opposed to behind a desk and you want to do it in a non-corporate environment, we should talk. I don't care about your current market size, shape or where you are at now. I do care that you are an experienced in AM/FM RF as well as having experience with computer networking and automation systems. I don't care about your experience ... I care about your expertise. If these things are important to you, email your resume and salary history to me at mmccarthy@9chicago.com. We are an equal opportunity employer.

CHIEF ENGINEER

Utah Public Radio in Logan has an immediate opening for a Chief Engineer. Will be responsible for technical operation of two FM stations and 27 translators. Applicants should apply at jobs.usu.edu.



THE RADIO TECHNOLOGY LEADER www.beradio.com • radio@prismb2b.com

Editor - Chriss Scherer, CPBE CBNT, cscherer@prismb2b.com Technical Editor, RF - John Battison, P.E., batcom@bright.net Senior Associate Editor - Kari Taylor, ktaylor@prismb2b.com Senior Art Director - Michael J. Knust, mknust@prismb2b.com Art Director - Robin Metheny, metheny@prismb2b.com

Technical Consultants - Harry C. Martin, Legal Kevin McNamara, CNE, Computers and Networks Mark Krieger, CBT, IBOC, Contract Engineering Russ Berger, Broadcast Acoustics Donald L. Markley, P.E., Transmission Facilities

Senior Vice President - Peter L. May, pmay@prismb2b.com Group Publisher – Jonathan Chalon, ichalon@prismb2b.com Marketing Director – Kirby Asplund@prismb2b.com Vice President of Production - Lisa Parks, Iparks@prismb2b.com Senior Director of Production - Curt Pordes, cpordes@prismb2b.com Group Production Mgr. - Julie Gilpin, jgilpin@prismb2b.com Production Coordinator - Nick Stroup, nstroup@prismb2b.com Classified Ad Coordinator - Sarah Goulding, sgoulding@prismb2b.com VP Audience Marketing – Jerry Okabe, jokabe@prismb2b.com Audience Marketing Dir. – Borbara Kummer, bkummer@prismb2b.com Audience Marketing Mgr. - Sonja Rader, srader@prismb2b.com

MEMBER ORGANIZATIONS

Sustaining Member of:

- Acoustical Society of America
- Audio Engineering Society

Society of Broadcast Engineers

missouri association of publi

Member: American Business Media, The Missouri Association of Publishers

Prism Business Media, Inc.

A Prism Business Media Publication

BUSINESS MEDIA

President/CEO - John French, jfrench@prismb2b.com COO/CFO - Andrea Persily, apersily@prismb2b.com

SUBSCRIPTIONS: Free and controlled circulation to qualified subscribers. Non-qualified SUBSCRIPTIONS: Free and controlled circulation to qualitied subscribers. Non-qualitied persons may subscribe at the following rates (prices subject to change): USA and Canada, 1 year, \$50.00, 2 years, \$95.00, 3 years, \$140.00. Outside the USA and Canada, 1 year, \$65.00, 2 years, \$125.00, 3 years, \$185.00 surface mail {1 year, \$105.00, 2 years, \$205.00, 3 years, \$305.00 airmail delivery). For subscriber services or to order single copies, write to Radio magazine, 2104 Harvell Circle, Bellevue, NE 68005 USA; call 866-505-7173 or 402-505-7173; or visit beradio.com.

POSTMASTER: Send address changes to Radio, P.O. Box 2100, Skokie, IL 60076-

ARCHIVES & MICROFORM: This magazine is available for research and retrieval of selected archived articles from leading electronic databases and online search services, including Factiva, Lexis Nexis, and Proquest. For microform availability, contact National Archive Publishing Company at 800-521-0600 or 734-761-4700, or search the Serials in Microform listings at napubco.com.

REPRINTS: Contact FosteReprints to purchase quality custom reprints or e-prints of articles appearing in this publication at 866-436-8366 (219-879-8366 outside the U.S. and Canada). Instant reprints and permissions may be purchased directly from our website; look for the RSiCopyright tag appended to the end of each article.

PHOTOCOPIES: Authorization to photocopy articles for internal corporate, personal, or instructional use may be obtained from the Copyright Clearance Center (CCC) at 978-750-8400. Obtain further information at copyright.com.

PRIVACY POLICY: Your privacy is a priority to us. For a detailed policy statement about privacy and information dissemination practices related to Prism Business Media products, please visit our website at prismb2b.com

EDITORIAL, BUSINESS and CORPORATE OFFICE: Prism Business Medio, 9800 Metcalf, Overland Park, KS, 66212; 913-341-1300; beradio.com, prismb2b.com.

List Rental Services Marie Briganti

Editorial Reprints

Walter Karl Phone: (845) 732-7054 Fax: (845) 620-1885

marie.briganti@walterkarl.infousa.com

FosteReprints Phone: (866) 436-8366 (219) 879-8366

Sales Offices

National Sales Manager Steven Bell

Phone: 913-967-7221; Fax: 913-514-6848 E-mail: sbell@prismb2b.com

Europe/UK Richard Woolley

Phone: +44 1295 278 407 Fax: +44 1295 278 408 E-mail: richardwoolley@btclick.com

Classified Advertising Joyce Nolan

Phone: 610-701-9993; Fax: 610-701-0580 E-mail: jnolan@prismb2b.com

Online Sales & Marketing Angie Gates

Phone: 913-967-7516; Fax: 913-514-7516 E-mail: agates@prismb2b.com

Contributor Profile

Meet the professionals who write for Radio magazine. This month: Facility Showcase, page 32



Gary Blau Director of Engineering Lincoln Financial Group - Miami

For the past seven years Blau has been director of engineering for Lincoln Financial Media's Miami

radio division. Starting in college radio at WUVT Virginia Tech, for more than 30 years he's worked as a CE, market DOE and VP engineering in markets including Phoenix, Washington, New York and Los Angeles for broadcasters including Jefferson-Pilot, AMFM, Chancellor Media, Colfax Communications, Compass Media, Walt Disney, US Radio, NBC and RKO. He's also active in new media, and is co-founder and CTO of webcaster BoomerRadio.com. As W3AM he also loves big-iron ham radio.



Written by radio professionals Written for radio professionals

Radio, Volume 12, Number 8, ISSN 1542-0620 is published monthly and mailed free to qualified recipients by Prism Business Media, 9800 Metadf, Overland Park, KS 66212-2216 (www.prismB2b.com). Periodicals postage paid at Shawnee Mission, KS, and additional mailing offices. Canadion Post Publications Mail Agreement No. 40597023. Canada return address: DHL Global Mail, 7496 Barh Road, Unit 2, Mississauga, ON 174 112. Additional resources, including subscription request forms and an editorial calendar are available online at beradio.com. To order single copies call 866-505-7173 or 402-505-7173.

POSTMASTER: Send address changes to Radio, P.O. Box 2100, Skokie, IL 60076-7800 USA.

ADVERTISER INDEX

	Page Number	Advertiser Hotline	Advertiser Website
Acoustics First	30,56	888-765-2900	www.acousticsfirst.com
AEQ	5	954-581-7999	www.aeqbroadcast.com
Airshift	28	+358-50-365-057	77www.airshift.tv
Armstrong Transmitters	30	315-673-1269	www.armstrongtx.com
AudioScience	47	302-324-5333	www.audioscience.com
Belden	12	800-BELDEN-4	www.belden.com
Broadcast Electronics	18	217-224-9600	www.bdcast.com
Broadcast Tools	52	360-854-9559	www.broadcasttools.com
Burli Software	11	604-684-3140	www.burli.com
Circuitwerkes	51	352-335-6555	www.circuitwerkes.com
Coaxial Dynamics	50	440-243-1 100	www.coaxial.com
Comrex	9	978-784-1717	www.comrex.com
Crouse-Kimzey	53	800-433-2105	www.proaudio.com
Dielectric	36	866-DIELECTRIC	www.dielectric.com
dMarc Broadcasting	1	888-438-7268	www.dmarc.net
ERI-Electronics Research	.s8, 47,56	812-925-6000	www.ERlinc.com
Eventide	35	201-641-1200	www.eventide.com
Harris	3,37,\$3	800-622-0022	www.broadcast.harris.com
Klotz Digital Audio System	ns 7	678-966-9900	www.klotzdigital.com
LBA Technology	54	800-522-4464	www.Lbagroup.com
Logitek	17	800-231-5870	www.logitekaudio.com
Mager Systems	55	623-780-0045	www.magersystems.com
Mediatouch	43	888-665-0501	www.omt.net
Moseley Associates	S5	805-968-9621	www.moseleysb.com
Mouser Electronics	53	800-346-6873	www.mouser.com
NAB	29	202-429-5336	www.nab.org
Omnirax	55	415-332-3392	www.omnirax.com
Radio Systems	31	856-467-8000	www.radiosystems.com
RAM Broadcast Systems .	42	847-487-7575	www.ramsyscom.com
Ramsey Electronics	53	800-446-2295	www.ramseyelectronics.com
			www.rfparts.com
SCMS, Inc	34	800-438-6040	www.scmsinc.com
Sencore	41	800-736-2673	www.sencore.com
Sennheiser Electronics	15, 40	860-434-9190	www.sennheiserusa.com
Shively Labs	45	888-SHIVELY	www.shively.com
Sierra Automated Systems	i 37	818-840-6749	www.sasaudio.com
Sine Systems	27	615-228-3500	www.sinesystems.com
Teac America	37	323-727-7617	www.tascam.com
•			www.telos-systems.com
			www.tieline.com
			www.fmamtv.com
			www.v-soft.com
			www.wheatstone.com
Zonum Industries	49	530-476-2400	www.zonumindustries.com

This index is a service to readers. Every effort is made to ensure accuracy, but Radio magazine cannot assume responsibility for errors or omissions.

by Kari Taylor, senior associate editor


Do you remember?



While radio undergoes its current transition to digital, there have been other transitions that were implemented to improve AM performance. During the late-1980s, the NRSC created a transmission standard that allowed AM receiver manufacturers to increase and flatten their frequency response without the risk of increased interference. To do this, broadcasters had to implement a modified 75µs pre-emphasis specification, which is defined as NRSC-1.

Shortly thereafter Orban introduced the Optimod-AM 9100B audio processor, which expanded on the company's success with multiband FM processing. The literature on the 9100B touted the unit's ability to "increase coverage and improve source-to-source consistency." The processor could be configured to operate in mono, C-Quam stereo or Kahn stereo. Mono units were field-upgraded to stereo by plugging in additional cards.

Sample and Hold



Source: In-Stat "Portable Digital Audio Players: Market Growth Exceeds Expectations," 2006.

That was then



This picture ran in the September 1969 issue of *Broadcast Engineering*. William S. Paley, president of the Columbia Broadcast System, is making contact for the first time on the control board that connected a regular network of 43 stations. W. T. Abbott, chief engineer of WABC, is at the controls.

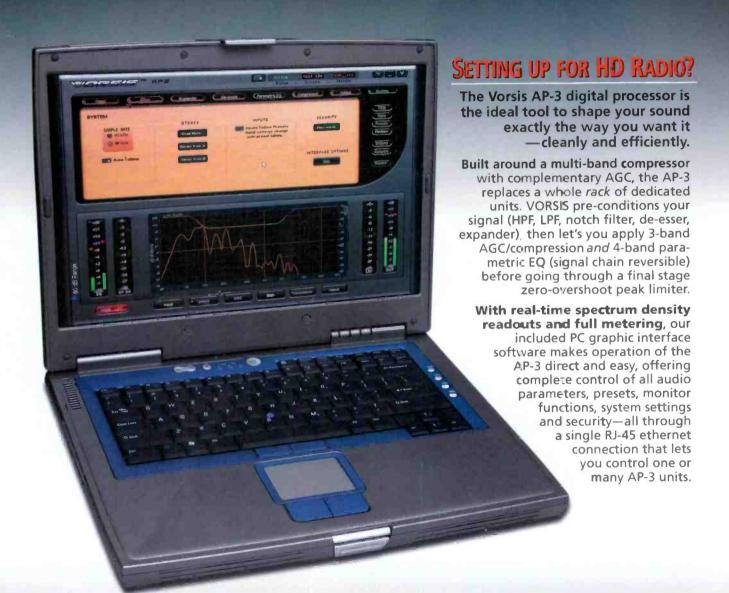
The equipment was large and heavy, and it used storage batteries to heat the filaments of the amplifier tubes, and Edison cells created the 250V needed for plate voltage. The batteries had to charge every night.

This Little Unit



Can Do BIG Things!

Our new AP-3 is the perfect HD Processor:



TAILOR THAT SOUND

IN

It's a Whole New WORLD!



AUDIOARTS NET is the EASY way to interface your D-75N digital consoles! And because D-75Ns are also standalone designs each studio can operate INDEPENDENTLY, relying on the network only to share resources. And by EASY interface we MEAN it—you don't have to be a software guru or IT professional to get up and running—and STAY running! And because it's AUDIOARTS, you can rest assured it'll be reliable and preserve your budget. TAKE ADVANTAGE of WHEATSTONE'S extensive expertise in DIGITAL TECHNOLOGY!

