Rango

THE RADIO TECHNOLOGY LEADER

March 2009 RadioMagOnline.com

Engineer's Guide

Putting the NAB Show together

NAB PREVIEW

New products, sessions and more

FIELD REPORTS

ATI DM500, Thermobond Buildings and FM Services TLM-1

A Penton Media Publication

Inovonics — your RDS/RBDS experts!

NAB booth N5829



For full specifications, visit...

www.inovon.com













Model 702

- Scrolls static promo or ad messages
- AF list identifies translators
- Easy USB setup
- Inovonics 800-733-0552

Model 720

- Scrolls song titles, promos, ads
- Direct RS-232 connection to automation
 Easy USB or serial setup with PC

Model 730 All the features of the 720, plus...

- Supports UECP and RT+ song 'tagging'
 USB / Serial / LAN-Internet connectivity
- · Easy jog-wheel or PC setup

WINNING THE RATINGS WAR VORSIS: THE TECHNICAL STUFF

The loudness wars are over. The winner? Nobody. Why? Because when everyone became as loud as possible, using the same limited tools, the personality of every station got lost. We call it "the sameness syndrome."

We hate the sameness syndrome and believe it's a good part of the reason ears are turning to alternate sources. They are just plain tired, Fatigued.

Imagine, then, scanning a radio dial and finding an aural oasis — sound that's breathtaking in its natural quality, but loud and still retaining a sense of dynamic range. Impossible? If you think so, you haven't heard Vorsis.

Vorsis is the first line of air-chain processors designed for today's 21st century radio listener. It's a complete ground-up rethinking of the tired and traditional approach that is inescapable with those well-known processors. Here we talk about a few of the innovations that make the flagship AP-2000 Spectral Dynamics Processor the incredible tool that it is. Many of these advances are shared among the entire range of Vorsis solutions.

Intuitive Interface and Operation

No processor can meet its full potential if it's not something that's easy to use or if the full Think about having the full engineering control you've always dreamed of — being able to find the whispers as well as the screams in your station's sound, crafting an aural signature that's so good, so transparent, you will have people calling to find out how you do it.

Vorsis Dynamics Control

Vorsis completely rethought dynamics control — AGC and compression — and came up with a design that's intelligent AND amazingly flexible to control and shape your station's "sound."

Five-band AGC (four-band in the VP-8) ensures a consistent spectral balance. Vorsis' exclusive SSTT^M Sweet Spot Technology manages the behavior of the AGC in real-time so that



what the incoming level or era of the music.

Powerful Bass, Incredibly Clean Voice

Vorsis Bass Management System extracts and reveals the nuances in the program that are simply not heard in any and use L+R to L-R signal ganging to prevent the image from wandering uncontrolled. It's already field-proven to manage wide discrepancies between the recording techniques of various eras (oldies to the over-mastered music of today) and even reduce multipath interference.

Surgical Limiting and Clipping

To some the idea of 31 bands is scary. Not to us. It's simply amazing what can be done with it. Limiting and clipping's primary purpose is peak control to increase loudness; the less audible in its action, the better. 31 bands allow surgical limiting its dynamic operation is nearly inaudible to the ear so the resulting sound is louder AND cleaner. It also provides unprecedented opportunity to further fine-tune the sound. FM and HD/DAB have entirely different transmission characteristics, so Vorsis processors have completely separate limiting and final peak contro sections for analog and digital broadcast.

AC. COURSE SOR

CONTROL OF THE PROPERTY OF THE

palette of controls are not accessible. The Vorsis GUI is designed for intuitive operation, from the front panel or remotely on your PC. No control is more than two clicks of the mouse away. The screens offer a logical layout with a virtual control surface above and monitoring graphs and meters below. You can see and hear the results instantly. Nothing is easier.

it always operates in its "sweet spot." The multi-band compressor, operating in concert with the AGC, provides unprecedented dynamics control. All operate in sum and difference — the highest signal controls the amount of processing. This is a completely new way to manage multiband dynamics to maximize the consistency of your station's on-air presentation — no matter

other radio processor. It puts deep pristine bass on the air without the distortions of common bass clipper technologies. VoiceMaster is a special Vorsis clipper management tool that has its own automatic processing chain dedicated to detecting and specially processing live speech signals, giving you the loudest and cleanest on-air voices ever.


Superior Stereo Enhancement

In rethinking Vorsis, it became clear that stereo enhancement HAS to be integral to the processing. It is, after all, a manipulation of the amplitude of the L/R difference signal that creates the perception of a wider sound field. With Vorsis, you'll get smear-free enhancement of the stereo image that can be as wide as you desire. But that's only the beginning — you can also control the stereo image width on a frequency-conscious basis

Welcome to the 21st Century

Vorsis is the first processor designed for the needs of a modern radio station and its listeners. Visit the web to learn more and read our application notes and white papers. Call us to set up a demo today.

It'll make a HUGE difference in your station's sound AND your bottom line.





radiosystems.com

>browse our full line of broadcast products • superb quality • ultra dependability • exceptional value



www.radiosystems.com/consolenetwork.html

Network technology brings state-of-the-art IP audio connectivity to Millenium consoles. Millenium boards offer a hybrid of stand-alone operation.



www.radiosystems.com/consoledigital.html

Going digital is a process.
The best value in digital
consoles today is Millenium
digital with 10 fully
configurable output buses.



www.radiosystems.com/consoleanalog.html

Analog is good. These boards are inexpensive, sound great and have enough features for any small and medium market applications.



www.radiosystems.com/distribution.html

Radio Systems' DA-4x4b is the best DA ever made with super low distortion and noise Rear panel Phoenix style or RJ-45 connectors are available.

www.radiosystems.com/dl-2000.html

Our DI-2000 is a dual or conferencing digital telephone hybrid with excellent transhybrid cancellation and enhanced remote control.



www.radiosystems.com/timing.html

Radio Systems' CT-2002 models offer stand-alone clocks and timers and can be incorporated in a synchronized, serially controlled master/slave clock system.



www.studiohub.com StudioHub+[®] is the glue of our entire line. Use our award-winning CAT-5 wiring system to simply and quickly plugand play any audio device in your station.



CONTENTS





Features

14 2009 NAB Show Preview
New products, sessions guide and map

42 Trends in Technology: Digital Wireline STLs by Doug Irwin

Benefits of this variation of studio-to-transmitter links

52 Facility Showcase: WGBH Boston
 by Jackie Broo
 A large public radio programming provider goes green

58 Tech Tips by Chriss Scherer Tips, tricks, hints and more




Columns

8 Viewpoint by Chriss Scherer Quality of service

10 RF Engineering
by John Battison
The application of NEC programs

12 FCC Update
by Harry C. Martin
FCC cracks down on noncommercial "commercials"



Departments

6 Online at www.RadioMagOnline.com

60 Field Report: FM Services TLM-1 by Lloyd Mintzmyer

62 Field Report: ATI DM500 by Doug Irwin

64 Field Report: Thermo Bond Buildings by Charles Dozier

70 Classifieds

71 Contributor Pro-File
Meet Lloyd Mintzmyer

72 Sign Off by Erin Shipps Broadband penetration stats

ON THE COVER

Get a first look at the 2009 NAB Show with our Engineer's Guide, featuring new products, a session overview and pull-out map, starting on page 14. Cover design by Michael J. Knust.



Tieline IP Audio Codec Solutions

Low Cost, IP STL and Audio Distribution

Tiefine Commander Studio rack mount IP codecs are the ideal solution for STL and distribution links.

- Featuring uncompressed 22kHz audio with just 12ms encode delay.
- A range of high quality compression algorithms delivering STL quality audio at amazingly low bit rates. SIP compatible with other brands.
- Automatic QoS Performance Engine manages IP network jitter and maximizes low delay.
- Automatic fail detection and switching to optional backup POTS, ISDN or 3G networks.
- Professional high quality audio connectors with relay and RS232 control.
- Control of remotely located units via the Internet.



A complete end to end solution starting from just



Low cost remote broadcast, mobile reporting and temporary links.



A complete end to end IP remote broadcast solution starting from



Tieline Commander IP field and rack codecs give you complete freedom to deliver studio quality remotes from anywhere.

- Simple to use and feature one-touch dialing to the studio.
- Great for desktop multi talent or mobile single reporter remotes
- Plug into a LAN and broadcast over the Internet live or add an optional wireless 3G module and battery kit to go completely wireless.
- You can even add optional 15kHz POTS or 20kHz stereo ISDN modules.
- Remote control of talent's input audio level from the studio so you don't have to rely on announcers setting levels, or send a technician out into the field.
- Mono, Dual Mono, Stereo, Joint Stereo and Dual Program standard profiles
- Compatible with most brands over IP. POTS and ISDN.

Sports and talkshow mixer/codec

Tieline i-Mix combines multiple products into a single simple box saving you thousands of dollars.

- A 6-input digital mixer with a user-configurable digital matrix router.
- IP and POTS codecs on-board.
- Bi-directional audio, & simultaneous communications circuits with 4 headphone controls/outputs
- An on-board PA control with telephone hybrid
- A wireless-compatible IP, 3G/3.5G, POTS, ISDN, GSM & BGAN Satellite codec that's SIP-compatible.
- On-board relay and RS-232 with full studio remote control



\$3,695



Get a live video demo right now at www.tieline.com/videos

Prices valid Feb 1st - April 30th 2009

800-750-7950

CONTENTS ONLINE



Currents Online Selected headlines from the past month.

Senate Says No to Fairness Doctrine Revival

The ban was passed as an amendment to an unrelated bill. The House gets the next shot.

Obama Announces Intent to Nominate Genachowski for FCC Post 🧢

President Obama has made the official announcement to appoint Julius Genachowski as Chairman of the FCC. The unofficial announcement was made in January.

Verizon Hub Adds 14 Clear Channel Stations from Iheartradio

The initial streaming channels will include a wide variety of stations with diverse programming of interest to many different listeners.



Sam Lane of RF Specialties Dies

The owner of RF Specialties of California and co-owner of RF Specialties of Washington died at his home in Santa Barbara, CA, on Feb. 19, 2009, following a two-year battle with cancer.

Arbitron Plans PPM Improvements

The changes are tied to the the key methodological enhancements that the company committed to in its agreements with the Attorneys General of New Jersey, New York and Maryland.

Broadcast Electronics Adds RF Courses

The courses, held in Quincy, IL, cover RF fundamentals and HD Radio topics.

BIA, Kelsey Group Forecast Contracting Local Ad Market Through 2013



The U.S. Local Media Annual Forecast indicates current economic conditions may accelerate the shift from traditional to digital platforms.

Site Features

Monthly Podcast

RadioMagOnline.com/podcast Want to know more about the WGBH installation? Get additional insight on digital STLs? How about more information on the new AM modeling techniques? They're all in the March podcast, which is online now.



Advertiser Links

RadioMagOnline.com/advertisers Access Web links to the advertisers in the March issue.

Digital Radio Update Twice a Month

RadioMagOnline.com/newsletters

Stay up to date with the source of digital audio broadcasting news and information. The coverage extends to DRM, satellite radio and more. Subscribe today.

Industry Events

RadioMagOnline.com/calendar The Radio magazine Industry Events section lists upcoming conventions and conferences.



Audio and Communications Equipment for Broadcasters

COME AND SEE US AT NAB 2009,

April 20-23, Las Vegas, Booth N5429

BROADCAST AUDIO

TITAN BC 2000 D

Router & Multiplexer: 5120 x 5120 chanel digital audio router, and TI/E1/J1/Ethernet Multiplexer.



ARENA

The ultimate digital audio console. Router based. For large and small applications.



OPERA

Cost effective analog audio console, with built in digital telephone hybrids.



BRAVO

Analog audio console, with built in telephone hybrids and power amplifier. Incredibly low price.



AM-03/AM-04

In rack monitor for analog, digital, and SDI audio embedded in video.



EQUIPMENT FOR REMOTES

PAW 120

Hand-held digital recorder. New and improved design. Now with 2 GB.



LIVE 20

High power send/receive wireless microphone - radio link.



PHOENIX MOBILE

Complete portable audio codec and communications platform over IP, 3G, GSM, ISDN, POTS(PSTN), and more.



Complete studio dual codec and communications platform over IP, ISDN, POTS (PSTN), and more.



TH 02

Digital telephone hybrid with frequency extender.



VIEWPOINT





Quality of service

n my daily job, I have the opportunity to meet lots of people, visit many stations and see first-hand a variety of situations. I visit large and small markets, and I talk to seasoned veterans and freshmen engineers. In most cases I learn or see something new.

While touring a station recently, the chief engineer (he's one of the seasoned veterans) took a moment to share his concern about some recent experiences with broadcast equipment. He shared the information, not sure about what could be done about it. I told him I would share his concerns without mentioning the specific manufacturers – yet. There are two sides to every story, and while

I'm only telling his side, it's his experience that sets the message. Because of my connection to *Radio* magazine, if I were to call these manufacturers I would not be surprised to get a different story.

So for now, the names will be protected in fairness to the manufacturers. Perhaps they will recognize the story and take steps to correct these problems.

The first situation concerns a certain type of popular mic processor that another contract engineer installs at many of his stations. Five of these processors – not all in the same facility – have experienced the same failure. The veteran engineer has worked with the contract engineer to repair all the units himself. The challenge was in repairing the unit without a schematic, as the owner's manual does not include one. When he called the manufacturer to get a schematic, he was told that company will not release a schematic to the field for a product that is currently in production.

There are two problems here. One, a current product has the same field failure that has yet to be corrected, and two, the manufacturer will not provide a schematic to help in field repairs.

I can appreciate a manufactuter protecting some intellectual property, but even a basic schematic doesn't give away all the secrets. The veteran engineer knows exactly how to fix the problem, but his initial diagnostic work took some time. Also, the manufacturer now knows about the problem because of this engineer's calls. Hopefully, future units will not have the same weakness.

The second situation deals with a certain model of AM transmitters. There are three of these transmitters installed in this market, and two of them, again at different facilities, have both had problems. The third one has just been installed, and the veteran engineer is concerned that his new transmitter will suffer the same fate.

He says all the transmitters are properly installed. The two earlier transmitters both caught fire and suffered severe damage. Neither suffered any unusual fate, such as lightning or severe weather, but both experienced some power supply problem that caused the fire. In the case of one station, the manufacturer offered to send two field engineers to rebuild the transmitter at a cost of several thousand dollars. Instead of rebuilding the molten transmitter, the station used the insurance money to buy a transmitter from another manufacturer.

The third situation he described involved needing a connector for a flexible coaxial cable. The cable is currently in production and in wide use. When a new connector was needed to replace one that overheated, the cable manufacturer said the connector was not available and would be back ordered for several months.

Stocking large quantities of parts is not practical for a manufacturer, but having to wait several months could be a problem in many situations.

l'understand the engineer's concern. There is an expectation for a professional product to provide reliable service. He is not expecting unrealistic support, but he is expecting the product to work. What can you do? Talk to the manufacturer when you experience a problem. Also, post a note to the helpline at forums radiomagonline.com. We can do this to improve the broadcast products we use every day.

Chin Schan

What's your opinion? Send it to radio@RadioMagOnline.com

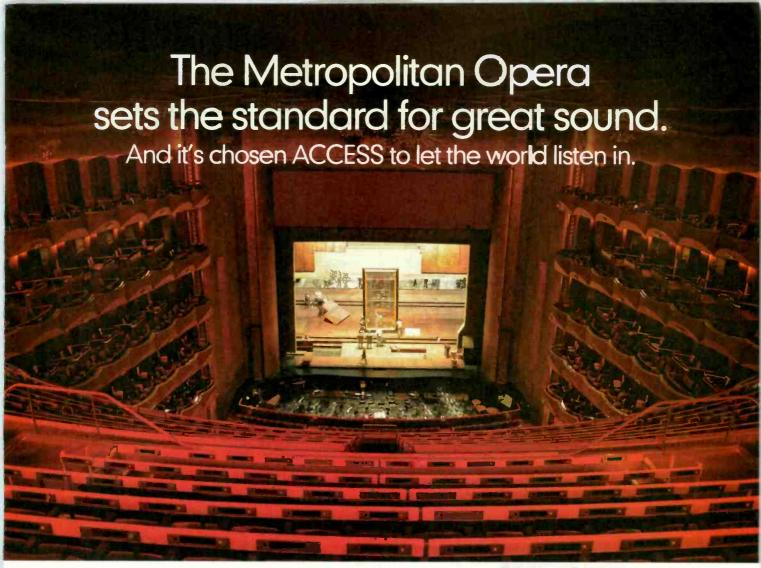


Photo: Ionathan Tichler/Metropolitan Opera



"Opera is one of the most challenging musical genres to do complete justice to in a broadcast, but ACCESS makes

-Matthew Galek, Broadcast Engineer for The Metropoiltan Opera

The Met's Matthew Galek is a Real-World Super Hero

Not content to rest on its laurels, the most renowned and respected opera company in the world is determined to connect with the widest possible audience—in the highest audio fidelity. With engineer Matthew Galek at the transmission helm, the Metropolitan Opera broadcasts its Saturday matinee to an ever growing number of affiliates using ACCESS



(and the optional AAC suite) in multisfreaming mode. With AAC-SOFTWARE ACCESS, the Met's broadcasts offer all the sonic richness it's famous for—over the most challenging IP networks.

ACCESS delivers mono or stereo over DSL, Cable, Wi-Fi, 3G cellular, satellite, POTS (yep, ACCESS is a full featured POTS codec and works seamlessly with Matrix, Vector and Bluebox)—plus some services you may not have even heard of. Given the challenges of the public Internet, it's no small boast to say that ACCESS will perform in real time over most available IP connections.

Contact Comrex today and find out how ACCESS can help you become a Real-World Super Hero—wherever you are!



Put Comrex On The Line.

The application of NEC programs

By John Battison, P.E., technical editor, RF

he Numerical Electromagnetics Code (NEC) is probably the origin of one of the engineering mathematician's most popular computer programs. It seems to be the culmination of most of the attempts to develop a universal use, directional AM antenna modeling and designing tool.

It's now about 80 or more years since directional AM antennas were first being designed and built. The FCC probably had not previously considered the need for directional antennas in the then-rather-new, AM broadcast service. In the early 1930s a dedicated broadcast engineer filed an application with the FCC for an AM station in the medium wave AM service which would use a directional

antenna to avoid interference to a co-channel station. In those days the involved and somewhat tedious calculations were performed on a "simple" slide rule, and only a few brave radio engineers even contemplated their widespread use.

As AM directional antenna design advanced and mechanical aids in the performance of mathematical calculations were developed, large and rather cumbersome devices known as comptometers were developed to help speed up the solution of directional antenna design problems. The Burroughs comptom-

eter is the one I remember best, and that plus a well-used slide rule

remained the major tools of most consulting engineers for a considerable time. In those days the FCC required all applications to use directional antenna systems including complete information on the formulae and equations used as well as a

sample calculation. The Commission's engineers in turn had to work through the equations and data contained in Form 301 to satisfy themselves that the promised interference-free service would be produced.

From the mid-1950s onward, computers were beginning to develop and appear on the market. By the 1980s, companies such as Dataworld began to offer services and programs, based on computer operations. These programs produced the desired directional antenna patterns and provided the requisite protection factors for all the stations involved. Soon after this it became possible to purchase patented computer programs for use by individual engineers. As a result, the use of directional antennas in the AM band greatly increased and after a while the reasons for some shortcomings in the design of some of the older directional antennas became apparent.

Finding specs

Without intending any criticism of the earlier directional antenna designs it should be noted that the work was onerous and somewhat repetitive. Quite frequently it took many weeks to find a directional antenna design that met all the specification requirements. Some assumptions had to be made and constants developed to fit the antenna operating specifications concerning horizontal radiation limits, azimuths and vertical radiation limits and angles. Relieved by finding a working answer, the engineer might accept a solution without checking all the possible drawbacks such as negative towers, unworkable or unstable base operating impedances, unfavorable mutual values and other RF problems. In extreme cases it might eventually turn out to be embarrassinally clear that the design was unworkable. Fortunately, where perhaps a less-than-perfect design had been built, such imperfections might not show up until much later in the life of the antenna system when more precise operating parameter requirements could not be achieved. Usually it was possible to make design corrections using new computer programs. These new programs made it possible to run enough iterations of a given situation with many minor changes until the best solution was found.

As computer usage increased, computer programs for modeling directional and non-directional antennas made their appearance. It was necessary to make many assumptions; for instance, it is usual to assume sinusoidal current distribution in an antenna. We now know that this is not always the case, and work has continued making allowances for non-sinusoidal current distribution. A great deal of work has been done on "antenna modeling" in an effort to decrease the number of assumptions that have to be made in the design of a directional antenna so that performance can be predicted with far greater accuracy. Such accuracy very recently resulted in a profound change in the FCC's Rules defining directional antenna proof of performance.

Some of the work done in developing computer modeling is in the public domain, other programs are available on payment of a user fee or license. The Lawrence Livermore National Laboratories has been the forerunner in the developmental search for a convenient, accurate and available tool.

A program known as NEC-2 (Numerical Electromagnetics Code-2) was developed by Messrs.

Comptometers once helped speed solutions for directional antenna calculations.

RF ENGINEERING

A. Poggio and G. Ruggles in the early 1980s. It was an excellent tool and it became available in the public domain, although it was not designed specifically for broadcast directional antenna design use. It formed the foundation for many variations that are used for broadcast directional antenna design. A book entitled Basic NEC with Broadcast Applications was written recently by J. L. Smith, PE. It takes the reader through the application of NEC-2 and shows working examples of directional antenna design. It also provides interesting examples, and extremely useful, easily available, essential design and operating information. Several typical and necessary pieces of information are easily extracted when using this program.


When making the required non-directional measurements on a directional antenna, the unused antennas in a multi-tower array are usually either grounded or left open depending on the tower height. Short towers were usually left floating and taller towers shorted to ground. This was generally reasonably satisfactory, although as the number of towers in an array increases, the effects of reradiated energy can cause bad distortion of the nondirectional pattern. This has sometimes become a time-consuming part of a proof. One of the advantages of using NEC-2

is what amounts to an invitation to model the effects on the non-directional pattern with the ability to nullify their effects. The recently approved FCC rules

concerning directional antenna design and proof of performance depend vary areatly on the NEC products.

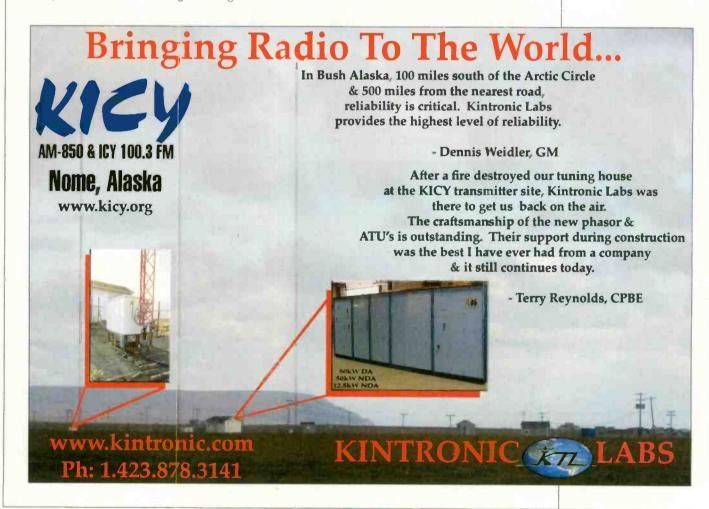
The program used by the FCC when dealing with AM directional antennas is the NEC 4-1 which was designed specifically for modeling and designing directional antennas. This program allows the engineer to model, and thus observe the effect of almost any design modification he wishes. Generally speaking, a change in a single tower's operating parameters can cause a significant change in the overall antenna pattern. The opportunity for instant and basically unlimited iteration makes this program an ideal tool for the consulting engineer.

The NEC programs offer a great improvement over the slide rule era when the sheer volume of manual operations involved tended to influence full and comprehensive searches for perfection.



Published by Focal Press

E-mail Battison at batcom@ohio.net.



FCC cracks down on noncommercial "commercials"

By Harry Martin

n recent enforcement actions the FCC has fined three noncommercial radio stations for running what the agency said were commercials.

What precisely constitutes a commercial is not easily determined. Generally NCE stations cannot accept payment in return for the on-air ptomotion of commercial activities. But they may accept underwriting contributions and may, in turn, acknowledge the generosity of the contributing underwriter by providing on-air mentions of the business. The question is: When does such an announcement cross the line from being a mere acknowledgement to becoming a promotional announcement?

Acknowledgement Standards. As in past cases, the announcements that got the three licensees in trouble included qualitative statements, price-related information and/or prohibited calls to action. Phrases like "flexible financing" (price-related),

Dateline

April 1 is the deadline for submission of biennial ownership reports by radio stations in Texas.

April 1 is the deadline for radio stations in Texas with more than 10 full-time employees to electronically file their Broadcast EEO Mid-Term Reports (Form 397) with the FCC.

April 1 is the deadline for radio stations licensed in the following states to place their annual EEO Reports in their public files: Delaware, Indiana, Kentucky, Pennsylvania, Tennessee and Texas.

"Bud and Bud Lite are discounted" (price related), "our aim is excellence and our goal is perfection" (qualitative), and "let me suggest a visit ..." (call to action), all go over the line according to the FCC. Thus, a reference to a 10 percent discount cannot be included in acknowledgement announcements. Information such as "longest continuous builder in Northeast Florida" is similarly banned. While it

is OK for stations to mention the year a business was founded, a statement comparing the age of one business to the age of others is considered a qualitative comparison of businesses and is out.


Length of Announcements. The FCC pointed to the 60-second length of the underwriting announcements. It did not explicitly prohibit 60-second announcements, but suggested that the longer the announcement, the more likely it is that prohibited content will creep into the copy.

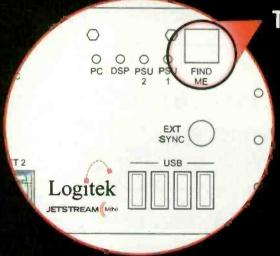
Airing Free Program Material. Another point was that the mere furnishing of a program to a station constitutes consideration. In one of the three cases, the offending commercial matter was aired in the course of a program that was produced by an independent person who provided the programming at no charge. The licensee pointed out that, even if the program producer had received consideration in return for including the announcements in his show, the licensee had not received any such consideration.

The FCC did not credit that argument. The fact that the independent producer received consideration for promotion of a commercial product or service was enough to trigger the FCC's enforcement process. A \$5,000 fine was assessed.

The Other Cases. The other two licensees got off easier, each with a \$2,500 fine. One involved a number of "commercial" announcements which were made during the course of play-by-play coverage of a local non-profit baseball team. The other involved a total of 12 announcements for two local businesses which, in the Commission's view, crossed the line into commercial territory.

Martin is a member of Fletcher, Heald & Hildreth, PLC, ArlIngton, Virginia. E-mall: martin@fhhlaw.com





Try the One-Second JetStream approach.

Press one button to find other JetStream units on your network and automatically configure your system.

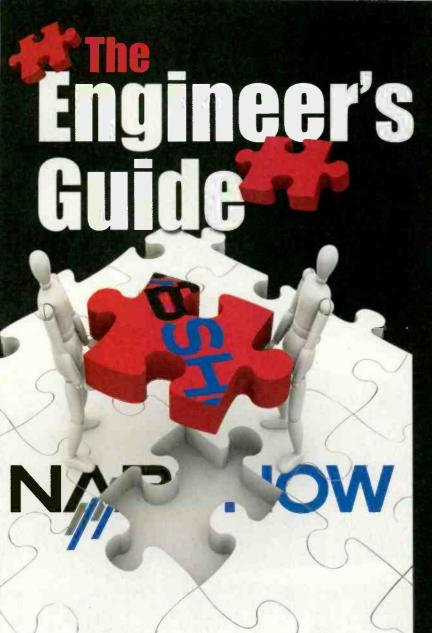
You'll save time, money and rack space, while enjoying the convenience of Logitek's next generation IP audio routing solution.

Call today **800.231.5870** for more information or to schedule a demonstration.



Next Generation IP Audio logitekaudio.com





t's a big convention, and your time is limited, which is why we have assembled this preview. There's almost too much to do. By formulating a plan in advance you can make the most of your time, piecing together an efficient plan.

We're all faced with squeezing to make ends meet. While some travel budgets have been eliminated, others are being trimmed to the very basic needs. However, many Lcs Vegas hotels have reduced their rates significantly. I also have heard that deep discounts can be found through travel packages. I expect attendance to be down this year, but a smaller crowd means an easier path to navigate the floor, and possibly more time with exhibitors.

This ssue holds three tools to help you at the show. The NAB Extra is your key to the new technology on display. Get a head start on what to see by making

an early list.

Next we help you find your way in the North Hall with the pull-out map, which also includes a partial booth listing. It's easy to get lost if you just wander to floor, but our map guides a clear path.

The sessions are an important part of the convention, and we have listed the Broadcast Engineering Conference presentations that relate to radio, as well as a few other key events. Add these to your calendar

and you won't miss anything important.

But the printed issue is only part of the preview. Each year we produce our exclusive NAB FASTtrack, which sorts the exhibitors into product categories and then arranges them into booth order so you can plan the fastest track around the convention.

The FASTtrack, exhibitor guide and session outline are also available for your handheld device. Download the Racio magazine FASTtrack, Exhibitor Directory and BEC Session Guide to your Palm or Pocket PC today. The files are on the Radio magazine website. Look for the FASTtrack for PDA link.

Chriss Scherer, editor

Crescend RF Amplifiers Engineered to Perform...Built to Last.

Crescend Technologies is the largest, independent manufacturer of high power, RF amplifiers for the Broadcast Industry.


We manufacture the highest quality amplifier available for the 940-960 MHz, Moseley Starlink SL9003 Q and it is backed by our premiere 3 year warranty!

800-USA-MADE • www.crescendtech.com



LPA900-10-1R0R, 940-960 MHz, 1W I/P, 10W O/P. 28 VDC for rated operation +/- 1VDC (Built in Internal Power Supply 110 VAC)





Your Studio — Wherever YOU Are Take BluePack On The Road — Keep BlueKeeper At Your Desk



Conducting interviews from your desktop or in the field is now easier than ever. With JK Audio's new BlueKeeper and BluePack, it's as simple as making a phone call. Using your Bluetooth™-equipped cell phone, you just pair and go (or stay). Effortlessly capture your voice and the caller on separate channels of your flash recorder or computer. Perfect for broadcast production.

BluePack



The versatile BluePack (with a convenient beltpack clip) gives you a balanced mic input with a high-performance microphone preamp, stereo line-out, and an aux send. Together with your Bluetooth-equipped cell phone and a compact portable recorder or computer, it provides an incredibly compact production solution for interviews from wherever you happen to be. OR use it to send live man-on-the-street interviews back to your facility FROM your cell phone.

BlueKeeper gives you the power to mix mic and line level signals with calls from your wireless right at your aesktop. It gives you a balanced XLR input with a professional mic preamp for superior sound quality and an XLR output. Mini iacks provide stereo lines in and out, a mono mic-out and a stereo headphone out. As with BluePack, use it to capture an interview or call in a story from Your Studio, wherever that might be.

> Whether your interviews are in the field or at your desk, JK Audio's BlueKeeper and BluePack are an integral part of your studio.



Bluetooth

www.jkaudio.com

JK Audio TOOLS FOR SUCCESSFUL RADIO

See Us At NAB Booth N2125

Helping you find the exact products you need.

IP codec

Tieline Technology
Booth N8123

Bridge-IT: Bridge-IT allows the user to tailor the codec to suit individual requirements. Available in encode-only, decode-only versions or both, Bridge-IT has an SD card slot for failover playback of prerecorded audio, and the unit's menus can be fully programmed using comprehensive front-panel hardware that includes a keypad and LCD display, or by using a Web interface. It is designed for desktop use, or two units can be installed


side-by-side in a purpose-built 1RU mounting bracket.

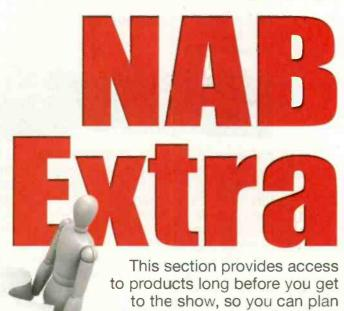
Bridge-IT comes with a range of high performance broadcast algorithms plus optional AAC LC and AAC HE. Standard algorithms include 16-bit 22kHz linear audio at less than 12ms encode delay for uncompromised audio, G.711 G.722, MPEG Layer 2 and Tieline Music. The Tieline Music Plus algorithm also provides 22kHz mono, dual mono and stereo with 20ms encode delay at under 100kb/s. Bridge-IT has all the broadcast input connectors you would expect on a fully-featured codec.

Simultaneous analog and digital AES/EBU audio outputs are provided on XLR connectors and it includes a 1/4" stereo headphone output.

888-211-6989; www.tieline.com; sales@tieline.com







which booths to visit. With booth numbers incuded, the NAB Extra will help you find precisely what you're looking for.



Portable recorder Samson Technologies Booth SL10125

Zoom H4n: The H4n's onboard X./Y stereo condenser mics are arranged with the right and left mics on the same axis. This design ensures that the mics are always equidistant from the sound source for proper localization without phase shift. Each mic capsule can be rotated from 90 degrees (standard) to 120 degrees (wide-angle) stereo. The H4n allows four-channel simultaneous

recording by using its onboard mics with either external mics or direct inputs. Choose up to 24-bit/96kHz-linear PCM WAV files a variety of MP3 formats from 320kb/s down to 48kb/s.

631-784-2200; www.samsontech.com; info@samsontech.com





2009

You told us what you wanted, now come see how we did... it's all about you.

See our coolest release ever at this vear's NAB show. Booth N8420

Toll Free 888.665.0501 www.imediatouch.com

Digital Audio Systems | Digital Logging | Intenet Radio | HD | Revnue Solutions | |

NABEXTRA Single-phase

rack-mount UPS
Staco Energy Products
Booth N2814

Unistar C: Standard functions on these 1, 2 and 3kVA rack-mount models includes hot-swappable batteries, an internal battery charger, emergency shut-down and programmable receptacles. This double-conversion UPS protects from outages and irregularities in incoming line voltages from 60 to 144Vac or 120



to 288Vac at 45-65Hz. A steady sine wave protects downstream equipment even without going to battery mode. Each Unistar C features PWM sine-wave topology. The high crest factor of the inverter handles all high in-rush current

loads without the need to upgrade the power rating. DC-start function ensures that the UPS will start even during a power outage. An LCD display provides real-time indication of all major system parameters and status, including load level, battery remaining and fault signals. Digital signal processing (DSP) provides the UPS with powerful communication capability, which enhances the flexibility for easy remote control and monitoring.

937-253-1191; www.stacoenergy.com sales@stacoenergy.com

Solid-state FM transmitters Nautel Booth N7016



NV Series: Building on the NV40, Nautel now offers FM output power ranging from 3.5kW to 44kW with the following product models: NV3.5, NV5, NV7.5, NV10, NV15, NV20, NV30 and the flagship NV40. The NV Series of products offer several unique capabilities. An Advanced User Interface provides more control with access from virtually anywhere, and the AUI increases station efficiency by making it easy for engineers to monitor and control their Nautel transmitters. Nautel provides a control system with a 17" touch screen interface that manages the whole transmitter and multiple exciters. Real-time instrument-grade spectral analysis allows a station engineers to quickly ensure that the station's signal is optimized for digital broadcast. All NV Series transmitters are digital-ready, allowing a plug-in Exgine upgrade to HD Radio broadcasting. Adaptive pre-correction provides linearity and IBOC transmission with no need for additional filters. Common modules across the product line are a plus for customers with multiple transmission sites.

207-947-8200; www.nautel.com info@nautel.com



Harris is Committed to

People

Technology

Service

Broadcast Radio

Harris is fully dedicated to broadcast radio. How do we demonstrate that commitment? By ensuring that all our products meet the highest standards of reliability. By using best-in-class processes to bring innovative technologies to the market. By actively participating in the development of new technological standards. And by prioritizing quality and responsiveness to customer needs.

ONE Company. ONE Direction. The Future.

For more information, please visit www.broadcast.harris.com/radio, call +1 800 622 0022 or e-mail broadcastsales@harris.com




ssuradcommunications


www.harris.com

Broadcast Communications • RF Communications • Government Communications Systems • Harris Stratex Networks

hen You Want More Than Just An Antenna



Full line of HD Radio Accessories: Circulators, Mask Filters, Reject Tuners, and Rigid Components.



Made in USA since 1954



MASTER FM DUAL INPUT HD ANTENNA



JSHD DUAL INPUT HD SIDEMOUNT ANTENNA



RCHA 10dB HIGH LEVEL HD INJECTOR



JAMPRO ANTENNAS/RF SYSTEMS, INC. * P.O. Box 292380 * Sacramento, CA 92829 USA * Phone [916] 383-1177 * Fax [916] 383-1182 * Toli Free [866] 452-6770 * www.jampro.com

Audio-over-IP transmission

Booth N6729

BRIC-Link: BRIC-Link transmits audio over IP networks and is suited for point-to-point "nailed up" audio links

over a wide variety of data circuits including ISM band IP radios, T1/E1s, satellite data channels, WANs and LANs. Contained in a small, desktop package, two BRIC-Links can be mounted in a 1RU rack space. Balanced analog 1/4" I/O, as well as switchable AES I/O, four contact closures, ancillary data and consumer level front panel I/O for monitoring are provided on BRIC-Link's compact and rugged chassis:

800-237-1776; www.comrex.com; info@comrex.com





Titan: The Titan BC 2000 D router/concentrator is designed to serve as the audio switching core in critical systems. It is equipped with five bidirectional optical fiber ports that use non-blocking architecture. Each port is capable of connecting up to 1,024 channels. As with the rest of the BC 2000 D, the control system is based upon the TCP/IP architecture. Communication with its two controller boards working in cluster mode provides control interface access via a single virtual IP. Audio connections are made within the BC 2000 D system by means of the five bidirectional fiber-optic ports, and are directly compatible with the BC 2213 high speed router linking module.

800-728-0536; www.aegbroadcast.com sales@aeabroadcast.com

Live streaming **Abacast** Booth C1744

COMPEX

Universal Media Player: The Universal Media Player is for both audio and video streams and works in any browser or operating system combination. This universal solution employs the technologies of Adobe, Microsoft, and standard HTML to make it truly cross-browser cross-platform and cross-device. This frees you from needing multiple player/format links on your website and simplifies the user experience. Adding banner ads and corporate branding ensures inbound revenue and brand promotion.

360-834-5229; www.abacast.com info@abacast.com

Advancing (H) Radio Technology Takes Time...



MULTITUNER

It's Finally Here! New Features Include:

- Separate antenna inputs for each tuner
- Displays and decodes HD-1 through HD-8 PAD Data and RBQS
- 6 assignable relay status alarms per tuner section 18 total
- Dedicated analog and full-time digital audio outputs
- Apple UFID 'Buy Button' data display
- Bit error rate (BER) and block error rate (BLER) displays.
- Remote Dashboard control via Ethernet
- Stays locked even if the broadcast or power is interrupted

TOR Visit us at booth N5129



Mini IP audio router

Logitek Booth N7124



Jetstream Mini: The Jetstream Series includes IP-based audio routers that provide audio I/O, mixing, processing and audio distribution needs for radio applications. The first in the series, the Jetstream Mini, provides enough capacity for one 24-channel radio console. Logitek's existing control surfaces – Mosaic, Artisan and Remora – provide the user interface to the Jetstream. One Jetstream Mini unit provides eight I/O card slots that accommodate five types of I/O cards: four mic preamps (with phantom power); four stereo analog line inputs; four stereo analog line outputs; four stereo AES or S/PDIF digital inputs and four stereo AES or S/PDIF digital outputs. Also included are 12 GPI and 16 GPO contacts; four RS-485 ports with AES cue audio; 2 GbE Ethernet ports and redundant power supplies in a single two rack unit enclosure.

800-231-5870; www.logitekaudio.com; info@logitekaudio.com





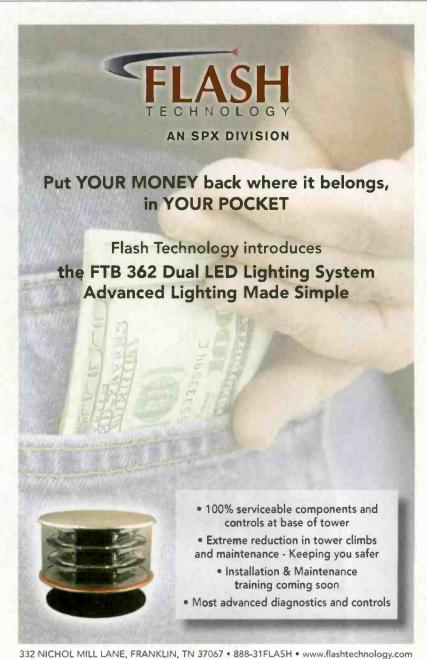
Find out at the 2009 NAB Show.

Playlist manager **Axel Technology** Booth N2518



Digiware Radio: Complete software for radio program management, automatic playlist creation, scheduling, broadcast report and statistics, Digiware allows multi-user access with rights management as well as singleand multi-radio playlist creation and editing. Digiware Media Management includes: songs, advertising, promos, radio sales, jingles, news, voice track, live events and external feeds, GPI commands, remark lines and technical messages. It features automatic playlist creation from user-defined templates; policies basd on mood, bpm, category, popularity; avoids author/title repetitions; playlist export to automation software; differential advertisement zone management on multiple channel playlists; last-second playlist modification with automatic playout update; media browser for fast content search; and drag-and-drop playlist editing.

+39 51 736555; www.axeltechnology.com info@axeltechnology.com



NABEXTRA

Two-wire to Four-wire interface Studio Technologies Booth C11843



system interfacing applications can also be supported. The unit provides a full-featured two-channel interface which includes two hybrid circuits with automatic nulling capability. For flexibility, the Model 45 can be pow-

YELLOWTEC

Heinrich-Hertz-Strasse 1-3

40789 Monheim, Germany

Phone +49-2173-967 315 e-mail: info@yellowtec.com For flexibility, the Model 45 can be powered by the connected two-wire party-line circuit or by means of an external source of 24Vdc. When powered by an external source, the Model 45 is capable of supplying dc power to the two-wire intercom circuit. This unique feature allows direct operation of devices such as user belt packs. Audio level meters provide confirmation of system performance during setup and operation. Standard audio connectors are used for all input and output signals.

Model 45: The Model 45 is designed to interface a two-wire full-duplex party-line intercom circuit with a four-wire audio circuit associated with a matrix intercom system. Other specialized audio

847-676-9177; www.studio-tech.com stisales@studio-tech.com

MICROPHONE AND MONITOR ARMS New accessories! Yellowtec's award winning product line for positioning microphones and monitors continues its growth. The modular system has been expanded by some new mounting options: VESA 75 Adapter for Genelec near field monitors, Ceiling Mounting Kit, Wall Mounting Bar and Board No. I (20"x12").

True condenser microphone Avlex Booth N5113 Superlux \$125: Featuring a pressure gradi-

turing a pressure gradient, 0.5" shock mounted condenser capsule, high SPL characteristics, a-10 dB pad, a low-cut switch, and conductive shielding to minimize RF and handling noise, the Superlux S125 delivers studio caliber qualities in a robust form factor designed for live performance. It is a cardioid condenser mic with a triple pop filter. Since the microphone's multistage pop filter does not use any

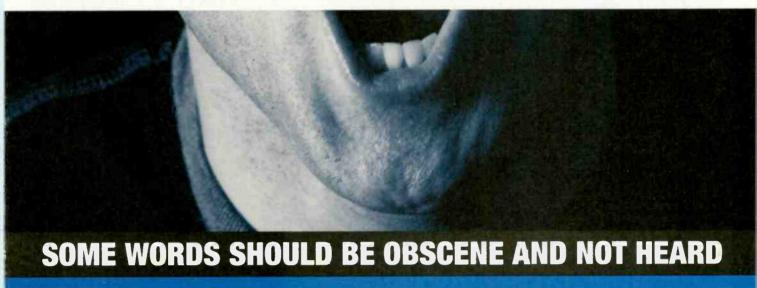
foam components, it will maintain its high performance characteristics for years. Similarly, the pressure gradient capsule is shock mounted for low handling noise, and both the microphone's case and grille are conductive to resist RF interference from cell phones and other sources. The mic features a wide, flat frequency response that extends from 20Hz - 20kHz. The Superlux S125 has a switchable -10dB attenuator and a switchable 150Hz low cut filter. Gold-plated connectors sit between the microphone's capsule and electronics.

877-447-9216; www.avlex.com sales@avlex.com

www.yellowtec.com



SANITIZED FOR YOUR PROTECTION





Eventide Broadcast Delays are cesigned to keep profanity off your air, and angry listeners, embarrassed advertisers, and the FCC off your back. We invented the obscenity delay and have a solution for stations large and small that provides up to 80 seconds of the highest quality revenue and icense-protecting delay.

Our new HD compatible BD600, 24-bit delay, comes standard with AES/EBU, and provides up to 80 seconds of memory — twice as much as other delays. There are fully ad ustable Delay and Dump functions, and a Sneeze function which "edits" audio entering the delay, allowing the host to sneeze, cough, or make a short comment without being heard on air.

The BD600 offers two different methods of delay buildup and

reduction: Eventide's catch-up and catch-down system, and an exclusive fast-entry-and-exit feature which allows starting a broadcast with the delay already built up to a safe amount and ending it with a rapid reduction of delay.

For HD, the BD600 offers MicroPrecision Delay[™] mode which allows up to 10 seconds of delay to be adjusted in real time in 100 nanosecond increments. This is useful for synchronizing analog and digital signals while on-air, without audible artifacts, to maintain a seamless user experience.

Whatever your size, whatever your format, you can't expect to protect the integrity of your air and the foundation of your business without an Eventide Broadcast Delay in your rack.

Eventide®

(HD COMPATIBLE)

NABEXITA

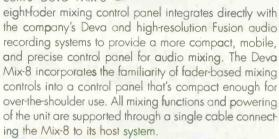
Digital monitor RTW Radio-Technische Werkstatten Booth N3123

10500X-Plus: RTW Digital Monitor 10500X-PluS now incorporates ITU-compliant loudness display and full-screen mode. The RTW Digital Monitor 10500X-PluS, a high-performance, cost-effective display system for monitoring digital stereo audio signals, now comes with an integrated loudness display in compliance with the ITU BS. 1771 guideline. Further enhancements include a new full-screen mode for enlarged display showing the individual instruments in use. All current-production Digital Monitor 10500X-PluS systems leave the factory with the new loudness display options included.

+49 221 709130; www.rtw.de

Control panel Zaxcom Booth N3114

Deva Mix-8: Zaxcom's Deva Mix-8



973-835-5000; www.zaxcom.com; info@zaxcom.com



Master clock Antelope Audio Booth N2234

Trinity: The Trinity's features include three Independent Audio Generators up to 384kHz, with Varispeed Control; three Independent SD Generators,

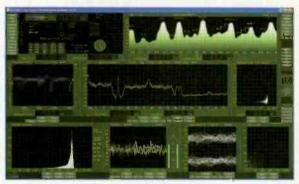
simultaneously offering PAL and NTSC; three Independent HD Generators, presenting a choice of 16 formats, and Antelope's fourth Generation of Acoustically Focused Clocking (AFC) which now employs 64-bit DSP. Also, a triple display shows the frequencies for the Independent Audio Generators. Trinity maintains all of the features from Antelope's current OCX-V Audio/Video Master Clock, such as Jitter Management Module, Black burst generator, and full audio and video Gearboxing with simultaneous 0.1 and 4 percent pull-ups/pull-downs.

415-869-9661; www.antelopeaudio.com; Info@antelopeaudio.com

Attention Contract Engineers Market Chiefs & Group Chiefs

Don't drag large, heavy rackmount FM modulation monitor equipment from site to site

The Microgen TS9080 is compact, light weight and using your laptop screen it tells you more than a small rack of conventional monitors. View signals of all the stations in a market. See Multipath, Modulation Power Density, Composite Base Band signals with the on screen spectrum analyser, Stereo Image and everything you ever wanted to know about your RDS (and then some).





In Stock now

SIERRA MULTIMEDIA, INC.

www.sierramultimedia.com (479) 876-7250

Call now for a demo appointment at the NAB Convention in Las Vegas



FM TRANSMITTERS

All transmitter powers with the best quality price ratio



EM 2000 is a 2000W FM transmitter mode up of the EM 25 DIG exciter (or EM 20/30 exciter) and the AM 2000 FM amplifier. AM 2000 includes eight 300W high-efficiency MOSFET technology amplifying modules, fed by 2 independent switching abover supplies, which are made to withstand the working conditions. The amplifying modules work independently thanks to a power combining structure that provides high isolation between them.

www.omb.com

OMB AMERICA


factory and laboratories phone. (305) 477-0973 (305) 477-0974 fax. (305) 477-0611 3100 NW 72nd, Ave. Unit 112 MIAMI, Florida 33122 USA

OMB EUROPA

departamento comercial teléfono. 902-187878 fax. 902-187878 Avda. San Antonio, 41 CUARTE DE HUERVA 50410 Zaragoza, ESPAÑA

From september in:

fábrica y laboratorio teléfono. 902-187878 fax. 902-187878 Pol. Ind. Centrovía C/Paraguay, 6 LA MUELA 50196 Zaragoza, ESPANA



MT/MR PLATINUM > GHz

is a high-performance Studio-to-Transmitter Link. It is made up of the 5W MT transmitter externally synthesized in *0MHz sub-bands with a step of 100KHz, and the MR double conversion receiver, that is externally synthesized, too. The MT is microprocessor cantrolled, and includes LCD display for the visual zation of the most relevant transmission parameters (frequency (6-digit), toward and reflected power, modu atton level), balanced Mono, Sterea (MPX). The MR receiver has the same visualization system as the transmitter. It includes balanced Mona and Stereo (MPX) outputs. Furthermore, the MT/MR Planinum STL includes a jumper in order to get a proper operation with digital signals.

EM 10000 is a 10000W FM transmitter made



On-air signs Sonifex Booth N3217

Signal LED Illuminated Signs: Designed for studio installers and systems integrators, this range of illuminated RGB LED studio signs contain the control electronics themselves so they can be simply configured for color and operation on site

207-773-2424; www.sonifex.co.uk info@independentaudio.com





Equipped with a broad range of tools for end-to-end multimedia workflows, the newest version of Radio-Assist now extends beyond traditional broadcasting by allowing users to prepare publication at an early stage of the workflow. Publication is prepared at the same level as the on-air thanks to new planning tools. It integrates with Netia's Media Asset Management system for all media: video, images, texts and audio. It also offers an automatic publishing engine for all media as well as managing associated metadata and linked media.

> 866-638-4222; www.netia.net j.martin@netia.net



Sound system packages **Anchor Audio Communications/Portaco** Booth N6123

Xtreme: Xtreme is one of Anchor's loudest portable sound systems. The two wireless microphones allow users to roam the venue with clear sound. Press conferences, sporting events, movie screenings or remotes are just some of the possible uses for this powerful sound system.

800-262-4671; www.anchoraudio.com


Shively Labs®

Radio is our main line, not just a sideline. State-of-the-art design **Proven reliability** Cool and blue - no boring black or gray here!

> West us at Booth N6424 at NAB! NABSHOW April 20 - 23, 2009

P. O. Box 389, 188 Harrison Rd., Bridgton, Maine USA 04009 (207) 647-3327 (888) SHIVELY FAX (207) 647-8273 sales@shively.com www.shively.com

> - An Employee-Owned Company -ISO-9001:2000 Certified





Your passion for creating great radio got you where you are today. Now it's time to take advantage of the techniques and technologies at the NAB Show to ensure your programming will be heard everywhere your listeners are tomorrow. This is the ultimate venue for exchanging strategies and identifying sound solutions at the global level. And the smartest way to guarantee the programming you create reaches more consumers — at home, at work and at play.

At the NAB Show you'll find virtually every innovation driving production, editing, programming, transmission, ad sales and new media solutions

for your thriving radio enterprise. Visit the unparalleled exhibit floor to see, touch and test advanced technologies that enable HD, live audio streaming, video archiving/streaming, revenue-generating web sites and more. Then experience a wealth of hands-on educational opportunities presented by top talent, producers, advertising managers, PDs and web developers, the stars influencing today's best radio content.

Join professionals who share your passion for radio excellence at the NAB Show this year. For more information, visit www.nabshow.com.



Conferences: April 18–23, 2009 / Exhibits: April 20–23 , Las Vegas Convention Center / Las Vegas, Nevada USA

www.nabshow.com



NABEXTra

Traffic/business system RCS Booth N5917

Aquira: Aquira is scalable from a single station to multi-station or multi-location broadcast groups. With a modern user interface, a user can open multiple logs at the same time and drag and drop spots from one log to another. Its report writing gives the user the power to create custom reports and save them with an easy-to-use Report Builder Tool. With Flexible Rate management, the user can maintain special control over each station. Powerful accounting functions generate a single invoice or send a group of invoices from a customized list at the click of a button.

914-428-4600; www.rcsworks.com



Booth N2502

HPX Series: HPX transmitters are available in analog FM-only or common amplification HD Radio versions, and incorporate an advanced transmitter control system. The compact design of the HPX transmitter utilizes matching amplifier and power supply cabinets



to minimize the footprint at the transmission facility. Its common architecture at all power levels simplifies the upgrade path for stations who wish to migrate from analog-only to an HD Radio common-amplification system or increase HD Radio broadcasting power to the proposed -10dB when needed.

800-622-0022; www.broadcast.harris.com broadcast@harris.com

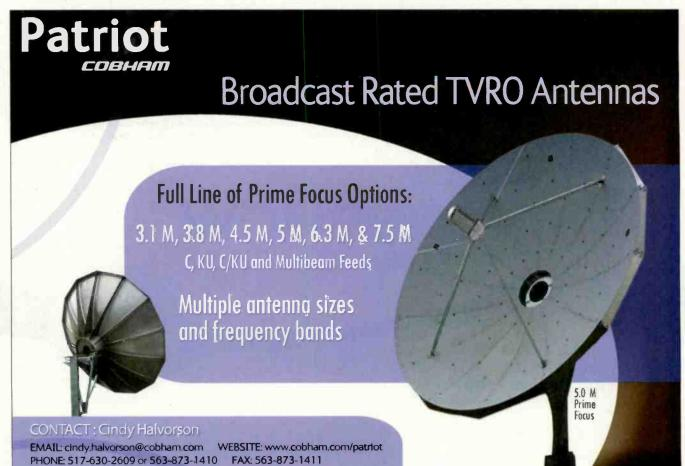



Digital audio cable Belden

Booth C6508

Brilliance AES/EBU: This single-pair cable is ideal for use in permanent installations of balanced-line analog or digital audio. In the presence of unbalanced signals, the addition of a balun will enable the cable to support many coax-based signal types, such as analog audio, S/PDIF digital audio and professional AES3-ID digital audio, as well as surveillance cameras.

800-BELDEN1; www.belden.com; info@belden.com





Automatic mixing controller Dan Dugan Sound Design Booth N2515

Model E-1: The Model E-1 automatic mixing controller handles multiple live mics without having to continually ride individual faders.

This eight-channel signal processor patches into the input insert points of an audio mixing console. It detects which mics are being used and makes fast, transparent cross-fades, freeing the mixer to focus on balance and sound quality instead of being chained to the faders. The Model E-1's voice-controlled crossfades track unscripted dialogue perfectly, eliminating cueing mistakes and late fade-ups while avoiding the choppy and distracting effects common to noise gates. Without the need for gating, a natural low-level room ambience is maintained.

415-821-9776; www.dandugan.com; dan@dandugan.com

Cavity backed antenna

Propagation Systems Inc Booth C23

PSI CB Series: The PSI CB series cavity backed broadband antenna is optimum for a single station or multiple stations. This antenna features a wide band dipole element that excites a cavity resonator, maximum beam control, extremely low VSWR and a uniform pattern with flat response across a wide band of frequencies. This antenna may be arranged for an omnidirectional or directional pattern. In the omni mode, circularity is ± 2.0 dB or better. Made of marine brass, copper and Teflon, this antenna is rugged and accepts deicers or radomes for environmental protection. The cavity itself is a galvanized welded mesh. Because of the extremely wide band frequency response offered by this antenna, the total number of frequencies is limited only by the total input power.

814-472-5540; www.psibroadcast.com; sales@psibroadcast.com

Portable surround sound mixing system

Booth N6129
Headzone PRO XT: As with

the original Headzone system, Headzone PRO XT utilizes current DSP technology to provide



superior headphone-based 5.1 surround sound reproduction. It also offers a unique patented ultrasonic-headtracking system, which locates the orientation of the listener's head with respect to the source material and adjusts the audio accordingly. Headzone PRO XT allows complete freedom of movement. The PRO XT includes enhanced headtracking functionality by providing more routing possibilities (left/right and front/back) in the software control panel. Also new to the PRO XT are added XLR inputs, an adjustable communication input with volume control, and a second headphone output. The Headzone PRO XT also allows for three individual user presets to be directly accessed through buttons on the unit's front panel and includes an adjustable, password protected limiter for hearing protection.

800-293-4463; www.heyerdynamic-usa.com; info@beyerdynamic-usa.com

Heliax connectors

ERI-Electronics Research Booth C1307

HJ4-50, HJ5-50, HJ9-50: ERI expands its line of air Heliax coaxial cable connectors with the introduction of an HJ4-50 ($^{1}/_{2}$ " cable) to $^{7}/_{8}$ " EIA connector, HJ5-50 ($^{7}/_{8}$ " cable) to $^{7}/_{8}$ " EIA connector, and HJ9-50 (5 " cable to 6 " EIA connector. With these additions, ERI now offers the full range of broadcast connectors for Heliax air-dielectric coaxial cable. ERI maintains a 30,000-square-foot stock area housing an inventory of standard components and accessories for coaxial cable and rigid transmission line systems. In cases of emergency, these items can generally be ordered for next day delivery to any transmission facility within the United States.

812-925-6000; www.ERlinc.com; sales@ERlinc.com



BURLI. NEWSROOM SYSTEM SOFTWARE.

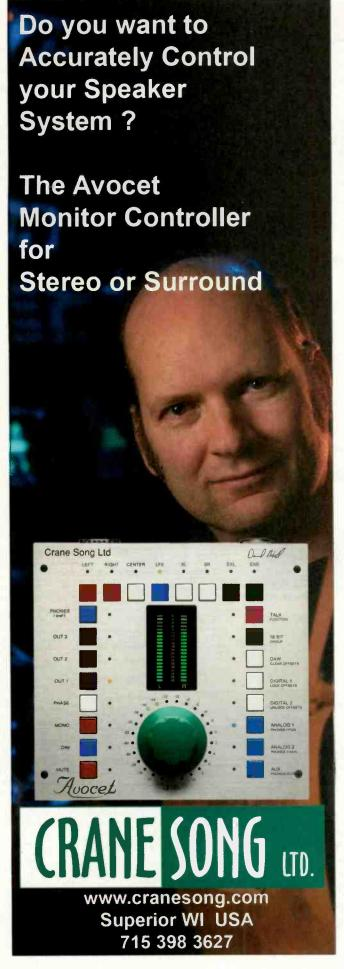
- news data Ingest and management, including rss and xml feeds
- newscast/rundown management
- e-mail and fax ingest and management
- audio ingest, recording, editing and play-to-air
- rádlo prompter
- assignments management
- contacts database
- xml export to websites/new media platforms

Burll's reliability, ease-of-use and state-of-the-art features make it a leading choice for radio newsrooms around the world and across America, Including the largest all-news newsrooms in the country's top markets.

TO FIND OUT HOW BURLI CAN WORK FOR YOU...

www.burli.com

info@burli.com | +1.604.684.3140





Bluekeeper: Bluekeeper sends mic and line level signals to a wireless phone while maintaining

separation between the local voice and the caller. The stereo output jack on the back of the unit provides the sending voice on one channel and only the caller's voice on the other channel. The balanced XLR output jack contains only the caller's voice. Bluekeeper pairs to a cell phone like a Bluetooth wireless headset. Bluekeeper also pairs to Bluetooth-equipped sound cards and music players in full bandwidth stereo A2DP mode. The 3.5mm stereo line input jack allows recordings to be sent into the Bluetooth device. The 3.5mm stereo line output jack provides the full bandwidth send mix on the left channel and Bluetooth caller audio on the right channel. The headphone output provides a mix of the XLR input, 3.5 mm input and Bluetooth audio.

800-552-8346; www.jkaudio.com; info@jkaudio.com

Mobile recording studio **VocalBooth.com**

Booth SL9612

VB Mobile Studio: The 20' VB Mobile Studio includes a control room, vocal booth and a performance space. This studio is housed in a large trailer that can be hauled behind any tour bus or heavy duty pickup truck. This smaller option utilizes a slide-out expansion system adding more than 30 percent



more space to the trailer. There are also 30' and 40' VB Mobile Studio trailers available. The much larger 53' VB Mobile Studio is housed in a full 18-wheeler truck trailer with a slide-out feature and includes a restroom, mini bar, lounge, vocal booth, control room and performance space. Each studio is fully customizable including interior design choices and exterior trailer graphics. Each size abounds with options related to temperature control, cable conduits, custom lighting and other luxury amenities.

541-330-6045; www.vocalbooth.com




IBOC FM translator Larcan Booth C2616

Encore Series: Incorporating TV transmitter amplifier designs and applying them to digital radio, the Encore IBOC FM Translator delivers a high-quality digital FM radio quality sound. Highly linear amplifiers and custom designed IF filtering enable optimum reception and output power in digital operation. Integrating filtering and new linear conversion technologies, the Encore Series of translators takes the digital FM signal and translates/repeats it, keeping the IBOC digital signal intact. The result is an IBOC FM translator that delivers the original analog FM signal and the digital portion of the signal together to an audience. The Encore Series is available from 25W to 250W.

303-665-8000; www.larcan.com; pphillips@larcan.com

Pushbutton switches NKK Switches Booth N2816

GB2 Series: With a footprint of just 7mm high, 7mm wide and 2.5mm thick, the GB2 Series of ultra thin and



ultra miniature pushbutton switches are suited for high density PCB mounting and other applications where board space is at a minimum. These switches are also suitable for block or ganged mounting. The GB2 Series features off-center plungers that further facilitate mounting in tight spaces, and the unique plunger design also helps prevent accidental actuation. These switches are momentary circuit, single pole-single throw and feature an off momentary on configuration. They carry a rating of 0.4Vac maximum at 28Vac/dc maximum and their mechanical and electrical life is recommended for 50,000 operations minimum. They can be ordered in straight PC, straight PC with support bracket and right angle bracketed PC in a single or double switch mounted configuration.

480-991-0942; www.nkkswitches.com; sales@nkkswitches.com

PC-free audio streaming Barix Technology Booth N8036

Radiobox Pro: This PC-free, two-channel encoding/decoding solution is based on a Barix audio-over-IP electronic architecture. The IP-based platform is ideal for broadcasters seeking reliable STL and IP transport. The 1RU rack-mountable box adds XLR and AES/EBU connections, full-duplex capability and support of uncompressed audio data throughout the transport chain. In addition to STL, Radiobox Pro can be used for solid-state audio playout in the broadcast studio or at the transmission tower. It adds a built-in Compact Flash card slot to store standby programming in the event the live connection is temporarily lost. The presence of the card slot marks a significant design change from the previous version, which included a USB slot for program redundancy. The Barix Instreamer/Exstreamer audio-over-IP technology enables automatic reconnection to the live stream once the connection is back online. Radiobox Pro offers multiple local and remote control options including access to the Radiobox interface from 3G mobile.

866-815-0866; www.harix.com; info@barix.com

Automatic AC power controller Henry Engineering



Booth N8215

Powerswitch: This automatic failsafe ac power controller switches ac power to backup equipment if main equipment fails. Powerswitch

was developed for use with Arbitron PPM encoders. If a PPM Monitor is used, the Powerswitch will automatically switch to the backup PPM encoder if the main encoder fails. This redundancy with automatic backup ensures that radio stations never lose ratings data in the event of a fault with their main PPM encoder. Powerswitch can also be used as a remote rebooter, to reboot a PC at a transmitter site or other remote location. It can also be used in any application where ac power needs to be remotely turned on or off.

626-355-3656; www.henryeng.com; info@henryeng.com



NAB Sessions

Radio Highlights of the Broadcast Engineering Conference

	April 18 8 a.m 9 a.m.	Digital Transmission 101 Part 1	THE REAL PROPERTY.
Ę	9 a.m 9:10 a.m.	Opening Remarks	
Sitio	9:10 a.m 9:55 a.m.	Digital Transmission 101 Part 2	
shop	9:55 a.m 10:40 a.m.	IBOC Performance: The 1% or 10% Solution	
orks	10:30 a.m 11 a.m.	IBOC's Opportunities	
S. Dig	11 a.m 11:35 a.m.	Five Good Reasons to use a Tube for High Power FM+HD Radio	S219
SBE Ennes Workshop Continuing the Digital Transition	11:35 a.m 12:10 p.m.	DTV Transmission Status	
	1:10 p.m 2:40 p.m.	Implementing Mobile/Handheld	
	2:40 p.m 3:30 p.m.	Improving DTV and Mobile TV Coverage through On-Channel and Translator Technologies	No.
	3:30 p.m 4:10 p.m.	DTV Maximization: The Value of the Power	13-21
	4:10 p.m 5 p.m.	Antenna Choices for Digital Systems	
day, Apr			Room
	9 a.m 9:30 a.m.	Broadcast Engineering Conference Opening	S219
s si	9:30 a.m 10 a.m.	On-Channel Repeater Implementation for HD Radio Coverage Improvement	TO THE
Implemetations & Improvements Part I	9:30 a.m 10 a.m.		
over art I	10 a.m 10:30 a.m.	Report from Brazilian Association of Broadcasting on the Tests Results In AM and FM Stations using the IBOC Standard	S226/S2
pler nor	10:30 a.m 11 a.m.	High-Power, Common Amplification of FM+HD Radio Transmissions with Elevated Sideband Levels	100
폰 <u>~</u>	11 a.m 11:30 a.m.	FM+IBOC Broadcast Systems Arch tecture Considerations for Single Frequency Networks	
	1 p.m 1:30 p.m.	HD Radio in Romania	
is &	1:30 p.m 2 p.m.	FM Radio Reception in the DC Market for Various IBOC Power Levels	
entation ents P	2 p.m 2:30 p.m.	Optimizing Analog + HD Radio Transport Over an Existing 950MHz STL Channel	
enta	2:30 p.m 3 p.m.	IBOC Combining Schemes for 10dE Injection	S226/S2
leme over	3 p.m 3:30 p.m.	Field Reconfigurable HD Radio Combiner Provides a Path Forward	
Implementations & mprovements Part I	3:30 p.m 4 p.m.	Centralized and Multipoint Content Management and Control of HD Radio Networks via HD Protocol over IP	
	4 p.m 4:30 p.m.	FM Digital Radio Power Increase - An Update	
	3 p.m 6 p.m.	The Consumer Experience	S219
	5 p.m 6:30 p.m.	Broadcast Engineering Conference Reception	\$224/\$2
nday, Ap	oril 20		Faces
gui 1	10:30 a.m 11 a.m.	Internet Protocol without the Internet Deployment of IP Audio without Compromises	
ngineering Forum Part I	11 a.m 11:30 a.m.	Data Delivery Capacity over FM	
Engir Fo	11:30 a.m 12 noon	Virtual LAN (VLAN) Segmentation for Radio Broadcasters, What your Network Administrator Needs to Know	
ш	1 p.m 1:30 p.m.	Leveraging Standard IP Protocols for Audio Sharing	S22
Ę	1:30 p.m 2 p.m.	CleanerYet Still Loud!	
Engineering Forum Part II	100	20 Things You Should Know Before Migrating Your Audio Links to IP	
grin =	2 p.m 2:30 p.m.		
art	2:30 p.m 3 p.m.	Next Generation Radio Networks	
ign:	3 p.m 3:30 p.m.	Microcasting – Applying Automation with Customization to Radio Station Affiliates	
Radio F	3:30 p.m 4 p.m.	Send a High Quality Audio Feed From Anywhere	
Rac	4:30 p.m 5 p.m.	Practical Strategies for Effective Remote PPM Monitoring	
	5 p.m 5:30 p.m.	Tests of Digital Radio Broadcasting Potential to Cover a Large Area (Alaska) with Shortwave Signals	
	orii 21		Room
		From Comment of the AM Development Transmitter of the Comment	
	9 a.m 9:30 a.m.	Energy Conservation in AM Broadcast Transmitters using Carrier Control Algorithms	No. of Lot
	9 a.m 9:30 a.m. 9:30 a.m 10 a.m.	Got Green? The Engineer's Guide	250
	9 a.m 9:30 a.m. 9:30 a.m 10 a.m. 10 a.m 10:30 a.m.	Got Green? The Engineer's Guide The Application of Software-Defined Fadio Technology to Multi-Standard Waveform Generation for TV and Radio	S228
Technologies for Radio	9 a.m 9:30 a.m. 9:30 a.m 10 a.m. 10 a.m 10:30 a.m. 10:30 a.m 11 a.m.	Got Green? The Engineer's Guide The Application of Software-Defined Fadio Technology to Multi-Standard Waveform Generation for TV and Radio Using the Resource Description Framework (RDF) to Simblify Content Management	S228
Technologies for Radio	9 a.m 9:30 a.m. 9:30 a.m 10 a.m. 10 a.m 10:30 a.m. 10:30 a.m 11 a.m. 11 a.m 11:30 a.m.	Got Green? The Engineer's Guide The Application of Software-Defined Fadio Technology to Multi-Standard Waveform Generation for TV and Radio Using the Resource Description Framework (RDF) to Simblify Content Management Implications of increasing Man Made Noise Floor levels on Radio Broadcasting	S228
	9 a.m 9:30 a.m. 9:30 a.m 10 a.m. 10 a.m 10:30 a.m. 10:30 a.m 11 a.m. 11 a.m 11:30 a.m.	Got Green? The Engineer's Guide The Application of Software-Defined Fadio Technology to Multi-Standard Waveform Generation for TV and Radio Using the Resource Description Framework (RDF) to Simblify Content Management Implications of increasing Man Made Noise Floor levels on Radio Broadcasting Same Basket - Different Eggs	
New Technologies for Radio	9 a.m 9:30 a.m. 9:30 a.m 10 a.m. 10 a.m 10:30 a.m. 10:30 a.m 11 a.m. 11 a.m 11:30 a.m. 11:30 a.m 12 noon 12:30 p.m 2 p.m.	Got Green? The Engineer's Guide The Application of Software-Defined Fadio Technology to Multi-Standard Waveform Generation for TV and Radio Using the Resource Description Framework (RDF) to Simblify Content Management Implications of increasing Man Made Noise Floor levels on Radio Broadcasting Same Basket – Different Eggs Radio Luncheon	
New Technologies for Radio	9 a.m 9:30 a.m. 9:30 a.m 10 a.m. 10 a.m 10:30 a.m. 10:30 a.m 11 a.m. 11 a.m 11:30 a.m. 11:30 a.m 12 noon 12:30 p.m 2 p.m. 1 p.m 1:30 p.m.	Got Green? The Engineer's Guide The Application of Software-Defined Fadio Technology to Multi-Standard Waveform Generation for TV and Radio Using the Resource Description Framework (RDF) to Simblify Content Management Implications of increasing Man Made Noise Floor levels on Radio Broadcasting Same Basket – Different Eggs Radio Luncheon HD Radio Combining – a New Solution to an Old Challenge	
New Technologies for Radio	9 a.m 9:30 a.m. 9:30 a.m 10 a.m. 10 a.m 10:30 a.m. 10:30 a.m 11 a.m. 11 a.m 11:30 a.m. 11:30 a.m 12 noon 12:30 p.m 2 p.m. 1 p.m 1:30 p.m.	Got Green? The Engineer's Guide The Application of Software-Defined Fadio Technology to Multi-Standard Waveform Generation for TV and Radio Using the Resource Description Framework (RDF) to Simblify Content Management Implications of increasing Man Made Noise Floor levels on Radio Broadcasting Same Basket – Different Eggs Radio Luncheon HD Radio Combining – a New Solution to an Old Challenge An AM Directional Antenna and HD Radio	
New Technologies for Radio	9 a.m 9:30 a.m. 9:30 a.m 10 a.m. 10 a.m 10:30 a.m. 10:30 a.m 11 a.m. 11 a.m 11:30 a.m. 11:30 a.m 12 noon 12:30 p.m 2 p.m. 1 p.m 1:30 p.m. 1:30 p.m 2 p.m. 2 p.m 2:30 p.m.	Got Green? The Engineer's Guide The Application of Software-Defined Fadio Technology to Multi-Standard Waveform Generation for TV and Radio Using the Resource Description Framework (RDF) to Simblify Content Management Implications of increasing Man Made Noise Floor levels on Radio Broadcasting Same Basket – Different Eggs Radio Luncheon HD Radio Combining – a New Solution to an Old Challenge An AM Directional Antenna and HD Radio The NRSC IBOC Mask Measurement Guideline G201	
New Technologies for Radio	9 a.m 9:30 a.m. 9:30 a.m 10 a.m. 10 a.m 10:30 a.m. 10:30 a.m 11 a.m. 11 a.m 11:30 a.m. 11:30 a.m 12 noon 12:30 p.m 2 p.m. 1 p.m 1:30 p.m. 1:30 p.m 2 p.m. 2 p.m 2:30 p.m. 2:30 p.m 3 p.m.	Got Green? The Engineer's Guide The Application of Software-Defined Fadio Technology to Multi-Standard Waveform Generation for TV and Radio Using the Resource Description Framework (RDF) to Simblify Content Management Implications of increasing Man Made Noise Floor levels on Radio Broadcasting Same Basket – Different Eggs Radio Luncheon HD Radio Combining – a New Solution to an Old Challenge An AM Directional Antenna and HD Radio The NRSC IBOC Mask Measurement Guideline G201 Real World Installation of AM HD Radio	Barro
New Technologies for Radio	9 a.m 9:30 a.m. 9:30 a.m 10 a.m. 10 a.m 10:30 a.m. 10:30 a.m 11 a.m. 11 a.m 11:30 a.m. 11:30 a.m 12 noon 12:30 p.m 2 p.m. 1 p.m 1:30 p.m. 1:30 p.m 2 p.m. 2 p.m 2:30 p.m. 2:30 p.m 3 p.m. 3:30 p.m 4 p.m.	Got Green? The Engineer's Guide The Application of Software-Defined Fadio Technology to Multi-Standard Waveform Generation for TV and Radio Using the Resource Description Framework (RDF) to Simblify Content Management Implications of increasing Man Made Noise Floor levels on Radio Broadcasting Same Basket – Different Eggs Radio Luncheon HD Radio Combining – a New Solution to an Old Challenge An AM Directional Antenna and HD Radio The NRSC IBOC Mask Measurement Guideline G201 Real World Installation of AM HD Radio Easing the Transition to AM HD: Tools and Techniques to Help the Broadcaster	Barro
New	9 a.m 9:30 a.m. 9:30 a.m 10 a.m. 10 a.m 10:30 a.m. 10:30 a.m 11 a.m. 11 a.m 11:30 a.m. 11:30 a.m 12 noon 12:30 p.m 2 p.m. 1 p.m 1:30 p.m. 1:30 p.m 2 p.m. 2 p.m 2:30 p.m. 2:30 p.m 3 p.m. 3:30 p.m 4 p.m. 4 p.m 4:30 p.m.	Got Green? The Engineer's Guide The Application of Software-Defined Fadio Technology to Multi-Standard Waveform Generation for TV and Radio Using the Resource Description Framework (RDF) to Simblify Content Management Implications of increasing Man Made Noise Floor levels on Radio Broadcasting Same Basket – Different Eggs Radio Luncheon HD Radio Combining – a New Solution to an Old Challenge An AM Directional Antenna and HD Radio The NRSC IBOC Mask Measurement Guideline G201 Real World Installation of AM HD Radio Easing the Transition to AM HD: Tools and Techniques to Help the Broadcaster High-level IBOC Combining Using Filters	Barro
Technologies for Radio	9 a.m 9:30 a.m. 9:30 a.m 10 a.m. 10 a.m 10:30 a.m. 10:30 a.m 11 a.m. 11 a.m 11:30 a.m. 11:30 a.m 12 noon 12:30 p.m 2 p.m. 1 p.m 1:30 p.m. 1:30 p.m 2 p.m. 2 p.m 2:30 p.m. 2:30 p.m 3 p.m. 3:30 p.m 4 p.m.	Got Green? The Engineer's Guide The Application of Software-Defined Fadio Technology to Multi-Standard Waveform Generation for TV and Radio Using the Resource Description Framework (RDF) to Simblify Content Management Implications of increasing Man Made Noise Floor levels on Radio Broadcasting Same Basket – Different Eggs Radio Luncheon HD Radio Combining – a New Solution to an Old Challenge An AM Directional Antenna and HD Radio The NRSC IBOC Mask Measurement Guideline G201 Real World Installation of AM HD Radio Easing the Transition to AM HD: Tools and Techniques to Help the Broadcaster	S228 Barron S228

Vednesday,	April 22		Room
	8 a.m 9 a.m.	Broadcast Engineering Conference Wednesday Breakfast	S228
New AM Technical Rules	10 a.m 10:30 a.m.	Feld Measurements for AM Modeling	S228
	10:30 a.m 11 a.m.	New AM Technical Rules - Panel Discussion	
Disaster reparedness and Public Alerting	9 a.m 9:30 a.m.	Access to Emergency and Non-Emergency Broadcast Information for People with Disabilities	N231/N23
	10 a.m 10:30 a.m.	National VSAT -Safety Net	
	10:30 a.m 11 a.m.	One-Seg Technologies for Emergency Warning Services based on Digital Terrestrial Television Broadcasting	
and and A	11 a.m 11:30 a.m.	Emergency Preparedness: Essential Elements for Business Continuity When Disasters Strike	
ā	11:30 a.m 12 noon	Predictable, Certain and Greer - Ensuring Reliable Power and Green Systems at TV Facilities and Transmitter Sites	
	10:30 a.m 3:30 p.m.	NABEF Career Day	Ballroom C
Towers & ransmission Systems Part I	11 a.m 11:30 a.m.	Tower Failures Resulting from Hidden Galvanic Corrosion	
Towe Transn Syst Pa	11:30 a.m 12 noon	Application of High Power Radio Frequency Loads and Attenuators in Digital Broadcast Systems	
	12 noon - 1:45 p.m.	Technology Luncheon	Barron
	2 p.m 2:30 p.m.	The Application of New LD-MOS Technology to a UHF Multimedia Transmitter Design	S228
ers & Transmission Systems Part II	2 p.m 2:30 p.m.	The New FCC Rules for Distributed Transmission Systems (DTS)	
isim III	3 p.m 3:30 p.m.	DTV Transmission Status	
sans s Pa	3:30 p.m 4 p.m.	Peak Power Ratings for Transmission Line Carrying Multi-Channel OFD ✓ Broadbasts	
& Tr	4 p.m 4:30 p.m.	Improved Lightning Protection for Radio Transmitter Stations	
Towers Syst	4:30 p.m 5 p.m.	New Consensus Standards for Construction Rigging and Protocol	
	5 p.m 5:30 p.m.	Transmission Systems for Mobile TV	
	5:30 p.m 6 p.m.	DVB-T2 deployment and impacts	
	6 p.m 8 p.m.	Amateur Radio Operator's R∋ceptlon	Ballroom B
iursday, A	pril 23		Room
	8 a.m 9 a.m.	Broadcast Engineering Conference Thursday Breakfast	S228



Digilink-Xtreme Automation

Read what our users say about Xtreme automation...

WZOC FM / WTCA AM, Plymouth, Indiana "The things I love about Xtreme are its reliability and simplicity. Xtreme runs circles around other automation systems. I have had the Xtreme for over 4 years and have never needed a service call."

Jim Kunze, Station Manager

KWCL FM, Oak Grove, Louisiana
"We love the system. I don't know
why you would go with anything
else. Easy to program, very responsive. I recommend it."
Ivy Robinson, Owner

WFIW AM & FM, Fairfield, Illinois
"Once I did the original install I
didn't have to do anything at all.
It's easy to use and it doesn't take
a lot to keep it going. I've got
three here."
Kirk Wallace

KLAM AM / KCDV FM, Cordova, Alaska "It works! It works smoothly. It's solid. It doesn't crash. I like the games feature!"

J.R. Lewis, President & GM

Join the hundreds of others on air with Digilink-Xtreme, the best automation system in Radio. Full featured, it is easy to install, use, and maintain. Best of all, it is easy to buy. Choose from either the no contract \$100 per month 'Solutions Program' or buy 'Xtreme-Complete' outright for only \$6,500.

With the \$100 per month 'Solutions Program,' you receive Xtreme software (On Air, Production, & Scheduling) and "Bridge" hardware PLUS training, support, and upgrades for your ENTIRE radio station. You supply the PCs or we can supply them for you. For less than the cost of a good cell phone contract you can be on air tomorrow with Xtreme, the best automation system in Radio.

With 'Xtreme-Complete' for \$6,500, you purchase a complete system ready for air: DELL business PC, Arrakis 'Bridge', and Xtreme software for on air, production, scheduling, voice tracking and more. The system comes with a full year of the 'Solutions Program' with training, support, upgrades, and next business day 'Bridge' replacement if it should fail. The DELL PC comes with 3 years of next business day, on site service from DELL.

Order your system today and receive it tomorrow, call us at 970-461-0730 ext 309



'Xtreme-Solution' \$100 per month

Windows PC

supply your own
 Windows PC and receive...

Arrakis 'Bridge' Radio Station interface

- Dual sound cards for Program and Cue
- 16 input stereo switcher for Program & Record
 - Logic for 16 satellite sources

Arrakis Solutions Support program

- Free Telephone training
- Free Training at Factory studios
 - Free Telephone support
 - Free software updates
- Free hardware service on Arrakis Bridge

For less than the cost of a good cell phone program you can be on the monthly

Xtreme Solutions Program

'Xtreme- Complete' \$6,500 purchase

Dell Optiplex Business PC

- Windows XP-Pro
- 3 year on site Dell support

Arrakis 'Bridge' Radio Station interface

- Dual sound pards for Program and Cue
- 16 input stereo switcher for Program & Record
 - Logic for 16 satellite sources

1 Year Arrakis Solutions Support program

- Free Telephone training
- -Free Training at Factory studios
 - Free Telephone support
 - Free software updates
- Free hardware service on Arrakis Bridge



800.426.8434 www.bswusa.com

he link from the studio to the transmitter is a criticial, but often overlooked part of the transmission system. There are generally two options: wired or wireless. There are some common reasons behind building a wireline STL system as opposed to using a radio system:

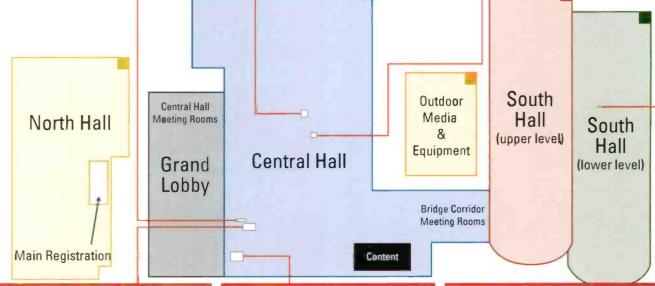
- A move to a new studio location where there is no line-of-sight to the transmitter.
- A move where there aren't any channels in the 950MHz band that can be coordinated.
- The radio station already has a radio link established, but wants a wireline STL as an alternate or backup.
- The station has data or program audio (such as a satellite receiver) that needs to be backhauled from the transmitter site.

There could easily be additional reasons, but these offer a good foundation. I'll look at what is available in the equipment marketplace for wireline STLs in the categories of what we used to call audio loops; equipment that makes use of T1; and finally, I'll expand the capability greatly and see how to use T3.





whirlwind









Step up to a Crown

EROWN BROADCAST

- FM Transmitters from 30 watts to 10kW with optional built in audio processor
- FM Translators with built in receivers
- Frequency agile from the front panel
- 3-Year warranty
- Compact—small footprint
- Low power (up to 600 watts) able to now monitor VSWR and control power via remote control.




Current Crown Users—You can take advantage of Crown Broadcast's exclusive unit upgrade program. With this program you will be able to send in your current functioning Crown product and have the unit renewed to like-new condition complete with 2-year warranty. You can also have the units powered up from 30w to 300w and from 100w to 300w. Upgrades are also available for the receiver board and audio processor. This program allows for a long-term investment in your current product without the investment in a new product.

Kathrein, Scala Division	
Kay Industries KD Kanopy	
Killer Tracks	
Kings Electronics	C 9518
Kintronic LabsKLZ Innovations	
Kowa	
KPFF Consulting Engineers	
Kramer Electronics Stroma Telecom	
LAN International	N5617
Larcan	
_awson & Associates/Architects	
LBA Technology	
LEA International/Transtector Leader Instruments	
Lectrosonics	N5223
Linear Acoustic	
Liquid Compass Location Sound	
Logitek	N7124
LP Technologies Magnum Towers	
MAM-A (formerly Mitsui)	
Marketec	OE103
Marshall Electronics Master Source Music Catalog	C 8908
Masterclock	N3418
Maxel Communications	
Mayah Communications Medical Coaches	OE407
Megatrax Prod. Music N7221,	SL 9811
Micro Communications (MCI) Microboards Technology	C 1312
Microsoft	
Middle Atlantic Products	SU 4408
Minnetonka Audio Software Mohawk	
Mole-Richardson	C 8625
Moseley Associates	
Multidyne	
Musicam USA	
Myat Myers Information Systems	C 2022
Nagra	N2514
NATE National Semiconductor	
Nautel	N7016
Nemal Electronics Netia Digital Audio	
Neural Audio	
Neutrik	
NKK Switches	N2816 St 10515
Noren Products	
Norsat International	
Oldcastle Precast Communication	
Omnia Audio	
Omnimusic	
OMT Technologies	N8420
Optical Cable	
Opus 1 Production Music Library	
Orban	
Overly Door	
Panasonic	, C 3712
Paragon Towers	
Pelican Products	.C11737
Penton MediaL15, Perdue Acoustics	SL 7609
Phasetek	
Phillystran	N6735
Potomac Instruments	
Prime Image	. C10720
Primera Technology Prism Media Products	
Pristine Systems	
Production Hub	C 7206
Protessional Sound Propagation Systems Inc	
Prosonic	SU 9924B
PTEK Qualis Audio	
Quantum	.SL 2509
Radian/Rohn Radio Advertising Bureau	
Radio magazine L15,	SL 7609
Radio Systems	N6512
RadioTraffic.com	
RDL (Radio Design Labs)	N8125

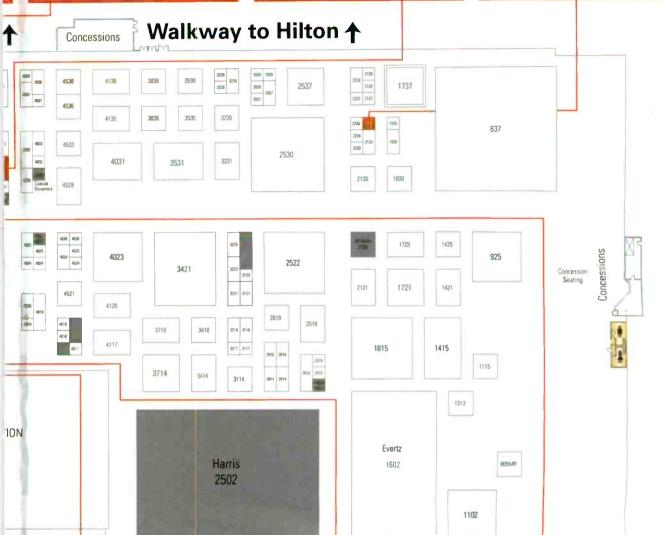
Redding Audio	
. to day g . to droit	N8217
Rees Associates, Inc.	.SU 1617
RFS Broadcast	C 2315
Richardson Electronics	C 1736
Richland Towers	C 1807
Rimage	
Rocket Network	
Roland	
R-Quest Technologies	.SI 8226
RTW Radio-Technische Werkstatt	
RVR	N3231
Rymsa	C1312A
Sabre Towers and Poles	N4518
Sage Alerting	
Samson Technologies	
Satellite Engineering	
Scheduall	SI 1606
Sencore C 8546E, N2530	SI 14412
Sennheiser Electronic	
Seratel Technology	
SES Americom	
Shively Labs	N6424
Shure	N4529
Sierra Automated Systems	N8511
Small Tree Communications	
Smartsound Software	
SMPTE	L28
Solid State Logic	
Sonic Solutions	SI 4020
Sonifex	
Sonnet Technologies	
Sony	
Sony Creative Software	
Sound Devices	N5832
Sound Ideas	SL 9516
Soundproof Windows	
Spinner North America	
Staco Energy Products	N2814
Stainless/Doty Moore Tower Svcs	
Statmon Technologies	
Stream On	
Studer	
Studio Technologies	
Superior Broadcast	
Superior Electric	N8212
Sure Shot Transmissions	C 7037
Switchcraft	
SWR	
Synthax	N4838
TascamSL 1717	SL 8525
TBC Consoles	
TC Electronic	
TC Electronic	N4939
Techflex	N4939 C10722
Techflex	N4939 C10722 C10115
Techflex	N4939 C10722 C10115 N2522 .SU 8517
Techflex Techni-Tool Tektronix. Telecast Fiber Systems Telex Communications.	N4939 C10722 C10115 N2522 .SU 8517 C 7025
Techflex Techni-Tool Tektronix Telecast Fiber Systems Telex Communications Telos Systems	N4939 C10722 C10115 N2522 .SU 8517 C 7025 N7620
Techflex. Techni-Tool. Tektronix. Telecast Fiber Systems. Telex Communications. Telos Systems Tempest Fireco Towers.	N4939 C10722 C10115 N2522 .SU 8517 C 7025 N7620 C 7847
Techflex Techni-Tool Tektronix Telecast Fiber Systems Telex Communications Telos Systems Tempest Fireco Towers TFT	N4939 C10722 C10115 N2522 .SU 8517 C 7025 N7620 C7847 N5620
Techflex Techni-Tool Tektronix Telecast Fiber Systems Telex Communications Telos Systems Tempest Fireco Towers TFT. Thales Components & Subsystem	N4939 C10722 C10115 N2522 .SU 8517 C 7025 N7620 C 7847 N5620 as C 6048
Techflex Techni-Tool Tektronix. Telecast Fiber Systems Telex Communications Telos Systems Tempest Fireco Towers TFT Thales Components & Subsystem Thermo Bond Buildings	N4939 C10722 C10115 N2522 .SU 8517 C 7025 N7620 N7620 N5620 is C 6048 N5515
Techflex. Techni-Tool Tektronix. Telecast Fiber Systems. Telex Communications. Teles Systems Tempest Fireco Towers. TFT. Thales Components & Subsystem Thermo Bond Buildings. Thermodyne International	N4939 C10722 C10115 N2522 .SU 8517 C 7025 N7620 C 7847 N5620 SC 6048 N8515 C 9025
Techflex Techni-Tool Tektronix Teltronix Telecast Fiber Systems Telex Communications Telos Systems Tempest Fireco Towers TFT Thales Components & Subsystem Thermo Bond Buildings Thermodyne International Tieline Technology	N4939 C10722 C10115 N2522 N7620 N7620 N5620 as C 6048 N8515 C 9025 N8123
Techflex Techni-Tool Tektronix Telecast Fiber Systems Telex Communications Teles Systems Teles Systems Tempest Fireco Towers TFT Thales Components & Subsystem Thermo Bond Buildings Thermodyne International Tieline Technology Tower Consultants	N4939 C10722 C10115 N2522 SU 8517 N7620 C 7025 N7620 C 7847 N5620 is C 6048 N8515 C 9025 N8123 C 3007
Techflex Techni-Tool Tektronix Teltronix Telecast Fiber Systems Telex Communications Telos Systems Tempest Fireco Towers TFT Thales Components & Subsystem Thermo Bond Buildings Thermodyne International Tieline Technology	N4939 C10722 C10115 N2522 SU 8517 C 7025 N7620 C 7847 N5620 S C 6048 N8515 C 9025 N8123 C 3007 C 1118
Techflex Techni-Tool Tektronix Telecast Fiber Systems Telex Communications Teles Systems Tempest Fireco Towers TFT Thales Components & Subsystem Thermodyne International Tieline Technology Tower Consultants Tower Innovations Translantech Sound Transradio Sender Systeme	
Techflex. Techni-Tool Tektronix Telexast Fiber Systems. Telex Communications. Teles Systems Tempest Fireco Towers. TFT. Thales Components & Subsystem Thermo Bond Buildings Thermodyne International Tieline Technology. Tower Consultants Tower Innovations. Transradio Sender Systeme Trilithic	
Techflex. Techni-Tool Tektronix. Telecast Fiber Systems. Telex Communications. Teles Systems Tempest Fireco Towers. TFT. Thales Components & Subsystem Thermo Bond Buildings Thermodyne International Tieline Technology. Tower Consultants. Tower Innovations. Translantech Sound. Transradio Sender Systeme Trilithic TWR Lightling.	
Techflex Techni-Tool Tektronix Telexast Fiber Systems Telex Communications Telex Communications Telos Systems Tempest Fireco Towers TFT Thales Components & Subsystem Thermo Bond Buildings Thermodyne International Tieline Technology Tower Consultants Tower Innovations Translantech Sound Transradio Sender Systeme Tniithic TWR Lightling. Unimar.	N4939 C10722 C10115 N2522 SU 8517 C 7025 N7620 C 7025 N5620 N5620 N8125 C 9025 N8125 C 3007 C 1118 N8125 N81
Techflex. Techni-Tool Tektronix Telexast Fiber Systems. Telex Communications. Teles Systems Tempest Fireco Towers. TFT. Thales Components & Subsystem Thermo Bond Buildings Thermodyne International Tieline Technology. Tower Consultants Tower Innovations. Transradio Sender Systeme Trilintic TVM Lightling. Unilmni-tech Software	
Techflex. Techni-Tool Tecktronix. Telecast Fiber Systems. Telex Communications. Teles Systems Tempest Fireco Towers. TFT. Thales Components & Subsystem Thermo Bond Buildings Thermodyne International Tieline Technology. Tower Consultants. Tower Innovations. Translantech Sound. Transradio Sender Systeme Trinithic TWR Lighting. Unimar. Unimil-tech Software VCS Engineering.	
Techflex. Techni-Tool Techronix Teleronix Telecast Fiber Systems. Teles Communications. Teles Systems Tempest Fireco Towers. TFT. Thales Components & Subsystem Thermodyne International Tieline Technology Tower Consultants. Tower Innovations. Translantech Sound Transradio Sender Systeme Trilithic TWR Lighting. Unlimar. Unlimi-tech Software VCS Engineering. Veetronik	
Techflex. Techni-Tool Tektronix Telexast Fiber Systems. Telex Communications. Teles Systems Tempest Fireco Towers. TFT. Thales Components & Subsystem Thermo Bond Buildings Thermodyne International Tieline Technology. Tower Consultants Tower Innovations. Transradio Sender Systeme Trilithic TVR Lightling. Unilmar. Unilmi-tech Software VCS Engineering. Veetronix Vinpower Digital.	
Techflex. Techni-Tool Techronix Teleronix Telecast Fiber Systems. Telex Communications. Teles Systems Tempest Fireco Towers. TFT. Thales Components & Subsystem Thermodyne International Tieline Technology. Tower Consultants. Tower Innovations. Translantech Sound. Transradio Sender Systeme Trilithic TWR Lighting. Unilmar. Unilmi-tech Software VCS Engineering. Veetronix Vinpower Digital. VocalBooth.com. Vorsis.	
Techflex. Techni-Tool Tecktronix Telexast Fiber Systems. Telex Communications. Teles Systems Tempest Fireco Towers. TFT. Thales Components & Subsystem Thermo Bond Buildings Thermodyne International Tieline Technology. Tower Consultants Tower Innovations. Transradio Sender Systeme Trilinhic TVR Lightling. Unilmar. Unilmi-tech Software VCS Engineering. Vectronix Vinpower Digital. VocalBooth.com. Vorsis.	
Techflex. Techni-Tool Techronix Telexat Fiber Systems. Telex Communications. Teles Systems Tempest Fireco Towers. TFT. Thales Components & Subsystem Thermo Bond Buildings Thermodyne International Tieline Technology. Tower Consultants Tower Innovations. Transradio Sender Systeme Trilithic TWR Lighting. Unimar. Unimar. Unimar. Unimar. Vestronix Virpower Digital VocalBooth.com. Vorsis. V-Soft Communications. Ward-Beck Systems.	
Techflex. Techni-Tool Techronix Telex Communications Telex Communications Telex Communications Telex Systems Tempest Fireco Towers TFT Thales Components & Subsystem Thermo Bond Buildings Thermodyne International Tieline Technology Tower Consultants Tower Consultants Tower Innovations Translantech Sound Transradio Sender Systeme Trilithic TWR Lighting. Unimar Unlimi-tech Software VCS Engineering Veetronix Vinpower Digital VocalBooth.com. Vorsis V-Soft Communications Ward-Beck Systems Wegener Communications	
Techflex. Techni-Tool Techronix Teleronix Telecast Fiber Systems. Telex Communications. Teles Systems Tempest Fireco Towers. TFT. Thales Components & Subsystem Thermodyne International Tieline Technology. Tower Consultants. Tower Innovations. Translantech Sound. Transradio Sender Systeme Trilithic TWR Lighting. Unlimar. Unlimi-tech Software VCS Engineering. Vectronix Vinpower Digital. VocalBooth.com. Vorsis. V-Soft Communications. Ward-Beck Systems Wegener Communications. Wegener Communications. Wegener.	
Techflex. Techni-Tool Tecktronix Telexact Fiber Systems. Telex Communications. Teles Systems Tempest Fireco Towers. TFT. Thales Components & Subsystem Thermo Bond Buildings Thermodyne International Teline Technology. Tower Consultants Tower Innovations. Transradio Sender Systeme Trilithic TVR Lightling. Unimar. Unimil-tech Software VCS Engineering. Veetronix Vinpower Digital. VocalBooth.com. Vorsis. V-Soft Communications. Ward-Beck Systems Wegener Communications. Weeger. Wheatstone.	
Techflex. Techni-Tool Techronix Telex Communications. Telex Communications Telex Communications Telex Systems Tempest Fireco Towers. TFT. Thales Components & Subsystem Thermo Bond Buildings Thermodyne International Tieline Technology. Tower Consultants. Tower Consultants. Tower Innovations. Transradio Sender Systeme Trilithic TWR Lightling. Unimar. Unimar. Unimin-tech Software VCS Engineering. Veetronix Vinpower Digital. VocalBooth.com. Vorsis V-Soft Communications. Ward-Beck Systems Wegener Communications. Wenger. Wheatstone. Wheatstone.	
Techflex. Techni-Tool Techronix Teleronix Teleronix Telex Communications Telex Communications Teles Systems Tempest Fireco Towers TFT. Thales Components & Subsystem Thermo Bond Buildings Thermodyne International Tieline Technology Tower Consultants Tower Innovations Translantech Sound Transradio Sender Systeme Trilithic TWR Lightling. Unlimar. Unlimi-tech Software VCS Engineering. Veetronix Vinpower Digital VocalBooth.com. Vorsis V-Soft Communications Ward-Beck Systems Wegener Communications Wenger. Wheatstone. Whirlwind Whisper Room.	
Techflex. Techni-Tool Tecktronix Telexast Fiber Systems. Telex Communications. Teles Systems Tempest Fireco Towers. TFT. Thales Components & Subsystem Thermo Bond Buildings Thermodyne International Tieline Technology. Tower Consultants Tower Innovations. Transradio Sender Systeme Trilithic TVR Lightling. Unimar. Unimar. Unimi-Iech Software VCS Engineering. Veetronix Vinpower Digital VocalBooth.com. Vorsis V-Soft Communications. Ward-Beck Systems Wegener Communications. Wenger. Wheatstone. Whiriwind Whisper Room. Wideorbit. N702	
Techflex. Techni-Tool Tecktronix Telexast Fiber Systems. Telex Communications. Telex Systems Tempest Fireco Towers. TFT. Thales Components & Subsystem Thermo Bond Buildings Thermodyne International Tieline Technology Tower Consultants Tower Innovations. Transradio Sender Systeme Trilithic TWR Lighting. Unimar. Unimar. Unimi-tech Software VCS Engineering. Veetronix Vinpower Digital. VocalBooth.com. Vorsis. V-Soft Communications. Wegener Communications. Wegener Communications. Wenger. Wheatstone. Whirlwind Whisper Room. Wideorbit. N702 Willi-Burt	
Techflex. Techni-Tool Tecktronix Telexast Fiber Systems. Telex Communications. Teles Systems Tempest Fireco Towers. TFT. Thales Components & Subsystem Thermo Bond Buildings Thermodyne International Tieline Technology. Tower Consultants Tower Innovations. Transradio Sender Systeme Trilinhic Trush Lighting. Unilmar. Unilmi-tech Software VCS Engineering. Vectronix Vinpower Digital. VocalBooth.com. Vorsis. V-Soft Communications. Ward-Beck Systems Weegner Communications. Weegner Communications. Wheatstone. Whisper Room. Whisper Room. Wile-Burt Winnedia Software Wirecad.	
Techflex. Techni-Tool Techronix Telex Communications. Telex Communications. Telex Communications. Telex Systems Tempest Fireco Towers. TFT. Thales Components & Subsystem Thermo Bond Buildings. Thermodyne International Tieline Technology. Tower Consultants. Tower Consultants. Tower Innovations. Translantech Sound. Transradio Sender Systeme Trilithic TWR Lightling. Unimar. Unimin-tech Software VCS Engineering. Veetronix Vinpower Digital. VocalBooth.com. Vorsis V-Soft Communications. Ward-Beck Systems. Wegener Communications. Wenger. Wheatstone. Whitwind Whisper Room. Wideorbit. N702 Will-Burt. Winmedia Software	
Techflex. Techni-Tool Techronix Telex Communications. Telex Communications Telex Components & Subsystem Tempest Fireco Towers. TFT. Thales Components & Subsystem Thermo Bond Buildings Thermodyne International Tieline Technology Tower Consultants. Tower Consultants. Tower Innovations. Transradio Sender Systeme Trilithic TWR Lightling. Unilmar. Unilmar. Unilmar. Unilmi-tech Software VCS Engineering. Veetronix Vinpower Digital. VocalBooth.com. Vorsis V-Soft Communications. Ward-Beck Systems. Wegener Communications. Wenger. Wheatstone Whirlwind Whisper Room. Wideorbit. Winpower Software Will-Burt Winmedia Software Wirecad. Wireworks Wohler.	
Techflex. Techni-Tool Tecktronix Telexast Fiber Systems. Telex Communications. Teles Systems Tempest Fireco Towers. TFT. Thales Components & Subsystem Thermo Bond Buildings Thermodyne International Tieline Technology Tower Consultants Tower Innovations. Transraions Sender Systeme Trilinic Transratio Sender Systeme Trilinic TVR Lightling. Unlimar. Unlim	
Techflex. Techni-Tool Tecktronix Telexast Fiber Systems. Telex Communications. Teles Systems Tempest Fireco Towers. TFT. Thales Components & Subsystem Thermo Bond Buildings Thermodyne International Tieline Technology. Tower Consultants Tower Innovations. Transradio Sender Systeme Trilithic TWR Lightling. Unlimar. Unlimar. Unlimi-Iech Software VCS Engineering. Veetronix Vinpower Digital VocalBooth.com. Vorsis. V-Soft Communications. Ward-Beck Systems Wegener Communications. Wenger. Whisper Room. Whisper Room. Whisper Room. Whisper Room. Wideorbit. Wirnewids Software Wireads. Wireworks Works Works Works Wireworks Works Works Works Works Wireworks Works	
Techflex. Techni-Tool Tecktronix Telexast Fiber Systems. Telex Communications. Teles Systems Tempest Fireco Towers. TFT. Thales Components & Subsystem Thermo Bond Buildings Thermodyne International Tieline Technology Tower Consultants Tower Innovations. Transraions Sender Systeme Trilinic Transratio Sender Systeme Trilinic TVR Lightling. Unlimar. Unlim	











Booth N7016



Booth N6517

3500 3400 3300 3100



Booth N5523




EMR Corporation	N9111
Enco Systems	N7607
Energy-Onix	
E-N-G Mobile Systems	C 7033
Enhance Technology	SL 1610
EPS-Doublet	N9113
ERI-Electronics Research	C1307
ESE	N3124
Euphonix	N6812
Eventide	N6126
EZ Quest	SL 4308
E-Z UP International	N9130
Facilis	SL 8505
FCC	N8507

Fiberplex	N6432
Firstcom Music	SL 9815
Flash Technology	N6225
Forecast Consoles	C11724
Fraunhofer Institut	SU 6023
Gefen	
Genelec	N3414
Gepco International	C 7430
Gobecast North America	C 5537
Google	N6507
Groove Addicts	SL 9505
H.C. Jeffries Tower Company.	C 2630
Hamilton Metalcraft	
Hannay Reels	C 8329

Hardata Hardigg Harris HD Digital Radio Alliance Henry Engineering Highly Reliable Systems Hilomast HM Electronics Hollywood Edge Soundelux Hosa Technology IJABM IBM	SU 7017 N2502 N5437 N8215 N9032 C 8334 SL 9809 SL 1710 C 1205
	SU 3717

ndependent Audio	N3218
ndustrial Acoustics Company.	N4626
nmarsat	OE435
novonics	N5829
silon Systems	SU 9610
zotope	N9108
lampro Antennas	C 2611
BL Professional	
etcast	
K Audio	N2125
L Cooper Electronics	N2916
oseph Electronics	C11833
lunger Audio Studiotechnik	N4937
VC	C 4315

Introducing the NV Series





Anane





Calrec Audio	N82U/
Calumet Coach Company	
Canare	C 9118
Cneckers Industrial Products	C 9533
Cark Wire and Cable	C10108
Clear Channel Satellite Services.	OE418
Coast to Coast Tower Services	C 1431
Coaxial Dynamics	N4831
Coffey Sound	N4919
Comlabs	
Comrex	
Com-Tech Srl RF Filters	
Continental Electronics	N7007
Coolux International	SL12409
CANDIA RELIGIOUS NAME OF TAXABLE PROPERTY.	11100 10 100

Sound Engineering

Sonic Excellence

Countryman Associates	N5525
CPI Eimac	N7320
Crown Broadcast	N7907
Cummins Power Generation	C 3840
Dalet Digital Media	SU 3702
Dan Dugan Sound Design	N2515
Dasto	N7220
Davicom/Comlab	N5233
Dawnco	C 6345
Day Sequerra	N5129
DB Elettronica	
Delta RF Technology	
Denon Professional	
DG Fastchannel	

DH Satellite	C 4437
Dialight	N2237
Dielectric	C 1324
Digico Soundtracs	N8630
Digidia	N1737F
Digigram	N9024
Digital Alert Systems	N2135
Disc Makers	SL 9508
Diversified Marketing	
DK Technologies	N3235
Dolby Laboratories	N1815
Dorrough Electronics	N6429
DPA Microphones	
E2V Technologies	

ENGINEERING

Eckel Noise Control Technologies Econco	
Eddystone Broadcast	
Edirol	
EditshareC12124	4, SL 6420
Electrorack	C 3315
Electrosys	C 3027
Electro-Voice	C 7025
Elenos	
Elettronika	
Elma Electronic	N3500
Emcee Broadcast Products	C 1415
Emerson Net. Pwr Surge Prot	C 1732
Empire State Filter Company	

Continental Electronics

NABSHOW*

Supplement to March 2009

THE RADIO TECHNOLOGY LEADER

Radio Hall Map

Booth information provided by the NAB, current as of Feb. 26

25-Seven Systems	N7322
3ware	SL13007
5 Alarm Music	SL 9105
615 Music Library	R303, SL 9111
Aaton	
Abacast	
Aberdeen	C 8537
ABX Engineering	N2137, SL10309
Acard Technology	
Acoustical Solutions	
Active Power	
Adobe Systems	SL 3320
AEA Technology	N8614
AEQ	N5429
AETA Audio Systems	N7910
Akamai Technologies	
AKG	
Altermedia	SL 8228
Altronic Research Inc.	N6132

American Power Conversion	N3535
American Tower	C 3310
Amphenol	C 6438
Anchor Audio Comm./Portaco	N6123
Anritsu	N9023
ANT Group	C 3321
Anvil Cases	C 5719
Anystream	
Aphex Systems	N5523
APM Music	
APT	
APW Mayville (Stantron)	
Argosy Components	
Armstrong Transmitter	
Arrakis	N7617
Associated Press	C 161
ATI Group	N4525
ATTO	
ATTO	SL 2205

Audio Accessories	C 3651
Audio Plus Services	N5923
Audio Precision	N6223
Audio Science	N8313
Audioarts Engineering	N7612
Audio-Technica	N2121
Avid	SU 902
Avlex	N5133
Avocent	SL13616
AVP Manufacturing & Supply	C10137
AVT Audio Video Technologies	N3223
A-Ware Software	N8312
Axel Technology	N2518
Axia Audio	
Azden	
B&H Photo	C11022
Barix Technology	N8036
Belar	N7629

3elden	C 6508
Bext	
Beyerdynamic	N6129
Bias	SL 5628
Bird Technologies Group	N8517
Bitmicro Networks	
Blastwave FX	SL 9908
Bright Systems	SL13010
Broadcast Bionics	
Broadcast Electronics	
Broadcast Software Int'l	N8720
Broadcasters General Store	N8120
Broadview Software	SU 1222
Brother	SU 4810
3TX	C 3448
Burk Technology	N6920
Burli Software	N5131
Caldigit	SL13610

NEW! NO 703

Model 703

Mini-Encoder

NEW at NAB 2009 and the first in our line of cost-effective **INO**mini products for broadcasters. The 703 lets you send simple scrolling messages for station ID, program promos and advertising, and does all the usual 'housekeeping' functions as well. Easy USB programming and quick installation.

Model 720

Dynamic Encoder

Connects to your playout system to scroll song title and artist info on listeners' radios, along with station promos and advertiser support. Easy serial connection to automation, front-panel USB port for fast register programming. A unique 'no headers' mode can even scroll song info from raw satellite feeds.



BEST! Our 'Flagship' Encoder

Our does everything encoder with USB, serial and network connectivity. The 730 accepts both ASCII and UECP command



DNS client service, and an on-board scheduler allows static message programming weeks in advance

Inovonics will demonstrate the entire line of RadioData encoders and decoders, plus analog and digital audio processing systems, AM, FM and subcarrier mod-monitors and off-air rebroadcast receivers.



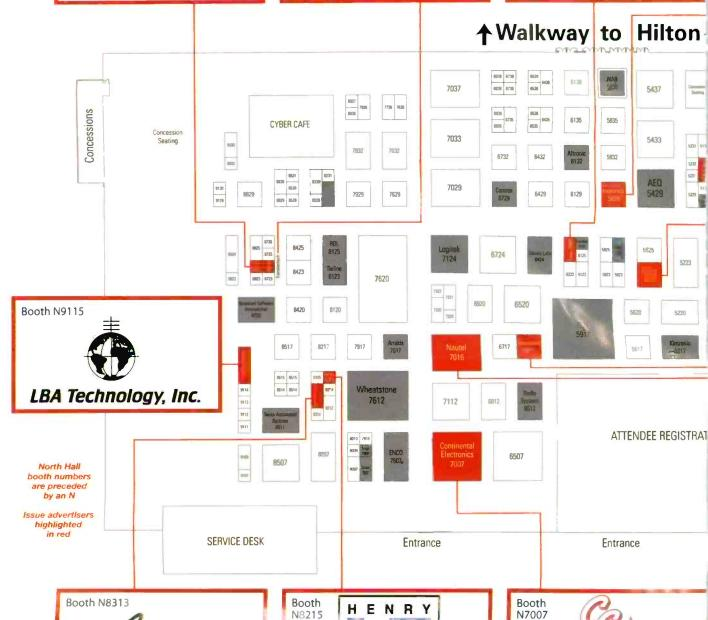




Arane



AN SPX DIVISION





Sound Engineering

Sonic Excellence

Countryman Associates	N552
CPI Eimac	N7320
Crown Broadcast	N790
Cummins Power Generation	C 3840
Dalet Digital Media	SU 3702
Dan Dugan Sound Design	N2515
Dasto	N7220
Davicom/Comlab	N5233
Dawnco	C 6345
Day Sequerra	N5129
DB Elettronica	C 3018
Delta RF Technology	C 1929
Denon Professional	
DG Fastchannel	SU 4302

DH Satellite	C 4437
Dialight	N2237
Dielectric	C 1324
Digico Soundtracs	N8630
Digidia	N1737F
Digigram	N9024
Digital Alert Systems	
Disc Makers	SL 9508
Diversified Marketing	C 1127
DK Technologies	N3235
Dolby Laboratories	N1815
Dorrough Electronics	N6429
DPA Microphones	N4819
E2V Technologies	C 1331

ENGINEERING

Eckel Nolse Control Tec	
Econco	C 2607, N7320
Eddystone Broadcast	N6435
Edirol	SL10420
Editshare	C12124, SL 6420
Electrorack	C 3315
Electrosys	C 3027
Electro-Voice	C 7025
Elenos	N7917
Elettronika	C 1719
Elma Electronic	
Emcee Broadcast Produ	
Emerson Net. Pwr Surge	Prot C 1732
Empire State Filter Comp	oany C 4442

Supplement to March 2009

Radio Hall Map

Booth information provided by the NAB, current as of Feb. 26

25-Seven Systems	N7322
3ware	
5 Alarm Music	SL 9105
615 Music Library	R303, SL 9111
Aaton	C 8542
Abacast	C 1744
Aberdeen	C 8537
ABX Engineering	.N2137, SL10309
Acard Technology	SL12705
Acoustical Solutions	C 5722
Active Power	
Adobe Systems	
AEA Technology	
AEQ	
AETA Audio Systems	N7910
Akamai Technologies	C 155T
AKG	N6724
Altermedia	SL 8228
Altronic Research Inc.	N6132
Aut of the Tree to	

American Power Conversion	N3535
American Tower	C 3310
Amphenol	C 6438
Anchor Audio Comm./Portaco.	N6123
Anritsu	N9023
ANT Group	C 3321
Anvil Cases	C 5719
Anystream	SU 3421
Aphex Systems	N5523
APM Music	SL 9610
APT	N6717
APW Mayville (Stantron)	SU 6913
Argosy Components	SU 9202
Armstrong Transmitter	N6517
Arrakis	N7617
Associated Press	C 161
ATI Group	N4525
ATTO	SL 2205
Audemat	N7632

THE RADIO TECHNOLOGY LEADER

Audio Accessories	C 3651
Audio Plus Services	N5923
Audio Precision	
Audio Science	
Audioarts Engineering	
Audio-Technica	
Avid	
Avlex	N5133
Avocent	SL13616
AVP Manufacturing & Supply	C10137
AVT Audio Video Technologies	
A-Ware Software	N8312
Axel Technology	N2518
Axia Audlo	N7620
Azden	N2614
B&H Photo	C11022
Barix Technology	N8036
Belar	N7629

Belden	C 6508
Bext	N452
Beyerdynamic	N6129
Bias	SL 5628
Bird Technologies Group	N851
Bitmicro Networks	
Blastwave FX	SL 9908
Bright Systems	SL13010
Broadcast Bionics	N8723
Broadcast Electronics	N673
Broadcast Software Int'l	N8720
Broadcasters General Store	N8120
Broadview Software	SU 1222
Brother	SU 4810
BTX	C 3448
Burk Technology	N6920
Burli Software	N5131
Caldigit	

RDS/RBDS experts! NEW! NO 76 Model 703

NEW at NAB 2009 and the first in our line of cost-effective

Mini-Encoder

INOmini products for broadcasters. The 703 lets you send simple scrolling messages for station ID, program promos and advertising, and does all the usual 'housekeeping' functions as well. Easy USB programming and quick installation.



Model 730 Our 'Flagship' Encoder

Our'does everything' encoder with USB, serial and network connectivity. The 730 accepts both ASCII and UECP command sets and supports "song tagging" and other advanced RT+ applications. TCP/IP and UDP ports feature a built-in dynamic-DNS client service, and an on-board scheduler allows static message programming weeks in advance.

Model 720

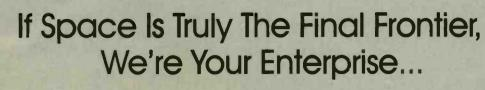
Dynamic Encoder

Connects to your playout system to scroll song title and artist info on listeners' radios, along with station promos and advertiser support. Easy serial connection to automation, front-panel USB port for fast register programming. A unique 'no headers' mode can even scroll song info from raw satellite feeds.

Inovonics will demonstrate the entire line of RadioData encoders and decoders, plus analog and digital audio processing systems, AM, FM and subcarrier mod-monitors and off-air rebroadcast receivers.

Booth N58







Designed for Quality, Function, and Beauty



- In Stock for Quick Delivery
- Precision Manufactured by Award Winning Craftsmen ("Cool Stuff")
- "White Glove" Delivery Available
- Turnkey System Integration
- Known for Quality and Service since 1984



Digital wireline STLS



Audio lines

Ordering 1 5kHz loops from the telephone company used to be standard operating procedure for STL purposes (and remote broadcasts of course). The results were hard to predict ahead of time: it depended very much upon the quality of the telco techs you just happened to get to align the system from end to end. If you ordered a stereo pair, you were really willing to test the limits of your own patience.

Here in New York City, our local phone company (Verizon) still offers 1.5kHz loops but fortunately for us, the modern version. These circuits are built around the Pulserom PCAU.

Pulsecom PCAU

The PCAU card looks very much like the old Tellabs 4008 cards, and it accepts analog in, and puts analog out on the far end. That's pretty much where the resemblance ends though. The reality is that the PCAU is an A/D converter and communicates with the far end via a digital path through the phone company. By making use of Apt-x coding, the bandwidth requirement is lowered (making telco happy). According to Pulsecom, the units automatically align themselves with one another, for flat frequency response and zero loss on the far end. Two units can be made into a stereo pair by means of a short interconnect cable on both the near and far ends.

Pulsecom also makes the HD PCAU, which is suitable for HD Radio purposes. This card has 20kHz of audio bandwidth (once again relying upon Aptx coding); accepts analog or AES; has provision to accept the sample rate reference clock; and finally, it has built in provisioning to transport PAD and SIS data to the far end as well.

Moving on to T1

The explosion in data requirements for both the cellular telephone system and other types of wireless data have caused local phone companies to greatly expand their



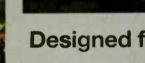


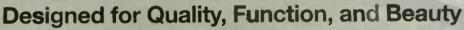


If Space Is Truly The Final Frontier, We're Your Enterprise...











- In Stock for Quick Delivery
- Precision Manufactured by Award Winning Craftsmen ("Cool Stuff")
- "White Glove" Delivery Available
- Turnkey System Integration
- Known for Quality and Service since 1984



GRAHAMSTUDIOS

Broadcast Furniture...System Integration...Automation





Audio lines

Ordering 15kHz loops from the telephone company used to be standard operating procedure for STL purposes land remote broadcasts of course). The results were hard to predict ahead of time: it depended very much upon the quality of the telco techs you just happened to get to align the system from end to end. If you ordered a stereo pair, you were really willing to test the limits of your own patience.

Here in New York City, our local phone company (Verizon) still offers 15kHz loops but fortunately for us, the modern version. These circuits are built around the Pulsecom PCAU.


Pulsecom PCAU

The PCAU card looks very much like the old Tellabs 4008 cards, and it accepts analog in, and puts analog out on the far end. That's pretty much where the resemblance ends though. The reality is that the PCAU is an A/D converter and communicates with the far end via a digital path through the phone company. By making use of Apt-x coding, the bandwidth requirement is lowered (making telco happy). According to Pulsecom, the units automatically align themselves with one another, for flat frequency response and zero loss on the far end. Two units can be made into a stereo pair by means of a short interconnect cable on both the near and far ends.

Pulsecom also makes the HD PCAU, which is suitable for HD Radio purposes. This card has 20kHz of audio bandwidth (once again relying upon Apt-x coding); accepts analog or AES; has provision to accept the sample rate reference clock; and finally, it has built in provisioning to transport PAD and SIS data to the far end as well.

Moving on to T1

The explosion in data requirements for both the cellular telephone system and other types of wireless data have caused local phone companies to greatly expand their







Moseley Starlink SL9003T1

infrastructure into remote mountain tops and other tower sites in order to accommodate these customers. Fortunately broadcasters have been able to take advantage of this. Several manufacturers offer equipment designed to use the now-ubiquitous T1 for transport.

There are several compelling reasons to use T1 for transport of an STL system:

- · Buying in quantity reduces the unit price. Obviously I don't know every tariff in every state, but my experience in California, Washington and New York is that the cost of a stereo pair is usually at least as much if not more than an entire T1
- Not only do you buy the A to Z direction with a T1, but you get the Z to A direction as well. This makes it easy to configure a TSL system should you need it.

• The TDM nature of T1 makes it easy to combine multiple types of service in to one link; audio, telephone, serial data, and ethernet can be combined into one system.

Let's take a look at some of the equipment out there.

Moseley offers the Starlink SL9003T1. The heart of this system is the 3RU intelligent multiplexer into which daughter cards of various functions are installed. (An entire system

is made up of two of these frames, of course, with sets of cards.) The cards for audio transport will accept analog input (+ 18dBu limit of headroom) or AES (or S/PDIF) via



STEREO HEADPHONE AMPLIFIER



Shown in AFM-DC1N tabletop chassis

THE ALL NEW AF-SH1 FEATURES:

- Integral Long-Life VCA Stereo Level Control
- · Balanced or Unbalanced Inputs
- Switch-Selectable Input Sensitivity
- Switch-Selectable Mono (Left) or Stereo Operation
- Amplifier To Drive High or Low Impedance Headsets
- Convenience of APPFLEX™ Mounting Possibilities


The AF-SH1 is part of the group of versatile APPFLEX products from Radio Design Labs. These modules combine advanced circuitry, durable all-metal construction, attractive RDL ULTRASTYLE™ colors and versatile mounting possibilities. APPFLEX modules are ready to drop in a cabinet, chassis or panel cutout. Numerous ULTRASTYLE wall mounting accessories and tabletop chassis are optionally available to facilitate system design.

STEMS DLUTIONS

110-ohm balanced XLR; sample rate 32, 44.1 or 48kHz with built-in SRC; and an auxiliary port for RS-232 that will run up to 9600 baud. If you want to accommodate HD Radio with multicast (or any of the other reasons to have a LAN extension at the transmitter) you would add the card that functions as an 802.3 Ethernet bridge: and you could build an off-premise telephone extension by adding the voice module data cards. The multiplexer frame can accommodate up to two T1 interfaces lone for redundancy), each of which has a built in CSU. Manage-

ment of the system is by a windows-based GUI that goes on a client computer; remote management is done via a built-in communications channel that operates over the link.

Probably the most wellknown manufacturer of T-1 based equipment is Harris/Intraplex. The STL



Musicam Team







Plus (previous page) is a system made up of two frames into which daughter cards are installed. For an HD Radio application, this would consist of a PT353 (encoder card)

and PR353 (decoder card) and a pair of DS64NC cards (making up the LAN bridge). The audio cards accept analog audio, or an AES data stream (selectable sample rate, with bulltin SRC). Because the audio cards have both AES and analog inputs and outputs, the end-user can select the type of interface card that plugs in to the rear apron of the frame; analog only, digital only, or analog plus digital (XLR connectors all the way) are available as options. The plug-in interface card

(known by Harris as module adaptors) for the DS64NC pair has an RJ-45 connector. Harris makes other card sets for OPX, and for data-reduced audio paths as well. Management of the system is via a serial connection, and remote management can be over the link using one of the ds0 timeslots.

Musicam USA makes a frame-based system as well, known as Team. The frame is 4RU and can accommodate up to 14 encoder or decoder modules in one frame. (Up to eight frames can be integrated to make up one system.) The frame can accept up to four T1s since each T1 interface card will connect up to two separate T1s. The audio modules accommodate analog and AES (via XLR connectors on the standard modules, or via D-connectors on the slim modules). MPEG layers 2 and 3, as well as Apt-X and Enhanced Apt-X are the options available for audio transport.

The local or remote units can be managed via Ethernet or RS-232, and have the ability to dynamically change the number of timeslots allocated for network communications on its LAN bridge, as well as the configuration of the audio cords (whether analog or AES is picked, and the audio coder in use).

One of APT's products that uses T1 for transport is the Worldnet Oslo. Like all the others discussed so far, the Oslo is a system made up of a mainframe, with plug-in modules that accomplish various functions. The frame can accommodate up to 12 audio channels in either direction: Individual audio modules come as two-channel duplex analog cards, four-channel analog simplex cards (one input and one complementary output card per system of course) and two-channel duplex cards with AES and analog inputs/outputs. Audio can be sent as linear PCM, or via compressed data codecs MPEG layer 2 or via Apt-X or Enhanced Apt-X. System management is by an Ethernet connection and a GUI called Worldnet NMS that lives on

The ENDECs are Coming... The ENDECs are coming... The Digital ENDECS are Here!



Hundreds of the next generation of the famous SAGE ENDEC have shipped to broadcasters and public safety agencies across the country. As FEMA and the FCC prepare for CAP compliance, broadcasters are already taking advantage of the many new features and functions of the SAGE Digital ENDEC including:

- · AES/EBU dicital audio
- Network connectivity
- Enhanced logging
- More printing, monitoring, and remote control options

V sit us at NAB Booth N7909 for a demonstration

SAGE ALERTING SYSTEMS

The new **Digital ENDEC** is available through these fine distributors:

- Harris Corporation
- · Broadcast Supply Worldwide (BSW)
- · Broadcasters General Store
- · SCMS
- · Giesler Broadcastir g Supply

SAGE Alerting Systems, Inc.

800 Westchester Avenue Suite 641 North Rye Brook NY 10573 Phone 914 872 4069 Info@sagealertingsystems.com

www.sagealertingsystems.com



For Performance Spaces or Production Places

Acoustics First

Materials to Control Sound and Eliminate Noise





From practice spaces to professional recording studios, we can help you get the materials you need to fit your application and budget. Our products include acoustical foams, fiberglass panels, diffusers, bass and corner traps, vibration control, acoustical wall fabrics, ceiling tiles, modular enclosures and various other acoustical materials.

Toll Free

1-888-765-2900

Web: http://www.acousticsfirst.com

Digital wireline STLS

The great thing about T3s is the scalability; just because you have 28 T1s doesn't mean you have to turn all of them on right away.

a client computer. I should note also that the mainframe will hold a redundant power supply.

So to review quickly: Each of these systems is mainframebased, modular and configurable. Each system has 24 timeslots (24 dsOs) or a grand total of 1536kb/s of payload capability.

Beyond T1

What do you do if a single T-1 isn't enough for you? I wrote earlier that if you buy in quantity, you get a better deal on a per-unit basis. Turns out here in NY that the cost of five T1s is the same as an entire T3, which is 28 T1s. Because we have five stations in New York we went with T3 all the way.

Let's say though for the sake of argument that you don't need 28 T1s, although you do need more than one. What could you do in that case? Let's make up an example and then look at one potential solution. Say you have two stations on a mountain top, and through budget analysis, you've determined you can afford four T1s through your local telco. You want to use linear PCM for your audio on both stations, and you also want the most bandwidth for the transmitter site LAN as you can get a hold of. Of course you don't







Adtran 4305

want the failure of any particular T1 to take either station off the air; in fact, it would be really sweet if you could stay on the air even if two of the T1s were to fail – no matter which two.

For station A you purchase a frame-based T1 system. In that frame, you configure two audio cards to use 18 timeslots. That becomes your primary STL for station A. In the same frame, you configure a data-reduced audio path that uses four timeslots. That becomes the backup path for station B. For station B, you do the same thing after buying a second frame-based system; 18 timeslots as the main station B STL, and a data-reduced path of four timeslots that is a backup for station A. Station A uses T1-1, and station B uses T1-2.

For T1-3 and T1-4 you may need some help from your IT people (unless that of course is you). For this example, you could spec a set of routers that have multiple T1 interfaces. One example of that is the Adtran 4305. With a router such as this, you can literally bundle multiple T1s in to one network link. The cool thing also is that the link will

continue to operate even if one of the T1s goes down. Obviously the data throughput will be reduced.

The two bundled T1s make up your LAN extension now, giving you a LAN bandwidth of 3072kb/s.

Taking this one step further, you could develop an audio stream for stations A and B (though the data rate can't be that high unless you want the streams to hog your network) that go through the routers to reach the far-end site.

A system such as this can easily continue to operate (albeit at reduced audio quality) through the failures of two of the four normally connected T1s.

I wrote earlier about using a T3 data circuit for data transport between the studio and the transmitter site (assuming that makes financial sense for your station). Again, let me point out that Adtran makes equipment for just such purposes. The MX2800 (as the name implies) takes 28 T1s and aggregates (or muxes) them together to build up a T3 data stream, and provides the network clock reference. The interface for both send and receive directions (since this is also a full-duplex link) are in the



Operate any 3-phase broadcast transmitter from a 1-phase utility supply with the Phasemaster® Rotary Phase Converter

The most reliable alternative to utility 3-phase... AND the least expensive!



- · High efficiency output
- Maintenance free operation
- True 3-phase, NOT open-delta
- Approved by all utilities
- Over 1000 TV and radio stations rely on Phasemaster

NAB 2008 Booth# N7222

Turn any location into a 3-phase site within hours! Save thousands of dollars on utility line extensions Recommended by leading transmitter manufacturers General Offices 604 N. Hill St. South Bend, IN 46617 800-348-5257 574-289-5932 (fax)



Western Region 4127 Bay St. #6 Fremont, CA 94539 510-656-8766 510-657-7283 (fax)

The World Leaders in Single to Three-Phase Power Conversion
www.kayind.com info@kayind.com

Digital wireline STLS

form of 75-ohm BNCs. You'll hand off your T3 to your local telco via these cables.

The great thing about T3 is the scalability; just because you have 28 T1s to start doesn't mean you have to turn all of them on right way. You can use what you need at first, and turn more on as needed. Remember, the cost is the same whether you use 5, 10 or 25 of the T1s. Using a router such as the one I mentioned earlier allows you to bundle multiple T1s together to form a high-bandwidth link.

If you were to build a high-bandwidth LAN extension to the transmitter site, another set of possibilities comes in to being for your station's STL (and TSL of course) systems.

For example, the APT Oslo, mentioned earlier, can also be built for IP transport by the addition of the dual IP MUX card (the dual part referring to its separate Ethernet ports, which can live on separate networks).

Harris/Intraplex offers the Net Express, which is very similar to the system I wrote of earlier, but T1 transport is replaced by IP transport.

T1 Basics

When studying the specs of T1 equipment you need to keep a couple of things in mind:

The various services will use up some number of timeslots in the T1, each of which is 64kb/s. At minimum, any one service will use one 64kb/s timeslot (or 'ds0') and at maximum, 24 timeslots.

The grand total of all timeslots used cannot exceed 24 since that is the most data that can be carried by a T1.

For example, if you wanted to use 18 timeslots for your audio path, and six for the Ethernet bridge, there would be nothing left over for any other services. Six timeslots would give your LAN extension a maximum bandwidth of 256kb/s, which is rather slow considering all that goes on at transmitter sites nowadays. Read on in the main article to see how to get around that problem.



Don't take a chance with your timing needs. Trust the name broadcasters have counted on for precision master clocks and timing-related products for over 35 years—ESE. Our products accurately synchronize broadcast operations using a choice of GPS, WWV, Modem, Crystal or line frequency for affordable, reliable, perfect time.

Visit www.ese-web.com to witness world-class timing systems that are designed for easy installation, set-up and operation.



142 Sierra Street El Segundo, CA 90245 USA Tel: (310) 322-2136 Fax: (310) 322-8127 www.ese-web.com

AUDIO7X STL - IP

LIVE BROADCAST QUALITY AUDIO OVER IP NETWORKSAND THE INTERNET

MOO UK

Audio TX STL-IP

Another possibility for the transmission of audio over a network such as this is the STL-IP from Audio TX. This is a 1RU box with analog or AES inputs and outputs, wordclock in, and of course the network interface (RJ-45 100baseT). Sample rate up to 96kHz and word length up to 24 bits; linear PCM, AAC, layer 2, layer 3 and G-722 are the most well-known of its available coding schemes. Management is done via a Web browser or a telnet session using command line.

Likewise, many of the codecs commonly used for remotes, such as Tieline, are capable of communicating via an IP link and can be used to interface via a network.

And finally, you can take the approach that your transmitter site isn't really far away after all, and that it's just another node on your network. This would be your approach should you chose to go with Axia and one of its AES nodes. This device has eight AES inputs, and eight AES outs, and makes use of an Ethernet network for transport of audio


from point A to point Z. (An entire full-bandwidth 100baseT connection is required between the two nodes.) If you have that much bandwidth available to your transmitter site, this is an approach you may want to consider. Alternatively, if the site is in the general proximity of the studio, you may want to consider a fiber optic run between the two points. You could extend your network by adding two Ethernet switches (one at point A and the other at point Z) that are trunked via a fiber interface.


Wireline STLs have come a long way in the last 10 years or so. As the proliferation of networking has changed the way radio stations are put together, so has it expanded the possibilities for STL systems. I hope I've given you some ideas about how powerful and useful the current technologies are, along with some ideas to consider in the future.

Irwin is transmission systems supervisor for Clear Channel NYC and chief engineer of WKTU, New York. Contact him at doug@douglrwin.net.









In 2002, WGBH Television and Radio announced plans to move to a new location in Boston's Brighton Landing that would feature new broadcast studios and a 200-seat theater. The new facility would also have a 40'-by-30' video mural featuring light-emitting diodes

that can be seen from the Massachusetts Turnpike.

WGBH's new Brighton complex is officially green, with LEED certification granted by the U.S. Green Building Council's Leadership in Energy and Environmental Design program. The green designation features construction from recycled steel, motion-sensitive office lighting, UV-filtering glass and motorized sunshades, water-conserving features, solar panels generating 100kW of power, and a "green roof."

Making connections

WGBH-FM General Manager John Voci said, "One of the design criteria was to increase our visibility within the institution. We were kind of hidden away in the old facilities, and you could have walked by us and not realized that a radio station was there. Today we have two high-profile studios [Fraser Performance Recording Studio and The World news complex] sitting on both ends of the new building. It is pretty hard to ignore us right now."

For the new studios, Janson Design Group created floor-to-ceiling windows in The World and Fraser studio that look out on Boston streets. The glass windows weigh three tons and have three layers of special glass. Voci said, "It is kind of nice to go from a subterranean environment to where you have some visual connection with the outside world."

The new WGBH radio facility is comprised of two on-air control rooms, four production control rooms five studios, two digital mix rooms, a 34-desk newsroom and a radio master control room. A striking focal point of the new facility is the recording studio.

Fraser studio

The Fraser Performance Recording Studio is a 2,000-square-foot, state-of-the-art recording and live FM broadcast studio with a 28' acoustically isolated ceiling, 5.1 surround sound control room, three isolation rooms and a green room.

The studio opened in September 2007. Acoustical features include double-wall construction around the studio on spring-isolated, floating concrete floors. RPG Quadratic Diffusors are installed on the lower half of the walls, with 2"-thick, fabric-wrapped panels attached to the upper-half of the studio walls. Ceiling panels are RPG Skyline 3-D diffusors, and corner bass traps are built in.

Left: Radio Control 2 is dedicated to music post production. Below: The 2,000 square foot Fraser Performance Recording Studio broadcasts live events.





Eco-friendly facility fulfills many needs for WGBH-FM

GREEN Boston



The World newsroom holds 34 reporters and producers.

Some 150 live-to-air radio performances are produced every year in the studio that showcases local, national and international artists.

Voci said if the Fraser studio is the centerpiece of the station, then Solid State Logic's (SSL) digital HD music

production console is the heart of the Fraser studio, "Everyone loved our old SSL analog console. The new SSL digital console simulates or duplicates all those traditional analog controls and so much more."

The Fraser studio (Radio Control 1) is equipped with the SSL C200 HD console. The C200 is SSL's 64-channel, digital recording console, capable of mixing up to 128 sources. WGBH's C-200 is also equipped with a Solid State Logic 48-channel stage box. The stage box allows producers to connect 48 microphones to the C200 through a fiber optic link.

In addition, Radio Control 1 features a 48-channel Steinberg Nuendo digital audio workstation, ATC mains, and an Aviom Pro 16-channel headphone mix/monitoring to supplement a proprietary headphone/cue system and a TC electronics System 6000 reverb and mastering system.

Chris Gefken of The Systems Group, project integrator, said, "From a radio standpoint, there is nothing standard about the Fraser studio. It's a classic film scoring sound stage with an orchestra-sized live room. It's a large format recording studio environment."

Radio Control 2 is used for music postproduction. It is built around the Euphonics MC controller, a Steinberg Nuendo digital audio workstation, and the TC electronics System 6000 reverb and mastering system. Both Radio Control 1 and 2 are equipped for stereo and 5.1 surround sound.

According to Studio Designer Dennis Janson, "First and foremost, the acoustic design of the studio and the ele-





Partial Equipment List

360 Systems Short Cut ADC connectors Audio Accessories patch bays Belden wire and cable Benchmark Media Systems System 1000, headphone amps, microphone preamps Broadcast Electronics Audio Vault Broadcast Tools SS8.1ii, DAS8.4 Plus. ACMS 8.2Plus, AVR8 Comrex DH-20, STAC12 Denon DN-C635 CDP Dorrough 40A2, 280-D Dynaudio Air 15 Genelec 8020, 8040 Harris Intraplex codecs Henry Engineering Digimatch 2x6, Matchbox HD, Henry Super relay Lucid DA9624 Maranz PMD570 Middle Atlantic racks Musicam CDQ Prima220 Neutrik connectors OC White mic booms **OMT Technologies Imedialogger** Orban Otimod 8500 Quested VS2108 Raritan P2-UMT1664M- 64x16 KVM router Sadie PCM-4 Solid State Logic digital HD Steinberg Nuendo Tascam DV-RA100 Telex RTS Adam CS Telos 1+1, Zephyr Xstream Timebase Consoles custom millwork design/installation

Wheatstone Bridge, D9, G4, G9

More online



The World control room broadcasts news five days a week.

ments that you see on the walls and ceilings are all there for very specific reasons – to provide a uniform sound decay rate (RT60) in the room."

The World newsroom and production facilities

The World covers 4,500 square feet of floor space in the new facility, including: a news room that holds about 34 reporters and producers; a control room that broadcasts the Monday-Friday news program; a studio for the program host, a small production room built around a digital work station featuring a Sadie DAW; and a small announce booth.

The critical phase in moving for *The World* was closing the show out on a Friday afternoon and making sure that on Monday morning the production team could walk into the new facility and start producing at 7:30 a.m. Voci said, "Fortunately, Friday was a slow news day, and we were able to wind up the show relatively early."

Facility flexibility

According to Voci the move was not only an opportunity to make the conversion from analog to digital, but to fulfill a wide range of needs for the station's programming.



Rivendell

Don't Sacrifice Performance to Meet Your Budget



Full Software Package and Hardware from \$3,995 per studio Includes Rivendell Software, Workstation with ASI card and 1 year of Technical Support

Come see us at the NAB Show • Booth N8315



www.paravelsystems.com • (877) 44-PARAVEL • (877) 447-2728

GREENBoston





"We took a look at all of the of things that we do here. We're not just a radio station that has broadcast and production facilities. We also do the national news program, and we record live performances," Voci said.

Voci's goals for the station's new technology included reliability, usability, flexibility and redundancy. Voci said, "We're doing six feeds

a day for *The World* and we need to make sure that everything is there. We also needed to have flexibility built into the system so that projects can be transferred anywhere."

Voci's team went with Broadcast Electronics' Audio Vault AV2 playout and control systems (upgrades) and a Wheatstone Router System to address those needs. The Wheatstone Bridge Router, along with their G3-9 series and D9 model control surfaces, were chosen to span the generational gap from old (analog) to new (digital). The Wheatstone system consists of 10 router frames, two redundant routing hubs and control surfaces.

The five Audio Vault AV2 servers and workstations are responsible for the station's live audio playback/recording and production (including its Cape Cod and Martha's Vineyard affiliates, WNAN-FM91.1, WCAI-FM90.1), as well as audio production and playout for The World.

Equipment accessibility and usability

"Accessibility was a big part of their criteria," Gefken said. "Everyone has their own level of technological comfort, and we had to tailor things accordingly, from the on-air operators to their advanced classical recordists."


Gefken also said that a considerable effort went into the ergonomics and design of the custom furniture (Time Base Consoles). "We went through an extensive design phase with the staff to give them such things as a table top



RMSTRONG

RANSMITTER CORPORATION

Tel 315-673-1269 ▲ sales@armstrongtx.com ▲ www.armstrongtx.com



Master Control provides monitoring for various network feeds and automation systems.

console that lifts to expose a turntable underneath or keyboard tray that slips and travels the underside of the counters as needed. The keyboards can also slide up and down and left to right. It is pretty cool."

The reviews are in

According to Janson, the feedback on the Fraser Performance Recording Studio has been terrific, "From a technical point, it is one of the best studios in New England. The room was originally intended to be used only for music, but with the ambiance, acoustics and overall feeling in the room, it is now being used for fundraising events." (Note: The Fraser Studio is also wired for high-definition television with feeds to the WGBH TV production group.)

Voci agrees, "The real wow to our facility is the Fraser Performance Recording Studio. It is a beautiful space. It allows us to do things that we that could have only dreamt of in the past in terms of accommodating ensembles of different sizes, bringing in audiences for live performances and being able to do commercial work for recording (new revenue stream)."

In regard to the whole relocation process, Voci said, "We held meetings with the engineering staff from the beginning. Everyone was invested in the design, and that created a real sense of ownership."

The design team includes Dennis Corriea, Thomas Devlin, Jon Frank, Miles Smith and John Voci from WGBH Radio; Chris Gefken and Scott Griffin from The Systems Group; and Dennis Janson of Janson Design Group.

Broo is a freelance writer based in Cincinnati.



More photos online at www.RadioMagOnline.com

FACILITY FOCUS

The technology behind WGBH

Wheatstone Consoles and Router

The G-4 Radio
Broadcast Console
Control Surface (shown)
is one of a series of
seven surfaces for radio
on air and production,
with varying features



to meet the needs of facilities large and small. WGBH chose the larger G-9 for its main network control room, and the G-4 for the other on-air and production rooms. All interface with the Wheatstone Bridge and WheatNet.

The Bridge system provides analog and digital audio and logic I/O connectivity, and generates the console mixes. Typically a Bridge frame or one of its smaller siblings is installed in each control room/studio suite for a completely self-contained system. Each Bridge then connects to Wheatnet via one or more CAT-5 cables.

WheatNet is the Wheatstone central core routing system to make all systems sources and mixes available anywhere throughout a facility.

www.wheatstone.com 252-638-7000

Comrex STAC

The STAC Studio
Telephone Access
Center is a completely
integrated telephone
talk show system.
With unique
features such



as the integrated STAC IP Screening and Control Software and Auto Attendant mode, STAC has become increasingly popular among broadcasters looking for a simple-to-use, easy-to-integrate phone system to handle call-in talk shows, remote IFBs, request and contest lines. Each STAC mainframe can accommodate up to 12 phone lines and up to four control surfaces. Up to 12 STAC Mainframes can be interconnected for facility wide sharing of phone lines. STAC is available as a six or 12 line system and STAC 6 can be easily upgraded to a STAC12 in the field. Each system comes with the dual digital hybrid mainframe, a single control surface and the integrated STAC IP for call screening and control.

www.comrex.com 800-237-1776

Advertisement March 2009 57

THE TOS Www.RadioMagOnline.com

Tips, tricks, hints and more

By Chriss Scherer, editor

Clean and neat wiring

We've all seen the extremes of wiring in a facility. Some are rat's nests, and some are works of flowing art. Most are in between. But it's not just the wire path that makes the job look good and work well. Attaching connectors and placing wire ties are part of the plan, too. In the old days, cable lacing was a major part of wiring installation. This mostly lost art looks amazing when it's done right.

A few years ago while working on a studio installation project, one of the installers – an ex-navy man – was telling me about some of the electronics training he received and how he still applies the practices to his

studio installation work. This includes soldering skills, applying heat shrink and cable preparation.

But not everyone has that training available. What standards do you observe in your wiring? I was referred to a source that addresses this topic in great detail. It's from NASA, so you know it has to pass some high standards since there aren't many second chances in space.

The publication is titled *Crimping, Interconnecting Cables, Harnesses, and Wiring* (NASA-STD 8739.4 with Change 4). It sets requirements for interconnecting cable and harness assemblies that connect electrical/electronic and electromechanical companents. It's posted at RadioMagOnline.com.

To say the document is thorough is an understatement. With diagrams and descriptions that you would expect from a technical agency, I would put this publication as one of the must-haves in a technical library.

I guess these guys really are a bunch of rocket scientists.



With this ring...

The E-V RE-20 is a popular radio mic, and many accessories are available for it. One accessory is the Popless Voice Screens VAC-RE20 pop filter. Robin Cross, chief engineer at KCUR-FM, noticed the arms that support the screens were drooping over time. To cure this, he tried several ideas. He finally settled on adding O-rings around the arm that holds the filter. After

trying a few sizes he settled on rings with a 0.5" inside diameter. He also found that using a larger outside diameter ring increases the clamping effect. He ordered a bag of 75 rings from Grainger (part #1CGZ2) for less than \$10.

He says the best way to install the ring is to remove the arm from the slot, put the O-ring around it, then reinsert the arm and work the ring into place. Placing the ring and then inserting the arm is too difficult.

No more missed cues

The new generation of satellite receivers is much more than a simple audio delivery device. They now include store and forward capability, which moves the function of capturing the feed to be played back later from the automation system to the satellite receiver.

I had heard that some stations were having difficulty with some delayed programs missing closures at the end of the program. (They're not really closures any more, they're cues, but we still think of them as closures to trigger an event.)

The problem occurs at the end of the recorded program when the automation system doesn not receive the last closure. Usually, the closure is sent slightly late. For example, if the program is set to end at 58:50 but the finals closure is sent at 58:52, the receiver does not capture that final closure because it stopped recording at 58:50.

Kevin Trueblood, an engineer with Mid-West Family Broadcasting in Madison, WI, suggested a solution. He has considered adding a hard-synced closure in the automation system to occur at 58:53. If the XDS satellite receiver misses the last scheduled closure at 58:50, the automation system will see the hard-synced closure at 58:53 and begin the break at 58:53. Three seconds of silence is better than minutes (or more).


If the 58:50 closure is recorded on the satellite receiver, the automation system starts the break at 58:50 and ignores the hard sync because it's already in the break. He warns that the automation system must be configured to accept this series of events without accepting the potential double closure.

This idea has not been tested yet, but he was planning to implement it soon. Perhaps you have another solution. If so, send it to us or post it at forums radiomagonline.com.

Do you have a tech tip? Send it to us at radio@RadioMagOnline.com

Automation

Simple · Powerful · Redundant



Not since Axia audio-over-IP was introduced to the broadcast industry have we at BGS been so excited! It is with great enthusiasm we'd like to invite you to take a look at the new Op-X Radio Automation delivery system for any single or multi-station cluster. Op-X works seamlessly with Axia IP-Audio networks or as a stand-alone system.



"The merging of traffic and music logs takes a mere: 30 seconds, making it among the easiest I have ever worked with. Once you get used to your adjustable personal color scheme, everything is pretty easy to follow. The best part about this system is the LACK of "dead-air" or "hangups" during automation. PD's will breathe a sigh of relief at this. Another thing that stands out is the absolute ease with which you can build your personal hot keys for each air talent. If you organize your show properly ahead of time and know where you are going, this system will make your show much easier and let you concentrate on *sounding good* on the air."

~ Jim Franklin, Program Director WVBO, Appleton/Oshkosh - Wisconsin



"Finally, an automation system that keeps in mind that not every jock is also a computer whiz. This system is easy to operate from the word go.....

yet offers all the bells and whistles that help make your station sound great. The clock builder option makes interfacing with satellite shows very easy. Plus, it has the best voice-tracking capabilities available."

> ~ Matt Scurry, Operations Manager WWFN/WHLZ, Florence - SC



"A fast paced station needs a system that can keep up and is easy to use. Op-X gives us the tools we need to deliver the sound Houstonians have come to expect from KRBE."

> ~ Leslie Whittle, Program Director KRBE, Houston - TX

If you're looking for an audio delivery system~ you owe it to yourself to find out more about Op-X. Give us a call or email info@bgs.cc!



Broadcasters General Store 352-622-7700 • www.bgs.cc










www.RadioMagOnline.com



FM Services

By Lloyd Mintzmyer, CPBE

It was inevitable, with the changes in technology over the past years, that items started shifting to a microprocessor-based design. From studio automation systems to remote control units and transmitters, those pesky, rectangular ICs with all the leads cropped up everywhere. I could hardly believe my eyes when I saw an ad for the FM Services TLM-1, a microprocessor-controlled tower light monitor. What really caught my attention was the claim that multiple beacons and sidelights could be monitored by sensing one wire. Over the years I have used other types that required each beacon level and each sidelight level to be monitored by a separate wire going up the tower

to that level; a condition that didn't always exist either by design or tower wiring changes over the years. I have built several of my own basic design tower light monitors using a toroid core to sense the current and then rectify and smooth the flash transitions for a remote control to sense. However, the idea of being able to monitor the whole tower with a single current sense was intriguing.

With the TLM-1, installation is very easy and straightforward if your system uses single-phase power and either 120V or 240V supply. With a 120V feed system, the hot wire from the breaker panel is

unit is calibrated by pressing a button. This tells it what normal current flow is for beacons, sidelights, and even if you have a steady burning bulb in the tower light circuit. This is a handy feature if you leave a light on constantly for humidity control. It is now ready to provide status alarms for changes it senses as abnormal operation.

System status

The TLM-1's status outputs indicate problems:

- Photocell circuit failure. If the status of the lights does not change in 20 hours, it is assumed there may be a problem with the photocell circuit. Instances where the tower lights are on 24 hours each day, this function can be disabled by a dip switch.
- Flasher failure. If beacon current is constantly on or off, or if the flash rate and duration are not according to FAA specs, then this status will alarm. Note: the beacon on vs. off time is monitored for FAA specifications.
- Beacon failure. Activated if a beacon bulb fails or flasher is in constant off state.
- Marker failure. Activates with a failure of any sidelight bulb.
- Summary Alarm. Any of the four above alarm conditions causes a summary alarm. This alarm may be reset locally or remotely and the unit is ready to monitor for an additional lamp or condition to fail.

Performance at a glance

Senses current on power supply lines

Multiple alarm outputs

Opto-isolater alarm and status outputs

Remote alarm reset

Single-phase or three-phase monitoring

fed through the current-sense transformer so the total current – beacon and sidelights – is sampled by the TLM-1. In the case of a 240V feed, where two hot wires are used to feed the tower light system, both are fed through the current sense transformer, but one lead is inserted in a reverse direction so the currents, which are 180 degrees out of phase, will be additive through the current transformer. Sampling of a tower light system fed by three phase power will require three of the TLM-1 units. Single-phase power was used in both locations where this unit was tested.

Once the electrical feed to the tower light system is fed through the current sense transformer, with the lights all operational in a normal mode, the

More indicators

The status outputs can be programmed to either high level or low level on alarm. However, I noticed that no alarm indication will be present if all power is lost to the system, unless the unit is programmed for alarm condition to be active high status output. An example would be if the site was without primary electrical power. Assuming the remote control system was on a UPS and could alert the operator with a status change to open for alarm when a power failure

FIELD REPORT

A feature I like about the TLM-1 is the ease in which the unit can be reset for a change in the "normal" status. For example, assume one of the beacon lights has a failure of one bulb. This will trigger an alarm so the remote operator knows an abnormal situation exists. When a visual check confirms that all beacon levels are still flashing, the unit may be reset and it will be ready to alarm if an additional bulb, either a beacon or sidelight, goes out. This allows time to schedule a tower crew for relamping, but still be fully compliant in monitoring for additional outages.

I first evaluated this unit at an FM tower running analog and digital transmitters. The site had one side light bulb outage and also one beacon bulb outage, so it allowed me to evaluate each condition. The unit found these discrepancies within seconds of having calibrated for normal current operation. The second evaluation site was a directional AM, with transmitter power of 10kW at 750kHz. I've previously had sensor problems at this site with other brands of sensors due to the high RF levels. The TLM-1 operated flawlessly at this site also, although the only simulation I made this time was the loss of one sidelight. I'm sure the loss of a single beacon lamp would have also been detected. Initially, I was concerned since the unit is shipped from the factory in a plastic housing,

but the circuit seems to be immune to AM radiation, at least to the level present at our 10kW transmitter site.

The status outputs and reset command input are all fed through opto-isolators, a good design feature. Personally, I would install the unit with ferrite beads on all wires connecting to the unit, but for this evaluation no RF suppression was

used, and the unit performed we l. The TLM-1 is manufactured by FM Services in Wilkesboro, NC, and questions about installation and operation were readily answered by telephone. I would recommend you consider this when the need for a tower light monitor arises, especially if you have a tower light circuit where a separate wire is not available for each sidelight and beacon level.

Mintzmyer is the president of The Prase Network, with AM/FM stations in Nebraska, Kansas, Colorado and South Dakota.

Editor's note: Field Reports are an evolusive Radio magazinie feature for radio broadcasters. Each report is prepared by well-qualified staff at a radio station, production facility or consulting company.

These reports are performed by the industry for the industry Manufacturer support is limited to providing loan equipment and to aiding the author if requisited.

It is the responsibility of *Radio* magazine to publish the results of any device tested positive or negative. No report should be considered an endorsement or disapproval by *Radio* magazine.

FM Services

P 336-667-7091

www.towermonitor.com

E info@towermonitor.com

TimeLock[™] Your H)Radio Broadcast

Forever...



M4DDM DIVERSITY DELAY MONITOR

Automatically synchronizes your Analog and HDRadio HD-1 Broadcasts — No More Drifting!

- Proprietary DDM algorithm measures analog digital audio time delay and level
- DSPrecision[™] DSP architecture delivers accuracy to one sample
- Real-time correction messages via Ethernet to HD Radio Embedded Exporter
- Compatible with existing AM/FM installations running iBiquity MPS Framework 4.3
- Opto-isolated alarm outputs for loss of audio, TimeLock, level match and OFDM sidebands
- Full-time digital audio output

Perfect for your new HARRIS HDE200 RTADD installation!



DaySequerra
www.daysequerra.com



ATI DM500

By Doug Irwin, CPBE AMD

It seems like I start off every article with "back in the old days..." and the reality is that it makes sense when evaluating new equipment to put it in the proper context. Back in the old days when the broadcast facility was completely analog, you could get away with hanging a pair of headphones across a line to hear what was going on. All you needed was a convenient cable that would allow you to bridge on one end, and a way to plug in headphones on the other. The only protocol you had to be concerned with was analog audio.

So once again, segue to the future – or now. Your facility could be nearly completely digital, or at the very least, it has some digital sources and destina-

tions. Now we have at least two protocols to be concerned with: analog audio and digital audio. It'd be nice if you could just hang headphones across the digital circuits, wouldn't it? Too bad it doesn't work that way.

Fortunately for all of us, several manufacturers make devices that will allow you to effectively hang your headphones across that digital circuit. It's just that you have to put their box between the digital line and your headphones. One such box is the ATI DM500 digital audio monitor.

Performance at a glance

Battery powered and portable

AES3, AES3-ID and S/PDIF inputs with loop through

D/A converter with line level balanced out

Variable gain headphone output

> Multiple error indicators

LED level indicators

One interesting spec is the unit's ability to output a full +24dBm from its balanced analog output. This was something I was anxious to prove.

The first thing I did with this unit was to compare its level readings with a more expensive, laboratory-grade AES test set (the Audio Precision dual-domain). Each channel has a bar graph on the front of the unit made up of six LEDs. That doesn't provide a lot of resolution, of course, but it gives you an idea of where the level is – it isn't for measurement purposes anyway. Mainly you want to know if you have audio, and that you aren't too close to OdBFS. I found that the

level indications of these LEDs agreed with our other instrument.

I also decided to calibrate the analog outputs for a specific relationship to the peak of headroom for the digital signal; it makes sense that the line level outputs correspond to the audio level encoded in the AES data stream after all. I set the analog output level to be +23dBm when the encoded audio level was set for -1 dBFS. Increasing the encoded audio level to near OdBFS obviously also increases the line-level out; I noted no clipping in the analog outputs. This is impressive for a portable, battery-operated piece of equipment.

After testing the unit on the bench it was imperative to put it to use. It comes with a shoulder strap so you're not forced to set it in a rack somewhere while using it. I slung the unit over my shoulder and headed into the Clear Channel master control (MCR) here in New York to see what I could learn with it.

The easiest source to connect to was the AES output from a Belar FMSA-1. The DM500 indicated this output has a sample rate of 48kHz and had no digital errors; my ears told me this audio was still emphasized. The DM500 has a headphone output that can get very loud – in fact the user manual cautions against keeping the volume up too high for too long. I found that I generally had the gain control throttled down to about 9:00, and that was plenty of level with a pair of Sony. MDR7506 headphones.

Whi'e the unit was in my possession for this evaluation a particular situation came up in our MCR and the DM500 proved its worth. We were in the process of evaluating an issue with our router affecting the audio transmitted over one of our HD Radio signals.

We wanted to decode the audio and study phase relationships between the channels, but at

FIELD REPORT

digital patch bay; we then took the looped output and sent that back to the same patchbay, which inserted the DM500 into the air chain.

The decoded analog outputs were routed over to a scope so we could evaluate the Lissajous pattern.

The loop through capability of the DM500 is especially useful, and it works with the balanced input/output, the BNC input/output, as well as the S/PDIF input/output.

The battery life of the unit seems quite good—the battery pack is made up of four 9V batteries. There is a short cable that runs from the battery pack—which slides on to the bottom of the unit—and plugs in to the DM500. It probably would be a good idea to yank the cable out when you set the unit on the shelf to maximize the battery life (in case you forget to turn the DM500 off when you are done using it). Alternatively you could use a 24Vdc power lump. I noted that the analog outputs, while clean sounding, had a little bit of noise in them. Nothing to be too concerned about, but it did show up in the Lissajous pattern mentioned above, and it's audible in the headphone out.

Overall I would rate the DM500 as very useful around the radio station facility. It seemed obvious

to me it was designed by someone who knew what the end users were looking for and expected. It appears to be made very well, and I would expect that it could be inserted and left in an air chain with very little to worry about (except keeping it powered). The input/

output connectors are the gold-flash type.

When looking at test equipment for use in and around the radio station facility I think it would be very worth your time to look at the ATI DN-500.

irwin is transmission systems supervisor for Clear Channel NYC and chief engineer of WKTU, New York. Email: doug@dougirwin.net.

Editor's note: Field Reports are an exclusive Radio magazine feature for radio broadcasters. Each report is prepared by well-qualified staff at a radio station, production facility or consulting company.

These reports are performed by the industry, for the industry. Manufacturer support is limited to providing loan equipment and to aiding the author firequested.

It is the responsibility of *Radio* magazine to publish the results of any device tested, positive or negative. No report should be considered an endorsement or disapproval by *Radio* magazine.







Now with everything on board: Incredible audio perfomance. PC and MAC support. AES3 and balanced analog. Fully USB powered. Precision aluminum body. Broadcast ready. Just PUC'n'PLAY. German engineering made affordable. Check today!

Heinrich-Hertz-Str. 1-3, D-40789 Monheim, Germany, Phone +49 2173 96730, www.yellowtec.com









Thermo Bond Buildings

By Charles Dozier

ast year I found myself in need of a new transmitter building. As most projects go, I was already behind schedule because of some siting issues. To make matters worse, this was a new and undeveloped site located roughly 30 driving miles outside the city of Gillette, WY, which was at the time going through a bit of a boom. Of the half dozen contractors I originally called, only two even bothered to return my calls and once they heard details they also turned down the job. I was in a bad situation. I had never really given serious consideration to a pre-fab building. All those I had seen before had been relatively small structures, and they all seemed pretty similar, like they were all made

from the same cookie-cutter design. I needed a big, complicated building, one capable of holding two Harris HT-30s, a combiner and all the associated equipment. Definitely a unique structure.

But quoting a Charlie Daniels song, "I was in a bind, I was way behind and I was willin' to make a deal." So I called Chuck McKeever at Thermo Bond. I had run into him the year before at the NAB tions provided by Harris. Thermo Bond took care of designing, sizing and locating all of the electrical drops. It placed AC units and HVAC venting and fans. Over the course of a few weeks my cruddy little drawing had become a stamped set of blue prints for the local planning, building and zoning committee, which was another huge time saver. The only time I had to have an inspector on site was to verify that the pad was constructed per the drawing and once more for the final electrical service connection. The building and all of its contents came pre-inspected by Wyoming licensed inspectors.

Up until now, I still hadn't seen the building, so I was pretty excited when the truck driver called. The next morning I met him as he exited the interstate and I guided him to the site where we already

had a crane standing by.

An hour and a half later the building was on the pad and I got my first look inside. I was impressed. Not only was everything exactly as we had planned, but the building was bright, well-lit and even included a few extras, like hi/lo temp, loss of power, fire, smoke and intrusion alarms. It was pretty obvious that Thermo Bond didn't cut any corners. All materials were high quality and workmanship was unsurpassed. A week later we slid the two new transmitters onto the floor, under the pre-installed power drops. Everything was exactly where it was supposed to be.

Electrical distribution panels were neatly laid out, well marked and for once I didn't have to explain to an electrician why I wanted separate fused disconnects instead of breakers. Every breaker in the panel was marked, as were all switches, outlets and service connections.

Performance at a glance

Single and multiple room shelters

Wired to

custom needs

Insulated steel doors

Aggregate exterior finish

Water and air tight

Bullet resistance options available

Show and I figured the least I could do is see what he could provide, when he could get it, and what it would cost. After a few minutes on the phone and a couple of exchanged emails, I faxed him a very crude drawing of the building I had in mind. This drawing was just one step over something you might pencil out on a bar napkin, but it did include placement of the two transmitters and the combiner. Beyond that it was a pretty blank slate.

A week later I had a rough set of blue prints, a very reasonable price and a delivery date. As the project moved forward, we made some minor tweaks, but Thermo Bond basically worked from the original drawing and the pre-installation instruc-

FIELD REPORT

Thermobond

W www.thermobond.com

E info@thermoboind.com

P 800-356-2686

Thermo Bond even handled strange requests. Here in Wyoming we really only need air conditioning a few months out of the year. The rest of the year cooling needs can be met with air circulation. Thermo Bond installed exhaust fans, one for each transmitter, but I had a special request for intakes. In order to keep the building positively pressured, just installing a set of intake louvers doesn't cut it. Instead we've been installing large swamp coolers on thermostats. They're a very efficient way to move large volumes of air at low pressure and the mais provide some decent filtering. We don't even bother installing the pumps. When I explained this to the folks at Thermo Bond, they scratched their heads and said, "Just tell us where to leave the holes and how big you want them"

It turned out perfect. Everything is redundant. Each side of the building has an exhaust fan, a swamp cooler and three tons of supplemental air conditioning. Failure of any one device is hardly noticeable.

Because this building sits under a 1,150' tower, falling ice was a huge concern. So during the design process we discussed various ways to handle the problem with Thermo Bond and eventually settled on having a 1/4" steel plate installed under the neoprene roofing material. It

was a relatively inexpensive fix to a problem that has plagued us at other sites.

Thermo Bond designed and built a beautiful building, both aesthetically and functionally. It was on-time, on-budget and hassle-free. So the next time you need a transmitter building, don't let the GM's brother-in-law slap something together for you. Call Thermo Bond. I'll never have another building built on site for me after seeing this one. And

remember it's you that will have to deal with the problems later on, years after the GM and his brother-in-law have moved on.

Dozier is director of engineering for Legend Communications of Wyoming, Cody, WY.

Editor's note: Field Reports are an exclusive Radio magazine feature for radio broadcasters, Each report is prepared by well-qualified staff at a radio station, production facility or consulting company.

These reports are performed by the industry, for the industry. Manu-

These reports are performed by the industry, for the industry. Manufacturer support is limited to providing loan equipment and to aiding the author if requested.

It is the responsibility of *Radio* magazine to publish the essults of any device tested, positive or negative. No report should be considered an endorsement or disapproval by *Radio* magazine.



More photos/floorplan orline at www.RadioMagOnline.com



- We build Studios- New, Upgrades or Moves
- We build Transmitter sites- AM, FM or HD
- We are HD Radio Specialists
- We do Measurements: NRSC Frequency, HD Proofs
- We are here to help!

SIERRA INULTIMEDIA, Inc. (479) 876-7250 • www.sierramultimedia.com

HAWK

EAS Received: 2/19/2009 7:26:12 AM [Studio Hawk] public@The StudioHawk.com To: my_address@mystation.com A Broadcast station or cable system has issued a Received. For for defension to the studio Hawk The Studio Hawk Subp The Studio Hawk Subp The Studio Hawk The Studio Haw

FREE demo at www.TheStudioHawk.com

Your **Low Cost** Solution for **Monitoring** Audio and **EAS Receivers**

\$499

- + Monitors 8 status channels, 8 analog channels and 8 relays
 - + Expandable to 24 channels
 - + Emails or text messages of alarms
 - + Multiple contacts for each alarm with celays between text messages
 - + Receive a daily dead air report pdf by email
 - + Receive a Monday morning EAS verification report.
 - + Trigger audible alarms via signaling devices
- + Records EAS data (transmitted and received)
- + Filters EAS alerts that can be emailed or sent via text message

by IntrinsicNet

Remote Control Power!



The Sicon-8 lets you control your site via Internet with its internal Web server, via telephone, auto-answering cell phone or our free software. Setup is a breeze using the Sicontroller software that also includes scripting, e-mall alerts, multi-site management, virtual metering & more!



Includes
Action
Sequences



DT-232 - Multi Purpose Dial-up Controller

An inexpensive dial-up remote control with amazing capabilities! Gives you DTMF access to 4, programmable relays that respond to any DTMF tone or sequence. Serial data outputs in your, user-defined, format for Interfacing to virtually any piece of hardware. Accepts ASCII input from its serial port to generate tones. Includes free setup & control software.





Silence Sentinal - Silence Monitor w/Web

Silence Sentinal ushers in a new era of analog audio monitoring. Monitor your audio from any Web browser. When silence is detected, it can perform user-programmed, automated, sequences of actions & can also respond to user control via the network or via external status inputs.

Get info on these & other great remote control products at www.clrcuitwerkes.com

The Ultimate IBOC Receiver/Translator

Designed to accommodate "full envelope" baseband signals (IBOC and analog), **Fanfare's** new age receiver/translator, the **TRO-1**, is fully self-contained and does not require an IBOC exciter. In fact, it arrives ready for full deployment under all existing FM modulation forms. The TRO-1 offers considerable versatility requiring only connection to the receiving antenna and a linearized PA.

At the heart of the TRO design is patented NTP-based technology, which enables the TRO to establish a noise floor that is often below normal measure. Such significant noise reduction manifests itself in significantly increased sensitivity and adjacent noise rejection.





P.O Box 386 Lancaster MY 14086 Website "www.fanfarefm.com" 1-800-268-8637 FAX - 866-791-7443

Email "proinfo@fanfarefm.com"



Our 5th Year

Our client list continues to grow. Thank you for your confidence and equipment purchases.

We Re-Condition

Pacifi Recorders BMX I-II-III, AMX, ABX and RMX, Stereo-Mixer and Mixer News-Mixer products.

Now available, the MOORETRONIX GPI interface.



This is a direct replacement for the PR&E CI-2 interface.

Use where OPTO ISOLATION is needed between your device and console logic. Each module comes with connectors, pins and instructions. Optional mounting panel for 8 modules and

2 Warning Light relays.

Tel: 800-300-0733 Fax: 231-924-7812 WWW.MOORETRONIX.COM





See the rest of the story at www.jkaudio.com

See us at NAB Booth N2125

JK Audio

PHASETEK, INC.

PHASETEK'S manufacturing facility and components expertise are available to design and fabricate any type of inductor or special R.F. component.

Our experienced staff of engineers and production personnel are dedicated to provide the broadcast industry the highest quality custom designed phasing equipment



CUSTOM PHASOR INSTALLATION

RADIO STATION WXYT, DETROIT, MICHIGAN 9 TOWER, 50 KW DA-2 PHASOR SYSTEM

PHASETEK, INC.

550 CALIFORNIA RD, UNIT 11 QUAKERTOWN PA 18951 PHONE: 215-536-6648 FAX: 215-536-7180

TOLL-FREE: 800-742-7383

Crescend RFAmpliflers

Engineered to Perform... Built to Last.

Crescend Technologies is the largest, independent manufacturer of high power, RF amplifiers for the Broadcast Industry.



LPA900-10-1R0R, 940-960 MHz, 1W I/P, 10W O/P. 28 VDC for rated aperation +/- 1VDC (Built in Internal Power Supply 110 VAC)



800-USA-MADE www.crescendtech.com

StreamCube -AUDIO IP ENCODER--DECODER

The revolutionary solution for streaming audio broadcasts of all kinds.

Small - reliable - cost effective - and in perfect audio quality!





Your #1 Source For Quality Used Radio Broadcast Equipment

View our latest list of equipment on-line at: www.bavcountrv.com

or call and we'll fax it to you.

All equipment sold with a 15 day return gurantee.

7117 Olivia Rd. • Baltimore, MD 21220 • Ph: 877-722-1031 • Fax: 443-596-0212 www.baycountry.com • email: sales@baycountry.com



REALY SIMPLE INEXPENSIVE POINT-TO-POINT AUDIO-OVER-IP (AND POINT-TO-MULTIPLE POINTS) THAT ROCKS.



BRIO-Link

- Works on T1, WAN, LAN, ISM band IP radios and satellite data links.
- AAC and HE-AAC, FLAC lossless compression.
 Multistream capability! Send one-way, high quality audio to up to four locations.

Put Comrex on the Line
COMREX
www.comrex.com

nott ltd

3801 Ls Plata Hwy Farmington, NM 87401 Phone 505-327-5646 Fax 505-325-1142

Folded Unipole



Antennas

Detuning Systems



T

Gilastat Lighnimg Dissipation Systems



Nello Towers

Radian/Rohn Towers

www.nottltd.com info@nottltd.com



357 Riverside Dr • Franklin TN 37064 Sales: 800 813-1663 • www.nagraaudio.com

Mayestigator V3

Now included:

3-second USGS Terrain
Block Level census data
The Antenna Structure Registry Database
One set of National Geographic TOPO! Maps

Things are no longer locked together. With multiple monitors, move the job control, station

table, and other tool boxes to one screen then, expand the map to full size on another. The map is now a resizable rectangle,

It is easier than ever to keep your clients informed or to create your FCC engineering

exhibits. Just create the contours and show the cities put some labels and arrows on to identify everything, save map to clipboard, and paste it into your word processing program. You can also export the contours as KML files to display on Google Earth.

Our White/Gray tool is the latest development in the program. We try to give our clients the tools they need and have requested.



alex@www.rfsoftware.com

352-367-1700

FCC Certified FM Stereo Transmitters



GET ON-THE-AIR, STAY ON-THE-AIRI

- ✓ 50W RF output continuous duty!
- ✓ Auto protect, auto soft fail, auto restore!
- ✓ Automatic battery backup!
- ✓ Digital display of all parameters!
- ✓ Simple to install!

What's the bottom line? To stay on the air! The PX50 was designed with that In mInd! Auto monitoring of all parameters, with automatic power reduction and restore on VSWR and temperature errors! No more down time AND no more trips to the tower site! Plus the PX50 is FCC Certified under parts 2, 73, 8 74 (PF3PX50) and Industry Canada approved (IC: 4318A-PX50) so you never have to worry about non compliance! Make your life easy with the PX50 from Ramsey!

Since the intr

THE ORIGINAL... "STATION-IN-A-BOX"

"Station-In-A-Box" hundreds have been put in service worldwide! om temporary locations, rapid deploy-

From temporary locations, rapid deployment installations, to emergency broadcast facilities, there is no quicker way to get on the air!

Custom designs include full audio production and control, record and playback of CD's, CD-R's, MP3's, MD's, and cassettes. Quick deployment antennas with LMR cable make installation a breeze. When you simply have to get on the air anywhere, rely on the proven and original "Station-In-A-Box" from Ramsey!



RAMSEY ELECTRONICS, LLC 590 Fishers Station Drive, Victor, NY 14564 800-446-2295 • 585-924-4560 www.ramseybroadcast.com

Leading the HD Radio Revolution!

VAB booth N642

FM Antennas
Combiners
Filters
HD Radio

Shively Labs

www.shively.com sales@shively.com 888-SHIVELY Fax (207)647-8273

Audio-Pod



Finally, a Microphone ON-OFF controller with an integrated stereo headphone amplifier featuring user selectable phase reversal and lo-hi output Impedance selection. These units are great for remotes or talk studio applications. Various options are available such as a quality mic pre-amp with selectable phantom power, and top or front mounted buttons.

The Audio-Pod System consists of from 1 to 4 Audio-Pod Modules and a Power Supply which can power up to 4 Audio-Pod modules.

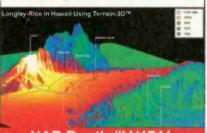
The Audio-Pod modules can be table top mounted using the supplied rubber feet, Hook & Loop material, or permanently mounted using the optional tilting table top bracket or recessed into the work surface using an optional flush mounting bezel. There are too many features to mention in this small ad space, so please visit us on the web for details and pricing on the Audio-Pod System and many other Innovative products for the broadcaster.

www.dmengineering.com



2174 Chandler St. Camarillo, CA 93010 805-987-7881 800-249-0487

Broadcast Engineering Propagation Software



NAB Booth #LV1741

Professional software packages for FCC applications and predicting coverage.

- Create stunning "real-world" coverage maps and interference studies using Longley-Rice, TIREM, ITU-R P.1546-1, PTP, FCC and others with Probe 3™
- Search FM channels under spacings and contour protection using FMCommander™
- → Prepare AM skywave and groundwave allocations studies and map FCC contour coverage using AM-Pro 2™
- Plot STL paths and coverage over 3D terrain with Terrain-3D™



The leader in broadcast engineering consulting software

www.v-soft.com 800 743-3684

MILLIWATTS 10 KILOWATTS

Transmitting & Audio Tubes Semiconductors

Taylor Eimac Amperex MA/Com Immediate Shipment from Stock

Motorola Toshiba Thompson Mitsubishi

· Se Habla Español

We Export

760-744-0700 • 800-737-2787 Fax: 760-744-1943

www.rfparts.com

E-mail: rfp@rfparts.com





Fine Lised AM & FM Transmitters

Authorized Representatives for all major equipment manufacturers

IISED EM TRANSMITTERS

	OGEDII	III TII AII OIIII TEIIO
1 KW	2009	Crown FM1000A (new), solid state
1 KW	2009	Crown FM1000E (demo), solid state
1 KW	2009	Crown FM1000E (new), solid state
3 KW	1996	Henry 3000D-95, single phase
3.5 KW	1985	BE FM3.5A
7+HD	2005	Harris Z16HDC IBOC, solid state
14+5 KW	2005	BE Fmi1405 (IBOC) HD, solid state
20 KW	2005	BE FM20S, solid state
20 KW	1985	Harris FM20K
21.5 KW	1989	Continental 816R-2B
27.5 KW	1984	Continental 816R-4B
30 KW	1993	Harris HT30CD
30 KW	1993	Harris HT30CD
35 KW	1986	BE FM35A

USED AM TRANSMITTERS

5 KW	1982	Harris MW5A
5 KW	1987	Harris MW5B
5 KW	1987	Harris SX5A
10 KW	1985	Continental 316F
10 KW	1985	Harris MW10B
12 KW	2000	Nautel XL12, solid state

EXCITERS

"New" 30 W synthesized exciters **Used Harris 2nd Generation Digit Exciter**

NEW TV TRANSMITTERS Visit our website for the latest sales Special Discount Pricing On: VHF and UHF TV Antennas (10w to 10kW) TV STI

Please visit our web site, www.fmamtv.com for current listings or **CALL US FOR A QUOTE!**

2655 Philmont Ave. Suite 200, Huntingdon Valley, PA 19006 Fax: 215-938-7361 800-441-8454 215-938-7304

CLASSIFIEDS

FOR SALE





www.remote-outlet.com

HELP WANTED

RADIO PROFESSIONALS WANTED TO **TEACH RADIO**

\$ to teach radio broadcasting AROUND YOUR JOB. DJs, Sportscasters, Program Directors, Talk Show Hosts, Producers etc. Needed all over the USA and Canada. GET PAID TO GIVE BACK YOUR KNOWLEDGE AND LOVE OF RADIO. Send your resume, cover letter, location and availability to: brian@eccprograms.com



www.RadioMagOnline.com • radio@penton.com

Editor - Chriss Scherer, CPBE CBNT, chriss scherer@penton.com Technical Editor, RF - John Battison, P.E., batcom@ohio.net Associate Editor - Erin Shipps, erin.shipps@penton.com Senior Art Director - Michael J. Knust, mike knust@penton.com Art Director - Robin Metheny, robin metheny@penton.com Senior Digital Content Specialist - Brad Erpelding, brad.erpelding@penton.com Digital Content Specialist - Chris Flenker, chris.flenker@penton.com

Technical Consultants

Harry C. Martin, Legal Kevin McNamara, CNE, Computers and Networks Mark Krieger, CBT, IBOC and Contract Engineering Russ Berger, Broadcast Acoustics Donald L. Markley, P.E., Transmission Facilities

Contributors

Doug Irwin, CPBE AMD; Chris Wygal, CBRE; John Landry, CSRE

Group Publisher - Wayne Madden, wayne.madden@penton.com Associate Publisher - Steven Bell, steven bell@penton.com Marketing Director - Kirby Asplund, kirby.asplund@penton.com Marketing Coordinator - Crystal Shires, crystal.shires@penton.com Vice President of Production – Lisa Parks, lisa.parks@penton.com Senior Director of Production – Curt Pordes, curt.pardes@penton.com Group Production Mgr. - Melissa Langstaff, melissa.langstaff@penton.com Production Coordinator - Steven Kapp, steven.kapp@penton.com Client Services Coordinator - Jesse West, jesse.west@penton.com Classified Ad Coordinator - Sarah Maxey, sarah.maxey@penton.com VP Audience Development - Geoff Smith, geoff.smith@penton.com Audience Marketing Director - Barbara Kummer, barbara.kummer@penton.com Audience Marketing Manager - JoAnn DeSmet, joann.desmet@penton.com

MEMBER ORGANIZATIONS

ustaining Member of Audio Engineering Society

lation of publications • Society of Broadcast Engineers Member: American Business Media, The Missouri Association of Publishers

A PENTON MEDIA PUBLICATION



Penton Media, Inc. 249 West 17th Street New York, NY 10011

Chief Executive Officer - Sharon Rowlands, sharon.rowlands@penton.com

SUBSCRIPTIONS: Free and controlled circulation to qualified subscribers. Non-qualified **SUBSCRIPTIONS**: Free and controlled circulation to qualified subscribers. Non-qualified persons may subscribe at the following rates (Prices subject to changel: USA and Canada, 1 year, \$66 00, 2 years, \$116.00, 3 years, \$165.00. Outside the USA and Canada, 1 year, \$83.00, 2 years, \$149.00, 3 years, \$215.00 surface mail (1 year, \$127.00, 2 years, \$237.00, 3 years, \$347.00 airmail delivery). For subscriber services or to order single copies, write to Radio magazine, 2104 Harvell Circle, Bellevue, NE 68005 USA; call 866-505-7173 or 402-505-7173; or visit Radio/MagOnline.com.

POSTMASTER: Send address changes to Radio, P.O. Box 2100, Skokie, IL 60076-

ARCHIVES & MICROFORM: This magazine is available for research and retrieval of selected archived articles from leading electronic databases and online search services, including Factiva, LexisNexis, and Proquest For microform availability, contact National Archive Publishing Company at 800-521-0600 or 734-761-4700, or search the Serials in Microform listings at napubco.com

REPRINTS: Contact FosteReprints to purchase quality custom reprints or e-prints of articles appearing in this publication at 866-436-8366 (219-879-8366 outside the U.S. and Canada). Instant reprints and permissions may be purchased directly from our website; look for the RSiCopyright tag appended to the end of each article

PHOTOCOPIES: Authorization to photocopy articles for internal corporate, personal, or instructional use may be obtained from the Copyright Clearance Center (CCC) at 978-750-8400 Obtain further information at copyright.com.

PRIVACY POLICY: Your privacy is a priority to us. For a detailed policy statement about privacy and information dissemination practices related to Penton Media, Inc. products, please visit our website at penton.com

EDITORIAL and BUSINESS OFFICE: Penton Media, Inc. 9800 Metcalf, Overland Park, KS, 66212, 913-341-1300; RadioMagOnline.com, penton.com

Copyright 2008, Penton Media, Inc. All Rights Reserved.

List Rental Services Curvin Lovejoy

Phone 845-732-7262 Fax: 845-620-1885

curvin lovejoy@walterkarl infousa com

Editorial Reprints Penton Reprints

Phone: 877-763-2303 Website www pentonreprints com E-mail diane.mason@penton.com

Sales Offices

Associate Publisher Steven Bell

Phone: 913-967-7221; Fax: 913-514-6848 E-mail: steven.bell@penton.com

Europe/UK Richard Woolley

Phone: +44 1295 278 407 Fax: +44 1295 278 408 E-mail: richardwoolley@btclick.com

Classified Advertising Julie Dahlstrom

Phone: 312-840-8436; Fax: 312-595-1983 E-mail: julie.dahlstrom@penton.com

Online Sales & Marketing Angie Gates

Phone: 913-967-7516; Fax: 913-514-7516 E-mail: angie.gates@penton.com

Contributor Pro-file

Meet the professionals who write for *Radio* magazine. This month: Field Report, page 60



Lloyd Mintzmyer President, Praise Network

Lloyd Mintzmyer is the president of the Praise Network, AM/FM radio stations serving Kansas, Nebraska, South Dakota and Colorado. He spent

23 years with Smoky Hills Public TV as director of engineering, 10 years with Nebraska Television Network as chief engineer and served as an electronics technician in the U.S. Navy. He graduated from the electronics program at Denver Tech, has been a Ham radio operator (KOJKC) since 1961 and loves restoring pre-WWII radio receivers.



Written by radio professionals Written for radio professionals

Radia, Valume 15, Number 3, ISSN 1542-0620 is published monthly and mailed free to qualified recipients by Penton Media, Inc. 9800 Metcalf, Overland Park, KS 66212-2216 (www.penton.com). Periodicals postage paid at Shawnee Mission, KS, and additional mailing offices. Canadian Post Publications Mail Agreement No. 40612608 Canada return address: Bleuchip International, P.O. Box 25542, London, ON N6C 6B2. Additional resources, including subscription request forms and an editorial calendar are available online at www.Radio/MagOnline.com. To order single copies call 866-505-7173 or 402-505-7173

POSTMASTER Send address changes to Radio PO Box 2100 Skokie IL 60076-7800 USA.

ADVERTISER INDEX


1	Page Number	Advertiser Hotline	Advertiser Website
Acoustics First	47	888-765-2900	www.acousticsfirst.com
AEQ		954-581-7999	www.aeqbroadcast.com
			www.altronic.com
Armstrong Transmitter Corp	56	315-673-1269	www.armstrongtx.com
Arrakis Systems40	J-41, /3	970-224-2248	www.arrakis-systems.com
Audioscience	40	302-324-5333	www.audioscience.com
Broadcast Safeware Internation	ment 08	8//-/22-1031	www.baycountry.com
			www.bsiusa.com
Circuitwerkes	35 AA		www.buril.com
Coaxial Dynamics	54	440-243-1i00	www.circuiwerkes.com
			www.comrex.com
			www.contelec.com
Crane Sona Limited	36	715-398-3627	www.cranesong.com
			www.crescendtech.com
Crown Broadcast/IREC	30	574-262-8900	www.irecl.com
Digital Alert Systems	46	801-568-0915	www.digitalalertsystems.com
Dixon Systems	67	416-261-3773	www.dixonsystems.com
DM Engineering	69	800-249-0487	www.dmengineering.com
Enco Systems	29	800-ENCO-SYS	www.enco.com
ESE	50	310-322-2136	www.ese-web.com
Eventide	23	201-641-1200	www.eventide.com
Fantare FM	66	800-268-8637	www.fanfarefm.com
Flash Technology	21	888-31FLASH	www.flashtechnology.com
Graham Studios	43	866-481-6696	www.graham-studios.com
			ww.broadcast.harris.com/radio
Inovonics	1, 32	831-438-0332	www.inovon.com
			www.jampro.com
JK AUGIO	. 13, 07		www.jkauaio.com
Kintronic Labe	49		www.kintronic.com
Logitek	13	800-231-5870	www.kimionic.com
Media Manitars	37	800-676-3342	www.mediamonitors.com
			www.omt.net
Mooretronix	67	800-300-0733	www.mooretronix.com
			www.nab.org
NagraUSA	. 48, 68	615-726-5191	www.nagrausa.com
Nautel Electronics	31	902-823-2233	www.nautel.com
Nott Ltd.	68	505-327-5646	www.nottltd.com
			www.omb.com
			www.paravelsystems.com
			www.sepatriot.com
			www.ptekpower.com
Kadio Design Labs	45	217-352-3498	www.rdinet.com
Padia Cuba	ک	830-40/-8000	www.radiosystems.com
PANA Broadcast Systems	00 11 51	+49-59-57 13045-C 	www.radiocube.com
Ramsey Electronics	. 44, 54 60		www.ramseybroadcast.com
			www.ramseybloadcast.com
			www.rfsoftware.com
Sabre Communications	18	800-369-6690	www.sabrecom.com
			. www.sagealertingsystems.com
Sandies USA	55	215-547-2570	www.sandiesusa.com
			www.scmsinc.com
Shively Labs	26, 69	888-SHIVELY	www.shively.com
Sierra Multimedia	. 24, 65	479-876-7250	www.sierramultimedia.com
			www.thestudiohawk.com
Tieline Technology	5	888-211-6989	www.tieline.com
Titus Technological Labs	51	800-806-8851	www.tituslabs.com
			www.fmamtv.com
			vww.veetronix.com
			www.viaradio.com
			www.v-soft.com
			www.wheatstone.com
TOHOWICC	22,03	T47-Z17 3"YU7-313	www.yellowiec.com

This index is a service to readers. Every effort is made to ensure accuracy, but *Radio* magazine cannot assume responsibility for errors or omissions.

by Erin Shipps, associate editor

That was then

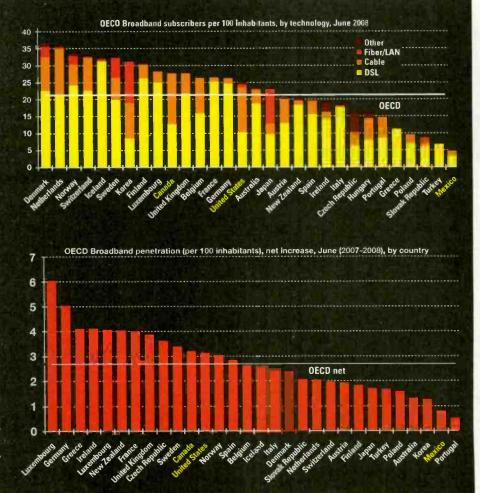
Dave Land sent us this photo to use "if we were desperate." While we're not desperate, we do enjoy old photos. The photo is circa 1966 while he was in high school in Fairfield, IL, working nights and weekends at his dad's radio stations, WFIW-AM/FM. After graduating high school in 1968, Dave attended SIU-Carbondale, IL and graduated in 1972 with a BS in Radio-TV. He went to work for WGOM in Marjon, IN, in June 1972 and then was drafted into the U.S. Army in Dec. He was still able to work weekends at KCCO in Lawton, OK, during his Army stint. He returned to Fairfield in January 1975 and has been there ever since. Dave is now president and general manager of Wayne County Broadcasting Company. His dad, Tom Land turned 89 in January and still comes in to the station every day.



Sample and Hold

Broadband Penetration

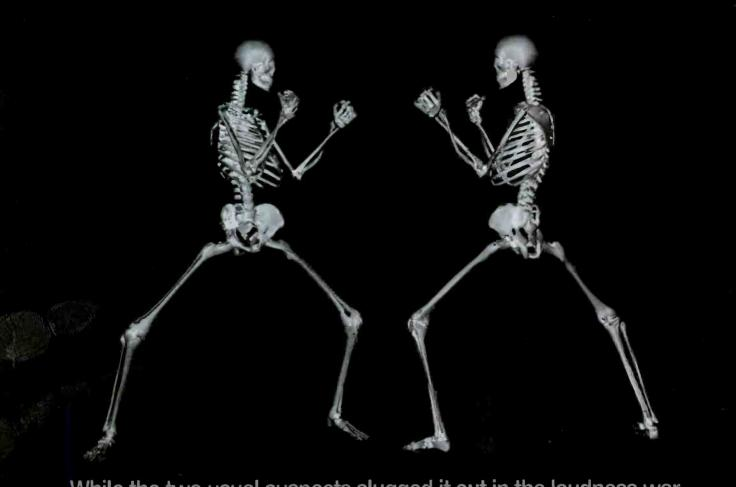
According to www.oecd.org, the number of broadband subscribers in the Organisation for Economic Co-Operation and Development reached 251 million by June 2008, an increase of 14 percent from June 2007. This growth increased broadband penetration rates to 21.3 subscriptions per 100 inhabitants, up from 20 percent in December 2007. The United States is the largest broadband market in the OECD with 75 million subscribers. U.S. broadband subscribers consistently represent 30 percent of all broadband connections in the OECD. For more information and statistics, visit www.oecd.org/sti/ict/ broadband.



Source: Organisation for Economic Co-Operation and Development



The Arrakis 'Advanced Radio Console' series (A.R.C.) features analog electronics, ultra-low profile tabletop design, all electronic switching with LED lighted switches, a powerful telephone hybrid interface, a PC sound card channel for digital playback and recording directly to a PC, and RJ45 ID connectors (with cables) for fast installation.



While the two usual suspects slugged it out in the loudness war, we quietly developed the ultimate weapon for the REAL challenge:

WIRRING THE RATINGS WAR

Basic loudness is simply not the draw it was in the last century. Today, with so many options for audio delivery, getting and keeping listeners means you need to SOUND GREAT across all media. That's why we developed VORSIS – to deliver clean compelling audio that cuts through the muck without fatiguing those all-important ears.

With Vorsis, we rethought the whole process – developing new tools to let your station deliver the best possible sound to each and every one of those 20th century radios, not to mention the great new standard and hi-def radios being produced in THIS century.

With Vorsis, you're never stuck with your processor's signature sound. You have a full toolset to create your own magnificent sonic signature – one your listeners can key into just by scanning the dial. For the first time, you have the capabilities of bringing true fidelity to FM, AM, and HD/DAB radio.

Intrigued? Call us or visit us on the web to learn more or set up a demo. You'll be happy you did. Vorsis - more listeners listening more.



