



MICRO

SERIES

1202

VLZ

CHS.

CHS

\$479\*

MICRO

SERIES

1402

VL<sub>Z</sub>

CHS.

CHS.

\$599\*

CALL

TOLL

FREE

FAX

OR

FOR

YOUR

4D-PG

"IN

YOUR

FACE"

MIXER

AND

APPLI-

CATIONS

GUIDE

TABLOID

COMPACT

E-MAIL

6 MONO

4 STERED

4 MONO

4 STEREO

# VLZ MICROSERIES: SMALL MIXERS WITH WHAT IT TAKES TO HANDLE SERIOUS PROJECTS.

#### BOTH MODELS HAVE:

Studio-grade mic preamps with discrete circuitry for high headroom low noise (-129.5 dBm E.I.N.) and wide frequency response (over 300kHz!).

Low Cut filters (18dB/ oct. @75Hz) on mono mic/line channels allow use of low-frequency EQ on vocals without boosting room rumble, mic thumps, P-pops and wind

Trim Controls on mono channels have 60dB total gain range for boosting weak sound sources and a 10dB "virtual pad" for taming hot digital multitrack outputs.

2 Aux Sends per channel (one globally switchable pre/post, one post-fader), each with 15dB of gain above Unity to boost weak effects.

3-band equalization with 12kHz High shelving EQ, broadband musical 2.5kHz peaking Midrange & 80Hz Low shelving EQ. Constant loudness pan

controls. Stereo in-place Solo.

Mute button routes signal to "bonus" Alt 3-4 stereo bus outputs & Control Room matrix. Handy for both recording and live applications.

MS1402-VLZ ONLY: 60mm logarithmicteper faders based on our exclusive 8.Bus design. Long-wearing wiper material and tight polymer lip seals to protect against dust & other crud.

Built-in power supplies — no outlet-eating wall warts or hum-inducing line lumps.

Phantom power so you can use high quality condenser microphones.

XLR outputs with mic-line level switch (along with 1/4" TRS outputs on top

#### MS1202-VLZ = 12x2 = L MIC PREAMPS



MS1402-VLZ = 14x2 = 6 MIC PREAMPS



All inputs & outputs are balanced to out ham & a low extra-

long cable runs, out cas also be used with unbalanced electronice except RCA tape jacks, heaphone jack & inserts

mpedance) eircuitry first developed for our 3. Bus

VLZ (Very Low console series dramatically meduces thermal roise & crosstalk in critical areas.

#### **BOTH MODELS HAVE:**

Radio Frequency Interference protection via metal jacks & washers plus internal shunting capacitors.

High-output headphone amp can drive virtually any set of phones to levels even a drummer can appreciate.

Aux | Master level control & pre/ post switch.

Effects Return to Monitor switch folds Aux Return 1 effects into a stage monitor mix via Aux Return 2 level control. RCA-type tape inputs & outputs.

> Peak-reading LED meters with Level Set LED combined with In-Place Solo allows fast, accurate setting of channel operating levels for maximum headroom and lowest noise floor.

Control Room/ Phones Matrix adds monitoring, mixdown & metering flexibility. Select any combination of Main Mix, Tape In and Alt 3-4 signals for routing to phones, Control Room outputs and meters. Can be used as extra monitor or headphone mix, tape monitor, or separate submix. Way cool.

Tape Assign To Main Mix assigns unbalanced RCA tape inputs to main mlx. Besides its obvious use as a tape monitor, it can also add an extra stereo tape or CD feed into a mix or play music during a break. MSI402-VLZ only: Global Solo Mode selects PFL or AFL solo modes.

Solid steel chassis & thick fiberglass internal circuit boards resist abuse.

Channel Inserts on mono channels.

production project requires dazens of input channels and boatloads of huses

But doing All audio iob well requires a mixer with saperb specs...and the right combination of useful features.

Dur MicroSeries 1202-VLZ and 1402-VLZ might have small footprints, but when it comes to performance. they walk very tall.

Since both are basically chies off our blackbuster B-Bus Series consoles, they have big-board specs:

greater than 90dEm signal to noise ratio, less than 0.005% distartion. more dynami: range than compact discs and frequency response that's only down 1dB at GO OOO Ha

Why own an Imitation when you can own the brand of compact mixer that serious pros prefer. Call for info today.




Control Room outputs feed. monito-speakers without tying up the headohone

\*suggested U.S retail

©1996 MACKIE DESIGNS INC ALL RIGHTS RESERVED

Wondinville = WA = USA = 98072 < 800/898-3211 < 206/487-4337 ■ e-mail sales@mackie.com Outside the USA < 206/487-4333 < 206/485-1152 ■ Represented in Canada by S.F. Marketing < 800/363-8855

Circle (1) on Free Info Carc



#### World Standard Digital FM Exciter

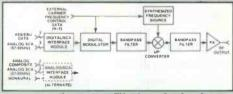
hen we introduced the DIGIT<sup>TM</sup> we knew it was going to be a world class FM exciter. In a little over a year the DIGIT<sup>TM</sup> has proven to be the world standard with over 500 DIGIT exciters shipped.

The DIGIT™ FM exciter can convert studio standard digital audio (AES/EBU) directly to FM stereo with no analog steps. Additionally, an analog input module is available to accept analog composite stereo for those who have not yet upgraded to digital.

Direct Digital Synthesis is accomplished with a numerically controlled oscillator. This digital implementation of FM assures you of the highest quality sound that

your station is capable of producing.

Included with the DIGIT™'s digital input module is a DSP based digital stereo generator which provides lower distortion and greater separation than any competing exciter. Also, included is a digital composite limiter (DCL) which is an implementation of the WAVES L1 Ultramaximizer™, used by digital recording studios. Harris exclusive DCL allows DIGIT™ to sound louder than competing FM exciters without over-modulation. The DCL uses "look ahead" circuitry to predict and correct overmodulation peaks before they can occur.



Harris DIGIT™ Signal Blocks shows that although DIGIT™ is revolutionary, its technology is easy to understand.

The DIGIT™ FM exciter is capable of N+1 operation and is completely frequency agile with modulation level and linearity independent of carrier frequency.

Besides the DIGIT™, Harris has a wide range of "Clearly Digital™" products for all your broadcast needs.

#### Harris Corporation Broadcast Division

U.S. and Canada TEL: 217-222-8200 FAX: 217-224-1439

#### Elsewhere:

TEL: 217-222-8290 FAX: 217-222-2764

http://www.broadcast.harris.com



#### **FEATURES:**

- Proven Reliability backed by a 3 Year Warranty
- · Digital FM Generation for 16 Bit Sound Quality
- Drift Free Digital Circuits
- · Immunity to Subsonic Transients
- · Compatible with all RDS/SCA requirements
- · Full N+1 capability





#### **FEATURES**

#### 24 Maintenance: The Skill that Time Forgot

By Chuck Leavens

Your facility is only as good as its maintenance, but preventive techniques are becoming a lost art.

#### 32 Studio Infrastructure

By Christopher H. Scherer

Those miscellaneous, behind-the-scenes elements of studio design don't get much attention unless they aren't right.

#### 44 Field Report: Aphex Air Chain

#### **DEPARTMENTS**

#### **04** Editorial

By Skip Pizzi

Techno-literacy is a must-have skill today.

#### **06** Contract Engineering

By William Fawcett

There's more to a successful contracting business than meets the eye.

#### 10 Managing Technology

By Margaret Bryant

Good engineers are hard to find, and may be harder to keep.

#### 14 RF Engineering

By John Battison

Datacasting allows broadcasters to expand service and revenue.

#### 20 FCC Update

By Harry C. Martin & Richard Estevez


New public file rules and rumors of movement on some long-stalled items.

#### 22 EAS Update

By Leonard Charles

The end is near, but there's help if you need it.

- 49 News
- 50 Business/People
- **52** New Products
- 63 Preview
- **63** Classifieds
- 64 Ad Index



24



32



14

**ON THE COVER:** Keeping things running smoothly requires the right people, proper skills and sufficient time to check under the hood. (Cover design by Stephanie Masterson, *BE Radio* art director.)



# If you need more professional help than this the new DSE 7000FX has a shrink on board.

Relax. Lie back. And think about all those times you were editing spots, racing against a deadline, and suddenly you had to send out for sound effects. Is it any wonder you need professional help? Well, consider this sound therapy.

On board the new DSE 7000FX, you'll find every digital effect you need to create the coolest, most professional spots: EQ by Orban, Compression by OPTIMOO, Reverb by Lexicon. In effect, you get the very same effects professional

studios spend thousands on. Except these come standard with the new DSE 7000FX. They work seamlessly with the DSE's legendary mixing console and on-screen interface. And they're incredibly easy to use.

You'll also find that the fastest workstation in radio has gone turbo. With added processing power, you'll get more spots done. Be able to add more effects. And on those occasions when sessions get ugly and your :60's seem to run into :70's, relax. The DSE's time compression will shrink to fit.



H A Harman International Company

# Editorial

# Making history vs. becoming it

ne of the buzzwords of today's computer industry is the *legacy system*, applied to any hardware or software that has been surpassed by current technology — in other words, anything that's more than about 18 months old. As broadcasting becomes increasingly computer-based, this phenomenon hits home: If the equipment that broadcasters use changes so quickly, doesn't this imply that the *users* need to change and upgrade their skills at the same pace, for the rest of their careers or else risk being relegated to the legacy bin themselves?

This problem doesn't just affect engineers and technicians; radio managers are also feeling the crunch of change. In the good old days, if you were a manager, all you did was organize people who were doing the same job(s) that you did earlier in your career. This was true throughout most industries, and it made management



training a fairly straightforward process. But today's managers are increasingly managing functions that they never actually performed themselves, and this unfamiliarity will only continue to grow. (Cartoonist Scott Adams credits this detachment as the source of much silliness in today's technical industries, which he lampoons so masterfully in his "Dilbert" comic strip.)

Clearly, the jobs in radio are changing (some jobs more than others), and the types of people who perform them are changing, too. Where do radio managers learn to deal with such shifts in personnel? Aren't they challenged enough just dealing with new competitive issues? And where do engineers and producers learn more about computers, as they must? Or, should managers hire computer technicians and try to teach them radio/audio operations? In either case, the process must allow growth into new areas without creating shortcomings in the ongoing traditional operations. Managers also need to avoid overburdening anyone with new responsibilities when staffers already feel that they're at their limit.

Perhaps the best arrangement is a *technology team* approach — a three-legged stool with traditional broadcast engineering, computer technology and technical management each handled by specialists. I've already seen this in place at some station groups, and it works

well. Managers hire (or retain existing) broadcast engineers to keep the transmitters and studios running, while creating new positions for computer techs who keep the computers and LANs operational and train staff in using computer applications. As all their work progresses, the broadcast engineers can't help but learn more about computers from the computer techs, and the computer techs learn more about radio and audio operations from the broadcast engineers. The managers pick up what they can from both technical specialists, and ideally, the techies learn something about management in the process. With the right people, it's win-win-win.

Meanwhile, managers can help the process along by sending their technology specialists to formal training classes, either to extend or update their area of expertise or to provide "cross-training" in other areas. Radio has always been quite interdisciplinary, and it's becoming increasingly so as computers, data transmission and multimedia elements enter the industry. Nobody can do it all alone, so you might as well build a good team. Today's consolidations may create the financial base and economies of scale to make this truly viable.

This issue of *BE Radio*, therefore, concentrates on radio's greatest assets — the people that make it happen. Is this odd for a technology-oriented magazine? I don't think so. No technology is worth much if it ignores the people who work with it. Radio's human resources aren't limited to its on-air talent. Without equally skilled folks in the technical production, operation and maintenance areas, no radio broadcast service will survive in the highly competitive media environment of today and tomorrow. If these technical talents are undervalued by broadcasters, they may simply move elsewhere, perhaps out of the broadcast industry altogether (as some already have).

The technologically based growth and change that radio faces will challenge everyone, managers and engineers alike. Make sure in your planning that you don't leave the people out of the process. In this business, the roles that human beings play are starring ones, and they'll never become outdated.

Deig Pings

Skip Pizzi, editor

# System Two

# A New Standard For Audio Testing



Leading edge performance has been a defining feature of Audio Precision products since the inception of our company in 1984. Thousands of our System One audio analyzers are in use worldwide, selected by design engineers for high performance and by test engineers for our comprehensive programmable analog and digital audio measurement capabilities.

Now our System Two true Dual Domain audio analyzer Joins the System One, setting a new standard for performance and flexibility in audio frequency test & measurement.

System Two is a true Dual Domain analyzer. Other test instruments may have both analog and digital inputs and outputs ... but they're not true Dual Domain! They rely on performance-Ilmiting converters to pass analog signals back and forth to a DSP core of digital-only hardware. Passing signals through a/d or d/a converters for every measurement robs the test instrument of performance. System Two Includes

separate, independent hardware for direct audio measurements in both domains, plus additional and extensive interface measurement capability including jitter measurements, eye patterns and all other parameters described in AES3, the serial audio interface standard.

The new standard of System Two is represented by performance specifications such as guaranteed analog generator and analyzer residual THD+N of -108 dB, guaranteed analog signal flatness of ±0.01 dB for the generator and analyzer; and 24 bit digital signal generation with 48 bit FFT dynamic range.

From aircraft to automobiles, satellites to cell phories, headsets to hearing aids, System Two represents a new standard for audio frequency test & measurement applications. Compare for yourself our worldwide force of representatives will be pleased to provide comprehensive specifications and a true Dual Domain on-site demonstration.



Audio Precision PO Box 2209 Beaverton, Oregon 97075-3070 Tel: (503: 627-0832 FAX: (503) 641-8906 US Toll Free: 1-800-231-7350

INTERNATIONAL DISTRIBUTCRS: Australia: IRT Electronics Pty, Ltd., Tel: 2 439 37.44; Austria: ELSINCO GmidH, Tel: (1) 815 04 00 Belgium: Trans European Music NV, Tel: 2 466 5010 Brazil: INTERWAVE LTDA, Tel: 21) 325-5351; Bulgaria: ELSINCO Rep. Office Sofia, Tel: (2) 958 12 45: Canada: GERRALIDID Distribution, Tel: (413) 959-27%: China, Hong Kong: A CE [Intity-Co. Ltd. Tel: 2424-0387; Creatia: ELSINCO Rep. Office Zagreb 12 45 06 80 91 45; Care Appublic: ELSINCO Preha spot. s. ro., Tel: (2) 49 56 89; Denmark: rpm Elektronik aps. Tel: 56 57 15 1 : Finland: Genelec OY, Tel: 77 813 311; Fance: ETS Jaseria:, Tel: (1) 45 83 66 41; Germany RTW Gmibh & Co. KG., Tel: 221 70913-0; Greecer: KEM Electronics Ltd., Tel: 167 4851-135 Mugagary: ELSINCO Budghest KFT. Tel: (1) 269 18 50 Indian: Electro Dynamics, Tel: 512 344713; Israel: Dan-El Technologies, Ltd. Tel: 347 8770; Italy: Audio Link s.n.c., Tel: 52 1548723; Jaseria: Dan-El Technologies, Ltd. Tel: 347 8770; Italy: New Journal of the Community of the Com

# **Contract Engineering**

# Growing your business

By William Fawcett

ood engineers don't always make good businessmen. A recurrent theme of this column has been to look at the "how-to" aspects of business organization and structure. Should you incorporate, what types of insurance do you need, and so on. Still, with all this advice, some find out the hard way that they are better off working for somebody else.

Organizational basics are fine, but the successful contract engineering firm must make decisions beyond that point — decisions that affect profitability and longevity. These decisions require more than structure; they require analysis and action.

#### The business mix

Determining your business mix and maintaining a flexible, open mind about the components of the mix may well determine if you sink or swim. The business mix may include which industries you will serve (the "macro-mix") and what your products and services will be (the "micro-mix"). (See Table 1.) The concept of a business mix is based on the time-tested principle of "not placing all your eggs in one basket."

THE MACRO-MIX
(INDUSTRIAL ELECTRONICS)
Radio broadcasting
Television broadcasting
Cable broadcasting
ITFS/MDS
Cellular/PCS/Paging industry
Two-way radio industry
Public address systems
Computer sales and services
Telephone interconnect

THE MICRO-MIX
(RADIO BROADCASTING)
Field-service engineering
Turnkey installations
Equipment sales
Tower services
Consulting (applications) engineer
Audio/Studio processing specialties
Automation and digital specialties
Transmitter specialties
Antenna and DA tuning
Building trades - design/build

Table 1. Determining the elements of your business mix requires analysis of macro and micro factors.

Broadcasting has always followed cycles, and the field-service industry is directly affected by these cycles. For instance, in the years between the Docket 80-90 boom and the current mega-duopoly phase, there was a lull in new construction. Coupled with a time of recession, which brought a dip in advertising revenue, broadcasters were not spending a lot of money on engineering. During this period, some contract engineering firms branched out into related fields, such as telephone interconnect, computer and network installation or contract work with

the cellular industry. This is the basis for a "macro-mix."

Considering each component of your macro-mix, you must make even more decisions. For instance, in the broadcast-related field, some firms offer service only, while others attempt to make additional money on equipment sales. Other microcomponents may include consulting engineering (applications), turnkey construction, tower service and specialties, such as audio or RF.

Complicating your thinking is the fact that the "proper mix" is a moving target. What worked two years ago might not work today. A successful business must constantly analyze the current situation, look at future trends and make decisions. To really succeed, you must be willing to subjugate personal preference or gut instinct; look for those areas in which the money "comes easiest."

#### To sell or not to sell

To understand some of the practical situations requiring analysis, look at one of the more basic micro-mix decisions. Some contract engineers serve as purchasing consultants to their clients. Others prefer to maintain more control, and hopefully more profit, by channeling

all sales through their firm. Both paradigms have merit.

Not selling equipment allows the engineer to better present the perception of impartiality. This implies to your client that you are not making a recommendation based solely on your profit potential. Of course, that isn't always the case: Some engineers gain benefits from certain vendors for sending business their way. Such practices are not recommended.


To overcome this perception, however, a full-service contractor can offer several equipment options to the customer or allow the customer to price

equipment separately (with competing bids) or simply operate in a "transparent mode." Operating transparently means establishing beforehand the profit margin that you will make, furnishing original invoices where necessary. For example, this might function as a "cost-plus-10%" arrangement.

To the customer, having a contractor turnkey the installation means they have one "point-of-blame" established. This eliminates the blame-shifting frequently encountered when dealing with multiple vendors. It also

# Skywave 2000





### Short Wave: the Future of International Broadcasting

Presented at major broadcast exhibitions in 1996 SKYWAVE 2000 might be the biggest leap torward since the birth of Short Wave Radio.

SKYWAVE 2000 will give International Broadcasters the capability of Digital Broadcasting through their existing stations. Improved sound quality, unsurpassed reception stability and all the extras of digital transmission as well as DX-ing analog broadcasts. The future of shortwaves is bright!

#### **THOMCAST**

1, rue®de l'Hautil, 78700 Conflans-Ste-Honorine, France. Tel.: (+33) 01.34.90.31.00 - Fax: (+33) 01.34.90.30.00

#### **Contract Engineering**

allows the customer to maintain better control over completion dates, and it simplifies the purchasing process.

The difficult client will want the benefits of a sole source with the flexibility of shopping. Unfortunately, it

doesn't work that way. A well-intentioned engineer

may not meet a critical deadline because someone (the client) forgot to order a single 1<sup>5</sup>/<sub>8</sub>-inch EIA bullet. Worse yet, an entire tower crew may have to be scheduled again because of material shortages.

The sole-source contractor also faces a much higher implied liability.

# These decisions require more than structure; they require analysis and action.

If the customer buys from an equipment supply house, a warranty problem usually means replacement. The sole-source contractor will probably have to absorb the air-freight charges and labor for reinstallation incurred in such replacements. Furthermore, the contractor is expected to absorb

> these costs while remaining competitive with nonservicing vendors. It is next to impossible to write a contract that will ab-

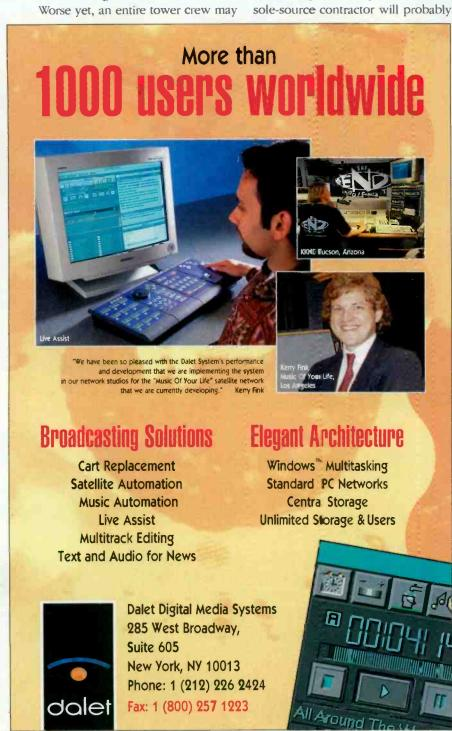
solve you from implied liability. Even if you could, your customer would probably still be unhappy.

The contractor must also expend time and energy setting up accounts with vendors. Often, these sources will not be the manufacturer, but another non-servicing vendor who will exchange a deeper discount for a higher volume of sales. This is known in the industry as "two-stepping." With a little work, you can locate sources that will two-step small quantities at better prices than going direct. This occurs because you help them get their quantity level up to a lower-priced bracket. Furthermore, your credit rating may be better than many other potential end-users and vendors are well aware of this. In some cases, you may have to borrow money on short-term notes to finance a major equipment buy, but you'll receive a better price than your client might have been quoted directly.

# The elements of your business mix may well determine if you sink or swim.

Conversely, you will then need to make good decisions regarding extension of credit to *your* customers. You might want to request up-front money from the client. (Often, your supplier will allow an additional discount to you for cash payment.) But is it possible to provide competitive pricing to your customer while absorbing a giant implied-warranty liability? That is the crucial element of this puzzle.

Continued on page 46



# INTRODUCING THE EASIEST WAY TO MONITOR

TRANSMITTER SITES...



WITHOUT TAKING ONE STEP AWAY FROM YOUR COMFY

LITTLE DESK RIGHT HERE. With the introduction of the GSC3000, you can now control from one to 256 transmitter sites while barely moving a muscle. What's more, if you decide you've had enough of the office and would rather monitor your sites from



home, the GSC3000 can be controlled from a network - either local or wide area. Heck, you can even control them from your laptop, on a beach in the Bahamas. The GSC3000 simply brings you more transmitter site control and expandability than you've ever seen before. And no, it's not expensive and it's not complex. Because the system is modular, each site can be set up to control from 8 to 256 channels of metering, status, and command. So it can meet the needs and budgets of a single site radio operation or be expanded for the most complex television broadcast company.

The GSC3000 also features automatic and time of day commands, and macro command functions. Plus, the friendly Windows interface makes the whole thing as simple as point and click. For more information on specs and features, please give us a call.



1 - 8 0 0 - 9 4 5 - 7 7 3 0 0 R 1 - 8 0 1 - 9 7 5 - 7 2 0 0

Circle (6) on Free Info Card

Windows is a registered trademark of Microsoft Corporation,

# Engineering

# **Datacasting**

By John Battison, P.E.

he radio wheel has made almost a complete cycle since Marconi's early transatlantic experiments. In those days, attention was focused on the future and growth of radio and using wireless communication to transmit news and business information, typically point-to-point. Transmission of entertainment was barely considered, and certainly its modern expansion and point-to-multipoint application was never foreseen.

Today, as radio's competition has increased, a trend has developed that in some ways returns to Marconi's original concept. Although point-to-multipoint entertainment remains a primary application of the radio broadcast chan-



Prototype receivers built by Sanyo, Sharp and Sony for the Digital DJ datacasting system.

nel, superimposed on it is non-entertainment, non-audio material — some of which is transmitted in point-to-point (addressable) fashion — which does not affect the primary audio service. It's called *datacasting*.

#### Some background

Among the problems involved in inserting data transmission into AM and FM broadcast services is that of interference to the main program channel. FM engineers have long been familiar with the whistles and squeals ("birdies") that can accompany programming on an improperly adjusted FM station with several subcarriers in operation.

An early form of what might be called datacasting was employed by FM and AM stations using their main carrier to transmit telemetry data for remote-control systems. This data reported the operating parameters of the stations' transmitters. FM subcarriers and AM baseband signals were used to avoid the cost of a separate TSL path for remote control.

FM subcarrier data transmission has been in use for many years and is exemplified by the early use of *Subsidiary* 

Communications Authority (SCA) operation as a way of gaining income when FM was still a "Forgotten Modulation."

Datacasting using text transmission is also nothing new. In the TV environment, the BBC introduced *CEEFAX* more than 20 years ago, and in the United States, *Teletext* was offered by a few stations. In radio, before today's *Radio Broadcast Data System* (RBDS) was introduced, FM subcarriers were used mostly for paging and limited data transmission.

With RBDS's arrival, interest in data transmission increased, and for the first time broadcasters could add non-audio data intended to supplement audio programs heard by the main channel's listeners — so-called *program-associated data* (PAD). This trend may continue in the emerging move toward higher-speed FM data transmission. While FM rather obviously offers a wider bandwidth than AM for auxiliary data transmission, AM is not completely out of the running (more on this later).

Today's high-speed systems display their digital messages on small LCD screens. Some receivers look like a regular radio with a small screen between the two stereo speakers, while others use dedicated, pager-like receivers without audio capabilities.

#### **Standardization**

A number of systems have been proposed for high-speed datacasting. Such a system would supplement the relatively low-speed (1.2kb/s) RBDS standard that has been established for U.S. data transmission on FM radio. This has raised the question of whether another standard for high-speed datacasting should also be set.

With that in mind, the NRSC has established a High-Speed FM Subcarrier Subcommittee to study the proposals and recommend a standard for U.S. application. Laboratory tests are being conducted at NASA Lewis Research Center in Cleveland (where DAB lab tests were conducted), under the stewardship of veteran engineer Tom Keller. Meanwhile, unilateral field tests (not under NRSC auspices) of various formats are under way in Seattle, Minneapolis, Atlanta and San Francisco.

Some proposed high-speed data systems intend to make use of an FM station's full subcarrier spectrum, replacing existing 67kHz and 92kHz data transmission services, but retaining compatibility with RBDS. Other formats may also retain compatibility with 92kHz services. This compatibility is one of the parameters to be included in the systems' laboratory tests. Other issues to be tested include signal-failure characteristics, reacquisition time, effect on main

# SUPER DUOPOLY.



#### **Con**gratulations On Your Acquisition ... The Rules Of The Game Have Changed.

We worked on our first duopoly project over 4 years ago and our experience leaves nothing to chance. It matter what configuration of stations you have, no matter what format, no matter how many studies...

MEDIATOUCH can run it all through one central location, a I with the ease of touch screen technology. And MEDIATOUCH works with your existing




America's Digital Original

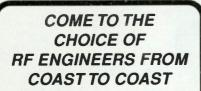
Salem, New Hampshire
Toll Frae 1-800-665-0501 Fax 204-783-5805

platforms. No expensive equipment to buy.

Flexible. Affordable. Easy to use. Don't roll the dice in the game of Superduopoly. Give your stations the MEDIATOUCH advantage.




Call Us Today
For information and demo.
Broadcasters General Store
Toll Free 1-800-636-0123







AM WIDEBAND DIRECTIONAL ANTENNA PHASING SYSTEM



**AM WIDEBAND TRIPLEXER** 



**DL-20 CONVECTION COOLED AM DUMMY LOAD** 

KINTRONIC LABORATORIES INC. P.O. BOX 845 **BRISTOL. TN 37621-0845** PH./FAX: 423-878-3141/4224 **WEB SITE:** 

http://www.kintronic.com EMAIL: ktl@kintronic.com

Circle (27) on Free Info Card

#### RF Engineering

audio signal (and vice versa) and adjacent-channel (first and second) compatibility.

#### Seiko HSDS

The High-speed Subcarrier Data System (HSDS) has been developed by Seiko. This system is already in operation for paging in a few markets and employs Seiko's advanced receiver technology, Advanced Communications and Timekeeping Technology (ACTT). The Seiko Message Watch, a wrist watch/pager, is a direct implementation of this technology.

The regular FM-stereo pilot at 19kHz is used to simplify circuitry by referencing both HSDS subcarriers — a 66.5kHz primary and an 88.5kHz secondary — to it. (The primary is 3.5

is used for error correction. This is a form of parity coding resulting in a "frame" that is composed of parity bits and data. The lower the information rate, the greater the error protection (i.e., more parity bits).

#### Mitre STIC

The Mitre Corporation is probably best known as a think tank for hightech federal projects. Its reputation in such areas of electronic wizardry as the Global Positioning System (GPS) made it a natural to develop the Subcarrier Traffic Information Channel (STIC) for the Federal Highway Authority of the U.S. government.

Under the government's proposed Intelligent Transportation System (ITS) the subcarriers of thousands of FM

| SYSTEM                | BASEBAND<br>CENTER FREQ. | BANDWIDTH | USEFUL<br>DATA RATE |
|-----------------------|--------------------------|-----------|---------------------|
| FMSS (DIGITAL DJ/NHK) | 76.0 kHz                 | 15 kHz    | 6.8 TO 9.8 kb/s     |
| HSDS (SEIKO)          | 66.5 kHz                 | 20 kHz    | 10.5 TO 13.1 kb/s   |
| STIC (MITRE)          | 72.2 kHz                 | 15 kHz    | 7.5 kb/s            |

Table 1. Some parameters of the three high-speed FM subcarrier systems currently under test.

times the pilot and the secondary is 4.5 times.)

A duo-binary-encoded PSK differential modulation technique is used. Bandwidth reduction varies depending on the relationship between the successive bits. A code word is transmitted at intervals to provide a check on transmission/reception accuracy.

#### Digital DJ (DDJ)

The FM Subcarrier Service (FMSS) from Silicon Valley-based Digital DJ is an adaptation of the Japanese broadcaster NHK's Data Radio Channel (DARC) system. Once again, advantage is taken of using a subcarrier frequency related to the pilot tone in this case 76kHz (4x pilot). This is modulated with 16kb/s data using a technique called level-shifted minimum-shift keying (LMSK) and injected at a maximum level of 10%(-20dB). The actual subcarrier modulation varies between 4% and 10% depending on the modulation level of the stereo (L-R) subcarrier, to minimize audible artifacts in the main channel audio.

A system known as product coding

transmitters around the United States could broadcast traffic and navigation data using STIC.

The system uses a 72.2kHz subcarrier for a 15kHz signal modulated with 18kb/s data. A variant of phase shift keying (PSK) modulation is used. This reduces modulation-amplitude changes and potential interference to other signals on the carrier.

#### **Mikros System**

The current round of testing considers only FM subcarrier systems. Another format has been proposed for use on AM stations by Mikros Systems Corporation of Princeton, NJ. The system has a slight similarity with USA Digital Radio's IBOC digital AM system in that both make use of the adjacent -25dB "wings" in the NRSC AM mask.

The proposed Mikros system is compatible with AM stereo because it does not use QAM. The latter is not required because the wide-bandwidth signals of digital audio are not being transmitted. Data is placed on four narrowband subcarriers, two each in

#### RF Engineering

the lower and upper sidebands of the AM channel. Each subcarrier can carry 2.4kb/s, providing a total capacity of 9.6kb/s. The system has been proposed to carry RBDS data for AM stations, which requires only 1.2kb/s. The remaining 8.4kb/s could be used for powerful error correction.

#### **WCRB/Sanders**

A more recent entrant to the IBOC DAB format wars might also have an application in datacasting. The system proposes the use of a single 40kHzwide subcarrier, occupying practically the entire FM baseband remaining above the 57kHz RBDS subcarrier. With adequate data compression and modulation, this could be used for a DAB signal, but it might also be applied to a very high-speed auxiliary data service - on the order of 160kb/s or higher.


The system's developers point out that today's 28.8kb/s wired computer modems squeeze 12b/s/Hz out of a dial-up analog phone line. Multipath is not encountered in a wired phone line, but considering that half this performance (6b/s/Hz) might be achieved in a wireless application, a 40kHz subcarrier could provide a 240kb/s data rate. Even after conservative (rate 1/2) error correction. 120kb/s could be available for data programming.

The applications of such bandwidth could be myriad, including auxiliary (highly compressed) audio, PAD, thirdparty data or even the station's home page in a non-interactive form.

Much development and testing is required before this system is ready for testing, but it indicates where the leading edge of radio datacasting development now stands. Regardless of format(s), the worm is turning. Tomorrow's broadcasters may see a significant portion of their business moving to non-aural transmission.

Battison, BE Radio's consultant on antennas and radiation, owns John H. Battison and Associates, a consulting engineering company in Loudonville, OH.

> FOR MORE INFORMATION Circle (100) on Action Card.




### You do have a choice.

Buy the company, not the box. Call us for a free EAS consultation.

This device has not been approved by the Federal Communications Commission. This device is not, and may not be, offered for sale or lease, or sold or leased until the approval of the FCC has been attained.



Toll Free 1-800-255-8090 email: control@burk.com



ARC-16: The industry standard for multi-site transmitter remote control.



Toll Free 1-800-255-8090 email: control@burk.com

Circle (39) on Free Info Card



### Down to the wire

By Leonard J. Charles

f you have not yet educated yourself about the new Emergency Alert System (EAS), you'll have to take a crash course — and soon. The EAS must be operational at all broadcast stations by Jan. 1, 1997. There isn't enough space in this column to get you completely up to speed, but what follows are some suggestions for finding the information you'll need.

First, contact your State Emergency Communications Chair (SECC). (If you don't yet know who your SECC is, contact the FCC's Bonnie Gay at 202-418-1228.) The SECC can tell you what your station's designation is in the new system and what sources you are mandated to monitor with your new EAS decoder. Although a minimum of two sources are mandated to make up your national and state web, most SECCs are suggesting additional frequencies to aid in your connection to local emergency sources.

You'll also need the frequency of your nearest National Weather Service (NWS) transmitter. It's another source

that you'll want to monitor with one of your EAS decoder inputs. This is especially true if you live in a section of the country where weather events can contain life-threatening

force. The National Oceanographic and Atmospheric Administration (NOAA, the parent of NWS) is busy upgrading facilities to attain 95% national coverage while installing equipment to transmit the *Specific Area Message Encoding* (SAME) headers preceding weather alerts. These codes are contained in FCC Part 11 EAS rules and will trigger your EAS decoder.

#### **Local input**

Chances are good that you or your station's engineer are a member of a local Society of Broadcast Engineers (SBE) chapter, or that you at least have a chapter in your area. Most SBE chapters are busy working on local EAS plans and, therefore, they have valuable information for you. This information will help you establish specific connections with local emergency sources so that you can inform your audience of any local non-weather emergencies as they occur. (The SBE also offers the EAS Primer, an excellent basic resource for broadcasters on EAS, and a book that should be on every station's reference shelf.)

Many local emergency officials are installing EAS

encoders on government channels, and they will deliver messages to your station already EAS-encoded and able to be relayed. You simply need to purchase receivers on their specified frequencies and interface their audio to your EAS decoder inputs. While you and your local emergency officials are currently limited to the event codes contained in Part 11 EAS rules, the FCC has promised an additional list of local event codes in an upcoming (third) *Report and Order*. To find an SBE chapter near you, contact Peggy Hall at the SBE National Headquarters in Indianapolis at 317-253-1640.

#### **Surfing for data**

If you have access to the Internet, you

have the ultimate resource of EAS

Finally, if you have access to the Internet, you have the ultimate resource of EAS information at your fingertips. A recent World Wide Web search using the words "Emergency Alert System" netted more than 200 listings of sites containing information on various aspects of the new system. Among these are equipment manufactur-

ers who have sites describing their equipment in detail. Some of them solicit input from you on suggestions for future software enhancements.

information at your fingertips.

software enhancements.
Another site on the list is
the SBE at www.sbe.org, which has pages of EAS
information updated regularly. This site includes links to
the FCC rules pertaining to EAS and the entire listing of
the Specific Area
receding weather
FCC Part 11 EAS

software enhancements.
Another site on the list is
the SBE at www.sbe.org, which has pages of EAS
information updated regularly. This site includes links to
the FCC rules pertaining to EAS and the entire listing of
SECCs sorted alphabetically by state. There are also
some EAS state plans that come back as part of an EAS
web search. These are of particular interest to any SECCs

Other listings are from some Internet service providers who seem determined to find a way to make the Internet become a valuable tool to emergency alerting during an actual event. These providers are interested in your input on that process. The Internet has been cited by some as a huge waste of time, but in the case of an EAS search, it can prove itself well worth the price of admission.

looking for ways to enhance their own state plan.

Leonard Charles is an engineer at WISC-TV, Madison, WI, and chairman of the SBE EAS Committee.

FOR MORE INFORMATION

Circle (103) on Free Info Card.

# Use the totLine

...when ISDN doesn't make sense

# One-time remotes just got easier!

Sometimes it's impractical to install a special circuit like ISDN for a one-time remote. However, a plain telephone line is usually available.

Wouldn't it be nice if you could have high quality two-way audio on that plain line? That's just what you get with the HotLine.

Special introductory price: \$2995

Call us for details **800-237-1776** 

http://www.comrex.com

COMREX
We make great connections

Wideband two-way audio on POTS (Plain Old Telephone Service)

COMREX Corporation, 65 Nonset Path, Acton, MA 01720 USA Tel: 508-263-1800 Fax: 508-635-0401 Email: info@comrex.com Fax-on-Demand: 508-264-9973 Toll-fræ: 800-237-1776 in North America or 0-800-96-2093 in the U.K.

# Maintenance: The skill that time forgot

Who has time for maintenance anymore?

BY CHUCK LEAVENS

aintenance? What maintenance? With the consolidation rage in full swing, it's a crisis-to-crisis work environment. Whether you're a radio manager, a contractor or a staff engineer, you're no doubt feeling that it's not like it used to be.

Between putting out fires in the studios and dealing with other "special projects" that have to be done *immediately*, a single transmitter emergency can throw the best-laid schedule off for weeks. Simply working more hours isn't the answer. Engineers and managers need a life, and besides, if you're fully rested, you make much better use of your time at work and are much more pleasant to be around.

The following are some tips directed at radio engineers to help them cope with the challenging and rapidly changing technical environment of the day. Many of these apply to today's radio managers, as well.

#### **SURVIVAL SKILLS**


Make lists and work from them. Always. Try it on a computer, try it in a notebook — big ones, small ones — write your own software, use shareware — whatever works for you. The point is to find something you can stick with.

For many people, even those who love computers and

writing software, keeping up with a "To Do" list in software can be a problem. They may start out well enough, but after a couple of weeks, they start letting it go. For these folks (and this may include most of us), working off a printed page is probably best. Of course, you can create the page on a word processor or scheduler, but print it out for your daily use. You may want to experiment and find what works for you over the long term. It's worth the effort and the time.

Find better ways to use your time. Try going to the parts store on the way to the station(s) or swing by the transmitter site on the way home. Be efficient with your time while you're there. (No schmoozing with the boys at the parts store — just get the stuff and go.) Sequencing tasks in this way keeps you focused. Of course, if something unforeseen occurs at any stop along the line, everything downstream can be affected by delays. So carefully plan the order of your stops.

Use resources better. If there are areas in which you have less expertise, use the talents of others to help. It's much easier to maintain something if you have the knowledge base. Many engineers have had so much experience with certain pieces of equipment that they haven't cracked open a manual in years. But what about newer technologies, such



# Maintenance: The skill that time forgot

as hard-disk audio storage, DAT machines, ISDN and the like? One way to help improve your awareness is to get on Internet mail-list discussion groups that cover an area you want to know more about. There you can ask questions of others who might have more training than yourself. This is a way that you can gain faster insight to technology that may be new to you and can make your time much more efficient. It certainly beats hunting in the dark. If you can't find a group with your specific need, there are general ones that may still be of use. You'll often find a lot of opinions, and within it all is a great deal of useful information. Collective minds are certainly more powerful than an individual's.

Consider volunteers. It may sound crazy, but many broadcasters have been doing it for years. There could be a student who just wants the training and experience. No broadcast school or university can give a student as much practical experience as working beside an engineer for one day. Just tagging along is a post-graduate course in itself. (How many of you reading this right now were trained that way?) There may be a senior citizen who just loves radio and loves being active with it. Or find a retired engineer who still wants to be active a few hours a week. These hours can make a big difference. It can help take the edge off a busy schedule and you're expand your work output on a tight budget.

Design a maintenance plan and you stick to it. You might schedule use of your mainte-

nance by particular more pleasant to be around.

rooms or by equipment type on certain days. It's your choice, but the important part is to find something you can remain consistent with. Experiment and find what's right. Creating a preventive maintenance schedule is not brain surgery, but it can be made impossible by an excessive workload or by overly optimistic time projections.

**HEALTH AND WELFARE** 

Take care of yourself physically. You may not be able to keep those wash-board abs, but do protect your basic physical and mental health. When it is

time to go home, go home. Spend time with your family. Have other interests. Watch the news. (Read a maga-zine.) Give your mind a rest from work.

Some engineers are so overwhelmed with work that they walk around delir-

ious and don't even realize it. You can't be efficient if you don't have a rested mind. Set boundaries in your life and don't skimp on your sleep. In fact, it's a good idea to try building up a strong reserve of rest if you can. Those middle-of-the-night pages are unavoidable in this business, and they can upset your body rhythms for days. (You know the feeling.) Just like people who travel a lot and deal with jet lag, there's no substitute for a well-rested constitution in helping you bounce back quickly.

Even though you may not be nodding off at your desk, you may still be suffering from burnout. Watch for subtle warning signs. For example, have you ever found yourself having problems doing something that you've done repeatedly in the past without diffiuse of your time and are culty? Or are you

tempted to


devise new

shortcutsto

your procedures that you never would have used in the past? Or have you come upon something you did earlier and wondered what or why you did it? Don't cheat yourself or your employer out of your best work. Get yourself in the proper frame of body and mind to do the optimum work you're capable of doing.

Acting nasty or losing your temper is

another symptom of work overload, and it is one that can affect your prostatus for a long time. It



may be useful to have an agreement with your employer(s) that allows you to let them know when you need a break. It helps a great deal to have these discussions before you ruin a business or personal relationship.

#### **COMMUNICATIONS**

What do you do with those folks who grab you in the hallway and want their project done right now? This can totally disrupt a maintenance schedule, but it may frequently happen to you. Naturally, there are some things you can deal with right on the spot and some things that you can't. When you can, solve the problem and get back to your schedule. When you can't do this, make sure you let the person know in some way that their project is important and you will get to it. And do get to it.

Whether it's something that requires more planning or additional equipment or parts or the time that the project needs just does not exist at that moment, let them know in a clear way what's going on. Listen to and consider their thoughts and feelings. Don't let them think that you just don't have time for them or that you don't care or that you are just mean and obstreperous. Bringing them in on your thinking in a calm, clear and reasonable way will usually generate understanding for your situation and buy you more time to finish one project before starting another. It also can help generate respect for



- Modular design
- **Reduced dimensions**
- Perfect signal
- Fully reprogrammable\*
  - \* under patent



To get an optimized DAB transmitter we have simply followed the ingenuity of our design rules

### **Itelco for Digital Broadcasting**



International



# hen You Want More Than <u>Just</u> An Antenna



JAMPRO ANTENNAS/RF SYSTEMS. INC. P.O. Box 292880

Sacramento, CA 95829 USA

Phone (916) 383-1177 • Fax (916) 383-1182

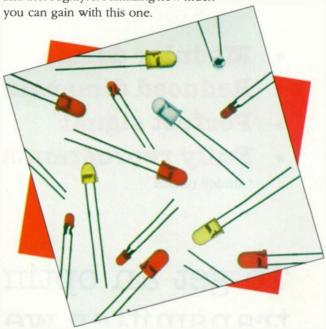
Web address: http://www.broadcast.net/jampro/ E-Mail: jampro@ns.net

Circle (51) on Free Info Card

#### Maintenance: The skill that time forgot

your position and your work.

Be a communicator. Enough cannot be said for working on your people skills. Clearly defining the priority of projects and keeping people aware of their projects' status are of paramount importance. Make your "clients" a part of the process. Talk clearly and concisely; listen clearly and thoroughly. It's amazing how much




#### **NUTS AND BOLTS**

Another way to maximize your capabilities and minimize your stress is to have the right tools and test equipment on hand. Naturally, test equipment has to have better specs than the equipment it's testing; today that's a tough requirement to fill. Professional digital audio systems have such high performance that test gear must be absolutely topnotch in order to provide any useful data. These systems are out there, and they're quite nice - but not inexpensive. (Actually, considering what the latest audio analyzers can do compared to the test gear of not so long ago makes them incredible bargains in relative terms.)

You may not be able to keep those washboard abs, but do protect your basic physical and mental health.

Squeezing money out of a station's budget for test equipment has always been a hard argument, and no less so today. The move toward consolidated facilities can help, however. It's easier to justify sophisticated test gear (including a spectrum analyzer) for a shop that services five stations than it would be for a single-station facility. If you're a contractor,



the proven and effective solution to the worldwide acquisition and distribution of full bandwidth stereo audio over direct dial digital circuits such as ISDN or Switched 56.

> DSM 100 Digital Audio Transcelver - uniquely provides the combination of high quality coding, low coding delay and error immunity essential to the professional audio community.



Pro-Link ISDN Manager incorporates a direct dial-up adaptor and maintains maximum transmission security at all times for both audio and other high speed data requirements.



**DRT 128 Digital Reporter** Terminal - delivers high quality stereo audio from remote lócations. Lightweight, rugged and portable, the DRT 128 is the ideal solution for the mobile reporter.







MCE 800 - the elegant solution to the distribution of multi-channel audio over T1 and E1 digital circuits. Up to eight simultaneous channels available.



MCD 800 - for point to multipoint distribution the decoder incorporates demultiplexing for up to eight simultaneous full bandwidth audio channels

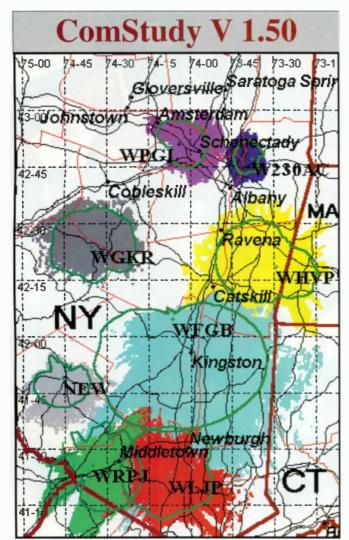


RMC 240 - using the embedded data facility on all APT codecs, the RMC 240 provides complete remote control over all DAT functions.



Headquarters Tel: +44 0 1232 371110 Japan Tel: +81 3 3520 1020

United States Tel: +1 213 463 2963



Here's a Most Likely Server study of eight FM's RadioSoft proudly releases ComStudy V 1.50!

Over 4 years in the making, it is the hottest, most advanced software ever created for AM, FM, TV, Paging and all Land Mobile applications. It is designed for Site Owners, Networks, Radio Engineers, Managers, Paging, Cellular and PCS Operators, Coordinators, Brokers, Lawyers and Consultants. Easy to Learn! Instant Coverage Mapping! Totally User Friendly! Many Overlays!

- Uses latest tiling techniques for shadowing
- Has correct propagation models for all services
- Directional Antennae and MultiSite plots
- Choose color, label, font, underlay and overlays
- Too many features to fit in this ad!

PRICED TO SELL! DISCOUNTED PRICES FOR ALL USERS OF RADIO COVERAGE SOFTWARE!

#### Seeing is Believing!

Call anytime for no cost demo or information:
RadioSoft: Phone 888.RADIO95, Fax: 904.423.0821,
109 West Knapp Avenue, Edgewater, FL 32132
email: pmoncure@america.com

... a Customer Friendly Company

Circle (55) on Free Info Card

# Maintenance: The skill that time forgot

of course, the only one you've got to convince is your banker. But contractors must have the proper tools if they want to stay in business.

Some engineers feel that it's not technologically macho to send certain devices out of house for service. Avoid this outdated attitude. Stocking parts and manuals for everything in the facility — including non-mission critical devices that you only have a couple of in the facility — may just not make sense. Keeping a few spare products or boards on hand and swapping them out while the defective unit is out of house is OK. You're not being a techno-weenie to work that way for certain items. It's your job to keep the place running, and to do it cost-effectively. That doesn't necessarily mean that you've got to fix everything yourself.

#### SKILL BUILDING

If you're not already completely comfortable with computers (at least PCs), you should get there quickly. This includes operation and basic servicing. Some programming ability wouldn't hurt either (although for complex systems, such as workstations and on-air automation, a little programming knowledge can be a dangerous thing; leave this stuff to the code jockeys who creat-Even ed it). You may also be called on to do computer training though you from time to time, especially may not be nodding whenever n e w

off at your desk, you may

#### still be suffering from burn-out.

software is installed or a new ops/production staffer is hired, so polish those skills as well.

Recognize that knowledge never ends. Keep yourself sharp with continuing education. Take advantage of technical books, magazines, manufacturer training, professional society meetings and conferences, trade shows or even some college coursework. The engineer is a perpetual student.

Finally, if you are a member of an engineering staff or a contract engineering firm, consider that you are on a team. The best working strategy for the team has to be determined together. Maintain a positive attitude and open dialog among the team. Whether it's production rooms on Thursdays or DAT refurbishment on Mondays, good scheduling of service and proper upkeep of your facility is important. A good balance of preventive and emergency maintenance is the key to success.

Radio broadcasting is complicated and it's getting more so all of the time. Keeping a broadcast operation running is hard work. Good scheduling, open communication paths, proper tools and a healthy lifestyle are all necessary to do the job right.

Chuck Leavens is director of engineering for WDUQ-FM, Pittsburgh, and president of Leavens Engineering Associates.

# TELLING IT LIKE IT IS ...

...about DAD<sub>PRO</sub>, the Digital Audio Delivery system that's ideal for both Production and On-Air, whether Live Assist or Automated, small market or large



research, we found that the most common compliment paid to competitive units was that their technical support staffs were always there when the system crashed. When we talked with DAD users, they hardly knew anyone at ENCO since their systems had never gone down. That's the kind of compliment I was looking for! DAD's segue editor feature revolutionizes automation. We pre-program the entire station, then the talent previews and customizes their breaks to give us a totally live feel. Plus, we simulcast both stations and DAD lets us easily set up separate spot schedules. It's major market ready, and built like it."

Philip Urso, GM WDGE/WDGF, Providence, RI

'We've had five DAD workstations in action for over a year, and I really don't know how we could get along without the system. It allows all three of our stations to present a consistent on-air sound and frees the talent to concentrate more on communicating with the audience. We're still finding new and innovative ways of using the system a year later. In my opinion, if you're planning on automation, you can't do it RIGHT without ENCO!"

Chris Andree, Asst. PD WWKL/WYMJ/WCMB, Harrisburg, PA

We're a news programming provider and deal with a large number of actualities every day, so speed in production and getting t down the line are paramount, DAD allows us to bring nformation in, and seconds later it's ready o go. The greatest feature is the ease of editing and file transfer between our four workstations. On-air is a breeze."

Dane Wilt Radio News Company, Las Vegas, NV

"Way cool. The greatest thing about DAD is that it acts and thinks like a cart machine and doesn't intimicate the talent. We use touchscreens. and the learning curve is about 2-1/2 hours before they're up and running. From an engineer's standpoint, it's great because DAD uses off-the-shelf hardware, so maintenance is a snap."

J.R. Rogers, Asst. CE KSON'KIFM, San Diego, CA

"The DAD system was on the cutting edge of systems we looked at. and there was some initial reluctance to enter the digital arena. After having the system in-house for a month, the entire production and on-air staff felt like they could never do without it again. Now our news staff has a system of their own, and we're getting a third system for our sister TV station."

Chuck Whitaker, PD WSBT, South Bend, IN

Call your DAD dealer or ENCO for complete information.



ENCO America, 24555 Hallwood Court, Farmington Hills, M1 48335 USA Tel: 800-ENCOSYS (362-6797); 810-476-5711; Fax: 810-476-5712 Web Site: http://www.enco.com

# Designing studio infrastructure

What's behind the scenes can make or break a studio.

BY CHRISTOPHER H. SCHERER, CBRE



hances are that some time in your career you have been part of a studio design project, either from the ground up or a simple (when is it ever simple?) remodeling. Some elements of the studio are intrinsically given major attention, such as the mixing console and audio playback devices. Yet, there are many other items worthy of the same level of concern that rarely get it. These are the elements of a studio's infrastructure — the "unsung heroes" of facility design.

A successful studio project will have a well-detailed plan for its completion.

Good ergonomics ("human engineering") adds greatly to the user-friendliness of a production control room.

# Digital Courier Would Like To Poll Your Chain

1. Does your radio group need to share programming ideas and elements?

Vae No

2. Would you like your stations to share voices and talent more efficiently?

3. Would your group benefit from having centralized sales and accounting?

No.

4. Do you need to improve communications within your group sales force?

5. Are you wondering how you are going to pay for all of these changes?

Yes



If you answered *yes* to any of these questions, you'll be interested to learn a little more about Digital Courier.

DCI is the only two-way digital distribution network that allows you to send and receive CD-quality audio in as little as one hour. It also eliminates the need for traditional couriers and dubs, saving you time and money.

What does this mean for your radio chain? You can centralize all of your sales, production, programming and

traffic. You can take control of your information flow. And your member stations — many of which may already be on the DCI network — will be able to communicate with head office and each other 24 hours a day. It's like having all of your stations under one roof.

To find out how DCI can provide simple, affordable answers to your group communication needs, put down your pencil and pick up the phone. Call 1-800-909-7888.



#### **Designing studio** infrastructure

Don't overlook the items that can take the entire room down (or make it a nightmare to work in) because they weren't fully considered in the design stage. Among the most commonly neglected items in this category are studio furniture and layout, wiring, connectors and power distribution. They can each play a major role in the success or failure - of your project.

#### **FURNISHING THE** COMPUTER-BASED STUDIO

Studio furniture is the foundation of any facility. It holds most of the equipment, and practically every other device in a studio will connect to it or pass through it. A good furniture layout will have everything in an accessible place for the operator, with enough rack, shelf or display space to accommodate all the tools and supplies needed for a successful broadcast.

Most people still prefer lower-profile control-room countertops so the operator is not surrounded by a cavern of equipment. This can also help monitoring acoustics. Determine early on if operators prefer to work sitting or standing, however. This will have an impact on the entire furniture design for control rooms.

The addition of video monitors to today's studios dictates a rearrangement of the space in front of the operator. A sturdy boom mount can allow flexibility of the monitor's placement. In some cases, video monitors can be semi-flush-mounted in the countertop and angled up for easy viewing while still being out of the way. Rack or cabinet mounting is also a possibility, but carefully consider the height of video monitors' placement. Viewing straight-ahead to slightly down is comfortable to most people. Placing video monitors too high can cause neck strain.

A QWERTY keyboard typically accompanies these monitors, and it usually needs to live nearby, even if it is only occasionally used. Undercounter drawers can put keyboards out of the way but still allow easy access. Be sure they will not be in the way of the operator's knees, both for human comfort and equipment longevity. If a mouse or trackball is required, its placement is also critical. Putting it in the drawer with the keyboard eliminates yet another item from the desktop, but the drawer will have to be large enough to accommodate both items. In many cases, however, the mouse/trackball will need to be accessible frequently, while the keyboard is needed only on rare occasions.

Another idea to reduce the clutter in front of the operator is a monitor switcher, which allows a single VGA monitor to be used with multiple computer CPUs. This lets the operator switch between displays from the news computer, the web browser, the automation system or other sources. In some cases, the sources to be switched may include VGA and NTSC video signals (the latter allowing the operator to monitor weather, news, videotext, etc., from broadcast or cable TV channels). Plan accordingly for any adapters that may be necessary to accommodate this.

When selecting a video monitor keep in mind that some are better shielded than others, and some have a louder



#### How to avoid the hidden costs behind every incandescent indicator.



We offer direct replacement LEDs for virtually every incandescent indicator lamp made.

Though inexpensive itself, an incandescent bulb brings with it some very costly baggage.

High maintenance and down-time costs. Incandescents have a short operating life because of the intense heat they generate, the destructive on-off cycling they see and their vulnerability to even minor vibrations.

Poor energy efficiency. Over 90% of the power they consume is actually wasted, producing unwanted heat.

The premature failure of nearby components. Incandescents generate high temperatures which simply fry other components.

Now for the solution-our long-lasting replacement LEDs. They have no filaments, are unaffected by on-off cycling, and tolerate considerable vibration. They also draw 90% less energy and generate almost no heat.

For more information, call (310) 534-1505 or FAX us at (310) 534-1424.



Circle (58) on Free Info Card

# The Missing Link in your Digital Air Chain

Serial Sound
Broadcast Consoles
by Togitek

Assignable inputs
Built-in router
Up to 32 stereo inputs
Up to 32 pgm & mix-minus outs
Mix analog and digital ins & outs
Rate conversion on digital inputs
20-bit analog I/O
16 to 24 bit digital I/O
Machine control interface
16 MByte delay & reverb memory

Rackmount Audio Engine
32-bit floating point DSPs
Run two consoles from one engine
Easily connect automation systems
Direct factory support via modem

# Designing studio infrastructure

"whine," as well. With multiple monitors running in a control room, the added noise is a consideration.

Possibly the ultimate solution for video monitoring in the control room is the use of multiple flat-screen ("laptop-type") displays. Even touchscreens are available in this form today. They provide advantages in reduced size, electromagnetic radiation, heat, weight and acoustical effects. Unfortunately, they don't carry these reductions to their price tags. As with all other computer-related products, however, pricing is likely to im-

the additional cables required. This adds cost to the installation (as much as \$1,000 per computer), particularly when multiple computers are used in each control room.

Nevertheless, the remote CPU approach is usually worth the effort. You probably spent a bundle to acoustically isolate these rooms and get their HVAC systems quiet, so why make them noisy (and hotter) if you can avoid it? Putting the CPUs in another area also allows software and hardware changes to be made without interrupting the operator. If a CPU fails, it's convenient to have a room to work in that's not on the air. With all

Computer clocks are notoriously unstable. Take a look at yours if you haven't for a while and see how far it has drifted. Studio master clock systems are far more stable and can be referenced to external standard timing references (or manually adjusted on a regular basis). They can be tied into your complete facility (including computers) so all systems are synchronized for recording of feeds, airing of programs, switching between in-house and external sources or changing of equipment settings (such as day/night patterns and powers for AM stations or daypart audio processing).



Sufficient rack space and wiring capacities are essential to flexible station operation.

prove over time. Once they become only slightly more expensive than equivalently sized CRT-type monitors, they will probably become commonplace in the radio facility. For some installations, they may even be worth their current price premiums today.

Yet another critical issue in computer-based radio studio design is where to put the CPUs. Will you house them in the control room or in a separate terminal/rack room? Both approaches have advantages and disadvantages. CPUs certainly do create noise and heat, and they take up more space in the control room. Locating them outside the acoustically critical areas eliminates these problems, but requires the use of active cable-extending systems. You also have to run

the CPUs in one room, it's also easier to tie them together for monitoring, control, troubleshooting or upgrades.

#### TIMING IS EVERYTHING

Time is another issue that is often overlooked in studio design. A broad-caster's program logs are worthless if an accurate time reference is not available. For stations that produce all programming locally, a free-standing clock is usually accurate enough, requiring only occasional adjustment. But for stations that join a network frequently, a master clock system is mandatory.

If you have a computer-based audio storage or automation system, you've probably learned that relying on the computer's clock is not a good idea.

#### SIGNAL PATHWAYS

When all you had was line-level audio and AC power, the rules were pretty simple: Just keep them apart, avoiding parallel runs. Today, you are adding data signals (either audio or control), LANs, RF sync and more DC control.

The old rules still apply with regard to analog audio. For the digital signals and RF/sync paths, good shielding is important, although more to contain the cable's own signals than to stop external signals from coming in. If space allows, keep all signal types apart.

Distribution of mic-level audio outside a studio should be avoided. Even within a studio, mic-level runs should be kept as short as possible to reduce interference. It's a good idea to plug the mics directly into a pre-amp in the room, then distribute as a line-level signal from there. The smallest amount of noise becomes a problem when amplified 50 or 60dB.

Routing of cables within furniture should also be planned before any cable is pulled. There are several different cable management systems out there, but even if you decide to use Telco-style D-rings, put them in first. Any holes within the furniture for routing should also be made larger than anticipated, because it is hard to drill around existing wiring. The proper type of cable for each application is also important. Considering the high-speed LANs that most stations will be using soon, CAT 5 twisted pair wiring is a good idea in any facility being planned today.

Patchbays were once commonplace in every studio. With audio routers becom-



### STMM-200

**OMB** America 3100 NW 72 Ave # 112 MIAMI . FL. 33122 Phone: 305-477-0974 I-888-OMB-4-USA Fax: 305-477-0611

E-MAIL: ombradioty@aol.com

# FM MODULATION MONITOR AND SIGNAL STRENGTH METER CAN YOU BEAT IT?

The STMM-200 Allows Control And Monitoring Of The Following Parameters:

Peak deviation values measured in Khz. Intermediate deviation values measured in Khz. Right/Left channel levels.

Channel separation values.

Carrier level @ 19 Khz. Received signal level.

Audible and visual alarm for overmodulation 50 or 75 Khz

\$ 1,550.00

#### Technical Specifications

87.5 - 108 Mhz (Band II) Frequency Range 10 Khz Frequency Steps >52dB Image Frequency Rejection IF Rejection 90 d

LOC Attenuation 25dB Saturation Level 120 dBV Sensibility

Signal-to-Noise Intermediate Frequency Bandwidth 300 Khz 1.5 dB Margin of Error for Deviation Measurement Precision @ 19 Khz

Stereo Level Precision RF Level Precision

Audio Distortion Stereo Separation RCA Audio Level XLR Audio Level

Power supply Working Temperature

10 uV for Signal-to-Noise of 50 dB

>70 dB with 1 mV IN +/- 0.5 dB

+/-0.5 dB +/-2 dB +/-3 dB < 0.25%

40 dB within 200 Hz - 10 Khz

0 dB @ 600 4 Volts PdP @ 600

220 Vac. 25 Watts+12 Volts external

0-+50°C





# Designing studio infrastructure

ing more cost-effective and time-efficient to install, the popularity of patch-bays has dwindled. Some people still like a patchbay to get them out of a bind. They are convenient for that reason, but most modern consoles have connectorized inputs, so the re-routing can usually be done at the console. Keeping a patchbay on your on-air processing chain (and perhaps elsewhere in your master control or rack room) is still a good idea

so you can get around problems quickly and usually unnoticed.

#### POWER

The need for good, clean power is critical on digital systems. At the least, surge protectors should be used on everything. An uninterruptable power supply (UPS) is a better idea, providing excellent protection and a short-term back-up power source. These systems can be designed to power the entire facility or

only key items by using several smaller ones throughout the facility.

Momentary power outages or voltage sags used to be of little concern with analog equipment, sometimes even going unnoticed. Digital systems are much less forgiving. Waiting for a computer to re-boot to get back on the air is at the very least frustrating, and often costly from commercial make-goods and tune-out by listeners. Some computer-based audio systems also perform considerable housekeeping before they come alive, like building file lists or checking links. This can take even longer than the typical two- or three-minute boot cycle. This is why a UPS on these systems is so critical.

To keep costs in check, the UPS does not have to be designed to supply back-up power for a long time. A few minutes capacity to last through the sag or let the generator kick in is all you need. If you don't have an emergency generator at your studio, the extra few minutes that a UPS provides can let the operator turn on a back-up audio source at the transmitter site (assuming the remote control and telemetry-link receiver are also on the UPS).

#### INTERCONNECTION

Wire is wire, right? Wrong. It may all be made of copper, but the characteristics of different wire types can affect the signals passing through them. You would never reliably pass RF through a twisted-pair audio cable, so don't make a similar mistake with digital signals or computer network hook-ups.

Analog audio should be passed on shielded, twisted-pair cables. If the run is long, low-capacitance wire should be used to minimize high-frequency attenuation. Running AES/EBU digital audio on standard analog wire will sometimes work, but the AES/EBU standard calls for a balanced,  $110\Omega$  transmission system. This should be kept in mind when planning the studio runs. Any logic or signaling can also be done on twisted pair, but it should not be routed along with the analog audio. The use of coaxial cable will be dictated by your systems and facility needs. Even if you don't have any requirement for coax right now, it is probably wise to run at least one  $50\Omega$  and one  $75\Omega$  cable. As always, adding cables to a conduit is harder when they are already stuffed.

If it hasn't happened at your studio yet, the requirement for one or more computer



Sooner or later, you will need a new transmitter. A new transmitter is insurance. It's your security blanket. It gives you peace of mind—something you can't get with your tired and outdated equipment.

Crown offers ideal replacement solutions in the form of full-featured exciters or fully integrated transmitters. Our 30, 100, 250 and 500-watt models are built with Crown quality and backed by a three-year warranty. They're modular, intuitive, and state-of-the-art. And our new 2 KW amplifier demonstrates our commitment to higher power products.

Crown transmitters can backup a failed exciter/stereo generator, intermediate power amplifier, or even an audio processor. If your final amplifier fails, Crown units can keep you on the air to at least a significant portion of your intended market. Our lower power transmitters even accept DC power for true emergency broadcasting. Now that's peace of mind.



Phone: 800-294-8050; Fax: 219-294-8222 1718 W. Mishawaka Rd., P.O. Box 1000, Elkhart, IN 46515-1000



- A standard platform open architecture means simple software upgrades for RBDS and other technologies; plus, modular hardware design allows for expansion of DSP capacity to hancle additional functions.
- Flexibility in design allows for program input in either AES/EBL digital format, analog composite, analog left/right, or multiple SCA inputs, depending on configuration.
- The 802D maximizes audio performance by using DSP's which adhere to the IEEE 754/854 standard 32-bit floating point format, thereby maintaining audio precision and dynamic range.

- A frequency-agile direct conversion system makes the 8C2D perfect for use in N+1 applications.
- Detailed control and monitoring information is available from a unique front panel LCD screen, plus front banel adjustment buttons provide full control over operating parameters.

Complete test and analysis information is available at front panel BNC connectors.

The 802D Digital FM Exciter won't limit your facility s ability to grow and advance in a rapidly changing world, providing a solid platform for performance and growth... only from Continental.

5.96.121

1946-1996. For 50 years, Continental Electronics has provided excellence in broadcast transmission products worldwide. Refuse to compromise... call Continental first!

TEL 800-733-5011 • WWW.CONTELEC.COM



P.C. 30X 27087E • DALLAS, TEXAS 75227-0879 • 214-381-7161 • FAX 214-381-4949

© 1996 C.E.C., Pats.Pending

# Designing studio infrastructure

network connections in your studios will surely come up soon. Having one or more runs to every studio of the CAT 5 LAN cable discussed earlier is, therefore, recommended. If your office network is tied in to the Internet, this connection will also allow studio talent to access web browsers and E-mail (are you taking E-mail requests yet?).

Connecting the studio equipment to the facility's wiring is not a trivial matter, either. A bad connection can really ruin your day. If you have been careful through the entire process, don't fall short at the finish line. Part of any project's planning should include the ordering of enough connectors to cover the entire design. In the case of a rebuild, some connectors can be re-used. XLRs are usually easy to clean and re-attach. On the other hand, phone, mini-phone and RCA phono connectors generally do not survive a re-use well, nor do DB solder-type connectors. The skill of the solderer will affect this, of course.

One time-saving convenience is purchasing pre-made cable assemblies. There are several reputable suppliers to choose from, and all they need is your detailed plan for cable length, specification and connector type. In the case of critical cables, be sure to check on how they will be made. Don't assume that they know how you want it done. Again, a little planning and detail can go a long way in a successful project.

#### **AFFORDABILITY**

With any major project, budgets and



Making talent comfortable in the studio will produce more successful programming.

schedules bear heavily on the process. Careful planning with attention to detail will usually ensure a successful completion. Anyone who has done studio upgrade or installation projects can tell you all the mistakes they made the first time around. Often, they occur in those areas "below the surface" and among the lesser thought-of items.

Today's plans also have to consider the inevitable changes in broadcast systems that are certain to continue. Smart facility-infrastructure design will provide the capability to accommodate such change with minimal upheaval, It's one thing to replace a unit in the rack with a newer one, but it's quite another to have to tear out racks and run new wiring when

making that change because the original system design couldn't cope with the new unit's needs.

The best-equipped facility can be brought to its knees and rendered useless (or highly user-hostile) if its infrastructural elements don't provide it with a solid, yet flexible foundation.

Chriss Scherer is chief engineer of WMMS-FM, Cleveland

Photos courtesy of WBUR-FM, Boston and Russ Berger Design Group, Dallas.

FOR MORE INFORMATION

Circle (101) on Free Info Card.

### Audio monitoring in the control room

When considering the audio monitoring in a radio studio, you probably think first about the loudspeakers. Well, think again, and this time consider how monitoring is used for the production of programming in that studio.

In many cases, the headphone monitoring system in a radio studio is much more important than the speakers. While on the air, announcers and DJs listen most critically to the station when they have their headphones on. They judge the station's audio by the way their voice sounds in the headphones. Psychologically, if it doesn't sound good in the "cans" it can't sound good on the air. Continued stress from poor monitoring conditions can cause fatigue that ruins an otherwise great performance.

When listening in this critical fashion, talent hears artifacts

of the STL system, the broadcast transmitter, the receiver used to feed the monitors and any interference encountered along the propagation paths — not the pure sound that is being sent from the studio. Of course, the concept behind such off-air monitoring has always been the desire to have the operator hear what the listener hears.

But, consider how musicians on stage or in a recording studio monitor their performances. They need to hear their instruments and/or voices clearly enough to know what they are playing. The musician also needs to hear the other players' parts, but not as critically. So there is a custom stage monitor mix for each musician, which includes the specific audio needed. Nobody on stage hears the actual house PA sound that is mixed for the audience. The same holds true in a

# Going Digital Just Got Easier!





# CartWorks

### **Digital Audio Systems**

From simple cart replacement to full automation, CartWorks is the easy choice!

#### Familia? Operation

One look and you'll know, CartWorks is undoubtecly the easiest digital audio system to learn and operate. But don't let the simple user interface fool you. There's lots of power hidden below the surface.

#### Windows95

We've got features you'll rever find on any dos based system. With CartWorks and Windows95, you'ge more than just a digital audio system. Better yet, operators already familiar with Windows become instantly productive.

#### Affordable

CartWorks is reasonably priced.
Complete Cart Replacement systems start at \$4,995.
Complete Satellite Automation systems start at \$6,995.

#### **Performance**

Cart Works was developed by a team of longtime radio pros for the broadcast environment. It's designed to operate the way you'ld expect, like broadcast equipment. And we use only the latest and best industrial grade PCs with world class apt-X digital audio.

#### Support

24 hour, 7day a week Technical Telephone support by real radio engineers. We speak your language and understand the importance of slaying on the air.

#### **Extended Connectivity**

CartWorks gives you more phoices so you can work more efficiently. LAN Network, Cialup Networking, Remote Control and Internet Spot Transfer.

#### **NEW! X-CONVERT**

Converts audic storage formats digitally, allowing you to use most any digital editor with CartWorks

For a free demo disk or to learn more call dbm Systems today:

#### 1-800-795-RADIO

Fax (601) 853-9976

Or visit our site on the world wide web:

http://www.cartworks.com

\*Windows & Windows95 are registered trademarks of Microsoft Corp.

recording studio. A specific "performer's mix" is used by each musician, and a different mix is fashioned for the end product delivered to the audience.

So why in broadcasting do we use a radio to monitor a live performance? This is like having a musician in a recording session listen only to the final mix, where his or her performance is reduced in volume as it is mixed into the overall

There is one significant difference from this musician model

effect) and or plosive ("p-popping") problems. This makes the lack of accurate headphone monitoring even more troublesome because it affects the on-air mix. It is a problem that is rarely acknowledged by stations in any substantive way.

#### AN IMPROVED HEADPHONE MONITORING **TECHNIQUE**

Several years ago at Pirate Radio in LA, this problem was addressed when new studios were designed. One of the

> project's challenges was to make Scott Shannon's monitor system sound good to him in temporary studios while new studios were being built. The station had poor off-air reception, the studio had poor acoustics and the monitors drove Scott crazy.

> The solution (a concept entitled Airgonomic Headphones) applied the idea of a custom monitor mix for the air talent. Studio mics and other sources were split into two subfeeds, one of which went to the air mix as usual, while the other went to an outboard mixer to set the balances for the headphone mix. (Alternatively, a single board with a post-fader auxiliary send could

be used. The main program output feeds the air, while the auxiliary mix feeds the headphones.) The headphone mix is fed to a duplicate of the on-air processing and an equalizer, then sent to the headphone amplifiers. (See Figure 1.) Standard off-air monitoring should continue to be sent to all studio loudspeakers.

By adjusting the balance between the mics and the other sources, the relative loudness of the mics can be brought up

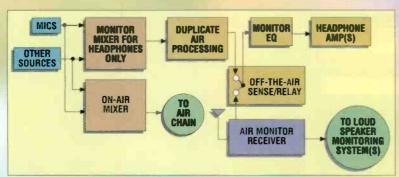


Figure 1. Block diagram of "Airgonomic Headphone" system.

in most radio applications today: "Combo" operation makes the DI also serve as mix engineer, who is expected to set his or her mic level for a perfect mix on air. But often that's a level too low for the DJ to hear it well. In an attempt to solve this problem, the DJ turns up the headphone volume and/or runs the mic hotter in the mix than it should be. In some cases, the DJ may also move closer to the mic than appropriate, adding excessive bass boosting to the voice (from the mic's proximity

### **Affordable Digital** Automation



#### **EASY TO USE!**

Audio on hard drive Full overlap w/ 1 audio card Interface with sat systems Import from traffic systems True "rotating" carts

Uses standard audio cards Playback & Record Full automation or live assist Uses regular WAV files Built-in audio editor Windows 3.1x or Win 95



Only \$999

www.bsiusa.com

or TOLL FREE 888-BSIUSA1

Circle (44) on Free Info Card

#### ARMSTRONG **FM TRANSMITTERS**

#### **Engineered for Reliability**



- Power Levels from 1kW to 30kW
- High Efficiency, Grounded Grid Single Tube Design
- Wideband Quarter Wave Cavity for Lowest Synchronous AM
- Solid State Driver with Patch Around Capability
- Optional Automatic Power Control & VSWR Foldback
- ◆ INEXPENSIVE!



In New York: In Florida:

4835 N. Street Road 3100 N W 72 Av #127 Marcellus, NY 13108 (315) 673-1269 • Fax (315) 673-9972 (305) 471-1175 • Fax (305) 471-1182

Miami, FL 33122

Circle (45) on Free Info Card

to a level that sounds good to the DJ, but still is processed like the on-air sound. The equalizer can be adjusted to compensate for any response anomalies of the headphones.

A final touch adds a simple relay system to switch the headphones back to an off-air monitor when the transmitter fails (so the announcer knows if the station goes off the air during an announce break).

Although some may be concerned that this doesn't have

the DI listening to the exact air mix, remember the purpose of performance monitoring. What's important is an accurate monitoring condition as perceived by the announcer/operator. The announcer hears the mix as a combination of bone conduction, the headphone audio and leakage around the headphones. It's

The announcer's monitoring system is one of the most radio facility.

frequently overlooked parts of a

the headphone monitoring system to mimic the on-air processing without delay. Remember that the headphone sound doesn't have to be exactly the way it is on air; it just has to be usable as a reference.

The same delay problem can occur (or be worsened) by digital STLs, particularly the 950MHz-band units that implement data compression. Some of these can add significant delay, making off-air monito ng annoying or impossible.

> This is why many stations have already moved to a non-off-air monitor feed for announcers' headphones. Because you may have to violate the tradition of offair headphone monitoring to cope with the delay problem, you might as well solve the other problems with announcer headphones (i.e., adapting "per-

formance monitoring" techniques) while you're at it.

The announcer's aud o monitoring system is one of the most frequently overlocked or improperly designed parts of a radio facility. With a bit of work and some additional hardware, an enhanced monitoring system has great potential to improve on-air performance.

**DEALING WITH DELAY** 

tent for the announcer is worth exploring.

If your station uses a digital audio processing system, t may introduce a delay that is noticeable and perhaps bothersome to announcers. In this case, use an analog processor in

not a pure mixing environment. Running the right levels in

this situation is a matter of experience in each specific studio, including listening to airchecks and trying to com-

pensate - all while doing a mix and performing live on the

air. This is a difficult, if not impossible task, so any techno-

logical means available to make it easier and more consis-

Chip Morgan owns Chip Morgan Broadcast Enterprises (CMBE), a broadcast design, systems integration and engineering firm based in Sacramento, CA.

#### Coaxial Dynamics'

NEW Line of Liquid/Air **Terminations** are quickly becoming the choice of "Chief Engineers" for testing, adjusting and alignment of R.F. Transmitters.

The NEW design of the Coaxial Liquid/Air Cooled Loads gives you the capability to handle requirements from 1 Kw to 10 KW.





COAXIAL DYNAMICS, INC.

SPECIALISTS IN RF TEST EQUIPMENT & COMPONENTS

15210 Industrial Parkway, Cleveland, OH 44135 216-267-2233 800-COAXIAL FAX: 216-267-3142

E-Mail: coaxial@apk.net

Web Site: http://www.coaxial.com

Circle (46) on Free Info Card



#### **New!** StereoMixer!

StereoMixer is an 8-input 'mini-console' that can mix 4 stereo or 8 mono line sources. Both stereo and mono outputs. Ideal as an input expander or source combiner. Balanced inputs and outputs, with superb specs. Dozens of uses...keep one on hand!

#### HENRY ENGINEERING

503 Key Vista Drive Sierra Madre, CA 91024 USA TEL (818) 355-3656 FAX (818) 355-0077 FAX-on-Demand Doc #122 (818) 355-4210 http://www.broadcast.harris.com/henryeng/



We Build Solutions.

Circle (47) on Free Info Card

## Feld Report

## **Aphex Air Chain**

By John Caracciolo

arad Broadcasting owns five radio stations serving major East Coast markets. In 1994, one of our stations, WDRE-FM in Garden City, Long Island, changed its studio location and required a temporary audio processing system during the transition.

Aphex Systems offered to supply its *Air Chain* for the station's temporary use during this period. The Air Chain, made up of the Aphex *Aural Exciter, Compellor* compressor-leveler, *Dominator II* multiband peak limiter and *Digicoder* stereo generator, was presented by the company as a system that could provide increased signal, better clarity and separation, as well as less distortion and multipath. The station wasn't in the market for a new audio processing system, but simply needed something to bridge the facility move.

Features at a glance:

- High-quality analog audio processing with digital stereo generator
- Adds significant loudness without noticeable distortion
- Silence gate prevents "breathing" during quiet periods
- Retains substantial apparent dynamic range of audio signal
- Can extend effective usable coverage zone

gan to notice that Aphex's claims for the system seemed true. WDRE kept the Air Chain permanently, and another subsequently acquired station in Philadelphia was also converted to the Air Chain (where the same improvements were noted).

#### Spreading the word

Recently, WPAT-FM, a Class B station in New York City, was purchased by Spanish Broadcasting. The station's format has been converted from easy-listening to "hot salsa" programming. Right after the purchase, Dan Lohse, chief engineer for Spanish Broadcasting, contacted Jarad Broadcasting for a recommendation on a new audio processing system. Predictably, our response was the Aphex Air Chain.

Jarad worked with WPAT to implement the new processing system. The WPAT studios are located on 56th

Street in Manhattan, linked via optical fiber to a 5.4kW transmitter atop the World Trade Center. The studio is outfitted with two new Wheatstone consoles, with all recorded audio material supplied by digital sources.

In its easy-listening days, WPAT wasn't processed aggressively. With the Air Chain, the goal wasn't necessarily to do this either, but to simply jump out on the dial a bit in the competitive New York City market. Spanish music tends to be clean, with a lot of midrange from brass instruments.

The intent was to process the signal in a way that enhanced its dynamic range and kept it in the ballpark with the competition. In this market, you have to be loud, but certainly not at the expense of heavy distortion. The Air Chain provides the ability to do this. Stereo separation is also enhanced, without adding detrimental artifacts to the signal.

#### How the system works

Jarad Broadcasting's expectations of audio processing come down to three primary factors: control, texture and

loudness — in that order. With this in mind, here's a brief rundown on the products in the Air Chain and how each lends itself to achieving those three processing goals.

The Compellor compressor/leveler located at the studio provides the control. As a pre-processor, it supplies consistent sound that doesn't vary even if the source changes. It includes a built-in peak limiter that holds an absolute ceiling above



Nevertheless,

from the first day

the Air Chain was

on the air during

the transition, the

station's staff be-

The Aphex Air Chain includes (from top to bottom) the model 320A Compellor, the model 250 Aural Exciter Type III, the model 720 Dominator II and the Aphex model 400 Digicoder.

nominal level, while a *silence gate* feature prevents "breathing" or "swells" during program gaps. Its frequency-discriminate leveling applies a variable attack time to the signal.

The Compellor makes up for operators' level-control errors and supplies a clean, dynamic signal without overshoot artifacts. Even when you hit it hard, it remains clean. Its dynamic recovery computer accelerates compressor recovery under complex program to preserve natural sound on transients.

Texture is supplied by the Aural Exciter, also located at the studios. This unique processor increases presence and clarity, as well as speech intelligibility. It includes a patented process called *Harmonic Generation* that increases audio signal bandwidth without increasing level and also incorporates single-ended noise reduction. Bass is also boosted by proprietary *Spectral Phase Refractor* circuitry.

In A/B experiments with the Aural Exciter, switching the unit in sounds like someone has lifted a blanket off of the monitor speaker. When it's out, the station gets audience complaints about muddy sound. This signal-brightening process also does not add audible distortion, allowing you to take maximum advantage of the third factor, loudness.

Perhaps most
noticeable is the quiet.
When there's a pause,
you don't hear
"swooshing" or other
noise.

The Dominator II and the Digicoder reside at the transmitter site. The Dominator provides multiband limiting, with independent limiters for highs, mids and lows. It also maintains the full bandwidth and transparency of the signal. The peak ceiling is adjustable in 0.2dB steps over a 34dB range. It uses an automatic limiting threshold that varies the ratio of bandlimiting to clipping over a 104dB dynamic range, and offers switchable low-to-mid and mid-to-high crossover frequencies.

The loud, but clean, output of the Dominator II feeds the Digicoder, which some stations like to composite clip — although it's not recommended by the manufacturer. Nevertheless, you can clip this signal relatively aggressively because it's free of spurious output and intermodulation distortion. A pre-emphasis limiter in the Digicoder retains the loudness

without ruining the naturalness of the sound.

The Digicoder includes a low-pass filter and all its functions are remote controllable. Its *Parallel Path Digital Modulation* offers >70dB stereo separation and the unit is "RDS-ready." It is also a "set and forget" device. Once you've calibrated it, the unit stays stable and consistent, without any need for re-calibration.

Given this operational approach, it's no surprise that an improved

and more consistent overall sound quality is the result. Yet, at WPAT and the other stations using the Air Chain, what is perhaps most noticeable is the *quiet*. When there's a pause, you don't hear "swooshing" or other noise.

#### **Effective coverage extension**

After installing the Air Chain at WDRE (a Class A FM station), the station's staff noticed a surprising extension of coverage range. Letters



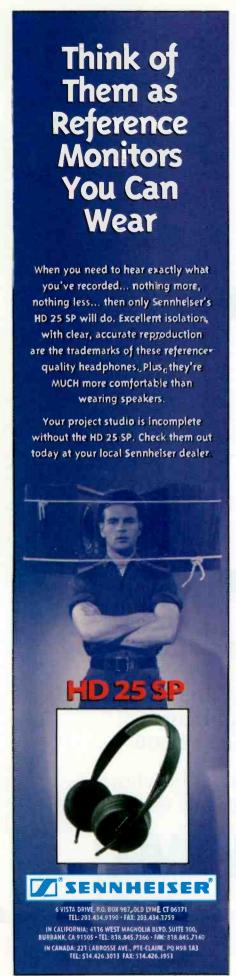
#### **DYNAMAX DIGITAL DESK**

The new MX/D digital console is available now at under \$11,000

See the product brochure inserted in this issue



Fidelipac Corporation 
P.O. Box 808 
Moorestown, NJ 08057 U.S.A. TEL 609-235-3900 
FAX 609-235-7779



Circle (49) on Free Info Card

#### **Field Report**

and phone calls immediately started coming in from new areas that were not only receiving the signal, but reporting stereo, multipath-free reception. In fact, a coverage gap in Suffolk County was eliminated and the station now covers almost all of Long Island.

At WPAT, a Class B FM atop the World Trade Center, a coverage increase is a bit more difficult to measure, because the coverage is quite large already. In this case, the desired result was not so much to extend the range, but to cover the entire area with a louder, more stable and listenable signal. Driving to some of the previous weak spots in the coverage area shows that they're no longer a problem — no dropouts, no interference and full stereo separation are

observed.

The Aphex Air Chain is a set of well-matched products that clearly lives up to the manufacturer's claims.

John Caracciolo is vice president of Jarad Broadcasting, Garden City, NY.

Editor's note: Field reports are an exclusive BE Radio feature for radio broadcasters. Each report is prepared by well-qualified staff at a radio station, production facility or consulting company.

These reports are performed by the industry, for the industry. Manufacturer's support is limited to providing loan equipment, and to aiding the author if requested.

It is the responsibility of BE Radio to publish the results of any device tested, positive or negative. No report should be considered an endorsement or disapproval by BE Radio magazine.

FOR MORE INFORMATION

Circle (102) on Free Info Card.

#### **Contract Engineering**

To really succeed you

must be willing to

eliminate personal

preference or gut instinct.

Continued from page 8

Dispassionate analysis is required here. As a contractor, you may enjoy the control over a project that you gain in a turnkey situation. You might even stand to make a few bucks in the process. But you must look at where you make your easy money. If you are selling at competitive prices, profits on equipment sales

(counting warranty costs) are likely to be in the 5-10% range. On the other hand, once fixed costs are met, every additional dollar you

earn on labor charges might yield a profit of 33% after payroll is deducted. Knowing where to concentrate your efforts yields profitability and longevity.

This is not to say that selling equipment is a bust. What works here is a "mix." In some cases (e.g., state contracts), it is the only way to go. It could even be counterproductive to only turnkey on certain projects because your buying power (quantity discount) decreases with a lesser volume. In some cases, you stay

ahead of the game to let the customer purchase the major equipment directly, and have a great time billing them twice on an à la carte basis to reinstall an item that was dead-on-arrival. Don't forget that supplies (as opposed to equipment) often have a tremendous profit margin, and can be tacked on to a time-and-materials billing.

Each situation is unique; there is no single correct answer. Equipment sales was used as an example to show just how

much thought must go into determining the proper mix. Look for a mix that emphasizes profitability while still maintaining enough diversity or flexibility to adapt to changing conditions. Broadcast engineers, of all people, should be able to look at hard data measurements (your financial books) and make logical decisions. You do it every day.

William Fawcett is president of Mountain Valley Broadcast Service, Inc., a broadcast engineering firm in Harrisonburg, VA.

#### **Back to the drawing board for USADR**

In-band on-channel (IBOC) DAB proponent USA Digital Radio (USADR) has announced that it is continuing its development of digital radio broadcasting technology with new funding and expertise. USADR is a five-year-old consortium of Gannett Broadcasting and Westinghouse/CBS that had submitted three IBOC formats for testing by the Electronic Industries Association (EIA) and the National Radio Systems Committee (NRSC), but withdrew them before completion of the tests.

Now another Westinghouse division, Westinghouse Wireless Solutions (WWS), is spearheading the renewed development of USADR's IBOC systems. Recent evaluations of the systems by WWS and independent third parties came to conclusions similar to those found in early rounds of the EIA/NRSC tests, primarily acknowledging interference and multipath problems. WWS expects that making IBOC work will be challenging, but possible, although significant development efforts remain. It also forecasts that the maximum usable data rate for audio programming on IBOC FM channels will be only 96kb/s, with little or no overhead remaining for auxiliary data (as long as IBOC signals must coexist with analog FM broadcasts).

Meanwhile, USADR will work with the NAB (and possibly with AT&T/Lucent Technologies, the only other IBOC proponent) to establish a new set of IBOC-only DAB tests, probably managed by the NRSC.

#### **Declaratory ruling sought on 73.315b**

The consulting engineering firm of Hammett & Edison (H&E) has filed a *Petition for Declaratory Ruling* to the FCC concerning potential abuses of Question 11 in Section V-B of Form 301, the application for an FM station license. The issue concerns Section 73.315b of the commission's rules, which states that a commercial FM station shall have a clear line-of-sight path from its transmitter to its city of

license. The petition cites what H&E considers to be three particularly blatant cases in which an applicant has stated that it had such a line-of-sight path when H&E's evaluations indicate that it did not.

The petitioner claims that any such applicants answering "yes" to Question 11, Form 301 are filing falsified documents. Nevertheless, in one case when a competing station filed an objection to such a station's licensing, the FCC rejected the objection, saying that the petitioner should have filed its objection earlier at the construction-permit stage.

H&E claims that this action encour-

ages stations to answer questions on 73.315b falsely, because the commission will not verify an affirmative answer, and such a claim will insulate the station to later objections from other parties.

The petition, filed Oct. 7, 1996, has not yet received any official response or action by the FCC.

#### Satellite DAB auctions' proceeds earmarked

The U.S. government's FY 97 appropriations bill recently signed into law by President Clinton includes an estimated \$2.9 billion of revenue that is expected to be raised by auctions of S-band spectrum licenses for Satellite DAB. According to the legislation, the auctions must begin by April 15, 1997, and the funds must be deposited in the federal treasury by Sept. 30, 1997.

Proceeds from the auction will be used to fund operations of the FCC for FY 97, as well as the Commerce Department's National Telecommunications and Information Administration (NTIA) — including its Public Telecommunications Facilities Program (PTFP) and National Information Infrastructure (NII) projects. The revenue will also fund FY 97 operations of the Corporation for Public Broadcasting (CPB) and the United States Information Agency (USIA).

#### **New Canadian DAB web site**

The Canadian Communications Research Centre has established a WWW site on the subject of DAB. It includes a detailed description of the experimental Eureka 147 DAB system now installed in Ottawa that uses a distributed emission approach. The site also includes an overview of current DAB status and plans in Canada, as well as other general information on digital radio broadcasting. Point your browser to <a href="https://www.drb.crc.doc.ca/ottawa">www.drb.crc.doc.ca/ottawa</a>.



## People

#### **BUSINESS**

Working together, SpaceCom Systems and Keystone Communications provided a solution for the lack of uplink space at the Democratic National Convention in Chicago. The two companies implemented a direct digital fiber link from the United Center to SpaceCom's Chicago International Teleport located in Monee, IL. Media companies used the multiple-channel fiber link to connect reporters on the convention floor downtown with their uplink trucks parked in the suburbs. The service allowed users to transmit video and audio both ways between the United Center and the Chicago International Teleport.

HHB Communications Inc., Portland, ME, formed a leasing alliance with The Republic Group, LLC, and will offer a financing program for the CEDAR audio restoration processor.

WMXV-FM, New York, was the 3,500th radio station to sign with Digital Courier International, a two-way digital audio distribution network. Members of the DCI network can send and receive CD-quality programming across North America in less than one hour.

The Thomson-CSF subsidiary Thomcast won an order



from Belgische Radio en Televisie Nederland (BRTN) for 14 Crystal DAB transmitters. The equipment will operate in the VHF band

Thomson-CSF Electronics Belgium, which signed the contract on behalf of Thomcast. will be supplying in 1997 the world's first 1,600W DAB transmitter as part of this order.

Studer Professional Audio Equipment, Switzerland, has provided audio equipment to RAI, Italy; Korean Broadcast Systems; Radio Pilatus and Radio Svizzera Italian, Switzerland; RTL, France and Chinese Radio International.

## FM Value Leaders ...at NAB '96

"DAVID-II" Processor / Generator \$1985



The "DAVID" tradition contines. A hot new feedforward-PWM processing section is coupled with flawless Digital Synthesis of the multiplex signal. Add the built-in, adjustable Composite Processor, and "DAVID-II" delivers the density you demand, and a sound that keeps listeners tuned-in.

FM Mod-Monitor Off-Air / Tunable \$2200



able. Fully featured monitor displays total modulation, demodulated program audio, pilot and subcarrier injections. Remotable Peak Flasher, plus alarms for loss of carrier and loss of program audio. Carrier level and multipath readouts.

FM "Relay" Receiver Single Channel / Tunable \$1100



A professional receiver for translator service. Composite and stereo audio outputs. Selectable IF bandwidth, carrier-loss and program-loss alarms. Front-panel metering and unique auto-mute and auto-blend functions.

fair Ave. • Santa Cruz, CA 95060 U.S.A 408) 458-0552 • FAX: (408) 458-0554



**International Datacasting**, Ottawa, Canada, is providing Mid America Ag Network, Wichita, KS, with a satellite digital audio system for distribution of four channels of radio network programming.

Hannay, Westerlo, NY, has released a new catalog that provides complete information and updated specifications on cable reels. For a free copy of Cable Reels Catalog (Form No. H-9420-C), call 518-797-3791 or fax 800-733-5464.

**NetRadio Network** has teamed up with **Xing Technology** to deliver customized music, news and information over the Internet. The first offering of the partnership is NetCompanion personalized content broadcast, which can be downloaded at www.netradio.net.

**Sonic Solutions** was honored with an Emmy Award for outstanding technical achievement for NoNOISE, its digital sound restoration technology.

Apple Computer Inc. and Telos Systems launched Audioactive, Apple's implementation of Telos' new Internet audio-streaming technology that introduces high-quality audio for the Internet. Audioactive is fully compatible with Macromedia's Shockwave plug-in and Shockwave audio standard, so web browsers who use Shock-

wave can automatically receive live Audioactive broadcasts. To hear samples and download the player, visit live.apple.com or visit www.audioactive.com.

#### **AXCESS Global Communications Corporation**

completed its RDS paging network in the western United States and some 90 FM stations have entered into lease arrangements with the company. AXCESS Global's western service area includes Arizona, California, Colorado, Idaho, Montana, Nevada, New Mexico, Oregon, Utah, Washington and Wyoming.


**DG Systems**, San Francisco, added the 5,000th radio station to join its digital distribution network. The company electronically links radio stations in the United States and Canada with advertisers, agencies, production studios, syndicators and music companies.

#### PEOPLE

**Rick Strage** joined the sales staff for the digital studio systems group of Broadcast Electronics, Quincy, IL.

**Griffith McRee**, former president of The Synclavier Company, was appointed senior vice president/chief operating officer for AirWorks Media, Edmonton, Alberta.

Also, **Harland Kirby** joined AirWorks Media as vice president, sales.





QEI CORPORATION, ONE AIRPORT DRIVE, P.O. BOX 805, WILLIAMSTOWN, NEW JERSEY 08094
TOLL-FREE (800) 334-9154, LOCAL (609) 728-2020, FAX (609) 629-1751
REACH US ON THE WORLDWIDE WEB AT HTTP://WWW.QEI-BROADCAST.COM/

## New

## **Products**

#### A/D-D/A converter Harris Broadcast Division

•A2D2A: an A/D-D/A converter featuring 20-bit conversion technology that can perform



D/A and D/A conversions simultaneously; the A2D2A's oversampling 20-bit delta sigma technology provides 100dB of A-weighted dynamic range in both analog-to-digital and digital-to-analog signal paths.

800-622-0022 or 317-735-1704; broadcast.harris.com
Circle (150) on Free Info Card

#### **Monitors**

#### **HHB Communications**

• ATC Pro series: full line of ATC monitors distributed by HHB and designed for professional and post-production applications that require the highest quality sound reproduction; the hand-built monitors are each made to exact specifications.

207-773-2424; 207-773-2422; 75671.3316@compuserve.com Circle (157) on Free Info Card

#### On-air radio console Audioarts Engineering

R-5: an on-air console that delivers better than 16-bit digital audio performance and is simple to install; it has two pairs of Sifam VU meters for stereo program and audition, and all switches are LED illuminated for easy identifica-



tion and low maintenance; features include the Audioarts' exclusive Simple Phone mix-minus feature that simplifies a station's multiple call-in operations, full-function tape remote controls, on/off button homenclature and four microphone pre-amps.

315-452-5000; fax 315-452-0160; Wheatstone@aol.com Circle (151) on Free Info Card

#### Audio distribution amplifier

#### Zercom Broadcast Products Division

• DA-8S: an audio distribution amplifier that



offers 16 front recessed adjustments, removable rear terminal plugs and an external Zercom power supply; the DA-8S allows virtually transparent 2x8 or 1x16 DA in a standard rack mount (19"W x 1<sup>3</sup>/<sub>4</sub>"H); the use of jumpers under the top cover allows conversion between stereo and mono, adjusting of audio gain and setting balanced or unbalanced input configuration.

800-950-4260 Circle (153) on Free Info Card

#### Studio furniture Spacewise

• **Delux series:** studio furniture designed with many features usually only available in high-priced systems; furniture in the Delux series features 1 <sup>1</sup>/<sub>2</sub>-inch thick top counter surfaces, raised solid oak trim around top counters, added trim on vertical edges, kickboards, heavy-duty rack rail systems with rear access and room in the two support pedestals for two PC audio systems.

800-775-3660 Circle (158) on Free Info Card

#### Coverage maps

#### Chip Morgan Broadcast Enterprises

•Real Coverage maps: full-color FM radio station maps that take into account the effects of terrain, interference and antenna performance; CMBE can predict coverage, as well as measure actual coverage using high-speed mobile data acquisition equipment.

800-801-2623; fax 800-700-4196 Circle (159) on Free Info Card



#### POTS codec Comrex Corporation



• HotLine: the HotLine uses special audio coding techniques to provide up to 10kHz bidirectional audio over a standard, dial-up (POTS) telephone line; it is ideal for live remotes, news reports or other audio feeds in locations where ISDN is not available; two HotLine units are required for operation — one at each end of the line.

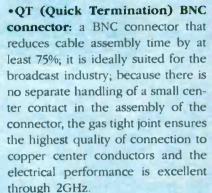
508-263-1800; fax 508-635-0401 Circle (183) on Free Info Card

#### EAS encoder/decoder Burk Technology

• EAS encoder/decoder: unit features full numeric keypad for quick positive control and an 80-character display shows status at a glance; a built-in printer simplifies record keeping and the weekly test is accomplished with the push of a button; EAS works with Burk ARC-16 and other transmitter remotecontrol systems; the computer interface accesses all functions; the EAS monitor receiver system includes four state-of-the-art receivers as standard equipment. 800-255-8090 or 508-486-0086; fax 508-486-0081; control@burk.com; www.burk.com



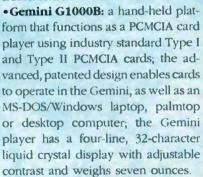
#### **Quick termination BNC** connector ITT Cannon



800-532-3750 or 860-223-2700 Circle (162) on Free Info Card



#### PCMCIA card player **Eurotronics**

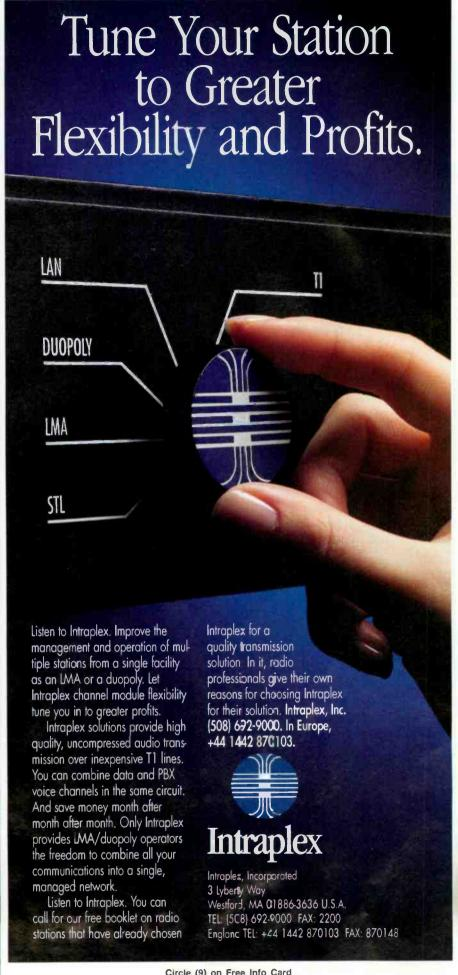


716-425-5650; fax 716-425-5662; www.directhit.com/eurotronics; euroco@eznet.net Circle (169) on Free Info Card

#### Mic pre-amp/comp-limiter Summit Audio Inc.

• MPC-100A: a single-channel mic pre-amp/comp-limiter that features a tube pre-amplifier section followed by a separate tube compressor limiter section; the standard 19"x3.5" rackmount unit features "clean to effect" valve sounds, accommodating a range of needs from live performances to premastering.

408-464-2448; fax 408-464-7659 Circle (164) on Free Info Card





## You do have a choice.

Buy the company, not the box.

Call us for a free EAS consultation.

This device has not been approved by the Federal Communications Commission. This device is not, and may not be, offered for sale or lease, or sold or leased until the approval of the FCC has been attained.



Toll Free 1-800-255-8090 email: control@burk.com

# Burk puts you in control.

ARC-16:
The industry standard for multi-site transmitter remote control.



Toll Free 1-800-255-8090 email: control@burk.com

Circle (10) on Free Info Card

#### **New Products**

#### Radio station furniture Wheatstone Corporation

• A line of furniture especially designed for radio stations; the furniture incorporates a highly stylized approach based on a curved style of architecture that uses a combination of hardwoods and laminates.

315-452-5000; fax 315-452-0160; wheatstone@aol.com Circle (156) on Free Info Card

#### On-air call-in software Digitronics

•Screener III+ Talk Show: software that allows on-air talent to maintain full control of the telephone lines in the studio or in the field; Screener III+ runs on a single PC-compatible computer connected to the on-air telephone system; calls can be selected from the field by pressing a button on the phone console.

602-817-1030; 602-831-5051; RadioSoft@aol.com Circle (171) on Free Info Card

#### Audio codec Digital Courier

• Capella version 3.0: an enhanced Capella audio codec on a PC card that extends performance; it combines audio capabilities, such as compression, decompression, storage, retrieval, transmission, reception and transcoding, on a single PC card; new features include crossfading, ancillary data, simultaneous copy port and audio port I/O.

800-909-7888; fax 604-473-5835 Circle (186) on Free Info Card

#### FM transmitter

#### Harris Broadcast Division

• **Z10CD**: latest addition to line of Platinum Z FM transmitters; RF power amplifier modules use the same solid-state devices that have achieved an MTBF greater than 250,000 hours in Platinum FM transmitters; multiple, hot-pluggable modules operate in parallel, ensuring continued transmitter operation even if a module is removed.

217-222-8200; fax 217-222-0581; broadcast.harris.com Circle (184) on Free Info Card

## THE NEW STANDARD IN DIGITAL RECORDING MEDIA

**MO 2.6GB** 

2.6GB PROFESSIONAL

GNETO OPTICAL DISKS

If you work with digital audio, video or

multimedia, you already know the

importance of reliable, high quality recording

media. At HHB, we've drawn on 20 years

of professional recording

experience to specify the highest possible levels

of performance and long term security across the entire HHB

Advanced Media Products range. It's therefore no surprise that HHB DAT Tape is

PROFESSIONAL

**MD74** 

CDR74

independently proven to be the best that money can buy\*. Or that the archival security of our new improved CDR74

recordable CD is unsurpassed, thanks to an uprated Phthalocyanine Gold

OFFSSIONAL

65

adat

ROFESSIONA

MINUTE

TAPE

recording layer and a revolutionary matt coated protection layer. Or

that our ADAT® tape is fully approved and recommended by the Alesis Corporation.

And as the random access formats of the future emerge, HHB is there already with a MiniDisc that

sets new standards of performance and a range of MO disks so reliable, that we're confident to

PROFESSIONAL back them with a lifetime warranty. MINIDISC

Don't take chances with digital recording media. Make sure it's HHB.









74 MINUTE

инь **MD74** 



\*Studio Sound 'DAT On Trial'

HHB Communications Inc · 43 Deerfield Road, Portland, Maine 04101 1805, USA Tel: 207 773 2424 · Fax: 207 773 2422 · E-Mail: 75671.3316@compuserve.com

Studer Canada Ltd · 1947 Leslie Street, Toronto, Ontario M3B 2M3, Canada · Tel: 416 510 1347 · Fax: 416 510 1294

ADAT is a registered trademark of Alesis Corporation

Circle (11) on Free Info Card





#### **WARD-BECK SYSTEMS**

Check us out on the Internet

http://www.wbsltd.com

#### RADIO CONSOLES

#### RENAISSANCE

MKI -8 Input Channels

MK II - 16 Input Channels

MKIII - 24 Input Channels

#### AUDIO DISTRIBUTION

#### M8200 SERIES

#### AMPLIFIERS INCLUDING:

- Mic Preamps
- Remote Sensitivity DAs
- Stereo DAs
- Remote Gain DAs
- Remote Switching
- Compressor/Limiter
- · 600 Ohm or Low Z DAs
- · Test Oscillators

#### METERING

M445 Extended Range Meter/Monitor \*\*NEW\*\* M405P Portable Extended Range Meter MP Meter Panel Series

\* NOW AVAILABLE FROM \* WARD-BECK

low cost audio problem solvers

Canada M1H 2X4

Circle (12) on Free Info Card

#### **New Products**

#### Lubricant CAIG Laboratories

• CaiLube MCL: a precision lubricant formulated to lubricate conductive plastic and carboncompound faders, switches and similar components; it replenishes lubrication lost on surfaces



that have been cleaned with solvents or other cleaning solutions. 800-224-4123 or 619-451-1799; 619-451-2799 Circle (167) on Free Info Card



#### Chassis for Pentium ATX motherboards

**Industrial Computer Source** 

•7308T, 7408T & 9300-ATX: three industrial chassis for use with ATX form factor motherboards in harsh industrial envi-

ronments; the chassis provide up to 135cfm of filtered external air - not preheated air from the power supply — directly into the card cage area to cool all cards, drives, memory and the processor.

800-677-7329; fax 619-677-0615; Industrial.computer@industry.net Circle (173) on Free Info Card

#### **Encoder** and decoder

**Dolby Laboratories** 

• DP503 encoder & DP524 decoder: products that support Dolby AC-2, Dolby Digital (AC-3) and MPEG Layer-II algorithms from 56-448kb/s; the DP503 and DP524 are ideal for use in Dolby Fax ISDN remote post-production hookups.

415-558-0200; fax 415-863-1373; info@dolby.com; www.dolby.com/ Circle (166) on Free Info Card

#### "FROM QUINCY TO GUAM-IT'S THE QUALITY CHOICE!"



Digital Quad Series

Visit our website on-line catalog and newsletterhttp://www.flash.net/~spacwise.home.htm

·Heavy Duty And Modular •1 1/2 Inch Thick Top Surfaces ·Custom Designing ·Wilsonart\* Laminants •19 Inch Heavy Duty Rack Rails ·Digital Workstation Systems ·Oak Trim & Base Kickboards ·Adjustable Shelving

YOUR ONE STOP FURNITURE STORE
BROADCASTERS FURNITURE STORE

**SPACEWISE** 800-775-3660

digital & conventional studio furniture/big starr and rolling starr remote furniture/rack mounted studio ups syste

Circle (13) on Free Info Card

#### PHASETEK INC.

- **•CUSTOM AM/MW PHASING SYSTEMS**
- DIPLEXERS AND MULTIPLEXERS
- AM/MW ANTENNA TUNING UNITS
- DETUNING UNITS/UNIPOLE KITS
- COMPLETE LINE OF RF COMPONENTS

#### PHASETEK INC.

550 CALIFORNIA ROAD UNIT 11

**QUAKERTOWN, PA 18951** 

PHONE: 215-536-6648 FAX: 215-536-7180

FOR MORE INFORMATION OR TO PLACE AN ORDER, CONTACT: hotam@phasetek.com

Circle (14) on Free Info Card

#### Remote monitoring and diagnostic service MGE UPS Systems

• Teleservice: a "fit and forget" remote monitoring and diagnostic service that automatically monitors UPS phone lines, transmitting UPS data to the MGE UPS Systems Customer Service Center; the service reports power disturbances or irregularities allowing the immediate dispatch of an engineer if a critical load is at risk

714-557-1636; fax 714-434-7652; www.mgeups.com Circle (165) on Free Info Card

#### Oscilloscope Iwatsu America

• Model SS-7840: a 400MHz, four-channel. 10-trace analog oscilloscope; high-speed automatic setup affords optimum measure-



ment conditions for repetitive waveforms; in addition, save/store/recall of up to 32 panel settings is accomplished via a simple function knob turn.

> 201-935-8486; fax 201-935-8533 Circle (161) on Free Info Card

#### DC power supply **HC Protek**

· Model 3005: a compact, single-output DC power supply covering an output range from zero to 30V, up to five amps; it offers precise current and voltage



itoring of voltage and current plus an overload indicator; the instrument incorporates a special energy-saver circuit design for cooler, more efficient operation.

201-767-7242; fax 201-767-7343 Circle (170) on Free Info Card

#### Outer jacket for cable Gepco International

• GEP-FLEX: a highly flexible outer jacket compound for the 618 (22 gauge) and 724 (24 gauge) series multipair audio cable; it is ideal for indoor and remote use, with an increased temperature range with cold weather properties to -60° C; GEP-FLEX has the UL-listed type CM rating required for permanent installation.

312-733-9555; fax 312-733-6416 Circle (155) on Free Info Card

#### Call-in show interface Prophet Systems Inc.

• Call-in show interface: an innovative module that allows an engineer or talent to run a call-in show from any workstation on the network or from a modem at a remote site; the interface can easily be configured to connect to any telephone interface and delay unit on the market.

800-658-4403 or 308-284-8450; fax 308-284-4181 Circle (154) on Free Info Card



Circle (31) on Free Info Card



#### **New Products**



RF protective clothing Holaday Industries Inc.

•Naptex RF protective clothing: a shielding textile developed especially for protection within RF and electromagnetic fields, allowing personnel to work safely in ambient RF fields significantly above IEEE C.95.1-1992 MPE levels; it has a shielding effectiveness of up to 40dB at frequencies from 2MHz up to

10GHz; the clothing can be machine washed or dry cleaned.

> 612-934-4920; fax 612-934-3604 Circle (172) on Free Info Card

#### Step reducers

Jampro RF Systems Inc. and Continental Electronics

•RCTR series: line of step reducers manufactured by Jampro RF Systems and distributed by Continental Electronics; the electrical performance of the RCTR Quik Step makes it virtually invisible when performing extremely low VSWR tests; the typical VSWR of a Quik Step is 1.02:1 or better over all five broadcast bands; power handling is limited to the maximum power handling of the type "N" connector for the frequency being tested.

214-381-7161; fax 214-381-4949 Circle (177) on Free Info Card

#### UHF wireless mic receiver Lectrosonics Inc.

• UDR200B: an advanced, high-performance, frequency-selectable UHF wireless microphone receiver; it is compatible with all high-end Lectrosonics UHF transmitters and offers 256 selectable frequencies, available in 100kHz steps for operation anywhere in the world.

800-821-1121; fax 505-892-6243 Circle (163) on Free Info Card



#### Digital radio input system



• D-WIN: a universal interface for Eureka 147 DAB sources, with as many as eight channels on a single broadcast; the system accepts up to four synchronous audio or data inputs and four asynchronous data channels, outputting them in proper format to a WG1-WG2 bus for connection to a digital radio multiplexer, such as the ITIS D-MUX or to the next unit in the digital broadcast cascade.

> 312-222-1235; fax 312-222-1237 Circle (180) on Free Info Card

#### **Telescoping bottom-mount** slides brochure

General Devices

 Bottom Mount Slides brochure: a six-page brochure detailing six types of telescoping bottom-mount slides designed for compression loading with capacities ranging from 75 to 1,500 pounds; included in the brochure is a detailed product description



of each model, as well as a summary of possible applications.

800-626-9484; fax 317-898-2917 Circle (181) on Free Info Card

#### MPEG audio compression software

**ODesign Corporation** 

• i-Media Audio: software that provides real-time, studioquality encoding using the processing power of a standard Pentium PC equipped with a Sound Blaster-compatible audio card; the 32-bit application is designed to allow audio encoding from a live or recorded audio source without any dedicated compression hardware.

604-688-1525; fax 604-688-1524; www.qdesign.com Circle (168) on Free Info Card

#### Cord reel

Reel-A-Pail Inc.

• Cord reels: reels built to withstand heavy-duty uses; with a simple turn of the handle, the cords or cable are quickly and safely retrieved into a specially configured pail that is easy to transport or store.

800-450-6507 or 320-286-6506; fax 320-286-6506 Circle (174) on Free Info Card

### The FM Series

SWR's FM antennas, ranging from educational series to multi-station antenna arrays, are highly customized to meet broadcaster's needs.

#### **Options**

- Circular, horizontal, or vertical polarization
- · Beam tilt
- Null fill
- Customized directional patterns



Antennas and Transmission Line Systems

Systems With Reliability, Inc. P.O. Box 856, Ebensburg, PA 15931 1-814-472-5436 FAX 1-814-472-5552 E-Mail: swr@third-wave.com

Visit our Internet site at http://homepage.third-wave.com/swrweb

Circle (33) on Free Info Card

The FM10

Series

Our Priority is Your Satisfaction

#### TRANSCOM CORP.

Serving the Broadcast Industry Since 1978

Fine Used AM & FM Transmitters and Also New Equipment. For the best deals on Celwave products, Andrew cable and Shively antennas.

| IKW   | FM | 1988          | Harris FM1K              |
|-------|----|---------------|--------------------------|
| 3.5KW | FM | 1979          | McMartin BF3.5M          |
| 5KW   | FM | 1969          | RCA BTF 5D               |
| 10KW  | FM | 1965          | Collins 830F1            |
| 10KW  | FM | 1970          | Harris FM 10H3           |
| 10KW  | FM | 1976          | RCA BTF 10E              |
| 20KW  | FM | 1974          | Collins 831G2/Cont 816R2 |
| 20KW  | FM | 1974          | Harris FM20K             |
| 20KW  | FM | 1 <b>9</b> 67 | Collins 830H-1B          |
| 25KW  | FM | 1980          | Harris FM 25K            |
| 1KW   | AM | 1978          | Harris MW-1              |
| 10KW  | AM | 1974          | CS1 T-10-A               |
| 10KW  | AM | 1980          | Harris MW-10             |
| 10KW  | AM | 1976          | Continental 316F         |
| 25KW  | AM | 1982          | CSI T-25A                |
| 50KW  | AM | 1978          | Harris MW50C3 (1100KHZ)  |
| 50KW  | AM | 1978          | Continental 317C-1       |
| 50KW  | AM | 1973          | Continental 317C         |
| 50K W | AM | 1981          | Continental 317C-1       |
| 50 KW | AM | 1982          | Harris MW-50B            |

1077 Rydal Road #101, Rydal PA 19046 800-441-8454 • 215-884-0888 • FAX No. 215-884-0738

IF YOU WISH TO VISIT OUR HOME PAGE.

WE ARE AT www.voicenet.com/ transcom

IF YOU WISH TO E-MAIL US, WE ARE AT transcom@voicenet.com

Circle (34) on Free Info Card



The Next Generation in Broadcast Software

- Feature Rich Live Assist and Walk Away
- On-Line Redundancy...No Black Box
- The Best Integrated Play List Scheduling. Production, & On-Air Playback Available
- Dolby & MPEG Overlapping Hard Disk Audio
- Music on Hard Disk and/or CD Jukeboxes
- Provide Computers/Players & Save \$\$\$ or Buy/Lease From Us
- Call for Demo Disk and More Information

Call Us Before You Buy a Digital Audio System!

West/Int'l 310-670-7500 Fax 310-670-0133

East 864-292-0300 Fax 864-292-9030

Circle (35) on Free Info Card

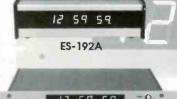
### CREATE A MASTER CLOCK SYSTEM

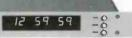
ECONOMY MASTER CLOCK CAPABLE OF DRIVING 100 SLAVES FOR \$260.00

5 DIGITAL SLAVES FOR UNDER \$1000.00

#### **MASTER CLOCK**

- · ESE TIME CODE OUTPUT
- · EXTERNAL SYNC INPUT
- IPPS OUTPUT
- 3 TYPES OF ENGLOSURES
- · DRIVE 100 DIGITAL SLAVES
- NEW "LX" ENCLOSURE
- · SYSTEMS UPGRADABLE TO CRYSTAL, WWV, MODEM AND GPS





ES-192AP







- 5 TYPES OF ENCLOSURES
- · 4 SIZES OF L.E.D.'s
- DISPLAY TIME OR DATE
- OPTIONAL TIME ZONE OFFSET
- VIDEO INSERTER
- COMPUTER INTERFACE
- MANY OPTIONS AVAILABLE



3 YEAR WARRANTY PRACTICAL SOLUTIONS SINCE 1971

142 SIERRA ST., EL SEGUNDO, CA 90245 • (310) 322-2136 / FAX: (310) 322-8127

#### **New Products**

#### Digital cart machine Electric Works Corporation

•AXS Pro Cart: a software concept that replaces obsolete audio cart machines or earlier genera-



tion digital audio equipment; it provides absolute simultaneous operation of all the user tools; up to eight sources may air simultaneously, each with its own fader onscreen; AXS Pro Cart includes a complete digital audio production room and the Lazer Blade multichip digital audio editor.

800-334-7823 or 817-625-9761; fax 817-625-4975;

info@electric-works.com Circle (176) on Free Info Card

#### Feedback exterminator

Sabine

•FBX-2020: a dual feedback



exterminator that is an upgrade for the FBX-1802; the two-channel FBX-2020 automatically senses feedback, determines its frequency, and places a supernarrow notch filter precisely on the feedback frequency; the FBX provides more gain before feedback and automatic feedback control without damaging sound.

904-418-2000; fax 904-418-2001 Circle (160) on Free Info Card

#### UHF wireless system Vega

• U2020: a 100-channel frequency-agile UHF wireless system that consists of a half rack, diversity receiver and a choice of bodypack or handheld transmitters; it is designed to solve many



of the problems associated with VHF systems; the U2020 system is available in two distinct frequency sets, from 746-764MHz and from 764-782MHz, providing a total of 200 possible frequencies.

800-877-1771; 818-442-0782; fax 818-444-1342 Circle (178) on Free Info Card

#### Electronic log reconciliation system Custom Business Systems Inc.

• Electronic Log Reconciliation (ELR) system: a completely automatic system that handles inserted, deleted or missed commercials and compares aired time to what is allowed by contract and confirms copy that was aired with the contract, date and time specifications: ELR

is allowed by contract and confirms copy that was aired with the contract, date and time specifications; ELR requires CBSI's Log Transfer and works with a growing list of automation and digital audio systems.

800-547-3930; 541-271-3681; fax 541-271-5721 Circle (175) on Free Info Card



#### Quality Power Tubes

| 3CX2500A3                                 | 4CX400A   | SV572-3                           |
|---|---|-----------------------------------|
| 3CX2500F3                                 | 4CX800A   | SV572-10                          |
| 3CX2500H3                                 | 4CPX800A  | SV572-30                          |
| 3CX3000A7                                 | 4CX1500A  | SV572-160                         |
| 3CX3000F7                                 | 4CX1600B  | SV6550C                           |
| 3CX10,000A3                               | 4CX1600U  | SV811-3                           |
| 3CX10,000A7<br>3CX10,000H3<br>3CX15,000A3 | 4CX5000A<br>4CX5000A<br>T<br>4CX10,000D<br>TH<br>4CX15,000A | SV811-10                          |
|   |   | TH5-4<br>TH5-6<br>TH6-3A<br>YC130 |
|   |   |                                   |
| 3CX15,000H3                               |   |                                   |
| 4CX250B<br>4CX250BC                       |   |                                   |
| 4CX250BC                                  | 5CX1500A  | SK300A<br>SK1300                  |
| 4CX250BM                                  | 5CX1500R  | SK1300                            |
| 4CX350A                                   | 572B  | SK1320                            |
| 4CX350AC                                  | 5U4G  |                                   |

- Manufactured in Russia's largest power tube factory.
- Generous warranty, based on high quality.
- Honest prices, based on qualityat low cost.
- · Shipment from USA stock

#### http://www.svetlana.com

#### Broadcasters, End Users

Phone (205) 882-1344 Toll Free 800-239-6900 Fax (205) 880-8077 **OEM's, Distributors, Volume Purchasers** Phone (415) 233-0429 Toll Free 800-578-3852 Fax (415) 233-0439 Cellcast

#### THE CELLULAR DIFFERENCE

- Easy to Use
- Reliable
- Cost Efficient.
- Portable
- Flexible



Technology & convenience combine to bring you on-the-spot remote broadcast capabilities with excellent sound quality. Cellular transceiver, frequency extender, and mixer all in one! Powered by Ni-cad rechargeable batteries or AC power supply — utilizes cellular technology or land lines.

For more information call

1-800-852-1333

Circle (38) on Free Info Card

## Remote Switches For EAS And More!



#### Rack-O-Switches & Box-O-Switches Utility Switch Panels

- 12 switches with LED monitoring in rack-mount or console models
- Use as a remote switch option with popular EAS systems, or for a variety of remote switching/control applications
- · Momentary, normally open dry contacts
- Bright red LEDs display status with input of 5-28 volt DC
- Rear panel connections via Two 25 pin D-sub connectors on Rack-O-Switches and via terminal strip on Box-O-Switches

Voice: 360 . 428 . 6099 Fax-on-demand: 206 . 727 . 8122



E-mail: bti@halcyon.com Internet: www.broadcasttools.com/bti/

Circle (15) on Free Info Card

#### POWERFUL DIAL-UP CONTROLLER



Shown with optional Rack Mount


The new CircuitWerkes DR-10 Dial-up remote control is perfect for studio & automation control. With features not found anywhere else, you might be amazed at the DR-10's list price of only \$439.00.

- 10 Dry relay contacts out (2 are DPDT for audio, etc.).
- Auto-answers on user selectable ring number and auto-disconnects at call's end.
- Each relay can be independently set to function as a momentary closure, latching closure with distinct on/off codes, or interlocked latching with other relays.
- Up to 8 digit user set password prevents pirating.
- Any relay can be assigned to any tone(s).
- Each relay is programmable to beep when activated.
- Two-tone & detection delay modes eliminate falsing.
- 4 Status inputs can dial 4 numbers and control relays.
- A simple, built-in audio hybrid lets you control equipment while monitoring a local audio source.
- · Provides an active, balanced, phone line audio output
- All outputs appear on easy to use screw terminals.
- Program it with any DTMF phone or encoder.
- Retains its settings after a power failure.

#### **CircuitWerkes**

(352) 335-6555 / Fax 331-6999 3716 SW 3rd Place, Gainesville, FL 32607

Circle (16) on Free Info Card





## ABG ... YOUR SINGLE SOURCE SOLUTION.

#### MAIN SALES OFFICE

2342 S. Division Avenue Grand Rapids, Michigan 49507 Phone: 800-999-9281

Phone: 800-999-9281 Fax: 616-452-1652

#### SOUTHEAST SALES OFFICE

P.O. Box 2619 Smithfield, North Carolina 27577 Phone: 800-369-7623 Fax: 919-934-8120

#### WESTERN SALES OFFICE

P.O. Box 1638
Palmdale, California 93550
Phone: 800-858-9008
Fax: 805-273-3321

#### REACH US ANYTIME VIA ELECTRONIC MAIL

internet: support@abg.com web site: www.abg.com

#### UNIVERSAL SCPC

HEW Paceiver!

**XE-1000** 



#### SCPC BROADCAST AUDIO RECEIVER

New, affordable, frequency-agile receiver, direct channel entry by keyboard, selectable companding 1:1, 2:1, 3:1, wide/narrow bandwidth, de-emphasis selectable, 950-1450 MHz, line output 600 ohms, muting, transponder agile, LNB power supply, 50-channel memory, full baseband output, high-quality audio. Every needed feature at a sensible price (lowest in the industry). Write or call for full information on this quality receiver—the answer for your station. Networks call for prices.

Phone: (614) 866-4605 Fax: (614) 866-1201

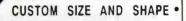
UNIVERSAL ELECTRONICS, INC.

Communications Specialists
4555 Groves Road, Suite 12 Columbus, OH 43232

Circle (18) on Free Info Card

## The MIC FLAG Co. Quality Mic Flags since 1969

- TWO WEEK DELIVERY
- . BLANK MIC FLAGS
- NON-GLARING
- DURABLE



- LOW ONE TIME ART CHARGE •
  PMS COLOR MATCHES AVAILABLE •
- MINIMUM ORDER OF 3 MIC FLAGS .
- CUSTOM SIZE HOLES FOR PERFECT FIT .
- PRICES/QUESTIONS ANSWERED IMMEDIATELY .
- DEALING DIRECTLY WITH THE MANUFACTURER .

PLEASE CALL FOR LIT./SAMPLES/PRICES 203-483-0319 fax 203-483-7585

#### BROADBAND FM RF AMPLIFIERS

Three power levels to meet your needs: 300 Watts • 600 Watts • 1.2 Kilo-watts



#### Features:

- 100% solid state
- No tuning required
- · Rugged power supply
- VSWR, current & temperature foldback
- · Power trim standard
- Full remote control capability, with outputs for all main parameters
- · Compact 19" rack mount design

#### **Broadcast Technology Company**

P.O. Box 751, Lamar, Colorado 81502

Phone: 719-336-3902

Circle (20) on Free Info Card



World Leader in AM - FM Transmitters

#### AM & FM Pre-Owned Units in Stock

- ✓ ALL Powers
- ✓ ALL Manufacturers
- ✓ ALL- Instruction Books
- ✓ ALL Complete
- ✓ ALL Spares

Call and take advantage of our liberal trade-in plan.

Tune and test on your frequency, available on site.

Complete inventory on request.

Dick Witkovski — President

Robert Malany — National & International Sales
Rich Witkovski — Sales and Service

#### Besco Internacional

5946 Club Oaks Drive, Dallas, TX 75248 Phone (214) 630-3600 Fax (214) 226-9416

Circle (21) on Free Info Card

## CLASSIFIE

## Coming in the JANUARY/FEBRUARY issue of BE RADIO...

#### Cover Story: Production

The creative side of radio combines aural artistry with technical skill. Find out about the latest radio production systems and how their design encourages creativity and enhances productivity.

#### Satellite Distribution

A lot has changed since satellites were first used to distribute network radio programming. With recent advances have come new problems and the need to develop new troubleshooting skills.

#### Contract Engineering: Coexisting with Cellular

Broadcasters and cellular operators can work together for their mutual benefit — or not.

#### Managing Technology: Preserving Computer Assets

How can a computer-based radio station cope with the rapid pace of PC hardware advances?

#### RF Engineering: FM Improvement Techniques

With DAB still years away in the United States, FM will remain the highest-quality form of signal distribution for radio broadcasting. Yet it could sound better than it usually does.

Plus, new products from AES Los Angeles, the latest technology news and business happenings, and more — in the next issue of BE Radio.



SERVICES

JOHN H. BATTISON P.E.
CONSULTING BROADCAST ENGINEER,
FCC APPLICATIONS AM, FM, TV, LPTV
Antenna Design, Proofs, Fieldwork
2684 State Route 60 RD \*1
Loudonville, OH 44842
419-994-3849

#### HAMMETT & EDISON, INC. CONSULTING ENGINEERS RADIO AND TELEVISION

DANE E. ERICKSEN, P.E.

Box 280068 San Francisco, CA 94128 707/996-5200 707/996-5280 Fax

#### **FM STATION OPTIMIZATION**

FM SEARCHES / SHADOW AND INTERFERENCE STUDIES FM MULTIPATH EFFECTS REDUCTION TOTAL FM TRANSMITTER PLANT / ANTENNA IMPROVEMENTS

CALL OR FAX US FOR A DETAILED LIST OF SERVICES AND SAMPLES!

SPACEWISE TECHNICAL SERVICES PH 800-775-3660 FAX 520-531-1078

#### CLASSIFIED ADVERTISING RATES

Advertising rates in *BE Radio* Classified Section are \$45 per column inch, per insertion. There is a one inch minimum.

Ads may also be purchased By-The-Word for \$1.75 per word, per Insertion. Initials and abbreviations count as full words. Minimum charge is \$30 per insertion.

Contact Matt Tusken at 1-800-896-9939 or fax (913) 967-1735 to advertise in *BE Radio* Classifieds.

#### D.L. MARKLEY

& Associates, Inc.
CONSULTING ENGINEERS

2104 West Moss Ave.

Peoria, Illinois 61604 (309) 673-7511 FAX (309) 673-8128 Member AFCCE

#### **EQUIPMENT WANTED**

#### WANTED OLD BROADCAST GEAR

Compressors, limiters, microphones, consoles, EQ-tube or solid-state Broken or working

MIKE STATES BOX 81485 (907) 456-3419 PH/FAX Fairbanks, AK 99708

#### CHAN ASSOCIATES

Strategic Marketing • Public Relations • Advertising

Strategic Marketing - 11

Curtis Chan President 1307 Shadow Lane, Suite C P.O. Box 5509 Fullerton, CA 92838-0509 Phone: (714) 447-4993 Fax: (714) 578-0284 Pager: (714) 506-1357 Email: qichan@ix.netom.com

SOFTWARE

#### WinRADIR: THE RADIO STATION DATABASE

12,000+ U.S. licensed stations are contained in a database specifically designed for Windows! Searches on calls, formats, markets, etc. Gives phone/faxes/web site addresses, prints malling labels. Only \$179.95/yr (Incl. quarterly updates).

1-800-277-8224

Internet: http://www.aceinfo.com/bbh/info

#### **AD INDEX**

|                                    | Page<br>Number | Reader<br>Service<br>Number | Advertiser<br>Hotline                          |
|------------------------------------|----------------|-----------------------------|--|
| Armstrong Transmitters Corp.       | 42             | 45                          | 315-673-1269                                   |
| Audio Broadcast Group              |                | 17                          | 800-999-9281                                   |
| Audlo Precision                    | 5              |                             | 800-231-7350                                   |
| Audio Processing Tech. Ltd.        | 29             | 54                          | 232-371-110                                    |
| Audiotronics, inc.                 | IBC            |                             | 901-362-1350                                   |
| Belar Electronics Laboratory       | 57             |                             | 610-687-5550                                   |
| Besco International                |                |                             | 214-630-3600                                   |
| Broadcast Software International   |                |                             | 602-572-8525                                   |
| Broadcast Technology Company       |                | 20                          | 7190-336-3902                                  |
| Broadcast Tools Inc.               |                |                             |  |
| Burk Technology                    |                | 39, 10                      | 800-255-8090                                   |
| Cellcast                           |                | 38                          | 501-750-0277                                   |
| Circuitwerkes                      |                | 16                          | 904-331-5999                                   |
| Coaxial Dynamics, Inc.             |                | 46                          | 216-267-2233                                   |
| Computer Concepts Corporation      | 21             | 40                          | 913-541-0900                                   |
| Comrex Corporation                 | 23             | 41                          | 508-263-1800                                   |
| Conex Electro Systems              | 49             |                             | 360-734-4323                                   |
| Continental Electronics            | 39             | 42                          | 214-381-7161                                   |
| Crown Broadcast                    | 38             | 53                          | 219-294-8000                                   |
| Dalet Digital Media Systems        | 8              | 24                          | 140-380-139                                    |
| DBM Systems Inc.                   | 41             | 43                          | 601-857-8573                                   |
| Digital Courier International      | 33             | 57                          | 800-958-0066                                   |
| Enco Systems INc.                  | 31             | 56                          | 810-476-5711                                   |
| Energy-Onlx                        | 12             | 8                           | 518-758-1690                                   |
| ESF                                | 59             | 36                          |  |
| Fidelipac Corporation              | 18A-D          |                             |  |
| Fidelipac Corporation              | 45             |                             | 609-235-3900                                   |
| Genter Communications              | 9              |                             | 800-945-7730                                   |
| Harris Corp./Broadcast Div         | 1              |                             | 217-222-8200                                   |
| Henry Engineering                  | 43             |                             | 818-355-3656                                   |
| HHB Communications Umited          |                |                             | 081-960-2144                                   |
| Inovonics                          |                |                             | 800- <b>733-055</b> 2                          |
| Intraplex, Inc.                    |                |                             | 508-692-9000                                   |
| Itelco                             | 27             |                             |  |
| Jampro Antennas, Inc.              |                |                             | 916-383-1177                                   |
| JK Audio                           |                |                             | 800-JK-AUDIO                                   |
| Kintronic Labs Inc.                |                | _,                          | 423-878-3141                                   |
| Ledtronics, Inc.                   | 34             |                             | 310-534-1505                                   |
| Logitek                            |                |                             | 713-782-4592                                   |
| Mackle Designs Inc.                |                |                             | 800-258-6883<br>204- <b>78</b> 6-3 <b>99</b> 4 |
| Mediatouch                         |                |                             | 203-483-0319                                   |
| MIC Flag Co.                       | 0∠             |                             | 305-477-0974                                   |
|                                    |                |                             | 510-297-2774                                   |
| Orban                              |                |                             |  |
| Phasetek Inc.                      |                | •                           | 864-292-0300                                   |
| Pristine Systems Inc.              |                |                             | 800-334-9154                                   |
| Radio Soft                         |                |                             | 904-426-2521                                   |
| Sennheiser Electronics Corporation |                |                             | 203-434-9190                                   |
| Spacewise Broadcast Furniture      |                |                             | 800-775-3660                                   |
| Studer International Ag            | 13             |                             | 411-870-7511                                   |
| Svetlana Electron Devices          | ۸۵             |                             | 415-233-0429                                   |
| S.W.R. Inc.                        |                |                             | 814-472-5436                                   |
| Thomcast                           |                |                             | 349-031-00                                     |
| Transcom Corporation               | 50             |                             | 215-884-0888                                   |
| Universal Electronics Inc.         |                |                             | 614-866-4605                                   |
| Ward-Beck Systems Ltd.             |                |                             | 416-438-6550                                   |
| Wheatstone Corporation             | BC             |                             | 315-452-5000                                   |
| 360 Systems                        | 11             |                             | 818-991-0360                                   |
|                                    |                |                             |  |

#### **SALES OFFICES**

#### NATIONAL & INTERNATIONAL Steven Bell

9800 Metcalf Avenue Overland Park, KS 66212-2215 Telephone: (913) 967-1848 FAX: (913) 967-1900 E-mail: 104471,3176@compuserve.com

#### CLASSIFIED ADVERTISING **Matt Tusken**

Telephone: (800) 896-9939 (913) 967-1732 FAX: (913) 967-1735

#### WESTERN U.S. **Sue Horwitz**

809 South Orange Drive Los Angeles, CA 90036 Telephone: (213) 933-9485 FAX: (213) 965-1059 E-mail: 76345,2624@compuserve.com

#### LIST RENTAL SERVICES Lori Christie

Telephone: (913) 967-1875 FAX: (913) 967-1897



#### EDITORIAL

Skip Pizzi, Editor Brad Dick, Editorial Consultant Dawn Hightower, Senior Associate Editor Deanna Rood, Associate Editor Jun Saladin, Editorial Assistant Tom Cook, Senior Managing Editor Carl Bentz, Directories Manager

Stephanie L. Masterson, Art Director

#### BUSINESS

Raymond E. Maloney, President Cameron Bishop, Sentor Vice President Dennis Triola, Publisher Judson Alford, Marketing Director Annette Hulsey, Classified Advertising Coordinator Kathy Volkland, Advertising Coordinator Doug Coonrod, Corporate Art Director Barbara Kummer, Circulation Director Meghan Wright, Circulation Manage Customer Service: 913-967-1711 or 800-441-0294

#### **TECHNICAL CONSULTANTS**

Jerry Whitaker, Contributing Editor Richard Dean, European Correspondent Eric Neil Angevine, Broadcast Acoustics John H. Battlson, Antennas/Radiation Dennis Ciapura, Radio Technology Dane E. Ericksen, P.E., Systems Design John Kean, Subcarrier Technology Donald L. Markley, Transmission Facilities Harry C. Martin, Legal Curtis Chan, Audio/Video Technology

#### MEMBER ORGANIZATIONS

Sustaining Members of

- Acoustical Society of America
- Audio Engineering Society
   Society of Broadcast Engineers

Member, American Business Press ABP

Member, BPA International WBPA



BE RADIO (ISSN 1081-3357) is published bimonthly (except an additional issue in August) and mailed free to qualified recipients by Intertec Publishing Corporation, 9800 Metcalf, Overland Park, KS 66212-2215. Non-qualified persons may subscribe at the following rates: USA and Canada, one year, \$30.00; all other countries, one year, \$35.00 (surface mail), \$70.00 (air mail). Second-class postage paid at Shawnee Mission, KS, and additional mailing offices. POSTMASTER: Send address changes to BE Radio, P.O. Box 12937, Overland Park, KS 66282-2937. BE Radio is edited for corporate management, technical management/engineering and operations and station management at radio stations and recording studios. Qualified persons also include consultants, contract engineers and dealer/distributors of equipment.

#### SUBSCRIPTIONS

Authorization to photocopy items for internal or personal use, or the Internal or personal use of specific clients, is granted by Intertec Publishing provided that the base fee of U.S. \$2.00 per copy, plus U.S. \$00.00 per page is paid to Copyright Clearance Center, 222 Rosewood Drive, Danvers, MA 01923. The fee code for users of the Transactional Reporting Service is ISSN 1081-3357/1996 \$2.00+00.00.

For those organizations that have been granted a photocopy license by CCC, a separate system of payment has been arranged. Prior to photocopying items for educational classroom use, contact CCC at 508-750-8400.

Organizations or individuals with large quantity photocopy or reprint requirements should contact Chris Lotesto, 312-840-8407. Microfilm copies of *BE Radio* are available by calling/writing UMI, 300 North Zeeb Rd, P.O. Box 1346, Ann Arbor, MI 48106-1446. 313-761-4700 or 800-521-0600.

#### CORRESPONDENCE

Editorial and Advertising: 9800 Metcalf, Overland Park, KS 66212-2215. Phone: 913-341-1300; Edit. Fax: 913-967-1905. Advt. Fax: 913-967-1904.

© 1996 by Intertec Publishing

All rights reserved.

PUBLISHING

## NEW STAR BORN



## USTAR **DIGITAL IS HERE!**

- *♦ FIRST* **USABLE**
- **♦ FIRST AFFORDABLE**
- **♦ DSP with ANALOG and DIGITAL INPUTS and OUTPUTS**
- **♦ SAMPLE RATE CONVERSION Standard on DIGITAL INPUTS**
- **♦ Optional SAMPLE RATE CONVERSION on DIGITAL OUTPUTS**
- ♦ 16 BIT CD QUALITY; 24 BIT READY
- **♦ UNIVERSAL "CONTROL SURFACE" and RACK MAINFRAMES**
- **♦ FULLY MODULAR and UPGRADE READY**

GET YOUR BROADCAST DIGITAL AUDIO CONSOLE TODAY!



FAX (901) 365-8629

# Some Countries Have It ALL!

WSIX - Nashville, Tennessee "Country Music Station of the Year"

A-500 Studio Furniture delivered March 1993
A-500 Console S/N 20789 delivered April 1993
A-500 Console S/N 20792 delivered April 1993
A-6000 Studio Furriture delivered March 1995
A-6000 Console S/N 22536 delivered March 1995
F-16 Console S/N 22557 delivered March 1995
SP-5 Console S/N 22593 delivered April 1995

1995 Academy of Country Music Award
1995 Marconi Country Music Award
1995 Billboard Country Music Award
1995 Country Music Association Award
1995 Country Music Association SRO Award
1995 Gavin Country Music Award
1996 Gavin Country Music Award
1996 Academy of Country Music Award

Wheatstone Model A-6000 Audio Console shown

Wheatstone Corporation
tel 315-452-5000 / Syracuse, NY

Circle (3) on Free Info Card