

LIVE AUDIO for TV



When the News Breaks *FAST*Can Your Staff Pull It Together?

Today every television station needs serious news production capability—and WHEATSTONE's TV-80 is the perfect console for the job!

POWERFUL, with a clean traditional layout and computer assisted source selection, the TV-80 borrows heavily from its big brother the TV-1000 to give you the features you NEED: eight mix-minus busses to handle fast-breaking news events, and eight aux sends (PLUS eight submasters) for plenty of mixing power during big sporting events, elections and other special broadcasts.

DAILY SETUPS are fast and easy with the Wheatstone Event Computer, which can automatically access hundreds of sources via the console's preselector overbridge (a 36 fader console can handle over four hundred inputs); even inexperienced operators can be up and running in minutes! Alphanumeric displays above each fader track all selected sources—even those coming from your station's router.

AND because the TV-80 is available in a multitude of mainframe sizes, you can scale it to match your own needs, selecting the number of inputs and options YOU require. The totally modular design makes upgrades easy should future requirements expand.


Don't let fast-breaking news leave you behind! Contact WHEATSTONE to find out how this affordable console can give you the production power you need for today AND tomorrow!



Wheatstone's EVENT COMPUTER lets operators call up source presets by name for fast switchovers and routine daily set-ups. It can even communicate with your station router.

tel 252-638-7000/fax 252-635-4857 email: sales@ wheatstone.com website: www.wheatstone.com





Running digital and analog can be tough. Good thing there's geeks like us.

Sure, some broadcasters call us industry geeks. Others call us industry experts. But it's all the same to us. Because when it comes to the chaos of adding digital while maintaining a profitable analog operation, we're the geeks you need. Harris is the most experienced, most reliable choice for analog and digital operation. We've delivered more DTV transmitters, encoders and support equipment than any of our competitors, with expertise that has built a reputation for reliability. A reputation that carries over to our systems integration work, whether you're adding DTV capabilities or building from the ground up. So when analog and digital collide, call us. Because whether we're experts or geeks, we're still Harris. And we can help.

next level solutions

WIRELESS

BROADCAST

GOVERNMENT

NETWORK SUPPORT



August 2000 Volume 42 Number 9


Broadcast ENGINEERING

www.broadcastengineering.com

IN THIS ISSUE







Features

60 Streaming media

By Steven Blumenfeld

The Internet offers broadcasters an easy and cost-effective way to reach new audiences.

66 Graphics systems

By Kirk Law and Shawn Underwood

Open systems make graphics applications more cost-effective and accessible than ever.

72 Displaying video in the digital era

By Joe Kane

HD sets new rules for monitor design and assessing video quality.

80 HD Production: Production and post production in HD

By Tim Werner

High definition creates new challenges in production and post.

Beyond the Headlines

NEWS

- 12 Broadcasters comment on the state of DTV
- 14 Gateways, new technology and the Internet
- 18 Canada looks at DTV

FCC UPDATE

20 SHVIA update

EXPERT'S CORNER/VENDOR VIEWS

22 The great modulation debate

Digital Handbook

TRANSITION TO DIGITAL

28 Sampling

COMPUTERS AND NETWORKS

34 Fibre Channel storage

ASK DR. DIGITAL

42 VBI cues and switches

(continued on page 6)



Your crew gets the shot first. But the other station airs it before your editor leaves the edit bay.

You Could:

A) Yell, scream and have a fit.B) Go Panasonic.



Panasonic offers digital newsroom production systems that deliver fast-breaking news from edit bay to air in one rapid step. Our 4X transfer newsBYTE™ editor teams with DVCPRO News Automation (DNA) systems to set the pace for end-to-end server and network-based news. DNA puts an

entire video production network at your fingertips, including multi-resolution video archives and footage from affiliated stations networked by real-time ATM data links. Find out more about our server and newsroom solutions, including newsBYTE, DNA, Smart Cart archives, the 8-ch. AV-55500 server and the all new AJ-HDR150 DVCPRO multi-resolution server. Call 1-800-528-8601 or visit us

Panasonic.com/openminds. Because if you Open systems. Open minds."

www.panasonic.com/openminds





ON THE COVER: Traditional broadby Joseph Sinnott.

Systems Design & Integration

SYSTEMS DESIGN SHOWCASE

44 The FeedRoom: Broadband with vision

TRANSMISSION & DISTRIBUTION

Preparing towers for winter

PRODUCTION CLIPS

54 Real-time systems, webcasting and virtual scenery

New Products & Reviews

APPLIED TECHNOLOGY

RTpeak: Template-based graphics systems

FIELD REPORT

The Sony DSR-2000 digital videocassette recorder

TECHNOLOGY IN TRANSITION

94 Digital VTRs

NEW PRODUCTS

Christie Electric Universal 60, plus other new products

BUSINESS WIRE

Business highlights from broadcast and production

Departments

- 8 Editorial
- 10 Reader Feedback
- 126 Classifieds
- 133 Advertisers' index
- 134 **EOM**

casters, like Thirteen/WNET, New York, are beginning to adopt webcasting as a means to reach new audiences. GeoVideo Networks provides WNET with distribution services and a fiber backbone for delivering Internet content. Photo

FREEZE FRAME

A look at the technology that shaped this industry.

www.broadcastengineering.com

Feature Articles

Departments

New Products & Reviews

Classifieds/Jobs

Marketing/ Advertising

Reader Resources

- Editorial calendar
- Article archives

Contact the Editors


Questions? Contact:

Jim Saladin iim saladin@intertec.com 913/967-1905 fax

The 100-year war

The FCC has a history of confusing the effective implementation of technology. In what year did the FCC issue this famous ruling (quoted, in part, below), which started what Broadcast Engineering called the "100-year war"?

"Contrary to the circumstances which motivated the rule amendments authorizing and standardizing stereophonic transmissions by FM broadcasting stations, there is little



evidence of public need or industry desire for similar rule changes with respect to stereophonic transmissions by standard broadcast stations. Submit your answer to: brad_dick@intertec.com. Selected correct entries received by Sept. 30, 2000, will be eligible for a Broadcast Engineering T-shirt.

"Our Goal is to Deliver Broadband Solutions That Work for You."



Tom Lookabaugh

President, DiviCom

This merger is great for our customers, great for DiviCom and great for Harmonic. Our customers know the DiviCom name as being synonymous with open solutions for digital television.

They'll soon know us as Harmonic, and because of the merger, they'll get access to even more solutions and resources to meet their broadband needs.

There is enormous synergy between DiviCom's digital headend technology and Harmonic's advanced fiber optic system solutions. So from a single source, customers can leverage the expertise both companies bring to the party. Together, we'll be driving innovation in broadband from the headend across the entire broadband network."

Tony Ley

CEO, Harmonic

"People around the world are demanding better and easier ways to communicate. Access to information is changing the way we live. Harmonic and DiviCom are joining forces to enable this new era in broadband communications.

Whatever the network, Harmonic will work with operators to build the infrastructure that makes the information age possible. And we will deliver the best technology and customer support the industry has to offer.

Hook forward to service providers embracing our new company. Our customers can continue to expect the world-class broadband solutions they need to bring new services to market faster."

www.harmonicinc.com 408.542.2500







Kill the 8VSB Frankenstein

OvsB technology is a Frankenstein, built from the scraps of other failed ideas. Angry broadcasters now march on the castle of ATSC. Chants of "Kill the beast!" get louder. Users pound upon the castle gate demanding verifiable performance while the monster's ATSC medical team frantically attempt to salvage the beast from its deserved demise.

The reality is that 8VSB deserves to be put to death quickly. It never worked well. Broadcasters don't want it. Consumers don't want it. It doesn't do what it needs to do. The fear, uncertainty and doubt (FUD) created by the technology's disappointing performance and the ATSC's refusal to effectively address these concerns have done more to derail the launch of U.S. DTV than even our FCC – and that's saying something!



About the only ones pushing to keep this laboratory mistake on life support are the technology's patent interest holder (Zenith), its chief PR flack (ATSC) and, of course, the CEA, which will say anything to generate a sale. Thanks to politics, this junkyard assembly of a technology continues to live on.

Way back in July 1994, *Broadcast Engineering* magazine practically begged this industry to pause long enough to allow the testing of COFDM technology. In an editorial, we stated the potential benefits of COFDM far outweighed the possible 15-month delay that would be incurred. Now look at the mess we're in.

I've heard lots of arguments for keeping 8VSB. Most center on three points:

- Next generation receivers will solve any reception problems;
- It will be too expensive to convert 8VSB receivers in the field; and,
- Changing to COFDM would result in an unacceptable delay in implementation.

All three statements are untrue.

Consider these key points:

- Broadcasters need flexibility with DTV technology to compete and develop new services and adapt to marketplace demands. Otherwise they won't support it. No one wants just a digital version of our analog system.
- 8VSB does not, today, provide for portable or mobile service. COFDM does.
- The conversion cost to COFDM is not the billions quoted by some 8VSB proponents. Given the few receivers actually in the field, we're talking relatively small change to convert. In a statesman-like manner, Sinclair has even offered to pay for replacement STBs for its current viewers. Bottom line: conversion will not be expensive.
- A delay in implementation is preferable to adopting an inferior system. Anyone remember the color wheel?
- STB manufacturers have stated COFDM products can be on retail shelves in 12 months.
- DTV is being delayed primarily because of the FUD factor. Dump 8VSB and you eliminate the key excuse to not implement DTV.

8VSB has had almost six years to make itself work and it still doesn't. We should not gamble on promised future fixes that *might* make tomorrow's 8VSB as good as COFDM is today.

The solution is to kill 8VSB now. God help us if the doctor (Kennard) is able to say, "It's alive. It's alive."

Brow Drick Brad Dick, editor

Send comments to:

direct: brad_dick@intertec.com

website: www.broadcastengineering.com

Solving the Digital Puzzle

















Reader Feedback



Too scared to move

Lagree with you a 100 percent. As engineers, we must be able to find out what are the advantages offered by new technology instead of looking in the other direction. When the CCD came to life everybody said it's good for newscast but it's not as nice as a tube. Where are the tubes now? Four years ago we barely could get a chent in our Quadra (Philips) telectic room (flying spot vs. CCD) Now, The Spirit telecine (Philips) has swept the whole world, it became the best seller in less than three years. Love your magazine!

> Francois Bourdua LICHNICAL MANAGER VISIOS GLOBALI LILI

Defining quality

Dear Sir

After reading the article "Light compres sion for contribution-quality HD1V" by William Zou, thave the following question. In case of a live HDTV broadcast event via satellite or fiber at 45 Mb/s, which of the followings reveals the better picture quality MPEG 2 MP@HL at 45Mb/s or MPEG 24.2.2 Profile @HL at 45Mb/s?

Thank you tor your effort for broadcast technology

> HIL YOUNG JUN DTV PLANNING ENGINEER DTV TASK TORGE MUNIEWA BROADCASTING CORP.

William Zou replies:

This is a good question and is a very subjective one as well. There is no published data available to my knowledge. The theory is that the first case of using MP@HL the bits saved from coding chroma components could be used for improving spatial resolution and/or reducing motion artifacts. The second case, using 4:2:2 @HL, available bits are used for improving chroma resolution. If using 45Mb/s is adequate (there are enough bits available) for specific material the use of 4:2:2 @HL is a better choice, Otherwise, one might want to use main@HL. To me this issue is also dependent upon applications, such as whether the received 45Mb/s to be edited or processed and re-encoded (the performance of the second encoder for emission will impact the decision as well). A wise selection should be based on subjective evaluation with various program materials to cover the all range of content.

ATSC (not so) simply explained

Dear Mr. Robin:

I'm studying Telecommunications Engineering at The Central University of Las Villas, Cuba, and there is some information that Lurgently need for my term paper. In calculating the symbol rate (Rs) in the AISC 8VSB transmission system, the following formula is used:

 $Rs = 4.5/286 \times 684 = 10.76 \text{ Msymbols/}$ seg, where 4.5/286 corresponds to the NTSC horizontal scan rate (fh)

- Where does the value "684" come from?
- What does "Fh" have to do with the symbol rate of the digital transmission
- What is the relationship between Fh (analog system) and Rs (digital system)? I mean, why must "Rs" be derived from "Fh"?

HIRAM DEL CASTILLO CENTRAL UNIVERSITY OF LAS VILLAS, CUBA Dear Mr. del Castillo:

The ATSC source coding domain uses a family of frequencies based on a 27MHz lock. The frequency (27MHz) is a legacy of the CCIR 601 component digital standard. It is a multiple of the 525/59,94 Fh $(27MHz = 1716 \times 15734.25Hz)$ as well as the 625/50 Fb (27MHz = 1728x 15625Hz). It results from the time-division-multiplexing of three bit-parallel datastreams: Y@13.5MWords/s, Cb@6.75 MWords/s and Cr@6.75 MWords/s, the ubiquitous 4:2:2 component digital standard.

The audio and video sampling clocks, fa and fy respectively, must be frequency locked to the 27MHz clock. This can be expressed as the requirement that there exist two pairs of integers, (na and ma) and (nv and mv) such that: fa = (nalma)x = 27MHz + e.g. + 48kHz = (2/1125) x $27MHz = (3432/1125) \times 15,734.25Hz$ $fv = (nv/mv) \times 27MHz$.


ATSC channel coding is represented by the FEC/Sync Insertion subsystem and the VSB modulator. The relevant frequencies in this domain are the VSB symbol frequency (fsym) and the frequency of the transport stream (ftp) which is the frequency of the transmission of the encoded transport stream. These frequencies must be locked. The expression for ftp is given by: ftp = 2x(188/208) x (312/3130) x fsym.

Conceptually, the output from the transport system is a continuous MPEG-2 transport stream at a constant rate of $Tr \; Mb/s$. In an 8VSB system: $Tr = 2 \; x$ $(188/208) \times (312/313) \times Sr = 19.39 \text{ Mb/s}$

Sr is the transmission subsystem symbol rate, expressed in Msymbols/s it is given by the formula: $Sr = (684/286) \times 4.5 =$ 10.76Msymbols/s. 4.5MHz represents the old NTSC audio subcarrier, which is a multiple of the NTSC Fb. Alternately Sr can be expressed as: Sr = (684)1716) x 27 = 10.76Msymbols/s.

27MHz represents the bit-parallel data rate which is a multiple of the NTSC Fh. Somehow we can't get away from the old NTSC magic numbers!

MICHAEL ROBIN



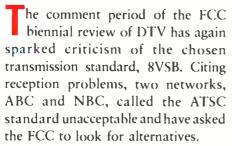
2000 Accom, Inc. All trademarks are the property of their respective holders.

Beyond the Headlines

News

Broadcasters comment on state of DTV

BY LARRY BLOOMFIELD



In addition to ABC/Disney and NBC, nearly all major networks, group owners — large and small, have submitted comments as well. As with anything of this type, some comments were politically motivated, allowing the submitter to say, at least, they had filed. The comments filed to date are the most representative of the broadcast industry in filings on any issue over the immediate past history of any FCC proceedings.

The key issues are portability and indoor reception. It is the latter issue that inspired Nat Ostroff, Sinclair Broadcast Group's vice president of new technology, to note prior to the congressional hearings on this matter:

"If they can show it inside the House hearing room, we will congratulate them on having solved the problem."

Just when some thought the 8VSB/COFDM issues had played out, a major bombshell was dropped on the FCC in the form of a letter. There were no

stations, as well as the other DTV stations in our markets, is that this method of transmission does not provide reliable reception to our viewers."

This is the first time major networks have registered an official complaint about the standard. Although NBC

This is the first time major networks have registered an official complaint about the standard.

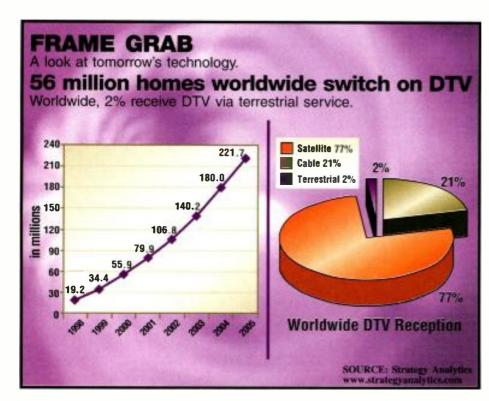
questions about the feelings of NBC and Disney (ABC's parent company) in a letter sent to FCC Chairman William Kennard by both the ABC and NBC networks. The two networks sharply criticized the U.S. 8VSB DTV standard, calling it "not appropriate for indoor reception." Another portion read, "Our real world experience in receiving the 8VSB signal from our DTV

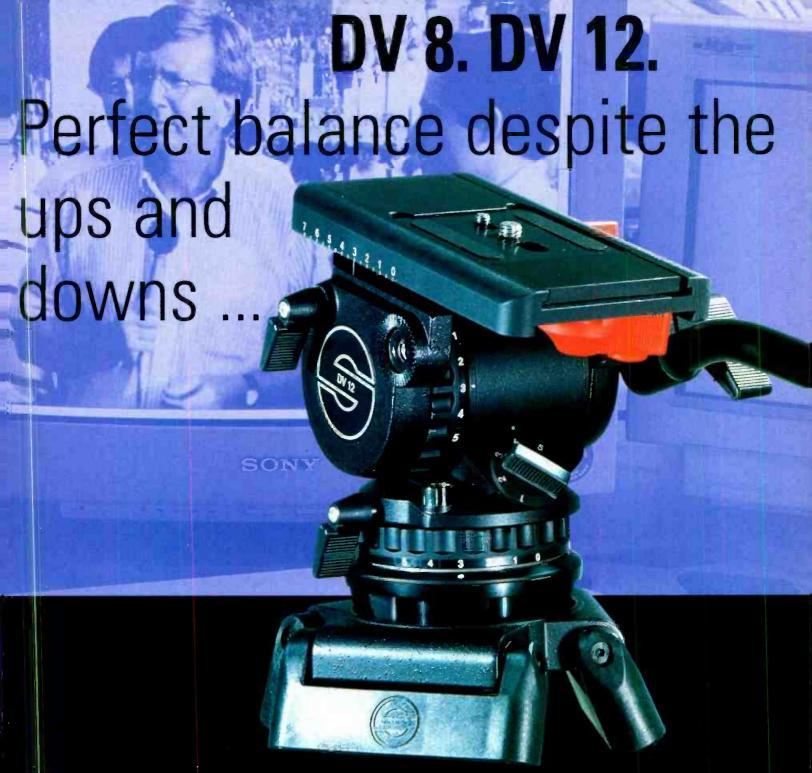
had determined 8VSB to be unsuitable, its audience with the FCC took place in February on the same day the FCC summarily denied the Sinclair petition for the addition of COFDM as an option to 8VSB.

On the other side of a coin, CBS reported positive test results at NAB 2000. NBC and ABC asked the commission to keep its options open, saying: "We believe we can find a solution that preserves the current table [of channel allotments] and provides the service to the viewing public that was expected to the beginning of the digital build out."

In addition to taking the current testing methods into serious question, the networks left no question as to their doubts that 8VSB will ever be able to match the capability of COFDM in the cancellation of dynamic multipath, a common problem of analog transmission systems. Key questions remain about 8VSB's ability to handle reflected signals received at different times, causing what would appear on an analog television set as "ghosting."

The letter stated, "It is difficult to envision a receiver employed with the ATSC standard performing comparable to one employed with the DVB-T







...of electronic reporting.

Compact digital cameras have become hugely popular. They are fast, light and highly versatile. But do they ensure a smooth take? How do you prevent vibration? What about fast panning? Special applications? Or shooting in dreadful weather conditions? You'll find that Sachtler provides the support you never had before for a digital camera. And including all the things you

expect from Sachtler: fluid damping in five steps, touch and go for speedy changes of location, and highly sensitive counterbalance - also in five steps.

You need to use a heavy lens? Or a lighting system? DV 8 and DV 12 have a carrying capacity of up to 10 kg/22 lb and 12 kg/26 lb. Even fast panning won't spoil your report.

DV 8. DV 12. Because you have so much to report.

corporation of america

55, North Main Street, Freeport NY 11520

Phone: (516) 867-4900

Fax: (516) 623-6844

www.sachtler.de

3316, West Victory Blvd., Burbank. CA. 91505 Phone: (818) 845-4446



Every scene is seen better with a Sachtler.

Circle (108) on Free Info Card

standard for time-varying multipath fading channels. ...The new ATSC receivers, recently developed and made available for the tests do not present any performance improvement in practical conditions."

Others are taking a wait-and-see approach. iBlast Networks withdrew its earlier comments in favor of 8VSB in light of reception tests being conducted by Maximum Service Television.

WaveXpress noted the chosen transmission standard would have little impact on its datacasting services, but noted reception problems or the need for directional antennas stemming from any transmission standard would stymie consumer acceptance of DTV and new services. "Any standard that compromises ease of use or places limits on the range of applications also places limits on the size of the addressable market," the company noted in its comments to the FCC. "Naturally, limited markets meet with limited success. In order for DTV to succeed we believe the standards supporting DTV use in this country must have zero tolerance for such compromises."

Gateways, new technology and the Internet

TBs are not anything new. They've been around nearly as long as television itself. Of course most folks think of the cable gateway with its alphanumeric tuner, but remember the old downconverter from UHF to VHF before the mandated all-channel tuners? The wireless cable service boxes that operate in the 2- to 3GHz range are a close cousin to these old downconverters. Go a little higher in frequency and you enter the world of satellite communications and one more kind of set-top conversation device.

With the advent of digital distribution, a new kind of box has appeared: the integrated receiver-decoder or IRD. It not only receives the signal, but it also decodes the digital packets into something usable by the TV set. Probably the most familiar STBs of these genre are the more than 13 million IRDs associated with Dish and DirecTV

that deliver near studio-quality NTSC and digital pictures to the backs of TV sets. One survey says that over half of the American viewing audience has access to local affiliates of the four major television networks via satellite.

Data transmission is not something new to television either. Whole newspapers, electronic program guides (EPG) and a host of other services have resided in the vertical interval of a number of television signals over the years. They, ular phone customers.

Another service STB manufacturers are interested in is DSL. Pace will be launching a fourth generation STB that will provide access to multichannel digital broadcast television, video-ondemand, high-speed Internet access and other interactive entertainment services over standard telephone lines.

If you think TV over the Internet has to be watched on a PC's monitor, think again. There is no reason why video

America Online, the nation's largest Internet service provider, recently entered the television arena.

of course, needed an STB to both retrieve the information and display it.

Until the FCC clarified the owner restrictions on cable STBs, they were pretty much the property and domain of the cable industry. Digital television extends the architecture possible with STBs even further with data capabilities, not to mention the many other services being contemplated.

Today's STBs come in a variety of features and flavors. When competing for that most valuable piece of property in the home, the top of the TV set, manufacturers must offer as many different features as the public wants and minds of the marketing types and engineers can conjure.

With more than 10 million STBs deployed worldwide, Pace is a leader in developing technology for interactive television services such as e-commerce and video-on-demand and many other types of services. STB manufacturers have also partnered with a number of companies so their STBs allow e-commerce services with such companies as Gameplay, Toyzone, Woolworth's, Carphone Warehouse, Domino's Pizza, Gadget Shop and First Call.

The success this kind of device brings to bear on the market can be found in many examples. Sales through STBs for mass merchandiser Woolworth's averaged \$25 per shopper, compared to only \$9 over the counter. Domino's Pizza claims the technology has generated new customers and that those customers order more often than reg-

and its accompanying audio cannot be fed from a PC to a large-screen monitor. In the past, it only made bad video look even worse. But with new technology on the horizon, the viewer will experience the "studio quality" video often touted by broadcasters.

Alliances and partnerships are essential to today's STB markets. According to a mid-June announcement, Microsoft, DirecTV and Thomson multimedia have joined forces "to make television more personal and interactive." The new system or service has been labeled UltimateTV. The union integrates DBS programming, digital video recording, interactive television and Internet access in one complete package. This STB will allow viewers to watch two Direct DBS shows at the same time with picture-in-picture, watch one show while recording another, and record over 30 hours of digital quality programming for later viewing on their own personal video recorders (PVR). Viewers will have the option to choose interactive television, respond to promotions with the click of a remote, and stay in touch with family and friends by e-mail.

The marriage of satellite bandwidth, two digital tuners and a large hard drive will allow viewers the convenience of accessing both traditional video programming and multimedia information on demand.

The integrated Internet access will allow subscribers to respond to offers with either a click of the remote or a



www.digitalmedianet.com www.aecnewsroom.com www.animationartist.com www.beradio.com www.broadcastengineering.com www.creativelinux.com www.creativemac.com www.dccdesigner.com www.dccworkstation.com www.digitalanimators.com www.digitalcad.com www.digitaldtp.com www.digitalfacility.com www.digitalgamedeveloper.com www.digitalmediaauctions.com www.digitalmediashopper.com www.digitalpostproduction.com www.digitalproducer.com www.digitalprosound.com www.digitalvideoediting.com www.digitalwebcast.com www.dmntv.com www.dtvbuyer.com www.dvda.org www.dvdcreation.com www.dvformat.com www.dvpa.com www.hdtvbuyer.com www.highend2d.com www.highend3d.com www.hollywoodindustry.com www.millimeter.com www.plugincentral.com www.presentationmaster.com www.proaudio.net www.siggraphnews.com www.videosystems.com www.wbeonline.com

Your home in the digital





www.digitalmedianet.com

quick e-mail. New e-mail messages are announced by a red light on the receiver. The system includes digital audio output capability, a standard V.90-capable modem for fast Internet communications and two USB ports. Future support is planned for printers, advanced peripherals and broadband network interfaces, such as external DSL modems.

The platform from Microsoft TV is a universal device that, by its very design, won't become obsolete should you move. It supports worldwide digital-TV broadcast standards, including DVB, ATSC and ARIB. It also supports commonly used Internet standards such as HTML, JavaScript and Dynamic HTML, as well as all interactive content authored according to the Advanced Television Enhancement Forum (ATVEF) specification.

America Online, the nation's largest Internet service provider, recently entered the television arena. As something of a late bloomer in a market that is already somewhat saturated, AOL has started to market a Web TV-type STB,

called AOLTV. The key difference in this new service is that it features the AOL interface for Internet access, complete with interactive program guides, chat sessions and instant messages over TV programs.

America Online and TiVo have formed a three-year alliance in which TiVo will become an AOLTV programming partner, offering subscribers of the WebTV service access to the personal TV offering. AOL also plans to incorporate its service into DirecTV receivers.

The FCC issued an 11th hour stay on proposed Set-Top Rules, giving 45 more days after the July 1 deadline. Because of a growing number of waiver requests, the FCC caved-in and decided to freeze its competitive STB rules, but only for those MSOs that have already made filings saying they can't comply

Japan has proposed its own solutions. In a July 7 announcement, Panasonic, Sony, Hitatchi and Toshiba said they would jointly propose technical specifications for datacasting services using receivers equipped with hard-disk

drives. The trio hopes its standards efforts, initially aimed at unifying multiple digital TV-based services in Japan, could ultimately be extended for use in DTV receivers and even home servers in Europe and the U.S.

The Japanese alliance has discussed ideas for an "e-platform" business model that would "unite the Internet and datacasting" to deliver new services to receivers that were defined by the trio.

Items to be discussed by the group include copy protection, encryption, online billing specifications for reproducing content and copyright protection. The group will also define external interfaces, including the 1394 highspeed serial link.

There is no question that broadband technologies are quickly gaining popularity as consumers demand highspeed Internet access and multimedia offerings. According to Forrester Research, over 27 million users in the U.S. will have high-speed access by 2003, creating \$8 billion in revenues. Meanwhile, broadband access will



broadcast

onscreen onair online

Powerful, production proven, forward thinking.

change partners.

Lead your local market today and tomorrow with Discreet's advanced broadcast solutions. Discreet delivers powerful effects, 3D, real-time graphics, virtual studio, and workgroup editing tools to help build your station's brand and gain a wider audience. And with improved workflow and productivity, artists and editors can create compelling content once, and use it in virtually any medium, from film to HDTV to the web. Make your move to Discreet. It could be the start of a beautiful relationship.

Visit www.discreet.com or call 1.800.869.3504

discreet

Discreet is a trademark of Autodos). Inc. in the USA and/or other countries, All other brand names, product names, or trademarks belong to their respective holders. © Copyright 2000 Autodesk, Inc. All rights reserved

represent half of all access revenues in Europe by the end of 2004, says International Data. Broadband technologies include cable modems, DSL and fixed wireless access. Satellites offer another means of high-speed access, and Hughes Network Systems will soon launch a new version of its satellite Internet service DirecPC that will provide two-way interactivity. Hughes expects that the 8.6 million users of its DirecTV satellite TV service will help DirecPC succeed, as customers upgrade to a combined TV and broadband Internet service.

Meanwhile, AOL is targeting the broadband market through its pending merger with cable giant Time Warner. AOL-Time Warner plans to offer broadband services that will provide multimedia content to 13 million cable households. With such names as WebTV, TiVo, OpenTV, iBeam and others, it is only a matter of time when many of the services and features that are found in today's array of boxes on the tops of TV sets will be combined into one.

Canada looks at DTV

May story on the Canadian 8VSB tests stirred some controversy within that country's Communication Research Center. The center's research manager for television systems and transmission, Bernard Caron, asked to clarify the technical parameters under which the tests were conducted and the results obtained:

Early in 2000, CRC carried out tests in the laboratory and in the field to evaluate the performance of 8VSB digital television transmission in collaboration with members of Canadian Digital Television (CDTV) and support from Industry Canada. The results of the laboratory tests have confirmed that the performance of newer generation 8VSB receivers is improving. In particular, the best receiver could operate with multipath signals as high as the main signal (0dB ghost). The weaknesses identified were the sensitivity of the receivers to the phase of the multipath and the need to increase the robustness of their adaptive equalizers to pre-ghosts.

Outdoor tests were done at 50 sites using signals transmitted in Ottawa on Channel 67 for DTV and 65 for NTSC. The DTV signal could not be received at only four of these sites due to a combination of low field strength (Carrier-to-noise ratio between 9.1and 17.3dB) and strong multipath. The NTSC reception was also very poor with an ITU-R rating of only 1 or 1.5 on the ITU-R quality scale of 5. No DTV signal could be received at 14 of the 46 indoor test sites when using an active antenna (32dB gain) and at 17 of these sites using a passive antenna. A combination of multipath and low field strength (Carrier-to-noise ratio between 4- and 20dB) was responsible for the reception problems at more than 75 percent of these sites. It should be noted that NTSC reception was also quite poor (ITU-R rating between 0.5 and 2.5) at these sites. Further tests are now underway at CRC to collect more information on multipath characteristics and on indoor reception problems.



In the heart of Digital Broadcast



Wavetek Wandel Goltermann offers a full range of innovative test and supervision solutions for world-class support of all the players in digital-TV provision.

Our objective... to provide our customers with complete control over all MPEG multiplex parameters and components.

Our Digital Broadcast Test Solutions

enable faster time-to-market for developers, quicker troubleshooting in the field, easier system integration and maximum uptime of Digital Broadcast services, to the benefit of the end-customers. Employing 2600 people worldwide, Wavetek Wandel Goltermann is a leading provider of a global range of communications test equipment and systems for *Telecom, Datacom, Cable* and *Digital Broadcast* infrastructures.

For more information or the free evaluation software, contact us at:

(858) 715 7053

or visit our Web site at:

mpeg.wwgsolutions.com
Also you can contact us at:

mpeg@wwgsolutions.com



FCC Update

SHVIA update

BY HARRY MARTIN



The FCC is implementing the Satellite Home Viewers Improvement Act (SHVIA), which revises both the Communications Act and the Copyright Act to provide for direct-to-home satellite transmission of TV stations' signals in their local markets and the transmission of distant signals into "unserved" areas. The FCC's current SHVIA initiatives are:

- Improvement of the ILLR predictive model. The Individual Location Longley-Rice (ILLR) computer model was created to predict whether households are served or unserved for the purposes of SHVIA by determining their ability to receive over-the-air broadcast signals. The Commission claims the prediction technique in ILLR has been improved by taking into account vegetation and other land cover using the U.S. Geological Survey's land use and land cover database. It anticipates improving the predicted model further as additional data becomes available.
- Designation of entity for signal testing. Under SHVIA, broadcast stations may grant waivers to satellite subscribers who are ineligible to receive distant signals via satellite because they have been predicted to be able to receive local network station

Dateline

On or before Oct. 1, television stations in Florida, Puerto Rico and the Virgin Islands must file with the FCC their initial EEO Statements of Compliance (FCC Form 397). Sept. 30 is the deadline for all stations to file their annual employment reports (FCC Form 395-B). Annual regulatory fees will be due in mid-September.

signals off the air. If their waiver is denied, consumers can request a test of the actual signal strength received at their homes. If the broadcast station and satellite provider cannot agree on who should conduct the test, the American Radio Relay League (ARRL) will make the determination. The ARRL was assigned that role because it has no commercial connection with the delivery of television services and its members are engaged in activities related to the measurement of radio field intensity.

• Satellite "must-carry." Through Dec. 31, 2001, satellite carriers may retransmit TV broadcast signals on a station-by-station basis, with the consent of the broadcaster. This is a transition period intended to provide the satellite carriers with time to begin providing local signals into local markets ("local-into-local").

However, as of Jan. 1, 2002, each satellite carrier carrying the signal of any television station in a market must carry upon request the signals of all television stations in that market.

The Commission seeks comments on a number of issues arising from the enactment of the satellite must-carry. While it appears to be Congress' intent to make satellite must-carry the equivalent of cable must-carry, there are differences between the actual operation of the two services. Cable operators distribute programming from local headends, while satellite operators tend to have fewer, more regional or national uplink facilities. Satellite carriers have no legal obligation to have a basic service tier, nor are they required to place broadcast stations in any particular channel position. However, satellite carriers are required to position local broadcast stations on contiguous channels. Thus, the Commission asks whether satellite carriers should be

required to notify all local broadcast stations in a particular market of their right to must-carry once any local station is being carried. It asks whether markets for satellite carriage purposes should be identical to markets for cable must-carry, including markets modified by petition. The Commission also asks about the costs and locations of satellite uplink facilities and the nature of a high-quality signal to be delivered to such facilities. Another question is whether satellite carriers should be required to carry both the analog and digital signals of the same station during the DTV transition.

Facility identification numbers

The FCC wants broadcasters filing applications and reports with the agency to include the "Facility Identification Number" of each station.

A facility identification number is a unique number assigned by the FCC to each AM, FM, TV, translator and booster station. This number is being employed to provide an unvarying cross-reference between various databases at the Commission, and to minimize discrepancies caused by call sign or facilities changes. Facility ID numbers are now required on most FCC forms and on all correspondence.

To access your Facility ID, log on to the FCC's website (www.fcc.gov.), click on "Bureaus and Offices," then "Mass Media" (in the left-hand box), then "CDBS Public Access," and then "Search for Station Information." Only your call letters need be entered to access your Facility ID number.

Harry C. Martin is an attorney with Hetcher, Heald & Hildreth PLC, Arlington, VA.



Send questions and comments to: harry_martin@intertec.com

IN THE RACE FOR BETTER LENS TECHNOLOGY, WE'VE OUTDISTANCED THE COMPETITION.



INTRODUCING THE 86x FIELD ZOOM WITH IMAGE STABILIZER.

With the introduction of the 86X, Canon and their customers finish first...again. The longest lens ever for HDTV and SDTV, the XJ86x9.3 BIE D is also the first long lens with Image Stabilization. By comparison, the competition finished far behind.

But that's nothing new, considering that Canon was also the first to introduce Internal Focus technology; the first and only broadcast lens company to introduce Image Stabilization technology; the first to use digital technologies in lens control; and much more.

Of course, if you're a Canon customer, impressive firsts are nothing new. They simply re-affirm that you're buying the best. They also provide some serious reasons for everyone to consider buying the technology and support leader. At Canon, we go the distance.

Zoom Ratio	86X with Image stabilizer
Range of Focal Length	9.3-800mm
(with Extender)	(18.6-1600mm)
Maximum Relative Aperture	1:1.7 9.3-340mm 1:4.0 at 800mm
(with Extender)	(1:3.4 18.6-680mmm) (1:8.0 at 1600mm)
M.O.D. (from image	ge plane) 3m
Weight	51.8lb (23.5kg)
Same size and weight as o	atabaland Cald Issa

Maximize Your Camera's Performance.

For more info: Call 1-800-321-HDTV

(In Canada: 905-795-2012) http://www.canonbroadcast.com



Expert's Corner/Vendor Views

The great modulation debate?

BY BRAD DICK, EDITOR

The intensity of the debate between the 8VSB and COFDM camps has grown exponentially in the past few months. With claims and counterclaims, both parties have made their case, sometimes behind the closed doors of ATSC committee meetings and in forums where there's usually a lot more fluff than substance. So, this month we decided to pose a key question to both camps in an effort to bring some clarity to the question on what 8VSB's adoption would mean to

consumers. What should have been an easy assignment for all parties, proved too big a challenge for the 8VSB camp.

Given first shot at the question was the father of the technology, the ATSC. After all, 8VSB was its recommendation in the first place. The group's executive director, Mark Richer, was contacted and asked to respond to the question. While he offered to "write a piece on the activities of the ATSC," he declined to answer the specific question. Then we

asked Frank Emory, Motorola, a member of the ATSC subcommittee on 8VSB technology and intimately involved in its current reexamination. No

response. Two other individuals involved with either the ATSC directly or publicly supportive of 8VSB were asked and both declined. OK, if the technology's main proponents won't respond, how about a manufacturer of 8VSB equipment?

Harris was asked provide a written response, but they too declined. It looks like someone sent word to the ATSC crowd to hunker down and shut up.

In an effort to provide readers with a sense of the 8VSB position, we have included comments from two witnesses' prepared testimony on DTV before the House Subcommittee on Telecommunications, Trade and Consumer Protection.

Noted COFDM and DVB advocate Dermot Nolan responded to *Broadcast Engineering's* request for a statement of the case for COFDM.



The case for COFDM

The current U.S. DTV disaster has its roots in a fatally flawed commercial



process and the earlier HDTV standards wars between Europe, Japan and the

U.S. in the 1980s. In 1992, Europe's analog HDTV strategy lay ruined with the U.S. having proposed an all-digital HDTV system and Japan's Hivision analog HDTV system heading to commercial disaster. Europe dusted itself down, and the compass was reset for a marketled approach to digital television. The DVB (Digital Video Broadcasting) group formed in 1993, initially with European members, and later expanded to a global franchise. This sequence of events is critical to understanding the perilous position in which ATSC now finds itself.

What could be called a backstairs deal between the main U.S. DTV system proponents led to the ATSC standard. Zenith contributed the 8VSB transmission standard, selected in preference to QAM and a much more primitive version

of COFDM than today's DVB-T system. U.S. voices arguing for COFDM commercialization were overruled by a cozy crony capitalism deal between the proponents and the FCC. All concerned in the ATSC assumed, without the benefit of real-world consumer-level testing. that 8VSB receivability would be relatively straightforward. This turned out to be a fatally flawed assumption and later proved central in assessing the commercial viability of ATSC. Without easy robust reliable receivability across all classes of antenna system (fixed outdoor, portable indoor and mobile) a DTV system is DOA at the consumer and commercial level. Simple DTV receivability is economically indispensible.

Work began in 1993 on the DVB-T digital terrestrial television system. The Europeans, having tested and discarded single carrier systems, were undaunted by the (at the time) perceived complexity in COFDM silicon instantiations. In 1993-1997, the DVB-T standard was defined, developed and implemented. Two years of real-world field-testing

took place throughout Europe before finalization in December 1997. Around 2000 man years were required to commercialize the DVB-T/COFDM system.

There is a major structural difference between DVB-T and ATSC: DVB-T was designed against a set of flexible and extensible broadcaster requirements formulated in 1994 and subsequently extended in a backwards compatible manner. This is ironic given that the ATSC RF Group only began defining broadcaster requirements seven years after the system was chosen. The ATSC Broadcasters Requirements, now circulating in the public domain, are a subset of those used in the implementation of DVB-T six years ago.

Attempts to retrofit commercial requirements against preselected technologies usually end in failure, as opposed to the relative successes of a bottom-up design to meet the requirements. This fundamentally explains why the DVB-T/COFDM system has been an instant commercial success: it meets the requirements for 21st century DTV broadcasting including HDTV, reliable

the future of broadcasting

Newsroom

Syndication

Promo Depi

Local Programmin

Neb Site

we're ready, are you?

We have the nonlinear editing system, the media transfer tool, the data management tool, the streaming media publisher - and the intelligent backbone to make it all work seamlessly. Start with a single NewsCutter® editing system or begin building your full infrastructure today.

To learn more about our scaleable broadcast environment, call 800-949-AVID (2843) for a consultation.

www.avid.com

Circle (112) on Free Info Card

Avid

indoor reception, hierarchical broadcasting and the sensational service innovation, perfect mobile digital television. Unlike the ATSC, it is a turnkey DTV system with standards fully implemented for conditional access, databroadcasting, interoperability with other digital television platforms, interactive services, and its fully operational DVB-SI system is a superior version of the ATSC PSIP system.

Initial perceptions widely held in 1997-98, that ATSC would dominate globally, were shattered when Australia threw out ATSC in a straight shoot-out with DVB-T. Australia's main reason for the choice was COFDM's famously robust reliable receivability. Three further ATSC defeats followed around the world in straight shoot-outs with COFDM in Brazil, India and Singapore.

Sinclair Broadcasting Group's U.S. DTV receivability campaign initiated in 1998, initially viewed with irritation by ATSC, exploded in ATSC's face with several very public demonstrations of 8VSB's shortcomings. The sheer firepower of the DVB-T COFDM system was demonstrated in the U.S., in 6Mhz channels, on several occasions in the period 1999-2000

with ever more devastating effect. This culminated in the NAB2000 hierarchical indoor HDTV/mobile DTV demonstration by DVB and Sinclair, showing the operational DVB-T system towered over ATSC as a broadcaster and consumerfriendly DTV system for this century.

Defection of ABC and NBC from the 8VSB camp in their (in)famous letter to the FCC in which they stated "8VSB does not provide reliable reception for our viewers" was almost the most devastating attack of all. This was topped by the Brazilian ABERT/SET final report on ATSC and COFDM DTV, which observed clinically, "The ATSC system does not fulfill the technical requirements for the continuity of the television broadcasting service."

Internationally, these developments have shattered the commercial prospects for ATSC/8VSB. Argentina, originally an ATSC adopter, cancelled the decision in April 2000 and now joins the COFDM camp. Brazil, having thrown out 8VSB, is now choosing between DVB-T and the upstart prototype ISDB-T system — essentially a Japanese DVB-T copy with some added bells and whistles. In South America there is a DTV certainty: the future is COFDM.

Globally, DVB-T now addresses markets of over 50 percent of all television households worldwide. It enjoys unprecedented economies of scale and scope, fully supports 6-, 7- and 8MHz RF environments, and over 1 million DVB-T/ COFDM chips have been shipped, compared with perhaps 35,000 8VSB chips. The DVB-T system has critical economic mass and is positioned for a grandslam victory over its rivals.

Pressure for adoption of an Americanized DVB-T system will intensify given the choice is between a pragmatic, practical and proven DVB-T system and the undelivered, unquantified and uncertain future promises of ATSC. Economics and technical superiority dictates that COFDM, exiled for almost three decades, will in all probability return home to its U.S. birthplace to a hero's welcome from broadcasters and consumers. Thereafter, I fully expect American entrepreneurial ingenuity will relaunch DTV as a viable commercial, competitive and consumer proposition.

Dermot Nolan is a director of Telecommunications and Broadcast Services in the UK.

The case for 8VSB

From written presentations at the July 25 House subcommittee hearings on DTV:

• Matt Miller, president and CEO, **NxtWave Communications:**

"DTV broadcast signals already reach 60 percent of American households. 143 broadcast stations serving 50 markets are broadcasting over the air digital signals...

DTV manufacturers already have introduced a wide variety of DTV products. More than 100 models of DTV products — including fully integrated HDTV receivers, high resolution DTV monitors and digital set-top converter boxes — are currently available at hundreds of retail outlets across the country. Importantly, prices for DTV consumer equipment have decreased by up to 50 percent in the past year...

Delay harms consumer Interests... Delay engendered by a standards debate will confuse the marketplace and impede the provision of improved and new services to consumers and chill further DTV innovation and cost cutting efforts...

Concerns regarding the capabilities of the DTV standard are misguided and do not warrant reopening the decade-long standard-setting debate. The FCC, when unanimously rejecting Sinclair's Petition to permit the use of a second, non-compatible DTV transmission standard, correctly found that difficulties with respect to indoor reception reflect deficiencies in early generation DTV receiver technology, not the DTV standard itself. This is the critical distinction to be made. Recent field tests conducted by, among others, CBS, NxtWaveandthe FCCallhave shown that these technical issues have been largely resolved. Reopening the DTV standard debate would delay rollout by years. ...

Although many broadcasters are transmitting a digital signal, unfortunately much of the programming is not digital high definition. ... The dearth of free, over-the-air HDTV programming is perhaps the greatest threat to the DTV transition, as it threatens to dampen consumer interest and investment in DTV, slow DTV equipment penetration, and delay the reclamation of broadcasters' analog spectrum."


• Dale Hatfield, chief, office of engineering and technology, FCC:

"The Commission's Advisory Committee on Advanced Television Service, a group selected to represent the interests of broadcasters and others in this matter, chose the 8VSB system as the modulation method that would best allow achievement of these goals. This choice was made after a long and thorough process of laboratory and field testing and subsequent evaluation that found 8VSB superior to other modulation technologies, including COFDM....

I believe that a mid-course change to introduce a new modulation technology at this late date could lead to lengthy and unacceptable delays in the DTV transition process and could undermine the service replication and interference goals on which the DTV transition is based. Notwithstanding the arguments and claims of the COFDM proponents that allowing optional use of COFDM could be accomplished quickly, any changes to the DTV transmission standard that would necessitate revisions to the DTV Table of Allotments could result in



MEDIA WITHOUT BOUNDS.TM



WHEN YOU DIVE INTO AN UNCERTAIN FUTURE, MAKE SURE YOU DO IT FROM A SECURE PLATFORM.

Changing delivery systems. Proliferating standards. Asset management for any content, any time, any place. These are just a few of the rapidly emerging demands that can sink most video servers. Good thing the Profile* XP Media Platform¹¹⁴ does much more than traditional video servers. The Profile XP features an advanced architecture capable of handling formats from SD and HD to the Internet for the ultimate in future-proofing. All combined with the world's most powerful digital media software platform that makes asset management a snap. And the Profile XP's built-in redundancies have zero tolerance for failure.

Of course, you'd expect nothing less from the company that invented both the video server and the next-generation media platform. Maybe that's why more broadcast and video professionals in more places throughout the world rely on Profile and the Grass Valley Group to produce, manage and deliver media content. So come on in, the future feels great. www.grassyalleygroup.com/MediaPlatforms

years of delay in the DTV transition process. Such a delay would, at best, be unfortunate for broadcasters and the viewing public, and could lead to uncertainty that might jeopardize the ultimate success of the transition.

As you know, in February the Commission denied the Sinclair Broadcasting Group's request that that we modify our rules to allow broadcasters to transmit DTV signals using COFDM modulation in addition to the current Advanced Television System Committee (ATSC) 8VSB modulation standard. Sinclair had raised questions regarding the adequacy of 8VSB reception with simple indoor antennas in a station's core business area under complex multipath conditions. The Commission noted that it believed that what Sinclair had highlighted was a shortcoming of early DTV receiver implementation, rather than any basic flaw in the ATSC standard or an indication that replication of existing analog service is unachievable with the 8VSB standard. ...

I am also concerned that one of the primary motivations behind this review of the DTV standard by some members of the broadcast industry appears to be


a purported advantage of COFDM to provide portable and mobile services — rather than any ability of COFDM to provide improved or enhanced television broadcast service. I believe that this raises fundamental issues regarding the intent of Congress and the Commission's rules providing broadcasters with a free second channel for DTV operations.


Consistent with the direction of Congress, the Commission gave each broadcaster temporary use of an extra 6MHz of spectrum for the DTV transition and it is intended that stations use this resource principally for television broadcasting...

It is the mandate of Congress and the desire of the American people that the principal service of broadcast television remain the provision of free video programming to television viewers, and broadcasters need to plan for the digital transition in accordance with this purpose. To the extent that some broadcasters may desire to enter the market for the provision of mobile services, they can do so by acquiring licenses in the newly reallocated spectrum at 700Mhz or some other spectrum that is allocated for mobile services.

Any efforts by broadcasters to reallocate their spectrum to new mobile data services at the expense of free, over-the-air television raises serious questions as to whether broadcasters would be operating in a manner consistent with the purpose for which Congress made available to them a second digital license for free...

I do not oppose efforts to reconfirm that 8VSB operates as designed to replicate NTSC. Nor do I oppose efforts to improve the 8VSB standard to permit reception even where NTSC service is not available today. However, these efforts should be focused on performance attributes that are relevant to digital television broadcasting and are consistent with the goals established by the Congress and the Commission for DTV. In particular, any efforts by the broadcast industry should ensure that no changes would be required to the DTV Table of Allotments. In addition, they should adhere to our service replication and minimum interference goals to ensure that the American public will not be deprived of free, over-the-air television service.







BARCO Communication Systems • Argentina tel. +54 1 855 3357 • Australia tel. +61 3 9646 5833 • Belgium tel. +32 56 23 32 11

Brazil tel. +55 11 822 16 56 • China (Beijing) tel. +86 10 6526 8002 • Israel tel. +972 9 955 6444 • Japan tel. +81 3 5950 8100 • Malaysia tel. +60 3 7156 788

Mexico tel. +52 5 211 64 92 • Russia tel. +7 095 785 52 63 • The Netherlands tel. +31 30 634 0422 • United Kingdom tel. +44 118 926 4091

USA tel. +1 770 590 3600 / toll free 1 800 992 5016

Web site: http://www.barco.com • E-mail: sales.bcs@barco.com

Circle (115) on Free Info Card

Digital Handbook

Transition to Digital

Sampling

BY MICHAEL ROBIN



A transmission medium can be used to carry out the transmission of the electrical signal from one point to another. The simplest point-to-point signal transmission medium is an electrical cable. Inherent cumulative losses and signal distortions introduced by the cable limit the length of cable that can be used to transmit electrical signals.

The need for long distance as well as wide-area electrical signal distribution has resulted in the development of the modulation concept. Modulation

consists of varying certain characteristics of a high frequency carrier, such as its amplitude or frequency, in proportion to the electrical signal amplitude. The carrier frequency is considerably higher baseband frequency. AM is vulnerable to noise as well as linear and nonlinear distortions. FM is superior in terms of SNR and distortions but requires a transmission bandwidth equal to several times 2Fmax.

Modulation consists of varying certain characteristics of a high frequency carrier.

than the original baseband signal. A direct consequence is the fact that the modulating (baseband) signal now results in a modulated carrier and its sidebands, with a total bandwidth which is a small percentage of the carrier frequency (i.e. 6MHz bandwidth vs. 500MHz carrier).

The two popular analog modulation concepts are amplitude modulation (AM) and frequency modulation (FM). AM is a relatively efficient transmission method. Its transmitted bandwidth is equal to 2Fmax, where Fmax is the maximum

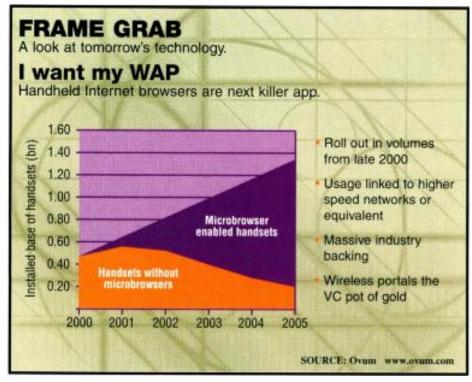
Many analog signal distribution difficulties can be eliminated if the analog signal is digitized prior to modulation and transmission. The robustness of the digital signal is offset by the extremely wide bandwidth required for signal distribution and transmission. However, unlike analog AM and FM, bit-rate reduction techniques, such as MPEG, can be used to substantially reduce the digital signal bandwidth. This article examines some of the basic analog-to-digitalconversionconcepts with an emphasis on the sampling concept.

The conversion of an analog electrical signal to its digital representation involves two inseparable processes: the periodic sampling of the analog signal and the digital representation of the sampled waveform.

The sampling concept

The sampling of an analog signal consists of checking signal amplitude at regular intervals (T). Shannon/Nyquist stipulates that the sampling frequency, Fs = 1/T, be at least twice the maximum baseband frequency $Fs \ge 2F$ max.

Figure 1 shows the sampling mechanism of a sine wave. The amplitude of the sampled sine wave is measured at constant time intervals (T). The amplitude of the samples is modulated by the sampled frequency resulting in a process of pulse amplitude modulation (PAM).



THE OMNEON VIDEO AREA NETWORK

601 HD DV MPEG AAF AES IP Data



EEE 1394 SDI/SDTI Ethernet RS422 Fiber

The Integrated Networking and Storage Infrastructure for New Media

Now a digital networking and storage infrastructure delivers the *flexibility* to connect all the leading distribution, production and media management technologies via standard networks to a scalable resource of multi-format storage; the *scalability* to provide more bandwidth in more formats to more channels and production suites than ever before; and *compatibility* to integrate seamlessly with current systems for easy upgrades today, while equipping your operation for the future. The performance of OMNEON'S VIDEO AREA NETWORK sets a new value standard for the industry. The unparalleled functionality makes the VIDEO AREA NETWORK the ideal networking and storage infrastructure for the digital television marketplace.

Featuring

Data-type Independence - Supports MPEG, DV, AES/EBU, ITU 601, Metadata, HD, AAF/QuickTime™, IP Data Linear Scalability - Scales smoothly to hundreds of distribution channels and thousands of hours of storage Shared Storage Productivity - Enables collaborative production and distribution in multiple formats Open Platform Compatibility - Works with transmission, production, media management and Internet applications Reduced Cost-of-Ownership - Lowers acquisition cost and operational and maintenance costs Reliability - Offers both system-level and critical component redundancy Increased Profitability - Provides flexibility to utilize existing assets and expand into new revenue generating services

www.Omneon.com

Figure 2 shows an ideal spectrum of a PAM process where $F_s = 2F_b$ and F_b is the baseband spectrum. The PAM spectrum resembles an AM spectrum except that, in addition to the Fs carrier and its sidebands, there are spectral components at multiples of Fs. In the real world the baseband spectrum exceeds 1/2Fs. To avoid the

generation of spurious responses, known as aliasing, the baseband spectrum has to be limited to less than 1/ 2Fs through the use of a well-designed, brick-wall low-pass filter. A good lowpass filter features a sharp cutoff while avoiding passband ripple effects and high frequency group delays, which degrade the analog signal characteristics resulting in unacceptable performance.

Figure 3 shows an example of a sine wave F sampled at 1.33 times its frequency. This results in an insufficient number of samples and the original waveform cannot be reconstructed. The dotted line represents the recon-

> structed sine wave with a frequency of F/3.

Figure 4 shows the PAM spectrum where Fs<2Fb. The result is the lower sideband of Fsoverlaps the baseband Fb resulting in aliasing. A similar situation exists with the harmonics of Fs and their sidebands. which are also overlapping. The aliasing components of

the PAM spectrum result in audible or visible (as the case may be) spurious low frequency spectral components, which cannot be eliminated.

Figure 5 shows the PAM spectrum of a sampled filtered baseband signal. Note that Fs>2Fb to allow the design of realizable and cost-effective lowpass filters with minimum ripple and high frequency group-delay.

PAM results in a sequence of pulses whose amplitude is proportional to the amplitude of the sampled analog signal at the sampling instant. The process of pulse code modulation (PCM) helps represent the amplitudes of the successive samples of the analog waveform with binary integers. Thus an infinite number of possible pulse amplitude values are converted to a finite number of discrete levels, Q according to the expression $Q = 2^n$, where n is the number of bits per sample. Video signals are sampled with a resolution of eight or 10 bits per sample. Audio signals are sampled with a resolution of 16 bits per sample (CD format) and between 20 and 24 in studio productions. Once in binary form, the numbers are transmitted as on (1) and off (0) pulses. Each sequence of pulses is a code for a sample amplitude, hence the name pulse code modulation.

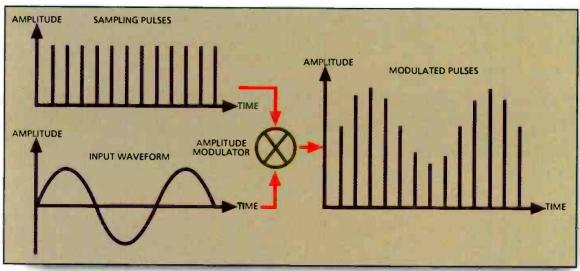


Figure 1: The sampling process results in pulse amplitude modulation (PAM).

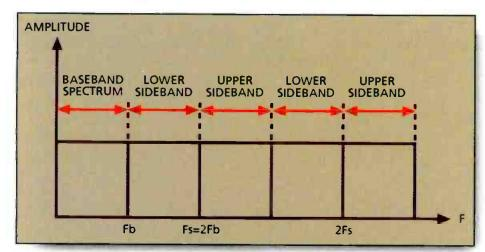


Figure 2: The ideal spectrum of a sampled baseband signal includes the baseband spectrum as well as upper and lower sidebands around 2Fb and 2Fs.

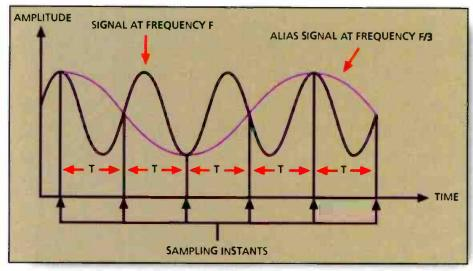


Figure 3: Sampling a sine wave with a sample rate of 1.33 times its frequency (F) results in an alias signal at F/3.



Hit the air instantly while your rivals crash and burn. Thanks to Leitch, now you can record multiple feeds, browse and edit as you record, and play back instantly with BrowseCutter™, Instant Online™ and NEWSFlash™ — our digital newsroom.

The instant news makes impact, you have to be ready to launch your crew into the action. The first one on air is reporting the news; everyone else is just reporting history. As every second passes, you're in danger of missing your target. Leitch's news server ensures that you never crash and burn by supplying direct, unrestricted access to our V-SAN — the Video Storage Area Network. Your crew can simultaneously record multiple feeds, edit complete packages and instantly play to air. In no



time you'll be shaping stories that once remained up in the air. Your crew will be on the air before the competition loads its tapes. It's all possible with NEWSFlash[™], the only 'in-the-server' Non-Linear Editor designed specifically for quick, hard news. And you can simultaneously attack with a fully armed squadron using BrowseCutter[™] and Instant Online[™], a complete set of ammunition allowing for browse, edit and instant story to rundown conformance of digital video and audio content right from the journalist's computer desktop. The sky's the limit with Leitch's integrated news system. Call 800-231-9673 for more information or visit our website at www.leitch.com.



Using NEWSFlash[™] and Instant Online[™] newsroom generals can coordinate with outside forces using the following compatible newsroom interfaces: ANN, AvStar, Comprompter, DCM, ENPS, Generation Technologies and Newstar

International/Canada +1 (416) 445 9640 Europe +44 (0) 1483 591000 U.S.A. East +1 (800) 231 9673, U.S.A. West +1 (888) 843 7004 Latin America +1 (305) 591 0611 Brazil +55 (11) 3151 5093 Hong Kong +(852) 2776 0628 Japan +81 (3) 5423 3631 Australia +61 (2) 9939 3355



www.leitch.com

Sampling video signals

The sampling of analog video signals requires that the sampling frequency be a multiple of a significant analog video frequency such as Fh (horizontal scanning frequency) or Fsc (chrominance subcarrier frequency). This allows the easy generation of the sampling frequency. Early digital video equipment sampled composite NTSC or PAL video signals using a derived sampling frequency of 3Fsc (10.74MHz in NTSC and 13.29MHz for PAL). Later approaches sampled composite video signals at 4Fsc (14.3MHz in NTSC and 17.7MHz in PAL). Some compositedigital videotape recorders such as the D2 and the D3 digital videotape format enjoyed some popularity, mainly in North America, as black box re-

placements for obsolete quad and helical analog VTRs.

An international effort towards digital video standardization resulted in the ITU.B R601 component digital standard. Here analog luminance (E'y) and scaled color-difference (E'CB and E'CK) are separately sampled to generate Y, CB and CR digital signals. The chosen sampling frequencies are a multiple of the horizontal scanning frequency Fh of both the 525/60 and 625/50

scanning formats as well as of 3.375MHz, the lowest sampling frequency. This resulted in a family of standard definition (SDTV) component digital formats known as 4:4:4, 4:2:2 and 4:1:1, where the 1 factor identifies the lowest sampling frequency of 3.375MHz. The most popular studio equipment sampling strategy is

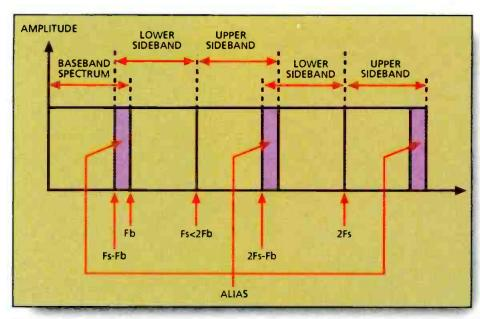


Figure 4: Spectrum view of aliasing caused by the use of a low sampling frequency. Aliasing occurs when the sidebands overlap.

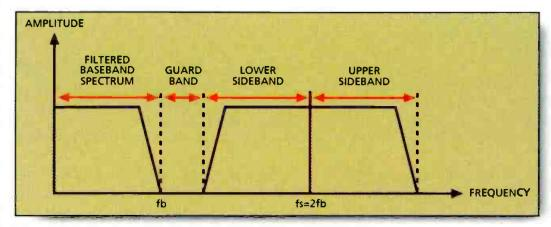


Figure 5: The spectrum of a sampled and filtered baseband signal.

The chosen sampling frequencies result in an integer and equal number of sample periods during the active line interval for both SD scanning formats. A similar approach is used for the high definition formats. Here the sampling strategy follows the SD concept of sampling the Y signal at twice the sampling

use of both sampling frequencies in a studio environment requires sample-rate converters. In addition, the audio sampling frequency has to be coherent (derived from the same master clock) with the video sampling frequencies. Unlike digital video, the audio low-pass antialiasing filters are not specified but left at the discretion of the equipment manufacturer. Among the methods manufacturers used to reduce the possible occurrence of aliasing is oversampling of the analog audio signals at multiples of 48kHz.

We have examined some of the aspects of sampling of analog signals. Because sampling is the first step in the analog-to-digital conversion, its performance directly affects the performance of the whole digital system following it.

The HD sampling strategies are colloquially, and incorrectly, referred to as 4:2:2.

4:2:2 resulting in Fs = 13.5MHz (4 x 3.375 MHz) for Y and Fs = 6.75MHz (2 x 3.375 MHz) for each of the color difference signals. The characteristics of the low-pass anti-aliasing filters are tightly specified and controlled resulting in superior performance. A component digital VTR, the D1 format, was the first practical application of the component digital standard, which, incorrectly, is sometimes referred to as the D1 standard.

frequency of the C_B and C_R signals. The HD sampling strategies are colloquially, and incorrectly, referred to as 4:2:2. In a future series of articles the characteristics of the various HD scanning formats will be examined in detail.

Audio signal sampling

There are two preferred sampling frequencies: 44.1kHz used for CDs and 48kHz used for studio productions. The

Michael Robin, former engineer with the Canadian Broadcasting Corporation engineering headquarters, is an independent broadcast consultant in Montreal, Canada. He is the coauthor of Digital Television Fundamentals, published by McGraw-Hill.

DOES YOUR PROFESSIONAL ATSC RECEIVER DO THESE?

Inputs:

RF CH2 - CH69 DVB-ASI DVB-SPI (LVDS) SMPTE-310M

Outputs:

DVB-ASI
DVB-SPI (LVDS)
SMPTE-310M
ATSC Video Decoding To 60MBPS
RGBHV (1080i, 720p, 480p, 480i)
HD-SDI Option (SMPTE-292m)
NTSC (SDI, S-Video, BNC)
AC-3 Audio (XLR)
Analog Audio L&R (XLR)
VGA Monitor
PSIP Display
EPG Display





Telecommunications, inc.

15501 San Fernando Mission Blvd. Ste 100 Mission Hills, Ca 91345 Phone (818) 361-2248 Fax (818) 270-2010 e-mail: sales@ktechtelecom.com web: www.ktechtelecom.com

Computers & Networks

Fibre Channel storage

BY BRAD GILMER



The promise of Fibre Channel storage is, that by using a high-speed networking technology, you can easily connect a wide variety of storage devices to your server and you can share content stored on these storage devices. Much of this promise has been delivered, but there are still some issues to be resolved.

For many years, storage devices were an integral part of the server itself. Typically, servers were connected to disk drives using IDE or SCSI interfaces. On very fast computers, Ultra Wide SCSI was used to increase transfer rate. The problem with this approach was that it is limited by the constraints of either IDE or SCSI (limited cable distance and a limited number of available drives), and that it did not allow efficient sharing of high-bandwidth data such as video.

Fibre Channel leverages off existing technology. It allows manufacturers to continue using SCSI software commands while replacing the limited IDE or SCSI physical layer with a new architecture. Before we get into a discussion of Fibre Channel storage, let's review some basics. The Fibre Channel Association defines Fibre Channel as follows:

"Fibre Channel is a one gigabit per second data transfer interface technology that maps several common transport protocols including IP and SCSI, allowing it to merge high-speed I/O and networking functionality in a single connectivity technology. Fibre Channel is an open standard as defined by ANSI and OSI standards and operates over copper and fiber optic cabling at distances of up to 10 kilometers. It is unique in its support of multiple inter-operable topologies including point-to-point, arbitrated loop and switching and it offers several qualities of service for network optimization. With its large packet sizes, Fibre Channel is ideal for storage, video, graphics, and mass data transfer applications."

Within this definition you will find several key concepts. First, Fibre Channel allows three common topologies; point-to-point, arbitrated loop and switched. Second, it allows designers to employ two very common protocols, IP and SCSI. This allows manufacturers

nected back-to-back. No hubs or other control devices are needed. Costs are low, installation is simple, bandwidth on the network is well defined and control/interoperability issues are limited, so resolving technical issues is a breeze. The next step up in Fibre Channel

Fibre Channel block sizes are very large, providing a good match with the large file sizes typically found in video.

to easily migrate existing products that are either IP- or SCSI-based to Fibre Channel. Finally, unlike ATM, Fibre Channel block sizes are quite large, providing a good match with the large file sizes typically found in video.

Topologies

Point-to-point is the simplest and least expensive topology to implement. It is also self-explanatory. In an equipment pair, the Fibre Channel Gigabit Linking Modules (GLMs) are con-

topology is the Fibre Channel arbitrated loop (FC-AL). (See Figure 1.) FC-AL has several advantages. As with point-to-point, it is low cost, and external hardware is not required. In small configurations it is simple. For that reason, it is easy to troubleshoot. It is also expandable, with up to 126 devices per loop. Single-loop FC-AL does have some problems though. First, it is prone to failure. Because it is a single loop, a break anywhere in this loop crashes the entire network. Second, in a single-loop

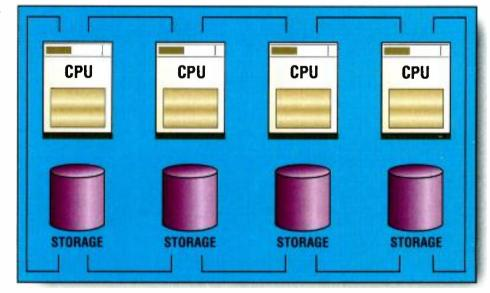
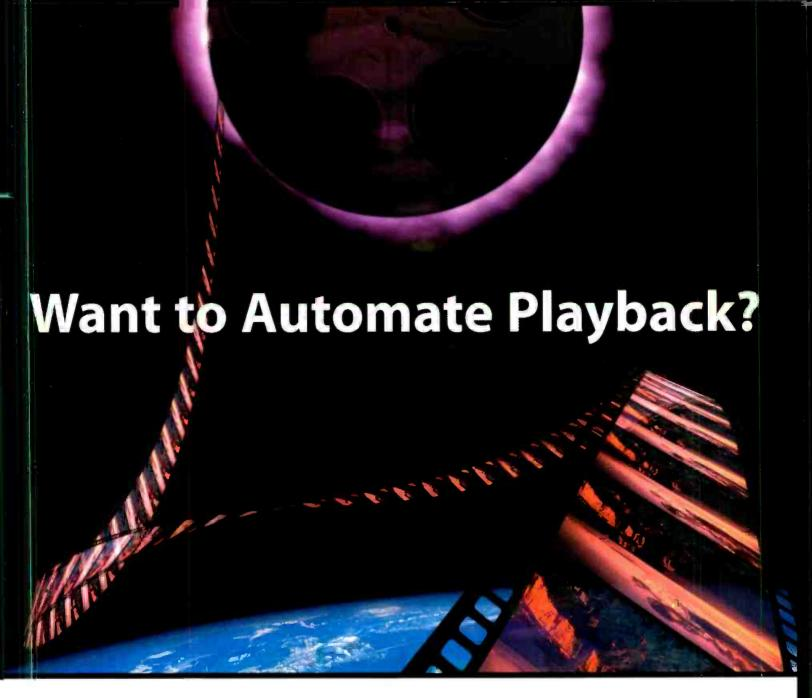


Figure 1. Fibre Channel Arbitrated Loop (FC-AL) systems can employ a single-(shown) or double-loop. Single-loop systems are low-cost and easy to troubleshoot. Dual-loop configurations are more complex, but also more robust.



New Inscriber® E-Clips™

VIDEO CLIP SEQUENCER

- Edit multiple playlists of clip and live events even as they play
- Schedule playback with a time of day clock or GPI trigger
- Manage capture and playback sources from a single E-Clips system*
- Load or capture files from any NLE system that produces Matrox[®] AVI files
- Overlay logo and time of day
- Generate automatic logs for all playback events
- Control external VTR using the VLAN protocol or DigiVTR™



Inscriber E-Clips is ideal for Music, News, Sports, Weather, Corporate Presentations, Commercial Insertion and for other on-air 24 hour broadcast sequenced clip playback applications. *(with appropriate video hardware)



SEE INSCRIBER AT IBC, STAND 7.841

Circle (119) on Free Info Card

POWERFUL TELEVISION GRAPHICS TOOLS

THE MEET IS A REGISTRED TATEMAND AND ECLIPTIFY A TACKMANN OF THAT MEET RECIPIED OUT COMPONATORS OF THE RESTRICT VARIETY MATEORY MAY BE BE SETTLED TRANSMANN OF THE RESTRICT VARIETY MAY NOT THE RESTRICT VARIETY MAY NOT THE

For more information on Inscriber E-Clips please call 1.800.363.3400 or +1.519.570.9111, or visit www.inscriber.com

www.americanradiohistory.com

configuration, Fibre Channel does not support simultaneous communications, seriously limiting network bandwidth.

Broadcasters will find that most vendors employ a dual-loop configuration. The dual-loop FC-AL eliminates the single loop failure mechanism. If one of the loops fails, the other assumes the load. A dual-loop FC-AL also allows simultaneous communications between devices, greatly increasing available bandwidth. While the cost of dual-loop topology may be greater, for most applications, the security and performance increases are worth the increased costs.

The third common Fibre Channel topology is switched fabric. If you are familiar with switched Ethernet networks, you understand the basic premise behind switched Fibre Channel.

Fibre Channel and SANs

One way to think of SAN is that it is a high-performance network on the other side of a server (see Figure 2). Many networks provide connectivity between a server and remote workstations. A SAN provides connectivity between servers and storage. The leap with SAN is to separate computing (host) functions from the storage itself. Once the storage is separate from the processor, multiple processors or servers can access a pool of common storage.

One benefit of a large SAN system is that many workstations using multiple processors can have access to the same

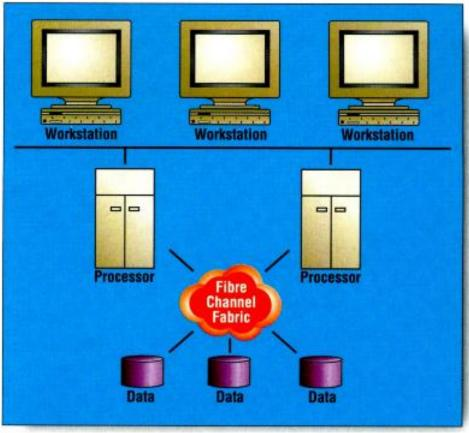


Figure 2. SANs offer a high-performance networked connection between storage systems and servers. This allows more than one server to connect directly to storage, reducing processor overhead and bottlenecks.

Generally, applications are not SAN aware. Applications make storage requests of the operating system (OS) and the OS handles the details. When an application makes a storage-related request, the OS communicates with the storage device through a Fibre Channel switched network typically referred to as Fibre Channel fabric. The OS talks to the storage controller

controller comprise the SAN. If you are familiar with Ethernet systems, the GLU is similar to a network interface card or NIC. It provides the physical and electrical interface to the Fibre Channel fabric. Once the SCSI commands are delivered to the storage controller, the data is saved to or retrieved from the storage system based upon the configuration of the controller itself. From this point on, typical communication between the controller and the physical drives is either SCSI or IDE. Because the controller is usually co-located with the disk drives, SCSI and IDE limitations are generally not a problem.

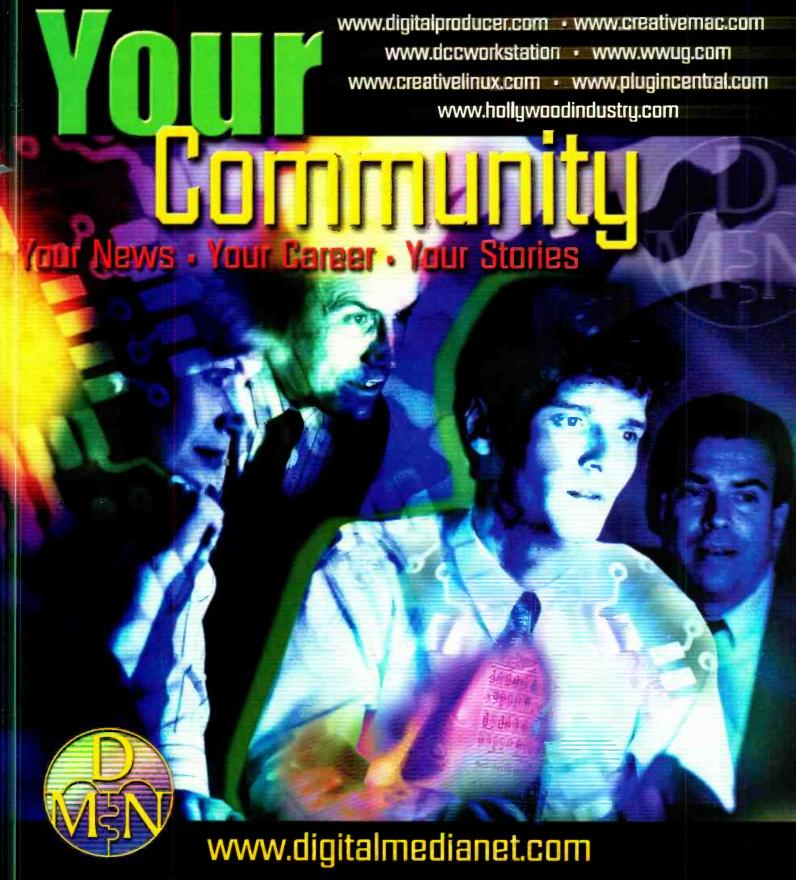
As with any multi-user system accessing shared storage, conflicts can arise when two users request to write to the same record at the same time. Locking systems resolve these conflicts by allowing one user access to the data while temporarily locking access to the file for other users. These systems typically do not lock an entire file, but instead lock a particular record, row, or even byte of the disk data while it is being modified. Once the write operation is finished, the lock is removed.

One benefit of a large SAN system is that many workstations using multiple processors can have access to the same data at (almost) the same time.

data at (almost) the same time. This allows users to improve workflow, create collaborative workgroups and improve efficiency. SAN applications include news environments, where multiple editors can access the same raw footage, creating different packages from the same material, and in broadcast playout applications, where the same content can be played out of multiple servers to multiple channels.

using standard SCSI commands. The SCSI drivers referred to are the drivers responsible for generating SCSI software commands, not SCSI physical connections. This is an important distinction. SCSI commands are still sent across the network. However, using Fibre Channel switched fabric eliminates the limitations of SCSI hardware.

The GLU, Fibre Channel switch and Fibre Channel storage (typically RAID)



It all comes together on DigitalMediaNet.com! DigitalMediaNet.com helps you stay in touch with the issues, products and opportunities that can give that all-important competitive edge.

Professionals from around the world, representing every discipline in the digital media market, tune into our media channels every day. Whether you are looking for the latest news, reviews, industry trends, a place to buy or sell your new product or even a new job,

DigitalMediaNet.com has a solution!

Digital Media NET

Where the Creative Community Meets

Fibre Channel — Key benefits

- Data rates up to 100MB/s for single loop and 200MB/s for dual loop.
- Distances of up to 10km over fiber optic cabling. Recent advances can extend this to over 100 miles.
- Distances up to 47m over coax.
- Protocol independence support for ATM, SCSI, IPI-3, IEEE 802, SBCS, HIPPI and IP.
- May employ point-to-point, loop and switched fabric topologies.
- Requires SCSI-like bus arbitration with non-simultaneous I/O unless dual loops are employed.
- May be used as either a storage interface or a network topology.
- Limited to 127 devices in a FC-AL, and 16 million devices in switched fabric.
- Uses absolute addressing.
- Performance remains constant as distance increases.

In very large SAN systems, redundancy becomes an issue because all of the material is stored in one large system. There are a number of strategies for dealing with the risk, but the most common approach is to provide two SCSI storage systems. This is relatively easy to implement because almost all Fibre Channel SCSI devices are dual port.

One note about SAN hardware: If you purchase a SAN solution, you might be

surprised to learn that your installation does not use fiber optic cable. The Fibre Channel specifications allow networks to be built with copper or fiber. Non-optical Fibre Channel (non-OFC) implementations are fully supported using coax.

Fibre Channel compatibility

As a user, it seems logical that Fibre Channel would allow the mixing of different hardware and software applications on the SAN network. Unfortunately, this ideal has not been realized. Because of fundamental differences in the way low-level communications, locking and other issues are implemented, it is unlikely that you can build a SAN using a wide variety of SAN hardware and software. Generally, if you build a SAN for one application, you will have quite a challenge accessing that data using a different hardware and software configuration.

Fibre Channel seems well suited to meet the needs of the broadcaster. Its high speed, extensibility, large block size, low-latency components and promise of SAN all are well matched to the task of transporting program content. Traditional serial digital routing systems will likely carry data using the Serial Data Transport Interface (SDTI). However, it is clear that Fibre Channel will find its place in our facilities.

Brad Gilmer is president of Gilmer & Associates and is executive director of the Advanced Authoring Format Association.




Send questions and comments to: brad_gilmer@intertec.com



Circle (120) on Free Info Card

Uncompress your thinking.





Introducing the industry's first affordable, uncompressed HD editing and compositing solution-FusionBOXX"HD.

Finally, you get the bandwidth and power you need for fully uncompressed, high-definition non-linear editing and compositing, at a fraction of the cost of current solutions. FusionBOXX HD features eyeon Software's revolutionary Digital Fusion HDTM as well as in-sync's Speed Razor. The system is Windows NT-based for maximum flexibility. And its proven reliability is backed by a 3-year system warranty. With FusionBOXX HD, post-production isn't just faster and easier – it's mind-blowing.

3DBOXX™

The powerful 3D grapt ics workstation.

Get all the details on FusionBOXX HD and the rest of the BOXX family at www.boxxtech.com, or call toll-free 1-877-877-BOXX.



RenderBOXX"

The ultimate combination of speed, power and price.





Jerky pictures are a common problem with conventional standards conversion. Not to mention smear, judder and break-up.

And that's no way to show the finest moments in sport.

The answer is
Alchemist Ph.C. from
Snell & Wilcox.
Uniquely equipped
with powerful "hase
correlation" mation
compensation
technology, it's the
most advanced
standards converter
ever built.

No wonder it's used by the world's leading broadcasters and facilities to create virtually transparent results.

With CleanCut™
software to overcome
the blurring caused by
edits and RollTrack™
for perfect lip-synch,
Alchemist Ph.C
completely
outperforms all
competitors.

So if you care
about picture quality,
take the plunge and
upgrade to
Alchemist Ph.C.

Motion Compensated Standards Conversion



ALCHEMIST PH.C - MOTION COMPENSATED STANDARDS CONVERTER

THE ULTIMATE IN TRANSPARENT CONVERSION, WITH PHASE CORRELATION MOTION COMPENSATION, 27 MHz INPUT OVERSAMPLING, FULL 10-BIT, ALL-DIGITAL SIGNAL PATH AND PROPRIETARY 24 POINT INTERPOLATION APERTURE.



ALCHEMIST PH.C TX - TRANSMISSION APPLICATION OPTION

EQUIPPED AS ALCHEMIST PH.C, THIS IS THE COST-EFFECTIVE SOLUTION FOR TRANSMISSION APPLICATIONS WHERE MULTIPLE CHOICE OF INPUT AND OUTPUT STANDARDS ARE NOT REQUIRED.

ROIL COMPATIBLE WITH ROLLCALL, THE INTELLIGENT BROADCAST MANAGEMENT SYSTEM FROM SNELL & WILCOX.

Circle (122) on Free Info Card



Tel: 408 260 1000 www.snellwilcox.com

www.americanradiohistory.com

Ask Dr. Digital

VBI cues and switches

BY STEVE EPSTEIN, TECHNICAL EDITOR



am researching a project for our television network in the Philippines. It is composed of a central station in metro Manila, as well as 30 provincial stations in different cities.

Programming and national commercials are all uplinked and sent to the provincial stations via satellite, where they are rebroadcast throughout the individual service areas.

For marketing reasons, we want to insert local commercials at each of the provincial stations, instead of airing only the national spots. We would like to seamlessly switch from the received programs to the locally inserted commercials and vice versa, automatically. What cueing options are available for these applications? I am thinking of attaching a playlist and multiplexing it with the video and audio signals. With this, our operators would know when the commercials would start and end. Will this be possible or is there a better method? Is VBI an option?

Richard V. Akia Broadcast engineer Studio 23 Manila, Philippines



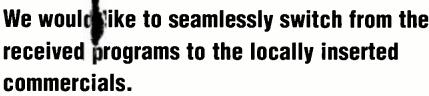
Some time ago we ran a sidebar about the Turner Entertainment Network (TEN) doing much the same thing with the

programming it sends to South America. The piece appeared in the April 1994 issue and was written by Tony Mancari, who was at TEN and built the encoders that were used. According to the piece, VITC user bits were used to signal switch closures for custom automation systems. TEN used bumpers before and after the breaks

rather than encoding the information into the actual programs. At the beginning of the bumper, a VITC encoded cue tone signals a break eight seconds later. The cue tone also spins the heads on the machine that will be used to cover the break. Three seconds later, another tone tiggers play. A third tone switches the router. At the end of the break a too witches the router back. The main unit consists of a VITC

tions/concerns about humidity and condensation, Humidi-

ty and condensation will only become a problem if outside air is introduced into a cold control room. If you consider a working AC system, the coldest point in the airflow path is the AC's evaporator coil. Most, if not all, con-



reader and encoder. The reader has six switch closures available. For more than six functions, the switches can be encoded in combinations, allowing 64 functions. Modified timecode comparators are used to give longer contact closures. As far as I know, the system is still in use.

Alternately, tones on a second audio channel could be used, or some type of automation tied to a central clock via the Internet could also be an option. You could also use the Internet as a WAN to control the various automation systems directly, but there are numerous issues such as system security, the sophistication of the various automation systems involved and the reliability of the Internet connections in your area that must be carefully considered.

Odds and ends


On another note, Bob Suffel at KBTV-LP asked for a copy of the transistor modification for the Tektronix 529 scopes. I dusted that off and faxed him a copy. I sure would like to get that kind of lifespan out of some of today's computer equipment.

On the matter of frozen operators (May 2000), I received some ques-


densation will take place there once the system stabilizes at the desired air temperature. If the system quits working, the overall air temperature will rise. Relative humidity will actually go down, simply because the warmer air will hold additional moisture. This also reduces/eliminates the likelihood of condensation. Once the AC system is repaired, condensation will again occur at or near the evaporator coil because of its temperature. There is no reason to introduce outside air unless the room temperature exceeds the outside air temperature (otherwise the outside air heats the room). If that is the case, there is no longer a danger of condensation.

Also, several observant readers caught a mistake I made in the June issue regarding old newsreels. There are 240 frames in 10 seconds of film, not 10 minutes. Ten minutes of film is 14,400 frames. Storage requirements also increase. Sorry about that.

If you would like more information on the VITC cue tone encoder, or would like a copy of the 529 modification, let me know. As usual, if you need help with a technical problem or have a comment, you can reach me at drdigital@compuserve.com.



Unlock The Power Of Time Division Multiplexing



True power is the ability to control — and that's what the new ENVOY7256 router with Time Division Multiplexing (TDM) technology gives you; unequaled power to control your digital audio signals. With single channel switching with gain control, channel summing and phase inversion of up to 512 channels (256 AES) in a single 14 RU frame, the possibilities are endless.

The TDM matrix allows individual mono channels to be swapped from any input pair to any output pair regardless of size. Linear expansion to multiple frames now becomes effortless. With just one additional 14 RU 512² frame you've doubled your routing size to 1024². With just four 14 RU 512² frames you're now at 2048². There are no additional audio DAs or secondary switching systems to worry about and expansion interconnections use standard coaxial cables. In a digital environment where being out of control can spell disaster, the ENVOY7256 router gives you the power that puts you solidly in control. And it's only available from the people that have DTV down to a science. ADC.

For more information call (800) 726-4266 in North America or (530) 265-1000 worldwide, or visit our website at www.adc.com/broadcast.




The Broadband Company

EQUIPMENT

SOFTWARE

SERVICES





The FeedRoom

broadband with vision

by Craig Thomas

he FeedRoom, located in New York City, has assembled a group of traditional broadcasters who are providing video services in a non-traditional manner. As a new media company, The FeedRoom provides streaming news content delivered over the Internet at broadband speeds through a browser or a set-top box interface. Through the use of inventive hardware and software tools, news stories are collected from a variety of local, national and international partners, such as CBS, Reuters and USA Today. Website viewers access stories within a video-on-demand (VOD) framework. As the product evolves, users will be able to customize their online news experience and tailor the site for a given set of stories or topics. The FeedRoom launched the first iteration of VOD services in mid-July.

The FeedRoom

Conceptually, there are hundreds of compelling news stories produced daily by the television networks and their affiliates, but not all of them make it to air through traditional broadcast pathways. As the concept was developed, the design team saw an opportunity to

If The FeedRoom

adopts a new project

that involves 601 or

MPEG, it can be

handled easily

because the facility

is not designed around

a format-specific

workflow.

offer these stories to the public in a high-quality format and eliminate the constraints of the networks' halfhour evening news format.

Because compression technology improves yearly and broadband is gaining prominence as the next video distribution mechanism, The Feed-Room is positioned at the proper point of convergence for success in the Internet marketplace.

Hybrid components and tools

From an engineering standpoint, there are both traditional and non-traditional aspects to The FeedRoom. On the traditional side, much of the content arrives over conventional paths, such as satellite or fiber loop. On the non-traditional side, not all of the video assets exist as files, and a mechanism was required that allows the transition from tape-based video into file-based assets — the basic requirement for streaming media. The output path is strictly new media and, as such, all of the video assets are encoded for 200kb/s streams.

The FeedRoom's workflow from input to output appears simple, but there are

many layers of complexity. When a story reaches the facility, it is digitized and stored as a file. It is then edited, encoded as a streaming asset and placed within the video asset management system where it is distributed on the website.

The facility backbone consists of Solaris running on Sun servers with a switched Gigabit Ethernet foundation and switched 100Base-T protocol to the desktop. For ingest, material arrives via tape, satellite or a Williams Vyvx loop direct from our content providers. Recording, if required, occurs in the DV 25 format using Sony DSR-40 decks.

The FeedRoom uses Omneon's Video Area Network (VAN), an IEEE 1394-based infrastructure that is both format independent and scalable, for storage and asset management. The Omneon system is comprised of the following components:

- The Director: A powerful server with sophisticated file system and disk controller;
- The Store: An array of high-capacity and high-performance disks; and,
- Four MediaPorts: Each is a codec that provides conversion between the multiple supported formats and the IEEE 1394 network.

Using the VAN, serial 601 streams are imported, assets are dropped as DV 25 files on the Store and edited as required. A crucial aspect is that files can be "read"

by a software-encoding tool that turns the DV assets into streaming assets. Because the Store is an NTFS volume, it can be used as a file server and managed by TEAMS asset management software from Artesia Technologies.


A Miranda Symphonie is used for transcoding in and out of the Omneon MediaPorts. A Leitch router is used for basic routing, and ServPlay Express software from Computer Engineering fulfills automation requirements between the Omneon VAN and the tape decks.

Final Cut Pro running on Apple Macintosh G4 systems is used for the editing stage. Currently, files are pulled directly from the Omneon Director's Ethernet port. However, when "1394 over IP" arrives and is fully implemented, a direct 1394 connection from the MediaPorts to the G4s will be utilized. The overall advantages of the G4 include the 1394 port, an extremely capable and low-cost editing package (Final Cut Pro) and a codec that works with standard DV files – not proprietary file formats.

For our output stage, two primary software tools are utilized for the conversion to streaming media: Real-Producer Pro from Real Networks and Media Cleaner Pro from Terran Interactive. Completed assets are transferred via FTP to the websites, which are hosted by either Enron Broadband Services or iBEAM Broadcasting. These companies



Desktop edit stations utilize Apple Final Cut Pro and Sony DVCAM tape machines with IEEE 1394 digital I/O technology.



roads

We understand that the road to digital transition and integration for one station may be very different from that of another. Having been down a lot of roads in large markets and small, we bring a wealth of experience planning and managing the digital transition process, addressing the specific needs of the stations we work for and the unique markets they serve.

We have the resources: financial, technical and human. We have the experience. We have the relationships: architects, contractors, manufacturers. And we have the training systems to get your people up to speed in a hurry.

So whether you're managing in Mayberry or maneuvering in Megalopolos, we can make the road to digital transition and integration straight and smooth. Give us a call before you begin your journey.

Technology Evolves. We Take You There:



PROFESSIONAL COMMUNICATIONS SYSTEMS

A DIVISION OF MEDIA GENERAL, INC.

5426 Beaumont Center Blvd., Suite 350 • Tampa, Florida 33634 Toll Free: (800) 447-4714 • Fax: (813) 886-9477

www.pcomsys.com

Circle (124) on Free Info Card

The FeedRoom

have created a cached distributed architecture for streaming media across the Internet, and their primary goal has always been to place their servers as close to the client as possible. The resulting benefit is less buffering, less latency and

The FeedRoom is positioned at the proper point of convergence for success in the Internet marketplace.

fewer dropped packets. Globix is also used for co-location requirements between web servers, and FreeFlow by Akamai Technologies Inc. is used for edge distribution of static content.

Design criteria for new media

At a traditional television broadcast facility, the design factors are standard because the primary focus is on automation and the ability to route signals from point to point. At The FeedRoom, however, an entirely new set of design criteria for the output side was needed.

Initially, the design team had to overcome several intake hurdles, particularly the problem of bringing "editable" files to New York by encoding them

CONSTRUCTION CONSTRUCTION OF THE PARTY OF TH

The FeedRoom uses Omneon's Video Area Network as the infrastructure for its newly launched website and VOD services.

remotely. Within this "file backhaul" framework, the difficulty was achieving a balance between file quality, degree of compression, bandwidth and transfer time. Even though this "emerging" transfer technology improves daily and

new companies (and methods) are being evaluated, this aspect of our workflow is still undergoing refinement.

On the output side, the traditional television broadcast output is typically component analog, serial 601 or composite. But at The FeedRoom, the output is broadband, which is defined as a communication speed of over 128kb/s. including DSL, cable modems, wireless, satellite

broadband and others. The FeedRoom's audience is Web-based and, as a result, perspectives must change. Ideally, in order to accomplish a broadband output, rich video assets must exist in a common and flexible format.

This is where the Omneon VAN helped us realize our design goals. Using the VAN, assets can be stored as DV 25 files and easily expressed through the Media Ports. More importantly, each file is readable by a computer and each has an information technology (IT) tag.

Not only is each file accessible by an editing system, but each can be accessed and encoded for streaming and each can be managed as an asset in a complex database, with far more flexibility than can be realized with traditional tape-based assets.

From an upgradability and scalability standpoint, the Omneon system was also critical toward achieving the design goals. As the system grows larger, it becomes inherently fault tolerant. It can also grow to the terabyte sizes that are needed when dealing with these kinds of video assets. More importantly, Omneon (as a

company) understands where they are headed in streaming space, and their implementation is intelligent. Because the Video Area Network is a multiformat system, it gives the flexibility to input 601, DV 25, DV 50 or MPEG, without



Edit stations and media conversion servers are used to create online broadband news content.

the need to reconfigure equipment. If The FeedRoom adopts a new project that involves 601 or MPEG, it can be handled easily because the facility is not designed around a format-specific workflow.

With The FeedRoom's newly launched website and VOD services, it has successfully combined the best of traditional and new media components in an environment that provides an in-depth, high quality and compelling web news experience. Visit The FeedRoom at www. feedroom.com and evaluate for yourself the effectiveness of aggregated video distribution at broadband speeds.

Craig Thomas is director of information and technology for The Feed Room, New York.

DESIGN TEAM

Craig Thomas, Director of Information and Technology
Jonathon Klein, CEO and President
David Lazecko, Director of Operations and Engineering
Jay Fine, Chief Technical Officer
Evan Geffner, System Architect
JJ Marshall, Chief Editor
National Teleconsultants, System Integrator

network Flashlink®

E/O AND O/E CONVERTERS
(1310 AND 1550 LASERS) -SHIPPING NOW!
2 CHANNEL WDM -SHIPPING NOW!

10 OPTO MODULES IN ONE 19"-2RU FRAME (HOT SWAPPABLE CARDS)

UPTO 31 dB OPTICAL BUDGET (150 KM WITHOUT REPEATER)

SINGLE OR REDUNDANT BUILT-IN POWER SUPPLY


PATHOLOGICAL **SDI** w/o additional **SCRAMBLING**

ADVANCED CONTROL SYSTEM (RS-422, TCP/IP, WEB AND SNMP CONTROLLER)

In the near future: DWDM communication systems, Multiformat Electrical Multiplexers (TDM) etc.

3 YEARS WARANTY

flashlink, the revolutionary new video transmission concept from Network Optronics. Uncompressed distribution and contribution of video and associated sound through advanced fiber technology. Almost unlimited capacity through a unique combination of DWDM and TDM. Huge cost savings for the broadcast, post-production and entertainment industries. Creating new opportunities for telecom providers. It will soon be possible to handle more than 64 SDI signals uncompressed on multiple sites more than 150km apart on one single fiber.



www.network-optronics.com

network VIKINX

ROUTERS: 64x64, 32x32, 16x16, 8x8, 16x2 (128x2)

ADVANCED CONTROL PANELS,
PC SOFTWARE

INTERFACE TO THE MOST
SOPHISTICATED 3RD PARTY
CONTROL SYSTEMS AVAILABLE

DA'S AND CONVERTERS

3 YEARS WARRANTY.

LARGE STOCK HOLDING.

www.network-electronics.com



VikinX*, the world's most compact routers for the Broadcast, Telecom and Multimedia markets with the best price/performance in the business. Many thousands sold to more than 55 countries world wide. New blue front design, new backlit pushbuttons, new HD routers, new power supply solutions etc.

CALL US OR YOUR LOCAL DISTRIBUTOR FOR A FULL INFORMATION PACK!

Network Group AS

P.O.Box 1020, N-3204 Sandefjord, Norway Tel: +47 33 48 99 99 Fax: +47 33 48 99 98 ϵ -mail: sales@networkgroup.no

Circle (125) on Free Info Card

SEE US AT IBC BOOTH 110 HALL 8! Mr. Morten Bilet, Network Electronics 236 77 Street, North Bergen, NJ 07047 Tel: (201) 854-8418 Fax (201) 854-7420 email: mbilet@earthlink.net

www.americanradiohistorv.com

Systems Design & Integration

Transmission & Distribution

Preparing towers for winter

BY DON MARKLEY

The shorter days and, for many of us, cold weather of winter will soon be upon us. Now is the time to take care of those outside repair projects while they can be completed in favorable conditions.

The station tower is often ignored in lieu of more pressing needs. After all, it doesn't send memos complaining of problems and doesn't complain when attention isn't paid. As a result, problems that develop are largely ignored until they become major. It is assumed that the station has completed a quarterly tower and lighting inspection and entered the date of such inspection into a log. It is also assumed that such an inspection is perfunctory and only involves seeing that the tower is still there and that the lights come on at night.

Inspections

Before ice covers the tower members, it is recommended that a reputable rigger perform a complete and thorough tower inspection. The applicable standard for towers is ANSI/EIA/TIA 222F.

While the station probably doesn't have a copy of the standard (and really doesn't need one), all good riggers will have a copy. An appendix to that standard contains a recommended longer in existence, have a registered structural engineer do the necessary calculations so you will have the correct data on file. Remember, the original tower design and load calculations

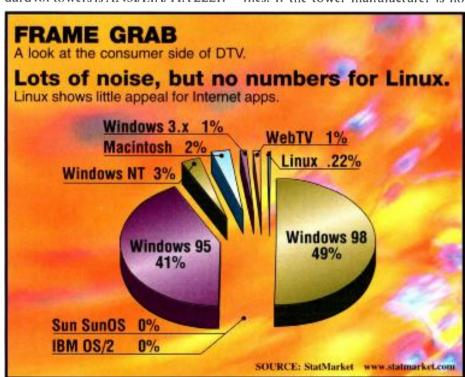
Have your rigger complete an inspection that is at least as rigorous as that contained in the standard.

outline for tower inspections. Have your rigger complete an inspection that is at least as rigorous as that contained in the standard.

The inspection starts with a check of the tower's plumbness along with the associated guy wire tensions. The initial guy wire tensions are shown in the original calculations and data for your tower. If you do not have that information, contact the tower manufacturer and obtain the data for the station files. If the tower manufacturer is no were based on proper guy wire tensions to keep the tower stable in high winds. If the tensions are wrong, the load distribution on the tower will change with a probable reduction in the actual wind loads that the tower will withstand.

The rigger will be much more aware of the structural considerations than most stations' technicians. Suffice it to say that all rust should be removed from structural members with spot painting or spraying with liquid galvanizing. The ground wires and rods at each guy point and at the tower base should be inspected and repaired as necessary. Have photographs taken of any structural problems, cracked or broken tower members, severe rust conditions, holes in structural tubing, etc. Those problems should be immediately corrected if possible. For the more severe problems, submit the report (with the pictures) to a registered structural engineer for analysis and recommendations.

For towers with elevators, the inspection should include evaluation of the emergency braking system, control circuits and the hoisting equipment. The brakes should operate freely and not be painted into the free fall mode. The control circuits should operate consistently and dependably. Having





We've Put More Than 100 Years of Broadcast Transmission Expertise Under One Banner.









Now the most trusted names in the tower business work as one.

Together we are stronger.

www.spectrasite.com

Circle (126) on Free Info Card

www.americanradiohistory.com

a transmitter technician hold down a relay or apply a clip lead to run the elevator is not acceptable, although it is common. Remember, if it stops at the top, the problem is more severe than if it never moved. If it doesn't move, most technicians won't go up the tower. If it stops at the top, they must walk down which is almost as bad as the climb. As a personal favor, have the elevator working right before having your consulting engineer, who probably doesn't really want to go up in the first place, climb aboard.

In addition to the structural considerations, have the rigger feel all along the transmission lines for any hot spots. This is especially true at flanges and elbows. Existence of hot spots is a good indication of either failing connections or damage. This indication can show up before the reverse power or VSWR meter might draw attention to a problem and can definitely allow corrective action to be taken before a burnout occurs. The rigger should also note the condition and adjustment of all the spring hangers on the transmission lines. If several of the hangers slip, the load on the other hangers and on the top rigid hanger is increased, which can lead to

Lights on for safety

Now for those lights. Having corroded connections or faulty hardware replaced now is much better than doing such work in bitterly cold weather. It will also cost much less. In addition to inspections by riggers, all owners of lighted towers registered with the FCC are required to inspect the lighting at least once every twenty-four hours. The inspection may be either visually or by an automatic system. Owners also must maintain an alarm system that will provide an indication of tower light failure. In the case of such a failure, notification must be made to the Federal Aviation Administration if the failure cannot be corrected within 30 minutes of the time it is observed. This is a good idea even if only one side light is out, as it gets the information into the official record.

To notify the FAA, contact the nearest Flight Service Station (FSS). That office can be found in the telephone book under United States Government, Department of Transportation, and Federal Aviation Administration. It will be either a local or toll free number. Before the call is made, get your ducks in order. You will need the seven-digit tower registration number. You will also need to explain

If there is a problem with the lights and you have notified the FAA properly, the station's liability is limited.

a really spectacular system failure with all kinds of neat arcing and flying pieces of copper.

The tower paint itself can be of significant concern. If inspected by the Commission, the station can plan on having the color of the paint evaluated by use of a chip card. If the paint is faded past a certain point, the Commission will probably cite the station and a significant fine may result. International Orange is meant to be a highly visible color. Fading to a nice pastel may be pleasing to the eye but irritating to the Commission. By the way, those paint chip cards are available from the manufacturers of tower paints. Get one from your riggers or one of the tower manufacturers.

the number of lights involved, the reason for the failure (if known), the probable date for the completion of repairs and the height of the tower above mean sea level and ground level. You will also have to provide the name, title, address and telephone number of the person making the report.

On your side of the issue, when making the call, get the name of the person receiving the report. Then record that name, the name of the office called and the date and time of the call into the station log. This covers the situation where it is claimed that no notification was made when an accumulation of aircraft aluminum appears around the tower base.

When they receive the notification, the FSS will issue a Notice to Airmen


(NOTAM). Whenever a pilot calls for a weather briefing, normally prior to filing a flight plan, the briefer will give him all NOTAMs that apply to anything close to the planned route of flight. A pilot flying to or from an uncontrolled field and not obtaining a briefing is responsible for his own actions (and stupidity).

The FAA will continue giving out the NOTAM information for 15 days unless you notify them that the lights have been returned to normal operation. At the end of the 15-day period, the NOTAM will automatically be cancelled under the assumption that the repairs are finished. If they didn't take that action, some NOTAMs would go on forever. If the repairs have not been completed, it is your obligation to notify the FAA, They will then re-issue the NOTAM and notify the FCC that you have a problem. Needless to say, this is not a notification that you want to have in your file in Washington.

The notifications concerning tower lights are critical to you and the station. If there is a problem with the lights and you have notified the FAA properly, the station's liability is limited if an aircraft hits the tower. Any attorney will tell you that you are never really bulletproof from damage lawsuits. Even if you are totally in the clear, you can still be the victim of a lawsuit and a lot of money will have to be spent to prove that you are clean. With luck, those costs should be covered by the station's insurance.

That is the good side. If you think that the suits up front complain about the costs of tower repairs, just think what you would hear if they looked out the front door and found their Beemers covered with aluminum and AV gas and found out that you hadn't notified the FAA. First, the station's insurance company would probably take a walk because you were operating illegally. There would be no question as to the station's liability and the lawyers would come over the horizon like a giant cloud of locusts. When it was all over, you not only wouldn't have a job, you might not have a house. On the other hand, the suits wouldn't have a station. (They would probably lose their Beemers, too.)

Don Markley is president of Markley and Associates, Peoria, II.



EXTRON SGS 408

Seamless Wideband Video Switching Goes Mainstream

Extron's SGS 408 is an eight input, high-resolution seamless graphic switcher designed specifically for live staging events and presentations. Event production personnel often require coordinated switching control of live multimedia presentations and video sources. The SGS 408 combines seamless cuts, dissolves, wipes and titles with advanced scaling capabilities to support the delivery of exceptional images, flawless transitions and centralized control to events and presentations. Using Extron's new high-performance scaling engine, the SGS 408 scales any input to one of eighteen common computer-video, HDTV, or plasma resolutions.

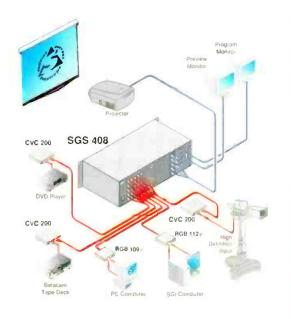


ECP 1000

Remote operational control of the SGS 408 is simple with the RCP 1000 remote panel. In addition, the ECP 1000 event control panel works with up to three SGS 408 switchers for direct control of effects and coordinated transition timing across all three screens.

Extron's SGS 408 provides the following advantages:

- A seamless "cut" eliminates noise caused by switching glitches
- Twelve "dissolve," "wipe," and "title" effects provided for professionalquality transitions
- Accepts up to eight RGsB, RGBS, or RGBHV sources on BNCs
- Two different scaled signal outputs-program and preview
- Four test patterns provided for setup and troubleshooting
- Brightness, contrast, horizontal & vertical shift, horizontal & vertical centering, freeze frame, eight user-selectable levels of horizontal filtering, and five user-selectable levels of vertical filtering
- 32 memories provided for picture settings for one-time setup of an image
- Extron's Simple Instruction Set (SISTM) for simplifying RS-232 control
- DVI (Digital Visual Interface) program output option





Check out the SGS 408 Webcast demo at http://www.extron.com/a/sgs408

Extron. Electronics

800.633.9876 • www.extron.com



Extron Electronics, USA 1230 South Lewis Street, Anaheim, CA 92805 800.633,9876 714.491.1500 FAX 714.491.1517 Extron Electronics, Europe Beeldschermweg 6C, 3821 AH Amersfoort +31,33,453,4040 FAX +31,33,453,4050

135 Joo Seng Rd. #04-01. PM Industrial Bldg. +65.383.4400 FAX +65.383.4664

Extron Electronics Information ExtronWEBTM: www.extron.cc ExtronFAXTM: 714.491.0192

Production Clips

Real-time systems, webcasting and the future of virtual scenery

BY ANN LATHAM CUDWORTH

ith many television broadcast and Internet webcasting studios considering a virtual set system for the first time this year, this is probably a good time to review a list of factors to consider when purchasing.

This purchase decision should involve the three key users of the system: the set designer, the director and the video engineer/technical director. Each has

valuable information regarding their work techniques and will be able to spot a "bad fit" immediately. The set designer needs to find a system that, with a minimum of fussing, will load their virtual set intact with textures into a real-time engine. The systems should also allow for the infinite number of tweaks and adjustments with little down time. The director requires a system that fits with their directorial methodology. The system should also allow the greatest latitude and creativity in camera positions and support script demands. A video engineer/technical director is looking for ease

of use, low maintenance, and the possibility of plug-in programming and expandability.

Of course, there will have to be some compromises made as a facility adjusts to using a virtual system, but those should be determined before choosing a system. Otherwise, the virtual set system will be a very expensive paperweight on the desk of the control room, and everyone will go back to doing things the old-fashioned way.

Furthermore, a wise buyer must consider the type of programming that will be presented. Not every show needs to be done in full-blown 3D. In situations where there is no walking and talking, a 2-1/2D system would be

a better solution. Perhaps the best choice for a broadcast group is a hybrid system that allows for the use of both 2-1/2 and 3D on an as needed basis.

Survival of the biggest

Two of the major players in the virtual industry, RT-SET and Orad, have recently purchased their competitors and are expanding their product lines.

and more visual detail cannot be achieved without taking advantage of multiple platforms and applications.

Having a PC-based system opens up the development end of virtual scenery, providing access to many 3D modeling applications that run on the more affordable Windows NT boxes, such as 3D Studio Max and Lightwave. Virtual sets that do not require real-time 3D



Engineers, set designers and program directors must be involved in choosing an appropriate virtual set system for their facilities. KKYK-TV, Little Rock, AR, shown here, uses its virtual set, developed with Orad's CyberSet, for daily newscasts. Photo courtesy of Orad.

Earlier this year, RT-SET bought Evans & Sutherland's Mindset system. This acquisition of the E&S Digital Video division also included the E&S development team, worldwide customer base and distribution system.

In a parallel move, Orad purchased the ELSET virtual system from Accom, providing themselves with a broad range of new virtual products. This opens up the PC market for Orad as well, since ELSET has been developing along these lines for several years.

Options

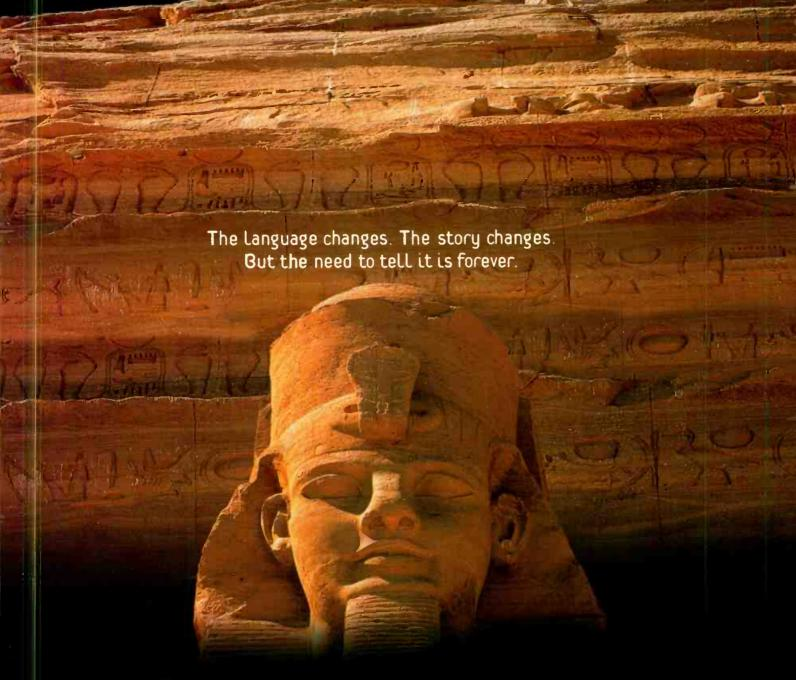
With no two virtual projects ever the same, designers need an arsenal of options. Better designs, faster development

during the production process and that can take advantage of compositing processes will be a good fit for these systems. Shows with talent in a stationary position seated at desks don't necessarily require a full-blown 3D realtime system and can take advantage of the PC-based systems. If the designer is clever, the set can be moved up to the real-time system without a rebuild.

NAB2000 and virtual scenery

With the focus on content, branding and Internet webcasting at NAB2000, several new opportunities for virtual scenery have appeared on the horizon. With broadcasters and Internet dotcoms seeking more and more collabo-

SONY



very day, the world's stories are captured on Sony Professional Media. For 50 years, Sony has set the pace in advancing tape technology, creating media to record the biggest events down to their smallest detail. Driving innovation in media technology has enabled us to perfect today's most in-demand video formats and deliver new ones. Uniquely co-engineered with hardware head technology, Sony Professional Media sets the standard for durability and reliability. This media leadership is again realized in Sony's new MPEG IMX" system and rugged 1/2" BCT-MX series advanced metal particle tape, with 3-hour recording and compatibility with more than 150 million Betacam® tapes in use worldwide.

Sony Professional Media. The choice for today's stories—and tomorrow's assets.

















THE ROSWELL SYSTEM IS MAKING IMPRESSIONS IN UNEXPECTED PLACES.



ROSWELL FACILITY MANAGEMENT SYSTEM

Content Management & Delivery in an Internet World



How many impressions can you create for your

advertisers? Countless more when you use the Roswell Facility Management System from Odetics. Whether your business plans call for multi-casting, data-casting or web-casting, Roswell easily plugs into your existing facility and immediately offers you the scalability required to meet the digital demands of a changing business. Leveraging the latest systems technology and Odetics' proven asset management expertise, Roswell is ready now for prime time. Contact us for a demonstration of Roswell and discover how affordable the digital future can be. We're sure it will make a lasting impression on you.



Wired for the future

www.odetics.com/broadcast/ Phone: 714-774-2200



Virtual sets offer broadcasters more flexibility in studio space and additional graphic options. Shown here is a CNBC Asia virtual set developed with Radamec's Virtual Scenario system. Photo courtesy of Radamec.

ventures, there is a burgeoning need for graphics coordination and virtual set creation.

Products such as 3DV System's Z-Cam, non-blue screen systems like Trinity's Holo-set, and 2-1/2D systems like Discreet's Frost and French-based Getris Images' PSYset all showed continued promise with their latest developments displayed.

Micro changes, rather than macro changes, were the standard in most systems. Users' applications and feedback drives development of these systems. So far the user base is still too small and too new to these technologies to put much of a strain on these systems. Until the economics swing in that direction, there will probably be no great strides in development.

There has been a consolidation of tasks in many of the systems. Play's Trinity, for example, can provide most of the virtual needs — graphics, switching control, animation and real-time compositing—in one system. As 3D graphics developments mature, they are being compressed into the basic platform of the system rather than being sold a la carte. Hopefully, in the near future we will be able to purchase virtual systems that can function on multiple platforms, be accessed by all sorts of graphics and 3D modeling software, will accept

tracking data from a variety of sources, and will function with or without a blue screen.

Webcasting and virtual set design

With the increasing use of streaming media on the Internet, designers are being challenged to create appropriate backgrounds for the 2-inch streaming media box that appears on a website. Due to its very small size and square shape, the usual rules for design just don't apply anymore. It's the "Reader's Digest" of set design, needing simple, non-moving, clean backgrounds for maximum clarity. The challenge inherent in this growing venue is to create virtual sets that work for 720x486 as well as 200x200, and possibly high definition.

Just as the advent of cable broadcasting did, the development of webcasting will broaden the job opportunities for all content providers, including designers, in the industry. The success of such ventures as Yahoo's Finance Vision, (Monday through Friday 9-5 EST) and extremely successful special web events such as Victoria's Secrets' Fashion Shows indicate this trend will continue and expand. Several highly successful websites such as CBS Market Watch and ESPN Sports are aligned with engaging television programming that promotes increases in their popularity.

Additionally, the playing field that has leveled itself and possibly tilted itself downhill for the upstarts in the webcasting arena is providing new competition for the traditional industries in advertising.

The way things are going it will soon be possible to produce a day's worth of broadcasting from one floor of a midsized building. Just don't let them paint your office blue.

Are virtual systems still viable?

Like two nerds at a high school dance, webcasting and virtual scenery have found each other. For the quick kaleidoscopic visual qualities of websites, using a virtual system in either 3D or 2-1/2D is a very good fit. These shows can be produced under extremely limited physical conditions, and they can change on a daily or weekly basis unlike any real hard set. Certainly, as this medium gains popularity, this type of design will come into its own. As movie scenery resembled theatrical scenery for a good portion of its early life, web scenery will resemble television scenery for a good long while, especially if the program is presented on both venues. However, we should look forward to the day when web scenery is a "world" unto its own. When we can enter the world of our program on the web, when we are immersed in a 3D real-time world as we watch and participate in our program.

Virtual will continue to be linked into the production chain of broadcast television without taking center stage. There is still a great untapped use for virtual scenery as backgrounds and real scene extensions. Hybrid productions are developing as producers and designers seek to exploit all the positive qualities of virtual in their real set scenes. Broadcast engineers seeking to provide greater flexibility in their physical studio, additional graphics options and webcasting options would be smart to look into what the virtual systems can provide them.

Ann Latham Cudworth is the principle of Ann Cudworth Designs and a production designer for CBS Television in New York. An Emmy winner for Art Direction in 1999, her work can be viewed at www.vsets.net.

FREE! The Industry's Hottest Newsletters

NEWS

VIDEO

REVIEWS

FEATURES

WHITE PAPERS

TUTORIALS

RESEARCH

CONTESTS




WIN a Viewsonic VP150 Flat Panel Dispay 15"

Sign up for one of our FREE e-mail newsletters by Sept. 15, 2000 to be entered in the drawing.

Sign up at www.DigitalMediaNet.com/register.htm







your content to be seen by a larger, global audience. If you consider the cost of your content and traditional distribution methods, streaming can be accomplished for much less.

Some time ago I wrote an article about MPEG that started off with all the usual dreck about new industry, revolution you know change the world stuff. The truth is the world continues to go on, but in our small part of it MPEG and compression technology has had a significant impact. Streaming media has the potential to do the same thing.

BY STEVEN M. BLUMENFELD

Streaming Media

What is streaming media?

Haven't we been "streaming" media since the dawn of the media age? Quite frankly, the answer is yes. Streaming media is not new, it has been around since the inception of the radio (Guglielmo Marconi 1897 - inventor of the radio). We just called it broadcast.

A few years ago the industry was enamored with interactive TV, which introduced the idea of audio, video and other mixed media. Rich media content was born, Broadcast, in its pure form, does not easily allow for rich media. Much of this is due to broadcast's very efficient one-to-many technology.

Enter the Internet. No long history lesson here but the Internet was developed by BBN (now Genuity) as Arpanet. It was a place for university and government scientists to share information across a broad geographic region. (For a great history of the Internet read "Where Wizards Stay Up Late: The Origins of the Internet" by Katie Hafner and Matthew Lyon.) In 1993, Marc Andreesson created a program called a browser that took this once text-only environment and made it capable of sharing rich media. The rest is history and we now have the World Wide Web.

Streaming media is content that contains audio, video and other media types.

Doesn't it compete?

Industry pundits keep telling us that broadcast TV and radio is dead. (I never believe people who cry wolf.) Did faxes reduce the need for the post office? For that matter did FedEx kill the post office? Of course, the answer is no. The post office is stronger than ever, making more money, carrying more mail and adding more services. The post office had to make some changes but did not go away. The same is true for the broadcast industry.

We need to stop crying wolf and look at the opportunity in front of us. For years we have been confined to an audience by frequency, wattage, terrain and our ability to market to this limited region. One hundred miles in any direction is large, but the world is much larger. With the Internet, and the coming of additional bandwidth, our market is now global. I continually listen and watch broadcasts from all over the world both at home and at the office, and it is truly amazing. As broadcasters we need to start looking at the Internet as a new transmitting device. Instead of companding and modulating before transmission, this new network device requires compression and packetizing (see Figure 1).

Based on Figure 1, I think you can see where this article is going. Streaming media is nothing more than a new method of transmission and a lot less costly than a new klystron.

Streaming specifics

For the most part, your production process stays the same. Sure there are some tricks you can do to make the streams look better, but (this has been written about in many other articles about video compression) your current program output is fine.

The type of streaming you want to do determines the changes you need who own black-and-white TV sets.

Midband users are those who have access to 128kb/s to 256kb/s pipes. There is a growing population of end users, especially in the home, who are able to access this bandwidth. At last report, cable modems and DSL users are growing faster than the systems can be deployed. So we start here. The sweet spot for many of today's codecs is 220kb/s. At this bit rate near-VHS quality rich media can be achieved through compression.

There are a variety of compression systems used today. Let's start with MPEG, which is by far the most open of the standards. Three flavors are available for streaming.

MPEG-1, originally developed for VHS quality video on CD-ROM, has its sweet spot just below 1.5Mb/s. Many people have pushed MPEG-1 to its lower limits and have achieved great results, especially a group out in San Diego - Digital Outpost (www.dop.com). In the past MPEG-1 has mainly been used for storage.



Integrating streaming media into current broadcast operations can be rather straightforward, as many operations already employ networked storage and automation systems. Photo courtesy of GeoVideo Networks.

to make. First you have to decide what audience you are after. I break these down into three groups: narrowband, midband and broadband.

Narrowband can be defined as an end user (receiver) with access to bandwidth only up to 56kb/s. While this is the largest population today, a rich broadcast media experience is hard to achieve in this environment. For streaming media, users with 56kb/s modems can be equated to viewers

MPEG-2 is something broadcasters are familiar with. Much of today's modern digital video equipment is based on this standard. From hard disk recorders to digital spot machines to DVD, nearly everything is MPEG-2. The problem with MPEG-2 relative to streaming is that it was developed for higher bandwidth than almost anyone has today.

The standards committees skipped right over MPEG-3 and went to

MPEG-4, which is a new standard, ISO/IEC 14496, that was just ratified in 1999. There is still a lot of work to be done on this low bit rate standard but a number of groups are putting some heavy research and development efforts behind making this the standard on the Internet. Today a

500kb/s and near DVD at 1Mb/s. Real's No. 1 advantage is its reach. They claim that over 70 percent of all streaming media content on the Internet today is in the Real format. The Real player is by far the leading media player today.

Last is the new Windows Media 7 codec, which results in higher quality

For years we have been confined to an audience by frequency, wattage, terrain and our ability to market to this limited region. One hundred miles in any direction is large, but the world is much larger.

codec is available from Microsoft and Apple (Quicktime), but I am not aware of any hardware manufacturers that have built this into real-time streaming hardware.

Next is Quicktime with companies like Sorenson Labs developing phenomenal codecs and companies like Pinnacle incorporating them into production hardware that can even do HD. Today's Quicktime streaming is arguably the highest quality for a given bit rate.

Real Networks in conjunction with Intel have recently collaborated on the new System 8 codecs that look excellent and will give Quicktime a run for its money. The new Real System 8 encoders claim that significant reductions in bit rate are achieved through the use of high accuracy motion estimation and block sizes tuned to Web video resolutions. They also claim VHS quality at

output for high motion content $(320 \times 240 \times 60 \text{fps})$ from an interlaced source using unique processing capabilities), as well as improved quality at $640 \times 480 \times 30 \text{fps}$. The new format supports processing for de-interlacing, which improves video playback quality of TV-sourced content by reducing the flicker effect of progressive scan displays (computer monitors). It also supports inverse telecine, which improves playback quality for film-sourced content.

As for broadband, the codec choices are pretty much the same, but at the higher bit rates all rich media begins to shine, giving the user an enhanced viewing experience over standard broadcast.

How do you stream?

How do you incorporate professional streaming into your production and transmission chain? First you have to

choose your favorite flavor of codec. Do this very carefully based on a strategy of being codec agnostic. It really doesn't matter because your content looks great and can reach as many people as possible.

One way is to use a system like estudio live (www.e-studiolive.com) that is a production switcher with a Real Media encoder built in. The e-Studio systems are easy-to-use live Webcasting studios that enable you to create high-quality, sensory-rich broadcasts and simulcast them on the Internet, Intranets and/or television.

The e-Studio 5900 is a live Webcasting system with traditional switcher control panel with independent M/E control sections, one Commander M/E for 2.5 total, and up to six keyers. The streaming comes in with these added Streaming Server features: an integrated Web server and a RealNetworks G2 Server. Additionally, the e-Studio G2 producer and e-Studio Show Producer with centralized live show control and content creation tools round out the package.

A new division of Avid (www. Edgestreme.com) has shown the Edgestreme Cluster. Edgestreme Cluster configurations are available from entry level systems supporting 250Mb/s bandwidth all the way up to enterpriseclass systems delivering 5Gb/s streaming bandwidth. It can be deployed at any point on the Internet — from an origin server all the way to the very edges of the physical network.

Another system is the Anystream Agility Enterprise Encoding Platform. These guys have built a rock-solid encoding system, not just hardware but a whole process, for both real

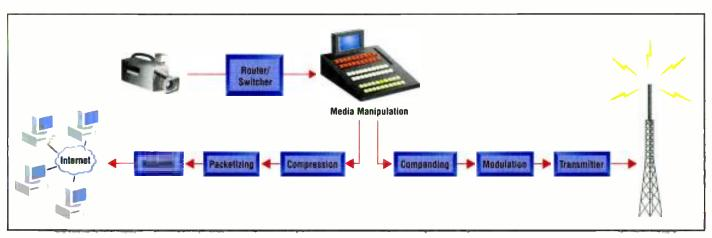


Figure 1: Streaming can be viewed as simply another way of transmitting produced content to an audience.

Streaming Media

time and storage. Anystream has built what I believe is the first end-to-end professional web broadcast system.

The system automates the creation and distribution of Internet streaming media to any platform or device, regardless of connection speed or media format. It is a scalable platform built on open Internet standards such as XML, HTTP and TCP/IP, and is platform-, codec- and device-independent. Agility is 100 percent based on XML for programmable automated control.

The platform can be customized for any environment, including user interface, security, enterprise databases, legacy applications, advertising insertion systems and third-party codecs. It enables automated, simultaneous creation of streaming media in multiple formats and bit rates, programmable insertion of metadata, and real-time preprocessing and prefiltering for optimal media quality regardless of format or bit rate. It supports serial digital (SDI), DV, component and composite analog video inputs and accepts commonly used broadcast-input video formats,

including live capture and tape sources. Lastly, it integrates with existing broadcast control and automation systems via external triggers including: DTMF tones, GPIs, contact closures, timed events, IP-based triggers and RS-422 deck control.

Pinnacle Systems' (www.pinnacle sys.com) StreamGenie supports Real Networks and Windows Media formats, and the dual encoder version allows users to stream both formats at different formats. The StreamGenie also includes a DVE engine, graphics still store and Pinnacle's TitleDeko character generator.

Network and transmission

You now need to make another decision. You need to select a provider to stream your content. Here are a few of the players in that arena:

Burst.com (www.Burst.com) is not your usual host, network or transmission company. What they do offer is a very efficient way to achieve the best quality video at a given bit rate. Also their system allows the network tighter control over the servers, thereby increasing the number of user streams per server.

The Burstware delivery system consists of three components: the Burstware

Server, the Burstware Conductor and Burst-Enabled Players. This multitiered architecture provides a highly scalable and reliable platform for multimedia delivery and management.

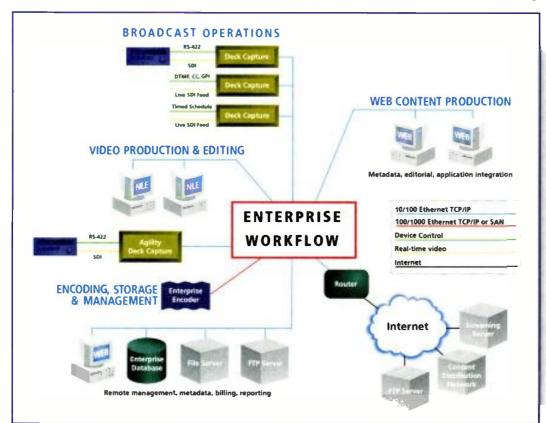
Here is a brief description of the process: A Burst-Enabled Player sends a new multimedia request to the Conductor. Conductor continuously monitors and tracks available bandwidth, the number of connected servers, the number of clients being served and the status of all requests over multiple servers to provide centralized management capabilities. Conductor then intelligently connects Player to an appropriate server based on network conditions at the time of request. The server then delivers data in faster than real-time bursts ensuring uninterrupted, jitter-free video and audio. The Burst-enabled player's VCR-like functionality allows full control over media playback.

In a similar vein, Odetics' (www.odetics .com/broadcast) eDetics manages content with cache servers. The platform allows users to execute on-air and Internet broadcast schedules simultaneously and integrates with Odetics' Roswell, Microstation and Airo. eDetics is designed for live webcasts and

video on demand and allows broadcasters to insert ads into the webstream, providing an additional revenue stream.

Akamai's (www.akamai. com) FreeFlow service is built upon Akamai's proprietary technology for the reliable delivery of Internet content. Akamai's service enables Internet users to experience less packet loss and lower latency for higher quality and reliable delivery of Webcast content,

Digital Island's (www. digitalisland.com) initial service offering, Footprint, gives leading e-businesses the ability to deliver websites more efficiently while dramatically improving site performance. Footprint ensures the delivery of



Moving content assets throughout your facility is a complex task that can be automated. Understanding workflow issues can make it relatively simple to add streaming media to an existing broadcast facility. Drawing courtesy of Anystream.

fresh web content of all types, while providing management statistics.

Digital Island claims their content delivery network speeds website performance up to 10 times by distributing content from a worldwide network of the best place to serve content to the end user and provides real-time reporting on streaming broadcasts. The Network Operations Center (NOC) uses this platform to continuously maintain and monitor the network.

For streaming media, users with 56kb/s modems can be equated to viewers who own black and white TV sets.

servers to put web content closer to the consumer and shorten the delivery path.

Cidera has designed a broadcast backbone for the Internet, which provides an infrastructure platform using a highspeed satellite network to transport bandwidth-intensive content. Cidera Streaming Media works with video or audio streams of any bit rate. It is designed to broadcast encoded streams efficiently to any media server equipped with Cidera downlink equipment.

Here's how it works: The customer sends a copy of each encoded stream to the Cidera uplink facility. The Cidera Service Adapter prepares the stream for satellite broadcast. A satellite broadcasts the stream, which is then received by a customer-supplied media server at each applicable downlink. Supported streaming formats include Native IP multicast, RealSystem G2, Windows Media Techrologies and Apple QuickTime 4.

iBEAM's (www.ibeam.com) network architecture resembles that of traditional broadcasting systems. Cable and broadcast television are distributed by satellite to a network of cable head-ends located in local areas, iBEAM uses satellites to broadcast streaming media to "Internet head ends" located at Internet access providers' locations. The iBEAM Network combines the fidelity, scalability and efficiency of traditional broadcast with the interactive power of the Internet. The iBEAM Network consists of three main components:

The MaxCaster media serving systems are located in access provider points-of-presence (POPs) around the world to serve content as close to the end user as possible. iBEAM's proprietary Broadcast Platform coordinates a network of servers. Proprietary software determines

Communication with the MaxCaster servers are by satellite. The network can serve more than 500,000 simultaneous streams and will be capable of serving millions of streams in the future. Fiber optic communications have been added for redundancy to the network and to link different components of the Internet broadcast network.

Pan Am Sat (www.panamsat.com) is a division of Hughes. They are the world's leading commercial provider of satellite-based communications services, operating a global network of 20 state-of-the-art satellites and seven technical ground facilities.

Their new IP service, NET/36, uses this satellite-based IP broadcast network capable of broadcasting IP video, audio and data simultaneously to thousands of digital subscriber line providers, cable headends, Internet service providers and broadband wireless providers worldwide.

How do I make money on it?

How to make a profit with streaming media is the million dollar question, literally. Advertisers are the centerpiece of just about every Internet business plan. Advertisers are important and your content can deliver more qualified eveballs. These can translate into an important source of income. Not to be crass but we call it "monetizing" your users. There are other ways: Merchandising for one. Instead of asking the advertiser to pay you directly on a CPM style model, have your users/viewers bring in an Internet coupon and take a piece of the sale. Everyone wins. The user gets some reward for being your customer, the merchandiser makes a sale and you make a percentage.

So how do they find you?

You have to reserve some of your ad budget to be represented on the web. You have two areas in which you can invest your ad dollars.

With portals, you pay for position and access to the aggregators' eyeballs. Many portals tie to search engines. You can also pay for position within the search depending on the database engine's business model.

The other choice is banner ads and carriage. These are paid for either on a flat fee or on a CPM model where you pay for each impression or actual click through. On our site, www.win amp.com, we get millions of unique views a month and have over 30 million users. How would you like to have access to an audience that size?

Winamp is the leading high fidelity audio software player on the market. It supports video as a plug-in—absolutely free. We are owned by America Online. You can get it at www.win amp.com. Go download it and tell me how you like it. By the way check out our Audio Homesteading at www.SHOUT cast.com.

Where is it going?

Remember Interactive TV? The lofty promises of the early 1990s when we all thought by now our viewers (users) would be pointing and clicking their way to our profits. Well we ran into a major problem: The cost of deploying interactive TV technology using the cable/broadcast models was staggering. With the Internet all that has changed. Now anyone can actually become a broadcaster. Amateur radio broadcasters are popping up all over the place. Our own SHOUT cast.com hosts many thousands of would be international MP3 jays, could Internet V-jays be far behind?

Content will always be king and as broadcasters we have the ability to make some of the best quality content available, whether it is over traditional broadcast or over the Internet. If we focus on our audience, wherever they are, and supply them with content they need and want, everyone wins.

Steven M. Blumenfeld is the general manager and chief technical officer for AOL's Winamp, San Francisco.



Two SGI Onyx2 IR2 supercomputers used by the Fox Family Channel's "Paranola," working in concert with RT-SET's Larus virtual studio software, enable a rich, dynamic environment to be layered over the green-screened soundstage (inset). Such tuned hardware and software combinations provide black box-style high-performance functionality. Photos by Concept: Benson & Rice, courtesy of SGI. Images by RT-SET's Studio DVP.

BY KIRK LAW AND SHAWN UNDERWOOD

entered a new digital age, the television graphics systems that bring information, animations, design and brand to every television station have become more accessible and powerful and more cost effective than ever before. In recent years, high-end television graphics — from the Super Bowl to the Millennium broadcast — have been dominated by high-performance open-system graphics solutions. It's truly a great time to be in television graphics, and the advent of the open system solution is at the root of the revolution.

GRAPHICS SYSTEMS

Not too long ago, television graphics were a more unwieldy, expensive proposition. Television stations relied on black box technology from a wide variety of providers — Quanta, Dubner, Chyron, Abekas, Grass Valley, Quantel and Sony - offering a range of solutions. In the pre-open system era, a proprietary box was the only solution available for essential character generation, graphics and animations, and stations were limited by cost. Whereas a top market station could afford a Quantel Hal and a more sophisticated graphics look, a 100 market station had much more limited resources, therefore a constrained graphics look.

Open systems have shaken up television production and broadcast in general, but perhaps nowhere more noticeably than in graphics. Now top market stations and networks are capable of real-time 3D graphics and, though high-end applications still require high-performance solutions, the smallest market station can create amazing graphics with nothing more than a Mac and Adobe Photoshop. Only five years ago, few could have predicted how fast and nearly complete the switch from black box to open systems would be.

From today's vantage point, we can

survey the graphics landscape and make some predictions about where it's going. Black box technology hasn't gone away entirely and won't for some time. Though the low end of the market has pretty much vanished, the high end endures. Now ensconced in the middle tier, some of these black box providers have responded to the new open system environment by integrating values of open systems into their proprietary systems. Others have fully embraced an open systems approach.

A large number of graphic artists and operators familiar with only a particular interface also help to give those few black box providers continued success. A trained workforce is an advantage, but more and more artists are overcoming the limitations of black box systems and learning new tools because of the inherent values of open systems.

Open systems have increased in capability as increased computer capacity and speed have begun to enable layered application systems on a single open system box. The high-end of the market-place is dominated by high-performance open system solutions such as the Unix-based platforms. Typical examples would be SGI Onyx and Octane platforms, with software solutions from companies like Discreet, Orad, Peak and RT-SET. Looking worldwide, TV networks that need spectacular graphics — whether it's a virtual set, such as the one Fox Family Channel used for "Paranoia" or

coverage of major sporting events or elections — rely on high-end systems because the network is able to achieve a look that's so unique that it's identified with the event.

That's not the only reason that networks usually rely on a high-end graphics platform. High-end platforms are constructed from the ground up for 3D graphics and, likewise, the software applications are designed to take advantage of the hardware to extract a high-end performance.

Open systems have shaken television production and broadcast in general.

That close relationship between application and hardware "tunes" the system and gets the best performance out of it. In many ways, this tuning is what provides the black box-style functionality and more from the open system. A television producer faced with creating graphics for a big event is much less likely to simply put together a computer and a software package and hope for the best.

Moving in real time

The newest and most exciting arena within high-end graphics is real-time graphics. In the post production arena, real-time is associated with the user's ability to get real-time compositing and color correction from, for example, highend Unix systems that routinely offer this functionality. But now, television stations can take advantage of real-time templates to instantly display exciting 3D graphics based on information that is not predetermined. With template graphics, the artist designs elements for a graphic in an offline environment in advance of the broadcast. The artist can include charts, animations and so on - all of which, when the information (say, election results) is known, can be instantly updated and sent to the hardware to be rendered in real-time as part of the live graphic. Because the hardware and software automatically reference and scale the data, the elements retain their proper relationship with each other in the final graphic.



Remote satellite and Internet contestants are graphically fed into Paranoia live using RT-SET's Antero software running on six SGI Octane visual workstations.

As broadcast, cable and the Internet converge, stations have instant access to a wealth of data — from stock prices to weather conditions — and the ability to provide that extra data, in a graphics template, to their viewers. The potential is tantalizing. Graphics in 3D can go a long ways toward enhancing coverage of news and sports. With template graphics, the station can create a stronger link between its on-air coverage and its website, opening the door to personalized news for local viewers or customized information for local businesses.


Template graphics are also rendered in a resolution-independent format, which means they are ideal for the station's inevitable transition to digital. For last season's broadcast of NFL and NCAA football games, CBS, using Peak Systems' Everest template graphics software, got its HD graphics to air quickly by modifying the output parameters of standard definition to generate the new aspect ratio and resolution.

Though the use of template graphics may currently be limited to high-end high-performance graphics systems, Moore's Law would suggest that in the not-so-distant future, real-time template graphics will be within reach of television stations further down the food chain.

The rise of NT

The middle tier of graphics platforms has had its own revolution in the recent past with the rise of the NT operating system. Despite the handful of black box providers that have managed to partially adapt to the open-system landscape, the middle range still favors the opensystem, layered-applications solution over canned solutions. NT-based software, which was largely responsible for putting the lower-end black box manufacturers out of business, is based on hundred-fold gains in performance and toolsets enabling information-rich graphics solutions. As PCs and the OpenGL graphics cards have become more powerful, graphics products continue to usher in the open-system style of products. Companies like Pinnacle Systems, Chyron and Inscriber Technology are providing the kind of flexible midrange solutions that middle-tier stations gravitate towards.

NT has continued to make inroads in the graphics platform marketplace. Although the top market stations still



While lower-end systems cannot yet match the real-time output of Paranoia's RT-SET Studio DVP on SGI Onyx2 IR2s, systems with enough power and agility exist to provide effective and eye-catching looks for smaller stations.

choose Unix-based solutions for the best performance possible, the cost factor is harder to justify for a Top 20 market station. But NT is migrating up the chain as its performance increases. Whereas two or three years ago, the use of NT was relegated to Top 100 market stations, the Top 20 market station is now faced with a hard choice between the two operating systems. Nonetheless, when it comes to performance, everybody would rather have a Unix machine. Despite the powerful gains that NT has made — a progression that isn't likely to stop — NT is reaching a plateau.

The main contributor in NT's levelling off is Linux. Linux can bring the benefits of the higher-end Unix systems to the price/performance sensitive real-time graphics markets and many companies have embraced it in their product offerings for various marketing and technology

opportunity reasons. The open-source nature and ability to improve the base of the operating system at a quicker pace provides the opportunity for enhancements in a variety of areas. Enhancements in the file system, graphics device support for OpenGL, process scheduling schemes, processor isolation, device support and digital media technologies will eventually allow high-end digital media applications on the cost-effective Intel platforms.

Linux is a good balance between those Unix features so important to mission critical applications like broadcast and the cost benefits of Intel-based platforms. NT's popularity can be pegged to the fact that it resides on the cost-effective Intel platform rather than any inherent benefits of the operating system itself. With Linux, users can get the cost benefits of the Intel platform without sacrificing


the robustness of Unix. The maturity of NT and its applications has progressed quite a bit, but it still has its shortcomings with respect to real-time performance guarantees.

Linux programmers are adding OpenGL hardware acceleration to workstation-class Linux platforms. In professional-class graphics systems, this feature would have the characteristics of having accelerated OpenGL graphics functions such as hardware transform and lighting, texture mapping, and antialiasing for increased 3D realism. This would be the case with SGI's Intel-based VPro Graphics workstations. In general, one should look for systems that offer up to 64MB of high-speed, double data rate (DDR) graphics memory or higher, and can deliver geometry performance with over 17 million triangles per second and up to 540 megapixels/second or higher. Ideal platforms are those designed from the ground up to accelerate OpenGL 3D graphics in hardware on the Linux O/S, making the platforms well-suited for graphics software developers and users.

Does this mean that present day Unix is headed for the operating system graveyard? In a word, "No." Network executive producers — people whose work is seen by 50 million people a day - will not leap blindly into a new operating system. It makes sense that when a \$2 million spot is at stake,

with Photoshop – and the ability to do graphics that look as good as any major market station. That means the quality of graphics in small-town North Dakota is just as good as in Chicago, a development that's raised the graphics bar.

That's not to say there is no difference. In the small market station, a talented graphics platforms, but there's one more worth noting. At NAB2000, the Khronos Group, an industry consortium made up of 3dfx, 3Dlabs, ATI, Compaq, Discreet, Evans & Sutherland, IBM, Intel, S3 and SGI, unveiled a collective vision to develop a standard application programming interface for graphics,



The Weather Channel's forecasting system includes two SGI Origin 2000s, 35 SGI O2 and seven SGI Octane workstations running Weather Services International's WxPro software. Photo by Tim Olive, courtesy of SGI.

graphics artist working on an iMac, for example, can turn out six to eight graphics for the evening news. At a major market station, faster equipment and more artists can translate to four graphics for every story. What differentiates a network from a small station is graphic quantity and informational quality - the iMac/ Photoshop route doesn't lend itself

> easily to last-minute changes for the latest information.

Quality of information brings us back to real-time graphics. The network that has a

real-time template graphics system can design graphics around those lastminute bits of information, feeding in stock prices, for example, at the last moment. That's the kind of graphics coverage that the small market station, which created the graphic that morning, simply can't provide.

The latest news

Template graphics and the arrival of Linux are major events in the arena of video and audio media devices. Creation of a standardized API will allow digital content application developers to more easily integrate video and graphics capabilities and to make their applications more portable over multiple operating systems, CPU architectures and add-in hardware devices.

Similar to OpenGL, the current industry standard for professional 3D graphics, the Khronos Special Interest Group plans to develop OpenML, a new specification for innovative media technology, through the combined contributions of its members. With OpenML, professional application developers won't need to develop different and proprietary programming interfaces for various media input and output devices, and the implementation of the API across multiple operating systems will ensure portability of software applications.

Coming to terms

Having taken a look at the graphics platforms available, the station GM and chief engineer still have to make a decision that has to include an exami-

NT has continued to make incoads in the graphics platform marketplace.

they'll rely on the proven performance of Unix until they're convinced that a new technology isn't just as good but better.

High quality on the low end

There is another tier of graphics platforms for the broadcast industry that has had its own quiet revolution. Five years ago, you had to be a big station to afford big graphics. \$10,000 would buy only the most primitive text generator; a fraction of that price can buy an iMac

nation of performance and features. Table 1 outlines the performance and feature factors that are most crucial. For sheer graphics, what's needed is a high polygon fill rate, anti-aliasing, fast texture download and a configurable frame buffer, with regard to different raster sizes and pixel depth (for example, an eight-bit per pixel RGB alpha versus 10-bit per pixel RGB alpha). A graphics sub-system that allows for external genlock and framelock to a variety of master signals is also important. Another feature that will be crucial for use is the ability to take graphics data or color planes (RGB) as well as the alpha or transparency channels and convert these to an output format such as some professional video formats, i.e., SMPTE 259M or 292M.

A graphics solution that can output an alpha channel to a video format is not very common today. However, many graphics chips/chip-sets will support alpha planes internal to the graphics framebuffer itself to be used in the generation of 3D graphics images. The lack of external alpha access conversion to video can relegate high-performance graphics solutions to only certain kinds of on-air graphics applications. These are mostly pre-rendered type on-air graphics effects.

A system description like we are talking about here will generally consist of:

- Computer system components (processor, memory controller, I/O controller, operating system),
- Video I/O subsystem which is typically an option card like PCI,
- A graphics subsystem typically an AGP card.

Application vendors are able to deliver higher-performance, media-specific

applications when they have more control over the event timing and event synchronization within the computer. Note that the computer system, graphics subsystems and the video domain generally operate asynchronously, or unsynchronized to one another. The ability to synchronize the system, video and graphics elements in the frame buffer allows the user to synchronize events based on video timing references. Orchestration between the graphics, computer system and the video interfaces is a crucial feature, especially for the user putting together higher-performance real-time graphics solutions. Though higher-end systems make sure that you don't get a graphics glitch on top of the video by synchronizing the video, graphics and the system itself, that's not always the case in the lessthan-high-end market. Over time, this will change and efforts like OpenML will help usher in new capabilities in the marketplace.

As might be imagined, there is a bit of rocket science here depending on the type of application being targeted; that's why every vendor has a recommended configuration list. In the TV industry, synchronization is do-or-die, so be sure the graphics platform in question will meet the specifications for a broadcast environment solution. For the operating system, the most desirable one has good latency management and real-time hooks to be able to lock down the processor for specific tasks, and has a file system that has deterministic scheduling and high throughput. For the I/O system, the ideal is high throughput, some form of guaranteed bandwidth, and the ability to carry any synchronization signals from the outside world into the domain of the computer system.


Real-time template graphics are a reality for networks and large market stations. Though not all systems are created equal, the rise of open systems solutions has opened up the floodgates for an unprecedented era of creativity in television graphics. The promise that lies ahead spells opportunity broadcasters.

Graphics Computer Specs Comments Description Feature OpenGL HW Required Acceleration Genlock or framelock Required Should support standard Support broadcast-style genlock sources of analog or digital video signals (SMPTE 259M, 292M, etc.) Professional video out SD and HD support Should support standard broadcast style analog or digital video signals Support (SMPTE 259M, 292M, etc.) HW anti-aliasing Desired Requirement depends on application target, but the most versatile HW would support this. Texture mapping support Required The larger the better. Graphics frame buffer size >64MB Must have the ability to support Reconfigurable frame Required buffer size and timing multiple raster sizes and a variety of video timing signals. Geometry performance* >10 M tris/sec Note that geometry performance (@25 pixel triangles) indicated is typically indicated as the number of triangles/sec that can be processed through the graphics system. Pixel fill rate >400 MPixels/sec The more fill rate performance you have, typically the richer looking the final scene can be. Color depth support Eight-bit RGBA minimum Alpha out as video Required, based on target application

(*) Some vendors will indicate their peak number as the advertised number and this may, in some cases, indicate unrealizable performance in real applications. For example, small triangles, made up of, say, five pixels, may have good geometry performance in graphics architecture "A" while that same architecture may have poor performance at larger triangles of, say 25-50 pixels. This performance could fall off at a rate of 50 percent as the triangle size increases. If the application typically uses larger triangles, the performance may not be as much as anticipated.

Important features to consider when evaluating a computer-based graphics system.

Kirk Law is senior director of engineering and Shawn Underwood is product line manager for SGI Telecommunications and Media Group.



In December 1953, specifications for the NTSC color television system were set out as the system standard. The amount of time it has taken to make those specifications work properly is a part of its extended life. Using a comb filter decoder was described in 1953, but wasn't implemented in the consumer world until the late 1970s. It was the 1990s before 3D adaptive comb filters showed up in consumer products. We have yet to reach the original NTSC system goal for the colors of red and green.

The idea of NTSC colors was officially dropped in 1979, substituting SMPTE-C phosphors as the recommended practice

As broadcast television has changed, so too has the number and type of signals that need to be monitored. With the introduction of HDTV, signal monitoring will need to be examined further. Photo courtes yellobecast.

Yippee. Digital is here.

And so are four times the number of channels to monitor.





Video Quality of Service Still relying on your eyes for monitoring? Good luck. Imagine a world with multichannel, real-time monitoring of picture quality and MPEG protocol. Centralized remote monitoring via SNMP and TCP/IP. And automatic alarm reporting, program history, error logging, and lip-synch error correction. It's all here. Already. Call 800-426-2200 x3055 or visit www.tektronix.com/VQoS



displaying video in the digital era

for program production. (See Figure 1 for a comparison of the NTSC and SMPTE-Coolorgamuts.) The new colors weren't universally accepted in the program production community for at least another 10 years and have yet to see the light of day with most consumer product manufacturers. In midst of the chaos that is NTSC, we've managed to obtain a reasonable level of consistency of program production quality. While all sorts of technologies have made that possible, improvements in broadcast grade monitors have made a significant contribution.

It is the monitor that is used to judge the quality of program material. The

consistency of that product, from a single manufacturer or from one manufacturer to another, accounts for much of the stability seen in program production. Yet, no sooner have our NTSC monitoring problems been solved when along comes a new system and new requirements. Once again the display device takes on the critical role.

Are today's products up to the task of accurately displaying HDTV video material? No. More work is needed to bring monitoring up to the capability and specifications of the HD system. Some problems stem from having to deal with several display standards, while others are rooted in the fundamental differences between analog and digital technology.

Ideally, one might think that a display device would at least perform at all of the ATSC Table 3 rates. The analog approach to building that monitor would have it scan at

each rate and aspect ratio. In reality, the difference in these rates is beyond the capability of a single display device. If it is optimized for 720p or 1080p it won't look good at 480i.

1.33:1 and 1.78:1, if not letterboxing material in the 1.33:1 edge-to-edge format. Making all of this happen in a single display device will require a new approach to building monitors.

Sets with full bandwidth video amplifiers look much better than the ones with limited bandwidth capability.

In addition, there are two different standards for colors of red, green and blue and two sets of equations for decoding YPbPr to RGB. The set must accommodate at least two aspect ratios,


Narrowing the field

What should a facility engineer be requesting when purchasing new monitors? Basically everything called for in the system specifications for

each rate.

The color of red, green and blue is a good place to start, In HD monitoring it must be the new color gamut. The colors should be called out as SMPTE 274M or SMPTE 296M. They are the same. Good luck finding them. They do exist but are few and far between. EBU colors might be a good fallback position, if it weren't for the longer persistence time in the green. (You can get away with that at 50Hz but not at 60Hz.) Table 1 lists the SMPTE-Coolors to illustrate the larger differences, which make SMPTE-C the wrong choice for HD work. They are the specification for standard-definition viewing and will continue to have their place in the video facility.

How much difference are there between SMPTE-C phosphors and SMPTE 296 colors? When they are placed side-by-side, the difference is easily noted. Red and green are much better



In an effort to manage size/depth constraints, as well as heat load, rearscreen projection products like BARCO's I-Studio are proving effective. In larger control rooms, multiple units can be combined in order to monitor dozens of signals. Photo courtesy BARCO.

DPS-475 / DPS-575

The Baddest
The Baddest
Multi-Function Digital/Analog
Multi-Function Digital/Analog
A/V Synchronizers
A/V Synchronizers
A/V Synchronizers
A/Known To Man



ulti-Function Analog/Digital AV Synchronizes

The AMERICAN FEED TO THE PROPERTY OF THE PROPE

Calling the DPS-475 and DPS-575 merely synchronizers is a bit of an injustice. We prefer the term "Audio/Video Synchronizer, Digital Noise Reducer, Bi-Directional

DIGI-DUPLEX TWO-WAY TRAFFIC

DPS DigiDuplex

Bi Directional

Processing

Analog/Digital Transcoder, Framestore, Video Bandwidth Processor, Animated Logo Inserter, Linear Keyer, TBC, AGC, Audio/Video Test Signal Generator, VITS inserter and Serial Digital Audio Embedder/De-Embedder".

The DPS-475 (NTSC) and DPS-575 (PAL/NTSC) super synchronizers, with

their incredible array of features, are the hands-down next generation leaders. Let's talk facts. Proprietary DPS 12-bit adaptive 3D comb filter decoding and encoding ensure maximum signal transparency. Composite, Component, Y/C and SDI video I/O, optional 1394 (DV) I/O and available four-channel audio synchronizer modules provide unprecedented system interface flexibility.

For signal taming performance, reliability and econo-

my, the DPS-475 and DPS-575 are in a class by themselves.



800-775-3314

DPS and the DPS logo are registered trademarks and DPS-475, DPS-575 and DigiDuplex are trademarks of Digital Processing Systems Inc. Features and specifications subject to change without notice

displaying video in the digital era

in SMPTE 296. The color quality of the new gamut is excellent when compared to SMPTE-C.

If a monitor serves both SD and HD functions, it should have the HD colors. A matrix can be incorporated to properly display SD colors on the wider color points. While it should be part of the set, such a matrix has not been implemented in broadcast-quality monitors.

Staying with the requirement of the monitor to display all standards, you'll want to make sure it has the SD and HD matrix decoders in place for conversion of YPbPr to RGB. (That is a different matrix than required to display standard definition on HD color points.) Most sets automatically select the decoder based on the frequency of the incoming signal. A manual override of this capability is absolutely necessary. Signals being converted from SD to HD or HD to SD often do not change the matrix in the process of the cross conversion. You will therefore need to be able to select the matrix of the original signal at its different rate.

While on the subject of component input signals, analog or digital, the set should have the capability to shut the Pb and Pr signals off. This is just as important as the blue-only capability for setting up the decoder in a standard

It is the monitor that is used to judge the quality of program material.

definition monitor. You must be able to display Y only. The slightest offset in Pb and Pr will throw off the gray scale setting. Ideally, the DC offset of Pb and Pr should be zero, but that hasn't always been the case. In some HD work, the DC shift in one of the chroma channels wasn't spotted until after the error in the picture was detected by

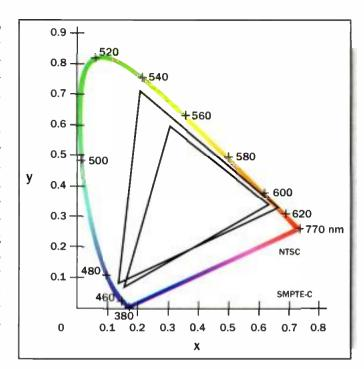
disconnecting Ph and Pr. It was only after seeing the shift on the monitor that the error was spotted on the scope.

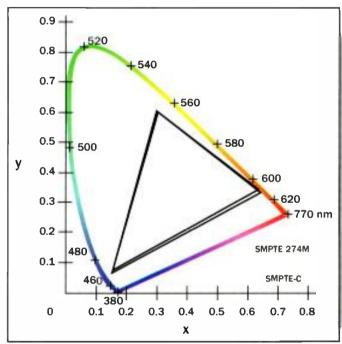
Grav scale calibration is another issue. In every monitor tested there has been a shift in the color of gray while switching among rates. That means that the monitor must have the ability to memorize at least one gray scale for each scan rate.

The most common method of setting up multiple aspect ratios on a CRT display device is to change the area scanned by the raster. Because image brightness goes up as the raster gets smaller, there must be individual memories for brightness and contrast at each aspect ratio setting. This is in addition to geometry memory for each aspect ratio at each rate.

Light output capability of a direct view CRT monitor goes down as resolution goes up. Many broadcast monitors are limit-

ed to about 15-foot Lamberts before blooming. SD monitors can usually provide 30-foot Lamberts before blooming. That issue can be partially resolved, but usually at the expense of picture quality. At least one expensive HD monitor partially recovers this loss by selecting high light output phosphors, they just happen to be the wrong colors. Another approach is using phosphors with long persistence times. This provides better color capability and more light output, but at the expense of blurred detail for images in motion.





Comparison of the phosphor colors used by various standards, NTSC vs. SMPTE-C (above), and SMPTE-C vs. SMPTE 274/296 (below). Because of these color differences, images may not appear correctly when when shown on the various monitors involved.

Another possibility is trading resolution for light output. It's been done in at least one industrial grade monitor currently on the market. As you step back away from this lower resolution monitor, it begins to look better than the expensive high-resolution set because it has the right colors and a much higher contrast ratio. That approach works in the utility application. The lower resolution monitor looks better at about two or more picture heights, but that is not to say that it won't always show its weakness



If you produce, mix, or master audio for DTV or DVDs, the Dolby DP570 will make your life much easier. It lets you monitor multichannel audio, check downmixes, re-assign channels, and—best of all—quickly create Dolby Digital metadata and hear its effects in real time. In conjunction with Dolby E and Dolby Digital codecs, the DP570 gives you unprecedented control over what consumers hear at home, while simplifying production and eliminating a host of separate components. For a demonstration of this all-in-one tool, visit us at the AES Convention, Booth #511.



www.dolby.com/tvaudio



BREAKING SOUND BARRIERS
FOR 35 YEARS

Dolby Laboratories, Inc. • 100 Potrero Avenue. San Francisco. CA 94103-4813 • Telephone 415-558-0200 • Fax 415-863-1373 Wootton Bassett • Wiltshire • SN4 8QJ England • Telephone (44) 1793-842100 • Fax (44) 1793-842101 • www.dolby.com

Dolby and the double-D symbol arc trademarks of Dolby Laboratories © 2000 Dolby Laboratories, Inc. 800/12969/13192

displaying video in the digital era

if you display resolution test patterns.

While on the subject of HD utility monitors, watch out for video bandwidth capability driving the tube. A number of manufacturers have cut the bandwidth of the video amplifiers in anticipation of the set not being able to display full resolution. In side-by-side comparisons, sets with full bandwidth

Is it time to replace your control room lighting?

video amplifiers look much better than the ones with limited bandwidth capability. HD system bandwidth for both 720p and 1080i go out to about 33MHz, therefore the video amplifiers should be absolutely flat in phase and frequency response beyond that point. Our utility monitor goes out to a 3dB point of 45MHz.

Larger displays are required to show the kind of resolution in high-definition signals. As the front surface of the monitor gets larger, so should the depth of the picture tube. If the picture tube becomes larger than the opening of the

SMPTE 274M and 296M HD Color Points		
SMPTE 296 Red	0.640	y 0.330
SMPTE 296 Green SMPTE 296 Blue	0.300 0.150	0.600
EBU was agreed upon in 1969		
	Х	У
EBU Red	0.64	0.33
EBU Green EBU Blue	0.29 0.15	0.60 0.06
SMPTE C colors		
	Х	У
SMPTE C Red	0.635	0.340
SMPTE C Green SMPTE C Blue	0.305 0.155	0.595
SIMIL O DIGE	0.155	0.070

A comparison of SMPTE 274/296, EBU and SMPTE-C colors. The variation between SMPTE 296 and SMPTE-C colors makes it impossible for one monitor to accurately display both standards. SMPTE-C is the wrong choice for HD work.


room door, you won't be able to get it into your facility. As tubes get larger all around and wider to accommodate the 1.78 aspect ratio, the deflection angle increases, translating to a drop in picture quality. We should soon come to the realization that the set has to go through the door, picture heightwise, rather than using the depth of the tube as the limiting dimension. In other words, the face of the picture tube would be towards the floor or ceiling to bring the monitor. into the room. That would allow the depth of the tube to be increased, potentially improving the picture quality.

An HD monitor should be able to

scan at 720p and 1080i, if not 1080p. Such a monitor should not include any rate below 480p. Compromises needed in beam spot size and yoke design to make the set function below 480p are

beyond reasonable expectations in a high-quality display device. How should such a set then deal with PAL and NTSC? Those rates should be upconverted to at least 480p or 576p. If they are further converted to an HD rate, which would be better for the monitor, there is a concern for the matrix of the encoded signal. Is it SD at an HD rate or was it changed to HD?

As much as we might like to look at other display technologies for HD, 9- or 12-inch electromagnetically focused CRT projectors are the only other option currently available. Limitations in gray scale tracking and focus over the entire area of the picture have certainly ruled out a number of products in this



Computer monitors, test equipment, systems status and video signals all need to be networked in today's master control environment. Photo courtesy Globecast.

category. None of them can properly create an image larger than six feet wide. Most of these sets won't go much below six feet in their image size capability, limiting installation options.

Finding the right combination of features in a single monitor is difficult. Eventually, scan rate and aspect ratio converters will solve many of these problems. A number of companies are working on this digital approach to improving monitoring capabilities. A digital processor will convert any incoming rate and aspect ratio to the best possible display capability of the imager. That approach will become standard in the professional, industrial, computer and consumer worlds. Other fixed array display technologies will follow as converters reach maturity.

Joe Kane is the former chair of the SMPTE Working Group on Studio and Professional Monitors and is currently a consultant on high-definition display devices. He can be reached through his website at unww.videoessentials.com.

PROFESSIONAL MEDIA



as Digital Betacam, D-2, D-3, D-5 and DLT plus

DVC PRO and Betacam SP. Maxell offers top reliability and

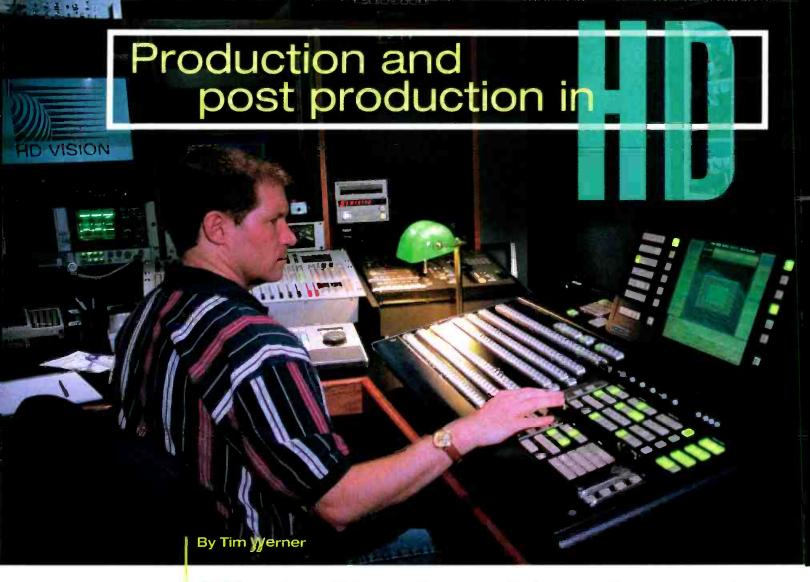
performance and the brand name to drive sales and stimulate category growth. When you combine Maxell's history of delivering peak performance, outstanding reliability and category innovation with our technological leadership, it's no wonder we've been the industry's choice for over 30 years.

Take Your Professional Media to the Power of Maxell





Circle (133) on Free Info Card



D is not the same old ballgame. While many of the skills acquired in standard-definition production are translatable to an HD environment, there are several new skill sets that must be mastered in order to make a smooth and effective transition. Mastery of those differences, be they subtle or sweeping, will define your facility and drive your future business.

Capture

Focus, focus, focus. Like the "location, location, location," mantra of real estate the absolute necessity of perfect focus cannot be overemphasized when recording images in high definition. Because of the remarkable clarity of HD, there is no margin for error here.

Unlike NTSC video, the HD image cannot always be judged accurately through the camera viewfinder. Use a video engineer on an HD shoot to ride levels and keep the camera operator informed regarding focus. An experienced engineer will also more easily see any burned out pixels in the HD image. In high definition, bad pixels can quickly and easily be eliminated by performing an adaptive pixel restoration (APR). The important thing here is having someone at the shoot who can spot and easily avoid these possible problems.

If budgetary considerations or other circumstances do nor allow for a video engineer, seek a camera op/DP with HD experience. Allow the shooter ample time to get used to the HD camera so an out-of-focus or bad pixel(s) scenario does not occur. The black and white viewfinder in an HD camera, like the Sony HDCAM for instance, will show you when you are in focus if you take the time to get used to it. If possible, do some test recordings and check them on a portable color monitor. Better yet, use the analog YPbPr output of the camera to feed a color monitor while shooting so that someone other than the camera operator can also check the focus and quality of the HD images being recorded.

The HDCAM in production

Experience has taught that the Sony HDCAM is a good HD EFP camera, but care must be taken to ensure the highest quality recordings.

If you are using a timecode DAT in conjunction with an HDCAM on a shoot and feed the same timecode to both, make sure that both devices are video locked and set to the same clock reference. An HDCAM operates at 60Hz or 59.94Hz with regard to clock reference. If it is set at 60Hz and the timecode DAT is set at 59.94Hz

HD Vision's main HD suite includes a Snell & Wilcox HD 1024, a Graham Patten ESAM 612, a Yamaha O2R recording console and a Sony 9100 editor. Photos courtesy HD Vision.

Inter BEE 2000

36th International Broadcast Equipment Exhibition

November 15-17, 2000 Nippon Convention Center (Makuhari Messe)



The world is going digital. Get a preview of the future.

The International Broadcast Equipment Exhibition (Inter BEE) is one of the world's most important events for professional broadcast, video, and audio technologies.

Inter BEE 2000 is your chance to witness the shift from analog to digital technologies. You'll join more than 30,000 other visitors in seeing digital broadcasting and visual production equipment and a host of new multimedia and Internet solutions from more than 500 exhibitors. You can also attend symposiums, forums, and seminars focusing on the lastest advances.

Get to Inter BEE 2000 to preview how the world is going digital.

For more information on Inter BEE 2000, contact:

Japan Electronics Show Association



Exhibition Categories

- Audio Equipment Cameras and Related Equipment
- Recording Equipment
- ●Editing and Production Equipment
- Electronic Displays System Conversion Equipment
- Output Systems Relay Systems
- ●Transmission Systems ●Lighting Equipment
- Measuring Equipment
 Transmission Cables
- Satellite Broadcasting Systems

 Virtual Systems
- Successive Broadwasting Dysterio Virtual Dyste
- ●CG Production Systems ●DVD Systems

Multimedia Systems
 Software

Multiplex Broadcasting Systems Others

www.americanradiohistorv.co

(29.97), or vice versa, you'll have a steadily increasing sync problem the further you go into every 40 minute HDCAM cassette you record to. To avoid audio problems in post production, make sure that the HD-CAM operates at the same clock reference as the timecode DAT. In most cases, this will be 59.94Hz.

The HDCAM can record in many formats of HD depending on the specific model number and its age. If you are renting a Sony HDCAM, make sure that it is set to and can record the specific HD format you require. The latest Sony HDCAM model, the HDW-F900, can record 1080p 24, 1080p 25, 1080p30, 1080i50 and 1080i 60. The model HDW-700A and the HDW 700/1080 record at 1080i60. Some — by now very few — of the HDW-700A HDCAMs purchased in 1998 only record at 1035i60 and have not yet been modified to record at 1080i60.

Downconversion

At the completion of an HD shoot, the next step in most cases is downconverting the HD footage to NTSC for offline editing on a nonlinear NTSC system. We downconvert in letterbox format to Betacam SP with timecode on the address track and timecode burn-in positioned just below the bottom edge of the letter box image.

Some clients will opt to have us downconvert HD footage for an NTSC edit only, preferring to do an HD online later. In that case, we downconvert without visual timecode burn-in in letterbox or 4:3 edge-crop format, depending on client preferences.

During downconversion we replace HD reference bars with NTSC reference bars from the downconverter. This is because HD reference bars have a chroma reference level that is over-saturated for NTSC. The NTSC reference bars will provide a more accurate tape setup for an NTSC online of HD-originated material.

that out-of-focus images can be avoided in the online edit. If you aren't on top of focus discrepancies, an efficient, money-saving autoassembly can slow down quickly and become more costly if you're having to stop and find replacement shots for soft HD images.

Posting in HD

Over the last 18 months, linear and nonlinear HD editing systems have quickly become more and more like

What kind of system to use depends on the length of the project and how complex it might be.

It takes time for the downconverter to process the HD video material to NTSC. We delay the audio and timecode by 33 milliseconds (approximately one frame) to account for the downconverter's processing time. This keeps the audio and timecode in sync with the downconverted NTSC video.

Someone — the director, production assistant, offline editor, or offline edit assistant -- should view the footage as it is downconverted. Image focus is the reason. Sometimes a downconverted NTSC image looks in focus, but the HD shot is soft. Someone viewing the HD footage during downconversion can make note of these soft shots so their NTSC counterparts. What kind of system to use depends on the length of the project and how complex it might be. Nonlinear HD editing systems are best suited for short projects that require a lot of layering and complex keying. Linear HD systems are better suited for program-length material. Render time and storage are the issues here. Each frame of a composited HD image requires more render time and four to six times as much hard disk storage space as a frame of NTSC video, which makes it awkward to work nonlinearly with program length projects. Because of this, linear and nonlinear HD editing continue to coexist, and probably will for the foreseeable future.

If a client requires more than three or four video layers to complete, recommend using a nonlinear HD edit system or a combination of both linear and nonlinear. For example, a program's storyboarded open, close, and bumpers can be more efficiently composited nonlinearly and then transferred to tape for a linear online of the entire project.

We work primarily on programlength material, so the online editing we do, via the Sony 9100 editing system, is linear. The Snell & Wilcox HD 1024 component high-definition video switcher is the backbone of our editing system. The switcher has seven color correctors, two DVEs, a chroma keyer, a border generator and a timeline function. The HD 1024 will work in



Although current HD editing is done in a linear fashion, a hybrid suite using dual processor Macs is planned.

www.americanradiohistorv.com

Spotting the best Scan Converter should always be this easy.

Serial Digital Output (4:2:2)

> Computer -To-Video

Broadcast Quality Ouput

RS-232 Interface

To get information, see a free demonstration, or to order, call us or visit us online at: www.folsom.com.



1-888-414-SCAN

tel 916.859.2500 fax 916.859.2515 11101-A Trade Center Drive Rancho Cordova. CA 95670

You're looking at the best autosync video scan converter available anywhere. The CGC-4000 can turn your high-resolution desktop workstation, PC or Mac presentations into broadcast-quality videos.

CGC-4000 features:

- Broadcast-Quality NTSC/PAL Output
- Full 24-bit Digital Signal Processing
- True Autosync Operation
- Dynamic Pan & Zoom
- Optional SDI Output (4:2:2)
- Betacam, S-Video (Y/C) Outputs
- Auto & User-Selectable Filtering
- RS-232 Interface
- 15-pin Connector for PC Applications
- Full 3-year Warranty

Enhance your image, put a Folsom Video Scan Converter to work for your next application.

Circle (135) on Free Info Card

© 2000 Folsom Research, Inc. All rights reserved.



The linear HD suite is connected to Sony HDD 1000s, Panasonic D-5 HDs, Sony HDCAMS, and even a Sony UNI-HI for recording and playback.

many of the HD formats. We use the HD 1024 to edit 1080i and 1035i. Our facility has a large library of 1035i HD footage. The HD 1024 correctly modifies the exising 1035i material so that it can be used with 1080i HD footage to edit a 1080i master.

In HD there is no color subcarrier and no such thing as color frame, so a vectorscope is not necessary. We use HD waveform monitors set to display the three component RGB primaries to monitor levels and do color correction. This method of monitoring is more convenient and less complicated than monitoring an NTSC signal. Pedestal — reference black — is at 0 ire units instead of NTSC's 7.5. Reference white is the same — 100 ire units.

Because HD images contain many more pixels per frame than NTSC, there are certain switcher functions that are easier to do in HD than NTSC. Luminance and chroma keys have more range. The "standard" white-on-black mattes most often required when doing clean keying of graphics in NTSC are sometimes not necessary in HD. I've done several self-keys of graphics and logos that have dark red or blue colors on a black field and they keyed very easily over HD footage without the need of a matte.

Text insertion

HD graphics files are much larger than NTSC. Whereas NTSC graphics files produced in a pixel-based program, like Photoshop, are 720x486 pixels at 72 dpi with a file size of around 1MB,

1080i HD graphics files are 1920x1080 pixels at 72 dpi with a file size of 5- to 6MB. HD permits the use of a much greater range of thinner, more complex fonts and graphics than is the case with NTSC. However, most graphics done in HD do not downconvert very well at all.

It is best to edit a textless or "generic" master of an HD program first and then add graphics to a digital clone of the textless version. If you are going to downconvert the HD master to create an NTSC version, it is much better to downconvert the textless HD master to NSTC and then add NTSC-resolution graphics in an NTSC edit bay. There are some fonts

determine the kind of tape format the final master will be edited to.

If, for example, a client wants to edit a half-hour 1080i HD program that will ultimately have both a stereo mix and a 5.1 encoded mix regarding its audio, then the master usually has to be edited to a Panasonic HD-D5. You cannot relay a 5.1-encoded audio stream to the audio channels of a Sony HD-CAM. There is no way to bypass the bit rate converters on the Sonv deck and those converters disrupt the encoded 5.1 audio data, making it unusable. Most of the Panasonic HD-D5 machines allow you to bypass the bit rate converters so that the encoded datastream can be relayed to one of the audio channels,

If you want to use pre-read to increase the efficiency and speed of an HD online edit, you have to use the Sony HDCAM, because it is currently the only HD tape format with preread capability. If you want speed and efficiency in the online edit, you can master to HDCAM, then do a digital clone to an HD-D5 so that an encoded 5.1 audio mix — with the bit rate converters bypassed — can be relayed to one of the audio channels of the HD-D5 clone.

The two previous examples illustrate why it is so important to review every aspect of a high-definition project. Proper planning minimizes the number of surprises you encounter, and it becomes a much more enjoyable experience.

Allow the shooter ample time to get used to the HD camera.

used in HD that will downconvert to NTSC without problems. However, this might restrict what your graphic artist can to do with regard to a look for the HD master.

Prior to any HD online edit, maintain close, consistent communication with the facility you have chosen. Go over every aspect of what you want to do in editing an HD project at least twice. Be redundant. Don't be afraid to ask questions concerning the HD format, color correction, graphics and audio when planning what you want for the final master and the audio it will have. These questions sometimes

Production and post production are more complex in HD than in NTSC. In the near future, many of the more complicated aspects of HD production and editing will disappear because of ongoing improvements to HD hardware and software. Engineering and production professionals will adapt quickly to the nuances of HD, and it will no doubt offer opportunities for production that do not exist with NTSC. The real "Golden Age" of television is about to begin.

Tim Werner is a linear online editor at HD Vision in Irving, TX.





Chyron Integrated Graphic Solutions: One Look Will Convince You.

Building on our reputation as the world's premier character generator and graphics company, Chyron continues to set the standard with integrated graphic solutions that com-

mand attention.

The new **Duet Video Graphics Engine**, the most significant advance in character generation since iNFiNiT!, and Chyron's "**A.L.L.**" in one software bundle, are the most complete graphic packages available: **A**prisa, integrated Clip/Stillstore; **L**yric 2D/3D text, graphic and animation display

software; and Liberty paint and animation software.

Plus, iNFiNiT! users can now import messages
directly into Lyric software, insuring a

smooth transition between all their graphic assets.

Duet and Duet HD, brings an open system framework to the challenge of real-time video performance. Combining the benefits of a Windows N™ front end with the speed/performance of Chyron's real-time operating system provides users with the most powerful graphic creativity tools.









5 Hub Drive · Melville, NY 11747 631-845-2000 · Fax 631-845-3867 · www.chyron.com Windows NT is a registered trademark of Microsoft. ©2000 Chyron Corp.



New Products & Reviews

Applied Technology

RTpeak: Template-based graphics systems

BY ISAAC HERSLY

Given the inclusive production paradigm within today's television news operations, elections graphics systems should be included as part of the larger day-to-day news operations. A station's system should use the management database to keep track of all assets, such as text, stills and audio-visual clips, displaying their location and retrieving them for repeated use.

Elections, while they occur infrequently, can be handled in exactly the same manner. Information such as a candidate's head shot, video clip and party affiliation, as well as projected winners, can be stored in a database for immediate access to air. The database manager and graphics system can be still be utilized for day-to-day applications.

Template-based graphics systems can communicate with the database manager and provide a link between it and the graphic display device. They provide the ability to determine the physical layout of the video display from the graphics side. All of the image's aesthetic features (font style, speed of animation, audio clips, and 2D or 3D animation)

a template within the Pilot system. Any number of templates may be stored and grouped for different programs. Any designated person, without

Pilot's template-driven systems provide an approach to graphics that can be used by anyone at any time.

may be developed in advance by the artist. Template-based systems also allow users to access the databases of images, predetermined text and video clips.

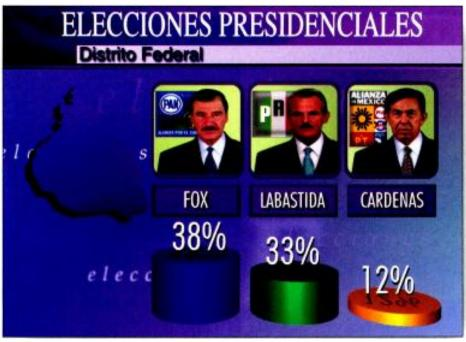
With RTpeak's Pilot News, graphic artists can create a "look" in 2D or 3D space that includes a selection of fonts, still or video window sizes, position, dynamic backgrounds, video clip playback, digital video effects of live camera or recorded material and audio under selections. This look is stored as

specific technical knowledge, may use the Pilot asset management software and Oracle databases to select the proper template for the preparation, storage and sequencing playback of the graphic modules. Pilot then assembles the final product for real-time 2D and 3D display at the touch of a button. Pilot also controls real-time renderers such as the Peak Everest system.

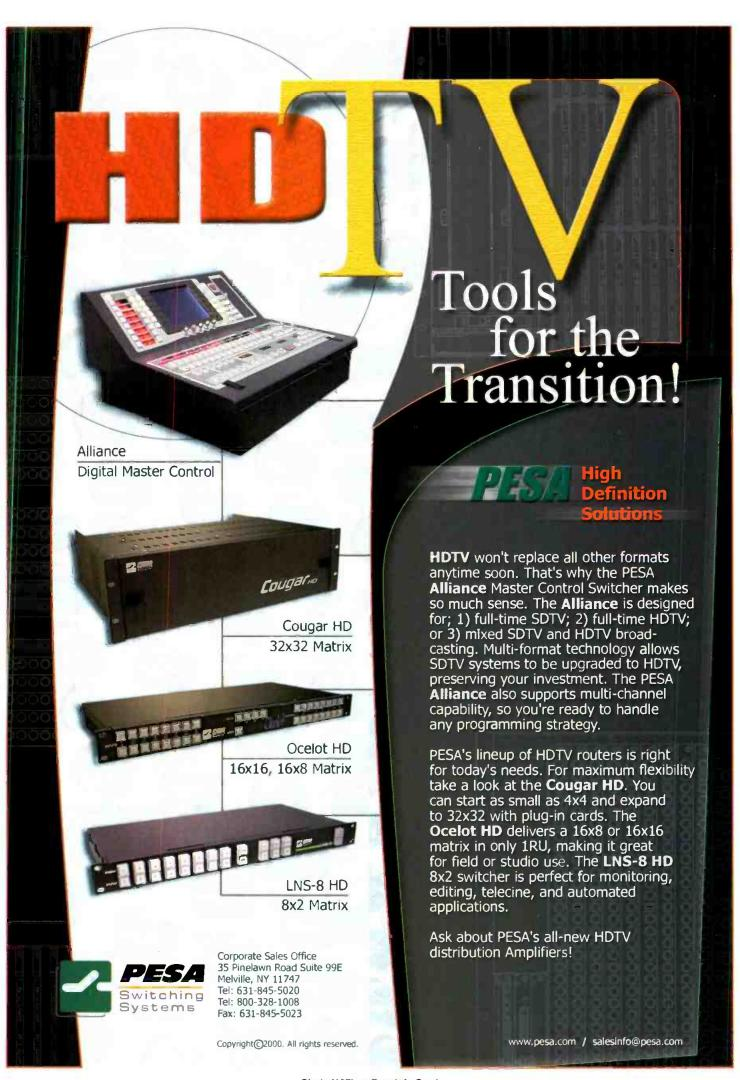
Pilot Live Event software is specially designed to handle fast-changing live events including sporting events, elections and other programs that rely on rapidly changing external data feeds. Data from external sources may be automatically entered into templates and displayed upon request.

Pilot ObjectStore is a user-friendly, streamlined way of managing stills and graphics. The Oracle database provides for quick key word search and library functions. It eliminates the need to manage multiple sizes and positions of stills for archiving. Still images are entered once and then automatically sized and positioned according to the template's graphical requirements. The object library is independent from the on-air look.

While most of this software works within the day-to-day news, sports and financial presentation system, the same tools and procedures can be used when working with election data. The database



Template-based graphics systems can be used both for day-to-day news operations and for special election coverage. To broadcast results during the recent upset election in Mexico, Televista in Mexico City used graphics created with RTpeak's Everest software on six SGI 540 visual workstations.



can be arranged to contain information for all candidates. The artist can create a look for the election information and build animations and displays around it. New templates can be incorporated into the system and automatically updated with new information.

With news organizations often in different locations within a geographic market, the availability of Web-based templates delivers additional editorial exposure. Templates may be accessed securely on the Web for preparation or editorial updates, allowing significant election data to be viewed prior to air. The need for last minute phone calls to gather information before going to air is eliminated and production values are greatly enhanced.

Users may simultaneously access

graphical elements, prepare templates, create rundowns or "playlists" and make last minute changes in the data or alter the rundown sequence on the desktop or the browser. Multiple users can simultaneously make templates for different

website as at the broadcast site.

While the perception has always been that it takes IT specialists to program and maintain systems, today's off-the-shelf products provide easy-to-learn-and-use operation. Most station staffers can add

All of the image's aesthetic features may be developed in advance by the artist.

shows or show segments or prepare graphics for many networks.

Both the broadcast feed and a broadcaster's website can also receive identical up-to-the-minute election data without the need for duplicate data delivery systems, giving the broadcaster's brand image the same quality on the new information, such as a candidate's vital statistics, to a database, or quickly import photos and logos into the graphic element database for a late-breaking story.

Pilot's template-driven systems provide an approach to graphics that can be used by anyone at any time. Often the creation of graphics for live news becomes a bottleneck. Many graphics are created, revised and re-revised from scratch. Previously, the only way to quicken that process was to use generic, pre-fabricated shots rather than story-specific graphics.

No longer does the number of graphics artists you have determine the quantity and quality of your news graphics. The artist is now able to spend more time on larger scale projects and less time on more mundane tasks such as putting text in the appropriate style.

Using each news department's specific templates, reporters can extract their own graphic images in the appropriate style, with the color, animation and design of the graphic driven by the content the user enters.

When looking for a graphics system for elections or day-to-day display applications, stations can utilize off-the-shelf hardware. Key elements to evaluate when selecting a hardware system are based on the desired results: the level of graphics' speed and sophistication and the display quality.

To the extent possible, off-the-shelf software will also serve stations well. The software must be interoperable between a variety of hardware and database types, and any proprietary graphics programs should have the ability to import and export graphics data files from many of the most commonly used desktop programs.

For more information on Peak's graphics systems, circle (451) on Free Info Card.

राग्डिंग में उन्हांग CALL TO PLACE URUER or for entailing 1289 Blue Hills Avenue Bloomfield, Cf 95992 USA mez.cyc-axenxww 2011-666-006

Circle (138) on Free Info Card


Isaac Hersly is vice president of worldwide operations for RTpeak.

World Wide Audio, without leaving your studio.

Rocket Network takes audio production beyond the boundaries of studio walls, making connections that let you work with anyone, anywhere, anytime. It's like a global multi-track.

On-line Flexibility.

Rocket Network uses the Internet to allow professionals to work together on audio productions without having to be in the same physical space. Instead of shipping tapes from place to place or renting high-capacity phone lines, you log into your Internet Recording Studio, where Rocket Network handles the details of passing your parts to others and vice versa. That leaves you free to concentrate on capturing the perfect take, using your own local system to record and edit. Whenever you're ready for others to hear your audio or MIDI parts, you simply post your work to the Internet Recording Studio, automatically updating everyone else's session.





Professional Tools.

Through partnerships with leading audio developers, Rocket Network is bringing RocketPower™ to the professional tools you already use, starting with Steinberg Cubase VST and Emagic Logic Audio. A multi-level permission system lets you control access to your Internet Recording Studio. And our RocketControl™ client offers built-in chat capabilities, so everyone in the session can chime in with feedback as the project takes shape. The Rocket Network Web site offers additional resources and services for audio collaboration.

Full Audio Fidelity.

With Rocket Network, there's no compromise in audio quality—the system handles files in a vast range of formats and compression levels, all the way up to uncompressed 24 bit/96kHz. And you don't need access to a super-fast connection; DSL or T1 is great, but you can also work productively over a humble 28.8 dial-up. The system supports multiple user-defined presets for posting and receiving, and handles all conversions, letting everyone participate in their own preferred format. That means you can conduct a session in a speedy, low bit-rate "draft" mode, then move on while the final parts are posted in the background at full-fidelity.

Escape the boundaries of your studio walls. Register at www.rocketnetwork.com

source code: RN21














A Powerful Connection.

Rocket Network adds a new level of freedom to creative collaboration, allowing you to choose your team - singers, musicians, voice-talent, composers, engineers, producers - based on who's right for the project, wherever they happen to be. With full fidelity, plus anytime, anywhere productivity, Rocket Network is a powerful new connection to the world of audio production.



Internet Recording Studios

New Products & Reviews

Field Report

The Sony DSR-2000 digital videocassette recorder

BY ED FRATICELLI

As the world of digital video technology continues to expand, we find that high-end features start to appear in lower priced equipment. Such is the case with the Sony DSR-2000 DVCAM digital video recorder/player. With the professional features of its "big brother" format, Digital Beta, the DSR-2000 rivals its high-end kin. It definitely brings the DV format into the professional video production system.

The DVCAM format utilizes a 1/4-inch-wide cassette tape and was developed by Sony from the consumer recording system called Sony DV. The format records component digital video with a 4:1:1 sampling system (4:2:0 in PAL). The format also allows for four channels of PCM-encoded digital audio and professional SMPTE timecode.

The DSR-2000 utilizes the Sony DVCAM recording format, which has found its place among television stations and professional video production companies. While footage continues to be originated on film and video formats, the small format, 1/4-inch digital tape origination systems are making inroads. They are doing so by offering high-quality video and audio recording, advanced features and even features that do not exist in other formats, such as ClipLink and 4x real-time transfer.

The DSR-2000 is right at home in a component digital editing environment. With standard SDI connections for video and AES/EBU digital audio connections, the unit can fit directly into an existing Digi-Beta editing configuration. With a full complement of analog inputs and outputs, composite, and both YUV and S-Video component for video and balanced audio, the unit can be adapted to just about any other configuration as well.

In addition to common video and audio connections, the DSR-2000 offers several other digital media connections. The SDT1 connections carry DV digital data for direct DV dubbing between two DSR-2000s or with other DV systems, such as a DSR-85

standard Digital Beta (DVW-500) interface worked well. The Avid automatically assigned a "generic deck" interface, and the DS's DSR-85 driver controlled the deck adequately for the limited use requirement of a nonlinear editing system.

Easy, multifunction playback and editing in a professional environment are made possible with the DSR-2000.


or the Sony DV editing system ES-7. With the optional DSBK-190 plug-in board, the i.Link feature can be used to facilitate 4x real-time transfer of DV data between similarly equipped devices, such as the Sony EditStation.

The serial remote control port connects easily to any standard editing system or other VTRs. I have tested the unit with an Accom Axial editor, Avid Media Composer and Softimage DS systems. A specific interface file has not been developed for the Axial, but the In the linear component digital editing suite, though, the VTR was terrific. The DSR-2000 features pre-read editing capability, a staple feature in a linear digital editing system. This feature worked flawlessly, but the documentation only specified connections to Sony-brand edit systems, so some reference experimentation was necessary. Once properly configured, the unit went right to work. The VTR also features dynamic motion control for slow motion reverse and forward motion, although I found the 1x speed



The Sony DSR-2000 DVCAM digital video recorder/player is useful in television stations and professional video production companies for its DVCAM format, which allows for component digital video recording using a 1/4-inch cassette tape and the ability to play back other DV format tapes.

NTSC Video Demodulator Outperforms All Competition



Compare for Yourself

- ✓ Guaranteed (not typical) specifications
- ✓ Performance comparable to the legendary 1450
- ✓ Full Three Year Warranty
- ✓ All for less than \$6000

What's the secret behind the outstanding performance and unbelievable price of the **msi 320**? Advanced technology. We use modern high-performance VLSI integrated circuits, some of which didn't even exist as recently as 3 years ago, instead of discrete components. We developed a proprietary SAW filter that outperforms anything else available.

But the msl 320 not only outperforms its higher priced competitors, its stable reliable design is also far more user friendly. For example, it has only 8 internal adjustments, compared to the more that 300 tweaks that many competitors require. That's why recalibration costs only \$250.

But don't just take our word for it. Contact us to arrange a FREE demonstration. We'll show you how you can get performance that's head and shoulders above the rest, without paying through the nose.



maximum in each direction a bit limiting. The unit handles split audio/video edits with no problems and searches at a full 60x speed, although the picture's blockiness at this speed made recognizing pictures somewhat difficult. I also found a lack of TBC or

audio is not a concern for most of the work I deal with, I know it may be a concern to others. Full audio scrub in the jog mode makes audio cueing and searching easy. The unit uses a special memory buffer to accomplish this feat.

The DSR-2000 is right at home in a component digital editing environment.

process controllability (video, setup, etc.) through the serial remote port, which I am used to with D-Beta.

But I found the unit provided excellent quality, interpolated slow motion video and seemingly flawless digital pictures. Responses to "speed curve" commands were as good as any VTR I have used. The digital audio from the unit was excellent also. One odd discovery was that the unit uses a full 48kHz sample rate only in the two-channel audio mode, but is limited to 32kHz in the four-channel mode. While four-channel

By far, though, I found one of the unit's most desirable features to be its ability to play back other DV format tapes, as well as DVCAM 25Mb/s tapes. Tapes from Sony DV consumer recorders and cameras can be played in the unit, and the small-sized cassette is mechanically accommodated automatically upon insertion, with no cumbersome adapters needed. Speaking of tape sizes, the standard, larger DVCAM cassette holds a maximum of 184 minutes and the smaller, "mini" cassette holds 40 minutes. Tapes recorded using the Panasonic

DVCPRO25 format can be played as well. While playback from the SDI and analog connections is fully implemented from these formats, recording and editing are not possible, and a clear indication is made of this on the front panel of the machine.

This capability makes the DSR-2000 quite useful in a facility that finds itself faced with having to play back many different tape formats for any given job. DV consumer and "prosumer" cameras are being used for both commercial and corporate video productions, as well as in television newsgathering. The format's low cost and high-quality pictures are being discovered by many video content producers. Easy, multifunction playback and editing in a professional environment are made possible with the DSR-2000.

For more information on Sony's DSR-2000, circle (450) on Free Info Card.

Ed Fraticelli is the director of engineering and post production for Production Masters Inc. Pittsburgh.



Which one are OU?



Off



On

MGE UPS SYSTEMS

The Uninterruptible
Power Provider

With MGE UPS SYSTEMS, you're On!

MGE UPS SYSTEMS offers power protection and management solutions to protect computer users from power fluctuations that cause data corruption and from power outages that can have devastating effects on productivity and data security

If 90% of the Fortune 500 and 40% of Internet Data Centers trust MGE with their critical data and systems, shouldn't you?

Circle (142) on Free Info Card

M G E
UPS SYSTEMS

www.mgeups.com

New Products



BATTERY CHARGER/ANALYZER

Christie Electric Universal 60: part of Christie's ProEase line; offers standard features including digital voltmeters and ammeters. temperature protection and single cell charging ability; can also service all battery chemistries, provide on-site discharge and self-calibration without disassembly, and perform 60A charge; 310-715-1402; fax: 310-618-8368; www.christiecorp.com. Circle (358) on Free Info Card

BROCHURE

LEDtronics 470nm Super Blue LED brochure: provides information about Direct Incandescent Replacement, Discrete and PCB Super Blue LEDs, including physical specifications, part numbers and cross-reference charts; 800-579-4875; 310-534-1505: fax: 310-534-1424: www.ledtronics.com.

Circle (359) on Free Info Card



VIDEO CAMERA

Sony DXC-390: three-CCD color video camera features technology improving camera sensitivity; designed for applications requiring picture accuracy and detail, such as weather shooting. distance learning or videoconferencing; provides a resolution of 800 TV lines, a high S/N ratio and new 10-bit digital signal processing technology; also available in a PAL version; 800-686-SONY; 201-930-1000; fax: 201-930-4752; www.sony.com/professional. Circle (360) on Free Info Card

MULTICHANNEL VIDEO TRANSMISSION SYSTEM

Artel Video Systems DigiLink 9000: can transport multichannel baseband video/audio, 256 QAM and integrate with ITU standard DWDM technology for bandwidth-efficient transmission of cable television and MPEG-2 TV quality video; useful in video-ondemand applications; 800-225-0228; 508-303-8200; fax: 508-303-8197; www.artel.com.

Circle (363) on Free Info Card

MICROFILTERS

Television Eq. - Matthey/Metawave TBW446B: eliminates buzz and interference caused by audio subcarriers in cable TV, ENG trucks and satellites; filters out 4.83MHz audio subcarrier; supplied in a stand-alone, die-cast box with BNCs in/ out; also available with various cut-off frequencies and custom design services; 914-278-0960; fax: 914-278-0964; www.matthey.co.uk.

Circle (364) on Free Info Card



COMPUTER-TO-VIDEO SCAN CONVERTER

Communications Specialties Inc. Scan Do Studio:

professional level video scan converter offers an internal chroma keyer, variable keying window, and user-selectable key color, studio timeable genlock and anti-flicker filters; can be used in upstream or downstream keying modes or as a stand-alone unit; supports resolutions of up to 1280 x 1024; features 1RU design; 888-4 FAX NOW; 631-273-0404; fax: 631-273-1638; www.commspecial.com.

Circle (362) on Free Info Card


MULTICHANNEL INTERNET BROADCAST SYSTEM

Dalet Digital Media Webcast management system: a joint venture with Champion Computer Corp.; offers webcasters turnkey solutions for design, procurement, installation, training and support; also offers the capability to stream over 100 channels of audio and multimedia content; the system consists of Dalet's broadcast software installed on IBM servers configured for large-scale content storage and streaming; combines Dalet's knowledge of content management and broadcasting, and Champion's knowledge of storage management and IBM equipment; 212-825-3322; fax: 212-825-0182; www.dalet.com. Circle (366) on Free Info Card

UPGRADE PROGRAM FOR SPHERE/CUBE OWNERS

Accom Affinity upgrade: upgrade program offered exclusively to current owners of StrataSphere, VideoSphere, Cube and TurboCube; allows Sphere and Cube owners to continue editing on their existing systems, while offering a substantial discount on the Affinity; offer is valid through Sept. 29, 2000; 650-328-3818; fax: 650-327-2511; www.accom.com.

Circle (368) on Free Info Card



Remember, your digital signal is only as strong as its weakest link.

EQUIPMENT

SOF TWAR

SERVICES



Don't fall for the idea that any old BNC will work for your DTV signal. Use the only true 75 Ohm BNCs on the market specifically designed for DTV applications—

ADC BNCs. They're capable of outstanding electrical performance up to 3 GHz. They're equipped with positive locking center conductors and precision molded insulators to eliminate impedance mismatch. They're ZBER Certified. And they're only available from the people who have DTV down to a science. ADC.

To learn more about ADC BNCs, call 1-800-726-4266 in North America, or (952) 946-3000 worldwide. Or visit www.adc.com/broadcast.



The **Broadband** Company



ACCESSORY POWER DISTRIBUTION SYSTEM

Pulizzi Engineering Accessory power distribution

systems: power systems are 1U high x 19-inch rack mounted and USL/CNL listed; rated at 240VAC/16A full load, with the TPC981-2626 rated for 240VAC/24A full load; TPC981 models utilize up to 10 NEMA L6-15R outlet receptacles with NEMA L6-20P power input plugs; T9092B-CB-2618 has 15 IEC 60950 C13 outlets and an IEC 60950 C20 power inlet; 800-870-2248; 714-540-4229; fax: 714-641-9062; www.pulizzī.com.


Circle (361) on Free Info Card

SATELLITE RECEIVERS/ANTENNA

Standard Communications OMNI Digital 4:2:2CI: provides MPEG-2 DVB 4:2:2 P@ML and MP@ML processing, as well as common interface capabilities for conditional access flexibility; inputs available in DVB 8PSK, QPSK, ASI and SPI; simultaneous output in analog and digital video and audio; offers capability for Dolby Digital AC3 capability for 5.1 and downmixed stereo; features plug-in security cards, front panel test ports and a BER Status Meter; 310-532-5300; fax: 310-532-0397; www.standardcomm.com. Circle (369) on Free Info Card

PRODUCT CATALOG

Andrew Catalog 38: 752-page full product catalog serves as a complete reference source for Andrew's wireless RF system planners and product specifiers; features detailed descriptions, specifications and technical data, with new sections for broadband antenna products and ISM, MMDS, and UNII Band Passive products; also available online;



800-DIAL-4-RF; 708-349-3300; fax: 708-349-5444; www.andrew.com.
Circle (370) on Free Info Card

DESKTOP VIDEO SYSTEMS

DVS Digital Video Systems Inc ClipStationPRO/HDStationPRO: Windows 2000-based versions now available, offering users Windows' plug-and-play capabilities and 32-bit functionality; uncompressed boards offer video and audio recording in D1/D5 and real-time input and output of eight- and 10-bit uncompressed, digital serial HDTV signals respectively; features include RGB/4:4:4 and 4:4:4:4 mode and up to 250+ minutes record/play time with partitioned disk storage, clip management and nonlinear play-list for ClipStationPRO; HDStationPRO supports HD and post-production standards such as 1035/1080i, 720p and 1080p24/30 and offers analog HD monitoring output with overlay and RS-422 ports interface for VTR master control and VTR emulation purposes; 818-241-8680; fax: 818-241-8684; www.digitalvideosystems.com.


Circle (372) on Free Info Card

AUDIO CROSSPOINTS ARE NOW OBSOLETE LIGHTHOUSE DIGITAL SYSTEMS

TODD A/O
Craig Nichols

Hollywood, CA

In front of an 848 x 848 OZ TDM & High Def Router.



Audio Products

1024 x 1024 TDM/DSP Routing without tle-lines. Combine digital, analog, synchronous, asynchronous and remote frame/MADI inputs in a single system...and route them to any output. Up to 60% space savings over competitive models.

- Sample rate converters on all AES inputs.
- · Mix stereo to mono and vice versa.
- MADI (56 channel) or 64 channel satellite I/O.
- RS422 and Time Code I/O.

Video Products

- 64 x 128 I/O High Definition Routers with reclockers & equalization.
- №256 x 512 I/O Serial Digital Routers.
- Copper or fiber on any I/O module.

Control Products

 Hardware Control Panels, Internet confrol, Java/Network Control Panels, NT Server, second party control and Touch Screens.



Founders Bob & Rick Grant

Please contact us

Lighthouse Digital Systems
 888 494 7300
 FAX 530 272 8248
 http://www.lighthousedigital.com

Circle (146) on Free Info Card

network Flashlink®

E/O AND O/E CONVERTERS
(1310 AND 1550 LASERS) - SHIPPING NOW!

2 CHANNEL WDM - SHIPPING NOW!

10 OPTO MODULES IN ONE 19"-2RU FRAME (HOT SWAPPABLE CARDS)

UPTO 31 dB OPTICAL BUDGET (150 KM WITHOUT REPEATER)

SINGLE OR REDUNDANT BUILT-IN POWER SUPPLY

PATHOLOGICAL SDI W/O ADDITIONAL SCRAMBLING

ADVANCED CONTROL SYSTEM (RS-422, TCP/IP, WEB AND SNMP CONTROLLER)

In the near future: DWDM communication systems, Multiformat Electrical Multiplexers (TDM) etc.

3 YEARS WARANTY

flashlink", the revolutionary new video transmission concept from Network Optronics. Uncompressed distribution and contribution of video and associated sound through advanced fiber technology. Almost unlimited capacity through a unique combination of DWDM and TDM. Huge cost savings for the broadcast, post-production and entertainment industries. Creating new opportunities for telecom providers. It will soon be possible to handle more than 64 SDI signals uncompressed on multiple sites more than 150km apart on one single fiber.



Routers: 64x64, 32x32, 16x16, 8x8, 16x2 (128x2)

Advanced Control Panels,
PC Software

INTERFACE TO THE MOST
SOPHISTICATED 3RD PARTY
CONTROL SYSTEMS AVAILABLE

DA'S AND CONVERTERS

3 YEARS WARRANTY.

LARGE STOCK HOLDING.

www.network-electronics.com

www.network-optronics.com



VikinX*, the world s most compact routers for the Broadcast, Telecom and Multimedia markets with the best price/performance in the business. Many thousands sold to more than 55 countries world wide. New blue front design, new backlit pushbuttons, new HD routers, new power supply solutions etc.

CALL US OR YOUR LOCAL DISTRIBUTOR FOR A FULL INFORMATION PACK!

Network Group AS

P.O.Box 1020, N-3204 Sandefjord, Norway Tel: +47 33 48 99 99 Fax: +47 33 48 99 98 e-mail: sales@networkgroup.no Circle (147) on Free Info Card

SEE US AT IBC BOOTH 110 HALL 8!

Mr. Morten Bilet, Network Electronics 236 77 Street, North Bergen, NJ 07047 Tel: (201) 854-8418 Fax (201) 854-7420

email: mbllet@earthlink.net

STREAMING MEDIA PRODUCTION SYSTEM

Media 100 iFinish 3.2: new version offers enhancements including unlimited file size support, dual-head graphics support and Windows 2000 compliance; 800-773-1770; 508-460-1600; fax: 508-624-9384; www.media100.com.

Circle (378) on Free Info Card



SURGE PROTECTOR

New Frontier SX2120-SEQ: provides surge protection and power conditioning for up to 14 pieces of audio, video, broadcast and computer equipment; new model can power electronic devices in a group up and down sequentially; rear panel features 14 standard grounded AC receptacles; features programmable functions and time delays and a Phoenix terminal block connector for remote control via momentary switches or applied voltage; rated for 20 amps at 120 volts; 215-862-9344; fax: 215-862-0270; www.frontierelec.com.

Circle (380) on Free Info Card

BROADCAST AUTOMATION SOFTWARE

Video Design Software GameTrak: client/server application designed to allow broadcasters to generate live out-of-town scores and statistics from an external data source; operates on the Chyron iNFiNiT! family and Chyron Duet products; can be used with a SportsTicker data feed to show schedules, clocks and scores; can display statistics on the Chyron by using a SportsTicker premium feed; server interfaces with the SportsTicker feed to show the user all slugs and data errors; 631-249-4399; fax: 631-249-4341; www.videodesignsoftware.com.

Circle (373) on Free Info Card

REEL LOADER

Roll-A-Reel Company Style C Roll-A-Reel: space saving model of the reel-loading device; CEMA-rated at 3000 pounds; two platforms are placed behind the reel flanges for roll-on loading of reels of any width; features a built-in steel loading ramp and spring-loaded front roller lock, eliminating the need for jacks or cranes; keeps the reel no more than four inches from the floor; 513-761-8500.

Circle (371) on Free Info Card

ISOLATOR

Jensen Transformers ISO-MAX VB-1BB: neutralizes ground loop problems to eliminate "hum bars" and associated artifacts for maximum fidelity in home theater and professional video applications; offers an isolation spec of 120dB common mode rejection ratio at 60Hz; other features include wide bandwidth

> of -3dB at 10Hz to 10MHz, with a low insertion loss rate of .55dB; can withstand transient voltages exceeding 350 VRMS from I/O and 500 VRMS from I/O to case; 818-374-5857; fax: 818-763-4574; www.jensen-transformers.com.


Circle (374) on Free Info Card

IP CONTROLLER


Knox Video NetControl2000:

headend hardware converts IP commands to RS232 to communicate with Knox routing switchers and other remote control devices; controls all video, audio and computer signals on a LAN or on the Web; private control site is created on the Web, with Knox proprietary software, allowing for increased security; control sites for single or multiple routers can be created, featuring a graphical interface: ideal for educational applications, teleconferencing and cable headend control; 301-840-5805; fax: 301-840-2946; www.knoxvideo.com.

Circle (376) on Free Info Card



Circle (148) on Free Info Card



No matter how high, how far, how fast, how clear, how icy, how windy, how wet or how many.

PiRod's solutions are SOLID.



PiRod can manage your unique tower needs with custom-designed solid rod, free-standing or guyed towers built to your specs and erected where you need them now. Our towers are solid—engineered to handle your most critical problems—and customers tell us that our turnkey design and erection services are pretty solid too. Like our record of providing tower solutions since 1952. So when you need a solid partner for your communication needs, call PiRod. When it comes to towers, there's just nothing hollow here.

Solid Rod, Solid Service, Solid Value

For a free guide to tower selection and a fast, courteous response to your request for a quotation, contact:



PiRod, Inc. P.O. Box 128 Plymouth, Indiana 46563-0128 (219) 936-4221 Fax (219) 936-6796 www.pirod.com Circle (149) on Free Info Card





Circle (150) on Free Info Card

bvs v-chip rating monitor



The economical VC-2 provides broadcasters with an instant, visual display of Content Advisory ratings

- Transparent video specifications
- · Operates from loop-through composite video
- Extracts, decodes and processes V-chip data carried on line 21, field 2 of the Vertical Blanking Interval
- Six, 14 segment LED displays provide a graphic, alpha-numeric readout of both Age and Content rating as per EIA-744-A
- Supports the following rating systems: M.P.A.A. / U.S. TV Parental Guideline / Canadian English Language / Canadian French Language
- Housed in 3½" x 3" x ½" steel minibox
- · 9V DC adapter supplied
- Up to 5 VC-2's may be mounted in a 1RU frame (FR715)

<u>broadcast video systems corp.</u>

40 West Wilmot St., Richmond Hill, Ontario L4B 1H8 Ph(905)764-1584 Fax(905)764-7438 E-mail: bvs@bvs.on.ca Website: www.bvs.on.ca

Circle (151) on Free Info Card

WAVEFORM/VECTOR RASTERIZER

Magni Systems MM-400: converts waveform and vector display information to a standard video signal for display on a picture monitor or routing through facility; display can be switched between pictures and waveforms at the touch of a button; allows users to set camera levels before a shoot, check time base correctors and color fidelity, and identify problems including hue shift, smearing, muddy contrast and loss of detail; offers three loop-through inputs to accept three composite signals or one Betacam, MII or RGB signal; 800-237-5964; 503-615-1900; fax: 503-615-1999; www.magnisystems.com.

Circle (377) on Free Info Card

ELECTION GRAPHICS PACKAGE

Orad Election 2000 Package: package contains MobileSet portable virtual set system, customized graphics for each station and free installation and training; a full elections graphics package from EGAD! and multiple CG backgrounds for results and promotional trailers is included as part of the Election 2000 package; requires minimal hardware for operation consisting of an SGI O2 workstation, chromakeyer and an A/D converter; 212-931-6723; fax: 212-931-6730; www.orad-ny.com.

Circle (381) on Free Info Card

HD PLASMA DISPLAY PANEL

Panasonic TH-50PHD3U: 50-inch, 16:9 wide aspect ratio display features 1366 x 768 UXGA resolution, a panel brightness of more than 500cd/m2 and a contrast ratio of over 2000:1; can produce 16.77 million colors, with 1024 shades of gray scale; has a horizontal/ vertical viewing angle of more than 160 degrees; 800-528-8601; 323-436-3500; fax: 323-436-3660; www.panasonic.com/broadcast.

Circle (382) on Free Info Card

DVD-RAM


Panasonic 4.7GB/9.4GB DVD-RAM: new drives and bare disc media provide higher capacity, increased recording speed and broad compatibility; allows users to develop theater-quality DVD videos, as well as downloading from the Web; ASACA, LaCie, Pinnacle Systems and VERITAS assisted in creating applications for the DVD-RAM drives, including creating libraries storing 18 days of continuous-play video for streaming video, Web video and broadcast production; USB, FireWire PC and notebook 4.7/9.4GV subsystems provide almost unlimited storage capacity; 800-528-8601; 323-436-3500; fax: 323-436-3660; www.panasonic.com/broadcast. Circle (383) on Free Info Card

DISK RECORDER

EVS Broadcast Equipment 6-channel Live Slow Motion:

users can choose from two configurations; the "four record + two play" allows users to record four cameras and simultaneously play back two channels for replay and editing; remote control panels allow one or two operators to control the unit and assign any of the four inputs to any output; internal keyer and mixer board enables the operator to chain two or several replays with dissolve/wipe transition; the "three record + three play" configuration allows three operators to control the unit, recording on three cameras; +32 41 22.00.70; fax: +32 42 22 22 98; www.evs-broadcast.com.

Circle (387) on Free Info Card



specifically designed for virtual studio applications, he Ultimatte 9 offers features that produce a nolished virtual production where visual mprovements can be seen on the screen while softern line production costs are reduced.

DEPTH OF FIELD with BACKGROUND DE-FOCUS

-Automatic background defocusing that requires no software programming or -physical hookup to the camera or computer.

AMBIANCE and COLOR CONFORMANCE

Analyzes the background and automatically adjusts the foreground color in real-time.

EDGE CONTROL with AdvantEdge

Produces a flawless edge and can be used alone or in-konjunction with sub-pixel matte sizing and positioning controls.

OVER-EXPOSURE CONTROL

Corrects problems with over exposed blue screens with no loss in detail.

EIGHT-INPUT ROUTER

Configurable so that any of the inputs can be used for Foreground, Background or Matte signals, providing enhanced versatility.

The new Ultimatte 9 and Ultimatte 400 are part of the third generation of Ultimatte's all digifal compositing devices. They feature the Emmy and Oscar winning technology that has gained Ultimatto Corp. a reputation for the best blue- and green-screen compositing in the world. Both are fully linear matting systems, producing totally realistic composites even when the foreground contains smoke, shadows, soft edges, and other translucent and transparent quali-

PROGRAMMABLE REMOTE CONTROLS

Both the Ultimatte 9 and the Ultimatte 400 feature advanced remote controls which can control up to 4 Ultimatte main units. "On Air" tally lights, reduced menu layers and programmable menus give you easy access and control.

ULTIMATTE 400

ultimatte

The new, low cost all-digital compositing hardware featuring matte controls, foreground background colorizing controls, windowing internal controls, programmable remote, non-volatile memory.

20\$54 Plummer Street Chatsworth, CA **MZU**


+1.818.993.8007

Ph: Fax: +1.818.993.3762

E-Mail: sales@ultimatte.com Ultimatte Europe Zijdstraat 72 1431 EE Aalsmeer The Netherlands Ph: +31.297.380.935 Fax: +31.297.380.939



www.ultimatte.com



Full Coverage. Lower Prices.

VIEWPORT 4 to 20"



COLOR LCD VIDEO MONITORS

AC/DC Video Monitors: Composite, Y/C, YCrCb, SDI AC/DC Dual Monitors: Video plus CGA thru SXGA AC/DC Computer Monitors: 6.4 to 20" (1280x1024)

Slim Sizes, Light Weight, Long Life Bright Screens, Good Color, Low Power Metal Cabinets, Protected Screens (cleanable, touchable) NTSC/PAL/(SECAM), 320x240 up through 1280x1024 Resolutions

OBOLAND COMMUNICATIONS

P.O. Box 4728 • Mission Viejo, CA 92690 USA • (800) 918-9090 (949) 367-9911 • Fax: (949) 367-9944 • www.bolandcom.com



Circle (153) on Free Info Card

VIDEO

A good thing just got better

HD10C HD Serial to Analog Video Converter

Now works with 1080 p 24!

HD10C Features **HD-SDI** Inputs

1080i 50/59.94/60 1080p SF 23.98.24 720p 59.94/60

Outputs

HD Analog RGB/YPbPr SVGA (multi-sync) 2 HDSDI Outputs 10 bit





800-251-4224 Tel 530-274-2048 Fax 530-274-9442

www.aja.com Circle (154) on Free Info Card

PLASMA DISPLAY





features peak panel brightness of 650cd/m2 and 2300:1 contrast ratio; other features include a Real Black Drive System, adaptive brightness intensifier, false-edge predictor filter and UXGA/ HDTV compatibility; offers a 16:9 aspect ratio and 160-degree viewing angle; displays VGA, SVGA, XGA, SXGA and UXGA resolutions; is equipped with component video (YPbPr) inputs and enables viewing of DTV broadcasts in 1080i, 720p, 480p or 480i; 800-528-8601; 323-436-3500; fax: 323-436-3660; www.panasonic.com/broadcast. Circle (389) on Free Info Card

REVERB **PLUG-INS**

Kind of Loud **Technologies** RealVerb Stereo



Plug-ins: high-quality reverb for Pro Tools and Digi 001, now shipping from Kind of Loud Technologies; allows users to control audio room shape, size and texture, as well as morphing and blending in real time, with no pops, clicks or distortion; also allows panning within the stereo spectrum: 831-466-3737; fax: 831-466-3775; www.kindofloud.com

Circle (391) on Free Info Card

NETWORK-ING AND STORAGE INFRA-STRUCTURE



Omneon Video

Network Video Area Network:

now shipping from Omneon; stores HD HDCAM, DV, DVCPRO 50, MPEG-2, uncompressed 601 and streaming files; also features IEEE 1394 connectivity with leading industry interfaces; users can transparently share access to the same stored assets through a single file system; 408-585-5000; fax: 408-585-5090; www.omneon.com.

Circle (392) on Free Info Card

There's a lot of experience in this little box











UTAH POO

From the 20-year industry veterans who forged the development of the early analog routers ... who led the way into digital routing ... and HDTV ... now comes ... a very clever little box: the UTAH-200. Handling both analog and digital signals, both video and audio signals, the UTAH-200 gives you the routing flexibility you need in today's environment. And all in the space of a bread box.

The UTAH-200 ... the answer for all your small router needs.

- Compact, two rack unit frame, up to 32X32
- Internal eight-level control system
- Control expansion capability to interface with the SC-3 Control System
- All-in-one capability for analog or digital, audio or video
- Alarm indicators for over-temperature, power supply over/under-voltage, CPU failure or fan failure
- Top quality and cost competitive

To find out more about the UTAH-200 and our other routers (like the UTAH-1500 HDTV and UTAH-300 large scale system), visit our website at www.utahscientific.com

Circle (155) on Free Info Card

See us at IBC 2000/Stand 2.120



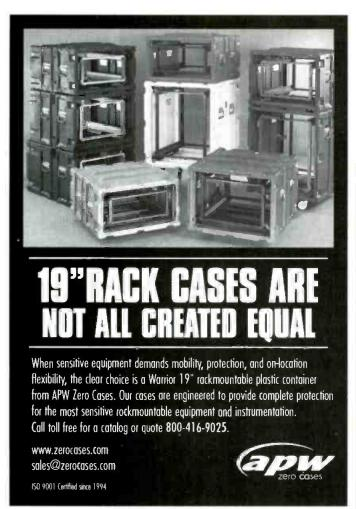
CORPORATE HEADQUARTERS
4750 Wiley Past Way, Suite 150
Salt Lake City, UT 84116
Tel: 801-575-8801
Fax: 801-537-3099
Email: sales@utahscientific.com

EUROPE

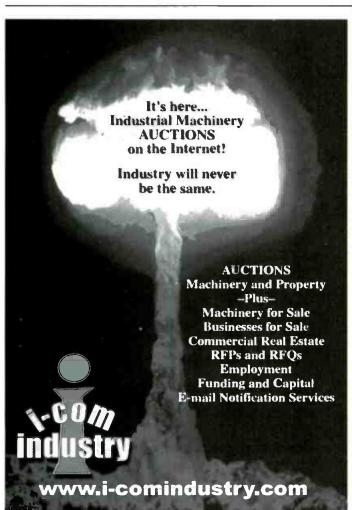
Via F.Ili Bandiera nº. 52 20050 Verano Brianza Milano, Italy Tel: +39.0362.330001

Fax: +39.0362.220656 Email: cve-milana@ssst.it









Circle (157) on Free Info Card

AUTOMATION SYSTEM

Odetics Micro Station: now shipping from Odetics; designed for smaller market stations, to automate video programming and the insertion of interstitial material; includes digital disk storage, machine control, and software; plug-and-play device comes complete with software suite, including applications for media preparation, database management and on-air playlist management; 714-774-2200; fax: 714-780-7594; www.odetics.com/broadcast/. Circle (351) on Free Info Card

GRAPHIC FILE CONVERTER

Inscriber C2i: an NT-based, stand-alone application now shipping from Inscriber that converts Chyron message files to fully editable Inscriber layouts; recognizes and reads Chyron message files within a Windows NT file system; allows broadcasters and post production professionals to connect directly to a Chyron device via FTP protocol; converted files retain backgrounds, logos and other resources that were originally used to render the pages; 800-363-3400; 519-570-9111; fax: 519-570-9140; www.inscriber.com.

Circle (352) on Free Info Card

LAPTOP EDITING SYSTEM

Panasonic AJ-LT95: now shipping from Panasonic; a DVCPRO50 4:2:2 laptop editing system; video production capabilities include 525/625 and DVCPRO/DVCPRO50 switch-



fax: 323-436-3660;

www.panasonic.com/broadcast.

Circle (356) on Free Info Card

30" VIEWABLE HDTV MONITOR

Princeton Graphics AF3.0HD: now shipping from Princeton Graphics; supports all ATSC HD formats, video and VGA, SVGA and XGA resolutions from computer

and XGA resolutions from computer sources; includes six preset memories for the most common DTV resolution formats — 480p, 720p and 1080i — and for VGA, SVGA and XGA; also features a horizontal scanning range of up to 50kHz and custom memory settings for black level, contrast, geometry and masking; 800-747-6249; 714-751-8405; fax: 714-751-5736; www.princetongraphics.com.

Circle (357) on Free Info Card





When there's no room for failure, choose a Ciprico storage solution.



For over 15 years, Ciprico has been providing reliable image data **storage solutions** for some of the biggest names in the entertainment and broadcasting industries.

Ciprico's complete array of direct-attached and networked storage solutions help you store image data with confidence, **increase your productivity**, and meet mission-critical performance needs.

Our systems support multi-channel processing, are reliable and **easy to install**. They're backed by a **team of top support professionals** with unrivaled technical and industry knowledge.

Visit our web site at **www.ciprico.com** to read case studies about how we've helped some of the biggest names in the business maximize their visual computing applications. Or call 1.800.727.4669. Ask to receive a complimentary reference **pocket guide** that calculates the hours of storage time needed for the ATSC standard video formats.



Ciprico Inc. Headquarters: 2800 Campus Drive, Plymouth, Minnesota 55441 • 763.551.4000 • Fax: 763.551.4002 Ciprico International, Ltd.: United Kingdom • Singapore • Tokyo

Business Wire

Business highlights from broadcast and production

BY LAURA COLLINS, EDITORIAL ASSISTANT

Doyle Technology Consultants recently completed Loudeye Technology's Santa Monica office. The new facility allows Loudeye to meet its clients' encoding, management and digital media distribution needs.



Panasonic, the prime contractor for the 2000 Olympic Games, recently selected Videotek to provide test and measurement equipment for the Games.

The company is also working with the Post Group on a new HD cinema process that allows filmmakers to view dailies in high definition. Negative film is delivered to the Post Group and transferred to Panasonic's D-5 HD full-bandwidth, 10-bit format for viewing on the movie or television set using Panasonic's DLP-based digital projector. The process has recently been used on the feature film *Return to Me*.



Several facilities recently took delivery of Vecta Multistandard DTV Stillstores from Avica, including Pacific Data Post in Santa Monica, CA, East Coast Post in New York, and International Video Conversions and VDI Multimedia in Burbank, CA. Laser Pacific Media Corp. in Hollywood purchased two of the stillstores, marking Avica's first 1080p/24sf installation for HD mastering.

QuVIS' QuBit digital motion image recorder was used in the digital premiere of *Titan AE*, the first movie to be delivered and distributed via the Internet, at the SuperComm trade show in Atlanta. The movie was digitized using QuBit, transported from Los Angeles to Atlanta on a high-speed Cisco network and then shown using a digital cinema system incorporating the QuBit.

The QuBit is scheduled for installation in seven digital cinema theaters worldwide, including the Cinema Mundo E in Mexico, Seoul Cinema Town in Korea and AMC Tokyo Disneyland in Japan.

There are currently 30 digital cinema theaters, and all use QuBit for digital recording, storage and playback.



Harris Corp. provided CBS affiliate WRDW-TV with a new multichannel digital master control, a FlexiCoder MPEG-2 encoding system, and other equipment to enable the station to broadcast the 2000 Masters golf tournament in HD.

The station's digital channel, WRDW-DT/31 provided HD coverage of the tournament to close to 600,000 area viewers and patrons at the Augusta National Golf Club.

UPN station KXTU-LP in Colorado Springs chose an Itelco 5kW transmitter to reach its audience in southern Colorado.

Screen Shot

Accom produces golf tournament effects

ESPN and NBC used Accom products in their coverage of the 100th U.S. Open Golf Tournament in Pebble Beach, CA, including Dveous Digital Video Effects systems, APR Attache Digital Disk Recorders and Abekas 6000 Multiflex DTV Servers. ESPN utilized three dual twin Dveous systems in its production and edit trucks to produce effects, including fly-in screen graphics and bar wipe transitions, score boxes, and boxes showing two golfers on different holes simultaneously. ESPN also used the Abekas 6000s to pull clips from recorded material and create edited pieces quickly.

NBC used two dual twin Dveous systems and two Attache DDRs in its production trucks for transitions, bumpers, rejoins and "fax" checks on the cameras, as well as for building score boxes.



yU + co layers images for MI2 title

yU + co produced the main title sequence for Mission Impossible 2. The sequence begins with the trademark image of a match head lighting a fuse and continues with layered images of rotating glasstextured 3D letters spelling the word "mission," images of cells dividing and an etched drawing of a Greek warrior battling a chimera provided by Paramount



Advantage

Audio Equipment for Broadcasters

• Best Price Guarantee* • Same Day Shipping* • Extended Hours Knowledgeable Sales Staff
 Flexible Terms

YOUR SOURCE PROFESSIONAL **AUDIO**



Stellier #

Broadcast Supply Worldwide stocks the widest range of professional audio products

suitable for the TV/video industry. From the newest digital

audio editing equipment to the tiniest lavalier microphone, you'll find it at BSW at a great

low price. We've been serving radio and TV broadcasters for over 26 years. Let our knowledgeable sales staff help you find the right equipment for the job, with quick delivery. Call us today.



Let BSW Work to Your Advantage!

We offer a best advertised price quarantee, same day shipping of in-stock items', sales professionals with real-world experience and sales hours from 9:00 AM to 9:00 PM Eastern Standard Time.

Circle (159) on Free Info Card

FREE **Pro Audio Catalog** Call BSW 800 426 8434

To Order Call or Visit Our Website at www.bswusa.com

* Call or see www.bswusa.com for details.

vw americanradiohistor

Plus8Video added two 11.5 x 5.3 HD Cine Style lenses from Angenieux to its inventory of HD equipment.



Australian Broadcasting Corporation (ABC-TV) in Perth, Australia, purchased the first Postation II from DSP Media.



Pictures. These last two elements of the sequence refer back to an integral element of the plot, a virus called "Chimera." yU + co artists modeled and animated the 3D letters and colorized and digitally treated the cell imagery, as well as manipulating the etching of the warrior and chimera.



Panasonic records Vietnam War memoir

Panasonic's AJ-PD900WA 2/3-inch
DVCPRO50 progressive camcorder was
recently used to shoot a Vietnam War
memoir, "Flight Line: The Army Helicopter
Pilots of Vietnam," for broadcast on PBS.
The tentative air date for the memoir
will be Nov. 11, Veterans Day. Producers
Chris Fetner and Jeremy Wood used
the AJ-PD900WA to shoot 100 hours
of interviews with more than 20

veterans for online mastering to Panasonic's D-5 full-bandwidth, 10-bit recording format and delivery to PBS.


The equipment was chosen because a digital, 16:9 acquisition format, upgradeable to HD, was needed for later preservation and easy manipulation of the footage at the National Vietnam War Museum.

Prime Image routes video for Pope's visit

Prime Image provided its digital time base corrector/frame synchronizers for the Pope's visit to Israel. Prime Image set up the transmission sites in many of the places the Pope visited, including Bet-Lechem, where the main event took place. External video inputs from Sony and Philips cameras were linked to control suite equipment by cable and then routed through Prime Image's F/S.

The frame synchronizers eliminated timing and color correction problems and reduced the cost of production by \$10,000 over renting OB trucks with multicore cables.

Design and Mix a Cable Channel with Revolutionary Multimedia Insertion Technology!



Fundamentals

- Concurrent display of analog video input and MPEG-2 video in scalable, movable windows
- Scalable, 24-bit graphics overlays with 256 levels of transparency
- Back-to-back MPEG audio/video playback with genlock for seamless ad insertion
- Hardware-assisted scrolling and crawling of multiple graphics windows
- NTSC/PAL composite video support, optional S-video support

horizontally crawling text or graphics

Single-slot PCI card - Supports multiple boards in a single system - Windows NT 4.0 support

Winci – The Professional Broadcast, Multi-Source Video and Graphics Mixer



1-888-478-2687 sales@enseo.com www.enseo.com

Circle (160) on Free Info Card

Working Up To Something Big?

Towers

Equipment Shelters & Cabinets

Lighting & Accessories

Construction Services

Antenna Mounts & Masts



Your **One** Solution for Towers up to 2,000 feet!

If you are working up to something big, then work with ROHN. We have the engineering expertise, high-volume capacity, galvanizing and other manufacturing capabilities to take on your biggest challenge — all at competitive prices!

You Need it Where?

No Problem... our worldwide construction group can complete your installation no matter where it is. For DTV, AM/FM, Microwave and more, talk to ROHN... Your One Solution.



Phone: 309/697-4400

Fax: 309/633-2695

World | 6718 West Plank Road Headquarters | Peoria, Illinois 61604 USA

Learn more on the web @ www.rohnnet.com

Circle (161) on Free Info Card

www.americanradiohistory.com

DIGITAL S TELEVISION 2000 CONFERENCE & EXHIBITION

December 6 - 8 Hyatt Regency Grand Hall Atlanta, Georgia

A MUST ATTEND EVENT FOR ALL
DECISION-MAKERS INVOLVED IN
TELEVISION & PRODUCTION

VISIT WWW.DTVCONFERENCE.COM OR CALL 225.751.5626 OR RETURN COUPON

Fill out the form below to make sure you receive all the program and registration information as it becomes available

Broadcast ENGINEERING

WORLD BROADCAST ENGINEERING

millimeter.



l'm interested in attending DTV2000	☐ I'm inter	ested in Sponsoring/E	xhibiting at DTV200
Name		Title	
Company			
Address			
City	State	Country	Zip
*Phone	Fa	x	
**E-mail			
*International guests, please include city a			
** Provide only if you wish to receive nows	and undator	via o-mail	

AX: 225.751.6344

DTV2000 Customer Service • 16016 Perkins Rd. • Baton Rouge, LA 70810 • USA

ISIT: www.dtvconference.com

www.americanradiohistory.com



JVC is working with 3DV Systems to integrate 3DV's ZCam Depth Camera with JVC's KY-D29 digital signal processing camera to allow for real-time capture and manipulation of 3D data.

JVC is also working with C-Cube and DiviCom to develop the DM-D4000 HD MPEG-2 decoder, offering a choice of HD and standard-definition formats.

Turner Studios recently purchased the first Aysis Air Mobile from Solid State Logic for use in its 53-foot network production truck. The truck is used primarily for sports production, including live NBA and NHL broadcasts.

DST recently won the Philips' Systems Integrator of the Year award for the quantity of equipment purchased and the quality of its work in installing Philips equipment.

DST was also chosen by the Real Broadcast Network, the Internet broadcasting services division of RealNetworks, to provide equipment for the insertion of customized Internet ads for WOKR-TV, New York.

private networks, intranets and Internet, and LAN and DSL for applications such as corporate communications and distance learning.

NBC and its mobile production contractor NEP Supershooters have named GEPCO as the exclusive provider of audio and video cabling, connectors, and interface boxes for their 2000 Olympic coverage.



WTWN-TV in Miami, FL, chose a SoftSet-Lite virtual set from Devlin Design Group to improve the look of its newscasts.

> A v i d launched a new division, Edgestreme Systems, to provide Internet infrastructure technology to assist service providers and

content

Quantel's management team is now the majority shareholder in the company, after a successful buyout of the company from former owners Carlton Communications. The buyout was valued at approximately \$77 million, and was secured with backing from Lloyds TSB Development Capital.

New India-based software solutions company Celstream Technologies recently announced strategic partnerships with Tektronix, Grass Valley Group and ContentGuard for the deployment of Celstream's software products.

PEOPLE

GeoVideo Networks, a Lucent Technologies venture, appoint-Terrence Montgomery to business development director for digital cinema.



Terrence Montgomery

QuVIS named David Ripp national director of sales for the Themed Entertainment and Display Group.

PESA Switching Systems recently promoted David Montgomery to vice president of international sales.



David Montgomery

Television ad line-up TV Ads Content Content Content Content Internet only Ads Internet Broadcast Internet ad line-up

Real Broadcast Network/DST terrestrial/Internet ad insertion

SGI has installed more than 1300 broadband media servers, gaining a 25.3 percent market share. SGI Intranet video servers are installed in public and

hosters with the distribution of streaming media and other high bandwidth content over the Internet.

SPLIT

HENRY ENGINEERING

503 Key Vista Drive Sierra Madre, CA 91024 USA TEL (626) 355-3656 FAX (626) 355-0077 on-Demand Doc #103 (626) 355-4210 http://www.henryeng.com



USDA is a handy 2-in, 4-out stereo "mini-DA" that can combine or split audio signals for distribution. Mix stereo to mono, get both stereo and mono outputs from a stereo source. Gain trims for each output. Great specs with lots of headroom. Keep one on hand!



We Build Solutions.

Media Without Limits



Standards Converters

DTV Format Converters

Encoding
Streaming Media

media services

Content Protection

Metadata Management

STARFRONT

Broadband Pre-Compression Processor

DTV Pre-Compression Processor

video & film conversion and encoding tools for digital televison,

broadband internet and digital cinema

Corporate Office: 7800 Southland Boulevard Suite 250, Orlando, FL 32809 USA Tel: 407.517.1086 Fax: 407.517.1101



WWW.TeraNex.com
VISIT US AT
IBC BOOTH #1.501

Circle (163) on Free Info Card



420 Ninth Ave.

Between 33rd & 34th Streets, New York, N.Y. 10001

Store and Mail Order Hours: Sun. 10-5, Mon. thru Thurs. 9-7 Fri. 9-2, Sat. Closed

For Orders Call:

800-947-9928 212-444-5028

or FAX (24 Hours):

800-947-9003 212-444-5001

www.bhphotovideo.com
We Ship Worldwide







"THE PROFESSIONAL'S SOURCE"

FOR ORDERS CALL: 800-947-9928 212-444-5028 212-444-5001

or FAX (24 HOURS): 800-947-9003

MOST ORDERS SHIPPED WITHIN 24 HOURS OVERNIGHT SERVICE AVAILABLE

www.bhphotovideo.com

420 Ninth Ave. (Bet. 33rd & 34th St.) New York, N.Y. 10001

SONY

DSR-200A

3-CCD Digital (DVCAM) Camcorder

Combininal a compact and lightweight body with the superior picture quality of DSP (Dighal S. I.; at Processing) and the DVCAM format, the DSR-209A is the ideal operation of the organization of the video lournalists, event and wedding videographers, Stringers and production thouses 500 lines of horizontal resolution. 48kHz or 32kHz digital audio, three hour record time and minimum illumination of 3 lius is only the beginning. Other teatures include 16.943 capability, Steady Shot, time code operation, time/date superimb istifion and an IEEE 1394 interface for direct digital output.

- · Variable servo 10X optical power zoom lens goes from 5.9 to
- Somm: 1, The 24 serimed. The maintal zoom recker is continuously variable right up to where the digital 20X zoom kecks in Sommon the continuously variable right up to where the digital 20X zoom kecks in Somy's Super Steady Shot reduces high frequency Camera shake without Compromising immade quality. Steady Shot uses horizontal and vertical motion sensors that allow it to viork accurately while zoomin I, moving teven shouting from a car), and shooting in low light or elections.
- las Oigital effects including audio and video fade, overlap and
- Slow shutter
 Automatic and manual focus, riss, shutter, gain and white
 balarnic firs is adjustable in 12 levels from £1.6 to £11, shutler
 from 1.4 to £10,000 of a second in 12 steps, Gain from -3dB to
 _13dE in 8 steps Cebra Pattern Indicator but -in N0 titler.
- Custom Preset function tells you preset store and recall custom setting, for color intensity white balance (bluish or reddish), sharpness and brightness

SR-300A has three 1/2" IT Power HAD CCOs to deliver 800 of horizontal resolution, 62dB S/N ratio and high sensitivity

HAD CCDs also gives you a low Smear level of -110 dB

(DSR-300) allowing more freedom to shoot highlighted subjects

(DSR-200) allowing more treadom to shoot highlighted subjects.
With built-in 26-pin VCR interface, they can teed composite or
S-W-eo output signals to an external recorder for parallel or
bas to recordings. VCR recording modes including Parallel,
inter air (only) and External (only) are selected via the trigger
swith positioned on the operational Danel.
With the DSR-300A a potture previously recorded on tape can
be superimposed on the weinfluder screen (Freeze Mix
Function), allowing you to easily frame or reposition the subject
just is in the previous short. Combined with the SetupLog
function, the retake shot becomes a breeze



- Stores Photo Date/Time Shutter Speed, Iris, Gain and F-stop for easy recall. So if you have to re-shoot, you know your original.
- Records Drop/Non-Drop Frame time code. Time code can be
- read either as H. the sould as SMPTE three Code.

 Has a large 1-inch B&W viewlinder with 550 lines of 1 resolution for easy focusing even in low confrast lighting stolations. Separate information sub banel displays time code battery time, the pre-maining and other camborder functions without Cuttering.
- -16-bit/48kHz audio on one stereo frack or 2kHz with two pairs of stereo fracks (L1 R 1, L2 R2), so



DSR-300A

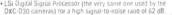
Inheriting many of the same features and functions as the DSR-130, the Inherling many of the same teatures and functions as the DSR+130, the affordable DSR+300A actually extends operational convenience with a range of new features and peripiteral products. Remarkably compact and lightweight, the improved DSR+300A provides high mobility without compromising picture quality and can be held comfortably on your shoulder through the longest shoots and gives videographers the ability to acquire their footage quickly and easily.

- · LSI Digital Signal Processor (the very same one used by the
- Los ruginal signar roccessor (never) same one use in yine DXC-030 cameras) for a high signal-to-noise raino of 62 dB
 80th minic cassettes (PDVM series) and standard cassettes (series) can be used with the DSR-300A With PDV-164ME (standard), a maximum recording time of 184 minutes can tacheved. They can also play back tapes recorded in the consumer DV format.

- conflictive (color temp miX) and because of the vide range if

- you can add stereo music or narration.
 Automatic & manual (20 step) audio level record controls.

3-CCD Digital (DVCAM) Camcorder



- Consumer DV formal

 For oberational convenience while shooting, the Time Code is super-mosed on the viewfinder screen or MONITOR OUT screen even during playback

 OXF-801 viewinder featuring variable peaking. 3 level tally light and a white LED light with 2 levels of intensity to illuminate the lens setting. IEEE/1934 Link (out only).

 Cotor Temperature Shirt allowing the operator to manually shift the white balance either towards blue or red to compensate for confidence for the tall of the world ratio.

DSR-20/40 DVCAM Player/Recorders

The DSR-20 and DSR-40 are versable DVCAM VCRs with compact chassis' and a variety of comvenient functions for recording, playback and simple editing. They feature Auto Repeat Playb ick. Power-on Recording/Playback, multiple machine control interfaces and i Link (IEEE: 394) mput and output, And, of course, they offer the stunning image and sound quality inherent to the DVCAM format.

- quality inherent to the DVCAM format.

 LLIMIK They both offer LLINK (IEEE 1394) input/output, in addition in the Digital dubbing including TC Copy mode, full information of a state of the program of
- plainack. After reaching the end of the tapet, the DSR-2040 authorized by not the tape, then starts playing back the segment again.
- DSR-20 Only The DSR-20 can be powered by AC or DC Equipped with Control Linterlace, the DSR-20 can perform supple Time Code-based editing when connected to another DSR-20 or other similarly equipped VCRs/cameras.
- OSR-40 Only Equipped with an RS-422A interface, it can per it in as the editing player in A/B roll or cut editing system
 I so has a simple recording function which can be controlled
- They are capable of searching for Index Points, which are recorded on the tabe as "in-point" marks every time a recording starts. They can also search for photo data recorded on a DVCA cassette by the DSR-2004/300-PD-100, or where the recording.

्रब्ब्यू ।

- date has been changed

 *Reference Input External sync input enables synchronized playback
 with other VCRs. Especially important in A/B Roll configurations. In
 addition, the DSR-40 only allows adjustment of H-sync and SC phase.
- Control S Interface The OSR-20 DSR-40 have a Control S input allowing control was the optional DSRM-20 Remote Control.

 The DSR-20 adds a Control Soutput connector allowing two or more (up to 50) DSR-20s to be daisy chained and controlled.
- from one DSRM-20
- In addition to Control L, the DSR-20 also incorporates an RS-232 interface for remote control of basic VCR functions from a PC.
 Supplied with the RMT-DS20 Wireless Remote for control of basic.
- either manually or via its RS-422A interface. The DSR-40 is not equipped with a synchronization capability, the editing accuracy is performed by pre-roll and play.

DSR-30 DVCAM Digital VCR

The DSR-30 is an industrial grade DVCAM VCR that can be used for recording planack and editing DV standard 4.1 is ampling digital component recording with a 5 compression ratio provides speciacular picture quality and multi-generation per firmance. It has a Control Littlerface for editing with other Control Libased recorders out that she DSR-200A DVCAM Camcorder or another DSR-30. It also has a continuous auto repeat playback function making thideat for kinds and other post-10 information displays.

*P-cords PCM finishs are studies of the control of the provided provided and the post-10 information displays.

- po 1 of information displays

 P. Cords P.CM digital audio at either 48kHz (16-bit 2 channel) or at 3.1Hz (12-bit 4 channel).

 E upped with Control C capable of SMPTE Time Code based a unate editing even without an edit controller. Built in editing finctions include assemble and separate video and audio insert. E searching for either an Index point or Photo Data recorded by the OF 200A camcorder the DSR-30 drastically cuts the time usually insured to retining The DSR-30 can record up to 135 holds points. In the Cassette Memory thanks to his 16K bits capability. A did lock ensures audio is fully synchronized with the video for all situle precision when doing an insert edit.

BAH PAGE 2



- Built-un control tray has a jog shuffle diat, VCR and edit function buttons. The jog/shuffle dial allows jucture search at a 1/5 to 15X normal speed and controls not only the DSR-30 but also a player noowed up through its LAMC interface.

 DV inn'Out (IEEE 1394) for dipital diubbing of video, audio and data ID with no loss in quality.

 Analog audio and video input/outputs make if fully compatible with non-digital equipment. Playback compatibility with consumer OV tapes allows you to vious with footage recorded on consumergrace equipment. Tapes recorded in the DSR-30 are also compatible with Sony's high-end DVCAM VCR's.

SONY

DCR-VX1000 3-CCD Digital Camcorder

The DCR-VX1000 records 500 lines of horizontal resolution, and has a higher S/N ratio than cameras costing ten times more. Also records audio digitally using PCM technology, the same as used in CDs for a breathtaking dynamic range of 96 dB. Most important

though, since video and audio signals are recorded digitally, you can copy or edit multiple generations with no loss in quality. Anafog tape artifacts like color bleeding, dropouts and generation loss are all a thing of the past,

- Eight-speed 10x optical zoom lens goes from 5.9 to 59mm in 4.1-20 secs. Also provides a digital 20x zoom
- Records 12-bit/32kHz audio with two pairs of stereo tracks. Automatic and manual audio level record controls
- . Built-In time base corrector (TBC) delivers jitter-free
- playback and dead-perfect stills

 Digital effects include audio and video fade (to black).
- overlap and slow shutter Time-lapse recording
 Sony's Super SteadyShot reduces high frequency camera
- shake without compromising image quality Records "extended data codes". Automatically stores date/time, shutter speed, firs and other data for easy recall.
- · Records drop-frame time code for accurate editing
- · Record still image pictures with audio for up to seven secs
- · Focusing, exposure and white balance are all automatic or
- can be manually controlled.

 Zebra pattern indicator just like professional cameras
- Preset, store and recall your own custom settings for color intensity, white balance, sharpness. brightness and gain shift (0dB/-3d8).
- Precision 180,000 pixel color viewfinder Incorporates a senarate information sub-panel which displays time code battery time, tape remaining and other camcorder functions without cluttering up the viewlinder
- · Control L terminal for communication between camera and edit confloller

 Built-in ND (neutral density) filter
- . Square lens hood reduces external light flare effects

JVC **GY-DV500**

1/2-inch 3-CCD Professional DV Camcorder

The world's first DV camporder designed from the ground up for The world's first DV carncorder designed from the ground up for professional ENG work. the GY-DYS00 combines the convenience and cost-effectiveness of Mini DV with the performance and features you need. Incorporate three 1/2-inch 380.000 pixel IT CCDs for superior picture performance (equivalent to 750 lines of resolution) superb sensitivity of F11 at 2000 tux and minimum



Professional Specifications

- Applies JVC's DSP with advanced 14-bit video processing to bring out more natural details eliminate spot noise. accurately reproduce dark areas, and restore color
- information in dark areas.

 CCDs are equipped with advanced circuitry to virtually eliminate vertical smear when shooting bright lights in a dark room. Ensures efficient light conversion with a
- sensitivity of F11 at 2000 lux.
 CCD Defect Correction function evaluates white defects with the lens closed and then stores their addresses in memory. When the Camera is turned on, the data is sent to the DSP for storage and real-time correction.

 Black Stretch/Compress function ensures accurate.
- reproduction of black areas on the screen. Advanced color matrix circuits give even difficult images a very natural appearance.
- Multi-stream parallel digital pineline processing at 40 MHz creates an ultra-smooth gamma curve, calculated using a true log scale algorithm. The result is a dynamic range of 600% to accurately reproduce fine details and colors in shadows or highlights

 Prolessional Performance

 Multi-zone fris weighting system gives priority to objects at the central and lover portions of the picture for accurate auto exposure under any condition, even if a bright subject. moves into the picture

- Adjustable gamma for adjusting the "feel" of the pictu according to taste. Adjustable defail frequency for setting picture sharpness for a bolder or finer look.

 • Viewfinder status display uses characters and menus to
- diplay selected information, including audio indicator, tape and battery remaining time. VCR operation and warning indicators. Camera settings and setup parameters can also be checked at a glance. A built-in menu dial lets you quickly navigate through the viewlinder menu. Highlight Chroma Processing maintains color
- highlights. The result is natural color reproduction, even in
- bright highlight portions of the picture.

 Smooth Transition mode ensures a smooth transition with no jump in color or light level taking place when manually changing gain or white balance settings Professional Audio

- To complement its superior video performance, the GY-DV500 offers outstanding digital PCM sound. You can choose between two 16-bit 48-4hz channels or two 12-bit 32-khz channels with a dynamic range of 85 d8.
 In addition to camera mounted mic. has two XLR-
- balanced audio inputs with 48v phantom power and manual audio control.Phantom power can be switched off when not in use.
- Side-mounted speaker lets you monitor audio in playback and recording modes without headphones. The speaker also delivers audible warnings

SR-VS10U MiniDV and S-VHS VCR Combo

The HR-DVSTU is a unique all-in-one video solution combining miniDV and Super Hi-Fi Stereo in one VCP. The MinIDV deck allows direct playback of cassettes you ve recorded on a MiniDV camcorder without any cables to connect. One easy solution?

- . Mini DV Format & High Resolution Super VHS and VHS
- Super VHS ET Recording
 Pro-Cision 19 micron width EP Heads
- OiglPure Technology w/ TBC and 4MB Frame Memory
 PCM Oigital Audio (DV) andHi-Fi VHS Stereo with MTS Decoder Jog/Shuttle on Remote
- . VCR Plus: with "Cable Eye" Cable Box Control
- Insert Editing with Flying Erase Head Plug & Play
 Audio Dubbing Auto Index and Index Search



- DA4(Double Azimuth) Head Helical Scan System
- Olgital AV Tracking Express Programming Auto SP-EP Timer Recording Active Video Calibration Multi-Brand
- TV/DBS Compatible Remote with Jog / Shuttle

 S-video Input on Front / Back Panel Two S-Video Output
 on Back Panel Rear AV INPUTS, Gold Plated Front Inputs

 DV Playback Component Video Output, Two AV Outputs



THE PROFESSIONAL'S SOURCE FOR PHOTO,

FOR ORDERS CALL: 212-444-5028

OR FAX (24 HOURS): 800-947-9928 800-947-9003 212-444-5001

MOST ORDERS SHIPPED WITHIN 24 HOURS **OVERNIGHT SERVICE AVAILABLE**

www.bhphotovideo.com

antonauer

Weighing a mere 31oz (880 grams) and packing 50 Watt-hours of energy - enough to operate a typical ENG camcorder for two hours. The HyTRON 50 is the most advanced lightweight battery.

- Made possible by recent advancements in a cell technology • Made Dossible by recent advancements in a cent encountry originally designed for the mobile computing industry, it incorporates nickel nietal hydride cells that provide the highest energy density of any rechargeable cylindrical cell available High performance is further assured through the integration of Anton/Bauer InterActive digital technology.

 • Equipped with an on-board fuel computer which monitors
- Equipped with an on-board fuel computer which monitors
 energy input and output as well as critical operating
 characteristics and conditions. This data is communicated to the
 interActive charger to ensure safety and optimize reliability.
 In addition, remaining battery capacity information is available by
 means of an LCO display on each battery and in the wiew-finder
 of the most popular broadcast & professional camcorders.
 Special low volfage limiter prevents potentially damaging.
- Specifications: 14 4 V 50 WH (Watt Hours)


5-3/4" x 3-1/2" x 2-1/4" 1.9 lbs (88kg)
Typical runtime: 2 hours @ 25 Watts 3 hours @ 17 Watts

QUAD 2702/2401 Four-Position Power/Chargers

The lightest and slimmest full featured four position chargers ever they can last charge four Gold Mount batteries and can be expanded to charge up to eight. They also offer power from any AC main in a package the size of a notebook computer and weighing a mere four lbs! The 40 watt 2401 can charge ProPacs in two hours and TrimPacs in one. Add the Diagnostic Oscharge. module and the QUAD 2401 becomes an all purpose power and test system. The 70 watt QUAD 2702 has the module and is the



power, these batteries provide long run times. using them as you would a traditional NP-



existing Negative Delta V style chargers, like the Sony BC1-WD or any IDX nicad battery charger Both batteries are identical except that the NP-H50DX

adds a power indicator.

- · High capacity NiMH cells · Standard thermal and short circuit protection, extra thermal fuse for safety special plastic design for added strenght
- Environmentally safe High efficiency/low temperature module • Capacity: 50Wh (13.2V/ 3.8Ah) . Camera run time: 115min @26 Watts)

NP-H50 129.95 NP-H500X... 149 95

JL-2 PLUS

2-Position Multi-Format Charger/Power Supply



Universal charger/Power Supply 2-channel sequential quick charger and power supply for Lithium-ion.

NP/BP-type NiCad and NiMH battery packs.

SONY 800 SERIES **UHF WIRELESS MICROPHONE** SYSTEMS



isting of 5 handheld and bodypack transmitters and offishing of shaping and object another state of the different receivers. Sony's LIHE is recognized as the outstanding wireless mic system for professional applications. Operating in the 800 MHz Jand range, they are barely affected by external noise and interference. They incorporate a PLL (Phase Locked Loop) synthesized control system that makes it easy to choose from up to 282 operating frequencies, and with the use of Sony's preoperating frequencies, and with the use of sony's pre-programmed channel plan, it is simple to choose the correct operation, Additional features, like space diversity reception. LCD indicators, reliable and sophisticated circuit technology ensure low noise, wide dynamic range, and extremely stable signal transmission and reception ideal for broadcasting stations, film production tacilities, and ENG work


SONY

UVW-1200/UVW-1400A

Betacam SP Player • Player/Recorder

The UVW-1200 and UVW-1400A are non-editing VCRs which Betacam SP quality and other features for a wide range of prayback and recording applications. RGB and RS-232 interface make them especially ideal for large screen, high quality video presentation, scientific research and digital video environments.

- . Ideally suited for work in computer environments, because
- Ideally suited for vork in computer environments, because RGB signals can be converted into component signals and vice versa with minimum picture degradation.
 25-pin serial infertace allows external computer control of all VCR functions based on time code information. Baud rate can be selected from between 1200 to 38.400 bps.
 Built-in Time Base Stabilizer (TBS) locks sync and subcarrier to an external reference signal as well as providing stable pictures. High quality digital dropoul compensator further ensures consistent picture performance.
- Both read LTC Time Code) and UB (User Bits). The UVW-1400A also generates LTC and UB (Free-Run/Rec-Run)



- code, self-diagnostic messages set-up menu, etc.

 Control of jog, shuttle, playback record, pause, FF and REW with the optional SVRM-100A Remote Control Unit.
- with the optional SVRM-100A Remote Control Unit. Composite and S-Video as well as component via BNCs which are switchable to RGB output. The UVM-1400A has two switchable sync connectors and a Sync on Green.
- Built-in diagnostic function and hour meter Initial set-up menu for presetting operational parameters.
- Settings are retained even after power is turned of

UVW-1600/UVW-1800

Betacam SP Editing Player • Betacam SP Editing Recorder


The UVW-1600 and UVW-1800 are the other half of the UVW series. They offer the superiority of Betacam SP will sophisticated editing features. They feature an RS-422 9-pin interface, built-in TBCs and Time Code operation. Inp include component, composite and S-Video. All the features of the UVW-1200/1400A PLUS

- · Optional BVR-50 allows remote TBC adjustment.
- RS-422 Interface for editing system expansion.
 Two types of component output: via three BNC connectors or a Betacam 12-pin dub connector.
- Frame accurate editing is assured. Ihanks to sophisticated servo control and built-in time code operation. In the insert mode of the UWX-1800, video, audio Ch-1/2 and time code can be inserted independently or in any combination.

PVW-2600/PVW-2650/PVW-2800 **BETACAM SP PRO SERIES**

· Sel-up menu

Whenever versatility and no compromise performance is needed, there is only one choice. Legendary reliability and comprehensive support for its many users has established the PVW series as the standard in broadcast and post production. The PVW Series includes the PVW-2600 Player. PVW-2650 Player with Dynamic Tracking and the PVW-2800 Editing Recorder. They feature built in TBCs, LTC/VITC time code operation and RS-422 serial states. interface. They also offer composite. S-Video and component video inputs and outputs. Most important they are built for heavy, every day duty



- The PVW-2600. PVW-2650 and PVW-2800 (generates as well) read ViTC/ LTC time code as well as User Bits. ExVInt time code. Regen/Preset, or Rec-Run/ Free-Run selections
- * Built-in character generator displays time code or CTL data.

PVW-2650 Only

. Dynamic Tracking (DT) playback -1 to +3 times normal for presetting many functional parameters.

• Two longitudinal audio channels with Dolby C- type NR

- · Recognizable monochrome pictures at up to 24X norm
- speed in forward and reverse. Color at speeds up to 10X Two types of component connection: three BNC connectors or a Betacam 12-pin dub connector. They have composite

and S-Video signals as well PVW-2800 Only

Dynamic Motion Control with memory provides slow motion editing capability.

PVM-20S1WU 20-inch 16:9 Color Production Monitor

The PVM-20S1W incorporates all of the superb features of Sony production monitors for 16:9 viewing In post-production and broadcast stations. It features multi-system compatibility, blue gun, underscan and H/V delay. It also offers flexible signal connections, a full range of optional functions and ease of operation.

- . 16-9 aspect ratio CRT with dark panel for high contrast image reproduction • Accepts component (Y/R-Y/B-Y). RGB. Y/C and composite signals • Beam current feedback circuit for stability in the color balance
- Optional component serial digital interface kits
 BKM-101C (video)/102 (audio) available Switchable aspect ratio (4:3 and 16:9) . Color temperature D65. D93 or user preset (3200K to 1000K) selectab
- . On screen display for adjustment/ operation . User



- Auto chroma/ nhase setun
- · Accepts external
- Digital 3-line comb filter Auto/Mai
- . Mountable into an EIA standard rack with the optional

PVM-14M2U/14M4U & 20M2U/20M4U 13-inch and 19-inch Production Monitors

Sony's best production monitors ever, the PVM-M Series provide stunning picture quality, ease of use and a range of optional functions. They are identical except that the "M4" models incorporate Sony's state-of-the-art HR Trinitron CRT display technology and have SMPTE C phosphours instead of P22.

- HR Trinitron CRT enables the PVM-14M4U and 20M4U to display an incredible 800 lines of horizontal resolution. The PVM-14M2U and 20M2U offer 600 lines. resolution. The PVM-14M2U and ZUMZU offer 600 lines of resolution. Me models also use SMPTE C prosphours for the most critical evaluation of any color subject.

 Dark tint for a higher contrast ratio (black to white) and crisper, sharper looking edges.

 Each has two composite. S-Video and component input (R-VB-V, analog RGB) For more accurate color reproduction. The component length and the production.
- reproduction, the component level can be adjusted according to the input system Optional BKM-101C (video) and BKM-102 (audio) for SMPTE 259M serial
- True multi-system monitors they handle four color system signals: NTSC, NTSC 4.43, PAL & SECAM
- digital input.

 Beam Current Feadback Circuit
 4:3/16.9 switchable aspect ratio
- outputcan be set so that it will according to the input selected.

 • Switchable color

· External sync input and

- temp: 6500K (broadcast), 9300K (pleasing picture). User preset.(3200K to 10000K).
- · Blue gun, underscan and H/V delay canability
- Parallel remote control and Tally via 20-pin connector

PROFESSIONAL VIOEO TAPES





G-30	2.39	PG-60	2.39	PG-120	2.79
	8	roadcast G	rade VHS	Box	
GR-30	3.29	BGR-60	3.99	BGR-120	
	H4	71\$ S-VHS	Double Co	ated	
T-30	.6.69	ST-60.	7.49	ST-120	7.69
	P.	4221 HI 8 D	ouble Coa	ted	
Met	al Partic	ies	Me	etal Evaporat E	ed
630HMP		4.99	E630HM	E	7.69
660HMP		6.29	E660HM	E	10.19
6120HMF)	8.29	E6120HME		13.59
	м3	21SP Meta	l Betacam	(Box)	
5S	.11.99	10S	.12.49	20S	12.99
0S	14.99	60L	24.95	90L	39.95
		DP121	DVC PRO		
2M (Med.	7.49	23M	B.79	33M	10.99
)	
4L		30.99	123L		39.99
		na	VΡ		
	- 1		7 L		

8 Metal P	article (XRI	M)	
			6.9
st Quality	Hi8 Metal	Particle	
5.39	P6-60 HM	4 BQ	6.0
			7.9
P/I PU	US VHS		
T-60 Plus	1.99	1-90 Plus	2.0
2.19	T-160 PI	15	2.6
HGX-PLUS	VHS (Box)		
2.69	HGXT-12	0 Plus	2.9
			3.9
oadcast Q	uality VHS	(Box)	
T-60 BQ	3.99	T-120 BQ	5.9
ofessiona	S-VHS (Ir	Box)	
6.79	ST-62 BC		.6.9
7.45	ST-182 B	Ω	13.9
Betac	am SP		
		B90MLSP.	29.9
20	00	Bic	
	PA PU 5.39 PA PU 7-60 Plus 2.19 HGX-PLUS 2.69 oadcast Q T-60 BQ ofessiona 6.79 -7.45 Betac	15.39 P6-60 MM P/I PLUS VHS T-60 Plus 1.99 2.19 T-160 Plu HGX-PLUS VHS (Boz 2.69 HGXT-12 oadcast Quality VHS T-60 BQ 3.99 ofessional S-VHS (IL 6.79 ST-62 BG 7.45 ST-182 B Betacam SP B60MLSP 19.99	T-60 Plus 1.99 F-90 Plus. 2.19 T-160 Plus . Hox. PLUS VHS (Bos) 2.69 HGXT-120 Plus . Dadcast Quality VHS (Bos) T-60 BQ 3.99 T-120 BQ . Dressional S-VHS (In Bos) 6.79 ST-62 BQ . Betacam SP . B60MLSP 19.99 B90MLSP

	Mint I	JV Tape	
AY DVM-30	6.49	AY DVM-30 (10 Pa	Ck)ea. 5.9
AY DVM-60	7.99	AY DVM-60 (10 Pa	ck)ea. 7.4
AY-DVM80	12.99	AY-DV123EB	16.9
	OV	CPRO	
AJ-P12M (Medium)	6.99	AJ-P24M	9.9
AJ-P33M	11.19	AJ-P66M	19.4
AJ-P66L (Large)	20.99	AJ-P94L	29.9
AJ-P126L			38.9
	-		
	()	NV	

Hi-8 Professional Metal Video Cassettes P6-30 HMPX 4.59 P6-30 HMEX .6.49 P6-60 HMEX P6-60 HMPX P6-120HMPX PR Series Professional Grade VHS 2 59 2 79 PM Series Premier Grade Professional VHS T-60PM 3.99 Premier Hi-Grade BroadCast VHS (In Box) T-30BA 4.79 .3.99 MQ Master Quality S-VMS (in Box)
7.49 MQST-60 7.69 MQST-120

8.99

8.69 13.39

15.69

11.09

11.59

12.49

15.99

37.99

BRS 3/4" U-matic Broadcast Standard (in Box) KCS-10 BRS (mini).... KCA-10 BRS ... KCA-30 BRS 8.69 KCS-20 BRS (mini) 8.19 KCA-20 BRS 9.60 KCA 60 BR XBR 3/4" U-maile Broadcast Master (In Box) KCS-10 XBR (mini)... 8.79 KCS-20 XBR KCA-10 XBR ... 9.29 KCA-20 XBR

11.99

KCA-60 XBR

KCA-30 XBR

KSP 3/4" U-malic SP Broadcast (In Box) KSP-S10 (mint) 9.59 KSP-S20 (mini) 10.09 KSP-20 KSP-10 KSD-60 BCT Metal Betacam SP Broadcast Master (Box) .11.99 BCT-10M (small). 12.99 BCT-30M (small) .ea. 12.99

BCT-60MI 15.99 21.99 28.99 DVM-30EXM w/Chip ... 12.99 DVM-30EX "No Chip" ... 11.99 DVM-30PR "No Chip" ... 7.99 DVM-60EX "No Chip" DVM-60PR No Chip 13.99 Tell Size BY Tape with Memory Chip
DV-120MEM 24.99 DV 1025 26.99

PDV Series Professional DVCAM Tape
PDVM-12ME (Minni 15.25 PDVM-22ME (Min 15.49 PDVM-40ME (Min PDVM-40ME (Mini) PDV 94ME (Standard) 33.49 PDV-184ME (Standard) 44.95 PDV-124ME (Standard)

ALL ITEMS ARE COMPLETE WITH ALL ACCESSORIES AS SUPPLIED BY MANUFACTURER B&H PAGE 3

VIDEO and PRO AUDIO









PHOTO - VIDEO - PRO AUDIO

TO INQUIRE ABOUT YOUR ORDER: 800 221-5743 • 212 239-7765 OR FAX 24 HOURS: 800 947-2215 • 212 239-7549

420 Ninth Ave. (Bet. 33rd & 34th St.) New York, N.Y. 10001

Avid / IBN Xpress DV On IntelliStation

uses including sales and marketing videos, training videos and web-based teaching solutions-in no time

Avid Xuress DV on IntelliStation is a turnkey digital video solution designed to give professional content creators in corporations, education and government institutions. the power to communicate with video. The solution consists of IBM's award-winning IntelliStation M Pro works ation, and Avid's Xpress DV digital video content creation software. Simply plug your DV camera into the IntelliStation workstation, launch Xpress DV and begin assembling a video. Using the high-powered and reliable able IntelliStation M Pro and intuitive Xpress DV software, you'll be creating professional-looking video and multi nedia content for a wide variety of

The completely redesigned IBM IntelliStation M Pro features a high-speed Intel 840 chip set, 600/733 MHz Pentii m III processor, 133 MHz Front Side Bus, a Cancilius DV Raptor, and a Matrox display card Designed with the Intel 840 chipset, the IntelliStation M Pro supports high-speed ATA-66 disk drives, as well as up to 1GB of high-performance ECC memory. The solution is pre-installed with the Matrox millennium G400 4X AGP graphics card (capable of 1GB/per seculo transfers) with 16MB of on-board memory, and the Canonus DV Raptor Adapter (FFF1394 Interface for 3. It also includes two Ultra2 SCSI hard drives: a 9.1G3 drive for the operating system and programs, and in 18.2GB drive for capturing data. The Software

Avid Xpress DV software combines powerful video and aud o editing tools, digital mastering, and extreme ease of use Xpress DV captures and edits DV video, add: effects, mixes audio, and outpurs the finished results over IEEE1394 FireWire for impressive video. anscodes the content to all major new media nats. MPEG-1 (for CD-R) MPEG-2 (for DVD-ROM) QuackTime or AVI for computer based presentations or streaming on the web. As a member of the Avid Xpress Family. The Xpress DV offers the Avid graphical user interface (GUI) based on the 3.1 version, offering powerful audio and video tools including:

4 :racks of nested video with single track transitions

- 8 tracks of audio with real-time mixing. stch digitizing, and RS-422 deck control.
 regrated EDL support with built in logging
- vels of undo/redo, making changes, painless! ant timeline with precise timecode editing.
- · Real time 3-band EQ, and rubber band gain adjustments.

- · 32 and 48 kHz sampling rate, with down sample to 22 and 11 kHz for multimedia
- . Over 50 transitions, including dissolves, motion & color effects, superimposition, horizontal and vertical vipes, chroma and luma keys, picture in picture, flips, flops, resizes, spins, peels, pushes, squeezes, and many more.
- · Integrated , anti-aliased titling tool
- Export to MPEG1, 2. Microsoft Windows Media (ASF), AVI, QuickTime, or RealMedia The Service

1BM is maintaining a server where you can obtain disk space for approximately five hours of compressed streamed video, where your client can download your video from a customized web page, at no charge to you for the first three months (after three months it is fee based). This service eliminates small businesses from having to devote their own resources to set up and maintain their own servers.

- · IBM IntelliStation M Pro (6868-91U/92U).
- · 600/733 MHz Pentium III processor
- 256MB Full Speed ECC memory.
 Matrox Millenium G400 4X AGP with 16MB of RAM
- · Ultra2 SCSI 9 GB (7200 rpm) drive for operating system • 18.2GB drive for video and audio storage.
- CD-ROM (20y -to- 48x).
- Windows NT 4.0 with Service Pack 5.
- · Complete system integration and testing.

(600 MHz) 6795.00 All for the Unbelievable price (733 MHz) 7099.00

Add an IBM 21 monitor and Roland MA8 ...For only 1000.00 (Reg. 1325.00) speaker set.

MediaDrive

The MediaDrive rS Plus is the latest in the line of ding edge storage products from Avid. Designed exclusively for AV professionals, the MediaDrive rS Plus is available in 9 and 18GB capacities and utilizes the highest performance 10,000 rpm drives the market today. Available in a stackable model in thia rack-mount option, the MediaDrive rS Plus incorporates QuietDrive, a revolutionary sound dampening technology developed by Avid. The MediaDrive rS Plus 10K drives provide Avid customers with a very affordable, versatile, high-performance storage solution.

- Using 10,000 rpm drives, MediaDrive rS Plus offers 40% higher performance than 7200 rpm drives. The increase in data transfer rates results in fewer drives necessary to achieve higher resolutions. Real-time AVR 75 can be achieved on a single rS Plus drive. Striping only two rS Plus drives across one dual channel controller can provide dual stream AVR 77 quality, throughout the entire drive
- Built-in thermal circuitry controls the speed of the fan for efficient cooling and an external indicator helps to protect your drive and critical data by signaling high temperature conditions

\$1199.95

\$1799.95

rs-18 "MediaDrive" External LVD

rs-36 "MediaDrive" External LVD

1BGB Drive

36GB Drive

- QuietDrive technology reduces drive noise by up III 15 dB. This allows finer audio editing and lower operator faligue
- An innovative vertical interlocking stacking feature provides the option to physically latch striped sets
- together permanently or temporarily

 With its own power and SCSI connectors (conforming to fast and wide SCSI standards), the rS Plus drive is ready to travel down the hall or around the world. You can hook up the rS Plus drive in any studio. No docking system is required
- Optional rack mount kit adds great flexibility by allowing two MediaDrive rS units to be mounted in a 2U rack format. Quick release allows drives to be removed easily for transporting or replacing with new project drives

Configuration

- MediaDrive rS enclosure. 3.5 self-contained (power, cooling and connections) stackable unit.
- SCSI-2 68-pin connection

 Rack mountable with MediaDrive rS rack mount option kit

is-18 "MediaDrive" External LVD 18GB Shuttle \$1149.95 is-36 "MediaDrive" External LVD 36GB Shuttle \$1699.95

is-18 "MediaDrive" Shuttle \$1149.95 (Older Station). 'MediaDrive" rs Rack Kit (2 Drives)

SONY

ES-3 EditStation



The Sony ES-3 EditStation is an extremely flexible, powerful and high picture quality non-linear video editing system. Its self-explanatory yet sophisticated editing interface is easy to use even for newcomers to the non-linear editing realm. Its open architecture also supports popular third-party software for graphics, paint, text, and effects. The Sony ES-3 EditStation also offers the unique Sony "Cliptink" interface, allowing you to transfer only the clips you want for editing, since The Sony DSR-300/500 cameras mark the in/out points of each shot and a still frame of every in-point called the "index picture" is recorded on the cassette memory of the DVCAM tape

- . The video and audio files stored on the dlsk drive of the ES-3 system can easily converted to AVI or QuickTime file format. Allowing you to create multimedia materials for CD-ROMs or to be streamed to the web.
- · Slow and fast motion are available. The playback speed for each clip can be set to be played back at the desired speed.
- · Edits on the ES-3 TimeLine are converted to the Sony EDL format and displayed in a EDL window. Additionally the EDL can be printed out or saved to disk
- · Dual monitor display is available for more efficient operation.
- . The ES-3 can be switched to operate in either 4:3 or 16: 9 wide screen aspect ratio.

Editor

You start with the Editor for uploading to create both video and audio clips. The Editor consists of the live picture window. In/Out point and duration windows, video/audio 1/2/3/4 selection buttons for uploading, a record clip button and VCR control functions. Using the Editor, you can upload video (including live upload) with or without VCR control. ClipBln

This is where you store program material designated as clips. You can group Clips and customize the ClipBin according to your needs. Two main display modes: picture mode and text mode. In picture mode you can select six different sub modes: Timeline

The timeline is where you build your project. Each track may hold video, graphics, titles or audio. To build your project, clips (from the ClipBin), effects and transitions are dragged and dropped onto the timeline in sequential order. There are various timeline views available. You can select any items displayed such as Index Pictures of the head or fall of a clip, marker, name, duration, reel number, mark in/out and many others

Trim Editor

A Trim Editor is available for precise trimming on the timeline. It is opened as an independent window, with the video of the out point of the "from" clip and the in point of the "to" clip displayed. Both single and dual trimming can be performed. Clips can also be played and trimmed directly in the Clip Monitor which is selected from the edit menu.

Audio Editor

With the Audio Editor, eight channels of assigned audio can be monitored in real-time. Each input channel can be assigned to any track in the timeline. Each channel has its own peak meter, level fader, level trim, phase control, three band EQ, panning and fitters (low cut, high cut, echo. etc.). Volume and pan are processed in real-time and can also be modified in real-time using the ESBK-7011 Control Panel. Audio level and panning for each clip can be controlled directly on the timeline with the rubber band editing function. Each track has it's own rubber band control, which can be activated independently

Control Panel

In addition to controlling non-linear functions via mouse and keyboard, also includes the ESBK-7011 Control Panel for conventional operation. Combine familiar linear techniques such as jog/shuttle control, effects transitions and audio fading with convenience of non-linear editing.

Breakout box

The breakout box provides easy interfacing to analog or digital equipment. It offers analog composite, component and S-Video input and output. For digital video, an i.LINK input/output is standard, and QSDI(SDTI) can be activated via optional software and dongle. For audio, four input channels of XLR-balanced analog audio (two out) and AES/EBU digital audio I/O (XLR-balanced) are provided. Two RS-422 ports are provided for deck control. Finally, the ES-3 is also equipped with a genlock input and blackburst output for reference.

Apple Authorized Reseller

Final Cut Pro

Professional Editing. Compositing and Effects Software for Macintosh

A breakthrough In non-linear video. Final Cut Pro combines professional editing. compositing, and special effects in one powerful application – tuning a Power Mac into a powerful workstation. Designed from the ground up for DV. Final Cut Pro offers the easiest way to transfer material from DV sources to your hard disk; edit, composite, and add effects to the video and audio; and play the results. It has an advanced feature set that professionals will love, yet it's also easy enough for novice video producers who are just protessionals will rove, yet it salls easy enough for nove video products who are just discovering DV and FireWire. Final Cut Pro supports DV and all QuickTime formats. including M-PEG and sveb-ready streaming video. Provides plug-and-play capabilities with most digital video cameras. Just connect your computer to a DV camcorder, capture video and edit it with sophisticated tools. Greate multiple layers of video using text, graphics, or additional video elements. Each layer can be still, or animated along a user-defined path using tools such as Bezler curves with acceleration control. Then you can output your results for TV, videotape. QuickTime movies, or the Web.



Minimum shipping USA (Except AX & HI) \$6.95 up to 1 lb. Add 75¢ for each additional lb. For ins. add 50¢ per \$100. Prices valid subject to supplier prices. Not responsible for typographical errors. © 2000 68H Photo-Video 📑 B&H PAGE 4



E OF THE ART ENGINEERING FOR AUDIO AND VIDEO ENGINEERING DESIGN • CAUDRAFTING SERVICES CABLE FABRIC ATION • PRE-WIRED PATCHPANELRACKS SYSTEM INSTALLATIONS • EQUIPMENT SALES

(201)837-8424

JOHN H. BATTISON P.E. CONSULTING BROADCAST ENGINEER, FCC APPLICATIONS AM, FM, TV, LPTV

Antenna Design, Proofs, Fieldwork 2684 State Route 60 Rt) "1 Loudonville, OH 44842 419-994-3849 FAX 419-994-5419

GILMER & ASSOCIATES, INC

TECHNOLOGY / MANAGEMENT CONSULTANTS

BRAD GILMER

2207 RINGSMITH DR ATLANTA GA 30345 TEL 770: 414 9952 FAX 770: 493 7421 EMAIL bigimer@allingt.co

NAMEYOUR OWN PRICE ONDUPLICATIONS"

AUDIO •VIDEO • CD-ROM • DVD • DISK

WWW.QUOTEIT.COM

"The First On-Line Name Your Own Price Web Site"

D.L. MARKLEY

& Associates, Inc **CONSULTING ENGINEERS**

2104 West Moss Ave.

Peoria, Illinois 61604 Phone (309) 673-7511 • FAX (309) 673-8128 www.dlmarklev.com

Member AFCCE

Want more information on advertised products?

Use the Reader Service Card.



For Sale



Don't buy a snake until you talk to the pros!

1-800-939-1001

www.radialeng.com



Full product line for sound control and noise elimination.

Web: http://www.acousticsfirst.com

WhisperRoom

SOUND ISOLATION ENCLOSURES Vocal Booths

Broadcast Booths etc...

PH: 423-585-5827 FAX: 423-585-5831

E-MAIL: whisper@lcs.com WEB SITE: www.whisperroom.com

116 S. Sugar Hollow Road Mornstown, Tennessee 37813

Shopping for Equipment?

Before you pay too much...check www.digibid.com



The Internet Auction Marketplace Best Deals On the Planet!

Circle (190) on Free Info Card

WWW.VIDEOAUDIOSEARCH.COM WORLDWIDE NEW AND USED **BROADCAST EQUIPMENT SERVICES**

30 AGENTS NATIONALLY TO SERVE YOU... INSTANT MATCHMAKING FOR USED EQUIPMENT COMPREHENSIVE NETWORK FOR **NEW EQUIPMENT** NON-LINEAR SPECIALISTS SPECIAL ACCOUNT MANAGERS WHAT ARE YOU LOOKING FOR? CALL 818-710-7506 CHECK WITH US FIRST BEFORE YOU

SPEND TOO MUCH!

WE ARE FULLY NETWORKED WORLDWIDE.

GMZ ELECTRONICS

Audio & Video

Printed Circuit Boards

for Modifications and Stand Alone Hook-Up

MICHINE ATTENUATORS

Audio Pads : 24 Pads on Cath hoard! 660 ohnis I/O 4x46B, 6dB, 6dB, 14lbB, 15dB and 20dB Pads Pass Phuntum Power!

48 Yolt Phantom Power Supply Unhalanced to Balanced Buffer Audia Distribution Amp. L 5 6 IFB Communications Card

48 Volt Splitter #4 Mic Jalkhack Mic Mute Card Mixer Lisert Send Buffer Digital Video Cable EQ.

www.gmzelectronics.com/Phone, 732-516-1560


DIGITAL CABLE EQ


Keep Your EYE on the **DIGITAL SIGNAL** The CABLE-Q

Recovers data from 300+ meters of coax cable and maintains low jitter EYE pattern. The CABLE-Q Automatically Equalizes 601 / 259 SMPTE digital Signals, A real EYE Opener for Remote Broadcasting!

Call 732.516.1560 www.gmzelectronics.com







Circle (167) on Free Info Card

Circle (166) on Free Info Card



- ◆ Tally Routing & Mapping
- ♦ One Button Operation
- ◆ Store Maps Internally
- ♦ Edit From a PC/Laptop



A Compact Solution, Ideal for Mobile Units and Multiple Production Setups.

Videoframe™

Control System Solutions Tel: 530-477-2000

www.videoframesystems.com

State-of-the-Art Performance The MicroFrame™ 1RU High Chassis the space saving MicroFrame[™] houses up to 16 modules, and dual regulators. The LA-1 line amp is a one-in, two-out DA. The MP-1 is a one-in, two-out mic-pre Up to 16 Line Amps Up to 12 Mic-Preamps with 48 V phantom power. All state-of-the-art performance Redundant Power Mix Amp Option and priced to fit most anyone's budget... from Benchmark, Connector I/O Options of course! Visit our web site today. w.benchmarkmedia.com BENCHMARK MEDIA SYSTEMS, INC. ss6benchmarkmedia.com Phone 800-262-4675, FAX 315-437-8119

Old-fasi


Circle (168) on Free Info Card

Circle (169) on Free Info Card









Circle (192) on Free Info Card







Services





Services



Circle (193) on Free Info Card



Help Wanted

AUDIO OPERATOR Major station in #2 market seeking audio engineers for live news operation. Be able to handle fast paced daily news broadcasts. Previous live news mixing a must. Euphonix audio console experience preferred. Applicant should have a minimum of 5 years experience, be able to work all shifts, and able to lift 50 lbs. Send resumes to: Personal/Confidential, Classified Ad Coordinator, Broadcast Engineering Dept. 799, 9800 Metcalf Ave, Overland Park, KS 66212-2216.

ASSISTANT CHIEF ENGINEER: We are seeking an experienced, highly motivated individual with strong technical skills and leadership abilities to assist in managing the Engineering department. Candidate should have a minimum of five years experience in television broadcast engineering with three years in a supervisory role. A thorough knowledge of engineering including maintenance, News operation, capital planning and implementation is required. Interested applicants should have strong computer skills and experience with networks. Excellent verbal and written communication skills are required. Maintenance Technician: Duties include maintenance of all broadcast and related equipment including DVC Pro and Betacam VCRs, GVG and Utah switchers, ENG/EFP equipment, etc. Microwave and VHF transmitter experience is a plus. 3-5 years broadcast equipment maintenance required. Please reply with resume to: Dept. 116F, KPLR-TV, 4935 Lindell Blvd., St. Louis, MO 63108. EEO EMPLOYER MALE/FEMALE, VETS/ HANDICAPPED ARE ENCOURAGED TO APPLY.

CHIEF ENGINEER: We are looking for a leader who can work with and motivate our engineering staff. Applicant should be able to facilitate component level service on Betacam SP, DVC Pro, 34", servers as well as other types of studio equipment. Strong knowledge in computers, Media 100, LAN's, etc... is preferred. Degree in electronic engineering and or equivalent experience required. Competitive salary, benefit package and 401K program. KHSL-TV is a Catamount Broadcast Group Station, EOE. Send resume to, Matt James, Operations Manager, KHSL-TV, 3460 Silverbell Road, Chico, CA 95973, e-mail: mjames@jps.net


Classifieds Services



Put your product or service in the spotlight!

Advertise in **Broadcast** Engineering Classifieds





FANTOZZI

Ground Facilities Earth Stations Towers Civil Works Testing/Inspections
Tall Towers Structural Studies Static/Dynamic Analyses Failure Analyses Risk Assessments Location/Height Verification Surveying/GIS

Engineers/Constructors

Design/Build

PROVIDING TURNKEY ENGINEERING AND CONSTRUCTION SERVICES TO THE COMMUNICATIONS INDUSTRY

28 North First Street, Suite 210 San Jose, CA 95113 (408)297-2700 FAX:(408)297-2766 web: www.tfanco.com



Help **Wanted**

WE PLACE ENGINEERS

Employer Paid Fees 20 Years personalized & confidential service. All USA States & Canada



MAIL & FAX:

KEYSTONE INT'L., INC.

Dime Bank, 49 S. Main St., Pittston, PA 18640 USA Phone (570) 655-7143 • Fax (570) 654-5765 website: keystoneint.com

We respond to all Employee & Employer Inquiries ALAN CORNISH / MARK KELLY

MAINTENANCE ENGINEER: PBS station has an immediate opening for an experienced broadcast Engineer. Must have a minimum of five years experience in broadcast maintenance, including systems trouble-shooting and repair of studio video and audio equipment to the component level. Computer and networking exp. a plus. FCC Operators Permit or SBE Certification is desirable. Send resume and cover letter to: Personnel Office, KTEH-TV, 1585 Schallenberger Road, San Jose, CA 95131 or fax to (408) 995-5446.

Circle (194) on Free Info Card

ROHDE&SCHWARZ

Service & calibration of broadcast test & measurement equipment, analog & digital. For information call our toll free number: 1-877-438-2880



Help **Wanted**

MAINTENANCE ENGINEER Major station in #2 market seeking maintenance engineers with experience with in 2 or more of the following area's: ENG/SNG repair, Panasonic DVC Pro, Tektronix 4k switcher, 7k router or Profile, Quantel, Avid, studio camera, DVE, SS, CG and robotics. Automation and file server experience a plus. Applicant should have a minimum of 5 years maintenance experience, be able to work all shift, and lift 50 lbs. SBE certification preferred. Send resumes to: Personal/Confidential, Classified Ad Coordinator, Broadcast Engineering Dept. 798, 9800 Metcalf Ave, Overland Park, KS 66212-2216.



Discovery Communications, Inc. (DCI) is the world's leading provider of quality nonfiction entertainment and information across all media platforms, allowing people to explore their world, satisfy their curiosity and fulfill their lifelong search for knowledge and understanding.

DCI is seeking a motivated individual to fill the position of Television Engineering Project Manager. This individual is responsible for managing the design and implementation of technical projects and proactively monitoring industry developments to ensure that Discovery's technical systems provide maximum responsiveness to business units' technical and fiscal requirements.

Applicants must have in-depth experience with domestic and international television satellite distribution and compression systems, television automation systems, convergence and enhanced interactive television products, digital media storage systems and audio/ video production and post-production equipment. Minimum 5 years of experience as a television design engineer or technical project manager, and a BS or BA, BSEE degree desirable. Applicants should be detail-oriented, have basic knowledge of architectural, mechanical and electrical systems; strong oral and written communications skills; and be computer literate. Multiple language skills are preferred. 25% international and domestic travel is required.



Interested applicants should send their resume to: explore_careers@discovery.com; FAX: (301) 771-3669, ATTN: HRG/LZBE. No phone calls.

EQUAL OPPORTUNITY EMPLOYER

Help Build the Next Great Network

iBlast Networks is creating the future using the digital television spectrum to broadcast broadband media to PCs and other receiving devices. We are looking for senior-level engineers in the following areas to help build our next-wave technology network from the ground up.

- RF Propogation Mapping and Antenna design
- Encryption and Content Security
- IP Multicast, IP QoS and IP Network Engineering
- Digital Asset Management and Metadata
- DTV Transmission and MPEG Transport
- Software Application Development and Integration
- Project Management and Project Scheduling

If you have excellent communication skills and a team-building attitude, send a resume to the address below or e-mail to: jobs@iblast.com



Bringing the digital revolution home.

iBlast Networks 100 N. Crescent Drive Beverly Hills, CA 90210

MAINTENANCE ENGINEER Immediate open-

ing for a maintenance engineer. Wami-TV69, Southern Florida's most progressive television station needs qualified engineering personnel. Transmitter experience required Studio, fiber, ENG and SBE certification a plus. Great work environment and living environment. Please fax resume (with salary requirements) to 305-604-0406, Attention Human Resources. Equal opportunity employer. No phone calls please.

BROADCAST MAINTENANCE TECHNI-

CIAN: Requires self starter having experience with Beta, VPR-3, PC's and other studio equipment maintenance. Experience with microwave, satellite, VHF & UHF transmitters, CADD ability and FCC General Class License preferred. Contact Charles Hofer, Manager of Engineering Maintenance, WTNH-TV, 8 Elm Street, New Haven, CT 06510. No phone calls please. EOE.

ASSISTANT CHIEF ENGINEER GW TELE-

VISION: The George Washington University, a private institution located in the heart of Washington, D.C., is seeking an Assistant Chief Engineer to supervise the technical operation & maintenance of GW Television (GWTV). The successful candidate will coordinate and direct the day to day technical operation and maintenance of the television and multimedia production facilities. GWTV is looking for a handson engineer/supervisor to provide expertise, experience, and direction to GW Television's Engineering and Operations staff. Knowledge and experience with analog and digital television systems is essential. Remote operations experience is a definite plus. GW Television encompasses three multi.-camera production studios, EFT equipment and staff, digital audio/ video/data compression systems, ITFS broadcast channels, multipoint ISDN Teleconference facilities, fiber optic and satellite communication systems, and a 750MHz campus-wide cable system. GWTV is also in the planning and design stages of a move into a new all digital facility. The selected individual will play a key role in making this new facility a reality. The individual selected will work with a group of dedicated professionals using state-of-the-art equipment in the rapidly developing field of communications and distance learning. The Assistant Chief Engineer reports directly to the Chief Engineer of GWTV and is a key member of the management staff. GW offers an industry-competitive salary (mid to high 50k's), a generous benefits package including exceptional education opportunities, and an opportunity to participate in shaping the future of technology learning. To apply reference requisition #R7760 and mail or fax a resume with cover letter and three professional references to E. Dancil, Human Resource Services, 2033 K Street, N.W., Suite 220, Washington, D.C. 20052. (202) 994-9609 fax. Email <u>cdancil@gwu.edu</u>. Please see our web page at www.gwu.edu/-hrs and if possible submit a completed application and applicant data form with your resume. GW is an equal opportunity employer.

BROADCAST MAINTENANCE ENGI-

NEER: Broadcast Engineer needed for National News Network in Washington DC. Extensive background in broadcast equipment maintenance. Team leader, minimal supervision, good communication skills, min 5 yrs experience. Digital knowledge a plus. Competitive salary and excellent Benefits. Fax resume, letter c/o Eng. Manager 202-515-2217. Email John.Cunba@turner.com



ENGINEERS

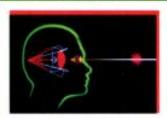
Turner Broadcasting System has career opportunities for experienced television engineers. These career positions demand an extensive background in equipment maintenance, digital video and audio, and knowledge of computer systems and networks. Please mail or fax your resume and cover letter to:

> Jim Brown **Assistant Vice President of Engineering Services** Turner Broadcasting System, Inc. One CNN Center P.O. Box 105366 Atlanta, GA 30348-5366

Fax: 404-827-1835 • Phone: 404-827-1638 e-mail at: cnn.engr.jobs@turner.com TBS is an equal opportunity employer.



THE WORLD'S NEWS LEADER





State-of-the-Art Facilities State-of-the-Art Opportunities

Become a valued part of the most recognized name in television by joining HBO Latin America Production Services. HBO Latin America provides quality entertainment television. for the Latin America audience. We have production positions available at our new Surinse facility for

RF MANAGER

We currently seek a hands-on manager to monitor satellite transmission equipment status, create and maintain daily RF logs, and coordinate and assist in the training of RF technicians. The qualified candidate will possess a strong knowledge (5+ years experience) in Satellite transmissions areas, video equipment (DC-11, Power VU, etc.) and transmission equipment maintenance. Excellent interpersonal skills and the ability to manage a team of multiple technicians is a must. Must be extremely flexible with working hours. Preference will be given to candidates possessing a Bachelor's degree in Engineering and who are bilingual in Spanish

RF TECHNICIAN

In this key position, the qualified candidate will provide maintenance, monitoring and repairs on satellite transmission equipment (transmitters). Requires a minimum of 2 years experience in satellite transmission equipment maintenance and the ability to work in a schedule-driven environment, including nights, weekends and holidays. An Associate's or Bachelor's degree in Engineering or equivalent experience is desired.

HBO Latin America features a new, state-of-the-art facility, excellent advancement potential and a competitive benefits package. Join an entertainment industry leader! Fax your resume and salary requirements to (954) 217-5380 attn: DW or email to dweber@hbo-la.com

An Equal Opportunity Employer Drug Free, Smoke Free Workplace

TV MAINTENANCE ENGINEER: New England Cable News seeks a F/T Maintenance Engineer to join our talented team. Qualified candidates must have 3 to 5 years maint experience in a cable or broadcast operation and the ability to perform component-level repair on a variety of electronic equip. Previous experience with Sony Betacam preferred. SBE cert and/or technical degree pref. Send resume w/ cover letter to: Bob Colford, Dir of Eng., NECN, 160 Wells Ave., Newton, MA 02459, or fax to (617) 630-5057.

We can create a custom reprint for any marketing effort without breaking your budget.

> For a quote call: Jenny Eisele Phone: 913-967-1966 Fax: 913-967-1901

BROADCAST MAINTENANCE ENGI-NEER: WVPT Public Television for the beautiful Shenandoah Valley is looking for Broadcast Maintenance Engineers. These challenging positions involve maintenance, installation, and repair of analog and digital equipment in studio, transmitter and microwave configurations. Specific emphasis on maintaining Video Tape recorders, Probel & Philips Routing & Master Control, Ikegami camera systems, and both Analog & Digital Transmission equipment will be required. Experience with Media 100, Virtual Recorder digital non-linear systems. and computer networking skills are all a plus. Candidate must have a minimum of two years engineering and operations experience and a current FCC General Class Radio Telephone License, or a Society of Broadcast Engineers Certification. Send cover letter, salary requirements and resume to: Executive Secretary, WVPT-TV, 298 Port Republic Road, Harrisonburg, VA 22801. EOE/AA



WMAR-TV2/ WMAR-DT is seeking a full time maintenance technician with 3-5 years experience. Must have

experience in troubleshooting studio equipment to the component level with emphasis on maintaining digital and analog small format VTRs. Computer skills and or UHF high power transmitter experience a plus. SBE TV certification or FCC general license is desir-

Send resume to Human Resources Job #163, WMAR-TV. 6400 York Road, Baltimore, MD 21212. EOE





Turner Studios is a brand-new, state of the art digital television complex serving the production needs of the Turner Networks. Turner Studios' Engineering is seeking client service oriented professionals to support this growing facility.

Avid Systems Administrator

Management and technical support of multiple non-linear editing systems, including installation, upgrades, troubleshooting and debugging complex software and hardware. Applicants must have significant experience supporting broadcast quality non-linear editing systems. A background in Windows NT, Avid, and television production is required.

Broadcast Maintenance Engineer

Engineering support of production and post-production operations including installation, integration, repair and maintenance of television systems. Systems include digital and analog VTR's, digital routing systems, linear and non-linear editing equipment, cameras, monitors, character generators and still store systems. Qualified candidates will possess a minimum two-year technical degree and a substantial background in television engineering or related fields.

Studio Maintenance Engineer

Engineering coverage of live television events, troubleshooting and repair of television production equipment. The successful candidate will have strong organizational skills, attention to detail, and thorough knowledge of TV studio, control room, and supporting equipment. Work shifts may include nights and weekends and will require a high degree of client interaction and excellent communication skills. Candidate must possess the ability to make sound decisions in rapidly changing situations and solve technical problems prior to and during "air".

Please send resume and cover letter to:

Jeff Sharpe Director of Technical Operations Turner Studios 1050 Techwood Drive Atlanta GA 30318

Fax: 404/885-4485 jeff.sharpe@turner.com

CHIEF ENGINEER: WGBO/Univision 66 Chicago is looking for a Chief Engineer with a minimum of 5 Years experience as a Chief or Assistant Chief Engineer. Candidate will assist in preparation and administration of capital and operating budgets and be responsible for equipment purchases and installations. Candidate will act as liaison between engineering and all other departments for daily operations, major events and special projects. Candidate must have a good track record as a proven project manager, staff developer and administrator with excellent managerial, organizational, communications and interpersonal skills. Experience in all areas of television broadcast maintenance, including UHF transmitters, ENG systems, studio equipment and knowledge of FCC Rules & Regulations is required. College degree or equivalent industry training as well as computer literacy required. Send resume and cover letter to Human Resources. Univision/WGBO, 541 N. Fairbanks Court, 11th Floor, Chicago, IL 60611. Fax: (312) 494-2745. E-mail: fbaker@univision.net. EOE.

MAINTENANCE ENGINEER – WUTR-TV, an ABC affiliate in Utica, NY is searching for a Maintenance Engineer. A strong technical background with studio video and audio equipment, DVCPRO25, microwave/satellite equipment a must. UHF transmitter and computer experience a plus. SBE Certification or FCC General Class License desirable. Send resume to: Chief Engineer, WUTR-TV, PO Box 20. Utica, NY 13503. EOE.

BROADCAST SERVICE ENGINEER: Our expanding client base requires a Service Engineer to provide technical repair and maintenance services to broadcasters, post production facilities and other A/V clients. This position requires working with clients to provide on-site and/or shop repair services for broadcast equipment. Applicants must be experienced in the component level repair of cameras, video tape recorders and other production equipment. Fax or send resume and salary requirements to: Human Resources. Communications Engineering. Inc. 8500 Cinderbed Road Suite 100, Newington, VA 22122. Fax # 703-550-5180. Email: shay.martello@commeng.com

CABLE TECHNICIAN: Western Kentucky University is seeking applicants for Video/ CATV Engineer. Responsibilities include the maintenance of television broadcasting equipment (including WKYU-TV, Ch-24) and CATV equipment. Minimum qualifications consist of good organizational, communication, and writing skills; as well as the ability to work independently; television broadcasting experience, working knowledge of DOS/Windows and IBM compatible PC's, and two years of formal training in electronics or equivalent experience in electronics. This is a hands-on position involving the maintenance of diverse equipment along with daily interaction of WKU students, faculty and staff. If you feel you are up to a challenge, meet the minimum requirements, and are interested in the many benefits WKU can offer (including free classes), then submit the following application materials to the Department of Human Resources: • WKU application • Resume • Three professional references (name, address, phone number) WKU applications are available at the Department of Human Resources, 1 Big Red Way, Bowling Green, KY 42101. Online application is available at the Human Resources website; http:// www.wku.edu/Dept/Support/HR/ Review of application materials will begin immediately and continue until the position is filled. Western Kentucky University Is An Equal Opportunity/Affirmative Action Employer Woman And Minorities Are Encouraged To Apply

STUDIO MAINTENANCE ENGINEER Must be able to perform the following duties: install and maintain studio transmission equipment including video switchers, audio con-

ment including video switchers, audio consoles. DVE, CG. SS, cameras, and robotics. Familiarity with automation systems and master control environment. Should possess a general computer/networking background. Must be able to work on a rotating shift schedule. Candidate should have an engineering degree or equivalent technical training. SBE/ FCC certification a plus. If you want to be a part of the exciting transition to HDTV in the most exciting city in the world, please send your resume and cover letter to: Kurt Hanson, Chief Engineer, WABC-TV, 7 Lincoln Square, New York, NY 10023. No telephone calls or faxes please. We are equal opportunity employer.

TV CHIEF ENGINEER. Trinity Broadcasting stations in various cities. Experienced in maintenance and repair of UHF transmitters, studio systems and personnel supervision and training. SBE certification a plus. Send resumes to Ben Miller, P.O. Box C-11949, Santa Ana, CA 92711. E-mail: bmiller@tbn.org. Fax: (714) 730-0661. EOE

Ad Index

Reader

	Page Number	Service Number	Advertiser Hotline
Accom Inc		10765	0-328-3818
ADC Broadcast		12380	0-726-4266
ADC Broadcast	99	14580	0-726-4266
ALS Conference		21	2-661-8528
AJA Video		15453	0-274-2048
APW Zero Cases	108	15680	1-298-5900
Azid Technology	23	112 80	0-949-2843
BARCO Comm		11577	0-590-3600
B & B Systems	128	193 81	8-551-5858
Banchmark Media	127	169 80	00-262-4675
B&H Photo-Video	122-125	164,165	212-239-7500
Boland Comm			19-367-9911
Boxx Technologies	39	121 51	2-835-0400
The Broadcast Store		19281	8-551-5858
Broadcast Supply Worldw		159 80	00-426-8434
Eroadcast Video System	s 104	15190	05-764-1584
Canon		11180	00-321-4388
Capitol Technologies	127	166 20)2-723-2278
Chyron		136 5	16-845-2000
Ciprico		158 80	00-727-4669
Clear-Com Intercom	97	144 5	10-496-6666
Digibid.com		190 30)1-571-0790
Digital Media Net	15	7	14-424-6100
Digital Media Net	37	7	14-424-6100
Digital Media Net	59	7	14-424-6100
Discreet Logic	17		14-954-7207
ONF Industries		150 8	18-252-0198
Dolby Labs	77	132 4	15-645-5000
DPS	75	13160	06-371-5533
DTV 2000		80	00-288-8606
Ensemble Designs	92	141 5.	30-478-1830
Enseo	112	160 8	88-478-2687
Evertz Microsystems	127		05-335-3700
Extron Electronics			14-491-1500
Fischer Connectors	95		00-551-0121
Folsom Research			16-859-2500
Grass Valley Group			00-998-3588
Harmonic	7		08-944-6700
Harris Corp/Broadcast I	Div 3		0-4HARRIS
Henry Engineering	120	162 6	26-355-3656

Page Number	Reader Service Number	Advertiser Hotline
I-COM Industry 103	8 157	703-707-9094
Industry Click 18		816-300-0323
Inscriber Technology 3	5 119	800-363-3400
InterBee 8		
KTech Telecommunications 3	3 118	818-361-2248
Leitch Incorporated 3		800-231-9673
Leitch Incorporated 13	6 103	800-231-9673
Lighthouse Digital Sys 10	0 146	888-494-7300
Maxell Corp 7		800-533-2836
MGE UPS 9	3 142	714-557-1636
Miranda Technologies Inc	9 106	514-333-1772
Modulation Sciences 9	1 140	800-826-2603
Network Electronics 4	9 125	201-854-8418
Network Electronics 10	1 147	201-854-8418
NOVA Systems 8	8 138	800-358-NTSC
Odetics 56-5	7 129	800-243-2001
Omneon	9 116	408-558-2113
Panasonic Broadcast		800-528-8601
PESA Switching 8	7 137	800-328-1008
Pirod, Inc 10		219-936-4221
Professional Comm Sys 4	7 124	800-447-4714
Rocket Network 8	9 139	415-538-0123
Rohn11	3 161	309-697-4400
Ross Video 3	8 120	613-652-4886
Sabre Communications 10	2 148	712-258-6690
Sachtler Corp 1		www.sachtler.de
Snell & Wilcox 40-4		408-260-1000
Sony Tape 5	5	201-930-7081
Spectrasite 5	1 126	770-390-8959
Studio Exchange 12	8 191	818-840-1351
Tektronix7	3 130	503-627-2151
Telecast Fiber Systems 2	6 114	. 508-754-4858
Teranex 12		. 407-517-1464
Ultimatte 10		. 818-993-8007
Utah Scientific 10		. 801-575-8801
Videoframe 12		530-477-2000
Videotek, Inc 13		. 800-800-5719
Wavetok Wandel Goltermann 1		
Wheatstone Corporation	2 101	. 252-638-7000

Broadcast ENGINEERING

Brad Dick, Editor Steve Epstein, Technical Editor Jim Saladin, Senior Associate Editor Patrick Murphy, Associate Editor Laura Collins, Editorial Assistant Tom Cook, Dir., Editorial Development

Laura Jones, Art Director

TECHNICAL CONSULTANTS

Brad Gilmer, Computers & Networking John H. Battison, P.E., Antennas/Radiation Michael Robin, Digital Video Donald L. Markley, Transmission Facilities Harry C. Martin, Legal Larry Bloomfield, News Technology Editor

Paul McGoldrick, Industry Watcher BUSINESS

John Torrey, V.P. Entertainment Division Dennis Triola, Group Publisher Rachelle Thomas, Marketing Director Kathy Lewis, Advertising Coordinator Mary Mitchell, Classified Adv. Coordinator Sherri Granli, Corporate Circulation Director Gayle Hutchens, Circulation Manager INTERTEC Publishing

Cameron Bishop, President and CEO Ron Wall, Chief Operating Officer Stephanie Hanaway, Div. Dir. of Marketing Doug Coonrod, Corporate Art Director

PRIMEDIA Business to Business Group David G. Ferm, President/CEO

PRIMEDIA Inc.

Tom Rogers, Chairman and CEO Charles McCurdy, President Beverly C. Chell, Vice Chairman

MEMBER ORGANIZATIONS

Sustaining Members of:

- Acoustical Society of America
- Society of Broadcast Engineers
 Society of Motion Picture and TV Engineers Society of Cable & Telecommunications Engineers

Member, American Business Media Member, BPA International

Affiliate Member International Teleproduction Society



BROADCAST ENGINEERING is edited for corpo rate management, engineers/technicians and oth er management personnel at commercial and public TV stations, post-production and recording studios, broadcast networks, cable, telephone and satellite production centers and networks.

SUBSCRIPTIONS: Non-qualified persons may subscribe at the following rates: United States and Canada; one year, \$65.00. Qualified and nonqualified persons in all other countries; one year, \$80,00 (surface mail); \$145,00 (air mail). Sub-scription information: P.O. Box 12937, Overland Park, KS 66282-2937

Photocopy authorization for internal or person al use is granted by PRIMEDIA Intertec, provided that the base fee of U.S. \$2.25 per copy, plus U.S. \$00.00 per page is paid directly to Copyright Clearance Center, 222 Rosewood Dr., Danvers, MA 01923, The fee code for users of the Transactional Reporting Service is ISSN 0361-0942/2000\$2.23+00.00. For those organizations that have been granted a photocopy license by CCC, a separate system of payment has been arranged. Prior to photocopying items for classroom use, contact CCC at (978)750-8400. For large quantity photocopy or reprint requirements contact Jenny Eisele, 1913)967-1966. For microfilm copies call or write Bell & Howell Info., 300 N. Zeeb Rd., P.O. Box 1346, Ann Arbor, MI 48106-1346, Phone: (313)761-4700 or (800)521-0600.

2000 by Interrec Publishing ONTERTEC All rights reserved.



Sales Offices

WEST

Duane Hefner 5236 Colodny Ave., Suite 108 Agoura Hills, CA 91301 (818) 707-6476 Fax: (818) 707-2313 dnhefner@worldnet.att.net

Josh Gordon 335 Court Street, Suite #9 Brooklyn, NY 11231 (718) 802-0488 Fax: (718) 522-4751

EAST/MIDWEST

Ioanne Melton 1775 Broadway, Suite 730 New York, NY 10019 (212) 333-4655 Fax: (212) 459-0395 joanne_melton@intertec.com

INTERNATIONAL

Richard Woolley Tony Chapman P.O. Box 250 Banbury, Oxon OX16 8YJ U.K. +44 (0) 1295 278407 FAX: +44 (0) 1295 278408 richardwoolley@compuserve.com

REPRINTS

Jenny Eisele (913)967-1966 Fax: (913)967-1901

JAPAN

Orient Echo, Inc. Mashy Yoshikawa 1101 Grand Maison Shimomiyabi-Cho 2-18 Shinjuku-ku, Tokyo 162, Japan (3) +81 3235-5961 FAX: (3) +81 3235-5852

CLASSIFIED ADVERTISING OVERLAND PARK, KS

Brian Huber P.O. Box 12901 Overland Park, KS 66282 (800) 896-9939 (913) 967-1732 Fax: (913) 967-1735

LIST RENTAL SERVICES

Lisa Majewski 9800 Metcalf Overland Park, KS 66212-2215 (913) 967-1872 Fax: (913) 967-1897

CUSTOMER SERVICE: 913-967-1707 OR 800-441-0294

BROADCAST ENGINEERING (ISSN 0007-1994) is published monthly texcept semi-monthly in May and December) and mailed free to qualified persons by Interfec Publishing, 9800 Metcali, Overland Park, KS 66212-2216. Periodicals postage paid at Shawnee Mission, KS, and additional mailing offices. Canada Post International Publications Mail. (Canadian Distribution) Sales Agreement No. 0956295. POSTMASTER: Send address changes to Broadcast Engineering, P.O. Box 12902. Overland Park, KS 66282-2902. CORRESPONDENCE: Editorial and Advertising: 9800 Metcalf, Overland Park, KS 66212-2216 Phone: 913-341-1300; Edit. fax: 913-967-1905. Advert, Tax: 913-967-1904. © 2000. hy Interfec Publishing. All rights reserved.



If it's not broken . . .

BY PAUL MCGOLDRICK



There seem to be fewer intermittent faults with hardware in recent years. Certainly manufacturing quality has improved with the imposition of international standards. There have also been continuous developments of much cleaner and sophisticated handling of the components during circuit board construction. Designs, which now use far fewer discrete components, have become even more of a building block process. But software flakiness is taking over. I find software problems much more frustrating.

Software is never finished, but it seems the biggest names in software produce some of the least finished products. I have now found that upgrading a computer system is not something to be undertaken lightly, even (especially) when you think you are doing it right.

The system in question had been used mainly as a graphics engine (for statics) and had performed fine with a late 486 processor and Win95. The day inevitably came when housekeeping of the hard drive had become intense just to save simple work.

The local PC expert was consulted with a wish list in hand and the right sort of pricing came back. With Pentium IIIs on some sort of allocation it was decided to go for a 466MHz Celeron after all, we have read all the glowing things in the trade press about the Celeron outperforming Pentiums. The new system pieces were acquired, built up and powered for about a week on the shelf. Now a decision had to be made about the operating system. The early days of Win98 produced many online gripes, but the majority of those were from people who upgraded from Win95 rather than from those with a clean install. I have a laptop with Win98 and have only had one mindshaking experience. It has locked up and done weird things about as much as Win95 did on an earlier machine. Win98 it was.

The old machine was backed up onto Zip drives and reloaded into the new machine. Smooth as clockwork. It couldn't have gone better, but the darned machine simply didn't perform as if it was a 466MHz machine. The principal

were gone again and one application had actually been dropped in the Recycle bin. All these were painfully reinstalled, but when the machine was wired into its operating environment it locked up again upon boot. Disconnecting the equipment on the parallel port allowed the machine to operate again,

It should have been a piece of cake, right?

user of the machine was not a happy camper. Fortunately, the local guru found a 450MHz Pentium Xeon at a good price. This one had a 2MB L2 cache (secondary CPU instruction cache), which, on the Xeon, runs at full processing speed. We thought crunching numbers on artwork would at least be faster with this baby.

The new machine was built up in a different tower and we began to transfer the other components from the Celeron machine into that tower, no hard drive changes or anything like that. It should have been a piece of cake, right?

As soon as the machine was switched on it, it became obvious that things weren't right. Norton error after Norton error would come up in booting. Then the machine would go look for strange interactive files and would lock up. Do you know how sick I got of being told by ScanDisk how I should have shut the machine down properly? As if there was a choice. But this machine was fast. It was difficult to catch it at the right moment to get into safe mode. Windows Uninstall did not want to uninstall Norton. After reconfiguring the boot to get the CD-ROM recognized in safe mode, Norton's Uninstall didn't work either, but a commercial uninstaller did.

When it finally booted up, numerous programs had been purged, drivers

and then one at a time the zip drive, the scanner and the printer were reconnected. Despite uninstalling and re-installing the drivers for the scanner, it refused to be a part of the chain.

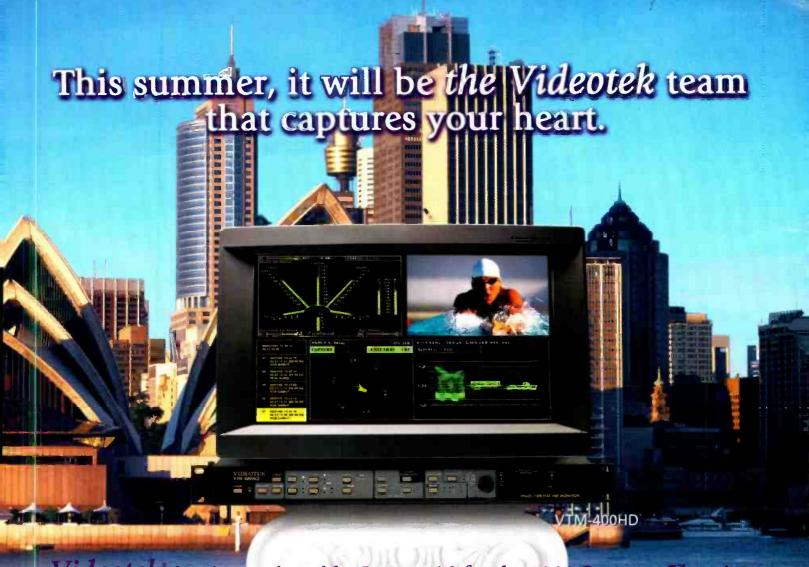
So to recap, a peripheral that worked happily with Win95 and Win98 on a 466MHz Celeron, refused to work with Win98 on a 450MHz Xeon. The latest driver was downloaded from the scanner manufacturer, but didn't make any difference. Was it the speed of the processor or the type of processor that was different? Who knows? I won't worry about that problem until I can find out why the DVD drive is not being recognized.

If this had been an on-air machine I would have been in a lot of hot water this past week. After this experience I would never attempt to upgrade a machine that is in service – I would replace it and keep the old machine handy for a while after. I'm still not sure this new machine won't go back to Win95, but I'm glad I didn't consider Win2000. I would have had to call the factory twice to explain why I had used the disc more than three times.

I think I preferred intermittents.

Paul McGoldrick is a freelance industry consultant based on the West Coast.





Videotek has been selected by Panasonic for the 2000 Summer Olympics

"Videotek equipment will be the industry standard with broadcasters throughout the world.

We could accept no less for the Sydney games..." - Kenny Katayama, Panasonic.



TVM-8210



TVM-710



TVM-675



VSM-61



Five Year Warranty
ISO-9001 Certified

SpyderWeb^{tw} and CineSound^{to} are trademarks of Videotek, Inc.
PanaSonic is a registered trademark of Matsushita Electronic Industrial Co., Ltd.

Videotek has been selected as the provider of test and measurement equipment for the 2000 Summer Olympic Games in Sydney, Australia.

"Videotek equipment is noted for its exceptional reliability in any environment," Kenny Katayama, Panasonic Olympic Project Manager. "There are no better products for real-time operation requiring user-friendly and multiple functions for broadcasters. Videotek equipment will be the industry standard with broadcasters throughout the world. We could accept no less for the Sydney games."

For more information, call one of our sales engineers at 800-800-5719, or please visit our web site at www.videotek.com.

Circle (102) on Free Info Card

Premium Quality, Intelligent Design, Total Value... That's Videotek.



No need to trash your analog equipment.



Recycle it for your digital environment with Leitch's multiformat synchronizer.

Protect your analog investment by interfacing analog equipment with Leitch's DFS-3005 multiformat synchronizer. Designed for hybrid conversion and synchronization in the broadcast, production, mobile, teleport and telco environments, the DFS-3005 lets you manage multiple signal formats within your facility. Input a digital combined video and audio signal, for example, and the DFS outputs an analog signal for VTR recording. When you're ready for playout simply run the VTR's analog output again through the DFS-3005, and you're back in the digital domain. What's more, you can have simultaneous conversions and the convenience of local or remote control and networking capability. Composite, component or serial digital video plus analog or AES/EBU audio—Leitch's DFS-3005 multiformat synchronizer handles them all! Learn more about recycling analog equipment by calling (800) 231-9673 or visiting www.leitch.com.

