OF

IGU

TA

RNAL

A systems approach

ISION

## Broadcast databases First step in controlling media

Satellite/ENG trucks New options and solutions

# We've Got What You Want

It's New. It's Wheatstone. It's **DIGITAL**! The **D-5.1 Live Television Console** 



copyright © 2002 by Wheatstone Corporation

## Engineered Economics With A Bite.






One Engineered Solution
 One Company
 One Cost (and it's effective)

You can get an entire end-to-end, cost-effective, engineered solution for your DTV transition in one place – Harris. Start with our encoding solution, **Flexicoder**. In the middle of the Harris engineered chain is **Watchdog***plus*, our latest test and monitoring solution, and our entry-level DTV transmitter, **Ranger**. End up with several antenna options including the **DL-8** from Dielectric. And, because it's all integrated by the industry's most experienced team, you have no need to worry about interface issues. Get the solution and peace of mind you deserve from the leader in engineered solutions – Harris.

next level solutions

SERVICE SYSTEMS AUTOMATION TRANSMISSION





Acquisition Media Asset Management Multi-channel, Multi-path **Content Delivery** 

000 It's hard enough just integrating network feeds with local programming and spots and sending it to a single channel. Now, with the revenue 000 potential of multicasting and cost savings of CentralCasting, you need to consider managing, integrating, and distributing a vast array of content to any number of channels. A complicated problem with a simple answer. Take control with AIRO. Protect your investment, optimize your productivity, and stay ahead of the competition with AIRO - the most flexible and scalable Windows" 2000 based automation solution from Odetics, the leading supplier of multichannel automation systems worldwide. The AIRO Automation System for reliable broadcast automation. Now, more than ever before.



Your Partner For Proven Broadcast Solutions

www.odetics-broadcast.com

## CASE STUDY

## Communications Corporation of America, Lafayette, Louisiana

#### Company Name: Communications Corporation of America


Headquarters: Lafayette, Louisiana

#### Stations:

KADN – Lafayette KLAF – Lafayette WNTZ – Natchez, Mississippi

#### **Critical Needs:**

Simplified multi-channel operation Integration with existing traffic system System reliability Centralcasting capabilities



Lou Strowger Chief Engineer for Communications Corporation of America

Even with 20 to 22 hours of syndicated content played out daily, Lou Strowger, Chief Engineer for Communications Corporation of America, felt that operator errors were costing his Lafayette broadcast center too much money.

"We knew there had to be a better way to run things," said Strowger, who is responsible for engineering operations at 22 middle market stations throughout Texas, Louisiana and western Mississippi. Strowger was ready to make the move to station automation.

Before installing the Odetics AIRO<sup>™</sup> Automation System, co-located stations KADN, KLAF and WNTZ required 3 master control operators – one for each station – as well as a prep operator. "Each station was operated independently, with no common server, and no machine control," explained Strowger.

After evaluating different products, Strowger decided to upgrade to the AIRO system. He felt Odetics offered the reliability his operations demanded, and his past experience working with the company had been positive.

Most of the programming for the three stations is bartered – syndicated shows with commercials included and a few local ad avails. Programs are taped daily, logged for in and out points, and played on the scheduled air date. The broadcast team's first task was to integrate AIRO with an existing traffic system to create compatible logs, build as-run reports and reconcile daily schedules. Odetics worked with Strowger's team to create a new interface to the traffic system. Despite these obstacles, the AIRO system was up and running within a week after installation. "There were no surprises with Odetics," added Strowger.

Learning to operate AIRO is quick as well. "Many of our operators have little or no experience in a control room, but training on AIRO is pretty easy," said Strowger. "It takes only a few days to get an operator up and running with the system. We probably spend more time teaching them about station procedures or using Windows than automation."

From a familiar Windows interface, AIRO allows a master control operator to simply prepare the play list to match the log from the station's traffic department. The AIRO system automatically cues each tape and inserts local spots according to the schedule. "We now use a single master control operator and one prep operator to manage all three channels," commented Strowger. "Certainly, cost was a factor, but our focus is more on reliability."

Worry-free AIRO has provided Strowger, a 25-year industry veteran, with the opportunity to completely dispense with the headaches and responsibility incumbent with managing independently operated stations. He feels he receives excellent engineering support from Odetics. "Every little problem we encounter, they're right on top of it. I trust Odetics. I know they're going to do what they promise and they're going to do it right."

get on AIRC



FEATURES

## 58 Routing technology

By John Luff Explore the forces behind a decade of advances in router technology and learn how they can benefit your facility.

## **66** Database design for broadcasters By Patrick Turner

Learn how to create a database that can serve as a foundation for a sophisticated asset management system.

## 74 PSIP and data broadcasting: Keys to making the ATSC A/90 standard work

By Richard Chernock and Jerry Whitaker

The DTV program and system information protocol plays a role in data broadcasting for digital television.





**WHD-TV 27-1** 

# **BEYOND THE**

## HEADLINES Download

16 Unconditional access

FCC Update

22 FCC staff to get tough with DTV permittees

**Business Models** 

24 Satellite/ENG systems


## DIGITAL HANDBOOK

**Transition to Digital** 

- 28 The digital resolution concepts **Computers and Networks**
- 34 The perfect broadcast server

**Production Clips** 

40 Power quality in entertainment facilities



**ON THE COVER:** 

Space planning was essential in housing 32 racks for 32 matrix frames to build out this 1024x1024 serial component digital router (MER 2) at EchoStar's facility in Cheyenne, WY.

(continued on page 8)

tereo

## Studio



## 480i

## The New All-Terrain SD/HD Studio Camera System.



Introducing the first multi-format camera with the guts to go anywhere you do. Brought to you by the company that re-invented broadcast news, the new AK-HC931 delivers exceptional 480i standard definition images, yet is easy to upgrade to 720p, 1080i or 24P high definition performance. In the studio or in the field, no other digital camera offers a more flexible or economical path to DTV conversion. Just what you'd

$\Omega$	AK-HC931	2/3" Progressive Scan 3-C	CCDs	Auto Set-Up
Ň	480i DTV, Upgr	adeable to 720p, 1080i, 24P	60-fp	s Image Capture
5	Variable Frame P	lates (6, 12, 18, 24, 30, 40-fps)	10 Pounds	, Mud Not Included

expect from the company that brought you DVCPRO. To find out how versatile this all-purpose camera system really is, visit www.panasonic.com/broadcast or call us at 1-800-528-8601



Systems Design & Integration

**Systems Design Showcase** 

46 Rainbow Network Communications' NY command center

**Transmission & Distribution** 


54 Basics of transmission line selection



Igineering



# ASCAR WINSTON CUP



## New Products & Reviews

**Applied Technologies** 

- 82 Media 100's 844/X
- **119** Tektronix MTM400 MPEG transport stream monitor
- 120 Television on demand from Sun Microsystems

Field Reports

- 122 FOX Sports covers NASCAR with Chyron
- 124 WALA-TV gets creative with digital microwave

**Technology in Transition** 

126 Embedded audio interfaces

New Products

130 Panasonic AJ-HD3700A, plus other new products

## DEPARTMENTS

- 10 Editorial 12 Reader Feedback
- 140 Classifieds

145 Advertisers Index146 EOM

## Name this famous broadcaster



Name this famous broadcaster. Where did he work when he wasn't promoting Chyron products, like this one? All correct entries will be eligible for a drawing of the new *Broadcast Engineering* T-shirts. Enter by e-mail. Title your entry "Freezeframe-October" in the subject field and send it to: bdick@primediabusiness.com. Correct answers received by Dec. 17, 2002, are eligible to win.

## TAKE THE MAXELL CHALLENGE SEE WHY NO RECORDABLE MEDIA OUTPERFORMS MAXELL





STEVE WILD Grace & Wild, Inc.



MARK SMIRNOFF Modern VideoFilm



RANDALL PARIS DARK HD Vision Studios

Join industry leaders such as Bill Thompson of Crawford Communications, Inc., Mark Smirnoff of Modern VideoFilm, Steve Wild of Grace & Wild, Inc., and Randall Dark of HD Vision Studios. Find out for yourself what they already know – that no other recordable media outperforms Maxell.

When it comes to outstanding quality, reliability and customer service, Maxell is at the forefront of the industry. No other tape has a better signal-to-noise ratio, better picture clarity & longer life. We guarantee it.

To learn more about Maxell Professional Media, call 1.800.533.2836 or visit our website at www.maxell.com.



## Editorial

## Will Congress crush broadcasters?

f you're to believe House Energy and Commerce Committee Chairman W.J. "Billy" Tauzin (R-La.) and Ranking Democrat John Dingel (D-Mich.), television stations are going to convert to full-time DTV operations by Dec. 31, 2006, – or go out of business. There would be no 85 percent exception.

Pit bull Tauzin decided to follow up on his earlier threat to involve Congress if broadcasters, CEA, cable and Hollywood didn't come up with a workable DTV implementation plan. "Clearly it's time for us to provide leadership in this area," he said.



Okay, since when did Congress provide "leadership" on anything? Controversy, confusion and chaos, yes. Leadership, no.

My eyes are bleary from reading the 150 pages of testimony and drafts. Since most *Broadcast Engineering* readers have not had the opportunity to actually review Tauzin's proposal, it might be useful to emphasize several points from the hearings. Keep in mind that Tauzin calls the document "... [an] omnibus Digital Television (DTV) bill ... represent[ing] the Committee's starting legislative point to solve the DTV problem" (<u>energycommerce.house.gov/107/drafts/</u> dtv staff draft.pdf).

Here are some key points of the proposed legislation:

• Under the bill, all analog TV broadcasts would cease by Dec. 31, 2006. No exceptions.

• The FCC would be forced to set a specific date where each network affiliate broadcaster would be required to pass through "without degradation" any network DTV signal. No downresing would be permitted.

• Within 180 days of the bill's passage, the all-digital devices capable of demodulating a DTV signal would have to implement a broadcast flag. It's unclear whether this would prevent consumers from time-shifting programs. It would specifically prohibit any Internet transmission of flagged programs.

• As of July 1, 2005, the manufacture of DTV equipment with analog outputs would be prohibited. Professional equipment is exempted.

In total, these provisions would obsolete every analog DTV product out there. Before you laugh at those of us who bought HDTV sets, consider that this provision could even obsolete your own home stereo system. As the proposed bill is currently worded, a new TV set would not be compatible with your current home audio stereo. Because all new TV sets would be prohibited from having <u>any</u> analog outputs, you'd have to replace not only your TV set, but your entire home audio system, too!

Finally, Tauzin totally lowered the boom on broadcasters' heads by specifically proposing to amend the Communications Act of 1934 to prohibit any dual must-carry by cable. No cable system would be required to carry simultaneously both the analog and digital signals from a TV station.

While Tauzin admitted the hearing was intended primarily for discussion purposes, anyone who's been around a while knows that this draft wasn't conceived without an intent to move in the directions outlined.

Unless the industries involved in the implementation of DTV can get on with the DTV transition in a more timely manner, Congress is going to step on our heads, and it won't even feel the bump.

Brod Die

editorial director

Send comments to: • direct: editor@primediabusiness.com • web site: www.broadcastengineering.com

## Kaleido-K2 'Virtual' Monitor Wall Processor

The Kaleido-K2 multi-image display system redefines signal monitoring by incorporating all conceivable monitor wall features in a single display. Kaleido-K2 turns any standard computer, projection or plasma display into a complete "glass cockpit" for your TV control room or monitoring center.

32 Input Capacity SDI, HDSDI, VGA, Composite Advanced Audio Display AES, Embedded, Analog High-Resolution Quality 1600x1200 (UXGA) Mission Critical Design Front loading, redundant architecture




For complete details, contact: kaleido@miranda.com Miranda Technologies Inc. - tel. 514.333.1772 www.miranda.com



● Interfacing & Distribution ● Routing ● Master Control & Branding ● Control & Monitoring

## **Reader Feedback**



#### **Timing issues**

Dear Mr. Robin:

I work for the regional TV station in Yugoslavia. We have been almost completely analog for the last 12 years and have no real experience in digital equipment. Now we have some secondhand digital equipment, and we are trying to combine it with what we already have. What we have now is a Philips production switcher with component inputs for cameras, and other inputs are SDI. The trouble is that we have only two SDI sources: DVCPRO and a frame synchronizer. So we're going to put an analog switcher before that synchronizer in order to have more sources available. At the end we have DigiMix as a keyer.

What we want to know is the method of measuring all these paths and doing timing, taking into consideration that all we have is some old Tektronix analog waveforms and vectorscopes.

KRESIMIR VLAHEK

## *Michael Robin responds*: Dear Mr. Vlahek:

In response to your note, I have several suggestions. First, provide all analog and digital equipment with a common PAL color-burst reference signal.

Second, time and phase all analog sources feeding the analog production switcher to your normal PAL tolerances and check the results by switching from one source to another while monitoring the analog PAL output with a PAL vectorscope and a waveform monitor referenced to the central PAL color-burst reference.

Following these steps should be sufficient. Normally, digital production switchers with SDI inputs feature a synchronizer at every input with a tolerance window of +/- 0.5H. I am not familiar with the Philips production switcher you are using, but in all likelihood, it operates in a manner similar to other products I am familiar with.

Insofar as the analog-component camera inputs of the Philips digital production switcher are concerned, I am assuming that each set of component analog signals is digitized for further digital processing, so it would seem normal that it uses the same synchronizer circuitry as the SDI inputs. If this is the case, steps one and two should suffice.

Normally, you would want to monitor the SDI output of the switcher. To this effect, I would suggest a digital waveform monitor of the Tektronix WFM601 family, whose decoded analog GBR or Y, B-Y, R-Y outputs feed a component analog color monitor. That version would allow you to verify the integrity of the SDI signal, as well as that the resulting analog PAL signal is valid and legal.

I hope these suggestions are of help.

Regards, Michael Robin

## Freezeframe winners

#### December Freezeframe:

What TV station lays claim to being dedicated in 1955 by then-Vice President Richard Nixon? It was also the site of the famous Nixon/ Kennedy debates. It claims to be its city's first stereo broadcaster and its first DTV station.

Many readers thought that the answer was WBBM-TV in Chicago, which did play host to one Nixon/ Kennedy debate. However, it was WRC-TV in Washington, D.C., that was dedicated by Nixon.

Winners:

Tom Weeden, WMTV/WMTV-DT Xen Scott

John Terhar, National Geographic Channel

Pete Misisco, Fairfax Public Access John Sullivan, WKMG

#### January Freezeframe:

Name and date this VTR. Called a "Videocorder," it claimed "electronic editing" complete with the ability to "tape your material from other tapes, or off-the-air, or live camera and insert them into your pre-corded tapes with perfect synchronization."

The following people named the VTR correctly, which was the Sony EV-320F Videocorder, however, no one guessed the correct date. The EV-320F was introduced in 1971.

Winners:

Frank De Nys, Ross Video John Johnson, KTVQ Andy Delle, Laser Pacific Media Al Guajardo, NASA Tony Trent, NASA Ron Whittington John Turner, Turner Engineering

#### February Freezeframe:

In what year was color television first demonstrated? The system employed three-spiral scanning disks for both the transmitter and receiver. Bonus if you can provide the lines of horizontal resolution the system was capable of.

No one guessed the correct answer. Color television was demonstrated for the first time in July of 1928 by John L. Baird in England. The system was capable of somewhere between 20 and 30 lines per frame.

**OCTOBER 2002** 

## SATISFYING YOUR REQUIREMENTS, EXCEEDING YOUR EXPECTATIONS.





## NEW DIGITAL PRODUCTION CONSOLE

Intuitive and easy to learn control surface

- Compact console sizes up to 64 faders and 72 channels
- Extremely lightweight and small footprint
- Full automatic redundancy for all system DSP cards, control processors and power supplies
- All cards and panels are hot-pluggable
- Embedded control system works independently of host computer
- Up to 24 Multitrack / IFB Outputs
- Mix-minus Output per channel
- 12 Aux busses
- 4 Stereo/Surround 5.1 Outputs
- 8 aucio sub-groups
- Powerful signal processing available at all times

Scalable and providing high levels of redundancy with hot-swappable cards and panels throughout, Sigma 100 is aimed at production facilities that do not require large-format consoles but cannot sacrifice reliability or technical specification. Sigma #00 is available in four cost-effective processing configurations and three frame sizes with a variety of 1/0 interfaces. CALREC AUDIO LTD. NUTCLOUGH MILL, HEBHEN BRIDGE, WEST YORKSHIRE HXT 8EZ UK TEL: +44 (0) 1422 842159 FAX: +44 (0) 1422 845244 EMALL: enquines @calrec.com WEB: www.calrec.com

NORTH EASTERN USA & CANADA STUDIO CONSULTANE INC. SALES/SERVICE TEL: (212) 586 7376 FAX: (212) 582 2169 EMAIL: scidoug@ac.ccm SOUTH EAST & MID WESTERN USA

REDWOOD MARKETING INC. SALES/SERVICE TEL: (615) 871 0094 FAX: (615) 872 7880 EMAIL: redwood @ izdn.nes

WESTERN USA TERRITORIES SALES TEL/FAX (310) 544 8388 EMAIL: jimw@calrec.com SERVICE TEL: (310) 849 3516 EMAIL: pstech@carthilmk.net

MEXICO

RESPUESTA INTEGRAL, 54 de CV SALES/SERVICE TEL: DOS2 55 5766 3018 FAX: DOS2 55 57%4 6373 EMAIL: respinte@prodigy.net.mx

## FEEL JUST LIKE A KID IN A CANDY STORE...

## ...When you Feast Your Eyes on our Vast Selection of Routers.

Remember how you used to feel when you stepped into every kid's paradise? So many choices — each one tempting in its own way.

Now you're grown, and perhaps the candy store no longer holds the same magic. Still, you just may relive that old feeling of wonder when you set eyes on our vast selection of routers.

Choose one. Or if you're feeling indulgent — try one of each. You'll find that all our routers complement each other perfectly. And at Leitch, you'll never feel you missed out on something. Because from the compact Leitch Xpress<sup>™</sup> to the massively scalable Integrator<sup>™</sup>, every one of our routers can be controlled by the same high-quality Windows<sup>®</sup>-based RouterWorks<sup>®</sup> control software.

So feast your eyes on our exceptional assortment of routers. With Leitch, you can afford to succumb to temptation.





All Leitch routers can be monitored and controlled by our revolutionary CCS Command Control System.

## Integrator

#### **Integrator Router Series**

- Compact, scalable, reliable, 32x32 to 512x512
- Multi-format, investment-oriented protection
- Internal A/D D/A conversion for audio
- NEBS (Network Equipment Building Systems) compliant
- Blue<sup>3</sup> Dynamic Routing Fabric for flexible, reliable distributed routing systems HD, SDI/ASI, AES/EBU, Analog Audio/Video, DS3/E3, Data

Tophecy.

## Prophecy 12x2 HD Wide-Band Router Series • Growth path from SDI to HDTV

- Routes data rates from 30Mb/s to 1.5 Gb/s
- AES synchronous quiet ("pop free") switching
- HD, SDI/ASI, AES/EBU



#### **X-Plus Router Series**

- Economical, compact 1RU/2RU design
- Mixed Format, (8x8, 16x16, 32x4 to 64x64 and 16x1 to 256x1)
- SDI Clean switching of SMPTE 259M video signals
- AES synchronous quiet (pop free") switching
- SDI/ASI, AES/EBU, Analog Audio/Video, DS3/E3, Data



#### **VIA32 Router Series**

- Economical, compact 2RU design
- 32x16 and 32x32 matrices
- SDI/ASI, AES/EBU, Analog Audio/Video, DS3/E3



#### **XPress Router Series**

- Economical, compact 1RU design.
- 12x1 routing
- SDI/ASI, AES/EBU, Analog Audio/Video, DS3/E3

Canada +1 (800) 387 0233 USA East +1 (800) 231 9673 USA West +1 (888) 843 7004 Brazil +55 (11) 3151 5093 Latin America +1 (305) 512 0045 www.leitch.com



©2002 Leitch Technology Corporation

## Download

## Unconditional access

BY CRAIG BIRKMAIER

arly in the last century, the United States government entered into a bargain with the pioneers of what has become an incredibly lucrative franchise: broadcasting.

The Telecommunications Act of 1934 defined the terms of this bargain, creating the Federal Communications Commission to regulate the telecommunications industries, including broadcasting. In essence, the government "lent" broadcasters a chunk of a public resource – i.e., a license to use the airwaves to broadcast audio, and later video, to the masses. In return, broadcasters were charged with offering a free public service. If a broadcaster abused the public trust, the FCC could pull their license.

The products of broadcasters are available to anyone; there are no conditions set to access these products other than the purchase of a radio or TV receiver. As a result of this bargain, broadcasters have been held to different standards than competitors

Help wanted

who have used conditional access technology and subscriber fees to provide a degree of control over the content they deliver.

The freedom to access content delivered through the air does not necessarily mean that this content is *free*. The ability to offer something more than the minimal public service commitments



major broadcast networks, typically enjoy profit margins in the range of 35 percent to 50 percent. The total revenues produced by television broadcasters in 2000 – the most profitable year in their history – were \$40.843 billion. Radio broadcasters added another \$19.819 billion. TV revenues slid 12 percent in 2001 to \$35.930 billion,

# The real beneficiaries of broadcasting are the folks who suck from the small end of the mass media funnel.

imposed by the government requires that revenues be generated to pay for the content that most of us want to see. Thus *free* has become synonymous with *advertiser supported*.

There is no question about the fact that commercial broadcasting is a profitable business. TV stations in the top 25 U.S. markets, affiliated with the while radio revenues slid 7.4 percent to \$18.360 billion.

#### The mass media funnel

Despite the fact that broadcasters see more than \$50 billion in revenues each year, and some enjoy profit margins that greatly exceed most of the companies that advertise, a big chunk of those revenues are used to pay for content.

The real beneficiaries of broadcasting are the folks who suck from the small end of the mass media funnel:

• The Hollywood studios that produce motion pictures and TV programming;

• The record companies that produce popular music;

• The small number of artists who reach the top and can demand millions from the studios and record companies;

• College athletics, professional sports franchises and professional athletes;

• And the politicians who created the mass media franchises and use them to set the public agenda and retain their power.

## EBAME GRAB A look at the issues driving today's technology

Qualified broadcast and cable employees are hard to find Broadcast television stations Cable television stations Program directors Creative directors Challenges to stations On-air talent Producers Engineering/technical Finding qualified employees (all) 0% 10% 20% 30% 40% 50% 60% Percent of U.S. stations Source: TrendWatch www.trendwatch.com



## ONE SERVER. UNLIMITED OPPORTUNITIES.

#### SEE HOW EMMY AWARD-WINNING TECHNOLOGY WORKS FOR YOUR TELEVISION ENTERPRISE.

One SeaChange Broadcast MediaCluster has the power to manage all of your video content, while providing boundless opportunities for its use — for thematic channels, regional broadcasts, web-casting, and more. In fact, the industry recently recognized the Broadcast MediaCluster with an Emmy for "outstanding achievement in technological advancement."

What makes this server so advanced? The Broadcast MediaCluster play-to-air system combines

mind-boggling storage capacity, multichannel flexibility, and sophisticated software management with the industry's only "single copy" 100% fault-resilience. Which means that just one SeaChange MediaCluster server protects your digital content more effectively than two competitive servers. So it provides unlimited opportunities and outstanding economy for your television operation. The future of television certainly looks bright.

#### **a**

 $\bigcirc$ 

### www.seachangeinternational.com

©2002 SeaChange International, Inc. 124 Acton Street, Maynard, MA 01754 phone: 978-897-0100 fax: 978-897-0132 All rights reserved. MediaCluster is patented, and is a registered trademark of SeaChange International, Inc.



One Server. Unlimited Opportunities.

### www.broadcastengineering.com

# YOND THE HEADLINES

ш

0

Content is big business; it is the largest export category of the U.S. economy. It is a business that continues to be driven in part by the public's appetite for entertainment, and in part by the ability to charge ever more for a product that broadcasters have been providing for *free*.

Nownload

How did the content moguls reach the lofty position they enjoy today?

It should come as no surprise that they used the power of the mass media. If advertising can stimulate the demand for a product or service, it can stimulate the demand for content.

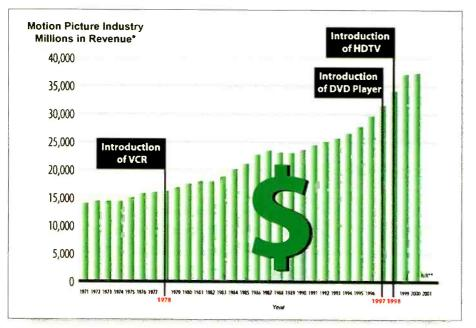
Television coverage of sporting events stimulates interest in sports, which in turn helps fill stadiums. In the case of a government-granted monopoly called the National Football League, local TV blackouts are used to and promos to stimulate demand for their artists and content: at theaters, on TV, on VHS and on DVD.

The TV receiver, a device that five decades ago provided unconditional access to the only source of video entertainment in the home, is no longer to be. Maybe *free* is too high a price to pay for TV.

Consumers have demonstrated their willingness to pay for content directly, even if they are still subjected to the advertising that supports broadcasters. And they are willing to

## Content is big business; it is the largest export category of the U.S. economy.

controlled by broadcasters. Approximately 85 percent of U.S. homes now subscribe to a multichannel TV service; and nearly 100 percent have a VCR or DVD player to watch packaged media. As a result, broadcasters' share of the TV audience has slipped from 100 percent to less than 40 percent, and this does not



The Consumer Electronics Association has historically challenged attempts to limit consumer recording rights. This CEA graph illustrates that motion picture industry revenues continue to grow despite – or perhaps because of – the introduction of "threatening" technologies.

make sure that those stadiums are full.

Radio broadcasting is the promotional arm of the music industry. The popularization of music via broadcasting drives demand for recorded music and concert appearances by top artists.

And the TV and motion picture industries use television programming take into account the time spent watching packaged media content.

## Waving the conditional access flag

Apparently consumers have reached a rather profound conclusion. Maybe the deal between broadcasters and the politicians isn't all it was cracked up pay more for content that is *free* of those annoying ads.

But direct payment for content carries with it some baggage. Content producers and distributors need to prevent those who have not paid from accessing the content. They need two things that broadcasters do not have: a technology solution for conditional access and an infrastructure for collecting the payments. Cable and DBS have both.

Conditional access is easier for packaged media since it must be purchased. But packaged media, not to mention radio and TV broadcasts, can be copied. Copyright owners have never liked this, but the fact that they are willing to provide *free* content via broadcasters undermines their case that all forms of copying should be illegal.

In 1982, Jack Valenti, president and CEO of the Motion Picture Association of America (MPAA), warned: "The VCR is to the American film producer and the American public as the Boston strangler is to the woman home alone."

To the MPAA, home recording technology would undermine the value of their franchise. But the consumer electronics industry and consumers won this battle. The principle of fair use was created via the Supreme Court "Betamax decision," and was later embodied in U.S. statutes.

The court found that the possibility of a technology being used in a manner that infringes on copyright protections does not justify banning a technology that can be used for non-infringing

## Precision has a name...

## EFA Model 53 **8VSB TV Test Receiver**

E&SCHWARZ

## Specifications:

•Model 53 [4.5 ... 1000 MHz, -72 ... +20 dBm] (w/ option EFA-B3, RF Preselection)

EFA Family of Television Ťest Receivers

Simultaneous Decoding & Measurement • SMPTE 310 Serial Output .6 MHz SAW Filter

## Measurements:

• Level Pilot Value +/- .1 Hz Carrier Frequency •BER, SNR, MER, EVM FCC Shoulder

> ROHDE & SCHWARZ, INC. 7150-K Riverwood Drive Columbia, MD 21046-1245 Phone: (410) 910-7800 Fax: (410) 910-7801

## Displays:

• Ghost Pattern Frequency Response Constellation Diagram •Amplitude/Phase Response Spectrum Display

Ask About Our Divide by 12 Ownership Prog**ram** 

http://www.rohde-schwarz.com

## www.broadcastengineering.com

## Download

purposes. It ruled that making copies of a program for personal use does not infringe on the rights of the content owner. Recording a radio or TV broadcast, or making personal copies of content to use on other devices is a legal, non-infringing use.

revenues continue to grow. The terms of the debate have evolved from the 1982 vision of "illegal" taping, to copying, to downloading and now pirating. Consumers, who are spending billions each year for their entertainment fixes, are now criminals in the eyes of

## Hidden behind the Broadcast Flag is an overt effort to control the flow of digital media content on every device that speaks the language of bits.

At least that's the way it has been for the past 20 years. If the content moguls get their way, however, the ability to make legal copies of content will be severely curtailed.

Once again they are running up the red flags, warning their pals in Congress that all things digital are a threat to their survival but, as the figure shows, their

the content moguls.

Rather that pointing to the obvious - that broadcasting is the promotional engine that drives the content industry – broadcasters are buying into the spin that the consumer is a threat. The fact that the content moguls own most of the major networks could be a major factor; however, there are other issues in play here as well.

Digital recording technology - a.k.a. the personal video recorder (PVR) makes it easier for consumers to skip commercials and to control the consumption of programming. In broadcasters' eyes, this threatens to undermine the advertiser-supported model, not to mention the value of program adjacency in capturing channel surfers.

Broadcasters would like to extend the business model, offering content protected by conditional access. This would allow them to compete with programming that contains sex, violence and speech that is currently restricted in free-to-air broadcasts, and to participate in the revenues generated by premium services. The 1996 Telecommunications Act authorizes such services; in 1998 the FCC issued regulations that allow broadcasters to offer ancillary services if they share five

## In 1942, "Doc" Brown founded Dielectric. 60 years later, we're

1942

Dielectric founded by 1950s

BROADCAST NET

First stacked antenna system built

1970s

Multi-station antennas installed on Mt. Sutro and John Hancock puilding

 offering complete installation of antenna. tower, transmission line, and RF system







Dr. Charles Brown

Dielectric Products Engineering Company, Raymond, Maine

Dince our inception, Dielectric has been at the forefront of technological developments in the broadcast industry. We have continually focussed on the ever-changing needs of our clients with countless innovations in antenna, transmission line and RF system engineering and design.

- Today, we are involved in all aspects of DTV implementation including:
- working with the broadcaster and their consultant on FCC filing data,
- designing, engineering, manufacturing and installing the full communications systems

Rigging of an

PA in 1947.

early Dielectric

antenna in York.



packages

Charles "Doc" Brown (3rd from left) working with fellow engineers.



For 60 years broadcasters have relied on Dielectric for creative solutions to complex challenges. Over 75% of DTV broadcasters have chosen Dielectric antenna systems. We have the solutions to suit your budget and time frame. Let's get started.

0

percent of the revenues generated with the government.

Broadcasters would like to protect their exclusive market-based franchises. Distribution infrastructures that have no physical boundaries, like the Internet, represent an opportunity to extend their reach into other markets, and the reach of competitors into their market.

Thus, broadcasters have raised a flag of their own...the Broadcast Flag.

On the surface, the Broadcast Flag appears innocuous enough. Just a few bits that tell a receiver whether a program can be copied: unlimited times, once or never. But the technologies needed to make the Broadcast Flag useful as a deterrent to illegal copying are mostly useless...especially with respect to eliminating the sharing of video via the Internet.

Hidden behind the Broadcast Flag

is an overt effort to control the flow of digital media content on every device that speaks the language of bits. Digital TV receivers are one target; personal computers another. However, it is the networks that will interconnect all kinds of devices in the future, including the Internet, that are the real target.


Today it is not uncommon for a motion picture to appear on the Internet within a day or two of release...sometime before the release. How is this possible? For one, Hollywood is responsible, as they provide advance copies of many movies to industry insiders and movie critics. Somehow, some of these copies find their way to the Internet. If all else fails, someone simply sneaks a camcorder into the theater and shoots the movie right off the screen. The quality is not as good as a digital master, but it is good enough. Shooting a TV show off the display will be even easier in the privacy of a home or office. There are so many "analog holes" to plug that it will be impossible for the Broadcast Flag to work in a meaningful way. And this completely ignores the reality that it will not slow down professional pirates for one nanosecond.

It appears that the era of *free* TV may be drawing to a close, as unconditional access to broadcasts will be nevermore.

Craig Birkmaier is a technology consultant at Pcube Labs, and hosts and moderates the Open DTV Forum.



## still proudly supporting the needs of broadcasters worldwide.



www.dielectric.com • Maine, Missouri, Indiana, California

#### www.broadcastengineering.com

## FCC Update

## FCC staff to get tough with DTV permittees



BY HARRY C. MARTIN

enior-level staff members in the Media Bureau believe they have little flexibility with regard to future extensions of the deadlines for TV stations to complete construction of digital television facilities.

When the Commission first established procedures for stations to seek extension of the May 1, 2002, DTV construction deadline, it indicated that it would delegate authority to the staff to grant up to two six-month extensions. The full Commission would review any further requests for additional time. As a result, the staff believes it lacks the authority to approve any further extension requests that suggest the completion of construction might extend past the next six months.

Some group owners had hoped to present the Commission with a plan whereby they would construct DTV facilities for stations in sequence, according to a set schedule, without having to undertake the overwhelming expense of constructing facilities for all of the stations at the same time. The staff rejected this plan, however, because the proposed schedule called for some stations to have their DTV facilities completed more than six months after their current extended deadline.

## Dateline

Oct. 10, 2002, is the due date for electronic filing of Forms 398 (children's programming reports), and also for the placement in stations' public files of their quarterly lists of issues and responsive programs for the quarter ending Sept. 30, 2002. The staff announced that all extension applications had to be filed 60 days in advance of the current extended construction deadline.

The staff further noted the proposal to impose fines upon stations that are not able to complete construction within the next six months. While subject to change, the original thinking on the amount of such a fine was in the neighborhood of \$20,000. While this hard-line stance may reveal the Commission's lack of understanding of the real-world problems faced by television stations in today's marketplace, and especially those in smaller markets, broadcasters should be aware of the looming threats facing them.

#### **Recent DTV initiatives**

On Aug. 9 the Commission adopted deadlines for the introduction of DTV tuners and initiated a rulemaking to address what copy protection standards should be adopted to protect the producers of digital programming.

*DTV tuners.* The Commission established July 1, 2007, as the deadline for all television sets with screen sizes 13 inches or greater and all video receiving equipment, including VCRs, DVDs and DVRs (TiVo), to include digital reception capability. To reach this goal, the following schedule was established:

• Receivers with screen sizes 36 inches and above – 50 percent of units must include DTV tuners effective July 1, 2004; 100 percent of such units must include DTV tuners effective July 1, 2005.

• Receivers with screen sizes 25 to 35 inches – 50 percent of units must include DTV tuners effective July 1, 2005; 100 percent of such units must include DTV tuners effective July 1, 2006. • Receivers with screen sizes 13 to 24 inches – 100 percent of all such units must include DTV tuners effective July 1, 2007.

• TV interface devices — VCRs, DVD and other players/recorders that receive broadcast television signals – 100 percent of all such units must include DTV tuners effective July 1, 2007.

*Copy protection.* High quality programming, such as movies, is not likely to be available on DTV until protections are in place that will prevent the programming from being pirated and distributed free on the Internet.

On Aug. 9, the FCC released a Notice of Proposed Rulemaking to review whether the FCC should enter the fray and implement the "flag" mechanism broadcasters and programmers have been developing. Such a technological flag could be embedded in program material broadcast in the DTV mode, and consumer electronics devices such as VCRs would be programmed to reject programming containing the flag.

Such a plan may speed the development of digital programming, but the Commission questions whether government endorsement of this mechanism is necessary, or if the flag is the appropriate technological solution to the problem. The Commission is also seeking comment on the likely impact of such protections on the public's access to programming, and their ability to utilize current and future digital equipment.

Harry C. Martin is an attorney with Fletcher, Heald & Hildreth PLC, Arlington, VA.




0



## If you're talking broadcast, you're talking on RTS.

**Flexibility** — Whether your system has 8 users or 800... whether you're on one system or 30 trunked together, we've got you covered. **Connectivity** — RTS is compatible with systems that use twisted pair, coax, fiber, ISDN, VOIP, LAN, WAN or no wires at all. **Variety** — We have the widest variety of user stations in the industry; desktop, rackmount and custom units, now available with your choice of 4-, 6- or 8-character alphanumeric displays.

Call Toll-Free 877-863-4169 today or visit our web site www.rtssytems.com



RTS - innovative solutions for broadcast professionals for over 30 years.

T

©2002 Telex Communications, Inc

## **Business Models**

## **Satellite/ENG** Systems By JONATHAN HIGGINS

inding money for anything these days is a struggle, and like anything else, the spending on trucks is likely to have several digits before the decimal point. But let's say your general manager has given you the opportunity of coming up with a wish list for an SNG truck, ENG van or remote semi-trailer. There have been a number of new developments in the last year or so. What could you find to spend money on?

very maneuverable in all markets and can be more energy efficient. The digital Ku path is less costly on airtime, with more efficient use of rack space. Wolf Coach is one of a number of manufacturers who offer this type of rig.

For larger SNG/EFP units, some truck builders offer under-floor generators. This offers the facility the option of removing the onboard generator from that valuable operational area and slinging it under the chassis to achieve space

## There has been a dramatic rise in the requests for complete rebuilds and refurbishment of SNG and ENG trucks, as well as remote trailers,

You could do what many stations are doing and take the opportunity to refurbish and upgrade an existing vehicle. In the last year or so there has been a dramatic rise in the requests for complete rebuilds and refurbishment of existing SNG and ENG trucks, as well as remote trailers. Based on your market topography, why not convert your aging ENG van with a digital COFDM microwave link, even though it will, of course, have an associated cost at your receiver sites. If the van needs a new mast, why not add COFDM digital transmit capability to your terrestrial RF path and maybe eliminate the need for that hazardous telescopic mast?

The upgrade to digital capability on existing SNG trucks has also been an attraction for many. You could turn your SNG truck into a "hybrid," where you fit a short mast with a COFDM link to extend the truck's newsgathering capabilities. If you're looking for a new vehicle, there is a momentum for hybrid terrestrial RF transmit and digital Ku uplink capabilities in a smaller-profile unit such as a van. The van-sized unit is savings and reduce noise levels inside the operational area. Some customers want an engine-driven PTO and an under-floor generator, giving them both backup and the ability to sell power to the poor guy in the truck pool whose generator has just died on him!

#### Compression

You no longer need to allow 2RU or more of rack space for a separate MPEG-2 encoder and modulator. Compact 1RU high MPEG-2 encoder/ modulators have been appearing over the last year from a number of manufacturers, including Scopus with their E1700 and Tandberg with the E5714. Standard offers

the 1RU high but only half-rack-width L1000 encoder/modulator. Advent Communications has just introduced a 1RU encoder/modulator/upconverter, with a choice of L-, C- or Ku-band outputs. In the Ku-band unit, the uplink chain is virtually in one box apart from the HPA. You don't have to worry about one part failing and the whole thing becoming useless – you just carry a spare 1RU unit in the back!

What about that hot topic – the use of opportunistic data? Tandberg is targeting the DSNG market by offering twoway connectivity with an IP encapsulator. This allows an SNG truck in the field to be connected to the station's LAN, so IP LAN traffic can be transmitted over the same MPEG-2 circuit as the video traffic. This gives highspeed data transfer or network access "for free" at the remote location, potentially giving journalists remote access to their e-mail or to the newsroom system to file stories. This certainly beats the problem of not even getting a cell phone connection when all the cells are jammed at that breaking news story.

Tandberg also sells a unique (but proprietary) system of signal pre-correction



The Wolf Coach ENG/SNG van offers hybrid terrestrial RF transmit and digital Ku uplink capabilities in a smaller-profile unit.

called PreKor, i.e., pre-distorting the signal to overcome the non-linearity when you drive the TWT very hard. Their solution for correcting distortion



## Careful. Other stations might get jealous.

Speed Quality. Flexible workflow. From acquisition to air: you can have it all with Avid. Of course, your competition might not be too happy about it. For more info, visit www.avid.com or call 800 949 2843.



## www.broadcastengineering.com

## **Business Models**

in SCPC satellite links can increase data capacity using either QPSK, 8PSK or 16QAM modulation. In addition, Tandberg claims the system improves 16QAM link budgets, typically by 4- to 6dB. Overall, the system is claimed to optimize the quality, power and capacity of the signal at the output of the satellite.

Covering both ENG and EFP is the

use of fiber optic to connect cam-

eras to trucks. While it's been around

for over five years in a form applicable to ENG/EFP, the development

has now extended to HD. Telecast

Fiber's compact digital ENG/SNG

CopperHead camera fiber analog

multiplexer was one of the hits of

NAB 2001, and is now available for SDI

and HDTV cameras. Fitted with a

heavy-duty two-fiber connector, the

multiplexer is available with an optional

Light over copper


uncompressed 1.5Gb/s HD or 270Mb/ s SDI channel. All camera signals – HD/ SDI program video, analog program video, dual program audio, intercom, tally call, return video, genlock, CCU data and auxiliary data – are on a single



Telecast Fiber's compact digital ENG/SNG CopperHead camera fiber analog multiplexer is now available for SDI and HDTV cameras.

tactical grade fiber cable.

For EFP, Telecast's Viper II multiplexer system offers digitally multiplexed HD video, SDI video, AES/EBU audio and



analog audio channels. Coarse wavelength-division multiplexing (CWDM) combines light signals from different lasers onto one fiber, so add eight-channel CWDM capability and you can stack up tens of video and audio channels onto a single fiber that's a little over one-

fourth of an inch in total diameter. This is a heavy-duty transport system, and though it's not cheap, what's the harm in adding it to your wish list? This stuff is quick to rig, and even field repairs are not the nightmare they used to be.

#### Wires ... what wires?

For EFP applications, the attraction of truly mobile digital wireless cameras without the risk of blind spots or breakups in the stadium are a TD's

dream. A number of manufacturers are now marketing digital MPEG/COFDM/ RF wireless camera packs that offer just this - the BMS CarryCoder, Tandberg Voyager Lite and Gigawave, to mention a few. What about the delay? The video from the cabled goal camera showing the ball hitting the back of the net, followed by the wireless touchline camera showing a picture half a second back in time is enough to send shudders down any TD's spine. Well, the delay is now better – a lot better. With some of these digital camera packs, the delay is down to only two or three frames. One frame would be better - and it will come.

Laser links has come a long way in the last few years. The Canobeam-2 laser link can be set up in minutes, and requires no FCC license or frequency allocation. These benefits, along with auto-tracking and no RF interference, make it easy to transmit bi-directional HD or SD digital video and audio signals. This is just the thing for connecting that remote camera at the top of the stadium without interference from your neighbors.

So there are some ideas for your wish list – now just scare up the money!

Jonathan Higgins is a satellite communications consultant and author of "Satellite Newsgathering," available from many book dealers.

## The Fastest Alternative in the World!

NEW EDITION

The new **DV 15 Fluid Head** is the perfect combination with any digital ENG camcorder. It is yet another example of Sachtler's proven quaity being used to support the new generation of cameras. And with its certral locking for immediate leg release, the new **Hot Pod CF** is the fastest tripod in the world. Its maintenance-free pneumatic gas spring efforclessly lifts the camera over six feet high. So why wait? Optimize your equipment now. With Sachtler!

www.sachtler.com



set your ideas in motion!





55, North Main Street Freeport, N.Y. 11520 Phone: (516) 867 4900 Fax: (516) 623 6844 email sachtlerUS@aol.com

3316, West Victory Blvd., Burbank. CA. 91505 Phone: (818) 845-4446

#### www.broadcastengineering.com

## **Transition to Digital**

# The digital resolution concepts

#### BY MICHAEL ROBIN

n the analog video world, the picture resolution is expressed in lines per picture height (LPH) and reflects the losses caused by the vertical and horizontal picture sampling processes. The choice of the transmitted bandwidth ensures near-

equal horizontal and vertical resolution in the two contemporary scanning standards (525/59.94 and 625/50). The advent of digital processing of video signals has introduced a new agreement on how to migrate from two incompatible analog composite television standards (525/59.94 and 625/50) to a common component digital sampling concept. The dominant digital coding is based on the use of one luminance  $(E'_{\gamma})$  and two



line (horizontal)

scanning frequen-

cies  $(F_u)$  of both

standards. A family

of sampling rates

based on the refer-

ence frequency of

has

3.375MHz

signals at 2F<sub>s</sub>, hence 4:2:2.

The major achievement of Rec 601 is choosing a set of sampling frequencies common to both the 525/59.95 and the 625/50 scanning standards. The selected frequencies are common multiples of 3.375MHz, as well as the

Family member	E'y sampling frequency (MHz)	E'CB, E'CR sampling frequency (MHz)
4:4:4	4 x 3.375 = 13.5	4 x 3.375 =13.5
4:2:2	4 x 3.375 = 13.5	2 x 3.375 = 6.75
4:1:1	4 x 3.375 = 13.5	1 x 3.375 = 3.375

Table 1. Sampling rates of various members of the Rec 601 family

twist in the concept of picture resolution. This article will analyze some of the implications.

#### Sampling frequency considerations

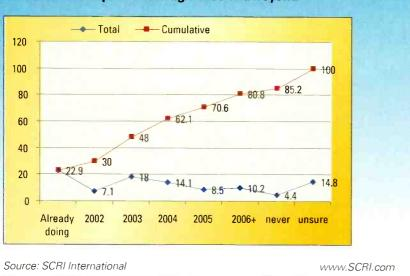
The ITU-R BT.601 Recommendation (Rec 601) is the first international scaled color-difference ( $E'_{CB}$  and  $E'_{CR}$ ). Early proposals for the sampling frequency of the  $E'_{\gamma}$  signal specified a multiple of the subcarrier frequency ( $F_{sc}$ ) of the associated composite video signal. This resulted in the 4:2:2 strategy of sampling  $E'_{\gamma}$  at  $4F_{sc}$  and each of the color-difference

evolved, resulting in the well-known 4:1:1, 4:2:2 and 4:4:4 sampling strategies. Table 1 shows how the sampling frequencies are derived from 3.375MHz. Table 2 shows the relationship between the 4:2:2 component digital format sampling frequencies and  $F_{tt}$  in both scanning formats.

The sampling frequency imposes Nyquist constraints on the maximum sampled analog video frequency, which has to be lower than half the sampling frequency to avoid the occurrence of aliasing. It has therefore a direct bearing on the frequency response and the number of horizontal picture elements (pixels) that the system can handle. Table 3 lists significant parameters of the Rec 601 4:2:2 format. Sampling E', at 13.5MHz results in 858 pixels in the 525/59.94 scanning standard and 885 in the 625/50 standard. The digital active line accommodates 720 Y active pixels in both standards. Under ideal conditions, given the Nyquist frequency of 6.75MHz, 720 pixels per active line is equivalent to a horizontal resolution of  $3/4 \ge 720 = 540$ LPH. Rec 601 specifies an anti-aliasing and reconstruction filter cutoff of

## FRAME GRAB A look at the issues driving today's technology Facilities adopt 24p for production/post

Increased use expected through 2006 and beyond



## Don't Miss the

## Max Air Broadcast Tour

Max Air is a new 96-channel digital audio mixing console designed for on-air and live-to-tape broadcast production applications.

The Euphonix Max Air Broadcast Tour demonstration vehicle hits the road for a 37 city trip that will include the Las Vegas NAB convention in April 2003. This specially commissioned truck is outfitted with a 96 channel Max Air mixing system and simulates a local TV station digital audio control room.



Society of Broadcast Engineers (SBE) Local Meetings

The Max Air Broadcast Tour vehicle will be present at local SBE chapter meetings for hands-on demos of the audio and video systems.



#### US'Tour Dates

Arrival Date 2002	Last Day	Location	SBE Local Chapter Meeting Dates	Arrival Date 2003	Last Day	Location	SBE Local Chapte Meeting Dates
Wed Sep 25	Fri Sep 27	Minneapolis	Wed Sep 25	Thu Jan 02	Fri Jan 03	Nashville	Thu Jan 02
Mon Sep 30	Fri Oct 04	Chicago	Tue Oct 01	Mon Jan 06	Thu Jan 09	New Orleans,	Mon Jan 06
Mon Oct 07	Fri Oct 11	Detroit				Baton Rouge	
Mon Oct 14	FriOct 18	Indianapolis	Tue Oct 15			& Shreveport	
Mon Oct 21	Fri Oct 25	Cleveland	Mon Oct 22	Fri Jan 10	Tue Jan 14	Houston	Tue Jan 14
Mon Dct 28	Fri Nov 01	Pittsburgh		Wed Jan 15	Wed Jan 15	San Antonio	Wed Jan 15
Mon Nov 04	Fri Nov 08	Boston		Thu Jan 16	Fri Jan 17	Austin	Thu Jan 16
Mon Nov 11	Fri Nov 15	Philadelphia		Mon Jan 20	Tue Jan 21	Tulsa	Tue Jan 21
Mon Nov 18	Tue Nov 19	Wash, D.C.	Tue Nov 19	Wed Jan 22	Fri Jan 24	Oklahoma City	
Wed Nov 20	Fri Nov 22	Baltimore	Wed Nov 20	Mon Jan 27	Fri Jan 31	Dallas Ft. Worth	Thu Jan 30
Mon Nov 25	Fri Nov 29	Holiday		Mon Feb 03	Fri Feb 07	Phoenix	
Mon Dec 02	Tue Dec 03	Miami	Tue Dec 03	Mon Feb 10	Wed Feb 12	San Diego	Mon Feb 10
Wed Dec 04	Fri Dec 06	Tampa	Thu Oec 05	Thu Feb 13	Fri Feb 21	Los Angeles	Mon Feb 17
Mon Dec 09	Fri Dec 13	Atlanta	Mon Dec 09	Mon Feb 24	Tue Feb 25	Sacramento	Tue Feb 25
Mon Dec 16	Fri Dec 20	Birmingham,	Wed Dec 18	Wed Feb 26	Fri Feb 28	San Francisco	Wed Feb 26
		Montgomery		Mon Mar 03	Thu Mar 06	Vancouver	
		& Huntsville		Fri Mar 07	Tue Mar 11	Partland	Tue Mar 11
Mon. Dec 23	Wed Jan 01	Holiday		Wed Mar 12	Tue Mar 18	Seattle	Thu Mar 13
				Thu Mar 20	Fri Mar 21	Salt Lake City	Fri Mar 21
For the most up	-to-date tour nev	vs, meeting times	and web links for the	Wed Mar 26	Fri Apr 04	Las Vegas	Thu Mar 27
	and international		ase see our website at:	Mon Apr 07	Fri Apr 11	NAB Exhibition Las Vegas	

#### **US Tour Sponsors**

The companies listed below have provided audio and video equipment

that interface with Max Air to help create a realistic state-of-the-art digital broadcast environment.

Main Sponsors: Accom - Abekas® 6000 Video Production Server • Miranda - Kaleido-K2 Monitor Wall Processor • Pioneer - PDP-433CMX 43" plasma display Co-Sponsors: 360 Systems • Clear-Com • DK-Audio America • Dolby Laboratories • Genelec • NVISION • TC Electronic • TerraSonde • Wohler Technologies

> If your station is located in one of the 37 cities and you would like the Max Air Broadcast Tour to stop by your facility please contact Euphonix Sales Coordinator Jonathan McDonell at (650) 846-1114 [jmcdonell@euphonix.com]



www.euphonix.com

©2002 Euphonix, Inc. All rights reserved. Max Air is a trademark of Euphonix Inc. • 220 Portage Avenue • Pato Alto, CA 94306 • Phone: (650) 855-0400 • Fax: (650) 855-0410

## Transition to Digital

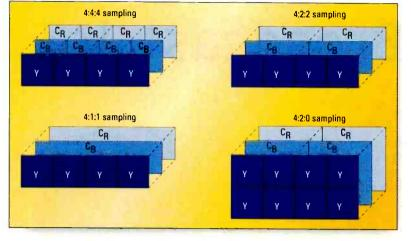


Figure 1. Spatial representation of several sampling structures

5.75MHz, which reduces the  $E'_{\gamma}$  analog horizontal resolution to 455LPH (449LPH in 625/50). The  $E'_{CB}$  and  $E'_{CR}$  signals are subsampled

horizontal resolution and to the number of active lines per picture as vertical resolution. This is misleading. For example, compare 720 pixels

Scanning format	Line scan frequency F <sub>H</sub> (kHz)	E´ <sub>Y</sub> sampling frequency (MHz)	E <sup>°</sup> CB, E <sup>°</sup> CR sampling frequency (MHz) 429 x F <sub>H</sub> = 6.75	
525/59.94	15.73425	858 x F <sub>H</sub> = 13.5		
625/50	15.625	864 x F <sub>H</sub> = 13.5	432 x F <sub>H</sub> = 6.75	

Table 2. Rec 601 4:2:2 component digital format sampling frequencies

by a factor of two at 6.75MHz. This results in 429 pixels in the 525/ 59.94 scanning standard and 432 pixels in the 625/50 scanning standard. The digital active line accommodates 360 C<sub>B</sub> and 360 C<sub>B</sub> active pixels in both standards. Under ideal conditions, given the Nyquist frequency of 3.375MHz, 360 pixels per active line is equivalent to 3/4 x360 = 270LPH. Rec 601 specifies an anti-aliasing and reconstruction filter cutoff of 2.75MHz, resulting in an  $E'_{CB}$  and  $E'_{CR}$  signal analog horizontal resolution on the order of 218LPH (215 in 625/50).

The abovementioned analog resolution figures assume ideal brickwall low-pass filters. Such filters don't exist in practice, so the actual resolution could be worse.

Under the influence of the computer industry, various bodies have started referring to the number of samples (or pixels) per active line as (horizontal resolution in the computer world) with the actual horizontal resolution of 455LPH. The figures for vertical resolution are also misleading. Compare 483 (number of active lines) with 338LPH (using a 0.7 Kell factor). Table 3 summarizes the situation for the two SDTV digital studio standards.

Figure 1 shows the spatial representation of several sampling structures along a scanning line. The 4:4:4 sampling structure shows that for every Y pixel there is a time-coincident  $C_{R}$  and  $C_{B}$  pixel. The 4:2:2 sampling structure shows that for every group of four Y pixels there are two  $C_{B}$  and  $C_{R}$  pixels. The 4:1:1 sampling structure shows that for every group of four Y pixels there is one  $C_{B}$  and one  $C_{R}$  pixel. The 4:2:2 and 4:1:1 strategies subsample  $C_{B}$ and  $C_{R}$  horizontally while keeping

the vertical resolution intact. An MPEG subsampling strategy, known as 4:2:0, subsamples  $C_{B}$  and  $C_{R}$  vertically as well as horizontally using a process of interpolation.

The 4:2:2 sampling concept has undergone an evo-

lution and, presently, it refers to a digital system where for every four Y pixels, there are two  $C_{g}$  and  $C_{p}$  pix-

Scanning format	52	5/59. <b>9</b> 4	625/50		
Component	E'y	E'CB, E'CR	E'γ	E'CB, E'CR	
Sampling frequency (MHz)	13.5	6.75	13.5	6.75	
Nyquist frequency (MHz)	6.75	3.375	6.75	3.375	
Cut off frequency (MHz)	5.75	2.75	5.75	2.75	
Number of pixels per total line	858	429	864	432	
Number of pixels per active line	720	360	720	360	
Total lines per frame		525	625		
Active lines per frame	483		576		
Vertical resolution (LPH)*	338		403		
Resolution factor (lines/MHz)	~ 79.2		~78		
Horizontal resolution (LPH)**	~ 455	~218	~ 449	~215	
Line scan frequency (KHz)	15.73425		15.625		
Vertical scan frequency (Hz)	29.97 frames per second		25 frames per second		
Large area flicker (Hz)	59.94		50		
Small area flicker (Hz)	29.97		25		

Vertical resolution (LPH) = active lines per frame x Kell factor (0.7)

\*\* Horizontal resolution (LPH) = resolution factor (lines/MHz) x cut off frequency (MHz)

Table 3. Rec 601 4:2:2 significant parameters

## For A Steadier Audience Get A Shake-Free Lens.



With the remote in hand, or within reach, viewers don't have to settle for shaky images, and usually won't. Which is why broadcasters request Canon's HD lenses equipped with built-in Image Stabilization technology.

The technology is now available on Canon's new breakthrough 100X and industry standard 86X and 75X long lenses, as well as their 40X EFP portables, and can be purchased as an adapter (Vari-Angle Prism) for



their IFxs and HDxs ENG lenses. With it, directors and camera people can

TELE

broadcast images that turn viewers on, and not away.

Competing for the viewer's attention in sports, news, entertainment, and programming in general, has never been so critical, which is why breadcasters need to have the production tools that help create better content, and the technology that attracts and keeps a viewer's interest.

Want a steadier audience? Get a steady picture. Canon Image Stabilization technology: Rock Solid.

IASD-V TELE

(Can be used with IFxs and HDxs \_enses)

IASD-V



For more info: Call 1-800-321-HDTV (In Canada: 905-795-2012) http://www.canonbroadcast.com

Maximize Your Camera's Performance.

Canon is a registered trademark and Canon Know How is a trademark of Canon Inc. @2002 Canon USA, Inc

Format	SMPTE 293M SDTV 720x483P		SMPTE 296M HDTV 1280x720P		SMPTE 274M HDTV 1920×1080i	
Component	Eγ	E' <sub>CB</sub> , E' <sub>CR</sub>	Έγ	E'CB, E'CR	Έγ	E'CB, E'CR
Sampling frequency (MHz)	27.00	13.5	74.25	37.125	74.25	37.125
Nyquist frequency (MHz)	13.5	6.75	37.125	18.5625	37.125	18.5625
Cut off frequency (MHz)	12.00	6.00	30.00	15.00	30.00	15.00
Number of pixels per total line	858	429	1650	825	2200	1100
Number of pixels per active line	720	360	1280	640	1920	960
Total lines per frame	525		750		1125	
Active lines per frame	483		720		1080	
Vertical resolution (LPH)*	338		504		756	
Resolution factor (lines/MHz)	~ 29.7		≈19.5		~ 29	
Horizontal resolution (LPH)**	~ 358	~ 178	~ 583	~291	~ 775	~ 387
Line scan frequency (KHz)	31.5		45.00		33.75	
Vertical scan frequency	60 frames per second		60 frames per second		30 frames per second	
Large area flicker (Hz)	60 Hz		60 Hz		60 Hz	
Small area flicker (Hz)	60 Hz		60 Hz		30 Hz	

\* Vertical resolution (LPH) = active lines per frame x Kell factor (0.7)

\*\* Horizontal resolution (LPH) = resolution factor (lines/MHz) x cut off frequency (MHz)

Table 4. Significant parameters of three 16:9 aspect ratio studio production formats

els. There is no mathematical relationship with the line scanning frequency.

#### **ATSC considerations**

The members of ATSC could not agree on a single picture format concept. As a consequence the ATSC standard supports a range of program materials originating in different picture formats. Two program rates, there are 18 picture formats supported by the ATSC standard, based on the nominal frame rates of 60Hz, 50Hz and 24Hz. If we take into consideration the NTSCfriendly rates of 59.94Hz, 29.97Hz and 23.976Hz formats, we end up with 36 picture formats. Table 4 presents the significant parameters of three basic 16:9 aspect ratio production formats — SMPTE 293M,

## Since the video signals are digitally generated, certain analog resolution concepts do not directly apply to computer displays.


format levels are represented, namely HDTV and SDTV. There are two 16:9 aspect ratio HDTV production formats: SMPTE 296M (720 active lines progressively scanned) and SMPTE 274M (1080 active lines interlace scanned). There are several SDTV formats with a choice of 16:9 or 4:3 aspect ratio, interlaced or progressively scanned, as well as a 4:3 VGA format. Accounting for all picture scanning formats and frame

SMPTE 296M and SMPTE 274M. The listed horizontal and vertical resolution figures, in LPH, are shown for comparison only. As shown, the progressive scanned formats are superior in terms of flicker but require considerable analog baseband bandwidths. All formats are compressed prior to transmission using MPEG-2 methods. Since progressive scanned signals are easier to compress, it is predictable that in the long run interlacing will be abandoned.

Michael Robin, a fellow of the Society of Motion Picture and Television Engineers and a former engineer with the Canadian Broadcasting Corp.'s engineering headquarters, is an independent broadcast consultant located in Montreal, Canada. He is co-author of Digital Television Fundamentals, published by McGraw-Hill.



Send questions and comments to: michael\_robin@primediabusiness.com



The second edition of Michael Robin's book may be ordered directly from the publisher by calling 800-262-4729. It is also available from several booksellers.



## Announcing a technological breakthrough: A serial digital interface audio video delay.



Delaying everything for up to 10 seconds is as easy as pushing a button. Delaying everything for as long as an additional 20 seconds is also an option.

The new D1 Pipeline is Prime Image's popular Pipeline audio/video delay device, but with a serial digital interface. D1 Pipeline features 10-bit video processing, with primary as well as an auxiliary/alternate video input. Audio processing is 24-bit, with four channels in and out; select AES/EBU, digital or analog. Four auxiliary/alternate audio channels (also AES/EBU, digital analog) can be switched with, or independent of, auxiliary video. All that, in a rackmounted unit just 2U high.

• D1 Pipeline. It's about time — delaying it, utilizing the latest high-speed computer technology.



The Digital Video People Tel (408) 867-5519 Fax (408) 926-7294 www.primeimageinc.com

## The perfect broadcast server

BY BRAD GILMER

ere are some thoughts on the "perfect broadcast server" compiled from discussions I have had with people over the years. If you agree with what is written here, or especially if you disagree, send me an e-mail at brad\_gilmer@primediabusiness.com. Some of the things here are contradictory but, in a perfect world, we could have anything we want, even if some of our wants conflicted.

The server should support digital interfaces including SDI, SDTI, ASI and AES audio. The server should support analog video and audio as well, although this could be handled in external conversion. The requirement for SDI and SDTI is clear. ASI is being used both as an STL interface and as a distribution interface. AES is the standard audio format. The perfect server would have anywhere between one and 20 video channels, with most users happy with four. Likewise, audio requirements are all over the map, but seem to settle somewhere between eight and 16.

In an ideal world, the server would

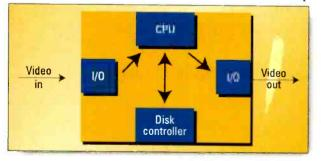


Figure 1. Systems that run video through the CPU may suffer from poor performance.

support all video formats, including MPEG TS (long and short GOP), DV native, etc. Many people have told me that they would like a server to take in a piece of video and play it back in a wide range of video formats, performing the conversion on the fly. People running multi-language facilities asked for track patching – the ability to switch any audio channel to any output in real time.

Major advances have been made in the area of networking, and broadcasters are chomping at the bit to move forward. The server should be



would be good to have an optional analyzer that could detect file format problems. This is above and beyond error correction algorithms employed during transmission.

Fibre Channel is great, but with 40-Gig Ethernet on the horizon, and Gig-E available today, servers should support transfers via either medium. The network architecture should be fault

# Major advances have been made in the area of networking, and broadcasters are chomping at the bit to move forward.

Ethernet-friendly, both from the standpoint of file transfer, and monitoring and control. There should be support of standardized implementations of Simple Network Management Protocol (SNMP). SNMP and the monitoring software that goes with it should not only tell us that a server or part of a server has died, but it should alert us that a problem is pending. Users are asking for more control of servers over Ethernet. As an example, setup parameters could

> be established over Ethernet rather than requiring separate RS-422 connections to each server. One idea I heard was to provide a file analyzer to detect any problems in the incoming file. I would extend this to silence/video breakup detection as well. Some servers are used in an


automated ingest environment. If an error occurs during ingest, there is no way to know until the ingested material hits air. If the file is delivered in MPEG or some other format, it tolerant with dual networking cards configured in redundant nodes or rings. Operators should be able to disconnect one network without taking down all the servers. The network should automatically reroute around the segment that is down. The system should allow users to take advantage of off-the-shelf protocols and tools such as FTP to access and administer their systems.

There is a lot of talk in the industry these days regarding metadata. GXF, MXF, AAF and proprietary formats move information along with the basic video and audio. As networking becomes more popular, users naturally see the need for an "electronic tape label" that describes the information being transferred in the file. Users in the post-production environment see the need for a more fullfeatured information set for the exchange of information such as layering, composition and effects. Users are now asking for metadata support in servers.

The server should support fasterthan-real-time transfer and multiplestream transfer over the same medium.



## Be First. Be Original.



stock tickers • election results • info channels • home shopping

## **Inscriber RTX**



Be the first to display the information your viewers want. Major broadcasters around the world are using Inscriber RTX to dynamically display sports scores, weather forecasts, elections results, news headlines and more. Be original by designing a unique on-air look that isn't confined to traditional graphics. RTX is what leading broadcasters use to split screens for those 24-hour, multi-zone, news channels that are grabbing advertising worldwide. With simple programming skills and RTX's direct interface with video hardware, you have endless broadcast possibilities. Take the lead with Inscriber RTX.

For more information visit - www.inscriber.com

North & South American Sales—26 Peppler Street, Waterloo, Ontario, Canada N2J 3C4 Toll-free +1.800.363.3400 Tell +1 519.570.9111 Fax: +1.519.570.9140 European Sales—2ijdstraat 72; 1431 EE Aalsmeer, The Netherlands Tel: +31.297.380930 Fax: +31.297.380939 Fax: +81.48.838.6484 "Inscriber Vales and Parity Street Trademark and RTX is a trademark of Inscriber Technology Corporation. Other product names mentioned may be registered trademarks or trademarks of their respective companies, Specif cations subject to change without notice. Some graphics provided by VertigoXmedia As networks get faster, users are asking for connection-based virtual channels from one server to another. Ma-

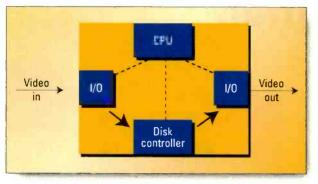


Figure 2. High-performance video servers typically direct "reads" and "writes" to and from storage systems without passing through the server's central CPU.


terial can be streamed between servers as fast as the network will allow, or it can be streamed across a preset number of "pipes" or virtual connections within the network. There should be a user-definable priority scheme for setting bandwidth control on clients both for network file transfers and total server capacity.

> E v e r y t h i n g should be modular – power supplies, CPU, I/O, fans, disks, you name it. Filters should be easily accessible without removing any screws. Speaking of screws, the server should be designed so that everything can be swapped out without having to re-

move a large number of screws. Parts should be hot-swappable and interchangeable with other servers. Midplane designs with modules that plug into both the front and the back of the server seem to be popular with users. The server must be designed so that it can withstand the rigors of a mobile service. It should allow for addition of storage quickly and easily. The storage should be available to a large number of I/O units and available to other servers without bottlenecks. Fault-tolerant everything. Need I say more?

There seem to be two distinct camps regarding manipulation of video and audio once it is inside the server. Some people want a no-frills bitbucket. Others want to be able to manipulate the material with video effects (squeezeback where video is reduced in size during closing credits to play a promo is one common requirement), cuts, audio fades, simple wipes and so on. In some applications, MPEG splicing and logo insertion is required.

The server should be a general purpose IT-type server with SAN or NAS



#### The Formats You Need

- 🐓 HD-SDI 👘 🔶 Analog Video
- 🔶 SDI 👘 🔶 Analog Audio
- 🔶 AES 🛛 🔶 Time Code

## The Configurations You Want

- 🔶 128 x 128 in only 8RU
- Input and output block size of 16
- Rectangular as well as square configurations
- Reconfigure by simply changing modules

For more information about this and other NVISION products, contact your nearest NVISION sales representative, or visit us on the web at www.nvision1.com.



NVISION

www.nvision1.com


# **Ross Video**

Introduces

#### **Routing Systems**

#### KONDOR ROUTING SYSTEM

- ✓ 32x32 to 256x256 Matrix Sizes
- ✓ HDTV, SDI, AES EBU, Analog Video. Analog Audio & Machine Control
- Ultra Flexible Configuration
- ✓ Unique Built-in Monitoring Conversion Available
- Competitive Price



www.rossvideo.com

Tel: (613) 652-4886 Fax: (613) 652-4425

#### **GENEOS CONTROL SYSTEM**

- ✓ Powerful, Comprehensive Router **Configuration & Control**
- ✓ Virtual Routing
- ✓ Intuitive Set-up Screens
- ✓ Multi-Level Routing
- ✓ Tie Line Management
- ✓ Resource Management
- ✓ Selection of Configurable **Control Panels**

# DIG iP 1INSTEXTTEXTDUTE

#### KOOKABUBBA TALLY & UMD SYSTEM

- ✓ Fully Integrated with Geneos
- Integrates with all Popular **Production Switchers**
- Serial or Parallel Tally Inputs
- Conditional Tallies
- Descriptor Information

#### 

#### KANGAROO 16x1, 16x2 SERIES

- ✓ HDTV, SDI, AES/EBU
- Remote or Local Panels

2 ( ) Switchers, Keyers, & Terminal Gear



### **Computers & Networks**

(pick your flavor) storage. When it comes to operating systems, some users have firm convictions, but the majority of people are just looking

users can smoothly integrate a server into their plant.

The server should have a reasonable cost basis, allowing servers to

#### The server should have a reasonable cost basis, allowing servers to start small, but become large in a reasonable and cost-justifiable way.

for a stable off-the-shelf system that is easily maintained by their staff. They really do not care what OS is used; they just want it to work. The server should pipe I/Os directly to storage without going through the CPU, unless absolutely necessary.

The system should allow the use of message-based middleware for control and integration in large facilities. There is a strong requirement for fully disclosed and well-documented API and control interfaces so that start small, but become large in a reasonable and cost-justifiable way. The market will naturally support different servers at different price points, with different features. Users will purchase the server that makes sense for their operation. The reality is that many users purchase a smaller server and then expand it as their needs grow. Users are particularly irritated when they try to grow a small server, but storage costs are irrationally high, especially when their buddy next door just bought a 100GB disk drive for \$100. There may be valid reasons why this comparison does not work, but manufacturers must be aware that server pricing will always bear some relationship to commodity storage costs, and that users resent it when storage costs for broadcast servers bear little resemblance to what they can buy off the shelf.

And finally, the perfect server should have a Mean Time Between Failure (MTBF) of infinity, be 1RU high, generate no heat, have no moving parts and cost four dollars.

Brad Gilmer is president of Gilmer & Associates, executive director of the AAF Association and technical moderator for the Video Services Forum.



Send questions and comments to: brad gilmer@primediabusiness.com

### when one shot is all you've got ... trust fiber



#### ANY DISTANCE, EVERY SIGNAL, ALL THE TIME.

The new CopperHead<sup>™</sup> Fiber Optic Camera Link sends and receives all camera signals over a single, rugged, lightweight fiber optic cable. Just snap the transceiver between your camera and battery, and you've got everything you need for a live remote:

FROM CAMERA TO BASE

- Program Video
- Two Audio Channels
- BI-DIRECTIONAL
- Intercom
- Remote Camera Control
   Tally/Call
- Auxiliary RS-232 Data

ANTON/BAUER

Be assured of crystal-clear signals at any distance, without hum or interference. Get on the air quickly and reliably. On time, every time.





FROM BASE TO CAMERA

• Return Audio (IFB)

Auxiliary Video

• Return Video

• Black Burst/



+1 (508) 754-4858 sales@telecast-fiber.com www.telecast-fiber.com

# WHEN THE ANSWER HAS TO BE YES.

#### Any format: SD, HD, DVCPRO

- Open architecture
- Indreds of applications
- **Proven reliability**
- Scaleable to hundreds
   of channels

If you're thinking about video servers, ours should be the first that come to mind.

We have the broadest product line, the largest installed base, and the highest levels of customer support and systems expertise available. And we're the only company that does.

Whatever your needs, our Profile® XP Media Platform can handle them—from production, playout, and online repurposing to SD and HD output. It supports more third-party software, more networking topologies, and more standardsbased file-exchange formats than any other platform.



The Profile XP Media Platform is also the foundation of our Thomson Grass Valley open SAN installed in leading media facilities worldwide. And it's tightly integrated with our Thomson Grass Valley Digital News Production Solution to make your newsrooms as efficient as possible.

With the industry's highest level of server- and newsrelated research and development, we can make your server investment the centerpiece of a far-reaching digital transition plan. And we've got the design, installation, and support expertise to roll it out smoothly. So you'll never have to take no for an answer. To learn more, visit **www.thomsongrassvalley.com/servers.** 



The most watched worldwide

Solutions for Broadcast, TV/Film Production Professionals

# **Production Clips**

# **Power quality** in entertainment facilities

BYT.K. WONG

n ideal standard of power quality requires that a perfect sine wave of electrical current be delivered to electronic and other powered equipment. Theoretically, it is possible for an electrical distribution system to achieve that ideal; in reality, it can come close. Unfortunately, in many entertainment facilities the electrical distribution system falls far short of achieving perfect power quality.

The symptoms of poor power quality are well known – equipment spontaneously resets, signal transmission is poor, and background electrical noise is picked up by sensitive electronic equipment. As a result, quality and productivity suffer. Fortunately, there are simple and economical solutions that enable the electrical distribution system to meet a high standard of power quality, ensuring that all the digital electronic devices used in today's studios, control rooms, Avid bays and related technical spaces are functioning at top efficiency.

### Symptoms of poor power quality

If equipment resets without apparent reason, it may be due to momentary voltage sag of the power source. Proper operation of electronic equipment depends on constant voltage from the 120V source. Momentary voltage sag to 90V or 100V can cause the equipment power supply often creates poor neutral-to-ground voltage reference, which can adversely affect signal transmission. Let's say the electrical distribution system is delivering a pure sine wave, with 60Hz as the dominant or first harmonic order. However, each piece of digital equipment contains a switch mode power supply that converts AC to DC power. In the process, it attenuates the



The PowerSmithT-1000 zero sequence impedance transformer offers a practical solution to power quality issues.

waveform, throwing third-order "waste" current back into the electrical system.

The effect is additive; eventually, third-order harmonics become the dominant order of the waveform. In turn, the neutral conductor becomes a current-carrying conductor, causing a voltage drop on that line. The result is

#### Theoretically, it is possible for an electrical distribution system to achieve that ideal [of a perfect sine wave]; in reality, it can come close.

to turn off and on. The root cause often can be traced to the high current draw of large motors or chillers operating off of the same transformer or feeder.

Harmonic distortion generated by the

poor signal transmission.

In many cases, zero sequence harmonic distortion can be traced to an undersized neutral conductor. In the past, the National Electrical Code (NEC) allowed downsizing of the neutral conductor because it was considered a non-current-carrying conductor in a three-phase shared neutral system. As discussed above, this is no longer the case in today's entertainment facilities, in which the predominance of digital electronic equipment generates the harmonic distortion which carries the excessive harmonic currents.

Background electrical noise is caused by random voltage fluctuation with broadband spectrum content up to 200kHz. The induced electrical voltage in an interconnecting system is a product of the interaction of the variables of inductance, peak current noise or impulse, and rise time of the peak current. The resulting interference will distort most interconnect signal transmission.

#### **Economical solutions**

Fortunately, there are simple, economical solutions to these power quality issues. Proper space planning is fundamental to good power quality, and it starts with the identification of those portions of the facility that are operating critical loads vs. those operating chillers, pumps and so forth.

Isolating critical loads on separate transformers or feeders from those running chillers and motors will solve problems related to voltage drops and spontaneous equipment resets.

Effective branch circuit design is a basic, economical, yet effective approach to providing good power quality. Separating the branch circuits for computer loads and other equipment such as copier, printer, appliance and convenience outlets, is the industry standard for providing clean power. This means no more than four to six PCs on a 20A, 120V circuit; or a custom solution based on amperage of equipment.

Locating panels and electrical distribution equipment closer to the load



Audition the Dolby DM100 Bitstream Analyzer, the handheld diagnostic tool that monitors and generates Dolby Digital (AC-3), Dolby E, and PCM bitstreams. Broadcasters, systems integrators, and service personnel will find it invaluable for testing signal integrity in TV and production facilities or even in home theater systems. Monitor decoded audio channels



Features XLR, BNC, and Toslink input and output connectors.

with the built-in speaker or headphone output, and view the Dolby Digital and Dolby E metadata on an LCD screen. Add the DM100 to your toolbox to take control of your facility's digital audio.

www.dolby.com/DM100

DDDDDby<sup>®</sup> Breaking Sound Barriers™

Dolby Laboratories, Inc. • 100 Potrero Avenue • San Francisco, CA 94103-4813 • Telephone 415-558-0200 • Fax 415-863-1373 Wootton Bassett • Wiltshire SN4 8QJ England • Telephone (44) 1793-842100 • Fax (44) 1793-842101 • www.dolby.com

Dolby and the double-D symbol are registered trademarks of Dolby Laboratories. Breaking Sound Barriers is a trademark of Dolby Laboratories. All other trademarks remain the property of their respective owners. © 2002 Dolby Laboratories, Inc. All rights reserved. S02/13381/14396

### **Production Clips**

helps to reduce the effects of harmonic distortion. The shorter conductor runs to the source, often minimizing any neutral-to-ground voltage distortion.

An effective solution for low zero sequence harmonic distortion is the installation of a zero sequence filter in each panel serving highly nonlinear loads. This passive filter system traps third-order harmonics generated by AC to DC power conversions.

About five years ago, active zero sequence filters were introduced to stop

harmonic distortion at the source by sampling the waveform of the electrical current, mathematically analyzing it, and injecting into the electrical distribution



The NEC requires that any grounding system, like this Lyncole XIT grounding system, tie back to the building ground system.

system the required frequencies to compensate for the distortion. However, if there is a flaw in the mathematical computations, this type of filter actually can introduce further harmonic distortion into the electrius cal distribution system. Until this technology is proven, the simpler (and less expensive) passive filter remains both a prudent and effective solution.

#### \_\_\_\_\_

### The grounding myth

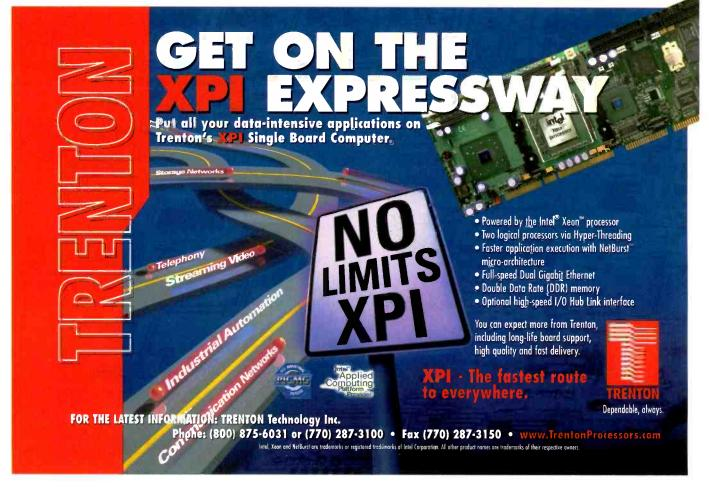
The grounding myth often dominates discussions of background electrical

noise. There are two parts to this myth. First, "an isolated ground system never ties back to the building ground system"; and the corollary, "the better the ground,  $5\Omega$  or less, and the more isolated it is from the main building ground, the better off our equipment will be." Both parts are false.

First, the NEC requires that any grounding system tie back to the building ground system. As for the corollary, most entertainment facilities simply do not need sophisticated isolated ground power or other expensive grounding methods.

One of the simple methods to identify grounding issues is to measure neutral-to-ground bond at panels that serve the equipment and at load side. Continuity testing between equipment racks' ground bonding is also recommended to ensure that the network racks are at the same ground reference.

Before designing a ground system, a site grounding test – either a soils analysis if it is a new site, or a grounding probe on an existing site – should be performed to identify the soil resistance.



# Catch me... if you can.

64x64

1231423

255,255

512x512

Chedeh

Powerful, sleek, and extremely fast exemplifies the traits of a Cheetah. That's why PESA's new high definition router carries the same name. Designed for today's demand on future proofing return on investments, the Cheetah out performs all others.

Engineered for HDTV operations, Cheetah's multi-format digital routing switcher handles any signal from 3Mb/s up to 1.5Gb/s. Sizes range from 64X64 up to an impressive 512X512 in 41RU-

without DA's. Both copper and fiber options are available plus an exclusive add-on DAC card for monitor grade video outputs. The Cheetah is controlled from PESA's proven 3500 line of controllers or via an optional Ethernet matrix controller for networking capabilities.

So get ready to run, cause Cheetah is on the loose.



Suite 99E Melville, NY 11747 35 Pinelawn Road

SE 8. 5. 9. 9. 13 33

sales rfo@pesa.com

Tel: 631-845-5020

800-328-1008 - Fax: 631-845-5023 - www.pesa.com

## **Production Clips**

A value of  $25\Omega$  or below is considered a good ground reference for most entertainment facilities.

In an older facility, where a neutral ground conductor may have been downsized in the past, power quality often can be improved simply by nearest to the building's steel structure.

If a design space has equipment specifications requiring a  $5\Omega$  grounding point, and the site tests above  $25\Omega$ , grounding can be improved by applying ground rods, ground rings or even an electrolytic ground.

#### Effective branch circuit design is a basic, economical, yet effective approach to providing good power quality.

replacing the old wire with a properlysized neutral conductor. For technical grounding, a simple radial/star grounding is an effective, economical and code-compliant solution at almost all production facilities. All equipment racks with associated ground bus bars can be bonded with ground conductors, and the main connection back to the ground source located at the rack Another solution for mitigating electrical noise is utilizing the "60V Balance Power System." This unique system allows the delivery of 120V of power at 60V to ground in lieu of 120V to ground as in conventional power systems. This system provides an "ungrounded floating neutral conductor," which eliminates ground electrical noise, and its installation requires additional electrical components for safety protection.

At the far end of the spectrum, a facility with broadcast antenna will require a specialized grounding system. This typically involves a safety ground system and a site RF ground system. Both systems should be designed to deliver both lightning and RF grounding; the end result will be a unique solution for that facility.

Power quality is a crucial issue in the design and operation of entertainment facilities. Although the perfect wave may prove to be elusive, it is essential to design an electrical distribution system that meets the standard necessary to ensure that all the electronic devices used in daily activities, from shooting to post-production editing, are functioning at top efficiency.

T.K. Wong, P.E., is a senior associate with the Sports and Entertainment Market Focus Group at Syska Hennessy Group.



### Go ahead. Edit, design and create *affordably* in 10-bit, uncompressed SDI or HD-SDI.

Native OS X. New for 2002, KONA-SD and KONA-HD are the first uncompressed QuickTime<sup>III</sup> capture cards available for Apple<sup>IIII</sup>'s powerful new OS and Final Cut Pro 3<sup>IIII</sup> editing software. Flexible. KONA's desktop feature turns the video monitor into a second Mac monitor. Create design elements—*live*—right in your video monitor with Photoshop<sup>IIII</sup>, After Effects<sup>IIII</sup>, or even Power Point<sup>IIII</sup>! Real Time. KONA's powerful hardware handles popular effects in real-time, without duration limits, and with minimal RAID requirements. Quality. With direct connections for 10-bit SDI video/6-channel 48KHz AES audio, and 8<sup>-</sup>, 10<sup>-</sup>, or 16-bit video codecs by Blackmagic Design, KONA is ready to handle your media at the highest quality level. Future Proof. KONA's hardware is programmable—firmware updates with new effects or features, as they become available, are a simple download away. So go ahead, get spoiled: KONA-SD \$3,295 • KONA-HD \$10,995



800.251.4224 530.274.2048 Grass Valley, California www.aja.com





# after.

# Get automated from \$29,900

Take off with the affordable System L100 commercial insertion solution that includes on-air presentation, spot ingest and traffic system schedule import. For program and commercial playback, step up to the System LT200 which supports one or two channels. Florical also has satellite acquisition, media management and on-air presentation solutions for the latest multichannel and ShareCasting automation systems. So regardless of the size of your operation, you can get automated with Florical.

#### **PROVEN** AirBoss Reliability

- Rely on the proven heritage of AirBoss on-air presentation.
- Control main and backup sources for programs and spots.

#### EASY To Use

- Specially designed to get you up and running quickly.
- Operate unattended with a 16x1 switcher.

#### **FAST** Billing Reconciliation

- Reduce labor and invoice faster.
- Prevent errors with closed loop reconciliation.

#### **TURNKEY** Solution That's Upgradeable

- Includes on-air automation, traffic support, and media prep.
- Easily add options or upgrade to a full featured AirBoss system.

commercial insertion | program on-air presentation | scalable system solutions

tel: 352.372.8326 fax: 352.375.0859 sales@florical.com

Learn more

www.florical.com



AirBoss" and Florical" are trademarks of Florical Systems, Inc. © 2002 Florical Systems, Inc. All rights reserved

# Rainbow Network Communications' NY command center

BY STEVE LEWIS

ainbow Network Communications (RNC), a subsidiary of Rainbow Media Holdings and Cablevision, provides technical services to networks including AMC, MuchMusic USA, FOX SportsNet, as well as other sports, news and entertainment channels. The development of the company's new television facility in Bethpage, NY, was guided by The old origination operations were housed in confined and overextended spaces in a former telco central office building in Floral Park, NY. The chance to relocate the technical operation to Bethpage, near the Rainbow Media/ Cablevision headquarters, presented an opportunity to create a new blueprint for the technical broadcast operation.

Communications Engineering (CEI)

# The Bethpage building received wholesale upgrades and environmental treatments.

many hours of planning and needs analysis.

of Newington, VA, was selected to assist in the design, engineering and

#### Above: The technical operations center (TOC) monitors all incoming, in-house and outgoing feeds. The station's network operations center (NOC) can be seen through the window in the background.

integration of the 46,000 square feet of technical space and 11,00 square feet of office space. The design team faced significant challenges regarding the base building considerations, as well as in the technical development of the facility. The Bethpage building received wholesale upgrades and environmental treatments to prepare for its central role as RNC's broadcast command center.

CEI performed a comprehensive 24hour acoustic analysis of the existing structure, which was used to develop

# HELP NEEDED



#### Are You the Engineer in Charge of Audio?

# Then you need the New Modulation Sciences **msi 3300** Audio Processor and A/D & D/A converter.

- Ideal for Dolby® AC-3, MPEG, Fiber, Microwave and NTSC
- Any combination of analog or digital input and output
- Combines the best of digital and analog audio with no-hassle robustness of AES-3 digital interfacing and the proven smooth sound of analog processing
- Controls the dynamic range of the wide variety of TV Audio
- Processes audio without introducing objectionable artifacts

#### Specifically designed for the wide range of TV audio:

- Live studio news
- Highly processed spots
- Live sports with crowd noise
- Film sound tracks
- ENG feeds
- Soap Operas and dramas
- Dialog with live audiences and music

### Call Modulation Sciences, your sound authority



12A Worlds Fair Drive Somerset, NJ 08873 Toll Free: (800) 826-2603 Voice: (732) 302-3090 Fax: (732) 302-0206 E-mail: sales@modsci.com www.modsci.com appropriate design fixtures and techniques to greatly dampen sound and quiet the television operation spaces. The acoustic design utilizes a building shell within the outer building structure to isolate and absorb exterior noises from the internal technical operation areas, including the acoustic isolation of new utility systems for power and HVAC.

The next challenge was to develop a technical blueprint that would take advantage of the latest technology and techniques to cover existing needs and anticipated future growth. More than 20 years of origination expansion had gradually progressed via a series of individual channel investments. In the new facility scenario, a shared infrastructure made great sense, but how were the individual channel technical requirements to be best served? Finding the right combination of shared vs. dedicated technical components emerged as the key design consideration. The design team aimed to configure and size the underlying infrastructure to achieve economies of scale, while also tailoring the rooms and spaces to meet the differing needs of each channel. Moving away from a "one room, one channel" orientation became necessary to produce efficiencies, even though the layout had worked successfully for past incremental channel expansion efforts.

Goals for the project included meeting each channel's needs, improving the signal quality with the latest digital technology, establishing greater operational flexibility and providing redundant capability for plant systems and signal paths. from signal ingestion, program editing, promos and interstitial creation, quality control, and live and recorded playback through automated multichannel master control and satellite uplink. The design team catalogued each channel's unique requirements and categorized recorded programming, which includes long-play server-based programs; live television events such as sports programming; and interstitials and promos. These different operational processes led to alternative master control room designs.



The majority of the programming the station takes in is ready to air, but customization and preparation is often needed. Pictured is one of the two main linear online editing rooms, utilizing a GVG Kalypso two-M/E production switcher and an Accom Axial 3000 online editing system.

the key similarities and differences in order to design an overall facility approach. The infrastructure was developed to provide ample capability to each channel in the form of router matrices, audio and video I/O, physical space for operations, pre-production activities, and other parameters.

# A shared infrastructure made great sense, but how were the individual channel technical requirements to be best served?

#### A unifying infrastructure

The new facility provides broadcast capabilities for RNC's entire broadcast "assembly line," which covers the gamut The RNC facility originates 16 individual program channels presently, with three types of programming: automated delivery of previously The complexity of sports channel programming necessitated the flexible shifting of resources between live and recorded playback methods. Complicating the sports programming further are the geography-driven, program-specific split feed requirements and other important viewing rights issues that dictate specific origination instructions on a program-by-program basis.

Another consideration was HD capability. RNC originates HD programming on a nightly basis for FOX SportsNet New York. Among the integrated HD solutions in the facility is a Dolby AC-3 ready audio and HD-ready cable plant, along with patching systems that can distribute 1.5Gb high-definition video and Dolby E audio signals. The wideband routing systems are also

#### MULTI-FORMAT COLOR VIDEO MONITORS

-

5

-

---

i

U.

6

810

Æ

#### SONY

A professional monitor must work with the equipment you already have, and be ready to handle a variety of signals in the future. That's why Sony, the leader in broadcast monitor technology, developed the PVM-L5 Series – multi-format, future-ready professional monitors that set new price-to-performance levels.

The PVM-20L5 and PVM-14L5 (19" and 13" respective viewable area measured diagonally) both feature high-performance HR Trinitron® picture tubes with SMPTE-C phosphors for outstanding resolution and cclor accuracy, and are packed with a complement of operational functions that will satisfy the most demanding production and broadcast professionals.

The PVM-L5 Series monitors save space by utilizing a COMPACT DESIGN with SIDE PANEL CONTROLS for easy instalation where rack space is limited. But more importantly, they save money — by SUPPORTING A WIDE VARIETY OF FORMATS IN BOTH HD AND SD (480/60i, 575/50i, 480/60P, 575/50P in 4:3 and 16:9, and 1035/60i, 1080/60i, 720/60P and 1080/24PsF in 16:9, all in one chassis.



And, because PVM-L5 Series monitors are designed for flexibility, they come EQUIPPED WITH COMPOSITE AND COMPONENT ANALOG INPUTS, with optional plug-in adaptor boards that easily accommodate digital signals as your facility moves into the future.

The Sony PVM-L5 Series. When it comes to color video monitors, think of them as time machines.

PURCHASE BETWEEN OCTOBER 1, 2002 AND JANUARY 31, 2003, AND RECEIVE A REBATE OF UP TO \$150 OR A 16:9 BEZEL AT NO ADDITIONAL CHARGE. VISIT WWW.SONY.COM/MONITOROFFER FOR COMPLETE TERMS AND CONDITIONS.

SONY

©2002 Sony Electronics Inc. All rights reserved. Reproduction in whole or in part without written permission is prohibited. Sony and Trinitron are trademarks of Sony. Images on monitors are simulated. Features and specifications are subject to change without notice. "The Fifth Element" Images ©1997 Gaumont. All rights reserved. Courtesy Columbia Pictures.

D

9

=

capable of supporting 1.5Gb signals facilitywide.

#### **Facility layout**

It was determined that equipment and system solutions would be inteand multichannel operation controlled by a reduced combination of rooms and operating staff. A different master control solution is used for the long-play programming channels.

Pre-production areas are used for the



RNC created flexible "clusters" of multichannel control rooms to allow switching between individualized live programming and control of up to four channels in multichannel mode. The single-tier control room above includes a GVG M2100 master control switcher, GVG Profile XP servers, and Sony monitors and VTRs.

grated within similar room layouts to the greatest extent possible to support the free movement of operations staff throughout the facility. A key facility design concept was the creation of flexible groupings of multichannel control rooms, called clusters. The facility utilizes three clusters of four rooms each to meet the needs of the various sports, news and live programming channels.

ingestion of programming materials and the preparation of content files for air. Each master control room in each of the clusters shares these large areas to prepare its individualized programming for eventual automated server playout. Centrally developed interstitials, promctions and commercials are reviewed fcr technical quality and ingested in the central pre-pro area for use by each of the

#### A key facility design concept was the creation of clusters of multichannel control rooms.

Whether the facility is originating live programming or static playback channels changes unpredictably, so each cluster is designed for quick shifting between four individual live channels, each with its own dedicated room and operator, master control rooms.

The telecommunications hub provides all of the fiber cabling interconnections in and out of the facility. The integrated communications lines include fiber and copper cable, microwave, and connections. The facility manages more than 16 uplinks and downlinks, as well as distribution services to the metro area cable systems. The technical operations center (TOC) manages all the telecommunications and satellite

#### Design team

Rainbow Network Communications Steve Pontillo, senior vice president and general manager John Barbieri, vice president of engineering Mike Malozzi, manager of video

engineering system design John McMahon, director of broadcast engineering

#### Communications Engineering (CEI) John Wesley Nash, executive vice president and COC Jim Conley, vice president of engineering Jeff Steele, senior project engineer Raef Alkhayat, project manager Jeff Harland, vice president of integration services John Tarsia, systems integration manager Don Brassell, senior systems support manager

Ruber Huertas, senior systems support engineer

#### Equipment list

Grass Valley Group routing systems Grass Valley Group M2100 master control switchers Grass Valley Group Profile XP servers Grass Valley Group Kalypso production switchers Louth automation systems RTS Intercom communications systems Tektronix test systems Chyron graphics and CG systems Sony monitors and VTRs Panasonic VTRs

# A NEW BROADCAST LEADER THE AZDEN 1000 SERIES

Recently selected by Ikegami and Panasonic for their new "Slot-in" cameras, the 1000 Series is the result of years of development by Azden in the field of high quality audio for video.

The 1000 receiver is available in the following configuations: 1000URX-AB: pre-assembled with the Anton Bauer "Gold Mount" 1000URX-Si: slot-in receiver for special lkegami and Panasonic cameras 1000URX basic Azden receiver for all cameras.

- 121 user-selectable UHF channels (723-735MHz), with LCD readout.
- True diversity system with 2 complete front-ends and high-gain antennas,
- Proprietary DLC (Diversity Logic Control) circuitry for reduced dropouts.
- State-of-the-art dielectric filters throughout, for improved image rejection and superior diversity isolation
- High (5th) order filters for improved S/N ratio.
- Multi-function LCD shows channel number, frequency, battery info, AF level, and diversity operation.
- Earphone-out with level control.



Bodypack transmitter (1000BT) with reduced current-drain for improved battery life, is availble with Azden EX-503H, Sony ECM-44H or ECM-55H.

> Plug-in XLR transmitter (1000XT) works with dynamic or phantompowered mics.



147 New Hyde Park Road, P.O. Box 10, Franklin Square, NY 11010 (516) 328-7500 • FAX: (516) 328-7506 E-Mail – AZDENUS@AOL.COM • web site: www.azdencorp.com 1000URX-Si

AZDEN

1000URX-AB

1000URX

FCCE

1000URX

signals for the Bethpage operation. The TOC's monitor wall and control solution includes 250 monitors and is equipped with automated, colorcoded, under-monitor display systems. The TOC feeds represent all incoming, in-house and outgoing feeds. The video wall and area were designed to incorporate a wide array of audio/video and control alarms to automate the presentation of problem issues. Operators manage the incoming sources, network feeds and confidence monitors for the facility. The network operations center (NOC) manages the distribution of prepared signals to the affiliate cable systems based upon viewing rights, program schedules and other specific programming details. The NOC also schedules and manages all transmission routing (fiber and satellite) for live backhaul acquisition.

While the majority of the programming arrives in Bethpage ready to air, there is still much customization and preparation to be accomplished on a tight schedule. Promotions, interstitials and longer programs are



Pre-production areas are used for ingest of programming materials and the preparation of content for air. The pre-production area above is used to create individualized channel content, such as sports programming for FOX SportsNet.

digital disk recorder services to the other editing and graphics systems. The facility includes two linear online rooms utilizing a GVG Kalypso two-



Operators in the central pre-pro area review centrally developed interstitials, promotions and commercials for technical quality. These materials are used to supplement the individualized program content created by each channel.

created and customized for various channels. A centralized editing server was designed around a GVG Profile with six I/O channels that provides of closed-captioning capability for live and recorded programming. A screening room is used to create dubs for distribution and five quality control/

M/E production switcher, Zaxcom AES audio mixer, Accom Axial 3000 online editing system, Abekas DVE system and a Chyron iNFiNiT! CG system. Two Avid 9000 nonlinear editors are also used, as well as PC graphics tools like PhotoShop and After Effects. Future HD application tools will be provided for emerging HD content. The facility also provides a full complement

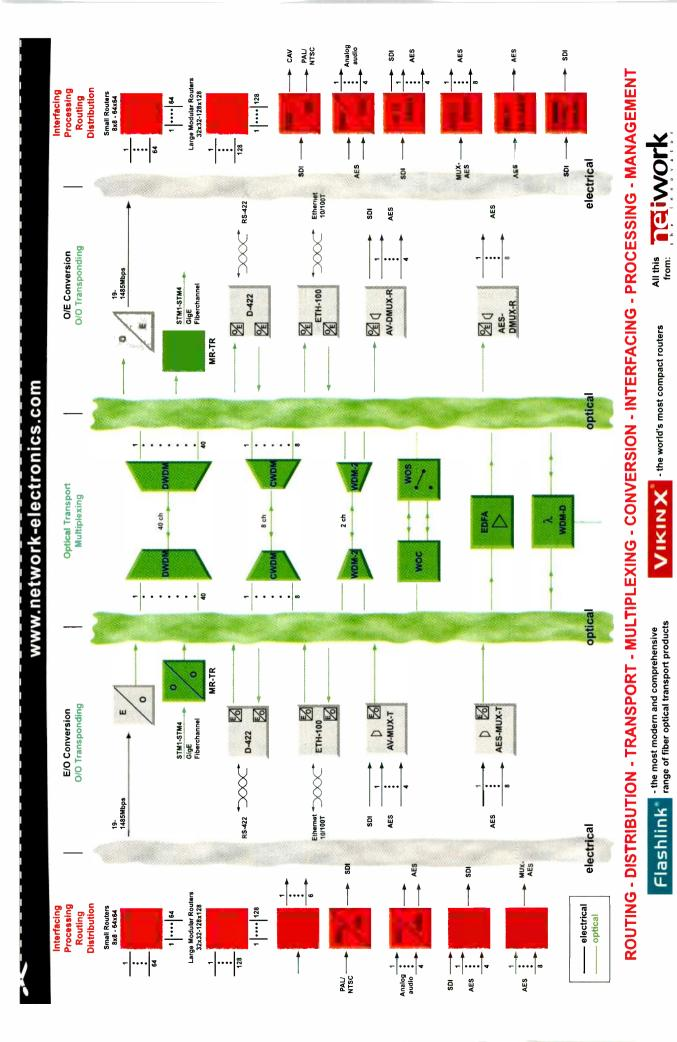
encoding rooms are used to evaluate, review and prepare program content.

The origination hub is sized for over 200 racks and is currently filled at 70 percent capacity. The facility uses six 256x256 GVG routing systems passing SDI signals and two AES audio channels (the equivalent to two stereo pairs) with uncomplicated upgrade to HD signals. Paired with the routing systems are audio/video test stations and HD-capable patching systems. Some analog video and audio routers are also integrated into the operation, as well as a compilation of VTRs and tape formats.

#### **Looking forward**

The facility is continually upgrading its capabilities and services. The flexible design of the facility provides control solutions, system resources and shared infrastructure that can deliver the traditional broadcast television channels, as well as newer interactive entertainment choices.

Steve Lewis is director of sales and marketing at CEI.





### **Basics** of transmission line selection

#### BY DON MARKLEY

veryone seems to spend their time picking out just the right transmitter and antenna for that new system. The transmission line often becomes the weak sister that is given little thought, but its selection and design are decisions that will have to be lived with for many years.

The simplest of systems include such applications as low-power television or translators at mountaintop sites. The power is low, usually 1kw or less, and the length is short. In such cases, just about anything will do that can handle the power. A line such as a 7/8-inch semi-flexible cable with foam dielectric comprises an inexpensive and low maintenance solution. Such a cable is rugged and resistant to damage and requires zero maintenance other than to check the hangers occasionally. While the loss in db per 100 feet might seem a bit high at the upper UHF channels, there will be little difference in the ERP for short cable runs.

In dealing with the smaller cables such as 7/8 inches, up to 1 5/8-inch foam dielectric types, the only real problem is in the hangers. Simply fastening the line to the towers with wraplock is totally unacceptable and may lead to significant cable damage over the years. The use of wraplock forces the cable to be pressed up against the tower, including over flanges and bolt heads. No matter how well the cable may be installed initially, pability. Another consideration is the maximum usable frequency for the larger cable sizes at the higher UHF channels. Then there is the old problem of whether to use semi-flexible cable, rigid transmission line or waveguide. Old habits may tend to sway

#### Selection and design [of transmission line] are decisions that will have to be lived with for many years.

it will move due to wind, thermal expansion, tower movement, etc. That will cause abrasion of the outer jacket and, eventually, the outer conductor. An opening in the outer conductor exposes the dielectric to the elements in a manner beyond the design expectations. The cable should still be resistant to moisture, but should never be forced to maintain its integrity in such a situation.

With larger power levels and greater lengths, the choice of cables becomes more difficult. The primary considerations are usually the efficiency of the cable run and the power handling ca-

# FRAME GRAB A look at the consumer side of DTV Consumers embrace interactive TV

Enhanced TV is expected to take the lead in revenue generation

European interactive TV market forecast					
Consumer revenues (\$M)	2002	2008			
TV messaging/e-mail	10	234			
TV betting/gambling	10	64			
Interactive TV games	36	448			
Enhanced TV	35	712			
Other iTV revenue	1	26			
Total interactive TV	92	1484			
SOURCE: Strategy Analytics	www.stratec	vanalytics			

the user one way or the other on this.

Traditionally, rigid transmission lines or waveguide have been the choice in the United States, while semi-flexible cables have been popular in Europe and Asia. There is no really big difference in power handling capability or system efficiency between semi-flexible cable and standard rigid line. The semi-flexible line has to be installed carefully, as does the rigid line, and can be damaged badly if hoisting grips and load lines are not used properly. Hoisting grips MUST be used, no matter who tells you differently. Also, the right hangers MUST be used - don't even consider wraplock or straps. Otherwise, the user is doomed to replacement of a very expensive piece of line. Finally, leave the hoisting grips on the cable to support it on the tower. Without their support, the line may work its way down until all of the weight is hanging on the top connector.

To touch quickly on the installation of rigid line sections, they are not wind chimes. That is, they should NOT be lifted in bunches and allowed to bang together on the way up. If several sections are to be lifted at one time, they must be tied off and held away from

#### We Hear You Loud And Clear



**MYAT** - your industry expert for rigid transmission line systems - now offers a full line of high-quality filter products... all designed for your specific application so your market hears you loud and clear, day after day, year after year. Whether it's a high-power, multiple-tube, sharp-tuned DTV Mask, or a 1.5 kW "stepping stone" requirement, proper material selection and proven engineering are essential. Our aluminum cavities provide cost-effective, rock-solid temperature stability, and long-term reliability....designs that work the first time and every time. Our filters run cooler, are more efficient, and stay on-channel.

Let MYAT sweat the details of your transmission line and filter system. Choose a partner who takes your critical time lines seriously, and who is truly committed to helping you make your numbers...not just their own. Choose MYAT - reliable hardware and expertise for solutions you can count on for years to come.



mare or get your FREE packet of MYAT So utions, just click on to www.myat.com

#### **Depend On MYAT**



Filters, Combiners, Transmission Line and Waveguide Systems

1-201 767-5380 • www.myat.com

the tower to prevent denting of the outer conductors. Every dent will show up when the line is tested and will serve only to increase the system VSWR.

Semi-flexible line can be repaired in the case of mechanical damage. One of the more common problems is a bullet hole. It seems that frustrated hunters must shoot at something, and those big lights must seem to be mocking them. In any case, localized mechanical damage can be repaired by simply cutting out the bad part and replacing it with either a "splice" from the manufacturer or with a pair of flanges.

Problems in air dielectric semi-flexible lines that cause burning are more

of a problem. Trash that falls down into the line will cause burnouts in the future. Owners often want to cut out the burnt piece to some distance below the burn and replace only that part. Dumb idea. While it might seem to be a cost-saving procedure, you can count on coming back to replace the rest of the cable later. Just do it all the first time – it's cheaper that way.

For long runs of semi-flexible line, one solution to the burnout problem is to insert a pair of flanges into the lines to break it up into three or four

sections. Then it will only be necessary to replace the bad section, rather than the whole line. It makes the line somewhat easier to install as well.

Semi-flexible line looks great when tested in both the time domain and the frequency domain. It is not sensitive to the channel in use, has no bullets to cause reflections, needs few if any elbows and should be essentially transparent to the RF signal. The attenuation numbers are slightly different than comparable rigid line, and it may be a little less tolerant to physical damage. If the power handling capability is reached, some additional margin can be gained by using one of the more exotic gases to pressurize the system. This can be a solution to the power limit when a bigger transmitter is installed but should not be used in a

new installation. Remember, if you lose pressure you won't have to worry about moisture, you will have to worry about the line burning up.

Rigid transmission line offers the advantage of being able to replace a single section in case of mechanical damage. If there is a burnout, it is possible to remove the center conductor from several sections of line to mop out all the ashes and dirt. There is a disadvantage in that line lengths have to be chosen based on frequency. At certain combinations of line length and frequency, the reflections from all of the bullets and flanges combine in phase to present a very poor VSWR. This can



Rigid transmission line (shown above) is often the choice in North America, while semi-flexible line has traditionally been used in Europe and Asia. Photo courtesy Dielectric.

be a problem if the lengths aren't proper for multiple channels diplexed on a common transmission line. Fortunately, the major manufacturers have developed lines with varying section lengths to eliminate that problem.

For high-power operation, the power handling capability of coaxial lines may become a problem, especially if more than one station is combined into a single line. The primary problem here is the temperature of the center conductor and the ability of the line to dissipate the heat from the center conductor to the outer conductor. Again, this can be helped by using some of the more exotic gases for pressurization. That should not be used in the design of a new line, as it is not the preferred avenue to gain more power handling ability. At least one manufacturer has developed a transmission line that will operate at higher temperature than standard copper. Therefore, if one reaches the limit of power handling for a given line, it may be possible to change to a coated line with higher power rating rather than go up to a larger line.

Efficiency of rigid lines varies primarily as a function of line size. The loss involved in a line is a function of the cross-sectional area available for current flow. The skin depth for current is a function of frequency, making the lines seem to have less cross section for current flow as the frequency increases. To counteract that problem,

> it is possible to go to a larger line, offering greater area for current flow and a resulting higher efficiency.

For very long runs of cable, efficiency may become the deciding factor. For example, on a 2000-foot tower, the use of three-inch rigid line at high UHF frequencies may cause the system to lose half or more of the power before reaching the antenna. Remember, you are not burning up 60Hz power, you are burning up RF, which has a much higher rate per kilowatthour. A simple analysis can be performed that can determine

the real cost of a transmission line over a reasonable lifetime.

You won't make many points with the front office suits by saving some money on smaller transmission line if the power bill goes up 50 percent or if a larger transmitter has to be purchased to make up for the smaller coax. Then, of course, there is waveguide. Great power handling, unlimited lifetime, very high efficiency coupled with higher tower loading and increased cost. Let's save that for next month.

Don Markley is president of D.L. Markley and Associates, Peoria, IL.



Send questions and comments to: don\_markley@primediabusiness.com

# WE'RE GOING TO COLOR YOUR OPINION OF VIDEO CAMERAS.



Our new IK-TU51 will really open your eyes to everything a 3 chip CCD color camera can be. This remote head camera delivers 800 TVL of unmatched brilliance and clarity.

The IK-TU51. Versatile. Easy-to-use. Real time, picture perfect color. Made for the most demanding, space sensitive applications, our 3 CCD technology provides the most accurate instantaneous color imaging available.

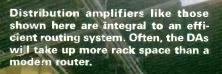
For more information on this and all our video imaging products, call us at 949-461-4986 or visit www.cameras.toshiba.com today.

With us superior color is a black and white issue.

www.cameras.tosh ba.com

In Touch with Tomorrow

Toshiba America Information Systems, Inc. Imaging Systems Division Imaging Video Products 9740 Irv ne Blvd. / Irvine, CA 92618-1697 949-461-4986



.

- No

1

10

2

18

1.

LH LW

6.31

-

Later by the free for the for

Jul 1

#### **BY JOHN LUFF**

uring the last decade, a full range of technical solutions for digital broadcast and production has emerged, and it has materially changed our industry. But, while some digital technology offers cost savings or new features, much of the technology implemented during this revolutionary period simply replaced the analog versions, function by function. Perhaps the only type of technological progress that does not fit this mold is the substantial innovation in routing technology.

#### Then and now

Routing, in the first 50 or so years of the video industry, was confined to connecting analog signals in a variety of interconnect formats. Most important are the NTSC and PAL analog composite single-wire interconnects, though component analog signals have been important in many applications. But component analog was implemented to a lesser degree, and thus received less attention in the design of new and innovative routing systems. Standing out from that crowd are applications for high-quality graphics, high-end compositing and wide-bandwidth display for large venues. Those requirements are very much alive. Suppliers who traditionally have concentrated their efforts outside broadcast technology have a significant share of the market for wideband analog systems in these venues.

Today, the routing landscape includes those applications, as well as digital implementations in the more traditional television (i.e., broadcasting) space that span a wide range of needs. We have also seen a proliferation of both very large and very small systems for a panoply of applications.

The emergence of SMPTE 259M facilitated much of the explosion in routing technology. The ability of 259M to handle multiple standards, as well as to act as a high-speed data transmission path, are key dynamics in the changes in routing technology. Similarly, the development of AES facilitated the design and deployment of audio routing (though initially AES was closely focused on audio production and recording markets). There are other forces that are equally important — forces that shape the range of applications for which routing is used and the way it is implemented. They will shape future routing evolution as well.

#### **Controlling and monitoring**

One aspect of routing that has seen dramatic changes is the control system. Early analog routers used discrete wiring to enable crosspoint selection,

#### By choosing a datacommunications approach, video manufacturers materially changed the way routing systems are implemented.

which limited the control panels to short distances. By the '70s, serial communications over coax and twisted pair took over and allowed the control-panel distances to increase dramatically. RS-422 communication became the favorite of a number of manufacturers partly because of the balanced nature of the RS-422 signal and its ability to transmit over longer distances. SMPTE has provided groundbreaking work in control systems also, with ESBUS technology allowing of chaining

control panels, further simplifying wiring. A number of manufacturers implemented coax schemes with similar results. But, recently, several of the largest routing manufacturers have begun to deliver complex and intricate control schemes that communicate using TCP/IP communications over Ethernet.

By choosing a data-communications approach, video manufacturers materially changed the way routing systems are implemented. Most facilities already have LAN connections in place. Allowing the routing system either to live on the facility LAN or bridge to it provides interesting architectural choices. For instance, companies that have a potential need for wide-area connections can use their company WAN to extend routing control and monitoring, along with machine control, to distant locations without establishing additional circuits for special purposes. As remote-monitoring capability has increased, this approach has become much more desirable.

One result of this movement has been to greatly simplify the interfaces operators use to program routing switchers and read diagnostic information. Until personal computers became an integral part of broadcast systems, routing switchers were programmed from "command line" interfaces, usually using dumb terminals. As a result, the operator could not modify a routing switcher's operating parameters offline and load the changes quickly. Instead, the process was tedious and timeconsuming, and correcting errors was particularly unpleasant. By implementing advanced control schemes, routing manufacturers allow users to make offline decisions. And, with some systems, users can store and load multiple setups as needed.

Systems have evolved to allow users to create the configuration in generalpurpose software (for instance, spreadsheets), and later convert them, and sometimes compile them, into compact files and transmit them to the control system. Several routing products can now be both monitored and



Large installations require careful attention to cabling plans.

controlled using Web browsers. This raises the very powerful graphics capabilities of HTML to the top of the list of features. For instance, diagnostic screens can show the system in schematic form. The screen shows all control nodes and controlled matrices and other devices, complete with status information relevant to the system, as graphic information instead of text error messages that the user must interpret. By showing the interconnection as it is physically wired, the system becomes easier to understand, reducing time to repair.

The substantial scripting capability of HTML also allows manufacturers to design custom controls without designing controls that all users might not want. As long as the manufacturer supports direct control from a Web browser, you may be able to use the design scheme. (Some only allow programming, and others provide a toolkit for designing screens and controls.) By custom-designing PC-based many routers can).

These features can extend to very sophisticated monitoring capability. Envision a centralized (or distributed) broadcasting system with Web-enabled routing and machine control over a company WAN. From the remote station, you could return low-bit-rate, thumbnail-sized video signals to the age the growth in networking, routing manufacturers have shown a level of innovation and attention to customer needs that has materially changed the face of our industry.

#### **Cost vs. capability**

control panels,

you could, for in-

single-button se-

lections to reset

the monitor wall in a control room

for each produc-

tion while retain-

ing the ability to

use common lan-

guage for naming

these for a single

mouse click. If

the routing sys-

tem can provide

status back on ac-

tive crosspoints

to the Web page.

you can even get

tally information

records, perhaps

even including

machine status if

the router also

can provide ma-

chine control (as

satellite

for

have

stance,

In an analog router, it used to suffice for a manufacturer to provide a good control system and transparent video and audio paths. But digital routing systems have made other niche strategies necessary. For instance, some manufacturers concentrate on narrow markets, eschewing very large systems and instead design cost-effective smaller routers that can be used in niche applications, or connected in a web of small systems interconnected by trunks as necessary. This is an effective implementation strategy because the cost of routing increases roughly as the square of the number of I/O ports. Implementing four small 32x32 routers affords the same number of I/O ports as a single monolithic 128x128 matrix, though the latter has four times as many crosspoints.


Obviously, a routing system with the same number of I/O ports but four times the number of crosspoints will cost more. Logically, the cost of building one crosspoint should be vastly higher than building a large array. And, on a sliding scale, this is indeed true. The efficiency of manufacture is driven by packaging costs, power-sup-

# By using the remote router as a probe, you could troubleshoot an unmanned facility quite effectively.

same Web page that is controlling the bypass switcher remotely. By using the remote router as a probe, you could troubleshoot an unmanned facility quite effectively, and even route around failed items from a Web page set up to look like a block diagram of the facility, swapping in redundant receivers, for instance. By using commercial solutions developed for other industries to provide new functionality and leverply cost, and intangibles like documentation and engineering costs. As Figure 1 shows, larger routers do provide a lower cost per crosspoint. Below 32x32, the trend does not repeat from manufacturer to manufacturer.

#### A score of signals

The range of signals that can be routed today is very important. The following list, though not exhaustive,



#### A Clearer Picture in an Ever-Changing World.

Higher quality. More choices. Optimal reliability. Right where it's always been. At ADC. As the industry leader in audio, video, and data connectivity, ADC has the innovative products and demonstrated expertise to help you keep pace and remain flexible in the ever-changing broadcast marketplace.

Your customers demand crystal-clear signal quality. We help you deliver it. We are committed to designing future-proof patching and connectivity solutions with unmatched reliability. And we control every step in the manufacturing process to ensure your signal quality remains clear and true. Isn't it good to have connections you can rely on? Contact: 1.800.227.6143 ext. 425, or visit www.adc.com/broadcast.

CONNECTIVITY / IP CABLE / DSL / OPTICS / SOFTWARE / SYSTEMS INTEGRATION



shows the types of crosspoints and I/O channels that a manufacturer must consider supporting in a range of sizes:

• SMPTE 259M (143/177/270/ 360Mb)

- SMPTE 344M (540Mb)
- SMPTE 292M (1.485Gb HDTV)

• Analog NTSC/PAL (typically 10MHz bandwidth channels)

• Analog audio (typically 20kHz channels)

Stereo analog audio

• AES PCM audio (balanced  $75\Omega$ and unbalanced  $110\Omega$  implementations)

• Timecode

connecting circuits on an ad hoc basis. A router is doing its best work when it is invisible to the user, who should only perceive the user interface. A router that is able to flexibly handle a range of signals will be "visible" less often and thus perceived as more important to an operation. Manufacturers have clearly understood this need and have developed wide-bandwidth routing solutions for video to partially accommodate this need. At the upper bounds of bandwidth is the SMPTE 292 HDTV interconnect (1.485Mb/s, 4:2:2 coded). Initially, HDTV routers were hugely expensive, with the first 32x32 routers

costing

capable

little

with

\$200,000. To-

day a router

HDTV rates

and rates as

low as 143Mb/

s can cost as

\$16,500

(16x16). At

the same time,

the cost of

larger routers

bandwidth

has dropped

significantly as

the manufac-

wide

wards

up-

of

of

as

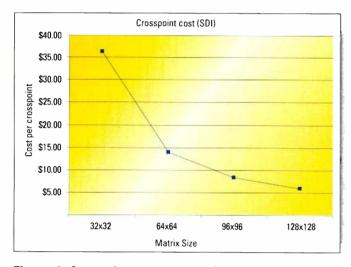


Figure 1. As routing systems get larger, manufacturing economies of scale reduce cost per crosspoint.

· RS-422 bi-directional ports

• SMPTE 305M (DTV MPEG interconnect, 19- and 38Mb)

• DVB ASI (270Mb NRZ MPEG interconnect)

• Single- and multi-mode fiber

This represents a substantial product-line choice, and a manufacturer who supports all of the above has indeed created a flexible and worthy product line. Economics being what they are in our industry, we are increasingly asking for "more and less," — that is, high-value features (like many signal types) at low cost. To the credit of the manufacturing community, it has responded to the challenge.

The core function of routing is to act as an electronic patch panel,

turing volume has increased during the DTV/HDTV transition. One might logically expect that trend to continue, though the higher cost of designing and building high-bandwidth solutions will



Router cooling and wiring must coexist.

a facility to decide if an all-digital plant is right. It is always possible, but it may not be appropriate when the facility must support a broad variety of signal types. Almost all video facilities have some analog requirement, if for nothing else than analog monitoring circuits. Since most source devices have both analog and digital interfaces, it is often convenient to implement a small analog "layer" to avoid growing the size of the digital matrix. If this can be controlled in a seamless control system, it will become an invisible distinction for operators.

It is not at all unusual for a broadcaster to choose to implement a fully digital video plant, but to use mostly, or all, analog audio. This subject is beyond the scope of this article. But we can say that the

#### A router is doing its best work when it is invisible to the user, who should only perceive the user interface.

likely moderate that trend, slowing the drop in cost.

#### Analog vs. digital

Analog is far from dead in this market. It is indeed a difficult decision when doing conceptual planning for choice is often driven solely by economics. No one would dispute that you can build a higher-quality plant with AES signals than analog signals. But you must decide if the additional quality is worth the potential additional expense of upgrading the rest

# Manfrotto 500 success

#### 516 Pro Video Fluid Head

The 516, designed as the upgrade of the 3066 (which sold over 100,000 units) is sure to be a favorite of Professional DV Cam operators. Incorporating new technology and design features, the 516 gives you the smoothest view with great control - guaranteed to meet all budgets.

360° Pan / +90° -60° Tilt Separate Pan and Tilt Locks Loads up to 22 lbs Advanced Fluid Cartridge Drag System Lighter and more compact than the 3066 Leveling bubble

Available in kit form with tripod, fluid head and carry bag. The 516 Professional Video Head - New advanced features for an undisputed favorite.

#### The Complete 500 Series meets every DV support need



Bogen Photo Corp., 565 East Crescent Ave, Ramsey, NJ 07446 Tel: (201)818-9500 Fax: (201)818-9177 www.bogenphoto.com

bogen

of the audio system. Converting marginal audio signals to AES will not improve the sound in a facility, but it will have an impact on finances.

Additionally, one might consider embedded audio for the same reasons, perhaps resulting in more complex answers due to the technical complexity of a production facility where synchronization be-

#### Crosspoint implementations

All manufacturers offer redundant control systems and redundant power supplies. One even offers redundant crosspoints in a strategy where two crosspoint cards are required to keep all signals flowing, but a third is installed and capable of taking over the work of a dead



Echostar's Cheyenne, WY, facility employs a large-scale routing system.

tween audio and video is affected each time audio mux or demux operations are performed. Eliminating the audio levels of a matrix, however, may well swamp any cost disadvantage. It is a calculation worth doing with more than one manufacturer's hardware.

There are defining differences between manufacturers' digital (and analog) routers. You must consider factors such as cost, size, power consumption, redundancy in power and signal electronics, control architecture, control-panel design, ease of programming, maintenance cost and ease, and technical specifications. cousin. This allows you to make repairs without ever taking the router out of service when even a single crosspoint in a large system has failed. This kind of advanced thinking is not affordable in small systems, but is well worth having in a facility that must be online around the clock with no excuses.


Routing switcher designers and manufacturers are slowly moving to TDM technology for crosspoints. Though such a crosspoint system uses potentially fewer cards and less pointto-point wiring, failures could be harder to troubleshoot and repair quickly. One manufacturer designed an audio routing system using asynchronous transfer mode (ATM) data technology. Several manufacturers sell audio switchers that allow you to split and combine the audio channels in an AES pair freely between all pairs and outputs. Another offers a singleframe solution in which half of the crosspoints can be digital and half analog, yet all signals are available in both domains. Others allow you to connect matrices (audio, at least) over high-speed TDM links that can make a very large audio system distributed over a large area in a plant look like one monolithic frame with access to a potentially huge number of I/O channels.

#### What's next?

Though no prediction of the future is possible with assurance that it really will evolve in a particular direction, it seems clear that the convergence of data-communications techniques and discrete audio and video routing systems will continue. As our signals move increasingly towards compressed signals where the essence is simply data, it is hard not to see such a movement being a logical extension of the injection of data techniques in the signal path. Video devices are emerging with Ethernet connections as common ports, and other data connections cannot be far behind. Most devices have both inputs and outputs, so bi-directional data circuits with sufficient bandwidth, isochronous throughput and frame-accurate switching almost certainly will begin to nibble at the edge of the traditional video-routing business. RF

John Luff is senior vice president of business development at AZCAR. To reach him, visit <u>www.azcar.com</u>.





# i-stations

### The future of digital intercom

**Modular Configurable Expandable** How many keys do you need in each position? What features do you require? The new i-stations for Matrix Plus digital intercom systems have the answer. With display and non-display modules, 16-button keypad module, level-control module and more, you have access to a wide variety of "custom" stations that you can configure and expand as desired.

**i-stations** offer up to 32 keys in 1-RU, with backlit displays and individually variable levels for each key. The keypad module provides extensive programming capability and direct DTMF dialing.

For the best in production communications, key in to the i-stations!



www.clearcom.com

Databases should be backed up daily onto a tape-based digital storage archive during periods of non-peak use. The archive may also be used for any other digital content storage. Photo courtesy ofTelemundo.

PetaSite


# Database design for broadcasters

#### BY PATRICK TURNER

n the world of nonlinear editing, PC-based DVEs and CGs, and server-based play-to-air, the VPs of engineering at broadcast stations are now responsible for managing data and metadata.

All engineers should recognize the

terms "essence," "metadata" and "package" and adopt them as part of their vernacular. Most engineers are already familiar with the terms "essence" (a video file, information on a videotape or a graphics image) and "metadata" (which refers to a wealth of information associated with the essence). For instance, metadata can include information about closed captioning, shot markers, rights management, talent and production staffs, and details about associated audio tracks.



# Frame synchronization is only a drop in the bucket of everything we do.



To fill that bucket with excitement, we introduced six new versions of the popular HD and SD HANABI SWITCHER/DVE. Three versions of the standard definition Hanabi switchers will have a choice of 16 SD, 24 SD, and 28 SD inputs with four still stores each and an additional three high definition versions 16 HD, 24 HD AND 28 HD inputs with four still stores each.

And for those of you who only know us for our frame synchronization – we happen to produce the most sophisticated and affordable **VIRTUAL STUDIO** in the market – as well as industry leading color correctors, switchers, graphics cards, signal processors, video mixers, and tape-less recorders, just to mention a few.

To see how else we are making a splash, visit our website at www.for-a.com.

USA/FOR-A Corporation of America: 2400 N.E. Waldo Road, Gainesville, FL 32609, USA CANADA/FOR-A Corporation of Canada: 425 Queen St. W. #210, Toronto, Ontario M5V 2A5, Canada



Tel: +1 352-371-1505 Fax: +1 352-378-5320 Tel: +1 416-977-0343 Fax: +1 416-977-0657 The newest term, "package," is the sum of the essence file and the associated metadata. It refers not only to

the content but to the detailed information about the content. Perhaps most importantly, in a world in which audio-visual and information-technology networks increasingly share the same infrastructure, the "package" concept ensures that metadata is seamlessly integrated into structured databases. This greatly expands the ability of video professionals to find, locate and

the two is called a flat-file database, and is mainly intended for small quantities of information. This were the accepted norm. At that time, the IT user community was highly skeptical that the relational

1900 Serves Enterprise Manager - (Console Roe 12 Genesie - Window - Help	en e	ver Group: TU	Constant of the	STRWCOUS SUPPRIME	
Action View Tucks de -+ FD TER X	* C G & + N		6 (A)	States and see	
	Tables 33 Rana	And the second sec			
Conenia Rost	- Nigra	Owner	Ibee	Create Oste	1
Microsoft SQL Servers	Categories	đe	Uww	8/6/2000 1:34.05 AM	and the second second second second
E SQL Server Group	CustomerCustomerCenco	de	User	6/6/2000 1:34:53 AM	
E TURNERPCISQL_TEST (Windows NT)	Customer Demographics	dea	Uew	6/6/2000 1:34:53 AM	
E 2 Dat abases	Customers	des	Linder	8/6/2000 1:34:05 AM	
🛞 🚺 master	deroperties	de	System	9/22/2002 10:41:47 PM	
🕷 👩 model	Employees	de	User	8/6/2000 1 34-04 AH	
🕷 🚺 medb	EmployeeTerritorios	dba	User	8/6/2000 1 34 54 AM	
E I Northword	Order Details	de	Liser	6/6/2000 1 34-08 AM	
and Deep ans	Orders	de	2.3587	8/6/2000 1:34:05 AM	
THE PASSES	Products	deo	User	15/6/2000 1:34:07 AM	
that Viewes	Region	de	User	6/6/2000 1.34:53 AM	
Stored Procedures	- Papers	die.	User	8/6/2000 1:34:05 AM	
Upers	T Sugers	dea	Litter	8/6/2000 1:34:06 AM	
Actes	T sessitions	deo	Sestem	96/2000 1:29:12 AM	
Cetadas	Syscommerks	dea	System	8/6/2000 1:29:12 AM	
C, User Defined Data Types	Insteads	de	System	8/6/2000 1:29:12 AM	
User Defined Punctions	Systemus	do	System	8/6/2000 1 29:12 AM	
* fil pubs	availes .	deo	System	8/6/2000 1:29:17 AM	
* If bendb	avsiles!	den	System		
Otto Transformation Services		de		B/6/2000 1:29-12 AM	
F Ca Menecement	systematic stations	deo	System	8/6/2000 1:29:12 AM	
# Calleston	systemation	de		8/6/2000 1:29:12 AM	
· Jocaty	Toysedexes.	de	System	6/6/2000 1:29-12 AM	
I Support Services	systemeters	do	System	8/6/2000 1:29:12 AM	
🔹 🔜 Meta Data Services	systembers	de	System	6/6/2000 1 29-12 AM	
	cyschieda	des	System	8/6/2000 1:29:12 /41	
	systemesions	and a	System	8/6/2000 1:29:12 AM	
	I systemestors	deo	System	8/6/2000 1:29:12 44	
	Systematic to	do	System	6/6/2000 1:29:12 AM	
		deo	System	6/6/2000 1:29:12 AM	
	systemeters	do	System	8/6/2000 1:29:12 AM	
	systypes manufacture	doo	System	8/6/2000 1 29:12 4	
	Tantoier	dbo	System	0/6/2000 1:29:12 AM	
	TTT I I I I I I I I I I I I I I I I I I	do	Liser	8/6/2000 1.34:54 At	

Figure 1. The Microsoft SQL Server Enterprise Manager is used to manipulate an SQL database. The interface shows graphical representations of tables, stored procedures and specific data types.

manage content throughout their organizations.

Every step of the production process — acquisition, production, distribution and transmission — depends on the accessibility of metadata to easily and accurately track essence.

The current library management system employed at most stations

#### The relational database has become the world standard.

around the country can serve as the basis for a new type of asset management structure — one that expands beyond videotapes with bar codes to encompass entire packages, including essence and metadata. This new, sophisticated architecture, which VPs of engineering should now recognize and acknowledge, will be built around a relational database.

There are many types of databases, but only two are widely used in broadcast applications. The less common of model is based on using one or several files, usually with comma- or tab-delimited entries. Generally, the flat-file design is not scalable, nor is it extensible enough for complex data types.

#### The relational database

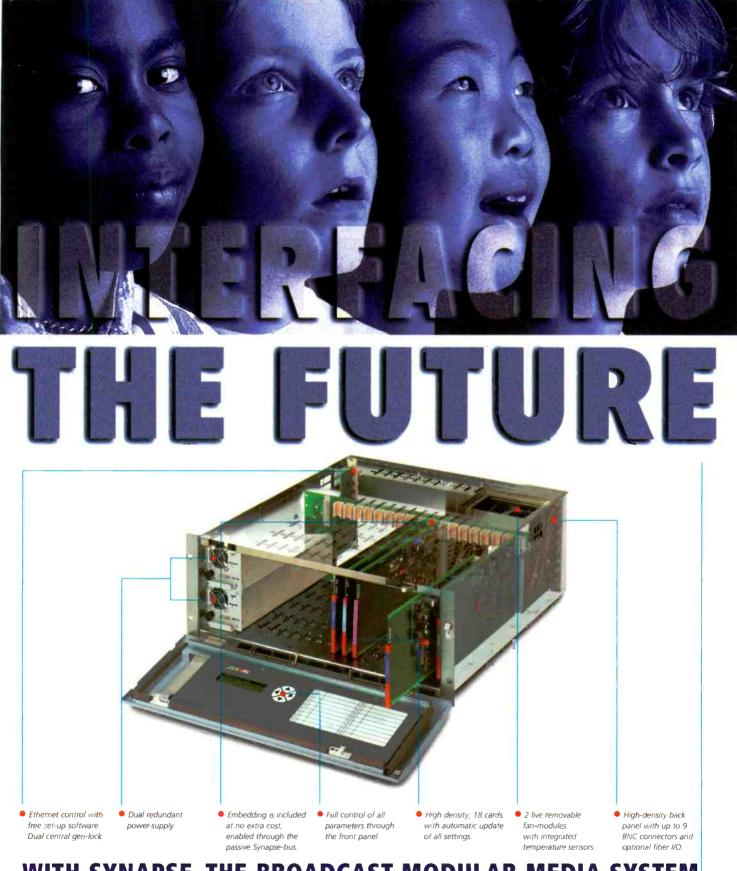
The second and more common type of database found in broadcast environments - and the focus of this article — is the relational database. Most major databases used for tape library management software and asset management systems are relational. Several companies, such as IBM, Microsoft and Oracle, produce relational databases. In spite of this variety, most of these databases have the same basic functionality; they differ only in how they process entries and searches. The high-level term that describes the overall operating environment is "relational-database management system" or RDBMS. An example of such a system, the Microsoft SQL Database Enterprise Manager, is shown in Figure 1.

During the early '80s, big, proprietary databases on mainframe computers

database would ever amount to anything. But the relational database has become the world standard, for several reasons. By design, it has a fast and efficient architecture that allows for specific searches on targeted groups of data. It has a set of common crossvendor rules that affords developers a very quick learning curve. The structured-query language, or SQL, is a simple, natural-language, data-manipulation tool that all major relational databases support. Lastly, and

perhaps most importantly, early efforts by a group of nascent software vendors to develop open and cheap (or free) database software instead of expensive proprietary systems spawned widespread development support for the relational model. In fact, for years, Oracle has allowed free downloads of some of its relational-database products — a tradition that continues to this day.

Modern broadcast facilities incorporate databases for a variety of applications. For example, any modern automation system relies on a database. Databases can also be found in the tape library management software, the traffic system, the graphics library tracking software, the news production system, the rights management engine, and perhaps a facility scheduling application. Now add metadata stored in the networked nonlinear editing system, or within graphics files. The combination of these databases supports a wide variety of programming types such as sports, news, weather, graphics, audio, commercials, promos and all long-form content.



### WITH SYNAPSE, THE BROADCAST MODULAR MEDIA SYSTEM



AXON DIGITAL DESIGN BV THE NETHERLANDS, PHONE: +31 13 511 6666. UNITED KINGDOM, PHONE: +44 118 973 8920. U.S.A., PHONE: +1 888 919 9379 (U.S.A. toll free). http://www.axon.tv E-mail: info@axon.tv

#### **Content management**

A big challenge in modern American broadcasting is content management. The industry is striving to curtail its dependence on the physical movement "metadata-only assets," such as a performance, with pointers to the related video, audio, graphics and contracts. The data model must reflect the relationship between the content

#### Modern broadcast facilities incorporate databases for a variety of applications.

of tape by introducing file-based storage with advanced searching and possibly desktop browsing. So far, between the tape library management system and automation, about 60 percent of the solution is in place. Some type of digital asset management system will inevitably become a part of the infrastructure. The architecture will center on a hybrid management of physical (shelf-based) and logical (file-based) assets. Initially, this system will rely on existing data from other databases that currently perform only specialized tasks.

To institute any type of digital asset mana g e m e n t (DAM) architecture, you must create a "data model." Once a data model has been asset and the metadata-only asset. A database schema will define the relationships between all the assets. For example, a search on President Bush (metadata-only asset) may include pointers to video clips (content assets) of Air Force One.

There are two main approaches to defining a data model for an environment. The first is to find an existing data model provided by a standards body or DAM vendor and modify it to fit your individual needs. The second is to create a data a whiteboard or perhaps papers in a book sitting on someone's desk. The key is to gather all relevant data sources to determine what information is valuable, which of it is repetitive and how much of it is consistent between departments. Chances are that users have a very good idea of what metadata they need. If there are existing databases, you should obtain a copy of the schema. Fortunately, fields that you might miss initially are very simple to add after the fact in a relational database model.

The process of designing a database is commonly referred to as "entity-relationship modeling." It identifies information and describes its layout in the database. A relational database defines entities by using a group of tables, each of which contains a number of fields (columns). Within the table, some of the fields are called keys. A table may have one or several keys. The key(s) that

uniquely

define(s) an en-

try, or row, in a

table is (are)

called the pri-

mary key(s).

The primary key

of a central de-

fining table usu-

ally contains a

unique material

identifier

A CONTRACT OF A CONTRACT	Sec. Sec.	Extended	UMID (64 bytes)			112.00	
Basic UMID (32 bytes)		Signature metadata (32 bytes)					
Universal label	L Inst No.	Material number	Time/date	Spatial coordinates	Coun- try	Org	User
12 bytes	1 3 bytes	16 bytes	8 bytes	12 bytes	4 bytes	4 bytes	4 bytes

Figure 2. The SMPTE 330M UMID consists of an ordered set of components, each providing a key aspect to the identification of material, be it picture, audio or data.

put into production, it's commonly called a database "schema." If a facility has an existing tape library management system, this process of creating a schema has been performed to a limited degree already, probably by the software vendor. But you must consider a wider variety of assets (including tape). To deal with these new content types, you need to provide a database that understands the necessary defining attributes. You also need to institute a framework based on the existence of two top-level asset types. "Content assets" are those with an essence file, such as clips on a video server, and

model from scratch and force a software vendor to support it. Most vendors obviously prefer the former. However, for the purpose of understanding this process, let's explore the latter method.

#### **Creating a data model**

The first step is to consider what content you must store, and gather a complete list of the attributes. A series of discussions with department heads may provide the best insight into the specific information that is needed along the production chain. The necessary fields will come from existing databases, spreadsheets, (UMID), sometimes referred to as a global unique identifier (GUID). Most systems assign psuedo-random UMIDs using computer-based clock random-number generators. SMPTE 330M defines a UMID standard, with support for an extended structure that may be used to ensure a unique identifier when moving material between facilities or companies. Figure 2 shows the SMPTE 330M UMID.

Each field in a table is described according to the data type (such as a character, integer or long integer) that dimensions the data storage. During table creation, each field must

# There are those who say their batteries outperform these...



# But none outperform these ...

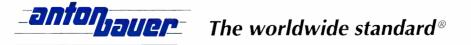


Some people talk cheaper. Some talk lighter. Some actually talk about being almost as good as a rock.

We *deliver* performance. Year after year. No excuses, no exceptions. Just performance. In all climates, in all operating conditions, with more equipment, with more system options.

Performance which comes from expert technology delivering real value. Backed by the best warranty in the business.

Ask about performance. We'll prove ours to you. The way we have proved it to more video professionals around the world.



#### The power behind the best cameras capturing the best images in the world.<sup>5M</sup>

For information contact Anton/Bauer or any Anton/Bauer dealer or distributor worldwide.

Anton/Bauer, Inc. 14 Progress Drive, Shelton, Connecticut 06484 USA • (203) 929-1100 • Fax (203) 925-4988 • www.antonbauer.com Anton/Bauer Europe, B.V. Eurode Business Center, Eurode-Park 1, 6461 KB Kerkrade, The Netherlands • (+31) 45 5639220 • Fax (+31) 45 5639222 Singapore Office - Anton/Bauer 6 New Industrial Road, # 02-02 Hoe Huat Ind. Bld., Singapore 536199 • (65) 2975784 • Fax (65) 2825235 reserve a place for null (empty) entries as well as entries that require a value. This helps organize and sort the database. Tables relate to each other through a series of relationships, which may be mandatory or

optional. Frequently, a datamodeling tool will be used to check the integrity of relationships between tables for correctness during the process.

The simplest type of a database model would have one table with all possible descriptive attributes of any type of asset. But this would not be efficient for broadcasters because the fields necessary for audio, video and graphics may be remarkably different. In this scenario, for each audio asset, none of the graphics attributes would be populated,

which would result in many empty fields in the database. Each of these vacant entries still reserves space, and is included during searches, which together lower the overall performance. In designing a data model, you can use a series of data "normalization" rules to remove redundancy and inconsistent dependency of entities, and create efficient relationships. This reduces disk storage and simplifies data management.

The accepted standard rules of normalization are called "normal forms." A series of normal forms has been defined to create a proper data 2NF and 3NF. Dr. Boyce later proposed an additional normal form, commonly referred to as the Boyce-Codd normal form (BCNF), for further data normalization. A data model in BCNF is generally considin defining their content libraries. The use of a standards-based data model will be of great help when moving content through the many companies involved in production, post and replication/duplication. Figure 3 shows an

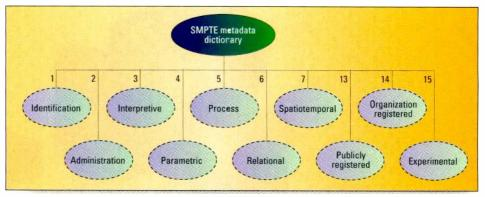


Figure 3. The metadata dictionary structure defined in the SMPTE 335M standard covers the use of metadata for all types of essence (video, audio and data in their various forms). The structure provides flexibility in capturing metadata and exchanging it among applications through a standardized hierarchy.

ered sufficiently normalized for any environment.

#### **Need help?**

You don't have to go back to school for a Masters in Library Sciences to understand all of this. A knowledgeable architecture-design consultant can greatly enhance and expedite the process for broadcasters.

There are also efforts underway by industry groups and manufacturers to assist in defining data models for the broadcast industry. The BBC (SMEF data model), the Dublin Core Metadata Initiative, the Motion Pictures Experts overview of the SMPTE 335M metadata structure.

Proper database design will be an important task in the evolution of the broadcast business. To accommodate the multitude of media formats, a good data model is essential. Furthermore, with the addition of a digital storage archive and asset management system to complement the existing tape library, the broadcast industry will gain unprecedented control over content management. This model is fundamentally critical to the future of their business.

Patrick Turner is a systems architect for Concadia Solutions LLC.

#### To institute any type of digital asset management (DAM) architecture, you must create a "data model."

model for a relational database. These rules instruct the user to perform operations on sets of data to improve the structure. In 1972, Dr. E.F. Codd, author of "Further Normalization of the Data Base Relational Model," defined the first three normal forms, referred to as 1NF, Group (MPEG-7), and SMPTE (335M metadata structure/RP210) are all providing structures upon which to build databases in an effort to foster industrywide uniformity. Since databases are always unique, these working groups have correctly foreseen the difficulties that media aggregators will face



### Helping broadcasters reach new heights.

Broadcasters today need dependable, cost-effective ways to meet new challenges. Spectrasite Broadcast Group delivers industryleading technical skills in tower infrastructure. The best-known names in towers are part of the SpectraSite team.

#### **Stainless Towers**

Stainless engineering draws on decades of worldwide €xperience. Half of the tall towers in the U.S. are Stainless. The result is tower designs that perform as expected without costly delays.

#### **Doty Moore**

More than half the DTV antenna systems on-air today were installed by Doty Moore, a name that means competence and safety in large-scale tower construction and modification projects.

#### **Analysis and Modification**

SpectraSite Broadcast Group has a large staff of highly skilled structural engineers to analyze towers. In some cases, modification of a tower is a better solution. In this highly specialized work, we are the industry leaders.



5601 N. MacArthur Blvd. Suite 100 Irving, Texas • 75038 972.550.9500 www.spectrasite.com

# PSIP and data

## BY RICHARD CHERNOCK AND JERRY WHITAKER Keys to making the

nlike NTSC VBI-based data services, DTV data services are an integral part of the broadcast signal. DTV data shares the same multiplex with the video and audio, and DTV uses the same fundamental MPEG-2 acquisition mechanisms to acquire data, video and audio signals. It also allows data services such as video/audio programming to be announced in a program guide.

The ATSC data broadcast standard, described in ATSC document A/90, specifies the following key elements:

- Data services announcement
- Data delivery models
- Application signaling
- MPEG-2 systems tools
- Protocols

The data broadcast standard can be used for a number of applications, including:

• Delivering declarative data such as HTML code

• Delivering procedural data such as Java code

• Delivering software, images and graphics

• MPEG-4 or H.263 video streams, and MPEG-4 audio streams

- Carouselling MPEG-2 video files
- Carouselling MP3 audio files

Figure 1 shows the ATSC data broadcast system. The standard covers the delivery of data from the last part of the distribution chain (multiplexer/ emission transmitter) to a receiver.

#### The data broadcast system

The ATSC data broadcast standard assumes that receivers vary greatly in the number of services they can present and in their ability to store data or process that data in some meaningful way. Some receivers may decode and present several audio/video broadcasts along with multiple data services. Others may



perform a single function (such as delivering a stock ticker) as inexpensively as possible. The A/90 standard supports the carriage of data objects using the nonflow-controlled scenario and the

# broadcasting: ATSC A/90 standard work

## WHD-TV 27-1

This composite photo gives an example of the on-screen information made possible by the data broadcasting system. Photo courtesyTriveni Digital. data-carousel scenario of the digitalstorage-media command and control (DSM-CC) user-to-network download

V-G

Stereo

protocol. ATSC use of the DSM-CC download protocol supports the transmission of the following elements:

- Asynchronous data modules
- · Asynchronous data streaming

• Non-streaming synchronized data

The protocol can detect transmission errors in the data it carries, since the DSM-CC sections employed include a CRC/checksum field for that purpose.

The data carousel sends (and repeats) data at intervals to obviate a flow-control system, as well as repetitions for error protection. Figure 2 illustrates the headend infrastructure. The non-flowcontrol scenario embodies the unidirectional, one-time transmission of a bounded data image to a data receiver. The data carousel cyclically repeats the contents of the carousel one or more times. If a data decoder wants to access a particular module from the data carousel, it can simply wait for the next time that the data for the requested module is broadcast. Figure 3 illustrates a data-carousel implementation of the

The ATSC data broadcast standard assumes that receivers vary greatly in . . . their ability to . . . process data in some meaningful way.

download protocol.

The A/90 standard defines transmission of datagrams (such as IP) in the payload of MPEG-2 transport stream (TS) packets by encapsulating the datagrams in DSM-CC addressable sections. This mechanism is used to

## **PSIP** and data broadcasting: Keys to making the ATSC A/90 standard work

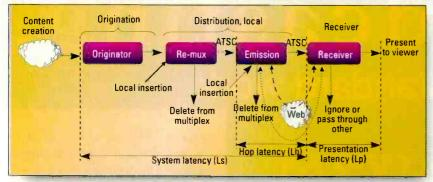


Figure 1. This diagram illustrates the overall structure of the ATSC data broadcast standard.

asynchronously deliver datagrams having the following characteristics:
No MPEG-2 systems timing is associated with the delivery of data.
The smoothing buffer can go empty for indeterminate periods of time.

The A/90 standard supports synchronous and synchronized data streaming using the packetized elementary stream (PES). Synchronous data streaming is defined as the streaming of data with timing requirements in the sense that the data and clock can be regenerated at the receiver into a synchronous data stream. Synchronous data streams have no strong timing association with other data streams and are

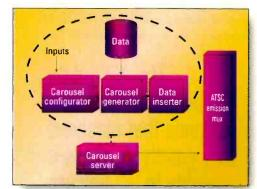


Figure 2. This figure illustrates the headend infrastructure of the data carousel server.

carried in PES packets.

Synchronized data streaming implies a strong timing association between PES streams referenced by different packet identifiers (PIDs). PES packets carry synchronized streaming data. An example is application data associated with time instances in a video stream. The standard defines data piping as a mechanism to deliver arbitrary, userdefined data inside an MPEG-2 TS. Data piping inserts data directly into the payload of MPEG-2 TS packets. body, specifically:

• ISO has standardized the MPEG-2 TS in ISO/IEC 13818-1 and the DSM-CC framework in ISO/IEC 13818-6.

• IETF has standardized the Internet Protocol (IP) in RFC 791.

• ATSC has specified within the data broadcast standard the ATSC data-piping protocol, the data-streaming encapsulation, the DSM-CC addressable-section encapsulation, and the download protocol.

Within Figure 4, the encapsulation of IP is just an example. Other network protocols can also be encapsulated. As shown, the data broadcast standard specifies different encapsulation protocols for different application areas.

# While the instantaneous bandwidth required to carry the video program will vary, the bandwidth of the transport pipe is constant.

The standard does not specify methods for fragmentation or reassembly of data sent in this manner.

A data service, as defined in document A/90, is a collection of one or more data broadcast types. For example, a data service may include streaming synchronized data and asynchronous

multiprotocol encapsulated data.

## Operational details

The basis of the data broadcast standard is formed by the MPEG-2 transport stream as defined in ISO/IEC 13818-1 (MPEG-2 systems) and Amendments 1 and 2 specifying registration procedures for the copyright identifier and the format identifier, respectively. Figure 4 identifies what is standardized and by which As specified in the data broadcast standard, each data service may be composed of one or more applications integrated to the remaining ATSC infrastructure by means of announcement, discovery and binding functions. The announcement and discovery specification is part of the A/65

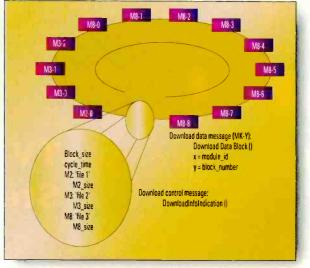


Figure 3. In the data-carousel scenario of the DSM-CC download protocol, information is repeated cyclically so that a data decoder has several opportunities to obtain the data requested.

Powerful User Features Individual listen level adjusts, up to eight character labels (ten on LCD versiont), and supervisor mode for remote station control

> Versatile Connectivity Options CAT5, Coax, and fiber optic cable

Digital Matrix Interco**m S**ystems

**Rugged and Compact** Tough steel frame, less than 3.2" depth on rack-mount versions

Variety of Stations Available Desktop, display and non-display rack-mourts, and custom configured models

### www.drakeus.com

Exclusive US distribution - SYSTEMS WIRELESS + 800.542.3332

It's all about the DA

5

## **PSIP** and data broadcasting: Keys to making the ATSC A/90 standard work

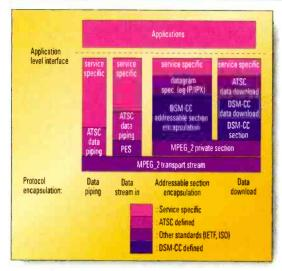


Figure 4. The data broadcast standard specifies different encapsulation protocols for different application areas. The figure also shows the relation of the data broadcast standard to other standards.

standard (Program and System Information Protocol), along with additional elements documented in A/90. Additionally, further discovery definition and application binding are part of the service description framework (SDF) that is described in A/90.

Figure 5 illustrates the packetization, synchronization and protection layers of the ATSC data broadcast protocols.

## **PSIP** and **SDF** for data broadcasting

The PSIP and SDF are integral ele-

Protocol standards document the rules for this orderly subdivision (and reassembly). All information is transmitted in 188-byte TS packets. The receiver sees the packets and, by using the PID in the header of each packet, routes each packet to the appropriate location within the receiver so that the information can be recovered by reversing the subdivision process.

A data service can be announced in either an event-information table (EIT) or a data-event table (DET) in conjunction with a dditional

entries in the virtualchannel table (VCT) of the PSIP standard. These tables use the MPEG section structure. Single data services associated with a video program are announced in the EIT. The DET is used to support direct announcement of data services that are either stand-alone or are associated with a video program, but start and program. Like the EIT, there are four required DETs that are used for separately announced data services. DETs contain the start time and duration of each event, the data-ID number, and a data-broadcast descriptor. This descriptor contains information about the type of service profile, the necessary buffer sizes and synchronization information.

There are three profiles for services that need constant or guaranteed delivery rates:

• G1-up to 384kb/s

• G2-up to 3.84Mb/s

• G3—up to the full 19.4Mb/s transport stream

While the instantaneous bandwidth required to carry the video program

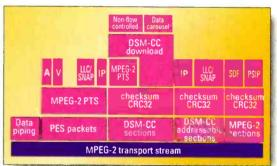


Figure 5. The ATSC data broadcast protocol contains packetization, synchronization and protection layers.

## As with other ATSC standards, harmonization of the data broadcast standard with DVB and cable efforts has been a high priority.

ments of the data broadcasting system. These structures provide two main functions:

• Announcement of the available services

• Detailed instructions for assembling all the components of the data services as they are delivered

Generally, data of any protocol type is divided and subdivided into packets before transmission. PES packets are up to 64kB long, sections are up to 4kB, and transport-stream packets are 188 bytes. stop at different times within that



Figure 6. Video programs do not always take the full bandwidth of the transport pipe. In these cases, opportunistic data packets can be sent rather than transmit null packets.

will vary, the bandwidth of the transport pipe is constant. Rather than transmit null packets, opportunistic data packets may be sent instead. For services that are delivered opportunistically, at up to the full transport data rate, the profile is called A1. Figure 6 illustrates the concept of opportunistic bandwidth for transmitting data

tic bandwidth for transmitting data.

The VCT contains the virtual channel information for each data service. The ATSC PSIP data service is intended to facilitate human interaction through a program guide that contains a linkage to the service-description framework (SDF), which provides the actual road map for reassembly of the

## **360 Systems Announces**



### Say Goodbye to Sneaker-Net.

360 Systems' new Ethernet Audio system delivers audio where you want it, when you want it.

Our advanced DigiCart/E is the key part of the Ethernet Audio network. It provides both local and networked audio storage, an excellent set of production tools, and familiar operating controls. Features include record, play, edit, playlists and even programmable Hot Keys. With DigiCart/E enjoy the freedom of audio that's instantly available anywhere

in your facility.

The new DigiCart/E protects your existing investment in DigiCart II recorders.



It's 100% file-compatible, 100% disk-compatible, and even uses the same serial control commands. With Ethernet Audio it's easy to attach other workstations to the network. Now you can share your important production audio, download files from the web, and move content across the room or across the country.



DigiCart/E Ethernet Audio™ Recorder

Ethernet Audio delivers big improvements in speed and convenience – all at a price that makes sense.

Interested? Visit our web site for more information on Ethernet Audio.



**360 Systems** 5321 Sterling Center Drive Westlake Village, CA 91361 Tel (818) 991-0360 E-mail: info@360systems.com

## PSIP and data broadcasting: Keys to making the ATSC A/90 standard work

fragmented information. The process of following this roadmap is known as discovery and binding. The SDF information is part of the bandwidth of the data service, not part of the broadcaster's overhead bandwidth (PSIP is in the overhead). the PID value used for the SDF of any other data service. The DST provides the information necessary to bind components within the current transport stream, while the NRT provides the information for components in other locations (including the



This photo shows the two-part channel number and other on-screen information made possible by PSIP. Photo courtesyTriveni Digital.

The SDF contains two distinct structures, the data-services table (DST) and the network-resources table (NRT). (Each use MPEG-2 private sections.) The MPEG-2 transport-stream packets conveying the DST and the NRT for each data service are referenced by the same PID, which is different from

Internet). The DST must be sent at least once during the delivery of the data service. Key elements in the DST include the following:

• A descriptor defining compatibility and the requirements of an application

• The name of the application

Method of data encapsulation

• List of author-created associations and application data structure parameters

• Association tags, which allow binding to MPEG-2 program elements carrying data components

Some services will not need the NRT because it contains information to link to data services outside the TS.

#### New services and capabilities

The ATSC data broadcast standard provides a rich set of protocols and functionalities that allow progressive deployment of increasingly sophisticated services. The A/90 standard specifies delivery of data for broadcast and pseudo-interactive services and, at the same time, lays the ground for interactive services. As with other ATSC standards, harmonization of the data broadcast standard with DVB and cable efforts has been a high priority.

All of the elements are now in place to make DTV data broadcasting a reality. A number of possible commercial applications have been proposed, and more will emerge as broadcasters learn by doing. One thing is certain: Data broadcasting will be an integral part of the television station of the future.

Richard Chernock, Ph.D., is a senior member of the technical staff at Triveni Digital. Jerry Whitaker is technical director of the ATSC.



## Introducing AVALONIdm<sup>™</sup>. It brings a higher level of intelligence to data management.

AVALON AVALONidm<sup>™</sup> is the next generation in intelligent data management that delivers a new level of cost-effective access and control of your data.

Going far beyond the capabilities of other storage management software offerings, AVALONidm features a revolutionary policy-based design that allows you to create highly customized data storage management workflow models that meet your unique business needs.

AVALONidm is a suite of software products that work together seamlessly in your facility. Avalon's AAMidm<sup>™</sup> data manager, AAMtape<sup>™</sup> and AAMdisk<sup>™</sup> storage managers can be combined to meet and satisfy a wide range of data requirements. Supporting leading data tape, magnetic disk, video server, automation and asset management systems, AVALONidm is the perfect solution for a new environment or as an updgrade to an existing Avalon system. What's more, it's all backed by Avalon's worldwide customer service and support.

Apply a higher level of intelligence to your data management system today. Experience the genius of AVALONidm.



AVALON • 1099 18th St • Suite 1700 • Denver, CO 80202 • 303-293-9331 AVALON • Europe HQ • 106 avenue Jean Moulin F-78170 • La Celle Saint Cloud • France • +33 (0) 1 30 82 38 75 www.ava.com An EMC Company

## **Applied Technology**

**BY DAN HOLMES** 

NEW PRODUCTS & REVIEWS

roducers and editors are increasingly faced with editing projects that require compositing of multiple layers of video, graphics and text information, which make programs more attractive and more valuable. Because editing has traditionally been a real-time operation while compositing often requires significant rendering time, these workflows have remained separate. Slow rendering time also makes editors reluctant to experiment creatively, and last-minute changes are often costly or impractical.

Media 100 offers a solution to these problems with 844/X, a new editing system designed specifically for fast compositing of unlimited layers.

#### A media supercomputer

To solve the issue of rendering performance when compositing layers, Media 100 developed a media supercomputer



Media 100's 844/X utilizes a proprietary media supercomputer called the GenesisEngine to improve rendering performance on multilayer content.

called the GenesisEngine that provides the bandwidth to precisely manage an avalanche of video, graphic, key and audio data. The system offers real-time image processing that delivers greater than 420MB/s sustained throughput using a signal architecture that is 10 bits throughout. To meet the system's processing and performance specifications, Media 100 designed three ASICs containing a total of 33 million transistors and used seven times in each 844/X.

Compositing unlimited layers introduces potential quality issues including banding errors endemic to eight-bit systems. The editing system was developed to uphold picture quality through millions of recursive operations. Ten-bit, 4:2:2:4, uncompressed video data and keys enter the processing pipeline and are de-interlaced and upsampled so that the processing pipeline operates on progressive 4:4:4:4 RGB and alpha data at 60 fps. This is important to avoid temporal artifacts when processing interlaced video data. After the compositing stage, the data is re-interlaced and stored to disk as 10-bit 4:2:2:4, 30 fps data.

#### **Facility integration**

The editing system provides full SMPTE 259M compliance for integration within a facility. There is an active loopthrough on the input and there are two SDI outputs. Audio support includes four channel pairs of digital audio I/O that can be acquired from, or played out as, embedded data in the serial digital video stream or as 24-bit AES/ EBU. The GenesisEngine also includes V-LAN and Genlock that is strictly compliant with television requirements, so that the system can operate as the master reference for a studio, post-production or television broadcasting facility.

#### **Application software**

Tightly integrated application software enables the processing power of the GenesisEngine; together they enable a new way of processing layer-intensive designs. The software's Intelligent Layering Architecture (ILA) enables efficient processing of any number of composite layers, recursively processing data when the layer count moves beyond eight. The ILA applies intelligence in the automated management of intermediate (rendered) media, optimizing the speed of the recursive layering process. As an example, a 10-second segment consisting of 10 video and 10 key layers will take just 20 seconds to process, and the layers can contain any or all of the system's in-stream effects.

A useful tool in the ILA is Visual Voicing, which lets the user select any four of the composited layers (or subcomps) to be previewed in real time. With this feature, users can easily check layer relationships when working with complex composites that consist of high layer counts.

Today's editors need to quickly turn around high-quality video content that consists of highly complex and compute-intensive imagery. The challenge is to maintain high levels of creativity, while minimizing render downtimes and breaks in the creative flow.

844/X addresses this problem by using technological innovations to enable an integrated workflow that combines editing and fast, multiple-layer compositing with 10-bit image quality throughout – all integrated into an industry-standard PC platform.

Dan Holmes is the director of hardware engineering at Media 100.



# NEWS TECHNOLOGY

An In-depth Look at **News Operations** for Broadcasters

PRESENTED BY

THE NEWSWEEKLY FOR TV RADIO & INTERACTIVE MEDIA



A SPONSORED SUPPLEMENT TO BROADCASTING  $\bar{\alpha}$  CABLE AND BROADCAST ENGINEERING



GOLD SPONSORS















THOMSON GRASS VALLEY The most watched worldwide

#### SILVER SPONSORS





**Q**uantel

(vizrt)

#### LETTER FROM THE PUBLISHERS

Dear Reader

As it has from its beginning a half century ago, TV news will continue to benefit from technological developments. New technology brings competitive advantages and operating efficiencies.

One of the primary editorial missions of both Broadcasting & Cable and Broadcast Engineering magazines has been to provide television executives with the information they need to incorporate these developments into their operations. It is clear that today, choosing the right technology is crucial to the success of a station or network news operation. This News Technology Supplement is a special project focused on educating television station and network owners, management and engineering talent on the opportunities and challenges presented by the latest technological developments.

Operating efficiencies can improve news coverage, enrich program content, gain viewership through more effective news programming, and bring a greater return to the bottom line.

This supplement reflects a News Technology Summit held October 16th and 17th in Atlanta. More than 80 television executives joined 12 leading equipment providers to discuss, explore and find solutions which will improve their news products.

We hope this special effort provides insight that is helpful to the readers of both magazines, as they strive for more compelling coverage coupled with operating efficiencies.

Regards,

Dennis Triola

Dennis Triola Publisher Broadcast Engineering

Lang Olia

Lawrence Oliver VP/ Group Publisher Broadcasting & Cable

#### CONTENTS

Newsroom promise meets newsroom reality <b>3</b>
SGI6
Pathfire10
Thomson Grass Valley11
CNN Newsource14
Leitch15
Sony18

Pinnacle Systems19
Avid
Vizrt
Chyron
Quantel
ParkerVision34

## Newsroom promise meets newsroom reality

Just how far has newsroom technology progressed? Consider this. Five years ago a top network news executive was interested in tapping into the speed of nonlinear editing for news operations. But he found himself confronted with internal cultural resistance. Despite his plea that the time savings in nonlinear editing was worth waiting for the realtime transfer of material from tape to server the editors weren't listening. They just were not interested in waiting before editing.

A lot has changed since then. Material acquired on professional video formats can now be down-

loaded into video servers at faster-than-realtime speeds. The result is that today's news editors have quickly adapted to nonlinear editing systems. Not only that, but the propogation of high-speed connectivity has turned the newsroom into a place where nearly all staff members—journalists, producers, directors and editors—can access at least proxy copies of video

material for review, script writing and even editing. The key to all the changes has been the integration of video servers into the newsroom. And those changes will only continue to grow as the capabilities of servers grow. For example, news organizations are increasinly turning to IP satellite delivery for sending of news material to clients and affiliates. The days of having scheduled satellite feeds and needing to roll tape could become a thing of the past, much like the days of having production assistants sprinting from one end of the newsroom to another with videotapes.

There is, no doubt, plenty of potential in the digital newsroom. But there are also plenty of new challenges. For one thing, equipment from different manufacturers works much more closely than it did in the past—or at least more intimately. The best newsroom, editing or graphic system can be rendered useless if asset management and automation systems can't communicate properly. With numerous personnel pulling and pushing assets from the servers and other devices, the automation system needs to deal with a constant crunch of traffic and be capable of constantly updating files and program rundowns without crippling the system. This is not always an easy task, despite the use of standards like the MOS, AAF or MXF protocols.

Graphics systems have also undergone fundamental shifts in both capabilities and requirements. The ability for broadcasters to tap into massive computing power for reasonable prices has had the

> greatest impact, opening up new levels of graphic capabilities across the board. Proprietary and "black box" graphic systems have given way to open platforms and interoperability. And the use of template-based graphic systems promises to change the landscape again, as nearly everyone within the facility can "create" graphics. More importantly, the

use of templates will allow for a more unified look across an entire station group.

It's that last aspect, a unified look across an entire station group, which holds the most potential. Recent news technologies can do a great job of improving operations but the bottom line is still return on investment. And that means streamlining operations-both in terms of amount of personnel and speed to air. The relaxation of ownership caps by the FCC promises more consolidation, consolidation that will give smaller broadcasters the chance to be part of an organization that offers scale. And scale can provide a chance for the on-air look of a small-market station to have a large-market look. Template graphics, easier sharing of news resources, and the ability to buy equipment in quantities that result in cheaper prices are just a few of the ways a news operation can look bigger than it really is.




Digital technology has fundamentally changed newsroom operations.

## **Connecting Creativity**



- Edit While Capturing
- Easy-to-use Interface
- Frame Accurate Proxy Editing



## Vortex - Fast, Easy, Collaborative Workflow

Vortex™ Networked News brings Pinnacle Systems' open system, high performance, low cost IT approach to the newsroom. Vortex™ is a powerful, integrated, reliable news system, saving time and money in a high-paced news environment.

- Scalable, Cost Effective Infrastructure
- RHS to Shared Storage Environment
- Journalist Editing Stations "The Easiest in the Business"
- News Automation Ready

- Powerful Search and Browse Capabilities
- Robust SNMP System Monitoring
- Reliable 24/7 Support

For more information on Pinnacle Systems' Vortex Networked News Solution, please visit our website at www.pinnaclesys.com/vortex or call us at 877-733-5846.





# sgi





## CBS NEWS

Frank Governale, vice president of news operations for CBS News, compares the learning curve for new technology to turning an aircraft carrier in the ocean on a moment's notice.

"As we implement new technologies, we have to allow for

the old workflow so we can slowly turn the ship," he says. "We have to allow for savings and operational improvement as planned. We can't be everywhere at the same time."

For all its technical innovation, Governale says some things are still done manually in the CBS news operation. CBS is currently reviewing vendor bids to evaluate new technology for systems such

as automation, nonlinear editing, archiving and asset management.

In the meantime, CBS is making its own foray into digital workflow. Operations rely on a mix of bureau and field reports to create each evening's news program. Back in New York producers attach assets to each story in the newsroom system, which might range from names of the camera crew to a script.

"With our hard news center project we are looking to have some of those elements be audio and video assets," comments Governale. "A producer will be able to click on all the assets associated with a story, as well as the audio and video that may be acquired to be edited."

Howell Mette, vice president of CBS operations and engineer-

ing, adds, "We are finding asset management to be the holy grail of digital. You can have all these files flying back and forth, but if you can't find a piece or archive it, it's a moot issue."

Governale indicates that CBS currently uses some servers in its operations, "but not for hard news editing."

Many of the pieces that come in from various bureaus need

graphics integrated into the story, and they are taken into the graphics department where an SGI Onyx visualization system is put to use. Switchers and effects systems with DVEs and the graphics devices are all tied to a 12 I/O video server. The server allows the video to be pushed along to the various video rooms.

"It's technically possible for the control room to start playing out a piece while the graphics system is still working on it," notes Governale.



**Chris Golson** 

SGI Senior Director of Media Industries

## What are some recent developments in news technology from SGI?

We recently announced support for Sony MPEG IMX on our media servers and also support of the MXF (Material eXchange Format) open file format.

Our technology is aimed at getting the news on-air faster with greater capabilities to aggregate information. It's designed to help broadcasters access assets and content coming in from multiple sources simultaneously and use them as they come in. In addition, we're working with a variety of partners to integrate applications such as ingest, editing and archiving.

## What do broadcasters expect from newsroom technology today?

They want total integration into the archive system. A producer wants video, metadata, audio and effects on his desk quickly, efficiently and at a low cost.

#### How has the move to video servers and digital storage impacted the newsroom?

The greatest impact is the change in the way we look at these assets. In the past they were treated as video assets and kept separate with audio and scripts. By treating all the pieces as data, content is manipulated more easily and retrieved much faster.

## What is SGI doing to address its customers' interoperability needs?

We're working with best-of-breed partners and focusing on standards to make sure our systems are totally interoperable. Because we use an open standard file system called XFS, it makes it very easy to integrate with other products.



CBS News uses three Onux

on-air graphics.

3400 visualization systems for

# Less Work, Nore News.

## You can have it all with CAMIO Management Solutions



#### Brilliant graphics. Improved efficiency. More capabilities. Lower costs.

Now managing your news production workflow can be a breeze with CAMIO, Chyror's Asset Management and Interoperability architecture. Lyric, Chyron's award-winning content creation and playout software, is the backbone for cost-efficient "Hub and Spoke" solutions that are Web enabled, MOS compliant, and Open Standards-based. Your local stations will be able to create and automatically schedule everything from template-based graphics to customized tickers, stills, moving clips, and animations, and you'll have control over your graphics workflow like never before.

#### **Remote Access**

- Template updates via Web Browser or MOS
- WYSIWYG graphics Editing and Preview
- Newsroom Rundown Creation, Preview, and Play-out
- Multi-Vendor Automation Ready

#### Centralized Control and Storage

- Shared Graphics Access And Storage
- Scalable, Load-Balanced Server Architecture
- Maintain Branding Across Multiple Facilities
- Reduce Time To Air And Eliminate Error



For more information about CAMIO: camio@chyron.com or 631 845 2013

www.chyron.com



The Grass Valley<sup>™</sup> Digital News Production Solution addresses the entire news production process, from ingest and triage through editing and playout.

It's also inherently flexible. News organizations can tailor its components to fit specific workflows, scale them to meet capital budget requirements, integrate them into a newsroom computing environment, and, because many of their features are software-based, upgrade them easily.

#### **Desktop-Based Ingest/Triage**

For ingest and triage, the NewsBrowse<sup>™</sup> Web-based browser/editor can control the recording of highresolution media via the Profile<sup>®</sup> XP Media Platform and the simultaneous creation of a low-resolution browse copy of the same media.

Working at networked PCs, reporters, producers, and editors can use the NewsBrowse system to monitor incoming feeds, mark clips on the fly, and select media for editing. They can log footage independently, trim clips, and even assemble a cutsonly sequence that can be saved as

an edit decision list (EDL) for finishing or playback.

For facilities where networked browsing isn't feasible or cost effective, the Digital News Production Solution includes the FeedClip<sup>™</sup> integrated feed capture system.

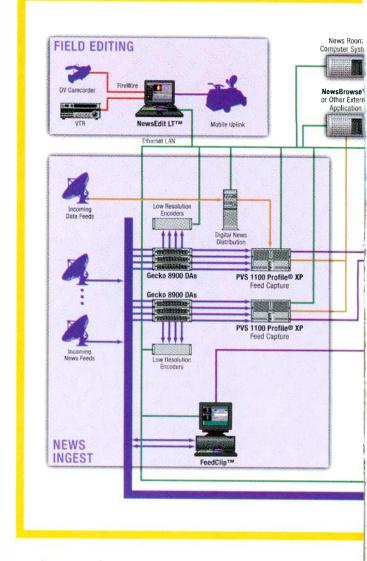
#### Making Assets Available for Anyone, Anytime

In an era of cost-conscious news produc-

tion, Storage Area Network (SAN) technology provides fast, unfettered access to news assets for fast story creation and re-purposing.

The NewsShare<sup>™</sup> real-time video SAN makes all media accessible to anyone, anytime. Using it, journalists

Address the entire news production process, from ingest and triage through editing and playout.



can ingest media, share it simultaneously while it is being recorded, and play finished packages directly to air. It also features comprehensive media search capabilities, making video clips easy to find.

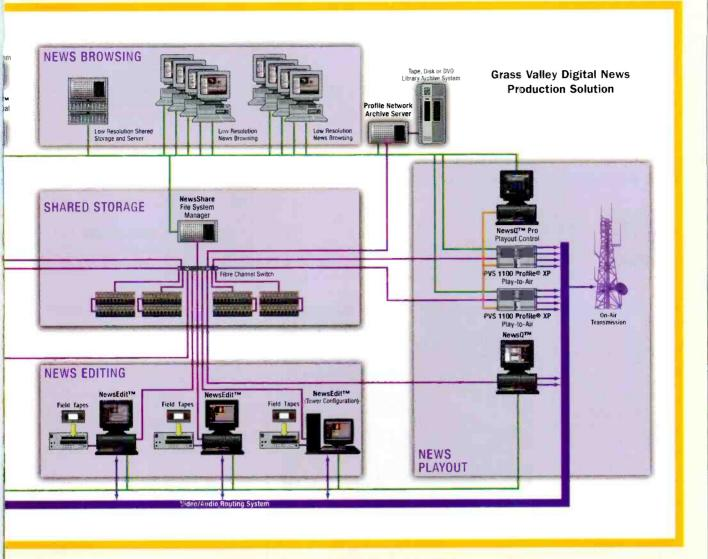
For high reliability, the scalable NewsShare system features designs that include no-single-point-offailure capabilities.

#### **Two Fast, NLE Choices**

For editing, the Digital News Production Solution includes the standard PC-based NewsEdit<sup>™</sup> nonlinear editor, and the laptop PC-based NewsEdit LT system.

The NewsEdit system wraps the full functionality of a tape-based editing environment in an intuitive nonlinear editing interface that changes dynamically with the task at hand.

With no pre-digitization requirement, NewsEdit users can edit immediately from tape to disk. And they can see their edits as they're made, so there's no need to go back and review. This functionality makes NewsEdit twice as fast as other nonlinear editors.



NewsEdit combines speed with a powerful set of options that include integration with your newsroom computer system, 2D DVE, video and audio effects, and titling tools.

For mobile journalists, the new NewsEdit LT system offers the same interface, color-coded keyboard, and many of the same powerful editing features in a turnkey, laptop PC package. It also features a Firewirebased video audio I/O option for quickly converting field materials for ingest, playback, and uplink.

#### **Play to Air Power, Flexibility**

For powerful playback and manual assist, the NewsQ<sup>™</sup> Pro system and the Profile XP Media Platform enable automated creation and adjustment of playlists and direct server control for live news play to air applications.

The NewsQ Pro system generates a representative thumbnail for each story, its duration, and its status on the channel. It also offers integration with an under monitor display to provide second-by-second playback status for each channel. Supporting the industry-standard Media Object Server (MOS) protocol, the ability of the NewsQ system to integrate with a newsroom computer system means every producer change or update is immediately reflected in its playlist.

The NewsQ Pro system incorporates four-channel playout control of a Profile XP Media Platform system, plus four more backup channels so that last-minute changes are virtually mistake-proof. These channels can be manually played out in order via remote control.

Also available is the NewsQ system, which provides manual two-channel playlist management—or a backup to a primary playback system.



www.thomsongrassvalley.com

## News Technology

A Sponsored Supplement to Broadcasting & Cable and Broadcast Engineering



## Newsroom Spotlight



## Kay Miller, News Director Sarasota, FL

Last November, Kay Miller, news director for WWSB Sarasota, Fla., helped move the station's news operations to a new, all-digital plant. Station owners Calkins Media had built a state-of-the-art facility that allowed WWSB to incorporate some cutting edge technology into its operations. The idea was to grow and adapt to new technology as the industry changes.

To help produce 17 hours of news per week, WWSB subscribes to NewsOne, ABC's affiliate news service. When NewsOne first offered its service via Pathfire's Digital Media Gateway, Miller volunteered to be first. "As quickly as NewsOne cut the analog feed, we migrated. We started using the material immediately," she says.

Before installing the Pathfire system, producers were scanning the wires every day. With the Pathfire icon loaded on every desktop, a producer specifies what item he or she wants. Then the editor pulls it off, transfers it onto a local nonlinear editing system and edits the item down to the specifications of the producer (time constraints, etc.).

WWSB also has access to the NewsOne archives. "We make a call to New York or a regional bureau to specify what we're



WWSD uses Pathfire to help produce 17 hours of news per week.

looking for, then wait for it to appear on Pathfire," she says. "We used to have to wait for two feeds per day. This is definitely more on demand."

Gone are concerns about refeeds or misfeeds, which is "music to my ears," adds Miller.

WWSB also purchased the Pathfire's Auto View application, which Miller says allows the station to view the material from different desktops as it's coming in off the server.

Miller explains that WWSB receives two news feeds – one for desktop browsing and another broadcast quality file for air.

As for storage? "We and other stations are trying to learn how to store," says Miller. "We're all used to saving everything and now we can just have it fed on demand. We have the system set up to purge after a set amount of time."



**John Wilson** Pathfire General Manager, Broadcast

## What are some of Pathfire's recent developments in news technology?

We're rolling out a new version of the Digital Media Gateway (DMG) to our existing customers and have added a new MOS interface, which provides a direct link between Sony NewsBase products and the DMG. We're also in the process of getting CNN Newsource up and running with DMG for delivery of syndicated news and other content.

## What do broadcasters expect from newsroom technology today?

They want a system that interfaces efficiently with their existing workflow. Customers want access to metadata and previews of real-time feeds from their desktops.

#### How has the move to video servers and digital storage impacted the newsroom?

It's changing the way individual stations produce news and improving news coverage. For example, producers can focus on a topic rather than a feed and real-time delivery of digital content speeds time to air for hot stories. Digital technologies have also reduced costs at the station because content doesn't have to be processed in a linear, tape-based format.

## What is Pathfire doing to address interoperability needs?

We've formed advisory committees focusing on larger station groups and those committees are working on the different interoperability needs of different stations. We're also looking to interface with station's existing systems. This allows them to focus on the quality of the content, regardless of what system they're using.



A Sponsored Supplement to Broadcasting & Cable and Broadcast Engineering

## THOMSON GRASS VALLEY

The most watched worldwide

#### Solutions for Broadcast, TV/Film Production Professionals

### NEWSROOM SPOTLIGHT KVEA-TV CHANNEL 52 KWHY-TV CHANNEL 22 Los Angeles, California

Two years ago, KVEA-TV Los Angeles was an analog facility that produced five hours of news a week. Then Telemundo decided to remodel its regional stations, beginning with KVEA-TV, and the move to digital began.

A few months later the challenge was upped again when the station jumped to 17 hours of



A variety of Grass Valley gear is used at KVEA-TV and KWHY-TV.

news production per week and Telemundo purchased KWHY-TV Los Angeles. Richard Lahti, director of engineering and production for Telemundo, directed moving KWHY-TV operations to the same location as KVEA-TV.

After incorporating the newly acquired station into the master plant, the team kicked off the remodeling project. With a new master control room, Lahti began systematically moving the station's equipment to digital, starting with a pair of Thomson Grass Valley M2100 master control switchers, one for each station.

KVEA-TV brings in several newsfeeds, including AP, Reuters, and NBC News, and other incoming material, all of which is fed into three Thomson Grass Valley Profile XP MPEG-2 ingest servers. The servers are mirrored with 90 hours of storage and allow news producers to tag clips that interest them and transfer the files instantaneously via fibre channel to six Thomson Grass Valley NewsEdit nonlinear workstations.

The stations also use the Grass Valley NewsQPro playout system controlled by AP's ENPS newsroom computer system. A pair of Profile XP playout servers are tied in with the M2100 master control servers for on-air playback.

"Our news product is completely tapeless to air," says Lahti.

The key to the system is the speed it affords. KVEA editors can take a two-minute video clip, use the NewsEdit system to mark the in and out points, and then give the clip a slug. The editor then downloads the clip directly to a workstation. The editor only has to look at the rundown, slug the piece with a new title, and push it over Fibre Channel to the NewsQ Pro playback system. Each edited piece is then deposited to a Profile XP playout server.

Lahti chose the Thomson Grass Valley production because it conforms to present ITU-T 601 needs and is upgradeable for future HDTV needs. He's not ready to say what the station's plans are for broadcasting in HD—but it will be ready.



**Mike Cronk** 

Thomson Grass Valley General Manager and VP of News Production Business Unit

#### What are some recent developments in news technology from Thomson Grass Valley?

We recently introduced a shared editing environment with the Profile Open SAN Architecture and Grass Valley NewsEdit from Thomson. We've also introduced an entirely web-based, frame-accurate browse system, NewsBrowse and a new software codec technology for file editing on a laptop or studio system. That codec is implemented in NewsEdit LT and NewsEdit SC, a version for a rackmount or tower unit.

## What do broadcasters expect from newsroom technology today?

Broadcasters are looking to streamline their workflow, save costs and have a better on-air look. A handful of companies have addressed the broader workflow, beyond the chain of ingest to playout for material that airs within a given day. Broadcasters want processes integrated for material that comes in that day as well as an integrated approach to their entire archive and library.

## What is driving improvements in graphics technologies?

The key driver is the ability to buy computing power at incredible prices. In the 90s editing and graphics required a large dedicated system or black box with powerful processors. Prices have really made graphics affordable and the algorithms are essentially the same. You just have more computer power to deal with them in a more cost-effective manner.

## NO MORE GRIDLOCK. GET MORE WORK FROM YOUR WORKFLOW.

### **SGI<sup>®</sup> Media SAN Solution**

#### ROI<sup>3</sup> RETURN ON INVESTMENT, IT, AND INTEGRATION

Architecturally designed from the ground up, SGI<sup>®</sup> media servers, file servers, and data management solutions achieve unprecedented throughput and high-speed file sharing for the most demanding media requirements. From ingestion to editing, program preparation to on-air playout, storage area networks to archive. SGI provides real-time delivery of your digital media content, wherever your workflow takes it. SGI's focus is helping broadcasters turn workflow into effective dataflow.

We are committed to open systems, industry standards, and interoperability with the leading broadcast application partners and equipment providers. This commitment translates into solutions and integration expertise that deliver real cost savings and return on investment.

#### S<sup>3</sup> SCALABILITY, SHARING, AND SPEED

To get ahead of the increasingly compressed production schedules and rising data management challenges, SGI offers a winning combination—the SGI Media Server<sup>®</sup> for broadcast system and the SGI Media SAN solution featuring the SGI<sup>®</sup> CXFS<sup>®</sup> clustered filesystem.

By simultaneously ingesting low- and high-resolution content, the system provides journalists and editors with instant access to content and helps streamline the news production process. When file-based video is managed as data, it can be distributed with greater efficiency. SGI provides interfaces to popular browsing, asset management, automation, on-air graphics, and nonlinear editing systems.

The SGI Media SAN solution enables you to share media content files and the metadata about those files between

Let us help you turn your workflow into effective dataflow. Contact [800] 956-4744.

sgi

0000.

the various workstations, servers. and archives in the news production workflow, without copying files. Using the latest in 2Gb Fibre Channel technology, SGI Media SAN provides sustained bandwidth of more than 350MB per second and can store more than a thousand hours of 50Mb-per-second content in a single system rack. It's all you need for concurrent access to media files from operating system clients including IRIX<sup>®</sup>, Windows<sup>®</sup>, and Solaris<sup>™</sup>. SBI Media SAN increases your productivity and reduces costs by eliminating the movement of large files over your metwork and the need for multiple file copies.

SGI broadcast products, solutions, and integration expertise deliver real cost savings for operational efficiencies that translate into the power of a competitive advantage improved time to air.

AND JRE



a registered prodemark of Microsoft Corporation in the United States and other countries. All other trademarks mentioned herein are the property of their respective owners



A Sponsored Supplement to Broadcasting & Cable and Broadcast Engineering



Produce news they can't ignore.

Jack Underwood CNN Newsource

**Executive Producer** 



Jack Womack CNN Newsource Executive Vice President

Serving more than 680 station customers no doubt keeps CNN Newsource busy. And for its customers, using CNN Newsource's material no doubt keeps them busy as well. And in an age where "too busy" is a mantra heard too often, anything to offer time sav-

ings is a great thing. That's part of the reason CNN Newsource recently tapped Pathfire and will utilize their technology by the end of the year to improve efficiency at both CNN Newsource and their clients.

"It's been very interesting," says Jack Underwood, CNN Newsource executive producer. "Whenever you have a changeover like this there's always a certain level of wonderment about what it will be like to switch."

CNN Newsource will use Pathfire's Digital Media Gateway to deliver content via satellitedelivered IP directly onto video servers sitting at CNN Newsource client stations.

What that means for the stations is they no longer need to roll tape in order to record scheduled feeds. Instead the content will exist as different files on the server, with each file containing different video and audio content as well as related metadata information. More importantly, users throughout a facility will be able to access the content from their desktops. Live feeds will continue to be delivered the way they are presently.

Adds Underwood, "If you can get something off your desktop

rather than running down the hall and grabbing an edit tape, that's a big time savings."

Todd Fantz, director of technology for CNN Newsource, says that the technology will use the same bandwidth CNN Newsource uses to transmit video.



CNN Newsource is installing Pathfire's Digital Media Gateway this fall.

"It opportunistically takes transponder space that we are not using to transmit live signals and transmit data," he says. "The data is then stripped off at the station and the content is turned into files."

Underwood says the workflow process within CNN Newsource will begin to change in the next few weeks. He believes it will be a highly successful change and hopes to have all stations up and running by the end of the year. And, because 82% of all news producing stations in the country are CNN Newsource clients, that highly successful change should result in some collective exhaling in feed ingest areas from coast to coast. Jack Womack, CNN News Group executive vice president, says that CNN Newsource has access to all of the CNN material that is gathered in the field as well as content from affiliates.

"The rule is simple," says Womack. "The second we get our

hands on content we want to turn it around to our affiliate stations. We think it's important that they get it fast."

Getting breaking-news material turned around quickly is typically not a problem. The problem comes with the scheduled feeds. Working with tapes can be a cumbersome process, bombarding the station with a lot of material. The use of the Pathfire system means that there will no longer be scheduled feeds. Material will come in, get processed, and then sent out via the Gateway.

"It's much like a video newswire," says Womack. "Pathfire allows for a continuous flow."

Womack says CNN Newsource spent about three years deciding what technology to use. "We always felt like we had so much material and we needed to really investigate the options," he adds. "Pathfire was the best one because it already had the system in place to manage the content. We didn't have to reinvent it because it already works and it's proven."

The system itself is not an inexpensive proposition but Womack doesn't mind, as it will make for better service for CNN Newsource customers.

14









KOKI-TV Tulsa uses Leitch nonlinear editing systems to keep its news timely and fast paced.

One year ago Clear Channel TV station KOKI-TV Tulsa, Okla. was in the middle of getting its news operations up and running. Mike DeClue, vice president of engineering for Clear Channel, is located at KOKI-TV, so there was little doubt that Clear Channel's best engineering personnel would be on site to drive the project.

"It's been a very successful news operation that puts out a first-class product," says DeClue of the station's news programming, which officially took to the air on February 3, 2002. The Fox affiliate currently broadcasts a 5:30p.m. newscast and a 9 p.m. newscast.

"The station is a very strong advocate of news and localism," he adds. It also knows how to build a news operation the right way.

The station has nine news crews that are equipped with Panasonic DVCPRO ENG cameras. News is captured in the field and then brought into the station where it is ingested into a Leitch VR shared storage server system with Leitch NEWSFlash-II and NEWSFlash-II FX newsroom nonlinear production systems.

"We very much wanted to implement something that was conventional in that it came from a broadcast equipment manufacturer," says DeClue. "But we also wanted something less conventional than the traditional 'Go get the video, bring it back, make cuts edits and then slap a tape in the machine and play it back on the air,' approach."

Enter Leitch and its lineup. There are five NEWSFlash edit booths tied together via Fibre Channel to the Leitch servers. DeClue says the system allows the editor to ingest just the content they need, allowing them to put together a story with very high production values in a very short period of time.

"The single most convincing piece of evidence that the installation was done right was the fact that there has been zero, and I repeat, zero, complaints about the news system from the news user," says DeClue. "And honestly, that's a remarkable statement."

After a negative experience in dealing with nonlinear editing in the newsroom at a previous installation (it involved problems in getting the editing system to talk to the automation system) DeClue says he and Clear Channel's head of IT Deion Rigby retreated a bit from the bleeding edge.



#### **John Edwards**

Leitch Technology Corporation Vice President and General Manager for Video Servers

## What are some recent developments in news technology from Leitch?

At IBC, Leitch introduced VRNewsNet, a newsroom solution that consists of scheduled recording, browsing, craft editing, transmission and media management based on VRNet, Leitch's multipurpose server platform. Recent innovations include VRMediaNet, a media management tool; BrowseCutter-II, for browsing and editing video server content at the desktop and new interfaces for interoperability.

## What do broadcasters expect from newsroom technology today?

Technology is expected to provide tools that allow more work to be completed in the field, faster "finishing" in the studio, and immediate transmission when required.

#### How has the move to video servers and digital storage impacted the newsroom?

Server technology is revolutionizing the newsroom. The ability to work with low-resolution media at the desktop reduces costs and improves productivity. Media management automates labor-intensive processes. The challenge in new technology is transitioning a workforce to new skills and processes involved in a digital newsroom.

## What is Leitch doing to address its customers' interoperability needs?

Leitch is a member of the MPEG-2 Interoperability Forum which develops and promotes the Media Exchange Format, also known as MXF. MXF is in the final rounds of ratification with SMPTE and EBU. We've also demonstrated the ability to exchange MXFcompliant files with other manufacturers and we'll implement this standard as it is introduced to the industry.



Pathfire's digital store-and-forward platform improves distribution efficiency, brings immediate benefits to news professionals and enables stations to set their own pace for digital transition

When broadcast stations are connected by a nationwide distribution network and content management platform, benefits are realized by the content distributors, station satellite receive operators, chief engineers and station news professionals.

Pathfire's Digital Media Gateway (DMG) platform is connecting networks, studios and other content providers to broadcasters throughout the country such that news and syndicated content can be received and integrated into the station workflow in an efficient and standardized manner.

Pathfire's DMG has already been adopted by many news organizations and syndicators. Pathfire content customers include ABC, NBC, CNN, and Warner Bros., as well as numerous short form content providers including; DWJ Television, Image Bank Film, National Geographic Film Library, MultiVu (a PR Newswire company), News Broadcast Network (NBN), UMTV (an initiative of United Methodist Communications), and West Glen Communications.

Pathfire's Digital Media Gateway network is growing daily with servers now installed at more than 75% of broadcast stations across the country. By the end of 2002 most stations will have DMG servers installed and will be able to access a variety of content from a growing number of content providers – all through a single platform.

Before stations began using Pathfire's DMG, video content

arrived in a variety of ways. News directors were besieged with faxes, phone calls, express package deliveries and stacks of videotapes. Every broadcast station had to have someone to monitor satellite feeds and point the station's receive

dish to the right satellite at just the right time to receive content or the content was lost. Deadlines were pushed and time and money were wasted on satellite re-feeds or rushed backup tape shipments. Now, with the Pathfire DMG installed at broadcast stations across the country, multiple types of content are

being delivered across the same platform used to access network news feeds and news directors can search and browse through video clips on their desktops, as easily as they read e-mail.

Navigation among the numerous content providers and access to the video they supply is convenient and easy with the Pathfire's DMG desktop application. The Content Provider Panel appears on the left side of the DMG application enabling users to simply select video clips organized and categorized by specific content providers. Many stations are migrating to digital gradually. The basic Pathfire DMG platform brings these stations immediate efficiency by automating content aggregation and eliminating the need to monitor satellite feeds. Content arrives automatically on



"With DMG installed, people at broadcast stations are spending more time editorially and less time in the logistics of collecting the content," said John Wilson, GM, Broadcast for Pathfire. "Now they can focus on the quality of the content and editorial decisions." Pathfire servers and the DMG desktop application allows multiple users to preview, browse and select content at the same time – no more searching for lost tape or scrolling to find clips. For tape-based stations, the DMG application allows drag and drop simplicity to dub to tape. routers or other recording devices and for the more

digitally advanced stations, Pathfire has introduced a variety of peripherals to enhance digital efficiency.

## Expanding Digital Efficiency throughout the Station

Pathfire has been working closely with numerous stations to ensure the Digital Media Gateway (DMG) system fits into a variety of station's workflow schemes. In response to station input, Pathfire has developed several peripherals and interfaces for the DMG to integrate into a variety of station environments.



Pathfire's DMG enables news producers to quickly and easily access and manage digitized news content from a variety of providers. Through the desktop DMG application users can preview video, create playlists and dub to tape, routers and other recording devices.

Additional workflow improvement software and equipment that complement the basic Pathfire Digital Media Gateway have been introduced.

For example, although news directors and pro-

ducers like the easy desktop access to content, many want the ability to constantly monitor the news feeds as they come in. Pathfire introduced the DMG Autoview system, which allows stations to have news stories automatically decoded and played to their in-house video system as they arrive and providing the continual visual prompt of the individual stories with their slug ID.

Many tape-based stations are enthusiastic about the increasing variety of content that will be delivered through the DMG and they'd like to be able to dub more content faster. Pathfire has introduced addi-



"Now, broadcasters can transfer files seamlessly and integrate with their play-to-air and newsroom editing systems without experiencing the delays associated with real-time analog file transfer – with even better quality than before," said Wilson tional dubbing stations that can enable simultaneous dubbing at multiple locations within the station.

Although Pathfire and the content providers have many backup systems in place, high volume stations have been interested in local backup and more storage capability Pathfire sells

additional servers to DMG stations which provide a backup for redundancy in the unlikely event of an equipment failure on the Pathfire provided primary server. Once content arrives at the station, interoperability is key for maximum digital efficiency. With the addition of the DMG News Connect Module, broadcasters can now select a single clip or a media list and add it to the play-to-air server or the newsroom editing system with a digital file transfer directly from their DMG desktop client interface.

The basic DMG Platform brings immediate digital efficiency to broadcast stations and provides significant workflow improvements and advantages for news production. Pathfire optional enhancements enable stations to set their own pace in the digital transition. The technology is also well suited for long form content distribution. Later this year, Pathfire will also begin delivery of syndicated programs to television stations.



www.pathfire.com

#### **NEWS TECHNOLOGY** Summit

## SONY

## Newsroom Spotlight

KTLA

Los Angeles, CA

With an aging base of tape machines, and a market that is about as competitive as it can get when it comes to news, it's little surprise that KTLA Los Angeles would make the jump to a server-based newsroom sooner rather than later.

kt**la**⊑₩B



*Camera control supports four DVW-500 studio cameras.* 

Sooner meant a little over a year ago, with the addition of a Sony NewsBase system with 64 hours of storage. And it's been a successful move—so much so that the station is expanding storage to 120 hours by the end of the year and adding in Sony's ClipEdit system, bringing desktop editing to the station's writers and producers.

"Server technology certainly brings us to the point where we can do some great new things and turn video around quickly as opposed to the old-fashioned way," says Dave Cox, KTLA news operations technical manager. "We also had very old linear edit systems that had a lot of maintenance issues, so the combination of needing new edit systems really drove our decision to proceed with a server-based, nonlinear solution."

The station's news department has 120 employees that produce 4.5 hours of news a day as well as breaking news like the occasional car chase and celebrity murder trial verdict. Sony's Betacam SX is used in the field. with 80% of the material microwaved directly onto the NewsBase system. That bypasses the ingest part of the nonlinear editing process, speeding editing and getting final product on the air faster. Seven Sony edit bays are tied into the system, with nearly all outfitted with DNE-2000 editing systems.

It's when the system ties in with AP's ENPS newsroom production system that the true benefits of nonlinear are realized.

"The newsroom system talks through the MOS protocol to the NewsBase and it really gives the producers in the booth the ultimate flexibility to move stories around," said Cox.



#### **Gene Savoie**

Sony Electronics Broadcast and Professional Products General Manager, News and Network Operations

## What are some recent developments in news technology from Sony?

We now offer a variety of ENG formats designed for the economics and quality that each job requires within ENG. For instance, a customer may look at DVCAM for news and ENG, and our SX product line provides a couple of options within the MPEG world that can easily address the legacy of Betacam SP. And for higher-quality assignments (such as long form magazines or prime time) our IMX line of MPEG recorders and camcorders offer the sophistication for that kind of job.

## What do broadcasters expect from newsroom technology today?

Certainly, flexibility is a requirement. That often means putting the right technology solution within the right economic perspective. For example, a broadcaster might choose the SP format in some markets, DV in other markets, and for stations in top 20 markets, SX. Even within that group, they may move to IMX for news magazine shows. And HD production is beginning to appear on some radar screens as well.



The Digital Betacam control room supports feeds from other stages on the lot.

#### What recent developments in the DV format will help improve newsgathering?

Broadcasters are finding new efficiencies. Around the country, the PD 150 DV camcorder is becoming a standard piece of equipment in DV-based digital newsrooms. The economies are driving downward, while the quality of the equipment is moving upward.

#### **NEWS TECHNOLOGY** Summit



# NEWSROOM SPOTLIGHT

With bureaus around the world and six to seven CNN entities hungry for content the attitude taken by Gordon Castle, CNN technology senior vice president, is a simple one: feed it, edit it.

Working with editing systems and servers from Pinnacle Systems, CNN is tackling the challenge of long GOP compressed video editing. The reason for long GOP?

"For about one-third the data rate of what everyone else is talking about using we can get very acceptable video quality for our needs," says Castle. It requires between 5 and 15 Mbps to send video around the system and get it in front of viewers.

The Vortex networked news solution has an interface to the iNews desktop newsroom system that is used throughout CNN's plant. Pinnacle's Liquid Blue is used for higher-end work, particularly projects that require color correction or effects. Typically that means promos or bumpers. But it also includes long-form projects for Connie Chung, Aaron Brown or Lou Dobbs.

"We ingest using Vortex network server and within a few seconds we can begin using a high-quality editor," he says. "For just cuts the Vortex editor is fine. But for promos or effects the higher-end editor is more useful."

Videotape is still playing a big role in CNN's operations. But the move to a more tapeless facility is well underway. The Pinnacle server system being installed in Atlanta has 48 ingest ports where it records all the incoming feeds.

"Atlanta is like our large clearing house, where about 1,700 hours of material is stored online," says Castle. "It's directly accessible by the editing client. Once editing is done it will be moved to the Leitch playback system as an MXF file." The use of MXF allows for the inclusion of metadata information.



CNN uses Pinnacle's Vortex and Liquid Blue systems.

The key, however, is the ingest server. Using tapes makes creating b-roll and sound bites more difficult. But working digitally allows for the port on the server to make material available to all editing clients.

Castle's advice to those contemplating a digital newsroom is to never underestimate the power and importance of well thought out workflow changes.

"Put good base systems in, integrate them and couple them with workflow changes," he says. "That is the key point."



**Bob Wilson** Pinnacle Systems, Inc. President Broadcast Solutions Division

#### What are some recent developments in news technology from Pinnacle Systems?

There are essentially two places where Pinnacle Systems connects to our customers. The first is the Vortex Networked News System that can support several hundred users on the same architecture for local, regional and national news. Vortex 200 gives journalists control over what a story looks like – not just the content. The second is our Deko CG, which is much more than a CG. Using a template, DEKOCast allows a station to keep its on-air look fresh by incorporating live data streams.

## What do broadcasters expect from newsroom technology today?

They're looking for a networked solution as well as improved efficiencies.

## What is driving improvements in graphics technologies?

We believe graphics are much further along than many of the other functions in news, in terms of embracing multiple formats and compatibility. For example, we've created a bridge between our PC tools and our Mac tools so producers can now export Mac content using QuickTime. There is no longer a barrier between the traditional desktop graphics world (driven by Macs) and a live, mission critical world.

## What is Pinnacle Systems doing to address it's customer interoperability needs?

We embrace the MOS protocol, which is the key to connecting many vendors' products. MXF is important, too, as the realization of the merging of video and data in the same stream. MXF is just as profound as SDI was in the 80s.

## NEWS. Sony has it down

The future of the newsroom is digital, nonlinear and server based. This revolution in workflow enables you to produce more while spending less. And it is appearing nightly at the many stations that have stepped up to Sony's NewsBase™ system. No newsroom system offers better hooks to acquisition and ingest. No system better anticipates the nonlinear and high definition future. And certainly none is more comprehensive than what you see here: Sony's NewsBase system.

#### CONTENT INGEST AND FILING

**MPEG IMX<sup>®</sup> ACQUISITION.** Perfect for long form ENG, EFP and news magazines, the new MSW-900 MPEG IMX camcorder actually costs less than the BVW-D600 it replaces. Yet it delivers breathtaking 4:2:2 picture quality and a rich 50 Mbps, widescreen picture that's more than ready for DTV!

**BETACAM SX® ACQUISITION.** Sony's family of Betacam SX camcorders are ideally suited to news. They offer 4:2:2 digital quality at a cost-effective 18 Mbps in MPEG compression.

**DVCAM®** ACQUISITION. For investigative reporting, Sony handheld DVCAM camcorders deliver broadcast-quality images from camcorders small enough to fit in the palm of your hand. **BETACAM SP® ACQUISITION.** If you're currently shooting on Betacam SP camcorders, you'll be happy to know that both Betacam SX and MPEG IMX studio VTRs will play your analog footage. So you can migrate to digital at your own pace.

AUTOMATED INGEST. For maximum workflow efficiency, the NewsBase system uses the same Media Object Server (MOS) protocol as today's newsroom computer and production automation systems. For super-efficient recording of network feeds, every Sony NewsBase newsroom system can work directly with the Pathfire<sup>™</sup> Digital Media Gateway<sup>™</sup> platform. Sony's NewsBlast software enables remote crews to file stories without human intervention at the station.

#### CONTENT PROCESSING

INTEROPERATES WITH NEWSROOM COMPUTER SYSTEMS (NRCS). If you have an NRCS or you're considering one, you'll be glad to know that Sony's NewsBase system works beautifully with third party systems. You get all the control of your NRCS together with all the production efficiency of Sony's NewsBase system.

MAV-2000 NEWSROOM SERVER. Sony's NewsBase system streamlines news production, helping you get on air first, with the best-looking packages. The Sony MAV-2000 newsroom server enables multiple, simultaneous and instantaneous access to the day's news footage

SIMULTANEOUS ACCESS AND WORKFLOW IMPROVEMENT. Thanks to the MAV-2000 server, one person can cut a story for the 5 o'clock news while another cuts the story for the 11 o'clock while a third cuts the tease. There's no contention for tapes, no need to make copies. **CLIPEDIT** JOURNALIST SOFTWARE. Sony software enables journalists to sit at their own PCs, viewing and even cutting the story's footage on the same screen they use for wire service feeds and scriptwriting!

**DNE-2000 NONLINEAR EDITING SYSTEM.** After the rough cut, finish your package with the very fast, very powerful DNE-2000. You can edit from local tapes, central servers — or any combination of both. Material and EDL are easily transferred between the DNE-2000 and ClipEdit Systems.

**SHARED RESOURCES.** The NewsBase system enables you to share assets and storage capacity among several locations — a decided cost savings for networks and station groups.

#### CONTENT DELIVERY

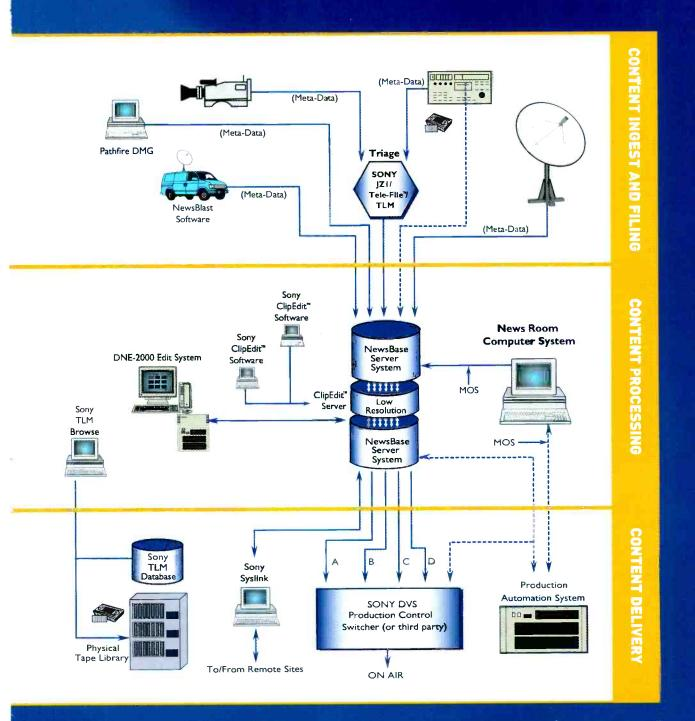
**NEWSBASE SYSTEM AND PLAY-TO-AIR WORKFLOW.** Thanks to the MOS interface, stories completed on the NewsBase system can appear immediately on your director's rundown. There's no need to rush with tapes from the edit bay to the on-air system.

**OFFLOADING THE NEWSBASE SERVER FOR NEARLINE ACCESS.** You can offload the MAV-2000 newsroom server onto a Sony digital content management system, which stores your content on data tapes. Or choose Sony's affordable Tape Library Management. It lets producers browse your videotape library from the comfort of their own PCs! **SONY'S PROFESSIONAL SERVICES ORGANIZATION.** For everything from initial consulting to the industry's leading system integration to award-winning after-sale service, you can depend on the experts at Sony's Professional Services Organization.

### For more information on Sony's Newsroom Solutions,

to a system.

SONY



call 1 800 472-7669 ext. Newsroom or visit www.sony.com/professional

(2002 Sony Electronics Inc. All rights reserved. Reproduction in whole or in part without written permission is prohibited. Features and specifications are subject to change without notice. Sony, Betacam SP, Betacam SX, ClipEde DVCAM, MPEG IMX, Tele-File and NewsBase are trademarks of Sony. Pathfire and Digital Media Galeway are trademarks of Pathline Inc.







For years, Natalie Pitcher, producer of the 6 p.m. newscast at CBS affiliate KLAS-TV Las Vegas, had been using a newsroom computer system that didn't offer the functions she wanted most. "It was becoming difficult to do the kind of news text



Avid's iNews has sped up the news production process at KLAS.

editing we wanted to do unless we went to Avid iNEWS," says Pitcher. "The old editor was not going to take us as far as we could go."

As part of its overall growth plan, KLAS recently made the transition to Avid iNEWS, and what a difference that has made, explains Pitcher. "Switching to Avid iNEWS was a dramatic change. As far as I can tell, everyone is happy with it."

But they can be happier. KLAS will be adding Avid's desktop

editing component of the iNEWS system. At that point, the changeover will be complete.

News is about change, says Pitcher, and Avid iNEWS reflects that. In the past, a producer would dread having to make even the slightest change. Now, with Avid iNEWS, it is easy and intuitive. "The system is very flexible, and that is important," says Pitcher, who found out just how essential flexibility is not long ago when a major story broke in Las Vegas. There was a huge fire. Every few minutes, Pitcher was being fed new and updated information. "I was able to update the information into the prompters for the anchors. I wrote it, typed it in, and it was in."

From the archive to the rundown filler to the system manager, everything is now much easier to use and faster, says Pitcher. "It is incredibly fast. That is what I love about it," she says. Her other favorite feature is the archive system. "It's really easy to find stories in Avid iNEWS when you know the date because everything is still in a rundown format."

For Pitcher, Avid iNEWS' ability to auto-save has been its saving grace. "Instead of having to remember to file, you get out of a script, and it automatically saves it for you."

In the past, says Pitcher, it would often turn out that it hadn't been filed, that it wasn't quite done, and it had been erased before someone had a chance to file it. "I don't have to worry anymore."



**Jim Frantzreb** Avid Broadcasting Sr. Product Marketing Manager

## What are some recent developments in news technology from Avid?

We have several new developments, including large-scale, full-resolution nonlinear news production system and browser-based media asset management systems. Others include highspeed media transfer over standard networks, low-cost nonlinear news production systems, laptop-based news editing, news editing and newsroom computer system integration, and automated video linkage and script conversion to web content.

## What do broadcasters expect from newsroom technology today?

The market has shifted from an early adopter phase to a more pragmatic phase. Broadcasters are less interested in experimenting with new technology, and more interested in systems that work, and which have the potential to improve the top and/or bottom line.

#### How has the move to video servers and digital storage impacted the newsroom?

Servers and (shared) storage help improve workflow and productivity. The opportunities include the ability to complete more new programming, create better looking programming, work more efficiently, and serve multiple media outlets simultaneously.

#### What is Avid doing to address its customers' interoperability needs?

Several things, such as standardizing on AAF and MXF, development of 16 APIs and plug-in programs, and bringing interoperability within Avid products to a new level.

#### How popular is laptop editing?

It's still a new concept, but it 's catching on rapidly, especially as the journalisteditor becomes more common.

#### Offices around the world. All trademarks mentioned are property of their respective owners.

212 560 0708

More than just a pretty picture

Let's face it, there's more to your graphics than just a pretty picture. It's about creation, content management, display and graphics automation.

#### vizrt delivers graphics solutions

# 

#### broadcast graphics

- > Graphics created by newsroom personnel
- > Simplify branding of multiple broadcast entities
  - > Unmatched animation capabilities in the display of dynamic content
  - > Fast and simple access to pictures, clips, maps and animated objects



#### ticker

- > Complete user interface and display solution
- > Add or edit content without disrupting on-air display
- > Use 3D transitions, sponsor animations and data feeds



#### virtual studio and immersive graphics

- > Use one studio for multiple shows
- > Offer production value not attainable in traditional sets
- > Enhance your traditional set by adding 3D virtual objects

#### ... reduce cost, increase productivity and operating efficiencies







#### real-time display

555 8th Avenue 10th Floor New York NY 10018

- > Merge content with graphics in real-time
- > Completely dynamic graphical content
- > Utilize off-the-shelf computer platforms and hardware
- > Create graphical content for SD, HD, MPEG4, etc...

#### template-based content entry

- > Use simple templates to create all types of graphics
- > Templates integrate into iNEWS, ENPS, and other newsroom systems
- > Create simple or complex graphics by filling In templates

#### central content management

- > All content data centrally located
- > Simultaneous access to all data and graphically created content
- > Built on industry standard database architecture

usa\_info@vizrt.com www.vizrt.com

time to change



## **OUTPERFORM THE COMPETITION**

#### News is a complex and dynamic

*environment.* It is a business driven above all else by urgency. There's no time to wait on duplicating tapes, file transfers or digitizing unnecessary footage. The news production process has been honed over the years based primarily on videotape operations. Current technologies provide the potential of increased productivity



through dramatic changes to workflow patterns. And a new paradigm, **VRNet**<sup>se</sup>, is redefining the word performance—and signaling the end of tape in the newsroom.

## VRNet brings news operations a video engine unprecedented in its power and versatility. VRNet will

shoulder video operations, while existing newsroom computer systems continue to

service textand-control tasks including rundowns, newswire, scripting,



assignments, prompters and close captioning. Integrate VRNet and available newsroom computer systems for the

a that hat he

complete digital newsroom solution.

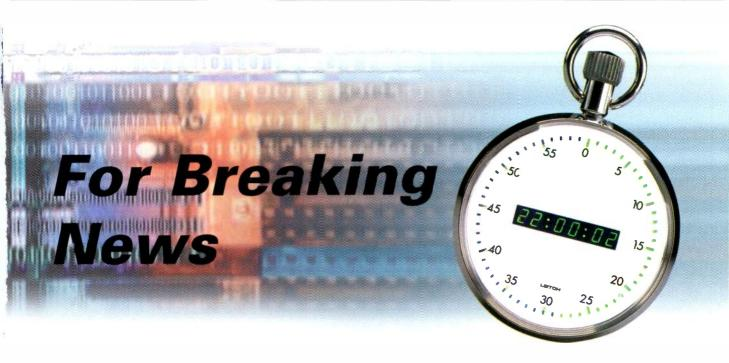
Fastest

#### VRNet's enabling technology, Fibre



**Channel, has permanently raised the bar for performance.** The core network of Leitch's award-winning shared storage architecture, Fibre Channel provides the bandwidth required to move media up to 2 gigabits per second—faster than real time! It allows simultaneous multiuser editing while media is being ingested and played out. And it provides access by all authorized users just seconds after ingest has commenced. This speed and performance sets Leitch apart from the crowd. And it provides you with greater collaboration, fastest time to air and high ratings.

Leitch has used Fibre Channel and true shared storage since the inception of video servers, and we now have more than eight years of development experience in



designing systems and meeting customer expectations.

**Powerful and easy-to-use newsroom systems can be built** with a combination of Fibre Channel and additional network topologies. Leitch Gateways provide LAN and WAN connectivity, allowing media to be shared between multiple facilities and across platforms. Stories edited in the field can be



sent back to the station to take advantage of the Leitch difference. Integrate the complete system with VRMediaNet<sup>™</sup>

media management for effective utilization of your assets and optimized workflow.

**Integrated applications** such as media management, browsing, editing and archiving take full advantage of the performance of the network—but your choice is not limited. Leitch has been a member of the MPEG-2 Forum from the very start, and interoperability is one of the strengths of our platform. Simply mix and match third-party



applications with the Leitch platform to suit vour business.

**VRNewsNet**<sup>™</sup> is the complete Leitch digital newsroom solution, containing applications to address the entire news production process. From scheduled recording and browse, to editing and rundown, VRNewsNet provides broadcasters tremendous flexibility for maximum collaboration in the production of news.

#### Leitch infrastructure lays the

**foundation** for increased productivity and profitability—and puts you well on the way to outperforming your competition.



Canada +1 (800) 387 0233 USA East +1 (800) 231 9673 USA West +1 (888) 843 7004 Europe +44 (0) 1344 446000 France +33 01 42 87 09 09 Brazil +55 (11) 3151 5093 Latin America +1 (305) 512 0045 Hong Kong +852 2776 0628 Japan +81 (3) 5423 3631



A Sponsored Supplement to Broadcasting & Cable and Broadcast Engineering

# (vızrt)

## Newsroom Spotlight



When CNN International's Bob Hesskamp, senior vice president of technical operations for the CNN Newsgroup was taking a look at how to get high-end looking graphics without requiring the high-end budget (and high-end staff) it found one solution: VizRT. VizRT's graphics lineup is based on the Viz engine, a product that allows for the rendering of 2D and 3D graphics on Windows, Linux and Irix-based operating systems. In CNN



CNN International uses VizRT for graphics creation.

International's case it runs on the SGI Onyx workstation.

Hesskamp, while working at CNN Plus in Madrid and as an advisor for CNN Turkey in Istanbul, was found another challenge: because a large part of the audience speaks English as a second language (if at all) graphics are an important part of the international story.

"Graphics are a great way to help tell a story, increase the quality, and speed up getting information to air," says Hesskamp.

But getting graphics completed at the operations was not an easy task. Producers had to fill out graphics request forms, a time-consuming process.

"If the producers could put that information into a template in a VizRT information system those graphics could be played out to air in a third of the time," says Hesskamp. "The VizRT system helps us achieve all those goals."

VizRT caught on at CNN International, and with each successive installation the requirements grew. Regional feeds and simultaneous newscasts throughout Europe and Asia upped the ante.

"We wanted high-end looking graphics with animations and we wanted to do it without creating a giant graphics department," he says. "Any producer could do them at their desktop and then have them rendered in the control room from the playlist."

The VizRT system was also integrated into the iNews newsroom system via MOS and ActiveX.

"When a graphic is made it's associated with a script so a playlist is generated automatically," says Hesskamp.

That's helpful as CNN International is always changing run orders and updating breaking news.

"If the order changes we simply change the rundown and the graphic playlist reflects those changes," he adds. "That same change in the rundown is also reflected in the video playback information, the teleprompter and the font integration. All these systems work together off our news rundown."



Isaac Hersiy VizRT Americas President

## What are some recent developments in news technology from VizRT?

The VizlContent Pilot management system with Active X component provides for direct integration to MOS-capable electronic newsroom systems. Journalists can now quickly create graphical assets as they prepare their content. In the control room, the graphics play list is built by the electronic newsroom system and any changes to the story lineup are immediately reflected in the play list.

## What do broadcasters expect from newsroom technology today?

They not only want cost efficiency but also workflow efficiency. They want graphics that will hold the audience's attention. Most importantly, they're looking to repurpose news. For example, our system will let you create a graphic of the top gainers on the NYSE. It will also let you easily give the same graphics content for the 6 and 11 show totally different looks.

## What is driving improvements in graphics technologies?

We're finding that many graphical applications work with Windows 2000. Those applications give increased performance at ever-lower prices and many are portable from platform to platform, allowing easy upgrades.

## What is VizRT doing to address its customers' interoperability needs?

Our product can be used with many newsroom products available today. The Active X component complies with the MOS protocol, helping us work with other manufacturers. We believe open protocols give our customers more choices because systems from different manufacturers can be easily integrated.

## Automating the News Control Room

Stations in small to large markets are finding that automating the control room delivers significant gains in terms of efficiency and refinement of the overall process of bringing a newscast to air.

ParkerVision, the leader in production automation technologies for news control rooms, has assembled a list of considerations for station management to contemplate prior to undertaking the steps required to implement a control room automation solution such as PVTV NEWS<sup>™</sup>.


### Topic 1 - Is My Station a Good Candidate for Automating the Control Room?

The fact is, technically, any station's control room could benefit from automation. Aside from the obvious benefit of consolidating production tasks to a single operator console, an automated production environment eliminates multiple conduits for error and provides for a very deep level of operational efficiency when combined with newsroom computer systems. In spite of these enormous and far-reaching advantages, stations that have trouble with organizational change will have a harder time implementing this beneficial, though temporarily disruptive technology. A caveat for these stations: Ultimately, once any station in a given market undertakes control room automation, it will be very difficult for competitors to match its onair capabilities and financial results.

### **Topic 2 - What is the Relationship Between Control Room Automation and Newsroom Computer Systems?**

Control room automation is the next logical extension of newsroom computer device control. Most newsroom computers deliver tangible efficiencies controlling servers, cg's, and other devices that could be linked to a story slug in the producer rundown. PVTV NEWS takes the state of the art to the next level by controlling events that cut across stories at a much finer level of granularity – specifically audio, video and digital effects switching.

### ParkerVision, Inc. 800-532-8034 www.PVTV.com



### Topic 3 - With Respect to Legacy Equipment, will I Need to Replace Multiple Devices as Part of the Move to an Automated Control Room?

Not all legacy devices will lend themselves to the level of automation necessary to implement control room automation. The devices requiring replacement will be defined by the results of ParkerVision's "needs analysis", which is a consultative service that is part of the initial evaluation process. For example, PVTV NEWS can automate playback of most videotape machines. An additional person will be required, however, to load the tapes. By moving to a server, through which playback is completely automated, the additional equipment cost is more than offset by the operational savings. Be advised that a PVTV NEWS system replaces your existing video and audio boards, as well as your existing DVE and Chroma keyer, and teleprompting system. PVTV NEWS is an integrated solution to the challenges of directing a newscast to air, no matter the length.

### Topic 4 - What is the ROI Impact of Automating the Control Room?

Traditionally, the purchase of broadcast production control room equipment was intended to improve the on-air look, or to simply replace ageing devices. Return on investment did not factor heavily into the equation. Today, ROI is perhaps the most critical basis for equipment purchases, and we believe that no other purchase brings a level of return comparable to PVTV NEWS. Add to this the ability to improve the on-air look and consistency, and it becomes apparent that control room automation is an investment that simply cannot be overlooked. Protection of investment (POI) is another important factor. ParkerVision has taken a leadership position in developing PVTV NEWS for today's requirements, and looks to the future needs of the control room as well.



### Careful. Other stations might get jealous.

As more and more stations realize how a true, ingest-to-playout nonlinear workflow can increase productivity, enhance creativity, and control costs, Avid is emerging as the broadcaster's choice for affordable, best-in-class systems and solutions designed specifically to help you stay ahead of the technology curve — and the competition.

The flexibility and scalability of a broadcast solution based on Avid Unity™ for News and LANshare for News shared media networks enable large and small stations alike to streamline operations while intelligently building for the future. Avid's commitment to providing the industry's most open, standards-based media environment — with complete support for the industry's leading news production systems — makes it possible for stations to plan and design an all-digital newsroom with confidence, knowing that their Avid solution will keep them competitive in a fast-changing, fastmoving business.

From direct ingest to mirrored playout, only Avid® broadcast solutions can ensure:

- > System security and reliability with multi-level access control and UnityRAID<sup>™</sup> media protection.
- > Centralized control of the Avid Unity network and Avid iNEWS<sup>™</sup> NRCS to simplify system administration, media management, and newsroom coordination.
- > Web-based media asset management tools for widespread teams to find and share material guickly and easily via MediaManager.
- > Fast, intuitive NewsCutter<sup>®</sup> editing systems to allow journalists and editors to turn stories around with unmatched speed and ease, while giving them plenty of power — and time — to do what they do best: tell the story.

Other stations might get jealous, but that's the price of success. Today, with cost-effective Avid systems, the price of success has never been more affordable. Be the envy of your competition with a broadcast solution from Avid.

### For more information, visit www.avid.com/broadcast or call 800.949.AVID (2843).





A Sponsored Supplement to Broadcasting & Cable and Broadcast Engineering





As if being a HDTV pioneer isn't enough, WRAL-TV Raleigh-Durham seems to like showing off, with graphics capability well beyond the norm.

"We're arranged like a traditional news outlet, except when it comes to video and graphics," says William S. Reeves, design director at WRAL-TV. "We produce our news product in native 1080i whenever we can."

Reeves manages the execution and creation of the aesthetic needs for WRAL-TV, WRAL The alpha channel can also be animated along with the fill, which is ideal."

Reeves says the station chose Chyron for two primary reasons. First, it made sense to have a fully integrated system that took the station from creation to execution on air. Reeves says the equipment offers speed and ease of communication between the hardware, and information is transferred seamlessly. Second, the art staff was already familiar with the flexibility and power of



Liberty Paint.

"We have enjoyed a history of reliability with our Infinit platform, so we knew that Chyron would stand behind their equipment," says Reeves. "Even if it meant that we would push it way beyond

its operating parameters, even in the HD world."

He adds that the main advantage of the system is speed, as the station can concentrate on improving the "look" and responding to the needs of the news department.

Aside from traditional "monitoring" of equipment outputs Reeves says he can go in and view graphics at the source and make changes if needed.

What does WRAL like best about the Chyron graphics systems? "What you can do with them and how fast you can do it," explains Reeves. "The flexibility is fabulous."



**Bill Hendler** Chyron Vice President of Key Accounts

### What are some recent developments in news technology from Chyron?

Lyric now runs on a range of hardware, from board level to higher-end systems. We have taken some of our graphics applications and made them available as plug-ins to popular news editing systems from Avid and Thomson Grass Valley.

We are also taking advantage of newer newsroom architectures such as MOS. And Camio is a software suite that lets Chyron systems manage network graphics, asset management and network distribution.

### What do broadcasters expect from newsroom technology today?

Broadcasters are not looking so much for black box solutions as much as integrated solutions, those that help them attain a more efficient and more economic workflow. They are also looking for a much more collaborative relationship with vendors.

### What is driving the improvements in news graphics?

The primary factor is the availability of more off-the-shelf components from the computer industry and economies of scale. Graphics require less proprietary hardware than in the past. Development is becoming increasingly focused on graphics software, with hardware development evolving to more niche systems particular to video. Proprietary hardware is the biggest cost driver in this market.

#### How important is interoperability?

Chyron is working to stay standardsbased relative to graphics and video file formats and to provide a broad range of tools for converting between file formats.

Back in Business Midway Vext@6:00

WRAL-TV Raleigh completes HD-resolution graphics with Chyron gear.

NewsChannel, WRAL.com, WRAL-DT, WRAL-FM and Capitol Broadcasting Company.

In place at each of the WRAL stations are a Chyron Aprisa 100 still store and an Aprisa 200 clip server tied together to combine still imagery over animated backgrounds. Controlled by the news directors, the combined graphics system is responsible for animated over-the-shoulder shots, 2x3 boxes, full-screen images, chroma key backgrounds, news bumps and more.

"Since the systems are digital, and use a 32-bit system to handle color, the alpha channels are perfect every time," says Reeves.



A Sponsored Supplement to Broadcasting & Cable and Broadcast Engineering



### Newsroom Spotlight



### Seattle, WA.

As a digital broadcast trailblazer, KOMO Seattle was the first television station west of the Mississippi to transmit HDTV signals. In February 2000, it became the first station in the



Komo has benefitted from Quantel's inspiration.

United States to shoot, edit and broadcast local news in digital widescreen format. Later that same year, KOMO launched its new all-digital facility with the Quantel/OmniBus Inspiration.

Many months prior to launch, KOMO began planning a move to its new facility at Fisher Plaza.

"The fact that we were building an all new digital, 16:9 facility really freed us in a lot of ways," says Mark Simonson, director of engineering for KOMO 4 Television. "It allowed us to create the best possible technology solution for our viewers starting from the ground up. Many broadcasters don't have the opportunity to do that."

KOMO found the search for the right technology solution to be a challenge. "We spent a lot of time looking at disparate products to see how well they would fit together," explains Simonson. "What was always missing was a fully integrated product."

Quantel/OmniBus The Inspiration met KOMO's requirements. "We were looking for a fully integrated solution that would take our content from gathering it to editing, to distributing it," says Simonson. "The combined solution of OmniBus control, Quantel Clipbox Power server and storage (and editing and graphics), combined with AP's ENPS made it a tremendously powerful tool."

Journalists can browse incoming material and make preliminary edit decisions or story selections, which are then accessible to any one of the 12 edit seats for craft editing. Clipnet helps speed clips across all servers, even at times of heavy use. Rundowns are created on ENPS and downloaded to the OmniBus automation system for playout and can be changed right up to air time. Once edited and ready for transmission, a clip will be dubbed to the Cachebox in time for playout. A clip can also be played to air from any server.

"One of the benefits of the Inspiration was the increased horsepower of the storage and editing platforms," notes Simonson. "Now we have the power of a full post production suite at our fingertips. It gives our people the tools to deliver a supe-



**Trevor Francis** Quantel Business Manager, News

### What are some recent developments in news technology from Quantel?

That would be Generation Q, which includes completely new hardware and software systems. We've been known for hardware, but now we're offering software. And the software is all PCbased, which is a major departure for Quantel. And what that means is a range of editing and graphics products, which scale for capabilities, speed and power.

### What do broadcasters expect from newsroom technology today?

Their number one concern is scalability, and the ability to address all markets with the same technology. They're also looking for standard platforms, interconnectivity, and standard file formats such as AAF, MXF and MOS. Another recurring theme is archiving—interconnectivity and compatibility between video, archiving and live productions systems are all very important.

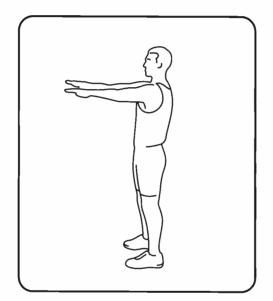
#### How has the move to video servers and digital storage impacted the newsroom?

It has streamlined operations and reduced headcount. In terms of editing, the skill base to perform most of the editing for news broadcasting is now very accessible to most broadcast professionals, whether they're producers, journalists or even managers. All of these factors lead to dramatic cost reductions. Servers have also made news more immediate. News, by definition, is only relevant when it's new.

### What is Quantel doing to address its customers' interoperability needs?

Like most manufacturers, we support standards such as MXF, because of overwhelming demand by our customers.

### THE CNN NEWSOURCE USER'S GUIDE TO FITNESS








Figure 2

### **EXERCISE #1 - THE SQUAT**

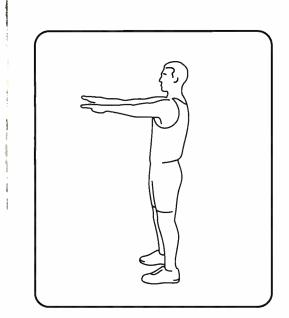


Figure 3

This simple diagram illustrates an important technique in preventing the inevitable side-effects of using Pathfire™ to access your CNN Newsource material.

Soon, you won't have to hurry off to make dubs or run to check the feed tape. Because Pathfire<sup>™</sup> will make it possible to preview and dub better organized Newsource material automatically—without ever leaving your desk.

Making it easy to produce news they can't ignore.







By ParkerVision

### Newsroom Spotlight






Two is better than one for Clear Channel, as two of its stations, WAWS-TV and WTEV-TV Jacksonville, Fla. recently added a ParkerVision Dual PVTV NEWS 24 Plus! production automation system to expand and streamline operations.

"Our overall objective at

news production has expanded from 22 hours per week to 32 hours between the two stations.

PVTV NEWS system allowed the stations to automate the playout-to-air and control of all MC room devices used in traditional news broadcasts. The system completes a digital rollout



Andy Quinn, Director at WAWS and WTEV, prepares a newscast using PVTV NEWS 24 Plus!.

Clear Channel Television Jacksonville was to expand our news operations to include more local news within a faster-paced environment," says Susan Adams-Loyd, vice president and general manager, WTEV-TV and WAWS-TV.

The stations' conventional setup was limited by legacy equipment, staff size and operating budgets. Adams-Loyd says the most logical choice was to automate the control room to enhance the quality and quantity of the news, while simultaneously reducing operational costs. With PVTV NEWS in place, that began several years ago with the installation of a Philips automation system for master control, DVCPRO tape machines, and a digital router.

"Our newly branded newscast, is a much faster-paced newscast with a higher story count and improved content, says Adams-Loyd. The reallocation of production personnel to an emphasis on content creation has had a tremendous effect on this news hour.

"PVTV NEWS has infinite possibilities, and we want to utilize as much of those capabilities as we can," she says.



Thomas F. McGowan

ParkerVision Vice President of Sales & Marketing Video Business Unit

#### What are some recent developments in news technology from ParkerVision?

Recent developments include enhanced audio under full automation control with the ability to take manual control at any time and a rundown converter, which allows automated conversion of the rundown into PVTV NEWS. Other developments include enhanced late breaking news ability and scalable systems from 8 to 56 inputs, with multiple layers of keys in the double digits.

### What do broadcasters expect from newsroom technology today?

Broadcasters expect more from their control room technology in terms of measurable ROI. Their desire to promote or brand their station, while ensuring the quality of the content delivered to the viewer, is paramount. Additionally, they expect to be able to add newscasts to their schedule without increasing costs.

#### How has the move to video servers and digital storage impacted the newsroom?

Servers allow the broadcaster to access content reliably, and, in most cases, increase the story count. Spooling tapes add complexity and unreliability to that process. Digital storage offers tremendous benefits in terms of access.

#### What is ParkerVision doing to address its customers' interoperability needs?

Interoperability is the key to success for any vendor. ParkerVision has and will continue to foster relationships with other equipment manufacturers that supply equipment to our customers and prospects, some of who blend the line between the end-to-end workflow of the newsroom.

# Before you sign the check, check the list.

No other broadcast system can match the capabilities of generation ()

Totally scalable Integrated digital broadcast production, from a local studio to an international production center. The technology expands as your business develops, with no limits on ports, storage or work stations.	
<b>Open system</b> Media exchange via SDI/SDTI and native MPEG/DVC Pro file formats, fully-configurable SQL database, Windows-based apps, with Gigabit Ethernet connectivity and proven AAF project interchange.	<ul> <li>✓</li> </ul>
Frame-aware database management A broadcast server which treats media as a stream of frames, not a continuous file. 100% utilization of disk storage; simple and error-free media management; no de-fragmenting or consolidation required.	<u> </u>
Bandwidth management Intelligent system design minimizes movement and duplication of media. Edits compiled using EDL pointers to master frames, plus rendered effects and new audio files.	<
Scalable editing applications A suite of applications built on a common user interface, scalable from software-only on a desktop PC to hardware-assisted workstations.	<
<b>Combined broadcast and browse</b> A single server architecture with dual hardware codecs for both broadcast and browse media. Frame-accurate editing from either format, with a common user interface.	<ul> <li>Image: A start of the start of</li></ul>
IT compatible Transparent connectivity to IT-based communications and system components. High-speed migration of native file formats between the production environment and archives, Wide Area Networks and other platforms.	<ul> <li>Image: A start of the start of</li></ul>
Fully integrated solutions A complete range of products for all tasks based on a common workstation philosophy: editing, graphics, effects, and compositing.	<ul> <li>Image: A start of the start of</li></ul>
Industry-wide partnerships Strategic relationships with broadcast manufacturers across the industry: newsrooms, automation, asset management, acquisition, archiving, system integration.	
<b>Broadcast experience</b> More installed systems than anyone else, operating 24/7 around the world. Total involvement throughout the project: from consultation, to planning, installation, training and implementation.	

generation Q > the future of news, live production, editing and graphics



THE NEWSWEEKLY FOR TV RADIO & INTERACTIVE MEDIA

## BroadcastEngineering

We would like to thank the following sponsors for their support of our News Technology Summit and this supplement.

### GOLD SPONSORS

Avid











>LEITCH

SONY



The most watched worldwide

SILVER SPONSORS









### **Tektronix** MTM400 MPEG transport stream monitor

**BY MARK BARNES** 

s the number of services being distributed around the world increases, the need to monitor the MPEG transport streams being transmitted becomes ever more important.

The current trend in digital broadcast network architecture is toward a highly centralized model, with content scheduled and played out from one or more main hubs and distributed over contribution network feeds to regional or local stations. These sites are typically manned by a skeleton staff who very often do not have the time or the expertise necessary to monitor and diagnose faults in the transmission chain. In addition, transmitter sites are often completely unmanned. A centralized, Web-based monitoring solution enables the playout cen-

ter or hub to monitor the entire transmission network from content generation and encoding to final modulation and transmission.

Monitoring instruments are needed that can detect impairments before they impact quality. The Tektronix MTM400 is a realtime MPEG transport stream monitor designed for use in centralized digital transmission networks. One rack unit high, it provides key measurements to ensure transport streams are error free, provides high data rate, and provides full TR101 290 monitoring of a single stream at up to 155Mb/s.

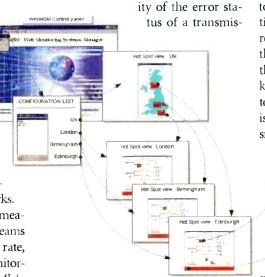
As a confidence monitor, the MTM provides the key MPEG tests. Diagnostic monitoring software options provide more in-depth analysis of the MPEG transport stream including recording capability; PSI, SI, PSIP and ARIB analysis and graphing; in-depth PCR timing analysis and graphing; bit rate testing; service logging; and service plan or template tests. Deployed at key network nodes, the system equipped as a diagnostic monitor can pinpoint the cause of faults and solve them from the central hub.

Together with WebMSM MPEG measurement manager remote control and monitoring software, the MTM400 provides a complete solution for transbuild up geographical maps showing the location and status of his monitoring network, as well as mimic diagrams of the transmission network. When a fault occurs, the corresponding monitoring point is highlighted in red, enabling the network manager to drill down to the individual monitor and determine the nature of the fault. The management software can be used to manage a mixed network of confidence

## **Applied Technology**

The MTM400 ensures right content at the right place at the right time.

mission monitoring of MPEG transport streams. The WebMSM monitoring manager is an installable Java application that enables complete visibil-



Tektronix WebMSM monitoring software shows a geographical overview of potential problem spots, as well as providing the ability to drill down to the details of the problem.

sion network from a standard Web browser. A network manager is able to and diagnostic monitors.

However, simply monitoring the syntax of an MPEG transport stream according to test standards is not enough to guarantee that the correct information is being delivered to the viewer's receiver. Ensuring that the contents of the transport stream are correct requires the monitoring equipment to have prior knowledge of what the broadcaster plans to transmit. A method of achieving this is to enable the broadcaster to identify a small number of key parameters that can



be used to verify the contents of the transport stream. These parameters form a service plan template. The monitoring equipment extracts the actual values from the transport

stream and compares them against this template, indicating when a discrepancy occurs. This user-defined checking option enables verification that the correct content is being transmitted.

Mark Barnes is an MPEG product manager at Tektronix.

# **Applied Technology**

### **Television** on demand from Sun Microsystems

BY ROB GLIDDEN

EVIEWS

C

3

S

F

C

0

0

0

РВ

N U

Z

V, as we know it, is rapidly evolving in countries worldwide and in your very own neighborhood. Indeed, there is a global transformation of television underway toward an on-demand, interactive services model. This model comprises several elements:

Interactive TV: Already, tens of millions of households worldwide are receiving interactive TV services, and interactive services have become a near-universal component in new television network infrastructures around the world.

Video on demand: Rapidly moving from a multi-year trial period, videoon-demand services have progressed

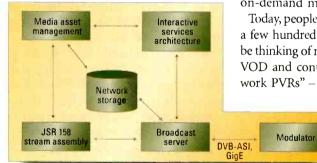


Figure 1.To implement a services architecture that will enable deployment of an on-demand infrastructure, it is essential to examine how the basic system functionalities will best interconnect as components.

to a deployment phase in the United States and elsewhere. Driven by price-per-stream economics and internetwork competition between cable, satellite and even broadband IP networks, VOD services are finally seeing their day.

Video networking: Video itself is becoming a service, with the ability to build, transform and splice the digital video signal in the network itself.

Three fundamentals point the way to

realizing the potential of TV services: • a foundation that addresses the core on-demand value proposition with the dynamics of volume computing • an infrastructure based on an on-demand opportunity, the philosophy and practice of open systems provides the infrastructure. (See Figure 1.)

An open systems environment encompasses layers of standards, each

### VOD services are finally seeing their day.

open systems environment of multivendor standards

• an ecosystem leveraging a serviceson-demand architecture

### The on-demand value proposition

Price-per-stream economics is the underlying deployment driver of the on-demand model.

Today, people are thinking in terms of a few hundred movies; soon, they will be thinking of more varied subscription VOD and content offerings and "network PVRs" – network-based services

Core drivers for the dynamics of

price-per-stream economics are vol-

ume network interfaces like Gigabit

Ethernet, which is rapidly becoming

the input interface for a new genera-

tion of GigE QAMs for on-demand

**Building the open systems** 

Just as the dynamics of volume

computing provide the foundation for

video delivery.

environment

that record TV once on the backend for all subscribers on the network, rather than requiring each to separately record locally. addressing different functional aspects of the distribution and business process value chains. A few of the standards-related activities of particular relevance to building out open, multi-vendor on-demand opportunities include:

• DVB-MHP and Java technologybased ITV

• Interactive Services Architecture (ISA)

• Java Specification Request 158

Finally, upon a volume foundation and an open-systems infrastructure, an ecosystem can emerge of service providers, content providers, equipment vendors and operators. It will likely elements have of appliantization, i.e., productized solutions with open interfaces that are ready to deploy and minimize systems integration and deployment risk, and services on demand, like the Web services enabled by the Sun ONE architecture. BE

Rob Glidden is market development manager of broadband and digital media for Sun Microsystems.





Electronic Farm, Sweden. 40,000+ attendees from over 130 countries



IBC Aldwyrch House 81 Aldwyrch London WC2B 4EL United Kingdom Tel: +44 20 7611 7500 Fax: +44 20 7611 7530 Ernail: show@ibc.org ... quality speaks for itself

IBC2003 RAI Amsterdam 11 - 16 September Exhibits 12 - 16

www.ibc.org

# **Field Report**

### **FOX Sports** covers NASCAR with Chyron

### BY CLARK PIERCE

he broadcast production requirements for NASCAR coverage are almost as grueling as what the drivers themselves have to go through. Remote crews cover and produce nearly 80 races and shows over the first half of the season, hop from venue to venue, and provide viewers with on-air graphics that match the fast pace and excitement of the actual races.

In preparation for the 2001 season, research showed that fans identify with the car number and paint scheme of their favorite driver. With this in mind, FOX Sports set out to brand each driver and crew member with the colors and car number of their team, resulting in the on-air look that viewers now see. The need to brand these teams created a lot of graphic challenges, since the iNFiNiT! used for character generation is limited

ties for NASCAR coverage with the addition of two Duet graphics and animation systems from Chyron, each loaded with Lyric software. The systems were installed in a FOX remote truck used to cover the NASCAR circuit.

Overall, about 90 percent of FOX's NASCAR remote programming is done on a Duet. The one exception is on the few weekends throughout the year when Winston and Busch races are animations — with an internal clip player using a dynamic timeline-controlled mixer.

Another benefit of the system is that it provides much simpler asset management because it's a Windows-based machine. The images being used to build pages are assets of a database, not images from a font load. Graphics can now be organized in a logical folder system, which is virtually unlimited,

# The images being used to build pages are assets of a database, not images from a font load.


February.

other, attach au-

dio files to clips,

held at separate tracks. In those cases, the iNFiNiT! will be used for Busch races, so the new animation systems are available for the bigger TV draw.

The network has already begun to



FOX Sports has moved to Chyron's Duet with Lyric software to create animations like the one shown above for about 90 percent of its NASCAR coverage.

in key caps and font memory. With nearly 100 races to cover, a reliable, fast and flexible system was needed.

That's why FOX Sports recently upgraded its character generation capabili-

and seamlessly interface with pages from outside data sources. The system combines the power of Lyric — which gives the operator more flexibility in building, manipulating, and updating text and object

unlike the limiting font load/key cap system traditionally used.

Operators have found that, during a broadcast, the operation of the new system is very similar to the iNFiNiT!, making the transition an easy one. In pre-production the new animation system has given the operator many more tools to work with to quickly satisfy a lot of production needs onsite. The system saves time, and has saved the network a significant amount of money usually spent on media. In addition, we have utilized a T1 network between our studios and the remote site each weekend, transferring Lyric messages and driver/team assets to the remote on an as-needed basis, even when on the air.

Looking down the road, we will keep giving the system more responsibilities, and take the asset and database functions to the next level by automating more graphics and replacing a data download with a database living within Lyric. We are also excited about the recent addition of Lyric plug-ins and have plans to utilize this architecture in the near future. RF

Clark Pierce is director of remote graphic production at FOX SportsGraphics.

### How the world watches

#### Instant worldwide broadcast distribution

Intelsat's reliability, flexibility and global coverage make us the industry leader in video transmission. We bring the world to your viewers.

Every day, our satellites deliver cable, broadcast and direct-to-home programming to TV markets everywhere. Whether it's news, sports or entertainment, with Intelsat's global satellite fleet, programmers can uplink or downlink from virtually anywhere on earth.

Where the earth meets the sky, Intelsat inspires connections. To connect, contact us at: broadcast.services@intelsat.com

www.intelsat.com/broadcast



# Field Report

### WALA-TV gets creative with digital microwave

BY JOHNNY REECE

ALA-TV, located in Mobile, AL, has been in the midst of a digital upgrade, as well as managing the logistics of moving the studio to a

new location.

### **RF** link

The upgrade presented a unique set of challenges. WALA had existing STL antennas, but had to make adjustments for the new location. This required a complete path study on the new location. All the path profile and system reliability calculations were done by the Microwave Radio Communications systems engineering group.

Today, WALA's STL/TSL includes hot standby and space diversity features. The single STL now uses a dual waveguide switch arrangement through the addition of a second STL transmit antenna and two hot

standby transmitters each going into a different antenna. The primary STL antenna is connected "A" the to TwinStream transmitter, and the second STL transmit antenna is connected to the "B", or backup TwinStream transmitter. The A transmitter remains online during normal operation with the B transmitter feeding a dummy load. In the event of an alarm on transmitter A, the A

transmitter will switch to a dummy load and the B transmitter will become active through the secondary STL antenna.

MRC recommended a space diversity receive system at WALA's tall tower STL receive site. This system As an added benefit, MRC's TwinStream incorporates T1 onto the microwave. WALA is using part of the T1 capacity for eight channels of four-wire telemetry to and from the transmitter. This provides for off-premises telephone service and

### Making adjustments to WALA's existing STL antennas required a complete path study on the new location.

provides both antenna and transmission line redundancy. The space diversity configuration also provides "five 9s" (99.999%) of digital system reliability.

#### System components

The STL consists of a dual RF carrier system with the NTSC analog



The righthand rack was customized by Microwave Radio Communications to provide WALA's STL/TSL with hot standby and space diversity features.

and ATSC digital signals fed to their respective transmitters, but using the same 25MHz channel. The digital signal is a direct SMPTE 310M connection from the receiver to the digital 8-VSB exciter. Two backhaul microwaves on separate frequencies are used to bring ENG feeds back to the studio and to monitor the signal from the transmitters.

Internet connectivity through a LAN/WAN Ethernet connection. The transmitter site can become a hub for monitoring other equipment over the LAN.

### ENG backhaul and inter-city relay

WALA uses MRC 13GHz equipment for ENG feeds. One IRC camera feeds a short-haul microwave mounted atop the mast of the USS Alabama battleship, 196 feet above the water. The other camera is on the roof of a hotel, along an ENG pickup. The ENG system can backhaul to the studio using two channels at 13GHz. This enables us to bring back video from the cameras and the ENG feed on the MRC 13GHz radios.



# Plays Well With Others

### **HP75BNC Series**:

>> True 75 Ohm impedance >> 50 mi gold plated center pins >> Nickel-plated, machined brass shells

Front Access

**AAA Series:** 

HP75BNC

AAA Series

Front Access Audio Patchbay:

 >> Easy slide-out tray for fast term inations from the FRONT of the rack
 >> Available in both long-frame or bantam configurations
 >> All jacks are nickel-plated, steel frame,

>> Only 2 pieces to assemble, saves assembly time

>> Optional die-cast handle improves durability
>> Available in 3-7 pins, black and gold finishes

>> Quickest assembly time in the industry

- with gold-plated crossbar contacts
- >> Part of a complete line of audio patchbays, call for details

### Video Patchbays:

>> MVP midsize High Definition version rated at 3.0Ghz
 >> VPP standard High Definition version rated at 2.4Ghz
 >> VPP standard Serial Digital version rated at 1.5Ghz
 >> Available in 1RU, 2RU's, 24, 26 or 32 jacks, terminated, non-terminated, or non-normalled



5555 North Elston Avenue / Chicago, L\_ 60630 Phone: 773-792-2700 / Fax: 773-792-2129

Video Patchbay

# **Technology in Transition**

Embedded audio interfaces

BY JOHN LUFF

ost consumers don't think of television as separate pictures and sound. Until the advent of home recording, few had any experience with either audio or video cabling. When hooking up a new TV set, all they had to do was use simple RF connections. If only things were that simple today, either at home or in the professional domain.

Today, consumers are fortunate enough to have an interface for home camcorders (at least when using DV devices) that is shared with professionals. But there are a number of methodologies involved in interconnecting other devices, like VHS recorders and DTV receivers.

Fortunately, in the professional arena we have a small universe of generaluse interconnection standards. We have good old analog composite video on coax and with it analog audio on data carriage along with the picture, for many years the equipment was simply too expensive and the savings too elusive for embedded audio to catch on in general use.

The standard for embedded audio is contained in SMPTE 272M-1994. The standard supports sampling rates from 32kHz to 48kHz (and the NTSC variants at 0.1 percent lower sampling rates). Multiple pairs can be embedded. For



H-ANC data, and outputting the composited signal takes more time than a process without modification to the stream. If one were to strip audio, process it and try to replace it, the delay in the de-embed/re-embed process would make the audio data no longer synchronous with the original picture.

If you add any additional delay to the audio signal, the problem accumulates. For instance, if the audio demuxed is

### For many years the equipment was simply too expensive and the savings too elusive for embedded audio to catch on in general use.

component video, the standard allows data rates up to 270Mb/s. Thus, a single component-video connection can carry up to eight channel pairs, or 16 audio signals. The standard can embed the en-

tire AES stream,

allowing for the

use of data over

AES. An ex-

ample is com-

pressed audio

like Dolby AC3

and Dolby E.

Using Dolby E,

one could con-

struct a single

service with up

to 64 channels

of audio. This

has practical,

real-world ap-

plications in in-



Embedded audio products ranging from a basic, modular analog audio multiplexer/embedder to a sophisticated, standalone digital processing synchronizer can be seen in this photo of the demo master control room at Leitch's European office in Bracknell, England.

twisted pair. In the digital domain we usually see SMPTE 259M-1997 (most commonly 270Mb/s), and AES3 (coax and twisted-pair bearers). Though SMPTE 259M was extended many years ago to allow the addition of audio and t e r n a t i o n a l work, where multiple languages might be required on one program.

But, anything elegant comes with some degree of difficulty. The process of multiplexing the audio, presenting it to the SMPTE 259M encoder, formatting it as Dolby E, you must add the delay of the decompression, and presumably recompression, before adding the audio back into the completed video/audio signal. The picture will also be early, and will need to be delayed by a matching amount. If the delay was less than a line it might not be much of an issue, but it can easily accumulate to a field, making synchronization a major issue. If the extracted AES is Dolby E, the process adds at least a frame for each cycle.

Generally, muxing and demuxing audio requires AES audio infrastructure. If the facility contains analog signals as well, supporting embedded audio may offer little economic advantage since all three types of audio (analog, AES and embedded) might be required. Fortunately, some manufacturers recognize the serious nature of the problem and design embedding and disembedding equipment with analog-audio (and, of course, digital-video) interfaces.

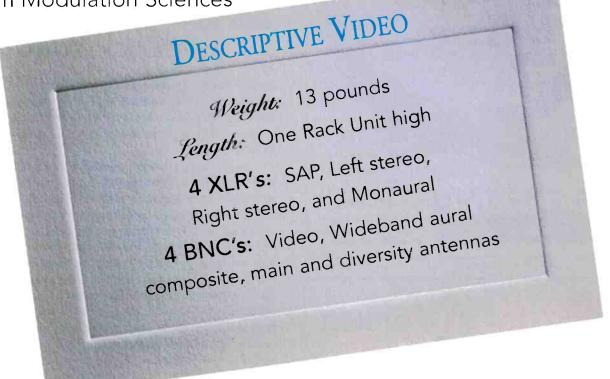
So why use embedded audio at all if the costs and technical complications are so significant? Some types of facilities lend themselves to simultaneous audio and video routing decisions. One

# Descriptive Video

Announcing

the Birth of the new SAP/Stereo/Video Receiver

from Modulation Sciences



Modulation Sciences' SAP Generator is proud to announce the birth of a son, the **msi 189 SAP/Stereo/Video Receiver**.

All outputs are available *simultaneously* and all are balanced line level.

This is an exciting time for the Modulation Sciences SAP family of products as they will be called to duty when the FCC implements *Descriptive Video* for the sight impaired in early 2002.



Please contact Modulation Sciences for more information on their SAP family of products.



12A Worlds Fair Drive Somerset, NJ 08873 Toll Free: (800) 826-2603 Voice: (732) 302-3090 Fax: (732) 302-0206 E-mail: sales@modsci.com www.modsci.com

### Are you SAP ready?

PatchAmp offers Pre-Wired Distribution Systems that are the same price as buying separate components but reduce labor and installation time to ...



No labor required to wire jacks to DA's! No installation and fabrication of all those cables!

It's the Smarter Better Way to Integrate! Universal application (From Uplink Centers. to Master Control, to Mobile Units) High Quality Low Cost Products Superior Design With Regards to Form Following Function Made in the USA



ENUE signal integration syst

0

### New

- Digital Logo Inserter
- Digital Noise Reducer
- HD Conversion
- HD TSG
- ASI Modules
- And More!

HD video, SD video, and audio modules can all be used in the same frame.

- Avenue's Control System has multiple control points, is easy to use and provides control over all parameters.
- Avenue offers a complete line of standard and unique modules. All field upgradable.

For information on the full range of AVEnue modules, call us today.

NSEMBLE PO Box 993 Ε S I G Grass Valley CA 95945 Phone: 530-478-1830 FAX: 530-478-1832 info@endes.com www.ensembledesians.com

### **Technology in Transition**

example is a distribution facility where most of the processes handle audio and video at the same time. An example might be an MPEG encoder used to backhaul programming over long distances. In a case like this, having a single interface ensures that all program elements are delivered at the destination without having to switch on multiple levels. In such a

### Why use embedded audio at all if the costs and technical complications are so significant?

facility, the digital-video router can handle most, if not all, distribution without an audio level at all. This reduces the cost of a modest facility by at least five figures, and perhaps as much as six figures. At the same time, it reduces the complexity of the facility.

In such a case, a modest number of mux and demux channels might be interconnected in a small AES matrix with the minimum number of processing devices. A pathfinding system would allow simple operator-interface design, with virtual matrices appearing to be discrete levels of routing. The operator may not even know that there is only one primary level of routing, even when making decisions about rerouting channels (pair swaps, and left/ right swaps within a pair). The key to making this work effectively is to map out the potential delays required to keep video and audio synchronous, and then set up the routing tables to put appropriate delay in when each potential path is selected.

A facility that is primarily a production plant, especially one where the audio is highly likely to be processed separately from picture, seems an unlikely candidate for embedded audio. A satellite record area within a station may be quite the opposite, with most digital VTRs designed to accept digital audio at the input. In an HDTV facility, embedding all three AES tracks necessary to produce in 5.1 surround sound will ensure that differential delay between tracks does not accumulate when signals are routed between functional parts of the facility.

The case for embedded audio is complex. A decision to implement must be carefully researched and engineered. There are significant operational advantages in some cases, and disadvantages in others, that must be vetted and understood. Once you have decided which road to take, be thorough in evaluating all manufacturers' hardware. The number of options has grown significantly in the last five years, and a full spectrum of choices is now available. KF

John Luff is senior vice president of business development at AZCAR. To reach him, visit <u>www.azcar.com</u>.



128 broadcastengineering.com

# Charter ABS, we are expanding our

**Rents**:

At Charter ABS, we are expanding our inventory to include the top-of-the-line gear you want. Our manufacturercertified technicians are available to assist you 24 hours a day. Call us to discuss your next project. 1.800.655.9115 www.charterabs.com Still Stores VDAs Vectorscopes Frame Syncs Scan Converters Time Code Slates Microphones Fishpoles Mixers Speakers Amplifiers Headsets Wireless Intercom

Routers DVE

#### Cameras

#### Lenses

- Tripods
- edes al

3



ADVANCED BROADCAST SERVICES Atlanta • Chicago • Dallas • Orlando

### HD-D5 VTR

Panasonic AJ-HD3700A: can record 10-bit uncompressed 625/525i standard-definition video; provides full bandwidth, 10-bit component recording at 74.25MHz and 37.125 sampling; offers metadata recording, plus eight audio channels providing support for 5.1 channel surround sound in HD format.

800-528-8601; www.panasonic.com/broadcast



#### MONITORING DOWNCONVERTER AND DV ENCODER

Miranda DVC-800: operates with Sony's HDCAM and Panasonic's AJ-HDC27A; mounts between the camera and its battery; outputs include HD-SDI, SDI, composite and DV/IEEE 1394; camera can be plugged directly into laptop/DV editing system or a DV portable drive; timecode burn in, graticule markers and on-screen display of metadata information allows everyone on set to see complete picture at all times.

514-333-1772; <u>www.miranda.com</u>

#### **SCAN CONVERTER**

Analog Way HD Scan: computer-to-HDTV scan converter allows users to convert their workstations, PCs, MACs and graphic images (up to 1600x1200) into HDTV; conversion is ensured in real time, with sized aspect ratio and linear zoom up to 200 percent; the HDTV comes with dual HD-SDI output and optional Tri-Levels sync HD components.

212-269-1902; www.analogway.com

#### DIGITAL WIRELESS CAMERA SYSTEM

Thomson multimedia Digital Wireless Camera System: able to dock to the LDK100 and LDK200 camera heads; enables users to capture close-up images and unique POV shots at live sporting and entertainment events as well as in the studio, without triax cable or antenna receiver assistant.

818-729-7700; <u>www.thomson-multimedia.com</u>

### MIPS-BASED RISC MICROPROCESSOR

Toshiba TMPR4926XB-200: 64-bit MIPS-based RISC microprocessor (MPU); brings high-level security to data transmissions in high-performance packet processing applications; supports the data encryption standard (DES) algorithm; based on a TX49/H2 core operating at 200MHz. 949-455-2000; www.toshiba.com

#### DAL CHANNEL MANAGER

Encoda Systems A6500: includes device control, media management and ingest; is scalable within a standard playout environment; tracks multiple outgoing feeds from a single station; provides visibility across all channels; changes can be made to an event while it is playing.

303-237-4000; <u>www.encodasystems.com</u>

#### DIGITAL DIRECT ACCESS CONSOLE

Stagetec Aurus: works immediately like an analog console; can have up to 96 channel strips and as many as 300 audio chan-



nels; able to use two independent control consoles in parallel on one single AURUS system; features similar functions for multichannel processing and monitoring; bridge comprises high resolution TFT color displays that can be toggled between different metering types; signal processing performed by a 40-bit floating-point arithmetic; integrated with the digital router NEXUS STAR. **818-368-5153; www.stagetec.com** 

#### **IP SECURITY SYSTEM**

Irdeto CypherCast V.2: multiple encryption units can now be controlled from one single encryption manager; AES Rijndael encryption algorithm has been implemented to enhance the security of the CA system; secures both unicast and multicast IP data that travels over any broadband network.

858-668-4800; www.irdetoaccess.com

### LINUX-BASED BACKGROUND RENDERING SOFTWARE

Discreet burn: rendering is completed offline in a Linuxbased render farm; frees up Discreet online effects workstations; initiate background rendering tasks from within the Batch module of inferno 5, flame 8 or flint 8. 800-869-3504; www.discreet.com



# Made to Measure .....



## CHOOSE THE MULTI-FUNCTION LCD SCOPE 400 WVA FOR ALL YOUR WAVEFORM, VECTOR AND AUDIO SIGNAL MONITORING NEEDS.

- New 10 bit processing
- Full waveform and vector monitoring feature set
- Composite, YC
- Component YCrCb/RGB
- Analog stereo audio bar graphs
- SDI with embedded audio\*
- Digital audio to analog output included

- Gamut indicator and alarm
- 📕 Hands Free Timing
- Display on quality LCD
- No CRT problems
- Built in Battery for portable use
- Carry case\*
- Single and Dual rack mount kits\*

The LCD Scope is CRT replacement technology that slots into all 3U, 1/2 rack enclosures



### CHOOSE THE ADEPT FOR YOUR ON SCREEN MONITORING NEEDS.

- Composite
- YC 📕
- Component YCrCb/RGB
- Analog stereo audio bar graphs
- SDI with embedded and AES audio\*
- DV with embedded audio\*

- Digital audio to analog output included
- Gamut display, indicator and alarm
- Picture Scaler, built in test patterns
- Display on analog composite, YC, component, SDI\* and SVGA\* monitor
- Single and Dual rack mount kits

\* Optional

### **New Superior Test and Measurement Products at Sensible Prices**

West Coast Representation

TECADS, INC Foothill Ranch, CA Tel: 949-597-1053 Fax: 949-597-1094 Email: perry@tecads.com East Coast Representation

ADVANCED MEDIA, INC Kissimmee, Florida Tel: 321-939-0457 Fax: 321-939-0458 Email: advancedms@msn.com Corporate Head Office Hamlet Video International Ltd Chesham Bucks England Tel: +44 1494 793 763 Fax: +44 1494 791 283 Email: sales@hamlet.us.com Web site www.hamlet.us.com

### The digital landscape is changing.

### Stay informed.

٦.

**New Products** 



### MULTIVIEWER MONITORING SERIES

Evertz 7765MVM: increases signal integrity monitoring capacity by simultaneously accepting up to eight, 12 or 16 asynchronous SDI video input signals with embedded or external AES/EBU audio; displays a multiplexed signal with audio level and phase bar graphs; fault condition alert messages based on programmable performance parameters are displayed on-screen.

905-335-3700; <u>www.evertz.com</u>

### ON-AIR AUTOMATION BACKUP

DNF Controls 3040P: download feature enables playlist download from a traffic or automation system to the 3040P Playlist Playout System; following the download, operators may play out playlists directly from the 3040P or use the 3040P to provide backup for the on-air automation system.

818-898-3380; www.dnfcontrols.com

### DUAL CHANNEL SERVER SYSTEM


DVS HDXWay: for uncompressed real-time HD record and playout; incorporates two independent HD channels on a shared high-speed HD videodisk array; designed for TV stations transmitting in various time zones and users involved with stereovision solutions.

818-241-8680; <u>www.dvsus.com</u>

### END-TO-END SOLUTION

Scopus, BetaResearch betacube: integrated system uses Scopus' CODICO and BetaResearch's betacrypt2 CAS and "betanexxt" customer care and billing system; local encoding is supported by Scopus' E-1xxx encoder family, and a network management system for system and element monitoring, control, and management; Scopus: 858-618-1600; <u>www.scopus.net</u> BetaResearch: +49 88 99 56 7000

BetaKesearch: + 49 88 99 56 /UUU <u>www.betaresearch.de/english/</u> <u>adressen frm.html</u>





**TELESTRATOR** E-mediavision.com Point: telestrator system for live productions; touchscreen allows users to draw

freehand, place animated arrows and recall saved graphics and animations; allows users to set up their own menus if needed; features 10-bit internal picture processing and conforms to the CCIR601 standard; available in SDI and analog versions; in remote productions, a remote link kit allows the main computer to remain in the truck and the touchscreen to be located at the presenters' position.

+44 1732 740216 www.e-mediavision.com

Get the information you need to

Broadcast Engineering. The must-

make informed decisions.

read publication of digital

television. Visit our Web site

today for a free subscription.

www.broadcastengineering.com

**BroadcastEngineering** 

#### DIGITAL ASSET MANAGEMENT VSTEM



Ancept Media Server: provides centralized repository for high-res video: allows TV editors to search, browse, and instantly

view and edit video frame-accurately from a Web-based interface: allows exchange of content between repository and NLE, playout and automation systems; is integrated with encoding, transcoding and indexing tools such as Telestream and Virage; is integrated with storage and file system technology to handle extremely high volume and simultaneous access to content from multiple systems.

612-677-1385: www.Ancept.com

Cables Bite.



#### PREVENTATIVE MONITORING SOLUTION

Pixelmetrix DV-Station Pod-Remote: smaller version of the flagship DVStation: consists of from one to four booksized Pod modules and a single 1U rack-mounted remote controller; operated through a LAN or dial-up telephone. 954-472-5445: www.pixelmetrix.com

#### MODULATOR

TANDBERG Television integrated L-Band output: is offered within the TANDBERG Voyager E5740 DSNG unit: allows integration of communications within the main satellite link; saves rack space; uses low-cost block upconverters: simplifies control: Voyager E5740 DSNG includes a low symbol rate option.

407-380-7055; www.tandbergtv.com

### Carry-Coder Field Proven!



In Las Vegas, the Carry-Coder saved the day for a national cable news network when their analog equipmen: came up short!

When a Los Angeles Morning Show needed a live wireless shot, they called on the BMS Carry-Coder... Who can you call on?

More POWER means more COVERAGE and more **ROBUST performance!** That's the Carry-Coder advantage.

We invite you to see for yourself what the Industry Leader can do! Call us at 800-669-9667 or visi: our website, www.bms-inc.com, for more information.



Microwave Services, Inc.

12367 Crosthwaite Circle #10 - Poway, CA 92064 Phone: 800-669-9667 or +1-858-391-3050 Web: www.bms-inc.com



### **New Products**

### www.broadcastengineering.com



#### MASTER CONTROL PANEL

Quartz FS panel: buttons display dynamic text and graphics

information; high-resolution shaft encoders allow for adjustment of all analog parameters and a leer-arm permits true manual operation for live events; panel may be combined with the existing modular range of panels and can mix dedicated and delegated panels to be used in multichannel systems; allows QMC to scale from single-channel analog replacement situations, all the way up to complex multichannel digital networks. 888-638-8745; www.guartzus.com

#### **BACKUP SWITCHER**

Axon PBS02: two-channel backup switcher prevents transmission interruption by sending out a warning signal and automatically switching over to the backup channel; has two digital serial component inputs and two SDI outputs; monitors passively; card includes different switch options. 888-919-9379; www.axon.tv


#### INTEGRATED NEWS PRODUCTION SYSTEM

Panasonic, Dalet network DV: system integrates Panasonic DV camcorders with Dalet's newsroom and asset management system; video is stored centrally and shared across a Gigabit Ethernet network for simultaneous recording, editing and playback without disruption; a central server gives access to all video material from any workstation; browse, make shot selections and edit footage from any computer.

Panasonic: 800-528-8601; <u>www.panasonic.com/broadcast</u> Dalet: 212-825-3322; <u>www.dalet.com</u>

### ENHANCED MULTIPLEXER

Harmonic MN20: MN20 can now multiplex MPEG-2 content and data for transport/distribution across an IP network; the new Ethernet Output Module encapsulates the MPEG-2 stream into IP packets, which are then transmitted via IP unicast or IP multicast; supports a wide range of input and output network interfaces, allowing integration with transports such as ASI, ATM and IP/Ethernet. 972-348-5100; www.harmonic.com



### Arri Lighting...In Any Case.

Arri Lighting Kits combine superb performance and durability with a full range of accessories for great ready-to-shoot lighting packages. Choose from 22 different kits and find the one that's right for your production needs.

Film, tape or digital. The lighting possibilities are endless... in any case.

For more information, call 845-353-1400, or email lighting@arri.com.



# **BroadcastEngineering**

US/Canadian Edition P.O. Box 2100 Skokie, IL 60076-7800

To apply, please complete this entire form, fold, tape and mail. For faster service, FAX it to: 847-647-7536, or apply on-line at pbsubs.com/beusnn2025.htm. APPLY TODAY!

	Print Name	ABEL HERE
Do you wish to receive/continue to receive the US/Canadian Edition of <i>Broadcast Engineering</i> FREE?	Title	
Signature Required	Сотралу	
Date	Address	
Phone( )	City Sta	
Fax()@	Zip/Postal Code	_ Country
*E-Mail @	Which of the following types of ea	winment w
*C-Mail @ @ ** *Your e-mail address is used to send order confirmation and to communicate to you about BD2011 vour subscription. Please check here if you DO NOT wish to receive:	purchase in the next 12 months? (	Check ALL
Announcements regarding other Primedia Business products or services via e-mail.	1. Audio Products	4. Miscel
E-mail messages with special offers from carefully selected, relevant businesses & organizations. For a full statement of our Subscriber Privacy Policy, visit our website at primediabusiness.com.	1A 🗅 Audio consoles/mixers	4A 🗅
	1B Digital audio workstations	4B 🔲
Which type of facility or operation best describes your <u>primary</u>	1C 🗅 Distribution amplifiers 1D 🗅 Headphones, headsets,	4C 🗔   4D 🗔
business classification? (Check only ONE box.)	intercoms	40 🖬
20  TV Station (including Networks & Low-Power TV)	1 E 🗅 Telephone interface	5.RF Pro
26 Combination TV & Radio Station	ouctomo	
39 Cable (including Networks) 45 Telecoms	1F 🔲 Magnetic tape, audio	50 🗆
29 Recording Studio	1F G Magnetic tape, audio 1G G Microphones 1L G Monitors (speakers) 1J G Recorders, players	5E 🗅 5F 🗅
30 🔲 Teleproduction Facility/Independent Program Producer	1J 🔲 Recorders, players	5 F 🖬
40 Post-Production Facility	1K 🗆 Switchers, routing	
50 Streaming Media — Network Provider/ISP/IDC/Telco, Internet	1K  Switchers, routing 1N  Audio Processing	5H 🗅 🛛
Content Provider/Web Publisher, Services, Software Provider 31	2. Video Products	<b>FD</b> -
and Cable	2A  Gamera heads, tripods, pedestals, booms, dollies	5P 🗅
33 TV Consultant (Engineering or Management)	2B 🖵 Cameras; lenses	5J 🖬
46 🔲 Systems Integrator	2C Graphics, titling, effects	
34 🔲 TV Dealer or Distributor	2D 🗅 Nonlinear editing systems	5L 🗅 /
35 Other (please specify):	2F 🗆 Editing controllers, systems	5 M 🗅 🛛
Which of the following best describes your title? (Check only	2G 🗆 Frame synchronizers,	
Which of the following best describes your title? (Check only ONE box.)	time base correctors 2H 🗆 Lighting systems	5N 🖬 ' 5Q 🖬 '
A. Company Management:	2H □ Lighting systems 2T □ Magnetic tape, video 2J □ Monitors (picture,	58 D I
01 Chairman of the Board	2J 🗅 Monitors (picture,	6. Automa
02 🔲 President	studio quality) 2K 🗖 Recorders, players	6A 🗅 /
03 🔲 Owner	2K U Recorders, players	6E 🔾 /
04  Partner	2L	6H 🖬   6T 🖬
05 🔲 Director 06 🔲 Vice President	2N I Signal routing, distribution	
07 🔲 General Manager (other than in charge of Engineering	2W 🗅 Standards, format & scan	6K 🗔
or Station Operations)	converters	6L 🗆 I
08 🔲 Other Corporate/Financial Official	2P Still store systems	6P 🗅
B. Technical Management & Engineering:	2Q Switchers, production/ master control	6Q 🗖
09 🔲 Technical Director/Manager 10 🔲 Chief Engineer	2R  Storage/video servers	6R 🖬 :
11  Other Engineering or Technical Title	2S 🗅 HDTV Equipment	
C. Operations & Station Management/Production & Programming:	2V D Virtual Sets	6X 🗅 🕯
12 D Vice President Operations	2X  MPEG compression/	6Y 🖬 🛛
13  Operations Manager/Director	encoding systems 2Y 🖵 Projection systems	6Z 🗅 7. New N
14 🔲 Station Manager 15 🥅 Production Manager	27 DVD systems	7. New N 7A 🗅
16  Program Manager	3. Test & Neasurement Products	7B 🖬
17 🗌 News Director	3A 🗅 Analyzers, audio, video, RF	70 🗅
18 🔲 Other Operations Title	3B 🗅 Audio, video signal	7D 🔾
D. Other (please specify):	generators	8. 🗆 Sys
Which statement best describes your role in the purchase of	3C Waveform, vectorscope monitors	eni O D No
equipment, components and accessories? (Check only ONE box.)	3D 🗅 Digital signal testing	9. 🗆 No
A Make final decision to buy specific makes, models, services	, , ,	and corvio
or programs	6 What is the budget for equipment for purchase in the next 12 months	
B Specify or make recommendations on makes, models,	1 $\square$ Less than \$24,999	•
services or programs	3	7 🗆 \$5 8 🗆 \$
C Have no part in specifying or buying	5 🔲 \$100,000 - \$299,999	9 🗆 \$2
complete forms cannot be processed or acknowledged. The publisher reserves the right to serve only hose individuals who meet the publication qualifications. Please allow 4 to 6 weeks for processing.	6 🔲 \$300,000 - \$499,999	

### State/Province Country

**5. RF Products** 5B 
Exciters 5C 🗆 Fiber optics

4A 🗅 Battery packs, chargers

4B Cabinets, racks, consoles 4C 🗅 Cables, connectors

4D 🗆 Carts, cases (equipment,

5E Power amplifiers, cavities 5F Receivers 5G 🗆 Remote production

5P 
STL/ENG components,

5L 
Antenna systems, towers 5 M 🗅 Transmitter, remote

5Q U Weather, radar RF products 5R 🗅 Cable/set top/CA systems 6. Automation & Computer Products 6A 
Accessories/peripherals 6E 
Automation systems

6H 🗆 Business automation 6T Commercial insertion

6L 

Newsroom automation 6P 

Record/playback

automation 6Q 🗅 Software, engineering 6R G Software, production.

planning 6X 🗅 Video interface cards 6Y 🗅 Networking products 6Z 🗅 Digital asset management

7. New Media/Internet 7A 🗅 Encoding products

systems 6K 🖾 Machine control

electronics 5J 🗅 Switches, RF coaxial 5K 🗅 Transmitters

controls 5N 🗅 Tubes

vehicles, program relays 5H G Satellite T/R components, electronics

shipping), tools

October 2002

#### es of equipment will you be evaluating for nths? (Check ALL that apply.) 4. Miscellaneous Products

subscription offer!

- ers
- itions
- 2
- ts

- ds. ollies
- cts
- stems
- ystems
- trols
- bution scan
- n/
  - S

### ducts

- eo, RF
- ope

#### pment and services you are evaluating months? (Check only ONE box.)

- \$500,000 \$999,999 8 \$1,000,000 - \$1,999,999

7B Internet service providers 7C 🗅 ecommerce technology

7D Content creation systems 8. System integration/ engineering services

- \$1,000,000 \$1,99
   \$2,000,000 and up 9

9. D None of the Above

broadcastengineering.com

BD2011 Printed on Recycled Paper



PLACE POSTAGE HERE

# **BroadcastEngineering**.

SKOKIE IL 60076-7800 USA

հետհանահոհետհոհետհոհանահոհետ

FOLD — TAPE — MAIL DO NOT STAPLE

#### WIRELESS MICROPHONE SYSTEM

Lectrosonics Digital Hybrid Wireless: combines digital audio with an analog-type radio link; includes full bandwidth audio frequency responses up to 20kHz with the absence of a compandor and its artifacts; special analog type of modulation is used for the RF link to lower the spectral noise and improve compatibility when multiple systems are operated simultaneously. 505-892-4501: www.lectrosonics.com

### **DIGITAL WAVEFORM MONITOR**

OmniTek OmniView: operates in the RGB or YUV domain; has a built-in test generator for comparison of output image data with internally generated reference images; pixel data can be analyzed against a reference signal and/or displayed in graphical or tabular format; enables checking of input color gamut and the display of illegal value areas; provides CRC, TRS and EDH error checking; supports multichannel embedded audio level and status display. +44 1256 881 110; www.omnitek.tv

#### ZOOM LENS

Canon Digi Super 100xs: incorporates Canon's Image Stabilizer technology; includes a speed of F/ 1.7, weighs 50.18 lbs.; provides viewers with



shake-free images; zoom range is from wide angle to telephoto; focal length is 9.3~930mm.

516-328-5000; www.canonbroadcast.com

### MONITOR AND MEASUREMENT TOOL FOR WINDOWS

Hamlet VidScope: provides a mean to waveform monitor and vectorscope, but displayed on the PC's monitor screen; looks and behaves like a conventional CRT scope; displays from one line to full frame in real-time; runs on desktop or laptop; has a preview monitor window. +44 (0)1202 653 016; www.hamlet.co.uk

### #1 Choice of Professionals Worldwide IDX Lithium Ion ENDURA Battery Systems



There are more IDX Lithium Ion batteries in use worldwide than any other brand.



**Unprecedented Power to Weight Ratio** 

**Absolute Power Solutions!** 



101

E-80S 82Wh E-50S 48Wh



Main Office: 1602 Lockness Place, Torrance, CA 90501 Phone: (310) 891-2800 Fax: (310) 891-3600

hone: (310) 891-2800 Fax: (310) 891-360 Email: idx.usa@idx.tv Sales Development Office: 19 Spear Road, Suite 203, Ramsey, NJ 07446 Phone: (201) 236-2103 Fax: (201) 236-2131

E-50

48Wh/96Wh

### Website: www.idx.tv

AP41-AP41-SW-AP41ST AP41-SP-AP41-SP1-AP41-SPD PC-THO-INFORMATION BC/Frame Synchronizer, Full bandwidth. Standalore or board level, single or dual channel

....

AT61•AT61-F•AT61-AL 10 Bit Frame S-r chronizer with audio delay and SDI

AY86•AY86-AU AY86•D•AY86-AU SDI Frame Syns/ A/V delay

AL86 Composite Video Audio delay

#### AU51 AU51D • AU51D EM

al al

AX8

A \$83.4X8 -0.83-0

8x2 Asynchronizered Router, 4x1 Switcher and Live Quad

I Second at dio delay, Aucio D/A, A/D Converter

#### PROC AMP SDI PROC AMP Analcg or Digital

Processing Amplifier

AG2-Commerce AG2 • AG2-A • AG2

AG2-D Test Signal Generator Digital and Analog

AS800 Digital Video Router any combination up to 8x8

....

SDI Converter Vidio A/D, I/A Audio A/D D/A A/V-DM • A/V-M • A/V-M2A SDI Audio Video Multiplexer/Dem\_Iltiplexer

# eed Big? Need Small?

# Need it all?

Hotronic offers a full line Digital and Analog Video/Audio products. TBC/Frame Synchronizers range from the PC Plug-in Card level to standalone units accommodating a huge variety of applications such as VCR, camera, satellite feed or multi-media input for video duplication, editing and satellite feed receiving.

From Digital and Analog format conversion... to preventing profanity on a live broadcast... to a teleconferencing meeting... to the distant classroom environment... the applications are endless and **Hotronic has it all**.



HOTRONIC, INC. 1875 S. Winchester Blvd. Campbell, CA 95008 USA Tel: (408) 378-3883 Fax: (408) 378-3888 www.hotronics.com sales@hotronics.com



# The Gallery

#### www.broadcastengineering.com



# Ad Rates

Advertising rates in Broadcast Engineering are \$152<sup>00</sup> per column inch, per insertion, with frequency discounts available. There is a one inch minimum.

Ads may also be purchased By-The-Word for \$2.35 per word, per insertion. Initials and abbreviations count as full words. Minimum charge is \$50<sup>oo</sup> per insertion. Frequency discounts and reader service numbers not available for bythe-word classified space.

To reserve your classified ad space, call Jennifer Shafer at 1-800-896-9939 or 913-967-1732 Fax: 913-967-1735 e-mail: jshafer@primediabusiness.com



## **Classifieds**

### **Professional Services**

**D.L. MARKLEY** & Associates, Inc. **CONSULTING ENGINEERS** 2104 West Moss Ave. Peoria, Illinois 61604

Phone (309) 673-7511 • FAX (309) 673-8128 www.dimarkley.com *Member AFCCE* 

JOHN H. BATTISON P.E. CONSULTING BROADCAST ENGINEER, FCC APPLICATIONS AM, FM, TV, LPTV Antenna Design, Proofs, Fieldwork 2684 State Route 60 RD \*1 Loudonville, OH 44842 419-994-3849 FAX 419-994-5419

### NETCOM

STATE OF THE ART ENGINEERING FOR AUDIO AND VIDEO ENGINEERING DESIGN • CAD DRAFTING SERVICES CABLE FABRICATION • PRE-WIRED PATCH PANEL RACKS SYSTEM INSTALLATIONS • EQUIPMENT SALES (201) 968-0688 FAX: (201) 968-0688 20 EAST KENNEDY ST. HACKENSACK, NJ 07601

#### The NLE Buyers Guide

A buyers guide to nonlinear video editing systems and disk recorders / servers for editing with a searchable database of over 200 products http://NLEguide.com GILMER & ASSOCIATES, INC. TECHNOLOGY / MANAGEMENT CONSULTANTS

BRAD GILMER

2207 RINGSMITH DR ATLANTA: GA 30345 TEL (770) 414-9952 FAX (770) 493-742) EMAIL bgilmer@alinet.com

Why not run your business card here? Only \$172 per insertion.

Frequency discounts available.

Call 800-896-9939

### A PRIMEDIA Publication **Broadcast**Engineering

Editorial Director: Brad Dick, bdick@primediabusiness.com International Editor: Jerry Walker, jwalker@primediabusiness.com Technical Editor: Donald Keller, dkeller@primediabusiness.com Sr. Assoc. Editor: Susan Anderson, sanderson@primediabusiness.com Assoc. Editor: Laura Collins, lacollins@primediabusiness.com Asst. Editor: Chevonn Payton, cpayton@primediabusiness.com Asst. Editor: Elizabeth Wakeman, ewakeman@primediabusiness.com Sr. Art Director: Michael J. Knust, mknust@primediabusiness.com Assoc. Art Director: Robin Morsbach, morsbach@primediabusiness.com Technical Consultants: Computers & Networking - Brad Gilmer

Antennas/Radiation - John H. Battison Digital Video - Michael Robin Transmission Facilities - Donald L. Markley Legal - Harry C. Martin New Technology - John Luff News Technology Editor - Larry Bloomfield Industry Watcher -- Paul McGoldrick New Media - Craig Birkmaier International Technology - Sypha VP: Peter May, pmay@primediabusiness.com Publisher: Dennis Triola, dtriola@primediabusiness.com Marketing Dir.: Christina Heil, cheil@primediabusiness.com VP, Production: Thomas Fogarty, tfogarty@primediabusiness.com VP, Mkg/Comm.: Karen Garrison, kgarrison@primediabusiness.com

Sr. Ad Prod. Coord.: Sonia Shaffer. sshaffer@primediabusiness.com Sr. Dir. of Production: Curt Pordes, cpordes@primediabusiness.com Classified Ad Coord.: Mary Mitchell, mmitchell@orimediabusiness.com VP. Audience Dev.: Christine Oldenbrook, coldenbrook@nrimediabusiness.com Audience Marketing Dir.: Leann Sandifar, Isandifar@primediabusiness.com Audience Marketing Mgr.: Gayle Grooms, ggrooms@primediabusiness.com

### PRIMEDIA

Business Magazines & Media CEO: Timothy M. Andrews, tandrews@primediabusiness.com President: Ronald Wall, rwall@primediabusiness.com COO: Jack Condon, jcondon@primediabusiness.com Sr. VP, Integrated Sales: Dan Lovinger, dlovinger@primediabusiness.com

Primedia Business to Business Group - 745 Fifth Ave., NY, NY 10151 President & CEO: David Ferm, dferm@primedia.com Chief Creative Officer: Craig Reiss, creiss@primedia.com

Creative Director: Alan Alpanian, aalpanian@primediabusiness.com Primedia Inc.

Chairman & CEO: Tom Rogers, trogers@primedia.com Vice Chairman & General Counsel: Beverly Chell, bchell@primedia.com President: Charles McCurdy, cmccurdy@primedia.com

#### MEMBER ORGANIZATIONS Sustaining Members of



 Society of Broadcast Engineers · Society of Motion Picture and TV Engineers

Member, American Business Media; Member, BPA International

BROADCAST ENGINEERING, ISSN 0007-1994, is published monthly (except semi-monthly in May and December) by PRIMEDIA Business Magazines & Media Inc., 9800 Metcalf Ave., Overland Park, K\$ 66212 (primediabusiness com), Current and back issues and additional resources, including subscription request forms and an editorial calendar, are available on the World Wide Web at broadcastengineering com

SUBSCRIPTION RATES: Free and controlled circulation to qualified subscribers Non-qualified persons may subscribe at the following rates: USA and Canada, 1 year. \$70.00, 2 years, \$135.00, 3 years, \$200.00; Outside USA and Canada, 1 year, \$85.00, 2 years, \$165.00, 3 years, 245.00 surfacemail (1 year, 155.00, 2 years, \$295.00, 3 years, \$440.00 airmail delivery). For subscriber services or to order single copies, write to Broadcast Engineering, 2104 Harvell Circle, Bellevue, NE 68005 USA; call 866-505-7173 (USA) or 402-505-7173 (outside USA); or visit www.broadcastengineering.com ARCHIVES AND MICROFORM. This magazine is available for research and retrieval of selected archived articles from leading electronic databases and online search services, including Factiva, LexisNexis and Proquest. For microform availability, contact ProQuest at 800-521-0600 or 734-761-4700, or search the Serials in Microform listings at proquest.com.

REPRINTS: Contact Wright's Reprints to purchase quality custom reprints of e-prints of articles appearing in this publication at 877-652-5295 (281-419-5725 outside the U.S. and Canada). Instant reprints and permissions may be purchased directly from our Web site; look for the iCopyright tag appended to e end of each article

PHOTOCOPIES: Authorization to photocopy articles for internal corporate, personal, or instructional use may be obtained from the Copyright Clearance Center (CCC) at 978-750-8400. Obtain further information at copyright.com

PRIVACY POLICY: Your privacy is a priority to us. For a detailed policy statement about privacy and information dissemination practices related to Primedia Business Magazines and Media products, please visit our Web site at primediabusiness.com.

CORPORATE OFFICE: Primedia Business Magazines & Media, 9800 Metcalf, Overland Park, Kansas 66212 • 913-341-1300 • primediabusiness.com Copyright 2002, PRIMEDIA Business Magazines & Media Inc. All rights reserved

# For Sale



### Services





### **ROHDE & SCHWARZ**

Service & calibration of broadcast test & measurement equipment, analog & digital. For information call our toll free number:1-877-438-2880



# Equipment Wanted

www.broadcastengineering.com

### Have you thought about selling your tower?

Let Richland's acquisition team help you to: • eliminate the headaches associated with tower

- maintenance and ownership, and
- turn your assets into cash.

Richland Towers, a premium provider of broadcast and telecommunications tower space in the U.S., is currently seeking to acquire towers nationwide.

Please contact David Denton, Vice President Sales and Marketing, at 1 (800) 827-4349 extension 6872 or via email at info@rtowers.com. See our website at www.richlandtowers.com



### Help Wanted



EQUIPMENT RENTAL HOUSE in Atlanta has immediate opening for the position of Engineer. Applicants must have an engineering degree or equivalent experience and a minimum of five years broadcast engineering experience. A solid engineering and broadcast perspective is required with knowledge in system distribution and component level trouble shooting. Please fax resumes to Rose Smith at 404-351-9315 or email us at <u>info@charterabs.com</u>.

#### Regional Engineer

Waitt Radio, an equal opportunity employer, seeks talented Engineer based in Kansas. Ensure integrity of broadcast signal and technical equipment and build and maintain technical systems to meet long-term objectives. 3 years broadcast engineering experience, FCC General Radiotelephone &/or SBE certification preferred, previous electronics training, ability to travel throughout region, understanding of computer network operations. Competitive salary and excellent benefits. For more details or to apply, see www.waittmedia.com. Online response preferred. Waitt Media, Mike Hendrickson, . 1125 South 103rd St., Ste 200, Omaha, NE 68124. Fax 402-330-2445





### **Quality Production for all your Video Needs!**

Broadcast-quality television shows, infomercials, commercials, and educational/corporate videos.

Our state-of-the-art studios in Los Angeles and Dallas offer:

- 10 Studios with lighting and control rooms
- Field and Live Event Production
- · On-Line/Non-Linear Editing
- Graphics and 3-D Animation
- Satellite Transmission and Distribution
- Tape Duplication and Distribution

For further information, please contact our Production Services team at (972) 309-4333 or inquiries@primediaproductions.com. Visit us at www.primediaproductions.com

### Equipment Wanted

ARE YOU RETIRING YOUR REMOTE PRODUCTION VEHICLE? The Broadcast Media Department at San Juan Basin Technical School needs your help! We currently operate a low power TV station and are looking to expand our curriculum to offer multi-camera live remote production. We've got the equipment, but not the vehicle. If you are interested in donating one, please contact Chris Bartch at: cbartch@sjtks.cortez.co.us

ENG Van/Truck needed Small, family owned company seeks to buy used ENG van or smaller production truck (<20 ft). Prefer vehicle equipment with a mast and genset, no electronics wanted. All vehicles and conditions considered. (847) 530-8238.

### JOBS • SERVICES • EQUIPMENT

### **CLASSIFIED ADVERTISING ONLINE**

Contact: Jennifer Shafer Classified Ad Sales 913-967-1732 or 800-896-9939 jshafer@primediabusiness.com Broadcast Engineering is not responsible for errors in the Advertisers Index.

Advertiser Web site

**Hotline Address** 

Page

### es () **CPS**

	#
400.0	0.4
ADC Communications	
AJA Video	
Anton Bauer	
Arri	
Avalon Avid Tashaolagu	
Avid Technology	
Axon Digital Azden	
Bogen Photo Corp	
Broadcast Microwave Services	
Calrec Audio Ltd	
Canon USA Broadcast	
CGS Inforgraphics Automation	
Charter/ABS	
Clear-Com Intercom Sys.	
Dielectric	
Dolby Labs Inc.	
Ensemble Designs	
Eusenble Designs	
Evertz Microsystems Ltd.	
Florical Systems Inc.	
For A.Corp	
Grass Valley/Thomson	
Hamlet Video	
Harris Corp./Broadcast Div.	
Henry Engineering	
Horita	
Hotronic	
IBC International	
IDX Technologies	
Inscriber Technology	
Intelsat	
Leitch BC.	
Maxell Corp	
Miranda Tech	
Modulation Science	
Myat	55
Network Electronics	53
NVision	36
Odetics	4-5
Panasonic Broadcast & Digital	7
Patchamp	128
PESA Switching	43
Prime Image	
Production Hub	
Richland Towers	
Rohde & Schwarz	
Ross Video Ltd	
Sachtler Corp	
SeaChange	17
Sony Business Systems & Solutions C	
Spectrasite	
Studio Exchange	
Switchcraft	
Systems Wireless	
Telecast Fiber Systems Inc.	
Telex	
Toshiba	
Trenton Tech.	
Videoframe	-
VideoTek, Inc.	
Wheatstone Corporation	
360 Systems	79

800-227-6143	adc.com/broadcast
530-274-2048	aia.com
203-929-1100	antonbauer.com
845-353-1400	
303-293-9331	ava.com
800-949-AVID	avid.com
888-919-9379	axon.tv
516-328-7500	azdencorp.com
201-818-9500	bogenphoto.com
800-669-9667	bms-inc.com
+441422842159 800-321-HDTV	calrec.com canonbroadcast.com
859-737-4548	cgsautomation.com
800-655-9115	charterabs.com
510-496-6666	clearcom.co
866-dielectric	dielectric.com
415-558-0200	dolby.com
530-478-1830	ensembledesigns.com
650-855-0400	euphonix.com
905-335-3700	evertz.com
352-372-8326	florical.com
352-371-1505	for-a.com grassvalley.com/ad.
+44 1494 793-763	hamlet.us.com
800-4HARRIS	harris.com
626-355-3656	henryeng.com
949-489-0240	horita.com
408-378-3883	hotronics.com
+44 20 7611 7500	ibc.org
310-891-2800	idx.tv
800-363-3400	inscriber.com
800-231-9673	intelsat.com/broadcast leitch.com
800-533-2836	maxellpromedia.com
514-333-1772	miranda.com
732-302-3090	modsci.com
201-767-5380	myat.com
631-928-4433	network-electronics.com
	NVision1.com
714-774-2200	odetics-broadcast.com
800-528-8601 201-457-1504	panasonic.com/broadcast patchamp.com
631-845-5020	pesa.com
408-867-6519	primeimage.com
877-629-4122	productionhub.com
800-827-4349	richlandtowers.com
410-910-7800	rohde-schwarz.com
613-652-4886	rossvideo.com
516-867-4900	sachlter.com
978-897-0100 800-883-6817	seachangeinternational.com sony.com/professional
972-550-9500	spectrasite.com
818-840-1351	www.studio-exchange.com
773-799-2700	switchcraft.com
800-542-3332	drakeus.com
508-754-4858	telecast-fiber.com
800-392-3497	telex.com
949-461-4986	camerastoshiba.com
800-875-6031 530-477-2000	trentonProcessors.com videoframesystems.com
800-800-5719	videotek.com
252-638-7000	wheatstone.com
818-991-0360	360systems.com

### **US/CANADA**

WEST Chuck Bolkcom (775) 852-1290; Fax: (775) 852-1291 chuckbolk@aol.com

*Rick Ayer* (949) 366-9089, Fax: (949) 366-9289 ayercomm@earthlink.net.

#### FAST

Josh Gordon (718) 802-0488; Fax: (718) 522-4751 jgordon5@bellatlantic.net

#### EAST/MIDWEST

Joanne Melton (212) 462-3344; Fax: (212) 206-3618 joanne melton@primediabusiness.com

#### INTERNATIONAL

#### EUROPE

**Richard Woollev** +44-1295-278-407 Fax: +44-1295-278-408 richardwoolley@compuserve.com

#### EUROPE

Tony Chapman +44-1635-578-874 Fax: +44-1635-578-874 ARCintect@aol.com

ISRAEL

Asa Talbar Talbar Media +972-3-5629565; Fax: +972-3-5629567 talbar@inter.net.il

#### JAPAN

Mashv Yoshikawa Orient Echo, Inc. +81-3-3235-5961; Fax: +81-3-3235-5852 mashy@fa2.so-net.ne.jp

### CLASSIFIED ADVERTISING OVERLAND PARK, KS

Jennifer Shafer (800) 896-9939; (913) 967-1732 Fax: (913) 967-1735 jshafer@primediabusiness.com

#### REPRINTS

Wright's Reprints (877) 652-5295; International inquiries, (281) 419-5725 eramsey@wrightsreprints.com

LIST RENTAL SERVICES Marie Briganti, Statlistics (203) 778-8700 x146; (203) 778-4839 primedia@statlistics.com

#### **Customer Service:** 913-967-1707 or 800-441-0294

BROADCAST ENGINEERING (ISSN 0007-1994) is published monthly and mailed free to qualified persons by Primedia Business, 9800 Metcalf, Overland Park, KS 66212-2216. Periodicals postage paid at Shawnee Mission, KS, and additional mailing offices. Canada Post International Publications Mail (Canadian Distribution) Sales Agreement  $N_{\odot}$  0956295. POSTMASTER: Send address changes to *Broadcast Engineering*, P.O. Box 2100, Skokie, IL 50076-7800 USA. CORRESPONDENCE: Editorial and Advertising: 9800 Metcalf, Overland Park, KS 66212-2216 Phone: 913-341-1300; Edit. fax: 913-967-1905. Advert. fax: 913-967-1904. © 2000 by Primedia Business. All rights reserved.

#### OCTOBER 2002

asked me twenty-three times to accept cookies before allowing me to browse its product portfolio. Why?

I found a company with a non-operational navigation bar, another that had an invalid URL in a product advertisement, one that capitalized a URL leading to a "page not found" message, and

### The Web is a wonderfully flat playing field, unless you make mistakes.

load on a DSL connection, I am generally out of there. If it takes more than 45 seconds to load – and we have them in the industry – the site is out of control.

together. Too often the people who do

are after glitz and technology just for

the sake of technology. The Web is a

wonderfully flat playing field, unless

The simplest and most important

starting point is loading time. If a site

takes more than a couple of seconds to

you make mistakes.

Well over a third of the companies in our space are using Flash on the front page of their sites. Apart from being garish, it says that the company has an ego that it wants to bare to the world to show how wonderful technology is; it also means that the customer has to "Enter" the site beyond the annoying opener. What the customer wants is to get product information as quickly as possible. If you want me to register to get to the meat then you better have software clever enough to determine that I didn't sign in as "Mickey@Mouse.com" again.

You also need your Web people to understand the nature of the customer that the company deals with. Most engineers are pretty careful about their personal information and we are mostly lurkers, unless we are talking to other engineers. If a survey were taken, I would expect to find that the majority of us have cookies disabled on our browsers – but about half of the sites I went to wanted to set at least one cookie, with some wanting to set more. The winner was a major company that one that had a front page of 253K! If you like being greeted with credit card logos, there is one of those, too – or maybe you would prefer the rather obvious message, "You have found us."

Finally, many denizens of cyberspace do use Internet Explorer as their browser, but I have found that engineers as a class prefer Netscape, often simply because it's not produced by Bill. So what do you think of a major Japanese supplier whose front page loads empty in Netscape? The real gem is a test and measurement company that doesn't bring up the usual blank page when a site is incompatible with Netscape, but instead (on DSL, yet) takes over two painful minutes to load a page occupied by broken graphics.

I know what kind of corporate brand/ message that leaves me with. How about you? E-mail and point me toward the broadcast industry sites you love...or love to hate. Either I'll give the good ones equal time, or there may be a Part II "under construction."

Paul McGoldrick is an industry consultant based on the West Coast.





EOM

# The flashing cookies

BY PAUL MCGOLDRICK

important way of developing a brand. A consistent story makes the company believable and gives potential customers a positive feeling for the survival strengths of the company they are about to hand money over to. I once worked for a company that had a 24-hour phone support system. Many a time we got calls about problems on other people's equipment simply because we were providing one of the only telephone numbers where a near-desperate operator could talk to a broadcast engincer. None of our customers doubted our survivability.

orporate messages are an

Maybe you don't think you have a 24hour service support operation, but I would bet you do. It's called your Web site. It does more to tell a customer about your company than most of the collateral material you provide, and it does so quietly – and with no opportunity for an employee to correct any mistaken impressions that a customer might make.

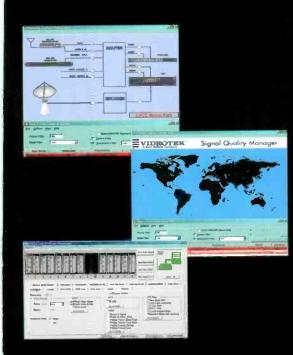
I recently spent a few quiet hours visiting the Web sites of many of the equipment manufacturers in the broadcast business and, quite frankly, it is not that pretty of a picture. The Internet is a marvelous medium for getting information out, and many companies provide that information in impressive ways. But the Web should be no different from any other medium used by a company: It should be there to sell product. Selling is a very emotional process and it is people who buy things, not companies. You, therefore, provoke a customer at your peril, and if you provide enough emotional negatives, your salespeople don't stand a chance at converting an inquiry into a purchase order.

People understand that on a personal sales level, but those people are not the ones who put the company's Web site

# Eyes and Ears 24/7



### Signal Quality Manager™: The complete solution for, around the clock, centralized video and audio monitoring.



Whether you are managing two or two thousand sources... ana og, digital or MPEG formats... Engineering, Operations, Technical Services or Facilities...the Videotek Signal Quality Manager™ (SQM) is available with a variety of modules to fill your specific needs.

With the SQM you can be assured that signal quality issues are recognized quickly and precisely, minimizing off-air time and preventing unnecessary revenue losses.

You can count on the SQM every day, every hour, every minute ...every time:

- Remote control and real time, unattended monitoring
- Monitor MPEG, audio and video in an<u>elog</u> and digital formats
- Distributed Processing provides real-time alarm reporting
- Unequaled alarm package
- Log all alarms by source, time and date code
- Data storage supports management reporting and trending
- Easily integrates into existing systems with built-in SNMP agent or utilize the SQM-MS monitoring software
- Customize system view screens with software draw package
- · Basic or Advanced modules available
- Dedicated Macroblocking detection module

Let the Signal Quality Manager be your Eyes and Ears 24/7.

Call Videotek today!





People Who Use Videotek Think Clearer.SM

Toll Free: 8CO-800-5719 www.videotek.com Direct: 610-327-2292

### VRnet Server Technology

PLAY TO AIR

EDITING

STORAGE & ARCHIVING

NAN

### True shared storage

### ...where it all comes together.

INGEST

Planning for DTV? Look to Leitch for the latest storage and networking technology. VRnet<sup>™</sup> provides global connectivity, tracking and sharing of media and unparalleled integration of applications. Ingest, transmission, browsing, editing and archiving—the breadth and depth of Leitch server systems continues to grow.

### Leitch offers

- Reliability through hardware and software redundancy and distributed file allocation tables for failsafe operation.
- Scalability dramatically enhanced by introduction of 2 Gb/s Fibre Channel, 181 GB drives and new media management.
- Interoperability through inclusion of all professional compression standards, DV and MPEG-2, industry-standard interfaces, SDI, SDTI, Ethernet, SCSI, ATM, and OC3.

Please visit our web site at www.leitch.com/newbrochures/server.pdf or call us for the VRnet Server Technology brochure.

