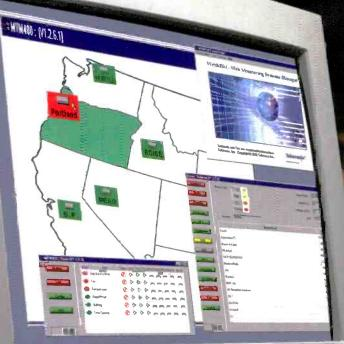
www.broadcastengineering.com

TE JOURNAL OF DIGITAL TELEVISION

# - Multilayer confidence monitoring - Measuring digital audio CONSECUTION OF THE SECTION OF THE S



iTV deployment Will we ever get there?

NOVEMBER 2002

Tektronix

M MANNA WY

MPEG transmission and storage It sall in the wrapper

A PRIMEDIA PUBLICATION

145m AVE. SOUTH PORTLAND


TO OREGON BEACHES

# We've Got What You Want

It's New. It's Wheatstone. It's DIGITAL! The D-5.1 Live Television Console



copyright @ 2002 by Wheatstone Corporation



## Harris Automation Solutions. All At Your Fingertips!



Control, monitor, backup and otherwise enjoy complete confidence in your on-air programming - all with fingertip ease. This special Harris suite of products is the most comprehensive, single source for advanced automation that directly supports your credibility and profitability.


- Control multiple playlists and dozens of devices with drag-and-drop ease
- Take the surprises out of broadcasting with a single customizable status monitor
- PLUS real-time automatic backup; complete DTV transmission control; other-source transfer for on-air playout; as well as media browsing, preparation and management

Do more! Broadcast smarter with the most complete, advanced automation suite from the people who know broadcasting and where it's going. **Visit us at www.broadcast.harris.com to learn more.** 



Visit us at www.broadcast.harris.com for Harris' free guide to Broadcast Automation Solutions.





Ai Quantum transmitters use solid-state power amplifiers by ROHDE&SCHWARZ the world's leading solid-state transmitter manufacturer. The Quantum is available in single or quad cabinets from 10kW to 280kW. What's more, your analog Quantum can be upgraded to digital as soon as it's needed. Helping you make a smooth moocove to digital.



# Analog is your cash cow. Milk it for all it's worth.

Replace your aging, inefficient analog transmitter with a new Quantum<sup>™</sup> IOT system. You'll slash your utility and maintenance costs today and be ready for high power digital tomorrow.

#### We'll show you how much moooolah you can save.

Let's face it...digital is on its way. But while analog is still alive and well, it's smart to reduce your operating costs and keep this valuable "cash cow" producing for you.

An analog Quantum IOT transmitter could slash your current utility bill in half\* and be ready to convert to a high power digital transmitter when the time comes. Its high reliability reduces downtime. And dramatically cuts maintenance costs and headaches. What's more, with an ROI of 5 years or less\* your Quantum transmitter will be paid for by the time you're ready to convert it to high power digital.

Talk to the experts at Ai. Let us develop a detailed financial analysis of what a new Quantum transmitter can do for your bottom line today. Call us at **1-888-881-4447**. Or visit our website, www.acrodyne.com.

Satisfaction. Engineered.



\*Based on a non-pulsed klystron transmitter. Financing available.

Acrodyne Industries, Inc. 10706 Beaver Dam Road, Cockeysville, MD 21030 p. 410-568-2105 f. 410-568-1546

© 2002 Acradyne Industries, Inc.

www.broadcastengineering.com

FEATURES

# **58** Multilayer monitoring for DTV

By Greg Hoffman Digital architectures demand a new approach to monitoring.

DIGITAL

# **66** Digital audio measurements for broadcast

O F

By Wayne Jones

Keeping audio in a digital format does not automatically prevent degradation. Find out what you can do about it.

# 74 Video file sharing

By Mohan G. Mysore, Gerry Johnsen and John Hearn This comparison of SAN and NAS file-sharing architectures dispels some popular myths about NAS.







## BEYOND THE HEADLINES

Download

- 16 Little "i," BIG "TV" FCC Update
- 24 Politics and DTV

**Business Models** 

26 Making money with DTV

## DIGITAL HANDBOOK

- **Transition to Digital**
- **30** Video compression Computers and Networks
- **36** ATM for broadcast Production Clips
- 42 Audio FX for video

broadcastengineering.com

(continued on page 8)



With today's digital monitoring technology, an operator can pinpoint a network problem from almost anywhere. Pictured: Tektronix MTM400 MPEG transport

stream monitor. Photo by Jason Kinch.

## Studio



## 480i

## The New All-Terrain SD/HD Studio Camera System.



Introducing the first multi-format camera with the guts to go anywhere you do. Brought to you by the company that re-invented broadcast news, the new AK-HC931 delivers exceptional 480i standard definition images, yet is easy to upgrade to 720p, 1080i or 24P high definition performance. In the studio or in the field, no other digital camera offers a more flexible or economical path to DTV conversion. Just what you'd

$\mathcal{S}$	AK-HC931	2/3" Progressive Scan 3-C	Auto Set-Up			
Ш	480i DTV, Upgradeable to 720p, 1080i, 24P 60			fps Image Capture		
S	Variable Frame Rates (6, 12, 18, 24, 30, 40-fps) 10 Pounds, Mud Not Included					

expect from the company that brought you DVCPRO. To find out how versatile this all-purpose camera system really is, visit www.panasonic.com/broadcast or call us at 1-800-528-8601



The difference is your image."

www.broadcastengineering.com

## Systems Design & Integration

**Systems Design Showcase** 

46 The transformation of WTVI-TV Transmission & Distribution

DIGI

52 Basics of waveguide selection



Igineering







## New Products & Reviews

**Applied Technology** 

- 80 Sony's new production switcher series Field Report
- 87 APVI manages data with Avalon Technology in Transition
- 88 Production switchers

**New Products** 

**92** Manfrotto's 540ART Road Runner, plus other new products

## DEPARTMENTS

- 10 Editorial
- 14 Reader Feedback
- 96 Classifieds
- **101** Advertisers Index
- **102** EOM

# Traveling light



Name the brand and model number of this handheld ENG/ field camera. It weighed 16 pounds including lens and viewfinder. Weight of the backpack was not specified. Title your entry "Freezeframe-November" in the subject field and send it to bdick@primediabusiness.com. Correct answers received by Jan. 17, 2003, are eligible to win.

# TAKE THE MAXELL CHALLENGE SEE WHY NO RECORDABLE MEDIA OUTPERFORMS MAXELL



BILL THOMPSON Crawford Communications, Inc.



STEVE WILD Grace & Wild, Inc.



MARK SMIRNOFF Modern VideoFilm



RANDALL PARIS DARK HD Vision Studios

Join industry leaders such as Bill Thompson of Crawford Communications, Inc., Mark Smirnoff of Modern VideoFilm, Steve Wild of Grace & Wild, Inc., and Randall Dark of HD Vision Studios. Find out for yourself what they already know – that no other recordable media outperforms Maxell.

When it comes to outstanding quality, reliability and customer service, Maxell is at the forefront of the industry. No other tape has a better signal-to-noise ratio, better picture clarity & longer life. We guarantee it.

To learn more about Maxell Professional Media, call 1.800.533.2836 or visit our website at www.maxell.com.




Recordable Media Data Storage Portable Energy Technological Partnerships

# Editorial

# The train's leaving

don't like taking Broadcast Engineering readers to task for their positions and comments, but it's time to remind a few of you that ignoring and even arguing against the digital transition won't win you any friends, and could negatively impact your future.

Way back in September 1997, I wrote my first "get on the DTV train" editorial. It took no great wisdom to predict that the television industry was going to go digital and that everyone had better adopt the technology soon. Well, we've come a long way in those five years. That DTV train has left the station and is now merely a dot on the horizon. Are you on board?



Most readers understand that technology continually moves forward and that DTV not only will happen, but is already well on its way to full reality. From consumers to cable, everyone is embracing digital for all it's worth and wanting even more. No, analog isn't dead. You may still be able to buy LPs, but there sure isn't much demand for them, is there? The same goes for analog TV.

Unfortunately, a few continue to ignore reality. I received a letter last week from a reader spouting that HDTV was a solution looking for an application. He is wrong. Consider these facts.

HDNet just announced their HD coverage of the SKUSA Super Nationals via DirecTV. ESPN announced that it's adding an HD network next April. The network, ESPN-HD, will be a high-definition simulcast of ESPN. The network is planning 100 live telecasts of selected major league games. ABC has announced it will broadcast the Super Bowl, the Stanley Cup finals and "Monday Night Football" in HD beginning in 2003. All this means that the top networks are providing significant HD material. (Too bad FOX can't figure it out.)

And, viewers are buying HD sets. DTV product sales are up 81 percent from last year. Spend an hour in your local electronics outlet. Watch consumer after consumer buying HDTV sets. Sure, many buy the HDTV sets because they're cool and DVDs look really good on them. But, you can bet that when they discover that HD is available over the air or from cable, they'll want it in their home.

But consumers aren't the only indication that digital is here to stay. I often use system integrators as sounding boards. Companies like The Systems Group, Doyle Technologies, Professional Communications Systems, AZCAR and others are staffed with some of the smartest people around. When I wonder where technology is going, I ask these folks.

I have to tell you — these companies aren't building any big analog facilities.

Now, if you still think that DTV and HD are technologies looking for an application, you might want to consider a career change.

Brod Dich

editorial director

editor@primediabusiness.com • www.broadcastengineering.com Send comments to: •

# Kaleido-K2 'Virtual' Monitor Wall Processor

The Kaleido-K2 multi-image display system redefines signal monitoring by incorporating all conceivable monitor wall features in a single display. Kaleido-K2 turns any standard computer, projection or plasma display into a complete "glass cockpit" for your TV control room or monitoring center.

32 Input Capacity SDI, HDSDI, VGA, Composite Advanced Audio Display AES, Embedded, Analog High-Resolution Quality 1600 x 1200 (UXGA) Mission Critical Design Front loading, redundant architecture



For complete details, contact: kaleido@miranda.com Miranda Technologies Inc. - tel. 514.333.1772 www.miranda.com

Miranda

● Interfacing & Distribution ● Routing ● Master Control & Branding ● Control & Monitoring

THINK PURPLE





# the new first family

Welcome to generation Q - Quantel's new family of scalable editing and effects systems.

Built for today's new multi-resolution world, these are the only systems with Resolution Co-existence<sup>®</sup>. Mix digital film, SD and HD formats on the same timeline and produce international versions from 24<sup>P</sup> masters without rendering. The new generation architecture combines PC networking and openness with the scalable power and peerless quality of Quantel's legendary hardware.

All the family share the same sophisticated toolset, user interface and AAF archive. The only difference is the power of the Quantel media engine. Teamworking is fast, easy and flexible and with generation **Q** your workflow chain can handle just about anything.

generationQ > the future of post

#### QEffects

Multi-layer effects compositing and paint software. Complete generationQ toolset. Ideal for assist applications – roto, titles, matte preparation and previz.

#### QEdit Pro

Complete PC-based, SD/HD editing and effects system with built-in Quantel hardware for performance and quality. 10 bit on disk, lightning-fast ergonomics and no proxies deliver real editing power at a new price point.

#### eQ

The workhorse effects editor for mainstream SD and HD post. Powerful online effects editing even at HD.

#### iQ

Multi-resolution, multi-format, multi-media platform for SD, HD and realtime 2K. It's the most powerful, most capable machine out there.



# **Reader Feedback**

# **BroadcastEngineering**

NAB replay Building produes to new solutions



#### **Overcranking HD**

I run a post company in South Africa, and we too have experimented with overcranking HD, as discussed in the Production Clips column of your June issue. If you combine this technique with some of the software slomo tools, you can get good results up to 120 fps with very few artifacts, even on the transfer back to film. Long live HD and independent films.

GRAHAM COOKE G-VISION DIGITAL POST

#### No need for DTV

To the editor:

DTV/HDTV is a solution in search of a problem! The supposed "free" channel only requires the television broadcaster to spend millions on an unproven technology to continue serving its viewers, and in return for spending those millions on this equipment presently being developed, they will be required to give up their present profitable station. Even after six years, there is no profitable digital television broadcast business model. Where's the equity? Where's the need? I'm of the opinion that DTV/ HDTV for terrestrial service is a boondoggle serving only the financial interests of the equipment suppliers (who have had no new "toy" to sell in quite some time); the production houses (with the same Chicago. The important industry event held in the city that year was the 1967 NAB convention.

Winners: Jim Borgioli Don Rhodes Harvey Caplan

# There were ... 29 million color analog sets sold in the United States last year!

story); and the FCC (anxious to auction off spectrum for bucks).

When it requires a set larger than 32 inches to be able to tell the difference between analog and digital, it appears a lot less money could have been spent improving analog, with the resultant product equal in stature.

This will ultimately be settled by the consumer who, frankly, I think is making his or her voice heard already. Since the inception of off-air DTV, just under 300,000 sets have been sold (through Dec. 31, 2001), and there were only 29 million color analog sets sold in the United States last year!

There may be a niche market for DTV. But I doubt seriously that I will live to see the last analog station turned off in the United States. Can you imagine the political howl that will be raised – just by the 29 million consumers who bought sets last year – if, as you suggest, immediate obsolescence is forced upon them? Get real!

GERALD R. PROCTOR

#### Freezeframe winners

March Freezeframe:

Name this famous broadcast landmark, photographed in 1967, and what important industry event took place in the city that year.

The photo shows the twin towers of Marina City, home of WBKB (Channel 7) and WFLD (Channel 32), in Henry Ruhwiedel Murray Bevitz, MBA

#### April Freezeframe:

What camera company made the "Polychrome" color camera? What feature made it unique?

Several readers answered correctly that Sarkes Tarzian made the "Polychrome" color camera. Fewer correctly guessed that the feature that made it unique was that it offered users a choice of pickup tubes. Users could choose Plumbicon or Vidicon tubes.

Winners:

Murray Bevitz, MBA

Charlie Sears

Floyd H. Miltz

Gary W. Blievernicht, Michigan State

University

Wilson Louis Brown

#### May Freezeframe:

Name this famous broadcast transmission site. The photo was taken in 1967.

The site was Mt. Wilson outside of Los Angeles.

Winners:

Sally Rich, Dielectric Communications Stuart Jagoda

Todd R. Loney, Electron Dynamics

Karl Sargent, California Oregon

Broadcasting Stan Amster

Stan Amster

Philip S. Angerhofer, ABC Matt Brown

RF

**MEDIA PLATFORMS** 

# WHEN THE ANSWER HAS TO BE YES.

 Dpen architecture
 Hundreds of applications
 Proven reliability
 Scaleable to hundreds of channels

✓ Any format: SD, HD, DVCPRO

If you're thinking about video servers, ours should be the first that come to mind.

We have the broadest product line, the largest installed base, and the highest levels of customer support and systems expertise available. And we're the only company that does.

Whatever your needs, our Profile® XP Media Platform can handle them—from production, playout, and online repurposing to SD and HD output. It supports more third-party software, more networking topologies, and more standardsbased file-exchange formats than any other platform. The Profile XP Media Platform is also the foundation of our Thomson Grass Valley open SAN installed in leading media facilities worldwide. And it's tightly integrated with our Thomson Grass Valley Digital News Production Solution to make your newsrooms as efficient as possible.

With the industry's highest level of server- and newsrelated research and development, we can make your server investment the centerpiece of a far-reaching digital transition plan. And we've got the design, installation, and support expertise to roll it out smoothly. So you'll never have to take no for an answer. To learn more, visit **www.thomsongrassvalley.com/servers.** 



The most watched worldwide

Solutions for Broadcast, TV/Film Production Professionals



#### www.broadcastengineering.com

# Download

Little "i

BY CRAIG BIRKMAIER

hatever happened to iTV? Better yet, what is it?

The big "TV" part is easy to grasp, but what does the little "i" designate?

At the height of the dot.com craze, that little "i" became a fashionable way to indicate that a product was linked in some way to the Internet. Long before the Internet wave crashed upon the landscape of our emerging digital world, however, the little "i" was used to designate what many felt would become the next big thing for the big "TV"... interactive! Then the Internet crashed the iTV party.

Interactive TV is not a new idea. You might even say it has touched the life of this author since childhood and throughout his professional career. The first truly interactive television program, "Winky Dink and You," aired from 1953 to 1957. The interactive element of the children's show was created through the use of special plastic sheets that a child could attach to the television screen and draw on with crayons. Yup, this was my first experience with "color" TV.

iTV surfaced again in Columbus, OH, in 1977. Warner Communications'

Qube, offered thirty channels of television divided equally between broadcast, pay-per-view and original interactive channels. Although Qube's innovative programming was quite popular, it was not a sustainable business model because of the high costs of its set-top boxes and other equipment.

By the early '90s, as the transition to digital television moved to the center of my journalistic radar screen, iTV surfaced once again. The cable industry was gearing up to turn the big "TV" into a



much too soon, but it did provide Time Warner with valuable research, which has led to the development and recent deployment in multiple markets of a new video-on-demand (VOD) service dubbed iControl.

The timing of the FSN experiment was ill-fated at a fundamental level. A videotape given to the press at the gala premiere set the stage:

"The benefits that the full-service networks will be offering to cable subscribers are essentially three elements: choice,

# The benefits that the full-service networks will be offering to cable subscribers are essentially three elements: choice, control and convenience.

big business opportunity. In 1994, I attended the gala premiere of the Time Warner Full-Service Network (FSN) prototype in Orlando, FL. FSN was the world's most sophisticated and expensive interactive television test bed, offering interactive shopping, games, sports, news and an electronic program guide, as well as movies on demand.

The FSN concept proved to be too

Bringing the theater home **Consumers flock to the Home Theater in a Box** 

control and convenience. You're going to have greater choice of what you want to watch. You're going to have much more convenience in that you'll be able to watch it when you want to watch it. And it will give you greater control because you'll have more options, more things to do, such as shopping or play games, that will allow you more time to do other things that you'd like to do."

But what was Time Warner really saying? We are going to control your choices and collect a toll for everything that takes place on our networks.

What really happened with respect to these critical elements of the business plan?

Regarding choice, DBS burst onto the scene, offering the advantages of being digital and offering more choice than cable. And the Internet's World Wide Web rapidly evolved into a powerful standards-based platform for interactive communications.

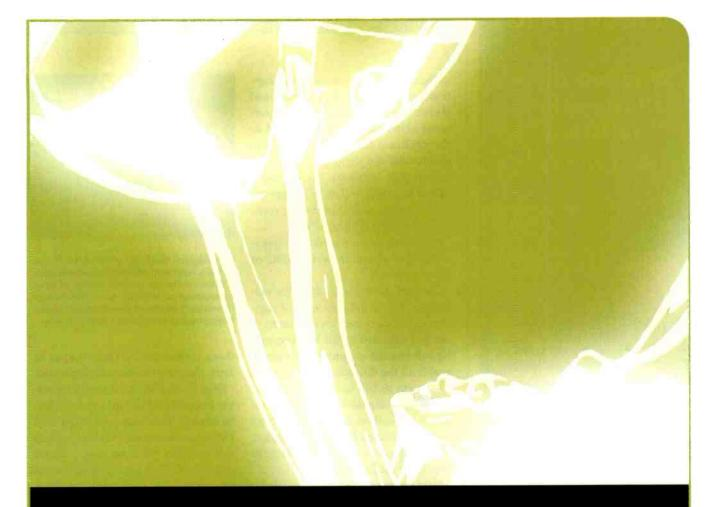
Regarding control, the ability to manage and control your digital media experiences is moving to the edges

# FRAME GRAB A look at the issues driving today's technology

Year	Unit sales	Sales (in \$ millions)	Average price
1998	784,000	\$224	\$286
1999	806,000	\$229	\$284
2000	1,157,000	\$331	\$286
2001	2,250,000	\$765	\$340

SOURCE: Adams Media Research

www.adamsmediaresearch.com



## ONE SERVER. UNLIMITED OPPORTUNITIES.

#### SEE HOW EMMY AWARD-WINNING TECHNOLOGY WORKS FOR YOUR TELEVISION ENTERPRISE.

One SeaChange Broadcast MediaCluster has the power to manage all of your video content, while providing boundless opportunities for its use — for thematic channels, regional broadcasts, web-casting, and more. In fact, the industry recently recognized the Broadcast MediaCluster with an Emmy for "outstanding achievement in technological advancement."

What makes this server so advanced? The Broadcast MediaCluster play-to-air system combines mind-boggling storage capacity, multichannel flexibility, and sophisticated software management with the industry's only "single copy" 100% fault-resilience. Which means that just one SeaChange MediaCluster server protects your digital content more effectively than two competitive servers. So it provides unlimited opportunities and outstanding economy for your television operation. The future of television certainly looks bright.

#### 0

C

#### www.seachangeinternational.com

©2002 SeaChange International Inc. 124 Action Street, Maynard: MA: 01254 phone: 978-897-0100 fax: 978-897-0132 All rights reserved MediaCluster is patented, and is a registered trademark of SeaChange International, Inc



One Server. Unlimited Opportunities.



Why not do as all the other satisfied customers?

#### FIBEROPTIC TRANSMISSION

E/O & O/E
Converters / Embedding
GYDA System Controller
Wavelength Transponder
Datacom Interfaces
Point-to-Point
WDM, CWDM, DWDM
SDI-DVB/ASI-HD format

#### Flashlink



Routers from
16x2 to 128x128
A/D & D/A converters
Distribution Amplifiers
THOR Router
Management System
PAL-SDI-HD-Telecom
format

VIKINX



Available sizes: RGBHV 8x8 and 3x YC 8x8 and 8x4 All configuration ar available with Stereo Audio

## MEDIA SOLUTION

R	400 MHz Bandwidth	
	Space Saving 19"-3RU	
	Frame, only 35mm	
	deep	
	Professional Front	
	Key panel	
	Audio breakaway	
e	Salvo Editor (Preset)	
1.	Multi Panel Interface	
-	<b>RS-232 Serial Interface</b>	
	and the second se	

## Network Electronics US

www.network-electronics.com Toll Iree; 866 928 44 33 email: ussafes@network-electronics.com

# Download

of the network, the point of consumption, not a big server in a bomb-proof shelter under a mountain. The personal video recorder has emerged as the appliance that will enable you to watch what you want, when you want to watch it, although the big cable MSOs still believe that VOD services in thousands of headends can compete effectively with the PVR.

Regarding convenience, the question is for whom: the cable MSO or the consumer?

Consider the following from the videotape: "This world-class team of engineers, designers and programmers is charged with writing the FSN's operating software; the computer code that will enable all the different components of the system to talk to each other. Every person or company who wants to create an application for the Full-Service Network will use this common language. And developers will follow a style guide created by the FSN team."

How convenient. The ongoing desire of cable MSOs to control the customer



Sky Digital, the DBS service for Great Britain, has been offering interactive enhancements for a wide range of programming for several years. This image illustrates some of the interactive enhancements for sports programming.

those envisioned by Time Warner in 1994. There are two contributing factors.

First, the cost implications for the settop boxes (STBs) needed to access digital services. The boxes used in the 1994 FSN experiment were Silicon Graphics workstations that cost about \$5,000 each. Moore's law has trimmed the cost to support iTV applications to about \$100, but that's \$100 more than the

# iTV is alive outside of the United States, but it would not be honest to say that it is thriving.

and collect tolls for every transaction on their networks ran headlong into the wild world of the Web. Content producers faced the prospect of creating different versions of their applications for every proprietary system vs. the global reach and open standards of the Web.

Faced with the challenge from the DBS "Death Stars," cable was forced to invest in a \$50 billion upgrade of their distribution networks to support digital services. One of the most positive aspects of these system upgrades is the ability to offer broadband Internet connections alongside digital TV programming, including two "low-overhead" interactive applications – the Electronic Program Guide (EPG) and VOD.

Cable systems – especially those here in the United States – have largely ignored the opportunity to use their digital transition to launch new iTV services such as cable systems are willing to invest today.

One major reason for the reluctance to invest in more capable STBs is the second factor. Cable MSOs are charging on average about \$40 per month for a broadband Internet connection, and the customer usually pays for the cable modem.

So for now, instead of iTV, cable systems are offering the Internet and digital TV.

#### Where are the deployments?

iTV is alive outside of the United States, but it would not be honest to say that it is thriving. The problem is all too familiar. The business today is still dominated by proprietary solutions, even as standards have emerged from Europe's Digital Video Broadcast group (MHP), and the ATSC (DASE) and Open Cable (OCAP) here in the United States.

# Precision has a name...

**ROHDE&SCHWARZ** 

# **EFA Model 53** 8VSB TV Test Receiver

## Specifications:

 Model 53 [4.5 ... 1000 MHz, -72 ... +20 dBm] (w/ option EFA-B3, RF Preselection)
 Simultaneous Decoding & Measurement

•SMPTE 310 Serial Output •6 MHz SAW Filter

## Measurements:

Level
Pilot Value +/- .1 Hz
Carrier Frequency
BER, SNR, MER, EVM
FCC Shoulder

ROHDE & SCHWARZ, INC. 7150-K Riverwood Drive Columbia, MD 21046-1245 Phone: (410) 910-7800 Fax: (410) 910-7801

## Displays:

Ghost Pattern
Frequency Response
Constellation Diagram
Amplitude/Phase Response
Spectrum Display

Ask About Our Divide by 12 Ownership Program

EFA Family of

Television Ťest Receivers

http://www.rohde-schwarz.com

## www.broadcastengineering.com

# **BEYOND THE HEADLINES**

Several years ago the prospects for iTV looked promising. Several U.S. broadcasters tested the waters using what has become known as the twoscreen approach to iTV; a traditional TV for the video program and the Internet for the interactive application.

Download

The two-screen interface was an outgrowth of a phenomenon discovered by accident. Several TV networks noticed that when they displayed a Web URL during a live broadcast it would cause a huge, almost instantaneous spike in Web surfers accessing the Web site. How could this be? These people were watching TV, right?

Not exactly. A little research revealed that up to 40 percent of the TV audience was surfing the Web while watching TV.

But the two-screen approach is far from optimal. Real iTV enthusiasts are longing for the day when it will be possible to deliver the program and the interactivity to the big "TV" screen. During the era of irrational exuberance in high tech, before the dot.com meltdown, significant investments were being made in iTV. As is often the case with emerging technologies, the major players opted for the development of proprietary solutions in the hopes of gaining control of the emerging markets.

As the new millennium dawned, I was touched once again by iTV, participating in a series of conferences that brought together the community working to deliver iTV to the masses. The first iMIX Conference in April of 2000 was upbeat; participants were optimistic about the future. By the time the third iMIX conference took place in March of 2001, the mood had turned sour. The question on the tip of every participant's tongue was "Where are the deployments?"

The answer was a deafening silence. When the high tech bubble burst, iTV was placed on the back burner. Challenges to the dominance of the lean back big "TV" business model had been dealt with. The big "TV" content producers and distributors boldly proclaimed that they had given iTV a close look. They noted the high cost to enhance TV programming with interactivity and questioned why anyone would want to interact with most programs.

Meanwhile, the Internet has been characterized as a major threat to the future of Hollywood, the music industry and broadcasting. It is portrayed as a haven for pirates who will share perfect copies of digital media content. It is a threat that MUST be controlled.

Craig Birkmaier is a technology consultant at Pcube Labs, and hosts and moderates the OpenDTV Forum.



Send questions and comments to: cbirkmaier@primediabusiness.com

# when one shot is all you've got ... trust fiber



#### ANY DISTANCE, EVERY SIGNAL, ALL THE TIME.

The new CopperHead <sup>™</sup> Fiber Optic Camera Link sends and receives all camera signals over a single, rugged, lightweight fiber optic cable. Just snap the transceiver between your camera and battery, and you've got everything you need for a live remote:

FROM CAMERA TO BASE • Program Video • Return Video

• Return Audio (IFB)

Auxiliary Video

Black Burst/

• Tally/Call

- Program Video
   Two Audio Channels
- BI-DIRECTIONAL
- Intercom
- Remote Camera Control
- Auxiliary RS-232 Data

Be assured of crystal-clear signals at any distance, without hum or interference. Get on the air quickly and reliably. On time, every time.

— CopperHead<sup>™</sup> mounts to:





#### **NOVEMBER 2002**

# The Fastest Alternative in the World!

NEW EDITION

The new DV 15 Fluid Head is the perfect combination with any digital ENG camcorder. It is yet another example of Sachtler's proven quality being used to support the new generation of cameras. And with its central locking for immediate leg release, the new Hot Pod CF is the fastest tripod in the world. Its maintenance-free pneumatic gas spring effortlessly lifts the camera over six feet high. So why wait? Optimize your equ pment now. With Sachtler!


www.sachtler.com





55, North Main Street Freeport, N.Y. 11520 Phone: (516) 867 4900 Fax: (516) 623 6844 email sachtlerUS@aol.com

3316, West Victory Blvd., Burbank. CA. 91505 Phone: (818) 845-4446 set your ideas in motion!



Note that the start of the competition with AIRO – the most flexible and scalable Windows<sup>w</sup> 2000 based automation solution from Odetics, the leading supplier of multi-channel automation systems worldwide. The AIRO Automation System for reliable broadcast automation. Now, more than ever before.



Your Partner For Proven Broadcast Solutions

## CASE STUDY

#### KWCH-TV Wichita, Kansas

Company Name: KWCH-TV

Headquarters: Wichita, Kansas

Number of Stations: KBSD-TV, Dodge City KBSH-TV, Hays KBSI, Goodland Local Cable Channel

Critical Needs: Multi-channel operation CentralCasting configuration Total automation Flexibility of control to support live broadcasts



Don Vest, Chief Engineer

Five years ago, Don Vest, Chief Engineer at KWCH-TV in Wichita, Kansas knew facility improvements had to be made. The station needed a flexible automation solution that combined the power of disk-based media storage systems with the reliability of tape-based technologies. As a result, the station chose Odetics Broadcast to help transform its broadcast operations from its single channel, mostly manual master control to a fully modernized, multi-channel automated broadcast facility. "We chose Odetics because they demonstrated a better understanding of how a television station is programmed and operates," says Vest. With Odetics' AIRO™ Automation System, KWCH has been able to extend its capabilities from controlling one station to three others in the Western Kansas area.

Since 1996, KWCH has taken advantage of the scalability and adaptability offered by the AIRO system to meet the station's increasing channel requirements without adding complexity or additional staff. The latest upgrade included integrating the addition of a new AIRO system with their existing AIRO system. "Odetics delivered the capability to merge the media database in the two systems so it would operate as one – this has made a big difference in our

capabilities," adds Vest. "This gave us an eleven channel system – eight channels in the new system using MPEG-2, and three channels in the previous system using JPEG."

With AIRO, KWCH is also able to control four stations from one central location and with one operator, all running a different playlist. "This has had a great impact on decreasing the switching errors and improving the technical quality of the commercial spots. Thanks to AIRO, discrepancies reported by the Western Kansas stations have decreased from two pages a day to maybe a single entry" explains Vest.

The AIRO system also gives Vest the flexibility he likes. "We can break away from the combined control, bring in extra operators and run each individual station as a standalone, or even combinations of stand-alone and combined control. And we can do all this while at the same time running a totally separate channel on cable that is virtually unattended."

Where is Vest looking now? "Expansion, expansion, expansion. I'm ready to work with Odetics to continue to expand the AIRO to program our DTV channel."

get on



#### www.broadcastengineering.com

# FCC Update

# Politics

BY HARRY C. MARTIN

fter coming down hard on the electronic manufacturing industry for foot-dragging on DTV, the FCC, in this election year, has declined to take action on a number of controversial and longpending DTV issues. It had been anticipated that the Commission would, during its September meeting, address at least some of those issues, which include multichannel must-carry, satellite carriage, cable tier digital programming and the quality of the digital signal as carried by a cable system.

The Commission's reluctance to act is rooted in politics. There is wide disagreement among Chairman Powell and his three fellow commissioners about how the Commission should proceed on digital must-carry.

When the commissioners will look at these issues is anyone's guess. Most likely, they may wait until well after the November elections, when the composition of the new Congress and its telecom subcommittees becomes clear.

In the meantime, Representatives Billy Tauzin (R-La.) and John Dingell

#### Dateline

The next FCC deadline for television broadcasters is Jan. 10, 2003, when quarterly problems/programs lists must be placed in stations' public files and Forms 398 (children's program reports) must be filed with the FCC. The deadline for NCE-TV stations to complete their DTV buildouts is May 1, 2003. All stations must file biennial ownership reports in 2003 on the

anniversary of their renewal application filing dates. The television renewal application cycle will begin again in 2004. (D-Mich.) circulated a draft bill that would require broadcasters to begin digital-only broadcasting by Dec. 31, 2006, regardless of the number of digital sets in service in any community. At the present time, broadcasters are subject to a Dec. 31, 2006, deadline for final transition from analog to DTV-but that deadline is subject to an exception which provides that there be at least 85



however, prospective participants in FCC auctions are required to certify under penalty of perjury that they are not currently delinquent on any hontax debt owed to any federal agency. If you are currently in default, you cannot participate at all in the auction. If you are a "former defaulter" who has since cured your outstanding delinquencies, you may participate but you have to pay

The FCC has declined to take action on a number of controversial and long-pending DTV issues, and it's anyone's guess as to when the commissioners will look at them.

percent digital use in any market before stations in that market would be required to convert to digital. Under the proposed legislation, that 85 percent litmus test would be removed and Dec. 31, 2006, would be an absolute dropdead date not subject to any exemptions.

Tauzin has been an outspoken critic of the broadcast industry for failing to move more quickly to implement DTV and make more DTV programming available. To many, though, the Tauzin-Dingell approach is another example of the government trying to force a consumer-driven industry to move forward when there is clearly little or no consumer demand, particularly in a very weak economy.

#### Regulatory fee delinquencies mean big problems

A little-known consequence of making late regulatory fee payments is worth highlighting.

The hefty 25 percent late payment penalty that the FCC assesses on regulatory fee payors is a strong incentive to get those payments in on time. In addition, 150 percent of the upfront payments that would otherwise be due.

One auction participant recently became all too familiar with these provisions when it received a notice that a regulatory fee from last year had apparently been received by the FCC one day late. The licensee wanted to dispute the 25 percent late fee, which was assessed by the FCC on the eve of the auction. The late fee involved was only a few hundred dollars, but the applicant had to pay the disputed fee in order to be eligible to participate in the auction. Then, adding insult to injury, it had to make an additional 50 percent upfront payment because it had taken on the status of a "formerly delinquent" payor. In some auctions, this add-on to the upfront pavment could amount to thousands or even millions of dollars, even though the late payment at issue was only a hundred dollars. RF

Harry C. Martin is an attorney with Fletcher, Heald & Hildreth PLC, Arlington, VA.




Send questions and comments to: harry\_martin@primediabusiness.com



### If you're talking broadcast, you're talking on RTS.

**Flexibility** — Whether your system has 8 users or 800... whether you're on one system or 30 trunked together, we've got you covered. **Connectivity** — RTS is compatible with systems that use twisted pair, coax, fiber, ISDN, VOIP, LAN, WAN or no wires at all. **Variety** — We have the widest variety of user stations in the industry; desktop, rackmount and custom units, now available with your choice of 4-, 6- or 8-character alphanumeric displays.

Call Toll-Free 877-863-4169 today or visit our web site www.rtssytems.com



RTS - innovative solutions for broadcast professionals for over 30 years.

# **Business Models**

# Making money with DTV

BY KENNETH HELPS

he United States has about 70 million homes receiving cable TV and about 15 million homes receiving satellite TV. Over the next 10 years the entire world will switch to digital TV broadcasting. The drivers for switching to DTV are: consumers, politics, and television broadcasters gaining from cost savings on bandwidth, greater business opportunities and potential for greater revenue streams.

Digital interactive TV is now entering a new phase in its development. Much of the experience thus far has suggested that the initial walled garden services are not being used as much as expected. There is still inertia about shopping and banking through the TV – as the TV remains primarily an entertainment medium. This has increasingly led broadcasters into trying to understand where the revenue is going to come from, and indeed, how we are going to make money with DTV.

Certain programming such as "Big Brother" and Wimbledon sports broadcasts have started to change the picture of the types of services that are generating revenue, and a profile of the type of viewers adopting these services. Studies have found that viewers will interact with programs provided that the interaction is under their own control and choice. Informational enhancements allow viewers to receive information on demand about the program. Viewers also like to use the interactive enhancement to "play" along with the program and provide answers to poll questions or vote.

## Enhanced TV as a revenue generator

Enhanced TV allows viewers to activate via remote control on-screen information that is displayed alongside the program. It also displays such items as program-related information and advertising messages.

Broadcasters' first steps into enhanced TV have enabled us to see how different channels and different categories of programs are utilizing this new functionality. There are those looking to enhanced TV to increase program and channel revenues. Many

# Studies have found that viewers will interact with programs provided that the interaction is under their own control and choice.

levels of interactive usage, bringing in large audiences. Various applications like interactive ads, Web TV, and interactive games, sports and weather are also in demand.

There have been a number of comprehensive studies of viewers' attitudes in regards to the wide array of iTV services and applications. The industry is starting to build a composite are looking to engage the viewer directly, to find out something from them that feeds back into the program; others want to provide some sort of gaming and added-value entertainment to the program.

Game shows appear to be one of the most obvious examples of how enhanced TV can be employed. As viewers, how often do we think we know the correct answer, or believe we would have triumphed where others failed? Gambling, game play and voting will be some of the key models of enhanced TV.

It's been no real surprise that kids are early adopters of new technologies. In fact, Nickelodeon has been using enhanced TV to try and ascertain what type of programming kids want to view. Viewers were allowed to vote on a choice of programs every half hour to determine what was shown next on the channel.

Kids were given different methods of voting for their favorite program. In addition to voting via interactive TV, they could vote by telephone or online at the Nickelodeon Web site. Their aim was to increase viewer retention through interactive content and ultimately lead to increased revenue. Nickelodeon found that during the week more than 290,000 votes were cast via the remote control, while 180,000 were cast via the telephone and 60,000 via the Internet.

Music has been another area with experimentation in iTV. MTV has tried several ideas, from generating revenue via phone lines to posting updates and hosting competitions. MTV plans to launch a full 24-hour enhanced TV service in the first half of next year, with ambitious plans for t-commerce and creative interactive sponsorship opportunities.

#### What will drive revenue?

The reasons for adopting digital TV center around the desire for more and better channels and programs, and improved picture and sound. Interactive services such as Web access, e-mail and home shopping are primarily seen as additional benefits, not core reasons for adoption. This is not to say that

0



#### Careful. Other stations might get jealous.

Speed. Quality. Flexible workflow. From acquisition to air, you can have it all with Avid. Of course, your competition might not be too happy about it. For more info, visit www.avid.ccm or call 800 949 2843.



# Business Models

interactive TV won't play a more prominent role in the future.

With enhanced TV, the industry is starting to build a more composite picture of the key reasons for wanting to interact. One study reports that the main drivers for using interactive features include increased involvement in programming, a motivations behind iTV service consumption. Having the opportunity to vote and express personal qualities through quizzes and text messages are emerging as the key themes of interactive TV. In order to attract new users and lead to a gradual change in user television behavior, iTV applications should be simple, relevant and avoid

## The reasons for adopting digital TV center around the desire for more and better channels and programs, and improved picture and sound.

need for information and updates, and the need to improve enjoyment of linear programming.

These factors are endorsed by the findings of a report from Van Dussledorp & Partners. Audience patterns reveal that participation and direct involvement are important complex content and interfaces. Successful iTV applications that will deliver revenue have to offer highly entertaining content with broad market appeal through intuitive interfaces.

Digital TV can offer the consumer better quality pictures, sound, interactivity and a greater choice of television channels. The technology gives the broadcaster more bandwidth, thereby offering opportunities to broadcast new PPV channels targeted at specific audiences, such as MTV and the Medical Channel. Adding iTV capability further allows targeted advertising to specific population demographics and regions.

Broadcasters need to start working together with technology companies to harness and understand what is possible with this new digital TV platform. Because DTV is a combination of computer and broadcast technology, the possibilities for new ideas appear to be endless. To be successful, broadcasters are going to have to rethink their current broadcast model. However, thinking outside the box will result in greater options and more revenue than ever before.

Kenneth Helps is the corporate director of Cabot Communications, <u>www.cabot.co.uk.</u>



# He finds bones other dogs can't.



He's our Digital Watchdog™, just one of over 23 different digital audio test, analysis and measurement tools built into the new Digital Audio Toolbox™. His job is to find and identify errors in a digital signal over any time period.

Like any faithful pet, he will watch the signal diligently for up to 24 hours. He's smart too - he will correctly identify 6 different error types in a digital signal, including CRC, Signal Lock, Biphase, Eye Pattern, Validity and Parity errors.

So while he won't fetch your slippers or the newspaper, he will become your best friend when it comes to precise digital audio analysis.

#### Now you can <u>hear</u> digital.







Boulder Colorado • 1.888.433.2821 • www.HearDigital.com

# Announcing a technological breakthrough: A serial digital interface audio video delay.



Delaying everything for up to 10 seconds is as easy as pushing a button. Delaying everything for as long as an additional 20 seconds is also an option.

The new D1 Pipeline is Prime Image's popular Pipeline audio/video delay device, but with a serial digital interface. D1 Pipeline features 10-bit video processing, with primary as well as an auxiliary/alternate video input. Audio processing is 24-bit, with four channels in and out; select AES/EBU, digital or analog. Four auxiliary/alternate audio channels (also AES/EBU, digital analog) can be switched with, or independent of, auxiliary video. All that, in a rackmounted unit just 2U high.

D1 Pipeline. It's about time — delaying it, utilizing the latest high-speed computer technology.



The Digital Video People Tel (408) 865-6519 Fax (408) 926-7294 www.primeimageinc.com

# **Transition to Digital**

# Video compression

BY MICHAEL ROBIN

visual information source requires a transmission or storage medium to convey its message to the observer. The fidelity of transmission and reproduction of the message is closely related to and dependent on the available medium capacity and the manner in which it is used. In the digital world the medium capacity is expressed in bits per second. Sometimes it is erroneously expressed in MHz.

The goal of digital video compression is to represent an image with as low a bit rate as possible, while preserving an appropriate level of picture quality for a given application. Compression is achieved by identifying and removing redundancies.

#### The MPEG-2 techniques

The MPEG-2 compression system uses a combination of lossless and lossy techniques to reduce the bit rate. Taken separately, none of these techniques can provide significant data reduction. However, by using the right combination of several techniques, very efficient data reduction systems can be designed. The lossless techniques are:

• Blanking removal: The horizontal and vertical blanking areas are not recorded or transmitted. They are replaced by short sync data specific to



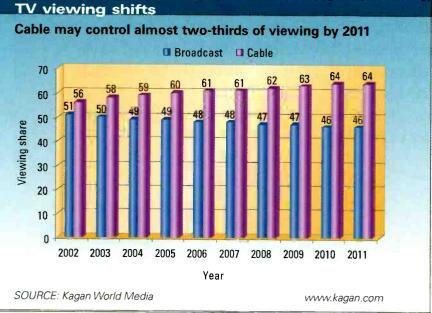
eight vertical pixels (lines) of luminance (Y) and corresponding color difference ( $C_B$  and  $C_R$ ) samples. A block of 8x8 pixels is transformed into a block of 8x8 coefficients describing the signal amplitude at a particular frequency. Essentially, the signal is converted into one value for the DC component and 63 values for 63 frequencies. This process

# Compression is achieved by identifying and removing redundancies.

the application. A Rec. 601, 10 bits per sample, 4:2:2 bit-serial datastream has a bit rate of 270Mb/s. Removing the nonessential blanking data results in a reduced bit rate of 207Mb/s without affecting the picture quality

• Discrete cosine transform (DCT): A mathematical process that converts spatial amplitude data into spatial frequency data. The image is divided into blocks of eight horizontal pixels by

## FRAME GRAB A look at the issues driving today's technology



is equivalent to a spectrum analysis. The coefficients are read out sequentially in a zigzag fashion, block after block. The process is totally transparent.

• Variable-length coding (VLC): Also called Huffman coding and entropy coding. This technique assigns fewer bits to code frequently occurring coefficient values and more bits to others.

• Run-length coding (RLC): This technique relies on the repetition of the same data sample value to generate special codes that indicate the start and end of a repeated value.

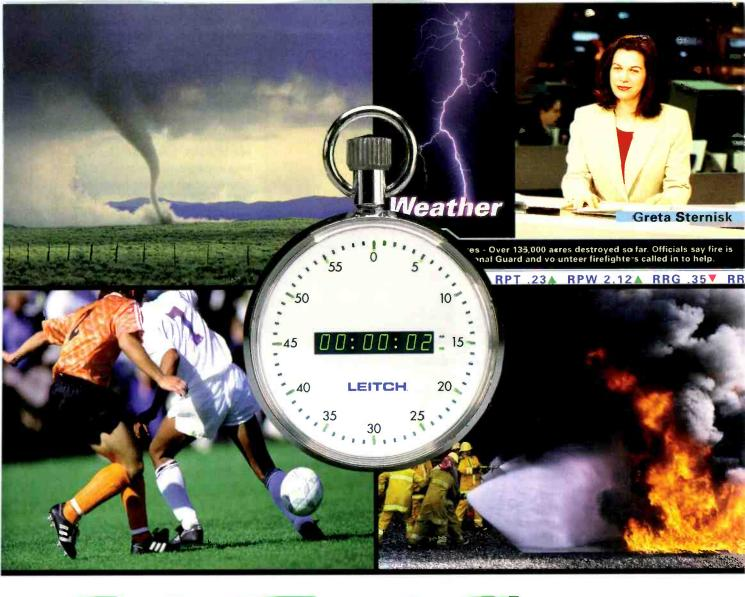
There are two lossy compression techniques:

• Sample subsampling: An effective data reduction method resulting in a loss of picture resolution. It is applied to chrominance signals resulting in the 4:2:0 and 4:1:1 formats. A 4:2:2 bit-serial signal, with a reduced bit rate of 207Mb/s, can be subsampled by reducing the number of bits per sample to eight and adopting a 4:2:0 structure. The result is a 124Mb/s bit rate.

• Requantizing: This process assigns more bits to low frequency coefficient values and fewer bits to high frequency coefficient values.

#### The MPEG-2 data structure

The MPEG-2 data structure is made



# Fastest Time to Air For Breaking News



Introducing Leitch VRNewsNet<sup>™</sup>, a total digital news solution that provides all the tools to take that breaking news from ingest to air before your competition — at a price less than a tape-based system.

VRNewsNet means true shared storage for immediate and simultaneous access to video by multiple users. It means integration with all major newsroom computing systems



including ENPS, iNews and OpenMedia. It means the ability to browse, edit, place voiceovers, review edited content — even write script to the video — all at the desktop. And most important, VRNewsNet means a dramatic improvement in your productivity.

## Make every second count with VRNewsNet.

Call Leitch to request a free DVD.



 Canada +1 (800) 387 0233
 USA East +1 (800) 231 9673
 USA West +1 (888) 843 7004

 Brazil +55 (11) 3151 5093
 Latin America +1 (305) 512 0045

# Transition to Digital

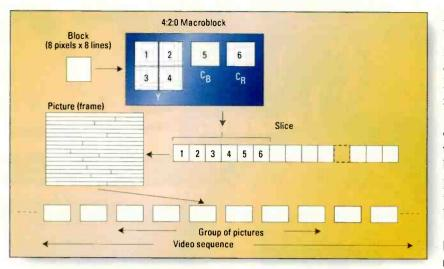


Figure 1. Six layers make up the MPEG video datastream architecture.

up of six hierarchical layers. These layers are the block, macroblock, slice, picture, group of pictures (GOP) and the video sequence. Luminance and chrominance data are separated in 8x8 blocks of Y, C<sub>R</sub> and C<sub>p</sub> values. In a 4:2:0 format, macroblocks consist of four blocks of 8x8 Y values (16x16 pixels) and one block each of  $C_{B}$  and  $C_{R}$  values. A slice is made up of a number of contiguous macroblocks. The order of macroblocks within a slice is the same as the conventional television scan: from left to right and from top to bottom. Header values indicate the position of the macroblock within the picture and the quantizing scaling factor.

The picture is the primary coding unit in a video sequence. It consists of a group of slices that constitute the actual picture area. It also contains information needed by the decoder such as the type of coding (I, P or B) and the transmission order.

The GOP is made up of a sequence of various combinations of I, P and B pictures. It starts with an I picture which provides the reference for following P and B pictures and identifies the point for switching and tape editing. GOPs typically contain 15 pictures, after which a new I picture starts a sequence of P and B pictures.

The video sequence includes a sequence header, one or more GOPs, and an end-of-sequence code. The header contains information about the picture. The video sequence is known as the video elementary stream. Figure 1 shows the makeup of a 4:2:0 video sequence.

#### Intraframe compression

Intraframe (I) or static compression uses a combination of lossy and lossless schemes applied to the information present in the picture itself. As most television systems employ interlaced scanning, there is a temporal difference between the two consecutive fields. MPEG-2 allows pictures to be either a field or a frame, so there can be intrafield coding producing two pictures per frame. I pictures provide only moderate amounts of compression. Figure 2 shows a conceptual block diagram of a compression scheme producing I pictures. The full bit rate SDI 270Mb/s signal (4:2:2, 10 bits per sample) is first reduced to an eight-bit-per-sample, 4:2:0 representation before feeding the compressor. The input signal enters a spatial coder

consisting of a DCT processor followed by a requantizer (REQ). The requantized DCT coefficients are read out in a zigzag fashion. The resulting long sequences of low amplitude, nearzero values are variable-length encoded (VLC) and subsequently run-length encoded (RLC). They are multiplexed with quantizing information and feed a buffer. The buffer controls the REQ to prevent the occurrence of overflow or underflow, and the result is a constant bit rate and variable picture quality.

## Interframe compression and motion compensation

In a moving video picture most of the changes that take place from field to field are produced by an object moving from place to place or uncovering objects and picture area. When a picture area shows no motion, the best predictor for a pixel or block of pixels is the same group of pixels in the previous field or frame. In this case the prediction error will be zero or close to zero. VLC could be applied to reduce the bit rate. If there is motion in a picture area, simple prediction from the previous fields or frames will be incorrect and large prediction error values will increase the bit rate. This problem is solved by using motion compensation. This consists of a search within a confined region of the previous field or frame for the pixel or pixels that come closest to the current input signal. The digital information transmitted or stored consists of coded prediction error values plus the displacement vectors that locate the group of pixels in the previous field or frame. Motion compensation is used for a group of

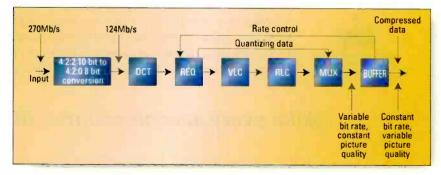


Figure 2. An intraframe compression scheme uses lossy and lossless techniques to produce I pictures with only moderate compression.

MULTI-MASTER FINISHING INCREASES YOUR FLEXIBILITY (LIKE YOU AREN'T ALREADY BENDING OVER BACKWARDS FOR CLIENTS)

# smoke

Speed. Power. And flexibility. Discreet's smoke delivers them all. Taking our industry leading Multi-Master Editing technology one step further, smoke gives you a single system for creating, editing and finishing multiple masters, from 2K to HD to 601. Whatever your client meeds, you can deliver. What's more, you benefit from Discreet's legacy of Academy Award®-winning effects, 3D capabilities and OMFI imports. So let the strength of smoke help you get the job done. And be prepared to bend. But never break.

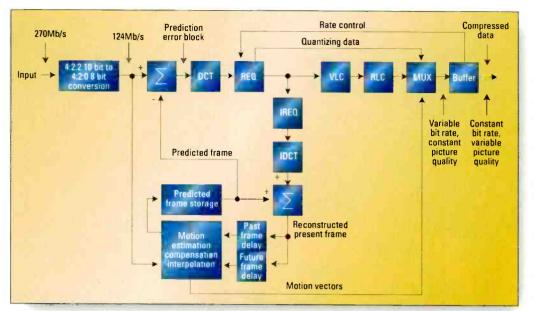
discreet

Call Discreet today at 1-800-869-3504 or visit www.discreet.com

# **Transition to Divital**

#### www.broadcastengineering.com





zero and the bit rate is considerably reduced. If there is a prediction error, it is encoded by the spatial encoder and a motion vector is generated to indicate the correct position of the macroblock. Even if there is a prediction error, the bit rate is still lower than the original so there is a compression gain. However, coding errors can propagate between frames, since a P frame may be used as a reference to future P and B frames.

Figure 3. This interframe compressor generates forward-predicted P frames or bi-directionally predicted B frames.

pixels, commonly a luminance (Y) macroblock consisting of four 8x8 pixel blocks. In most cases it is accurate to assume that all Y pixels, as well as the associated  $C_{B}$  and  $C_{R}$  pixels in a given macroblock, will experience the same displacements from one picture

prediction. The output of the spatial coder feeds a spatial decoder that consists of an inverse REQ (IREQ) and an inverse DCT (IDCT). Its output simulates the output of a receiver decoder and feeds one of the inputs of an adder. The output of the adder feeds a future and a

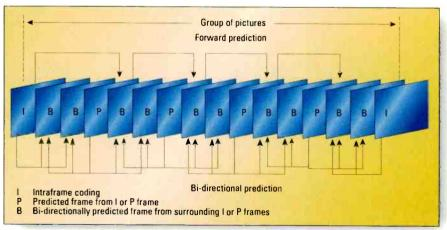


Figure 4. A sequence of frames comprise an MPEG group of pictures (GOP), one of the six hierarchical layers of the MPEG data structure.

to the next.

Figure 3 shows a conceptual block diagram of an interframe compressor. It is a combination of intraframe and interframe encoders and can generate forward-predicted P frames or bidirectionally predicted B frames.

The predicted (P) pictures are coded with respect to the nearest previous I or P picture. The technique is called forward past frame delay. In the case of P frames, only the past frame delay is activated. The motion estimation block compares the present frame with the reconstituted past frame and feeds a predicted framestore. The output of the predicted framestore feeds the second input of the adder as well as the input subtracter. If the predicted P frame is identical to the present frame, the prediction error is The bi-directional (B) pictures use both future and past pictures as a reference. The technique is called bi-directional prediction. In this case both the past and the future frame delay are activated and their outputs are interpolated to generate the bidirectional predicted B frame. This process provides the most compression and does not propagate errors because a B frame does not serve as a reference.

The difference between an encoder capable only of P pictures and one capable of both P and B pictures lies in the available reference picture delays. Forward prediction requires the storage of only the past frame. Bi-directional prediction requires the storage of a past as well as a future frame.

Figure 4 shows a typical sequence of frames making up a group of pictures (GOP). A typical I, B, P MPEG-2 encoder can compress the Rec. 601 270Mb/s bit rate down to 8Mb/s without visible picture impairments.

Michael Robin, a fellow of the Society of Motion Picture and Television Engineers and a former engineer with the Canadian Broadcasting Corp.'s engineering headquarters, is an independent broadcast consultant located in Montreal, Canada. He is co-author of Digital Television Fundamentals, published by McGraw-Hill.



Send questions and comments to: michael\_robin@primediabusiness.com



# IMAGINE A ORLD WITHO CREATIVITY.



TITLE SA

www.mediabysony.com/promedia

Creativity is not just a luxury. It's c way to entertain, educate and inform. At Sony, we appreciate all that you go through to finish the program master. To protect and preserve all your hard work, use Sony Professional Tape. It's co-engineered with Sony recorders, optimizing the performance of both. After all, Sony created most format specifications. And we back our tape with the highest levels of service and technical support in the industry. Perhaps that's why production houses around the world have helped make Sony the most widely used brand of professional tape. For which we have one word. Thanks.

## SONY PROFESSIONAL MEDIA BECAUSE EVERY STORY COUNTS.

© 2002 bony Electronics Inc. All rights reserved. Reproduction in whole or in part without written permission is grohibited. Sony, 4DCAM, DVCAM, Digital Betacam, MPEG 1Mex and Pro DAT Plus are trademarks of Sony. Other trademarks are the property of their respective owners

# **Computers & Networks**



**BY BRAD GILMER** 

synchronous-transfer mode (ATM) is a core telecommunications technology that evolved from analog voice service, X.25 and frame relay. ATM is the evolutionary technology that is best able to fulfill the quality-ofservice (QoS) requirements for today's isochronous applications. It is likely that IP will eventually be able to make similar claims, but there are still issues to be resolved before streaming broadcast video can be easily carried across public IP networks.

Voice networks started as analog transmissions over copper wires using tube-type line amplifiers and mechanical crossbar switches. Such early voice networks had several problems. They were error-prone, expensive to lease and relatively unreliable for transmitting data between facilities. But, at the time, it was the best technology available. With the advent of solid-state electronics and integrated circuits, this service was converted to digital. The use store and forward, error checking, and hop-by-hop acknowledgment. X.25 was the first network technology that allowed customers to pay only for the traffic they generate.

Frame-relay networks are based upon layer-2 protocols, and were originally designed to achieve speeds



speed afforded by the smaller cell size across a nationwide public switched network greatly outweigh the cost of the header overhead.

As its name implies, ATM permits asynchronous networking. This contrasts with networks that use time-domain multiplexing (TDM). Figure 1

## ATM allocates bandwidth fairly and prioritizes traffic based on the needs of the application.

up to 45Mb/s. Frame-relay switches work in round-robin fashion, so they can't service traffic by priority and type. Frame relay also does not provide QoS parameters that establish service guarantees. Finally, frame relay creates switch overhead because frame boundaries are not predictable.

#### **Enter ATM**

ATM, however, differs significantly from these predecessors. It allocates bandwidth fairly and prioritizes traffic

based on the needs of

the application. A full

range of QoS param-

eters are available to

create a Service Level

Agreement (SLA) or

contract for service

across a connection.

This is extremely im-

portant for any pub-

lic network. Also,

ATM has small fixed-

length cells that

switch faster with de-

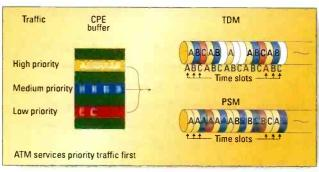


Figure 1. This comparison between TDM and PSM shows how ATM uses PSM to service high-priority traffic first. Image courtesy SBC-TRI.

of pulse-code modulation (PCM) permitted the multiplexing of many voice lines onto a single circuit.

X.25 networks were developed to address the shortcomings of analog networks. X.25 is a layer-3 protocol that guarantees data integrity through terministic behavior. Some may argue that ATM's small cell size is inappropriate for video. They say small cells lead to inefficiency because the ratio of header information to payload is relatively high. This argument is correct in local network installations. But the flexibility and shows that TDM allocates a time slot to each piece of multiplexed traffic on a periodic (synchronous) basis, whereas the prioritized statistical multiplexing (PSM) used in ATM gives higher-priority traffic more time slots based on a well-defined algorithm.

ATM is connection-oriented, although it also provides connectionless protocols outside the network. When operated as a connection-oriented protocol, ATM requires a virtual connection (either a permanent virtual circuit or a switched virtual circuit) before the network can accept traffic. During the ATM setup time, switches allocate bandwidth to the virtual circuit for the duration of the "call." This is another key aspect of ATM for broadcast. An ATM virtual circuit configured with the proper QoS parameters has a guaranteed bandwidth available to handle the video connection.

ATM circuits can handle a mix of traffic types, including voice, data and video. The user requirements for each type are different. With voice traffic, the bandwidth requirement is low (less than 64kb/s) and users can talk at any time. But there is very little tolerance for delay during transmission. Studies have shown that delays over about 250 milliseconds severely impact the ability of people to talk naturally over a voice link.

Data transmissions over ATM can be



# **Deadlines**?



advanced broadcast CG · paint system · image store · motion effects · event sequencer



### **Inscriber VMP Studio**

Inscriber VMP Studio enables artists to create and deliver stunning graphics in a hurry by integrating 5 video tools into one powerful PC-based solution. VMP Studio also includes a revolutionary timesaving template utility designed for fast graphics creation.

Add the Active Texture Option to dramatically enhance VMP Studio CG layouts by making motion video available as a texture on an Inscriber text or graphic object. Incredible results done incredibly fast.

Try out your new deadline assistant today. VMP Studio. Then get ready to relax.

For more information visit - www.inscriber.com

North & South American Sales—26 Peppler Street, Waterloo, Ontario, Canada N2J 3C4 Toll-free:+1.800.363.3400 Tel:+1.519.570.9111 Fax:+1.519.570.9140 European Sales—Zijdstraat 72, 1431 tee Aalsmeer, The Netherlands Tel:+31.297.380930 Fax:+31.297.380939 Asia-Pacific Sales—Level 9, AlG Building 1-1-3 Marunouchi, Chiyoda-ku, Tokyo 100-0005, Japan Tel:+81.3.5288 5237 Fax:+81.3.5288 5111 #Inscriber Is a registered trademark and VMP Studio Is a trademark of Inscriber Technology Corporation. Other product names menioned may be registered trademarks of Inder respective companies. Specifications subject to change withhout notice.

# **Computers & Networks**

based on connection or on file transfer. Unlike broadcast video, ATM buffers computer data and transmits it in bursts when bandwidth becomes available. Bandwidth requirements vary widely depending on the customer and application. Compared to voice or video, data applications generally are much more tolerant to delay, jitter and other network disturbances.

Video traffic, especially video for professional applications, has some tight constraints. The transmission is continuous. Thus, at the output of the network-edge device, data must appear in the proper order and meet video's requirements for delay, jitter and wander. Real-time interactive video requires low delay and tighter error control. Furthermore, if the video is compressed and transmitted at a variable bit rate (VBR), the bandwidth required for video transmission can be highly variable and bursty.

In the ATM world, QoS can specify various service parameters. QoS allows

# ATM service classes:

Constant bit rate (CBR)

- Professional, high-resolution, high-bandwidth video
- Intolerant of cell delay and cell loss
   Variable bit rate real time
   (VBR-rt)

• Video conferencing and lowerquality professional video

- Medium bandwidth, more tolerant of cell delay
   Variable bit rate – non-real time (VBR-nrt)
- Videotape feeds
- Higher bandwidth, no cell-delay concern
- Some cell-loss toleration because of retransmit capabilities of end devices

Available bit rate/unspecified bit rate (ABR/UBR)

Computer data, videophone feeds

 No cell-delay concern, some cellloss toleration because of retransmit capabilities of end devices

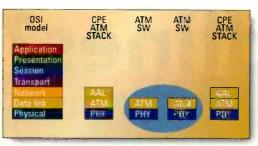


Figure 2. ATM is a layer-2 protocol that specifies the data link and physical layers in the OSI model.Image courtesy SBC-TRI.

the network to support the service needs of different types of traffic. It can accommodate multiple traffic types with differing user requirements over a single infrastructure. It services and prioritizes traffic in the network on a per-virtual-connection basis. There are several QoS service classes, grouped roughly according to user requirements. These include constant bit rate (CBR), variable bit rate – real time (VBR-rt), variable bit rate – non-real time (VBR-nrt), available bit rate (ABR) and unspecified bit rate (UBR). the network interface of the remote application.

ATM cells have a 48-byte payload. To get the user data broken down into these payloads, the AAL contains a convergence sublayer (CS), which provides application-specific timing and control. The segmentation-and-reassembly (SAR) rules break down CS

protocol data units into 48-byte cell payloads (see Figure 3).

There are several standardized ATM adaptation layers. AAL-1 is for realtime, constant bit rate applications. It is primarily used for circuit emulation. Each cell contains an AAL-1 header. For example, AAL-1 can be used to map SDI into ATM. AAL-2 is for real-time variable-bit-rate applications. It is not widely used because most developers have found AAL-5 better suited and less complicated to use. AAL-3 and AAL-4 (connection-oriented and

# Real-time interactive video requires low delay and tighter error control.

#### Layer-2

ATM is a layer-2 protocol. Figure 2 shows how ATM specifies the data link and physical layers in the OSI model. The ATM adaptation layer (AAL) maps traffic into the cell payload. The ATM layer adds control data in the cell header. The physical layer maps cells to transmission media, typically synchronous optical network (SONET) on switched public networks. The cus-

tomer-premises equipment (CPE) takes the network output of a device and, using AAL, maps the data onto the ATM network. Once inside the network, the ATM switches establish connections and route cells using the information in the ATM cell headers. The information is

then extracted from the ATM cells at the other end using ATM customerpremises equipment and presented to connectionless, respectively) have been merged into AAL-3/4 and are primarily used in Europe. They have not been widely adopted elsewhere due to high payload overhead and packet-interleaving complexity. AAL-5 is used for most traffic types other than CBR. It has minimal control-field overhead, and it automatically pads cells to ensure 48 bytes per cell.

The ATM layer appends a four-byte




Figure 3. The AAL layer distributes application data into 48-byte cell payload blocks.

header for address and control purposes. There are two types of ATM cell headers: user-to-network interfaces (UNI)

**NOVEMBER 2002** 

# Digital Audio Within Your Reach



Finally an all-digital audio mixing system that is packed with features at a price that is right for the local TV market and smaller network stations. Max Air includes 96 channels, an easy-to-operate control surface and built-in redundancy. High quality modular digital and analog I/O allows the system to be customized to each facility's exact requirements.

Before you choose your next digital console, take an on-line guided tour at: www.euphonix.com/broadcast or call for a personal demonstration: 1-650-855-0400.

# Be Sure

www.euphonix.com



©2002 Euphonix, Inc. All rights reserved + 220 Portage Avenue + Palo Alto, CA 94306 + Phone (650) 855-0400 + Fax (650) 855-0410

# **Computers & Networks**

## www.broadcastengineering.com

and network-to-network interfaces (NNI). The ATM layer multiplexes cells from various applications (voice, data or video) into a single cell stream for presentation to the physical layer.

The physical layer is comprised of two

resources fairly and predictably for individual connections as specified by their QoS parameters. TM is enforced using traffic policing and shaping, connection-admission control (CAC), and congestion management. TM is one of

## QoS can accommodate multiple traffic types with differing user requirements over a single infrastructure.

sublayers: the transmission-convergence sublayer (TCS) and the physical-medium-dependent (PMD) sublayer. The TCS is responsible for controlling header errors, mapping cells into transport payloads and delineating cell boundaries. The PMD is the specification of the physical connections required by the specific physical medium.

ATM also supports traffic management (TM), which allocates network

the key capabilities that allows ATM to carry broadcast video over public networks. Without it, it would be impossible to guarantee that video traffic would be delivered at a consistent quality across the network, regardless of other traffic loads.

Three key QoS parameters for video service are cell-delay variation (CDV), cell-transfer delay (CTD) and cell-loss ratio (CLR). CDV is the variation in time between when you expect a cell to arrive and when it actually shows up. CTD is the overall delay across an ATM network. This is deterministic and predictable. CLR is the lost cells divided by the total transmitted cells. There is ongoing work in the Video Services Forum to determine the impact of CDV, CTD and CLR on video delivered across ATM networks.

As you learn about ATM, you may feel overwhelmed by three-letter acronyms (TLAs). Fortunately, there is an excellent glossary published on the Internet by the ATM Forum. You can find it at <u>www.dit.upm.es/snh/arhelp/</u> <u>glossaries/atmf/</u>.

Brad Gilmer is president of Gilmer & Associates, executive director of the AAF Association, and executive director of the Video Services Forum.



Send questions and comments to: brad gilmer@primediabusiness.com

# #1 Choice of Professionals Worldwide IDX Lithium Ion ENDURA Battery Systems



There are more IDX Lithium Ion batteries in use worldwide than any other brand.

Award Winning Technology

**Unprecedented Power to Weight Ratio** 

**Absolute Power Solutions!** 





E-50 E 48Wh/96Wh 44

E-50S 48Wh

·0·1



Main Office: 1602 Lockness Place, Torrance, CA 90501 Phone: (310) 891-2800 Fax: (310) 891-3600

Email: idx.usa@idx.tv

Sales Development Office: 19 Spear Road, Suite 203, Ramsey, NJ 07446 Phone: (201) 236-2103 Fax: (201) 236-2131

#### Website: www.idx.tv

# Synergy 100

A Powerful Addition to the Ross Synergy 1 Digital Production Switcher Line

#### Features

- 1 Multi-Level Effects system (MLE)
- New look, high density
   plastic panel
- Classic, tech & sport color schemes available
- 16 digital inputs
- 10 source buttons with shift • "Squeeze & Tease" 2D and 3D
- DVE effects3 axis joystick
- + 3 keyers (2 MLE + 1 DSK)
- 2 chroma keyers
- Ultimatte Insider<sup>™</sup> Matting Device
- 100 memories
- 8 aux buses
- Disk drive
- Advanced DSK borders
- Industry standard editor interface
- Preview overlay
- Fits in a GVG 100/110 cutout
- Free software upgrades from the world wide web
- 3 year transferable warranty
- Upgradeable to Synergy 1

Ross, MLE, Synergy and Squeeze & Tease are trademarks of Ross Video Limited GVG is a trademark of Thomson Multimedia Ultimatte Insider is a trademark of Ultimatte Corporation

# litimatte Insider<sup>m</sup>

WIT

You've been waiting for a switcher like this. A switcher where your hands fall right into place so you can start producing right away. A switcher that is powerful, yet easy to use at the same time.

You want a switcher that works like a switcher for fast paced productions - and also packs a 3D DVE. Two DVE channels for your double box interviews. Built-in DVE wipes for easy transitions. Breathtaking video quality and super-smooth motion worthy of your productions. And a disk drive so you can walk in with your show in your pocket.

You want a switcher that is more than just a toy. You expect big switcher features in a compact package at a decent price.

Here it is. The Synergy 100. Looks great, works great. Come and get it. The stylish Synergy 100 panel comes in a choice of colors - Classic Black, Tech Sliver and Sport Yellow.

ह स्ट्र





Tel: (613) 652-4886 Fax: (613) 652-4425 Email: solutions@rossvideo.com www.rossvideo.com

# **Production Clips**

# Audio FX for video

#### BY ROBERT FRITTS

ound effects are essential ingredients in video production. You can create an entire audio environment in a production by adding sound effects. The easiest way to add sound effects to your production is to use sound-effects libraries. In most cases, these libraries are on CDs that you load onto your digital audio workstation (DAW). In more sophisticated environments, these effects reside on hard drives so you can access them more quickly. Most libraries even have online search engines that allow you to find and download sound effects directly from the library's Web site. There are many different libraries on the market today containing thousands of effects ranging from war sounds like planes, gunfire and marching soldiers, to ambiences like love birds singing, jungle insects and frogs chirping.

#### **Do it yourself**

If the sound libraries don't have what you're looking for, the other option is to record it yourself. People who do this for a living are called Foley artists. Foley effects play a huge role in movies. Footsteps, door slams and a human skull being crushed by a giant monster are just a few of the sounds Foley artists create. One sound-effects library has released a set of CDs containing nothing but Foley recordings. But you can create a Foley studio yourself with some studio space and motocross, surfing, BMX, skateboarding and others. The challenge was to place the viewers on the motorcycle or skateboard, giving them the sensation that they were participating in those sports. This included recreating the sound that a

skateboard makes grinding across a handrail and the sound of surfers gasping for air as a wave pummels them to the sea floor — all in the safe confines of a Foley studio.

#### **Get real**

Designing sounds for documentaries is especially challenging because it is imperative that the sounds be authentic. For instance, when sound designing the battle of Pearl Har-

bor, you cannot use the sound of a P-38 swooping down on the USS Arizona. Every war historian knows that the Japanese Zeros involved in that attack were powered by Mitsubishi engines. These engines and planes have a distinct sound signature, and it's a sound designer's job to recreate that sound. Fortunately, there is a library available that contains the sounds of Japanese Zeros and many

## The job of any sound designer is to be creative.

some common materials such as metal, wood, leaves, dirt and coconut shells, to name a few. The author recently enjoyed recording Foley effects for a DVD surround project. The video consisted of high-impact X Game sports footage of other types of war birds.

Henninger Digital Audio recently finished a documentary on NASCAR for the Discovery Channel. During the shooting phase of production, the sound designer brought microphones and a DAT recorder to a NASCAR event to attain a variety of sounds. The sounds ranged from mono engine revs and tire squeals to mid-side (MS) stereo recordings of race cars going down the back stretch at speeds of more than 150 miles



You can create sound effects for your video productions with a video monitor, a good microphone, ordinary objects and a good imagination. People who do this professionally are called Foley artists.

per hour. As the race cars travel by, the rush of wind that travels past the microphones creates a dramatic Doppler effect. That particular recording has been used in a variety of ways. In one instance, a portion of it was sent prefader to a reverb unit and used for whiteflash video transitions. The sound effect supports the video effect, and transports the viewer from one scene to the next.

Another project was a 30-second TV ad for "Washington Week in Review." The advertising objective was to make the political show sound riveting. The spot opens with a shot of a man sitting on his leather couch eating Chinese food and watching "Washington Week in Review." The subject's room is a large studio apartment with hardwood floors, a fish tank and an open window over the man's shoulder. We started sound designing



#### A Clearer Picture in an Ever-Changing World.

Higher quality. More choices. Optimal reliability. Right where it's always been. At ADC. As the industry leader in audio, video, and data connectivity, ADC has the innovative products and demonstrated expertise to help you keep pace and remain flexible in the ever-changing broadcast marketplace.

Your customers demand crystal-clear signal quality. We help you deliver it. We are committed to designing future-proof patching and connectivity solutions with unmatched reliability. And we control every step in the manufacturing process to ensure your signal quality remains clear and true. Isn't it good to have connections you can rely on? **Contact:** 1.800.227.6143 ext. 425, or visit <u>www.adc.com/broadcast.</u>

CONNECTIVITY / IP CABLE / DSL / OPTICS / SOFTWARE / SYSTEMS INTEGRATION



# **Production Clips**

with broad stokes, creating an ambient base of sound effects and building up the drama as the spot went on. To accompany the fish tank and the open window, our sound-effects library supplied sounds of bubbles and light city traffic. To accompany the television, we recorded the sound track of one of the actual "Washington Week in Review" shows and equalized it. All the sounds were blended with a live hardwood reverb effect to mimic the acoustic properties of the room.

#### **Get unreal**

The next phase of the project was to record the Foley sounds. We needed the sound of the man eating his Chinese food and shifting his position in the oversized leather sofa. We also needed footsteps of an intruder climbing through the window and walking across the hardwood floor, the sound of the intruder removing a picture from the wall to reveal a safe, and then opening the safe. For the safe, we used the sound of a Craftsman ratchet wrench turning backwards. Another effect combinded a whoosh, a cymbal played backwards and water from a faucet being turned off. All of these were sampled into a Kurzweil sampler to control the velocity and timbre of the overall effect. Then we bounced that sound from the sampler to our editor to position it to the timing of the video action.

#### Be creative

The job of any sound designer is to be creative. You must think outside the box and use many different sounds in combination with each other to create and support the video or film. Don't be afraid to experiment. Sample sounds into a synthesizer and cross-synthesize, modify, combine and modulate sounds with each other. Did you ever hear the sound of a digital Beta tape machine being rewound in shuttle mode? Add a flanging effect to that rewound sound

REDEFINED

and you've just created a futuristic sound for space travel. A synthesizer is a powerful tool for any sound designer. It gives you the flexibility to change the pitch, invert the sound and morph that sound into a completely different sound. Today, many of the new generation of DAWs have plug-in effects that add even more flexibility for the sound designer. Teams of designers can work on various scenes of the same movie sharing files and sounds and sending them back and forth to each other, giving the designer more time to be creative.

Always be aware of the sounds around you and how you can use those sounds to create even more amazing sounds. One of the most gratifying things a producer can tell you is that audio is his favorite part of the moviemaking process.

Robert Fritts is a sound designer/mixer for Henninger Digital Audio.

### The Revolutionary New NV5128 Multiformat Router

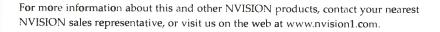
#### The Formats You Need

- 🔶 HD-SDI 👘 🤞 Analog Video
- 🚸 SDI 🛛 🔸 Analog Audio
- 🔹 AES 🛛 🔶 Time Code

**Multiformat Routing** 

#### The Configurations You Want

- 🔶 128 x 128 in only 8RU
- 🔶 Input and output block size of 16
- Rectangular as well as square configurations
- Reconfigure by simply changing modules





NVISION

×

www.nvision1.com

# IS YOUR DTV SERVICE MISSING SOMETHING?

Dolby<sup>®</sup> Digital 5.1 surround sound perfectly completes DTV and HDTV broadcasts. For a small investment in your audio, you get a big payoff: the same dynamic, all-encompassing, surround sound programming your audience already experiences on DVDs, at the cinema, and from premium DBS and cable services.


Outfit your station now with the capability to transmit Dolby Digital 5.1 surround sound—the final piece for your DTV programs. For more information on our products and technologies, including our *Equipping for Surround Sound* brochure, please visit our website.

www.dolby.com/DTVaudio

PRESENTED IN

**DE Dolby** Breaking Sound Barriers<sup>\*\*</sup>

Dolby Laboratories, Inc. • 100 Potrero Avenue • San Francisco, CA 94103-4813 • Telephone 415-558-0200 • Fax 415-863-1373 Wootton Bassett • Wiltshire SN4 8QJ England • Telephone (44) 1793-842100 • Fax (44) 1793-842101 • www.dolby.com Dolby and the double-D symbol are registered trademarks of Dolby Laboratories. Breaking Sound Barriers is a trademark of Dolby Laboratories. © 2002 Dolby Laboratorics. Inc. 802/14021/14344



# The transformation of

BY WRAY WARE WYTY - TY

TVI in Charlotte, NC, has served the greater Charlotte/Meklenburg County since August 1965. It first operated strictly as a department of the Charlotte/Mecklenburg school system, becoming an independent community PBS station in 1983. The FCC mandate requiring all U.S. TV stations to convert from analog to digital transmission led

non-commercial stations, such as WTVI, to prepare for their conversion deadline of May 2003.

While part of the goal was to meet that mandate, station management had a broader vision. They wanted to transform a 1990 vintage single-channel analog broadcast facility into a state-of-the-art multichannel digital facility that would go far beyond merely satisfying the FCC mandate.

There was a keen desire to have a fully functional HDTV and DTV facility rather than just a plain vanilla passthrough network that simply upconverted current analog programming to DTV. The station wanted to be able to originate digitally, live-to-air and edited-to-tape in both DTV and HDTV, with 5.1 surround sound.



The audio control room consists of Dolby-E broadcast implementation, which allows for surround sound throughout the production and broadcast process. Photos courtesyTGS.

The station has always had post-production facilities in Charlotte, serving a variety of outside clients within their funding guidelines. This helps offset the amount of public funds required to maintain an operation without interfering with their main mission of public television. Therefore, any transition plan for the broadcast plant had to also encompass editing facilities that provided full DTV/HDTV editing, complete with 5.1 surround sound production, and allow WTVI to maintain the same level of operations as in the analog world.

Streamlining operations was a key issue in planning for the facility, so as to minimize the need for operational funding from public sources. Automation played a key role in decisions made as the project moved forward, in order to allow the station to easily program multiple channels without staff increases.

Last of all, there was a need for clear documentation – a drawing and wiring database that would assist in making future upgrades and troubleshooting. This was sorely needed, as the analog plant had absolutely no wiring documentation at all. In fact, the edit suites, live audio production room and audio post areas had to be rethought and redesigned to create spaces conducive to 5.1 audio production. HVAC and airflow had to be examined and tuned to minimize noise in several spaces. There were even changes in the studio, as 50 percent of the hard cyc was removed to improve the audio characteristics in the new studio.

Despite these kinds of changes, the desire was to keep the building modifications to a minimum. The entire project was funded by a government grant of ten million dollars, and WTVI wanted to preserve the lion's share of the grant for equipment and systems. To prepare for this project, the station extensively interviewed four systems integrators.

### WTVI's goal was to transform a 1990 vintage single-channel analog broadcast facility into a state-of-the-art multichannel digital facility.

The challenge went well beyond a simple conversion. PBS facilities have a large library of analog material for iTV and other programming, so a large percentage of the existing analog plant had to be immediately converted to digital to interface with the new digital plant. In addition, there had to be the ability to deal with new formats as they might emerge.

In fact, upgradability was a major factor in the design process. This was not just a matter of buying the latest technology. It meant that each technology had to be evaluated for how it could grow, expand and absorb new technologies. Even the wiring layout and flow was carefully considered, making sure it was logical, clear and easily changed as the facility's needs changed. In many cases, the plant was pre-wired for future options to make those transitions easier.

There were acoustical challenges as well. This went beyond just adding acoustical treatments to walls. Choosing an integrator was not simply a matter of determining whether the integrator was capable of this kind of cutting-edge project. They also had to be willing to work with WTVI, not as an expensive turnkey project, but rather as a partnership between the integrator and station staff. In the end, WTVI selected TGS of Chantilly, VA.

Multiple sources of public funding meant that the equipment list had to go out to bid, and so, in conjunction with TGS, WTVI deployed a large public bid with over 1000 line items. After evaluation, equipment was chosen and TGS began their work with the help of the station staff.

Master control is the nerve center of the broadcast plant. Built around the Philips (now Thomson) Saturn master control system and routing, it is designed to be run as a one-man operation, with easy access and control of automation, switchers and routing. Louth automation plays a key role here, allowing one person to effectively stand watch over the multiple channels. During the day, these include four SD channels and, in the evenings, they include one HD channel and two SD channels. Master control is

### **Design team**

#### WTVI-TV:

Wray Ware, chief engineer Tom Green, senior maintenance engineer Brent Kennedy, chief audio engineer Thomas Brunet, maintenance engineer TGS: Joe Hickey, senior design engineer

Willy Halla, executive vice president for engineering

### Equipment list

Thales Optimum liquid-cooled 2.5kW solid-state transmitter Microwave Radio TwinStream 13GHz STL system Discreet fire HD edit system Discreet smoke SD edit system Discreet SD edit system (Edit) Studer D950B live audio console Philips LDK 6000 HD studio cameras **Pixel Power Clarity HD graphics** system Accom Dveous HD DVE Philips Seraph HD production switcher Harris automation system Myers Pro-Track traffic system Sony HDW-700 HD field camera/ recorder Philips SD and HD Media Pool video servers

StorageTek cart archive system Philips Venus router Philips Saturn master control switcher

Philips Dune AES audio router Panasonic D-5, DVCPRO VTRs Sony HDCAM, Digital Betacam VTRs



HDTV editing is built around the Discreet Logic smoke platform, providing full HD capability, while SD editing is done in two rooms using the Discreet Edit system.

in a separate enclosed room away from the noise and activity of the machine core or major walkways, but the glass walls around this room allow touring groups to watch the operation of the station without disturbing the operator.

Studio control is designed to be functional with a logical workflow, and it provides the staff with the equipment they need at their fingertips. Monitor walls are actually Miranda Kaleido feeding four 42-inch plasma displays. This allows easy change of monitor setups for producers and programs, and keeps the monitor count down. The fully functional HD production room includes the Philips Seraph HD production switcher with two-M/E busses, which was chosen for its power and flexibility. There are also graphics and titles created in full HD by the Pixel Power Clarity HD graphics system, and effects built on the Accom Dveous HD and its industry standard user interface. Programs are produced in full 1080i HDTV, and can be sent to air as HD or recorded in virtually any format for use later by the station or clients.

In the studio are four Philips LDK



Studio control is designed to be functional with a logical workflow, putting the equipment the staff needs at their fingertips.

# A NEW BROADCAST LEADER THE AZDEN 1000 SERIES

Recently selected by Ikegami and Panasonic for their new "Slot-in" cameras, the 1000 Series is the result of years of development by Azden in the field of high quality audio for video.

The 1000 receiver is available in the following configuations: 1000URX-AB: pre-assembled with the Anton Bauer "Gold Mount" 1000URX-Si: slot-in receiver for special lkegami and Panasonic cameras 1000URX: basic Azden receiver for all cameras.

- 121 user-selectable UHF channels (723-735MHz), with LCD readout.
- True diversity system with 2 complete front-ends and high-gain antennas,
- Proprietary DLC (Diversity Logic Control) circuitry for reduced dropouts.
- State-of-the-art dielectric filters throughout. for improved image rejection and superior diversity isolation
- High (5th) order filters for improved S/N ratio.
- Multi-function LCD shows channel number, frequency, battery info, AF level, and diversity operation.
- Earphone-out with level control.



Bodypack transmitter (1000BT) with reduced current-drain for improved battery life, is availble with Azden EX-503H, Sony ECM-44H or ECM-55H.

> Plug-in XLR transmitter (1000XT) works with dynamic or phantompowered mics.



147 New Hyde Park Road, P.O. Box 10, Franklin Square, NY 11010 (516) 328-7500 • FAX: (516) 328-7506 E-Mail - AZDENUS@AOL.COM • web site: www.azdencorp.com

1000URX-Si

AZDEN

1000URX-AB

1000URX

FCCE

1000URX

6000 1080i camera, ARRI lighting and QTV prompting, which is fully computerized and controlled from the control room or the studio.

Audio is also a major consideration. Because of the desire to be able to produce 5.1 audio at any stage of production or post-production, WTVI chose to put in place the first broadcast implementation of Dolby-E throughout. From the Studer 950 audio mixer, to the editing capabilities of the full Digidesign Pro-T 24 system, to the wide array of Dolby processing options, surround sound audio is available throughout the production and broadcast process.

There are three editing suites at the station. HDTV editing is built around the Discreet Logic Smoke platform, providing full HD capability, while SD editing is done in two



The studio equipment consists of four Philips LDK 6000 1080i cameras, ARRI lighting and QTV prompting, which is fully computerized and controlled from the control room or studio.

is no longer needed immediately, it is archived to a StorageTek tape backup system, also controlled by automation

# Streamlining operations was a key issue in planning for this facility so as to minimize the need for operational funding from public sources.

rooms using the Discreet Edit system.

As programs and interstitials are completed, they can be stored and played back on a Philips (Thomson) Media Pool six-channel server, controlled via Louth automation. When programming and Avalon software.

The facility uses Harmonic HD and SD encoders for processing, and Thales stream management to groom the signal and add PSIP information. The signal is then sent to the Thales solid-state,



The master control is built around a Philips (nowThomson) Saturn master control system and routing, and is designed to be run as a one-man operation.

e Thales solid-state, liquid-cooled transmitter via Microwave Radio TwinStream radios for transmission on DTV Channel 11.

Great care was taken with the infrastructure. Different color wiring for each signal type is reflected in the final drawings, making followup and troubleshooting easier. The conversion and terminal gear is largely Miranda, ranging from DAs to conversion equipment to the Aquila upconverters. ADC patching boxed the router. Leader and Tektronix test equipment ensures quality control throughout the plant at key QC points.

Detailed pre-planning and engineering minimized problems, and made sure that all of them had fixes before the project was complete. In addition, extensive manufacturer training got staff on track once the systems were in place.

The facility went on air in April 2002, and has far exceeded the simple mandate of the FCC. But more importantly, it has met the larger goals of providing Charlotte with a facility that meets the multichannel challenge, providing up-to-date HDTV production and post-production facilities, and streamlining workflow and improving efficiency.

Wray Ware is the chief engineer at WTVI-TV.





- ANALOG AND DIGITAL ROUTING SWITCHERS
- MASTER CONTROL
- RES SYNCHRONOLS ROUTERS
- CONTROL SYSTEMS
- •PROTOCOL TRANSLATORS
- •*RS-422 ROUTERS*
- CONVERSION AND DA CARDS



35 Pinelawn Road • Suite 99E • Melville, NY 11747 USA • Tel: +1 (631) 845-5020 • (800) 328-1008 • Fax: +1 (631) 845-5023



# **Basics of** waveguide selection

BY DON MARKLEY

ast month, this column discussed some of the fundamental concepts of selecting coaxial transmission lines. That included low-power flexible lines as well as some issues involving high-power rigid systems. It should be remembered that only the most elemental points could be covered in a short article. The actual selection of a large transmission line system is a topic that should be discussed at length by the station engineering staff with their consulting engineer. Look at it this way - the decisions made will directly concern the operating costs of the station for 20 years or more, and have a significant impact on the selection of a transmitter and can well involve an expenditure of as much as \$200,000. When performing that evaluation of the transmission line system, the choice may well be not to go with coaxial lines at all but to move on to the more efficient but costly solution of waveguide.

Waveguide offers the advantages of lower loss and extremely high power handling capability. On the negative side, the cost is higher, the installation somewhat more demanding and the wind load on the tower is usually higher than that for coaxial line. Again, the total analysis and selection process



damage, they will outlast anything else in the transmission chain.

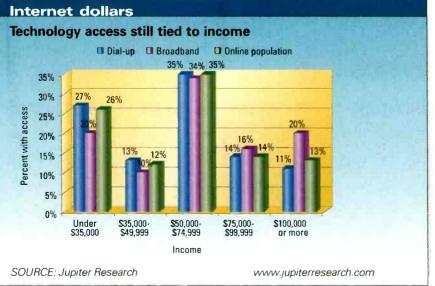
www.broadcastengineering.com

Most station engineers don't really understand exactly how waveguide works. Honestly, it is difficult to explain without digging deeply into some rather rigorous math. In its simplest form, think of a waveguide system as

## Waveguide offers the advantages of lower loss and extremely high power handling capability, but with higher costs and more demanding installation.

must include the impact of the efficiency on the transmitter selection along with tower capability, system cost, system reliability and the real cost of money for the purchase of equipment. Waveguide systems don't use sliding inner connections or wristwatch bands that need to be replaced regularly. Absent external mechanical

#### FRAME GRAB A look at the consumer side of DTV



an antenna that is transmitting the signal into good old free space. In this case, the space isn't really free but is bounded by the sides of the waveguide. Rather than being allowed to freely expand in all directions, the electromagnetic field is contained within the waveguide (hence its name) and is required to radiate only in the direction permitted by the boundary of the walls of the waveguide. At the other end, another antenna is used to receive the energy and couple it to the desired load.

Over the years, numerous configurations have been tried for waveguide, each with its own set of advantages and disadvantages. The most common type is rectangular, both in the mathematics and in operation. All waveguide is capable of operating with different modes of electrical and magnetic field distributions inside the boundaries. Each of those modes normally has a maximum and minimum frequency at which the mode can exist. Those are called the cutoff frequencies of the waveguide. That is, operation will not exist with that mode of field distribution above or below those cutoffs.

# Plays Well With Others

#### **HP75BNC Series**:

>> True 75 Ohm impedance

- >> 50 mi gold plated center pins
- >> Nickel-plated, machined brass shells

HP75BNC Series

#### **AAA Series:**

- >> Only 2 pieces to assemble, saves assembly time
- >> Quickest assembly time in the industry
- >> Optional die-cast handle improves durability
- >> Available in 3-7 pins, black and gold finishes

#### AAA Series

### Front Access Audio Patchbay:

- >> Easy slide-out tray for fast terminations from the FRONT of the rack
  - >> Available in both long-frame or bantam configurat ons
  - >> All jacks are nickel-plated, steel frame, with gold-plated crossbar contacts >> Part of a complete line of audio
  - patchbays, call for details

### Video Patchbays:

>> MVP midsize High Definition version rated at 3.0Ghz
 >> VPP standard High Definition version rated at 2.4Ghz
 >> VPP standard Serial Digital version rated at 1.5Ghz
 >> Available in 1RU, 2RU's, 24, 26 or 32 jacks, terminated, non-terminated, or non-normalled

5555 North Elston Avenue / Chicagc, IL 60630 Phone: 773-792-2700 / Fax: 773-792-2129



Audio Patchb

Normally, the cutoff frequencies for various modes overlap somewhat, which can result in the signal changing its characteristics as it transverses the waveguide. That is not usually something to be desired. It can be a real problem when attempting to couple the energy back out of the waveguide. An example of this is found in large coaxial cables. At high frequencies, the cable starts to act like a waveguide and the apparent cable loss increases drastically. That doesn't really mean that more signal is being lost by normal attenuation - simply that the energy can't be properly removed from the cable by a standard connector. In practical terms, the cable becomes unusable at such frequencies, creating a maximum usable frequency in practice.

The solution is normally to operate the waveguide at a frequency where only the simplest of modes can exist. While not necessarily the best in terms of efficiency, such operation is very stable and is least affected by the minor variations that must occur in any waveguide, whether by expansion or minor discontinuities. frequencies can create real problems in trying to make semi-flexible elliptical waveguide. Primarily, the mechanical problem of making such a large line both flexible and capable of standing the normally anticipated mechanical loads rules out practical construction. However, Myat is now producing an elliptical rigid waveguide for UHF television.

The other non-rectangular waveguides that are popular are the fully round waveguide from Andrew and the truncated elliptical waveguide from Dielectric. Both of those systems work very well with their own advantages. The fully round Andrew waveguide is normally used only for the straight vertical run. Andrew has made elbows but their difficulty doesn't seem to be worth the trouble. The main run, where the most loss occurs, is the vertical portion. Therefore, Andrew transitions from round to rectangular waveguide at the top and bottom of the vertical run. The rectangular waveguide is then either used to connect directly to the antenna or coupled back to coaxial line to the

# All waveguide is capable of operating with different modes of electrical and magnetic field distributions inside the boundaries.

Next is the geometry of the waveguide itself. Numerous combinations have been tried and some have special advantages for special needs. The most common is rectangular where the broad dimension is twice the narrow dimension. This has been varied in similar types all the way to fully square with some waveguides having notches in one or more walls. Those special types have little application in broadcasting and essentially none in long vertical runs. Elliptical waveguide has long been popular in semi-flexible systems for microwave use. With either a smooth or grooved wall, these are easy to install, relatively inexpensive and very efficient. The large size needed for UHF television antenna. At the bottom of the tower, conventional waveguide elbows and sections are used to go into the building to the internal RF plumbing. Based on published data, and theoretically, the totally round waveguide is the most efficient. However, the system efficiency must also include the lesser efficiency of the rectangular waveguide and/or coaxial transmission line at each end. The round vertical run also is a bit better from a wind load consideration than the rectangular waveguide with its flat sides.

In the past, the primary problem with round waveguide has been the rotation of the mode inside the waveguide during the vertical run. As the waveguide expands when heated by the sun, it The Dieletric truncated waveguide allows the transition from coaxial cable or rectangular waveguide to be made in the transmitter room.

tends to decouple the transition at the top, resulting in reflections and ghosts. Andrew has solved that problem by inserting pins across the waveguide. Those pins force the fields to maintain the proper orientation and eliminate the mode change problem.

The truncated elliptical waveguide from Dielectric does make full use of elbows. Therefore, the transition from either coaxial cable or rectangular waveguide can be made in the transmitter room. The complete run then is waveguide for both the horizontal run and vertical run. While the truncated elliptical efficiency is less than for the purely circular, the elimination of the rectangular waveguide for the horizontal run compensates for much of the difference. The truncated waveguide is enclosed in a round cover that brings its wind load down to essentially the same as the round waveguide. The shape of the waveguide, as for rectangular, stops any change of the mode with minor expansion.

The round waveguide does not require tuning in the vertical run, although it is necessary at the transitions at each end. For the truncated elliptical waveguide,

# SATISFYING YOUR REQUIREMENTS, EXCEEDING YOUR EXPECTATIONS.





#### NEW DIGITAL PRODUCTION CONSOLE

Compact console sizes - up to 64 faders and 72 channels
Extremely lightweight and small footprint
Full automatic redundancy for all system DSP cards, control processors and power supplies
All cards and panels are hot-pluggable
Embedded control system works independently of host computer
Up to 24 Multitrack / IFB Outputs
Mix-minus Output per channel
12 Aux busses

Intuitive and easy to learn control surface

4 Stereo/Surround 5.1 Outputs

8 audio sub-groups

Powerful signal processing available at all times

Scalable and providing high levels of redundancy with hot-swappable cards and panels throughout, Sigma 100 is aimed at production facilities that do not require large-format consoles but cannot sacrifice reliability or technical specification. Sigma 100 is available in four cost-effective processing configurations and three frame sizes with a variety of I/O interfaces.

#### CALREC AUDIO LTD. NUTCLOUGH MILL, HEBDEN BRIDGE, WEST VORKSHIRE HX7 8EZ UK TEL: +44 (0) 1422 842159 FAX: +44 (0) 1422 845244 ENAIL: enquiries @ calrec.com WEB: www.calrec.com

NORTH EASTERN USA & CANADA STUDIO CONSULTANTS INC. SALES/SERVICE TEL: (212) 586 7376 FAX: (212) 582 2169 EMAIL: scidoug@aol.com

SOUTH EAST & MID WESTERN USA REDWOOD MARKETING IMC. SALES/SERVICE TEL: (615) 871 0094 FAX: (615) 872 7080 EMAIL: redwood@isdn.net

WESTERN USA TERRITORIES SALES TEL/FAX: (310) 544 8388 EMAIL: jimw@calrec.com SERVICE TEL: (310) 849 8516 EMAIL: pstech@earthllink.net MEXICO

RESPUESTA INTEGRAL, SA de CY SALES/SERVICE TEL: 0052 55 5766 3018 FAX: 0052 55 5794 6378 EMAIL: respinte@prodig:.net.mx SYSTEMS DESIGN & INTEGRATION

tuners are inserted periodically to compensate for minor reflections. Tuners are also used when necessary for rectangular waveguide, especially at or near elbows. That brings up a major point. Waveguide is tuned by distorting it. That is, either a reflection is introduced into the waveguide by inserting a tuning probe or the walls are intentionally flexed by applying pressure to specific points. That indicates the necessity of treating the waveguide carefully during installation. If it is dented, it is mistuned. The system must be installed very carefully to prevent any mechanical damage. That is one advantage of the cover over the truncated elliptical waveguide. The cover is not part of the waveguide electrically and shields the inner part of the waveguide from damage.

Another critical part of the waveguide is the assembly at flanges. The flanges on waveguide are very

carefully machined to make the junctions as smooth as possible. Therefore, the alignment of the flanges is critical. Normally, the proper alignment is accomplished through the use of pins, which are used to force the correct positioning. For optimum performance, the entire installation has to be done with a great deal of care. A careful measurement of the system performance and final tuning is absolutely necessary for the best possible operation.

Finally, the problem of pressurization. No, you can't just hook up the old nitrogen bottle and dump in five pounds or so. To do so will flex the walls of the waveguide, changing the tuning significantly. The best solution to the problem is to use a dehydrator system specifically designed for waveguide. Such a system only applies a pressure of a fraction of a pound. Then, a dump valve is used to let off pressure when the waveguide is heated by the sun. When it cools off at night, the dehydrator adds air to maintain a steady pressure. Remember, it is the effect of the sun on the waveguide that primarily causes pressure change. The power rating of waveguide is so much higher than TV transmitters will provide that the RF has very little effect on the waveguide temperature.

When properly selected, installed and tuned, waveguide systems provide the best possible efficiency, performance and lifetime. If the suits in the front office get too concerned about the price, tell them it is used to carry the heat from the transmitter up the tower to reduce the air conditioning load and expense. That they can understand.

Don Markley is president of D.L. Markley and Associates, Peoria, IL.



Send questions and comments to: don markley@primediabusiness.com



## Go ahead. Edit, design and create *affordably* in 10-bit, uncompressed SDI or HD-SDI.

Native OS X. New for 2002, KONA-SD and KONA-HD are the first uncompressed QuickTime<sup>IIII</sup> capture cards available for Apple<sup>IIIII</sup>'s powerful new OS and Final Cut Pro 3<sup>IIII</sup> editing software. Flexible. KONA's desktop feature turns the video monitor into a second Mac monitor. Create design elements—*live*—right in your video monitor with Photoshop<sup>IIII</sup>, After Effects<sup>IIII</sup>, or even Power Point<sup>IIII</sup>? Real Time. KONA's powerful hardware handles popular effects in real-time, without duration limits, and with minimal RAID requirements. Quality. With direct connections for 10-bit SDI video/6-channel 48KHz AES audio, and 8-, 10-, or 16-bit video codecs by Blackmagic Design, KONA is ready to handle your media at the highest quality level. Future Proof. KONA's hardware is programmable—firmware updates with new effects or features, as they become available, are a simple download away. So go ahead, get spoiled: KONA-SD \$3,295 • KONA-HD \$10,995



800.251.4224 530.274.2048 Grass Valley, California www.aja.com



# With You Every Step Of The Way To DTV!









### Signal Provider

Sencore provides a variety of instruments for those delivering signal to the industry from playing out a stream, to maniforing it for MPEG-2/ATSC/DV3 compliance. They include:

NEW! TMS1780 DTV Investigator NEW! TS53030 Transport Stream Serve NEW! TS1691 Transport Streamer NEW! T51692 Transport Streamer NEW! IRD3384 ATSCReceiver/Decoder NEW! MAP1853 ATSC/MPEG2 DVB/ISDB Ana yzer

## DTV Design

From IC's to complete DTV transmitters, Sencare provides reliable test signals and complete signal analysis equipment. These instruments have become industry standards. They include:

NEW! MAP 1853 ATSC/MPEG2 DVB/ISDB Analyzer NEW! TS1691 Transport Streamer NEWITS1692 Transport Streamer

RFP910 RF Player HD292M HDTV Reference Source

## QA/Manufacturing

Sencore instruments are designed to provide conformance testing to ensure that the digital signal meets MPEG-2/ATSC/DVB specifications.

They include

NEW! TS1691 Transport Streamer

NEW! TS1692 Transport Streamer ATSC Patterns

ATSC Pamerns ATSC987 ATSC VSB

Sencore's has set the standard in the retail industry for providing an easy-to-use, reliable signo source for the Consumer Electronics Industry.

HDTV995 HDTV Player

HDTV996 HDTV Player/Recorder

Modulator

NEW VOP920 Video

ATSC987 ATSC VSB

Modulator NEW! MAP1853 ATSC/MPEG2 DVB/ISDB Analyzer On The Promise Of DTV

Delivering



### **Signal Distribution**

Sencore is a major test equipment contributor in videc/audio/dato delivery over digitcl cable and terrestrial delivery. Sencore has your signal delivery test equipment needs covered. They include:

QAM Analyzers SL754D Channelizer DSL757 Inspector (MMDS Wireless)

Modem Analyzers NEW!SLM1453 SLM/LEAKAGE

Call Sencore For Your DTV Needs 1-800-736-2673

### Installation

Sencore has stepped forward with their Installation Tool Suite which provides you with everything you need for residential and commercial installations.

They include: KEW! CP5000 All Display Color Analyzer (DLP, LCD, CRT, DVA)

NEW! SP295C Contractors Audio Analyzer (1/12 Octave RTA) NEW! VP301 "Video Pro" RF & Multimedia Generator

NEW! SLM 1453 RF Signal Level Meter (w/VSB/QAM) NG1502 Broadband Noise Generator



# Service & Support

Today's new DTV products will require new methods of testing and troubleshoofing. Sencore has just introduced some new and exciting products to support the service industry.

They include:

ATSC987 ATSC VSB Modulator

ATSC997 HDTV Pattern Generator

**ATSC Test Patterns** 

EW! IRD3384 ATSC Receiver/Decoder

Output Player

Retail

They include:

e all

www.sencore.com

#### 1-800-SENCORE(736-2673)

Direct 1(605)339-0100

Fax 1(605)339-0432

# **Multilayer monitoring** for DTV

BY GREG HOFFMAN

Just as with analog broadcasting, digital broadcasters need to monitor their signals to anticipate problems.

NOVEMBER 2002

s the television broadcasting industry makes its transition from analog to digital technology, the traditional means of ensuring broadcast quality and reliability are no longer adequate. Fundamental differences between analog and digital architectures introduce system behaviors that demand a new monitoring approach, with new procedures and tools.

Analog television signals represent video and audio as a continuous range of voltage values that can assume an infinite number of states. Imperfections in the distribution or transmission channels can produce noticeable errors in the picture or sound, but there is some tolerance for these errors. Although quality steadily declines with increased degradation, the content remains intelligible even in the presence of substantial errors.

The virtue of analog technology is that experienced broadcast engineers can recognize the onset of channel impairment simply by viewing the television broadcast. They can diagnose the type and degree of impairment and take corrective action before quality degrades to an unacceptable level. For more precision and repeatability, engineers can turn to analog monitoring instruments such as waveform monitors and vectorscopes. These tools look at baseband waveforms and quantify the amplitude and phase characteristics of the signal components.

# Digital challenges

Digital television signals present a new and different challenge to broadcast producers and engineers who must ensure broadcast quality. Digital video and audio information is delivered as a discrete but finite set of values. Digital content is relatively impervious to minor imperfections in the channel; picture and sound quality remain acceptable until impairment level reaches a certain threshold. Beyond this point, the "cliff effect" occurs: signal quality drops off drastically, or the picture disappears altogether from the viewer's screen.

In the digital broadcast environment, engineers cannot detect the onset of channel degradation by watching the broadcast; they can only react to severe quality problems once they appear — when it is too late.

#### Monitoring

Digital broadcasters need monitoring approaches that let them anticipate problems, just as they could with their analog broadcast content. They need broadcasters must rely on contractual quality of service (QoS) obligations to preserve the content on its way to end users. Clearly, this complicates the process of maintaining quality.

#### System management

Digital convergence enables broadcasters to take a new approach to system management. It allows them to adopt and adapt the centralized monitoring and management model that has worked so efficiently in the telecommunications industry. New digital video broadcast management systems will rely on network-capable confidence-monitoring devices that can report networkwide status and send alarms to a central video network

# In the digital broadcast environment, engineers cannot detect the onset of channel degradation by watching the broadcast.

to address channel degradation before it leads to noticeable quality problems.

A new generation of digital monitoring instruments has emerged to answer this need. These confidence-monitoring tools help broadcasters achieve the same level of confidence in digital television that they achieved in analog. Ultimately, digital technology can deliver a better product to end users. Confidence monitoring helps the technology live up to that promise.

#### Distribution

Digital technology is the foundation for the convergence of video, voice and data-distribution systems (networks). Digital telecommunicationnetwork operators gain new sources of revenue by offering distribution services to broadcasters, and broadcasters can use these services to reduce operating expenses.

These arrangements introduce additional transitions in the distribution chain. When content passes from one broadcaster to another, the responsibility for quality control goes with it. Both operations center.

The digital cliff effect, the increased number of transmission handoffs, and new centralized management approaches are influencing the requirements for confidence-monitoring systems in digital television. The latest generation of tools integrates the solutions for all of these challenges.

#### **Confidence monitoring**

One of the biggest architectural differences between an analog television system and its digital equivalent is the "layered" architecture that is central to the entire digital distribution/transmission chain.

In an analog television system, distribution and transmission channels are, in effect, a series of analog signalprocessing steps. But, with digital technology, broadcasters can use signaland data-processing techniques to improve quality of their product and the efficiency of their networks. Hence, distribution and transmission channels in digital television systems contain sequences of signal-processing and data-processing steps.

Figure 1 shows the layered digitalsystem model. Table 1 summarizes the signal- and data-processing steps for these layers.

#### Quality-control challenges within the layers

So far we have shown that the digital video broadcast architecture is made up of three layers. In each layer, signal- and

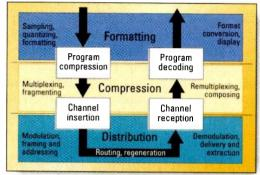


Figure 1. This graph shows the three layers of digital television broadcast.

data-processing steps can add errors.

From source to consumer, program content may move through each of the three system layers several times. Transitions between layers can dramatically alter the nature of the digital information. For example, the uncompressed digital video data in the formatting layer is entirely different from the compressed digital video in the compression layer. The additional processing needed to move across layers increases the probability of quality errors at these transitions.

In the formatting layer, broadcasters must accommodate the variety of new formats for both standard- and highdefinition digital television. As with analog television, they need to ensure correct colorimetery and verify conformance to standards. In addition, they may need to convert from one format to another, as in downconverting HD content for broadcast on an SD system. These format conversions can introduce quality errors. Lastly, separate processing of digital video and audio can lead to synchronization problems.

In the compression layer, broadcasters must confront an entirely new architecture that differs dramatically from analog television. Compression introduces new types of quality defects such as blockiness, in which some areas of the picture split into granulated areas. Errors can occur during the complex process of multiplexing programs and system information into a single datastream. Errors in timing and synchronization parameters can compromise the decoding process and lead to no-

ticeable content-quality errors.

In the distribution layer, broadcasters encounter familiar RF technology in the transmission networks. But these systems use different modulation techniques and offer new challenges in understanding coverage and interference problems. For internal distribution, broadcasters increasingly rely on telecommunication technology, which introduces problems with latency,

packet loss and synchronization.

Compounding all these potential problems, errors in one layer can cause errors in a different layer and obscure the original error source. For example, blockiness errors can arise from problems in the compression practice, which is rapidly gaining acceptance in the digital broadcast industry, is known as distributed multilayer confidence monitoring.

# Distributed multilayer confidence monitoring

A well integrated confidence-monitoring system can deliver both quality-control and system-management functions:

• Layer-specific probes and tools detect the errors before they propagate from layer to layer.

• Multilayer monitoring makes it possible to quickly isolate the root cause to its origin within a specific layer.

• Extended monitoring capability alerts engineers to system degradations before they become quality problems.

• Network control supports systemmanagement strategies.

Let's take a look at how you might deploy multilayer confidence monitoring in your broadcast system. Figure 2 shows a very simplified version of a digital terrestrial television broadcast facility and the potential monitoring points, which include:

• MPEG monitoring at the multiplexer output to detect data rate problems, protocol errors or errors in inserting PSIP information

## As always, the way to handle a big, complex challenge is to split it into smaller, more manageable pieces.

layer, or as a byproduct of uncorrected bit errors in the receiver (distribution layer). There is no visible difference in the appearance of these errors, despite their different origins.

As always, the way to handle a big, complex challenge is to split it into smaller, more manageable pieces. Electronic repair technicians will attest to the effectiveness of this method. Fortunately, the digital video architecture lends itself to this approach. By monitoring discretely the behavior of each layer, it is possible to control the quality of the video signal as it progresses through the system, preventing the buildup of errors. This • MPEG monitoring at the other end of the studio-transmitter link to detect PCR jitter problems

• RF monitoring at the transmitter site to detect degradations in transmitter performance

• Waveform monitoring, picture quality monitoring or A/V delay monitoring at master control to detect potential errors before you compress, multiplex and transmit.

# Layer-specific monitoring probes

In a confidence-monitoring system, each monitoring device acts like a probe,

# HELP NEEDED



### Are You the Engineer in Charge of Audio?

Then you need the New Modulation Sciences **msi 3300** Audio Processor and A/D & D/A converter.

- Ideal for Dolby<sup>®</sup> AC-3, MPEG, Fiber, Microwave and NTSC
- Any combination of analog or digital input and output
- Combines the best of digital and analog audio with no-hassle robustness of AES-3 digital interfacing and the proven smooth sound of analog processing
- Controls the dynamic range of the wide variety of TV Audio
- Processes audio without introducing objectionable artifacts

#### Specifically designed for the wide range of TV audio:

- Live studio news
- Highly processed spots
- Live sports with crowd noise
- Film sound tracks
- ENG feeds
- Soap Operas and dramas
- Dialog with live audiences and music

# Call Modulation Sciences, your sound authority



12A Worlds Fair Drive Somerset, NJ 08873 Toll Free: (800) 826-2603 Voice: (732) 302-3090 Fax: (732) 302-0206 E-mail: sales@modsci.com www.modsci.com monitoring quality at a particular point and layer in the distribution or transmission chain. No single tool can span all of the layers and processes, but some tools offer powerful networking and integration features to aggregate the information from diverse probes. Each layer has its own specific toolset.

At the formatting layer, digital waveform monitors help broadcasters detect quality problems. Like their analog counterparts, these probes monitor characteristics of the digital video signal. Other formatting layer tools include digital audio monitors, picture-quality monitors for detecting blockiness and other picture impairments, and

probes for detecting audio/video delay.

At the compression layer, processing must adhere to MPEG-2 standards. Broadcasters need MPEG protocol monitors capable of detecting problems in the basic MPEG processing, as well as the additional processing defined in the DVB, ATSC or ISDB broadcasting standards based on MPEG. The signal should emerge from the compression layer fully compliant with MPEG requirements and any contractual QoS policies.

Layer	Signal processing	Data processing
Formatting Television content providers create and format the video and audio that the broadcaster will deliver to the consumer	<ul> <li>Sampling, quantizing, and formatting steps needed to create digital television signals</li> <li>Conversion between digital formats</li> <li>Displaying a digital signal on a television set or picture monitor</li> </ul>	
Compression Content providers and broadcasters compress and aggregate content for storage, distribution or transmission	• Video and audio compression	<ul> <li>Multiplexing programs and system information into a single datastream</li> <li>Fragmenting the stream into a packet protocol</li> <li>Recomposing programs from packets for decoding</li> </ul>
Distribution Broadcasters process content for distribution over internal networks or delivery to the consumer through digital television transmission systems	<ul> <li>Modulating digital signals onto RF carriers</li> </ul>	Error-correction algorithms for transmission Formatting to embed content into the network communication protocols used in internal distribution

Table 1. This is a summary of the signal- and data-processing steps involved in each of the three layers of digital TV.

#### **Multilayer monitoring**

Each layer has its own unique probing and analysis solutions. Since errors can arise in any layer, all three layers must be probed. Tracking only the compression layer, for example, will detect problems in that layer. But the problems might have originated in another layer. There is no way to determine problems' sources unless each layer is monitored separately.

To gain a complete picture of system

### Confidence-monitoring processes must detect and display the small clues that predict an imminent fall from the digital cliff.

At the distribution layer, broadcasters need probes to detect quality problems in a variety of distribution and transmission channels. Probes in this group include devices to monitor RF transmissions in DVB, ATSC or ISDB formats. They also include probes for monitoring information sent through either cable or fiber telecommunication networks. quality, and to quickly detect and isolate quality problems, broadcasters must rely on multilayer confidencemonitoring solutions.

# Extended monitoring capability


A confidence-monitoring system is a valuable asset for broadcasters. It helps them efficiently locate, analyze and correct problems that affect video quality. Basic confidence-monitoring probes within the system track a small set of key quality parameters and provide an "indicator light" (actually a selection of screen displays and alerts) to tell the broadcaster when something has gone wrong.

But basic confidencemonitoring probes do not offer a complete solution. What is missing? Most importantly, the information needed to prevent objectionable quality problems in the content. Confidence-monitoring processes must detect and display the small clues that predict an imminent fall from the digital cliff. Moreover, the processes

must support a proactive approach to quality control with timely alerts, alarms and documentation. This situation calls for extended confidence-monitoring probes. These tools use more advanced analysis to make additional measurements of quality parameters.

To understand the distinction between basic and extended monitoring tools, consider RF transmission monitoring. Basic RF confidence monitors measure the bit-error rate (BER) of the signal. BER will remain low — and apparently safe — until the transmission approaches the digital cliff. But the BER increases dramatically as the transmission falls off the cliff. This gives broadcasters only slightly more time to react than they would have if they watched the transmission on a picture monitor.

Extended RF confidence monitors add more detailed measurements such as modulation-error ratio or errorvector magnitude. These qualitative measures decline more gradually as system performance degrades. The monitoring tool notes this decline and sends an alarm to the engineer in time



• IFBs • Telephones • ISDN • Two - Way Radios • Two - Wire • Four - Wire • Fiber Optic • VoIP • ATM • T1 • E1

...we could go on, but we think you get the idea.

www.drakeus.com

US distribution - SYSTEMS WIRELESS - 800.542.3332

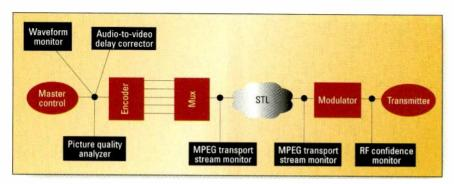


Figure 2. This figure shows how you might deploy multilayer confidence monitoring in your broadcast system.

to make adjustments or seamlessly transition to backup systems.

# Network control and system management

System management concerns are a part of any confidence-monitoring strategy. The "system" may extend beyond the master network facility and reach out to far-flung regional distribution centers, as Figure 3 shows. Broadcasts sent to these regional centers via airwaves may need to be monitored to ensure that the program material reaches end users in good, unimpaired condition.

A distributed network benefits

from distributed monitoring. Status data and alarms go to a central network operations center via the Internet.

In another scenario, the master facility may receive contribution feeds over a telecommunication network. Because a third party (the network operator) is involved, there will be contractual QoS levels that must be verified. The connectivity, they offer a ready-made solution for monitoring distributed sites no matter where they are located. They can easily report status and alarm conditions to the master location. An RF monitor, for example, could quickly notify engineers of increases in BER at a transmission site hundreds of miles away.

Form factor and cost are also important considerations in a confidence-monitoring system. Large, card-modular solutions are appropriate in central facilities with a large number of signals and multiplexers. These full-featured tools are usually configurable for every conceivable

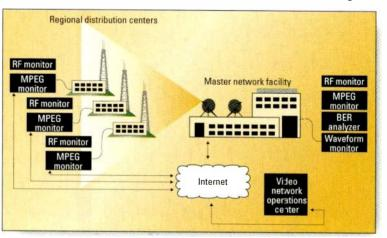


Figure 3. A distributed network benefits from distributed monitoring. Status data and alarms go to a central network operations center through the Internet.

broadcaster may install confidencemonitoring probes at the network operator's points of presence to assist in this process.

Both scenarios call for flexible networking capability in the probing tools. If these features include Internet monitoring need. Smaller, more specialized, single-channel probes are usually preferred for work in remote locations such as transmitter sites. And smaller yet are the handheld confidence-monitoring probes that fulfill the needs of installation and maintenance teams. Although handheld probes are more limited in functionality, they too may offer networking features to connect the technician with the central plant.

The concept of extended, multilayer, distributed monitoring with appropriately scaled tools is the key to ensuring competitive quality levels in tomorrow's all-digital broadcast networks.

Digital broadcast technology is changing the way the industry creates, processes and distributes content. At the same time, certain characteristics of digital architecture —particularly the digital cliff effect — are influencing the monitoring methods broadcasters use to ensure quality throughout their systems.

Increasingly, broadcasters are discovering that multilayer confidence monitoring is the best insurance against unforeseen failures in digital broadcast systems. They are installing layer-specific probes to deliver timely details about the behavior of a signal as it passes through the formatting, compression and distribution layers.

New types of monitoring probes are arriving with extended monitoring

capabilities to help b r o a d c a s t e r s proactively address performance degradations before they become quality problems. And networking features such as automated status reporting and alarms are enabling broadcasters to develop systemwide monitoring and management procedures.

All this monitoring and management goes on behind the scenes,

as it should. The critical result is that end users receive content that lives up to the promise of digital television broadcast technology.

Greg Hoffman is a product marketing manager for Tektronix.

# **Built to Stay In-Service**

MICROFLECT

#### Introducing Valmont Communications.

We've combined the best people and products from three industry leaders with the financial strength and business diversity of an international corporation. We deliver the widest selection of guyed, free-standing and monopole towers and components with the Industry's strongest service commitment.

Valmont Communications -Built to stay in-service.



Communications Division - Valmont Industries, Inc.

Facilities: Valley, NE Salem, OR Jasper, TN Plymouth, IN Brenham, TX Mexico City, Mexico

North American Communications

> 3575 25th Street, Salem, Oregon 97302-1123 USA Fax: 1-503-363-4613

1545 Pidco Drive, Plymouth, Indiana 46563-4005 USA Phone: 1-888-880-9191 Phone: 1-877-467-4763 Fax: 1-574-936-6796



60

Li

.

2

L.

44

\_

£

....

.........

.

UDDO

2 311 8 1 1 1 1

5-914 E E E

414 X

.

00 00 00 00

.

Ė

A.S. J. J. Jakaka

----

# Digital audio measurements for broadcast

#### **BY WAYNE JONES**



ransmitting and storing audio signals in the digital domain is well-established in the broadcast industry. Analog audio has given way to the AES3 and Sony/ Phillips Digital Interface Format (SPDIF). AES3 datastreams are also embedded in SDI television signals.

Handling audio in the digital domain offers many advantages over analog methods. An analog signal studios had a large investment in signal-transmission infrastructure, specifically in two-conductor, shielded cables interconnecting systems, equipment and studios. So the standard uses a selfclocking, polarity-insensitive technique to allow studios to transmit digital audio over these existing cables.

Conventional digital signals at the circuit level commonly define a logic "high" or "one" as a particular absolute voltage

The notion that a signal comprised only of ones and zeros is immune to degradation is seductive, but misleading.

incurs progressive degradation as it passes through a chain of circuits. Converting the analog signal into digital and converting back to analog as late in the chain as possible overcomes this degradation.

But keeping audio in a digital format does not automatically guarantee perfection. The notion that a signal comprised only of ones and zeros is immune to degradation is seductive, but misleading. Digital signals are affected by crosstalk, noise, cable length, poor circuit design and other factors that can ultimately translate into audible problems.

Many of these mechanisms of degradation are not obvious. This article describes what can go wrong, what effects to look for and what you can do about it.

First, let's take a look at the digital audio signal itself so we can better understand how problems can develop. The AES3 digital interface format was initially designed to simplify the transition from analog to digital in a studio environment. Its designers recognized that level, perhaps +5V, and a "low" or "zero" as 0V. Such an interface format is polarity-sensitive and would be difficult to use in a studio environment that might have occasional inadvertent polarity inversions in infrastructure wiring.

To circumvent this problem, the AES3 interface relies on level transitions rather than absolute levels to define logic states. It defines a "unit interval" or UI as the smallest quantized time interval in the format. At the common 48kHz sample rate used in professional digital audio, this interval is 163ns long. The standard says that if the signal level remains unchanged for two UIs, the logic level is a zero; if it changes state from one UI to the next, the logic level is a one.

AES3 defines the actual protocol of the serial datastream representing the digitized audio signal. Figures 1 and 2 illustrate the sequence of the serial data bitstream. It starts with a preamble — a series of bits that identify the start of a frame, a subframe or a block. The next 24 bits are reserved to represent the audio signal. Finally, at

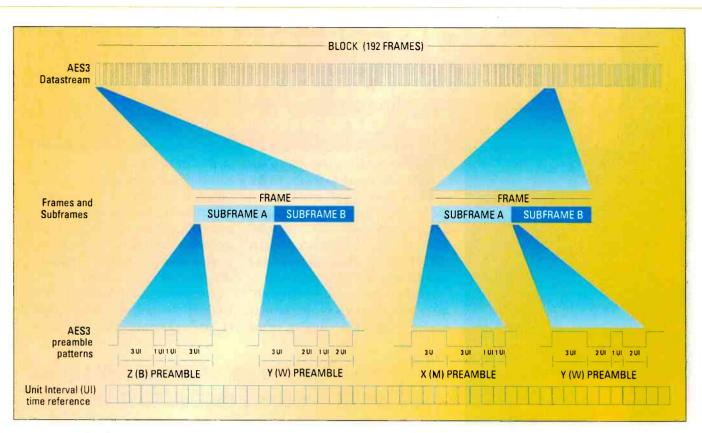


Figure 1. This breakdown of the AES serial data bitstream reveals the frames and subframes and their components.

the end of the sequence are administrative bits that identify characteristics about the data itself, such as sample rate, consumer or professional format, linear or compressed audio, and other information.

#### What can go wrong?

Some common errors include incorrect sample rate, excessive jitter, insufficient amplitude, poor data integrity caused by incorrect termination, or the use of poor cable. There can be problems in the analog-to-digital conversion process itself, although the quality of converters has progressed substantially. The most common design implementation used for converters these days uses an over-sampling technology. This method can substantially reduce residual noise and distortion by using a noise-shaping technique that shifts the noise upwards in the spectrum beyond the audio band. But, in return, it does produce substantial "out-of-band noise" that can cause problems in some areas. Good practice suggests that these outof-band components be filtered out at the source before they can pollute subsequent devices. Being aware of possible artifacts can help when troubleshooting obscure problems.

Sample rate shouldn't be a problem — provided you use the correct rate. Two sample rates are in common use: 48kHz in the professional environment and 44.1kHz in the consumer world. One scenario that can cause problems is if a faulty transmitting device has a sample rate sufficiently different from what it should be. This could prevent a subsequent device from locking onto the signal. Or perhaps someone is using the incorrect sample rate, perhaps 44.1kHz instead of the required 48kHz. Sample-rate converters can correct the latter problem.

Jitter is perhaps the biggest problem in digital audio transmission. As mentioned earlier, the AES3 bitstream is selfclocking: The AES3 receiver derives its clock from the transitions of the datastream itself. If the interface pulses received were perfect rectangles, the time of the fast-rising vertical transitions would be clearly defined. But because the cable has capacitance and the AES3 transmitter has finite source impedance, the level transitions have a finite rise time. Since modulation of the datastream typically produces asymmetrical level states, the DC level of the interface waveform shifts with the data content.

Figure 3 shows how these facts affect the zero-crossing detection time. As the DC value moves up and down with time, the transition time, and thus the embedded clock edges, vary. This variation from cycle to cycle results in

0 34 78		27 28	31
Preamble Aux LSB	20-bit audio sample word	MSB V U C	P
0 34		27 28	31
Preamble LSB	24-bit audio sample word	MSB V U C	P

Figure 2. Each block of audio data contains a preamble, the audio information and administrative data.

# 2002, Again, First To Introduce The Next Generation

MELT

. High Resolution For High Definition!

SDI MONITOP LV 5700

1005

The

LEADER

NU TI

MULTI MULTI

First To Introduce A Qual Elsplay HD Monitor For Critical Colorist Post Production Applications And DEL VERED : Rvailable Only From Leader!

> 2000 Introduced 3958 and OAM Field Strength Meter And BELIVERED LF982Gams NAB Pick Hit Awarc!

> > 1999 Listened And Implemented Feetures The Markel Reguestics And OctuveRED LISTS2DA Carris NAB Pick Hit Awa di

> > > 1996 First Ho-sol with 720P OE IVERED LVS1520 Eerns HAB Pick Hit Award!

Following a tradition of excellence in serving the DTV and HDTV revolutions has been Leader's secret to success and our award winning products are a testament to our efforts. Our latest new product introduction, the LV5700 Multi-SDI Monitor, is the first monitoring system with a built in XGA panel. We have raised the quality of rasterizer products to the next level and we invite you to experience our unit in your facility. For more informat on, a CD presentation or for a no-obligation demonstration in your facility, please contact us at 1 (800) 645-5104 or e-mail us at Sales@LeaderUSA.com

1997 First #J-SOI Waveform Monitor DELIVERED LVS150D

Leader Instruments Corporation 6484 Commerce Drive, Cypress, CA 90630 www.LeaderUSA.com • E-mail: Sales@LeaderUSA.com 1 (800) 645-5104 Tel: 1 (714) 527-9300 Fax: 1 (714) 527-7490 FOR PROFESSIONALS WHO KNOW THE DIFFERENCE a constantly varying phase shift called cable-induced clock jitter. This problem can be reduced by using a cable specifically designed for AES3 transmission, rather than standard microphone or analog audio cable. Most cable manufacturers make such a cable with the correct  $110\Omega$  impedance. It's important to have the cable properly terminated at the far end. Data-pulse integrity, unlike analog-signal transmission, is affected by proper source, cable and termination impedances. Figure 4 shows an AES3 datastream with and without proper termination.

Jitter can also be caused by noise or crosstalk added to the datastream. The noise or crosstalk will cause ambiguity in the zero-cross transition of the data pulses, again causing jitter. In a broadcast facility, program synchronization is very important. To ensure a common time reference, "house sync" is typically distributed and used by all systems. If there is jitter on this clock signal, it can be transferred to any audio device that uses it in the process of trying to maintain audio/video synchronization. Another phenomenon, "jitter accumulation," occurs when several digital devices are cascaded — a common situation in a broadcast facility. Each device can pass on the jitter it receives while

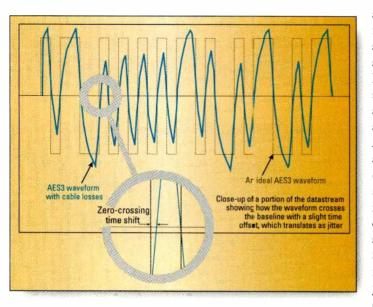


Figure 3. This diagram shows how the cable's capacitance and the transmitter's finite source impedance affect the signal's waveform, which in turn affects the zero-crossing detection time.

signal would reveal any crosstalk and noise components due to jitter accompanying the signal. The digital-to-analog converter usually uses the clock signal extracted from the digital datastream as its sampling clock. In such cases, the jitter will modulate the conversion process. This can raise the noise floor or add unwanted frequencies to the audio signal.

More seriously, if jitter reaches too high a level, some data receivers will begin to malfunction, eventually losing lock. Often, this situation may occur in a large facility due to a particular interconnection of several subsystems with the resulting jitter-accumulation effect. This makes after-the-fact maintenance dif-

## Jitter is perhaps the biggest problem in digital audio transmission.

adding its own accumulation of jitter.

#### So why do we care?

How can jitter affect audio performance? Jitter components, be they broadband noise, specific frequencies caused by crosstalk, or any of several other sources, can show up in the recovered analog audio signal. An FFT spectrum analysis of a recovered audio ficult. The trouble report may describe an intermittent signal loss, but, when the troubleshooter assesses the final device in the chain, he can find no fault because the complete path is no longer intact.

#### What can be done?

It is not possible to see jitter by looking at a time-domain waveform; the sync circuits of a conventional oscilloscope

are agile enough to follow the jitter in the signal and display a stationary waveform. Fortunately, there are several diagnostic and analytical tools available. Stand-alone AES3 data analyzers are available, as well as complete audio-measurement systems that include sophisticated data-integrity-measurement functions. Such instruments measure the level of jitter directly, usually expressing the result in UI or time. They also usually measure the more obvious, but

nonetheless, important, parameters like data signal level and sample rate.

A particularly valuable test is an "eye pattern" display. This function averages multiple pulses and displays a statistical average. The measurement system extracts the clock from the datastream but regenerates it using a phase-locked loop to produce a "perfect" clock reference - free of jitter but of the same frequency and phase as the embedded clock. This reference synchronizes the display, but the actual datastream is displayed without correction and thereby shows its actual jitter. If the signal were perfect, the display would be a rectangle with thin traces. A real-world signal will show a rise time and the jitter, all of which result in a display with fat traces as several successive pulses are overlaid. The rise time gives a triangular appearance to the display, which is where the term "eye pattern" comes from. The size of the opening in the center of the eye directly measures the integrity of the signal. Slow rise times and high jitter make the opening smaller. The AES3 standard defines a minimal eye size for reliable performance. Figure 5 shows a typical eye pattern with an AES3 limit shown in red.

In addition to characterizing an AES3 datastream with such an analyzer, data impairment simulation allows you to

# Introducing AVALONidm<sup>™</sup>. It brings a higher level of intelligenceto data management.

AVALONidm<sup>™</sup> is the next generation in intelligent data management that delivers a new level of cost-effective access and control of your data.

Going far beyond the capabilities of other storage management software offerings, AVALONidm features a revolutionary policy-based design that allows you to create highly customized data storage management workflow models that meet your unique business needs.

AVALONidm is a suite of software products that work together seamlessly in your facility. Avalon's AAMidm<sup>™</sup> data manager, AAMtape<sup>™</sup> and AAMdisk<sup>™</sup> storage managers can be combined to meet and satisfy a wide range of data requirements. Supporting leading data tape, magnetic disk, video server, automation and asset management systems, AVALONidm is the perfect solution for a new environment or as an updgrade to an existing Avalon system. What's more, it's all backed by Avalon's worldwide customer service and support.

Apply a higher level of intelligence to your data management system today. Experience the genius of AVALONidm.



AVALON • 1099 18th St • Suite 1700 • Denver, CO 80202 • 303-293-9331 AVALON • Europe HQ • 106 avenue Jean Moulin F-78170 • La Celle Saint Cloud • France • +33 (0) 1 30 82 38 75 www.ava.com An EMC Company evaluate how robust a device is when presented with a data signal that has noise, jitter and other problems. A sophisticated digitaldomain audio analyzer usually includes the ability to add calibrated amounts of data-signal impairments to its AES3 output signal. It provides controls for rise and fall time, signal level, sample frequency, jitter level, and perhaps cable simulation. By adding known amounts of degradation, you can determine when a device will begin to have

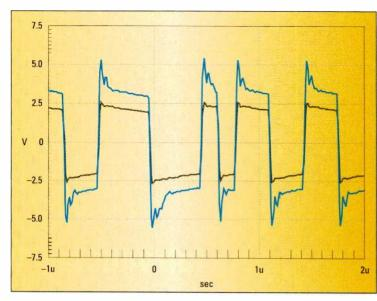


Figure 4. This diagram shows an AES3 datastream with proper source, cable and termination impedances (black) and without (blue).

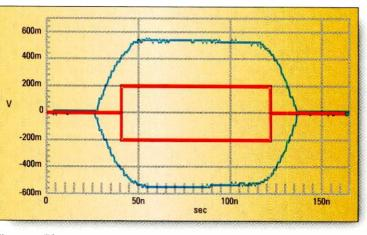
difficulty decoding the datastream and where it will eventually lose lock.

#### **Additional measurements**

We have talked about the integrity of the datastream itself — but what about traditional audio measurements? What errors do converters introduce? How can you characterize a cross-domain device? Again, a sophisticated dual-domain audio-measurement system can give you insight into the real audio performance of such devices.

To characterize a digital-to-analog device, such as you might find in a system that plays back a signal stored on a hard drive, you have to generate an AES3 digital test signal with an embedded audio signal. Generating such a signal completely in the digital domain can give it a dynamic range and residual distortion better than 140dB, far exceeding the performance of any converter and the

For a more comprehensive analysis, add calibrated amounts of data impairments on the digital side and see the effect on the analog audio. Of course, the reverse is also true: characterize a recording device and its ADC by generating high-performance analog test signals and analyze them in the digital domain with an instrument capable of making such measurements. Some converter-specific measurements would include frequency response, with



noise modulation, quantization distortion and truncation artifacts can help you evaluate the analogto-digital conversion circuitry of a device. All of the graphs and test results shown in this article were produced with an Audio Precision ATS-2 audio-measurement system.

#### Summary

Digital audio signal transmission and storage offers the advantage of higher initial quality, more robust

delivery, virtually no progressive degradation with successive generations of storage or transmission, and more predictable quality at the far end. But these advantages can only be realized if the AES3 digital data transmitters and receivers in the individual devices in the chain are well-designed and if the transmission techniques follow good digitaldata practices. Knowledge of the mechanisms of degradations and how they play out with the equipment in your facility will prevent unpleasant surprises

and ensure high-quality audio delivery.

For more information on the subject of digital audio, including in-depth discussions on real-world problems, see the book Measurement Techniques for Digital Audio by Julian Dunn. This book is available from the Audio Precision Web site at audioprecision.com/ publications/

Figure 5.The blue pattern in this diagram is a typical eye pattern. The red box shows an AES3 jitter limit.

best analog circuits. Measuring the resulting analog audio signal with a highperformance analog analyzer allows accurate characterization of the DAC. particular attention to the upperband edge to characterize the antialiasing and reconstruction filters. Low-level linearity measurements,

apnotes/index.htm.


BF

Wayne Jones is vice president of applications support at Audio Precision.



INKNOB \* RCU252 E05-2000 \* Ver2.06





### www.rossvideo.com

Tel: (613) 652-4886 Fax: (613) 652-4425 Email: solutions@rossvideo.com

### **GENEOS** CONTROL SYSTEM

- Powerful, Comprehensive Router Configuration & Control
- ✓ Virtual Routing
- Intuitive Set-up Screens
- Multi-Level Routing
- ✓ Tie Line Management
- ✓ Resource Management
- Selection of Configurable Control Panels



## KONDOR Facility Routing System

✓ 32×32 to 256×256 Matrix Sizes
✓ HOTV\_SDI, AES/EBU,

- Analog Video, Analcg Audio & Machine Control
- ✓ U tra Flexible Configuration
- Unique Built-in Monitoring
- Conversion Available
- ✓ Competitive Price

### DIG 1P 11N5 Syner99 Lev?


### KOOKABURRA TALLY & UMD SYSTEM

- Fully Integrated with Geneos
- ✓ Integrates with all Pcpular Production Switchers
- ✓ Serial or Parallel Tally Inputs
- Conditional Tallies

Descriptor Information

### KANGAROO 16x1, 16x2 SERIES

- ✓ HDTV, SDI, AES/EBU
- ✓ Remote or Local Panels



n today's competitive environment, broadcasters are under pressure to increase production quality while reducing costs. One way to help achieve these goals is to deploy affordable digital video-editing workstations. When deploying one workstation, a broadcaster's main concern is maximizing the workstation's capabilities. But, when deploying a number of such workstations, the broadcaster's concern shifts to facilitating collaborations among them sharing video files.

The video-processing workflow inicludes many steps that access and transform video files, and each step may occur in multiple sequences and iterations. Given the amount of content access and the number of work-

implements can have a major impact on its productivity.

### Distributed vs. shared storage

A distributed-storage architecture

# The file-sharing method that a facility implements can have a major impact on its productivity.

stations that can be involved, the file-sharing method that a facility

stores video files on local devices directly attached to each of the workstations.

# broadcast audio

### IS OUR BUSINESS

FOR LARGE SCALE PRODUCTION OR LIVE BROADCASTING THERE'S SIMPLY NO EMOOTHER PATH TO THE DIGITAL FUTURE



### SATURDAY NIGHT LIVE

### MT PRODUCTION

DIGITAL MULTITRACK

"With MT Production we get all the sound expected from a high-end analogue console, integrated into this fantastic digital system. MTP adds another dimension to our mixing capabilities."

#### STACEY FOSTER

TECHNICAL CONSULTANT & COORDINATING PRODUCER, SATURDAY NIGHT LIVE



WETA-TV FBS

AYSIS AIR PLUS DIGITAL BROADCAST

"While Aysis Air Plus is a digital console, SSL designed it with the analogue user in mind so our operators have had a very easy time applying it to our operation."

#### DAVID GIL\_ETTE

AUDIO EUPERVISOR, WETA-TV PBS

## today's tasks

### **Solid State Logic**

INTERNATIONAL HEADQUARTERS

Begbroke Oxford OX5 1RU England Tel: +44 (0)1865 842300 Fax: +44 (0)1865 842118 Email: sales@solid-state-logic.com

NEW YORK +1 (1)212 315 1111 LOS ANGELES +1 (1)323 463 4444 Такуа +81 (0)3 5474 1144 PARIS +33 (0)1 3460 4666 MIEAN +39 039 2328 094 **Operators** transfer files between workstations through Ethernet-based LANs or by using removable media. While distributed storage can be successful for small implementations, problems grow exponentially with the number of users and workstations. For this reason, many organizations are turning to sharedstorage architectures. The two leading shared-storage architectures are

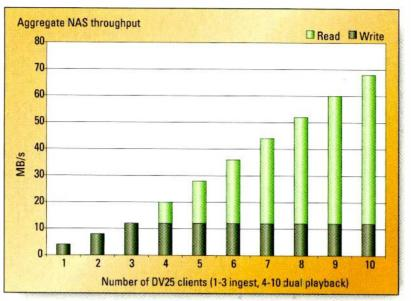


Figure 1. This graph shows the results of aggregate NAS throughput tests achieved without dropped frames.

storage-area networks (SAN) and network-attached storage (NAS).

### **SAN** solutions

Given the high data-throughput requirements of centralized video-file sharing, it's not surprising that many facilities have rapidly adopted SAN solutions. Fibre Channel's highly efficient data transport can provide near-wire-speed performance with minimal CPU use. SANs also provide facility owners the flexibility to scale storage capacity and, more importantly, to scale performance and number of users.

A basic SAN for video editing among multiple workstations centers around a Fibre Channel fabric, which provides the physical data-transport layer connecting redundant storage. A thin software layer residing on each workstation manages centralized file sharing. The software redirects access requests through a specialized server that acts as the file-system lock manager, ensuring that users maintain the proper concurrent access rights.

Storage virtualization can distribute data across multiple devices, increasing system performance without increasing the management burden. Large-scale production and broadcast systems typically include additional workstations to manage content archive, asset management and other additional functions.

### **NAS** solutions

NAS file-sharing solutions, which provide centralized file-sharing services similar to SAN, offer a lower total cost of ownership (TCO) compared to a SAN solution because they have the following characteristics:

• Ease of integration — minimal client impact, no client-side file soft-ware, no Fibre Channel, fast install,

better application compatibility

• Lower maintenance costs product monitor alerts, call home function, on-the-fly expansion, SNMP, integrated NDMP backup

• Lower acquisition cost — Gigabit Ethernet component costs vs. equivalent Fibre components.

### Dispelling NAS myths

Myth #1: Poor transport efficiency

While it's true that Gigabit Ethernet requires more processing power than Fibre Channel to move an equivalent amount of data, this does not preclude Gigabit Ethernet from being an appropriate transport for video applications. High-performance NAS devices can provide enough bandwidth through a single connection to support five to 10 workstations simultaneously processing DV25 and higher-data-rate video formats. For example, Ciprico has tested its DiMeda 2400 Digital Media Appliance across multiple clients

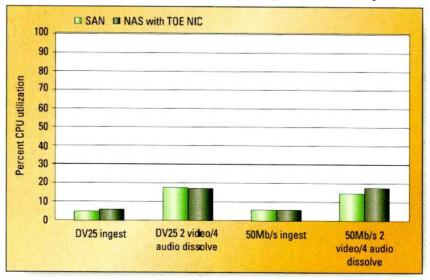


Figure 2.This graph shows the net client-side CPU use during DV25 and 50Mb/s video ingest and dual-channel playback for SAN and NAS configurations.

### IT'S A SNAP! 5 MODULES **BUILD** 35 SEPARATE **STATIONS** 8TUN 7 pras AT A N CLR \* RED STEN

# i-stations

### The future of digital intercom

**Mocular Configurable Expandable** How many keys do you need in each position? What features do you require? The new i-stations for Matrix Plus digital intercom systems have the answer. With display and non-display modules, 16-button keypad module, level-control module and more, you have access to a wide variety of "custom" stations that you can configure and expand as desired.

**i-stations** offer up to 32 keys in 1-RU, with backlit displays and individually variable levels for each key. The keypad module provides extensive programming capability and direct DTMF dialing.

For the best in production communications, key in to the i-stations!



www.clearcom.com

using Matrox hardware with Adobe Premier and Windows Media Player software to simulate worst-case throughput loading. Figure 1 shows the results of these tests achieved without dropped frames.

Client-side CPU use is also an important consideration. The application software must not become resourcestarved as transport rates increase. Figure 2 shows the net client-side CPU use during DV25 and 50Mb/s video ingest and dual-channel playback for SAN and NAS configurations. By using a hardware-accelerated Gigabit Ethernet network-access card in the client, CPU use levels for SAN and NAS configurations are virtually equivalent.

Myth #2: Unreliable quality of service Much debate has ensued over the non-deterministic nature of Ethernet LAN flow control based upon carrier sense/collision detection vs. Fibre Channel buffer credit system. The truth is that a properly designed Gigabit Ethernet network can provide the performance required for multiple video file accesses for video formats up to and including DV50.

The critical point is determining the


"Internet Protocol" can conjure images of hackers siphoning valuable content assets. Fibre Channel-based SANs address this threat through the inherent physical security of a separate network. Limiting access to the SAN network

### NAS-based storage relies on existing, well-defined network-security standards.

right balance between quality of service and TCO. The range of performance may be the determining factor in SAN vs. NAS. For upper-end applications, SAN offers users storage and performance scalability. For the majority of applications found in broadcast nonlinear editing, NAS is more appropriate and easier to implement.

Myth #3: Unsecured

The mere mention of the words



controls outside threats, but provides very little security within the network. NAS-based storage relies on existing, well-defined network-security standards. In fact, most SAN-attached storage is accessible through the attached servers and therefore is protected by the same mechanisms as NAS.

### The best of both worlds

Storage systems have traditionally provided best-effort bulk storage of content. Applications like video, which require a specific quality of service, have generally been supported by expensive solutions that impose a significant burden on IT budget and staff. A modern storage system must meet application requirements such as I/O and bandwidth, yet must also provide services in an economic manner with minimal administrative involvement.

An appliance that provides the performance of SANs, the ease-of-use of NAS, and a set of services designed to integrate digital production and broadcast functions can improve productivity, lower the cost of production, and generate new lines of revenue.

Mohan G. Mysore is market manager for entertainment and media, Gerry Johnsen is senior product manager, and John Hearn is senior product architect for Ciprico.



### Meet the newest members of Sennheiser's wireless family

Whether you're on the set or on the scene, Sennheiser equipment is your best partner. Our rugged construction ensures that your system works the first time and every time. And our natural sound reproduction ensures clarity and intelligibility in any environment. Sennheiser has been awarded the Oscar, Grammy and Emmy for our innovate, creative and technical solutions that have become industry standards. So when sound is important to you, put your trust in Sennheiser.

### SK 5012

You asked for a smaller professional transmitter with Sennheiser quality, but with lower noise, longer battery life and improved transmission. Your wish has been granted with the SK 5012.

### **SKP 30**

36 103 3

The SKP 30 is a compact and rugged plug-on wireless transmitter with full 48V phantom power for use with any standard microphone.

### **QP** 3041

**OP 304** 

The QP 3041 is a robust 1/2 x 2-space portable rack system for mounting, powering and processing up to four EK 3041-U True Diversity receivers (not included).

visit www.sennheiserusa.com to learn more

## **SENNHEISER**<sup>®</sup>

One Enterprise Drive, Old Lyme, CT 06371 Tel: 860-434-9190 Fax: 860-434-1759 Canada: Tel: 514-426-3013 Fax: 514-426-3953 • www.sennheiserusa.com

# **Applied Technology**

### **Sony's** new production switcher series

BY STEVE WYNN

s the television industry moves into the DTV environment, the content sources feeding a modern TV production chain are presenting unprecedented challenges in program creation. In the live event category, the production switcher is a central element and must be capable of handling and optimizing new types of input signal formats. It must also be capable of delivering new types of output formats, differing in resolution, aspect ratio, frame rate and scanning type. The new Production Engine technologies from Sony evidence next-generation video processing technologies and architecture applied to current and emerging DTV requirements.

The simple, basic nature of the production switcher task has changed dramatically and grown more complex. The production switcher must now operate in a world experiencing new digital television distribution formats and a growing acceptance of digital cinematography (24p, for example). In addition, audiences are increasingly comfortable rate, options never before involved in program planning. In years past, the mastering format requirements (D2 or Digital Betacam, for example) could be accommodated by virtue of a switcher's

serial digital streams and 270Mb/s standard-definition (SD) serial digital streams at boot time as required. Coupled with the ability to reboot the system into different frame rates

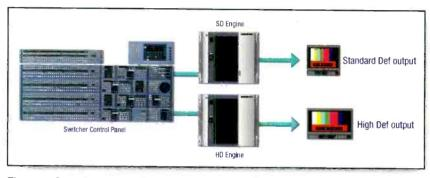


Figure 1. Switchers capable of parallel SD and HD operation enable broadcasters to optimize picture format for both audiences.

serial digital flexibility. This allowed for a project-by-project deliverable format decision. The switcher could be changed from composite digital to component digital operation in short order. In the brave new world of DTV, this type of flexibility becomes a critical feature to

# The production switcher must now operate in a world experiencing new digital television distribution formats.

with the improved resolution and widescreen nature of video images through DVDs.

To accommodate and address these new picture styles, modern production switchers need the flexibility to adapt to any production format requirement. These requirements may vary in aspect ratio, native resolution and even frame support a long life cycle for the production switcher investment.

An example of this flexibility is found in Sony's new series of production switchers, which is designed throughout for wideband signal handling. Physical connection points on the MVS-8000, for example, allow change between 1.5Gb/s high-definition (HD) (24-, 50- and 60Hz) and resolutions, this approach presents a practical and economical response to these multiformat production challenges. Beyond the basic idea of multiformat signal handling, the switcher environment allows unique simultaneous, parallel handling of SD and HD signals that are realized through advanced operator interfaces.

### **Migration** and evolution

The money invested in a production switcher must be validated by evidence of:

scalability for growth,

• resource-sharing characteristics (to allow the capital equipment to be utilized for more hours in the day and by multiple departments or productions), and

• an optimized price/performance metric.

At a simple level, customers may be looking down the road at eventual HD

# DESCRIPTIVE VIDEO

Announcing

the Birth of the new SAP/Stereo/Video Receiver

from Modulation Sciences

Descent Video Vide

Modulation Sciences' SAP Generator is proud to announce the birth of a son, the **msi 189 SAP/Stereo/Video Receiver**.

All outputs are available **simultaneously** and all are balanced line level.

This is an exciting time for the Modulation Sciences SAP family of products as they will be called to duty when the FCC implements *Descriptive Video* for the sight impaired in early 2002.



Please contact Modulation Sciences for more information on their SAP family of products.



12A Worlds Fair Drive Somerset, NJ 08873 Toll Free: (800) 826-2603 Voice: (732) 302-3090 Fax: (732) 302-0206 E-mail: sales@modsci.com www.modsci.com

### Are you SAP ready?

1. Publication Title	2. Publication Number	3. Filing Date
Broadcast Engineering	0007-1994	09/24/02
4, Issue Frequency	5. Number of latures Published Annually	6 Annual Subscription Prio
Monthly	12	Free To Qualified
	ot printer) (Street, city, county, state, and ZIP+4)	Contact Person
PRIMEDIA Business Magazines & Media		Sonja Rader
9800 Metcalf		Telephone
Overland Park, KS 66212-2216 (Johnson County)		913-967-1641
<ol> <li>Complete Mailing Address of Headquarters or General Business Ofb</li> </ol>	ce of Publisher (Not printer)	
PRIMEDIA Business Magazines & Media 9800 Metcalf		
Overland Perk, KS 66212-2218 (Johnson County)		
9. Full Names and Complete Mailing Addresses of Publisher, Editor at	nd Manuaging Editor (Do not leave blank)	
Publisher (Name and complete maling activate)	to managery working (Lio not reave blank)	
Dennis Triola		
9800 Metcalf		
Overland Park, KS 66212-2216 (Johnson County)		
Editor (Hame and complete mailing address)		
Brad Dick		
9800 Metcalf		
Overland Park, KS 66212-2216 (Johnson County)		
Managing Editor (Name and complete mailing address)		
Brad Dick		
9800 Metcalf		
Overland Park, KS 66212-2216 (Johnson County) 10. Owner // Do not leave plank of the autilization is exceed by		
the nermes and addresses of all stockholders owning or holding 1 parci	a corporation, give the name and address of the corporation and or more of the total errors of stock. If not named to a	immediately followed by
the names and addresses of the individual owners. If owned by a part	norship or other unincorporated tirm, give its name and add	tess as well as those
of each individual owner. If the publication is published by a nonprofit		
Full Nome	Complete Mailing Address	
PRIMEDIA Inc.	745 Fifth Avenue	
PRIMEDIA INC.	New York, NY 10151 USA	
and the second sec		
		Morigeges or
	ng or Holding 1 Percent or More of Total Amount of Bonds. None	Mortgages or
Other Securities. If none, check box	NoneX	Mortigegies or
Other Securities. If none, check box		Mortgeges or
Char Securities. If none, check box>	NoneX	Mortgeges or
Char Securities. If none, check box>	NoneX	Mortgagae or
Char Securities. If none, check box>	NoneX	Mortgages of
Char Securities. If none, check box>	NoneX	Mortgages or
Char Securities. If none, check box>	NoneX	Montgalgies or
full Heree	NoneX	Merigação ar
11. Knom Bandhotten, Molggast, and Offer Security Holden Dwa Offer Scottes. If note, check box→ Fell Nene None	NoneX	Morigagae or

12. Tax Status (For completion by nonprofit organizations authorized to mail at nonprofit rate) (Check one) The purpose, function, and nonprofit status of this organization and the exempt status for techeral income tax purposes.

Has Not Changed During the Preceding 12 Months (Publisher must submit explanation of change with this statement)

Entrañ dra Capala Entrañ dra Capala (Mar javas na) Marcelan dra Capala Marcelan dra Carlos Mar Sacordono Dalas da Marcelan Sacordon Salada da Francisa dra Carlos Da Novel (Salada da Francisa) dra Carlos Martinova (Da Novel (Salada da Francisa) dra Carlos Martinova (Da Novel (Salada da Francisa) dra Andre Salada da Carlos Salada da Francisa dra Carlos (Da Novel (Salada da Francisa) dra Carlos (Da Novel	Septemb Average No. Copies Each bank Daring Neeedby 12 Months 52,231 32,574 0 13,655 0 46,229	the Copyre of Single News Published listenet to Filling bein 51,740 32,062 0 13,701 0
tember of Diges (Mergineen and) ofRequested Details Carety Met Bebrysbere Band on Met Details adversars priori and exchange capital an adversaria priori and exchange capital an adversaria priori and exchange capital exchange adversaria adversaria adversaria exchange adversaria adversaria adversaria exchange adversaria adversaria exchange adversaria adversaria exchange adversaria methodo Bandero Adversaria Me	During Presenting 13 Months 52,231 32,574 0 13,655 0	Optimized Hearest to 799mg Data           51,740           32,062           0           13,701           0
offrequently Carling Mark Schwarzshare Stand on 1961 - Britistic Amerikanis yana of an desarge capacit and In-Coardy Subscriptions Stated on Form 3541 Di advecterio pool and accharge capacit di advecterio pool and accharge capacit and charak yana of Carlans, Subscriptions and Carlans, and Carlans State (Carlans), Salar State Vandoa, and accharak yana of Carlans, Subscription, Salar and Carlans Amerikanis and Carlans, Subscription, Salar Mark andros Requested Caroculation	32,574 0 13,655 0	32,062 0 13,701 0
511 (Include advertisers prior and exchange copies) ad In-County Subscriptions Saledo an Form 3541 36 observetier's provided exchange copies) alse Thirotyph Dealers and Camers, Street Verdoos, et sales, and Other Nor-USPS Pard Dealerboorn her Chaeses Mailed Through the USP'S "ald and/or Requested Circulation	0 13,655 0	0 13,701 0
39 advertitien's proof and exchange copies) alies Tinorgh Dealers and Carrens, Sirve Vendona, er Sales, and Char Mon.USPS Para DeathJubon her Classes Melled Tinough the USPS Pald and/or Requested Circulation	13,655 0	13,701 0
er Sales, and Other Non-USPS Paid Dietribution Iher Classes Mailed Through the USPS Paid and/or Requested Circulation	0	0
Paid and/or Requested Circulation	-	
	46,229	1
5 - 52. [1], [2], [3], #0 [4]]		45,763
utside-County as Stated on Form 3541	2,819	2,949
Country as Stated on Form 3541	0	0
ther Classes Maring Through the USPS	0	0
Netribution Outside the Mad are of other meane)	1,173	1,125
Inter Distribution	3,992	4,074
Detribution et to: And (SI.)	50,220	49,837
s not Destributed	2,011	1,903
of 15g. And 15h.)	52,231	51,740
nt Paid and/or Requested Circulation Divided by 15g: Ilmae 100)	92.1%	91.8%
	or of other memory)           of Sid And Sids,           of Sid And Sids,           motivation           of Sid And Sids,           of Sids, And Sids,           of Sids, And Sids,           of Sids, And Sids,           of Sids, And Sids,           of and other Requested Circulation.           Needed by Sids, S	is at other means)         1,173           in Dehrbüchen         3,992           windskam         50,220           is 62. Ann 15/;         52,231           If 52, 2031         52,231           If Science 100;         92,1%

Publication required. Will be priviled in the NOV 2002 ease of the publication of required.
 Publication not required.

Ionje Rader, Audience Merheting Manager Oef/9 Mel all Information fumilihation the form is true and complete. Lunderstand that anyone who tumishes takes or meleasing information on the mic who mich means and increasing and examinate and the tuminate structure and implementation and implement, and/or oxiand/oral (including containing).

#### Instructions to Publishers

- Complete and the one copy of this form with your postmixes/ annually on or before October 1. Keep a copy of the completed term for your records.
   In case the backbockdar or security holder is a trustee, linkbole in terms 10 and 11 the name of the person or corporation for whom the students at cotty. Also include the names and activeness of individual inform a technicalme who can on hold 1 percent or most of the students and students.
- bb. Use clear streads. There spece a regeried.
  3. Be sure to clearing all creditions in the control of clearing of the clearing of t
- 6. If the publication must be publicated antibiocation as a general or requester publication, the Statement of Ownership, Menagement, and Circulation must be publication and publication and publication during October, the first seve priviled after October.
- In term 16, indicate the date of the lateur in which this Statement of Ownership will be published.
   Item 17 must be argued.

Failure to file or publish a statement of ownership may lead to suspension of Periodicals authorization.

### **Applied Technology**

operation, while implementing more immediate transitions such as an initial buildout to digital in SD. Contemporary DTV production means, in a very practical sense, that remote trucks may need to respond to a 4:3 SD requirement one day, widescreen 16:9 SD another day, a 1080i or 1080/ 24p HD entertainment event on yet another day, and perhaps a 720p HD sports event as well.

Over the last few years, many different approaches and experiments in HD event production have been tried. As the HD deliverable becomes more important, the drive to arrive at a practical production process has come to the forefront in the plans of many. Clearly, the cost and complexity of rolling both an SD truck and an HD truck to cover an event is not practical, or desirable, in the long run. One approach, a single production/dual-output approach, is now both workable and practical by combining the advanced technologies shared in switchers such as the MVS-8000 and its SD-only partner DVS-9000 (see Figure 1).

The capability of parallel SD and HD operation allows for creative decisions about picture format to be optimized for both audiences. The parallel picture results can be optimized through correct and natural placement of key elements (game clocks, lower thirds, etc.), versatile framing options, and other flexibility. Key to this workflow enhancement, however, is a capable switcher infrastructure that can implement this style of operation with minimal distraction to the operator.

In the MVS production switcher family, the standard control panel structure is extended with the ability to control two processing engines simultaneously. In this way, hardware power can be applied to optimize each output stream, still driven by the natural, intuitive work style of the production team.

In addition to basic intra-component control, the switcher has implemented an additional data network for direct data exchange and handling (the data LAN). This network allows communication with and between control panels, processors and peripherals to allow such things as image file transfer, setup files and software upgrades, as well as maintenance and facility management tasks.

The characteristics of the production switcher fundamentally shape the programs produced. As multiformat productions become the norm, and more sophisticated production elements are required, the choice of production hardware will remain a key element. A multiformat picture processor, along with creative application of data networking techniques, as evidenced in components such as the Sony MVS-8000 production switcher, provide a practical response to evolving, real-world work styles and emerging digital challenges.

Steve Wynn is director of technology marketing for the broadcast and professional systems division of Sony Electronics.

# **APVI manages data with Avalon**

### BY TONY BESWICK

hat digital technology has empowered radically new ways to create and distribute media is not a revelation. The ability to digitize video content has made APVI look hard at issues like supply chain management, process control, workflow efficiency, time-to-market and global collaboration.

New Jersey-based Audio Plus Video International (APVI) handles standards conversion, duplication, post production and mastering. We have worked to position ourselves as an endto-end solutions provider to help our customers repurpose their content to meet the demands of multiple distribution channels and global standards.

We set out to build a data management system that would leverage what has been learned in global commerce about process management, supply chain and multi-site collaboration and distribution. In doing so, we hoped to capitalize on our own experiences in content and broadcast, as well as the partnerships we have with industry vendors.

The lessons of global commerce can also be applied to the stock film industry. Time-to-market is mission critical in the stock film business. Simply put, first in wins the bid. Those who embraced digital distribution early on have achieved industry leadership, while those who failed to come onboard have suffered accordingly.

In broadcast, the ability to seamlessly and efficiently manage the flow of content files between the on-air, archive, automation and online systems has facilitated a supercharged workflow that delivers ROI on the infrastructure. Networking and improved data management have given clients the ability to mine product across a much broader base.

We have taken the stock-footage model and migrated that over to broadcast. With one client, we encode all of the content and then use AVALONidm to manage that content onto DVD. With one of the major sports leagues we use the management software to seamlessly manage isn't agnostic. The system's ability to control other product bases impressed us.

**Field Report** 

Our open approach required a universally scalable architecture. The goal was to be able to plug anything into the network, whether to add functionality or to add capacity. All of the technologies would also need to pass a threshold for robustness and security. Over the past five years, the manipu-

# The goal was to be able to plug anything into the network, whether to add functionality or to add capacity.

EMC Clarion storage systems and Sony Petasites on the back end. We're also porting this technology out to independent producers to enable them to create a metadata content stream and preview low-res or high-res proxy footage.

Avalon's data management software uses intelligent algorithms to manage data within the storage subsystem according to user-defined policy categories. It contains storage managers optimized for managing files on magnetic disk, data tape and DVD. All three manage data transfers between the storage devices and video servers and other data servers and operate under the direction of the Avalon data manager.

We chose these data management systems because of our goal to remain as manufacturer-agnostic as possible. The front end can be whatever our client wishes, while back-end storage can be anything from a Sony Petasite to an Asaca DVD jukebox to an Ampex DST streamer. Only the core infrastructure lation of content has evolved from traditional analog and digital videotape to storage media and disk- and tapebased file transfers. The continued development of more advanced infrastructures and storage management systems will be equally progressive.

Over the next five years, there will continue to be tremendous change as the model transitions to the delivery of files over ATM or other proprietary fiber backbone. We've worked hard to build the creative hubs and to streamline efficiency within the hubs and now we're concentrating on the bandwidth bottleneck and improving the speeds at which we can communicate with our customers and partners. We're a standard-definition application and we're seeing more customers looking for satellite- or fiber-delivered digital files. APVI is positioning itself to meet this need. BF

Tony Beswick is the vice president and managing director of Audio Plus Video international.

www.broadcastengineering.com

### Production switchers

**Technology in Transition** 

BY JOHN LUFF

ovies usually portray the glamour of television with a shot of a large control room (usually at a New York network studio) with a passel of production people sweating over a newscast or awards show. A shot of the production switcher always makes the final cut because it epitomizes the glitzy, high-tech look the audience associates with television production. In fact, a close-up shot of a Grass Valley Group Model 100 production switcher actually appeared in one movie as the controls of a nuclear power plant.

Most live broadcasts involving more than a camera or two must use some kind of production switcher. Whether the studio is a location production truck that can accommodate only two people or a control room with 20 chairs in it, the production switcher is an essential element. A switcher has a number of inputs ranging from four to 80, which can be combined into a number of outputs, ranging from one to 50 or so. In a digital mixer, the software

that mixes the inputs allows the usual range of cuts, wipes, dissolves, keys, effects, moves and fades in at least one, and as many as four, effects banks. (This article fo-Video frame shown above. cuses on digital



switchers because few analog production switchers are sold new today.)

### A brief history

The first analog production switcher was a GVG device that predated 1966. At that time, Ampex, CDL, GVG. RCA

and Vital all sold switchers. Today, GVG has been reborn for the third time, and the rest have disappeared, replaced by Echolab, Ikegami, Panasonic, Parkervision, Pinnacle, Ross, Thomson Grass Valley, Snell & Wilcox, Sony, Videotek and others. The number of models of switchers available from these companies and the range of options



### **Decisions, decisions**

But all these choices present a problem: How do you select the switcher that's right for you? A good way to begin is by looking for the number of inputs you feel you need. Be sure to count key signals because most modern switchers don't segregate key inputs from primary video inputs. There

### The number of models of switchers available and the range of options they offer is mind-blowing.

they offer is mind-blowing, producing results no one dreamed of in the mid-70s when Vital brought out the Sqeezoom (along with the highly valuable and still-available heart wipe).

With the introduction of digital switching based on software, the days of manual switcher setups have passed. (You might remember the literally hundreds of interacting pots in an Ampex

AVC-4100 switcher. It was guite an art tweaking one up to

high standards.) The capability of basic every switcher today is light years ahead of the most sophisticated switchers made a decade ago. Take the venerable GVG Model 100 as a base point

and you will find many similar-looking digital switchers today. Compared to the original, each of these modern Model 100 look-alikes provides more functionality, the same or better reliability, and superior performance. And, in deflated dollars, they even cost less.

are switchers as small as four inputs (for ENG applications), and as large as 80 inputs (available from Sony and Thomson Grass Valley). Effects systems range from simple key and dissolve effects in some ENG products to a full range of mix, wipe, key and DVE effects in one to four mix-effects (M/E) configurations.

If your facility has several control rooms, large and small, you should consider systems that allow you to standardize an operator interface (control panel design). This will allow your personnel to move easily from one room to another without retraining. Thomson Grass Valley offers the Zodiak and Kalypso series, and Sony has the MVS-8000/DVS-9000 series based on similar technology. Ross Video (Synergy one to four) and others provide a similar range of scalable products.

At one time, digital video effects were defined by a statement like, "What kind of ADO do you have?" Well, ADO is gone. But in its place is a range of digital effects systems integrated into the production switcher, and this trend has really caught fire. Not long ago, a fourchannel DVE was considered huge. Pinnacle Systems' PDS 9000 has nine

88 broadcastengineering.com

NOVEMBER 2002



### The DIGIBAND® DVX-6000 Uncompressed Digital Transport System.

### DVX-6000

- Singlemode (1310, 1550nm) laser-based transmission
- Component Video per SMPTE 259M, 292M, ITU-R 601, CCIR 656
- Compatible with NTSC, PAL, and SECAM video signals
- 10 Bit Code Uncompressed BER 10<sup>-14</sup>
- SDI, HSDI & HDTV up to1.485 Gb/s Digital
- Digital Audio AES/EBU Tech 3250E 24 bits

Model Shown: 19" Rack Mount Chassis 12 Slots/1 PS & 10 Slots/2 PS Redundant

### DigiBand®

HDTV, DVB & SDI Systems Fiber Optic Serial Digital Video Uncompressed Digital Transport



**OPTICOMM** designs and manufactures high quality baseband broadcast fiber optic video, audio and data transmission equipment. Our products offer solutions to a wide range of applications demanding high quality transparent fiber optic transmission.



16 Years in business in

RGB Video, Audio/Voice/Data Comm Links OPTICOMM Corporation • 6046 Cornerstone Ct. W. #209 • San Diego, California 92121 (858) 450-0143 • Fax (858) 450-0155 DVEs, Thomson Grass Valley has six dual video/video or video/key channels, and Ross has eight channels.

Still stores have also become a necessity in switchers. Some have capacities that make separate still stores unnecessary in many applications, with storage for literally thousands of uncompressed frames. This is a blessing for the budget, but a curse for the TD who has to operate it. Fortunately, some manufacturers provide a separate control panel that offers limited functionality for a second operator. If you have lot of stills and change them complex switcher, pay particular attention to how those setups are stored and recalled, and stored offline as well. Floppies are convenient, but a zip disk might allow you to off-load stills and save them with the rest of the setup for a program. In the sports-production business, many clients bring the setup for their entire show in on removable media so that the TD does not have to reprogram each effect in each truck.

### **HD** and beyond

Technology does matter, and the

# Not long ago, a four-channel DVE was considered huge.

often, consider an outboard still store in addition to the very useful internal units.

GVG invented effects memory with EMEM a long time ago. Since then, every manufacturer has been able to come up with its own similar system while avoiding the patent attorneys. With a evolution of technology leaves old products in the dust altogether too often. HD production switchers have been available for many years. Full-featured units have been available from Sony, Snell & Wilcox, Philips (Thomson Grass Valley) and others since the late '90s. A new crop of switchers that can handle a full range of standard definition and multistandard HDTV is now on the market. They provide the ability to use a studio to produce an HD program now and switch back to SD production at will. This may well be a key to getting wide acceptance for the cost of HDTV-capable systems.

Lastly, it would be unfair not to mention that Parkervision has innovated production with a system that includes a video switcher. The switcher can be timeline-driven using a technical script that includes not only the production-switcher events, but also the character-generator pages, script and teleprompter, and audio console. The era of automated news is here and, for many stations, the appeal of lower labor costs is irresistible.

John Luff is senior vice president of business development at AZCAR. To reach him, visit <u>www.azcar.com</u>.



Send questions and comments to: john\_luff@primediabusiness.com



2

### **360 Systems Announces**



### Say Goodbye to Sneaker-Net.

360 Systems' new Ethernet Audio system delivers audio where you want it, when you want it.

Our advanced DigiCart/E is the key part of the Ethernet Audio network. It provides both local and networked audio storage, an excellent set of production tools, and familiar operating controls. Features include record, play, edit, playlists and even programmable Hot Keys. With DigiCart/E enjoy the freedom of audio that's instantly available anywhere in your facility.

The new DigiCart/E protects your existing investment in DigiCart II recorders.



It's 100% file-compatible, 100% disk-compatible, and even uses the same serial control commands. With Ethernet Audio it's easy to attach other workstations to the network. Now you can share your important production audio, download files from the web, and move content across the room or across the country.



DigiCart/E Ethernet Audio™ Recorder

Ethernet Audio delivers big improvements in speed and convenience – all at a price that makes sense.

Interested? Visit our web site for more information on Ethernet Audio.



**360 Systems** 5321 Sterling Center Drive Westlake Village, CA 91361 Tel (818) 991-0360 E-mail: info@360systems.com

### VIDEO TRIPOD

Manfrotto 540ART Road Runner: employs Advanced Release Technology that allows it to be completely set up and ready to shoot in four seconds; constructed of carbon fiber tubes; designed to support all makes of ENG cameras weighing up to 33 pounds; features a patented leg lock system and automatic spreader mechanism: supplied with a 100mm bowl and 75mm bolt-on adapter.

201-818-9500; www.bogenphoto.com

### CAMERA HEIGHT ADJUSTMENT COLUMN

Radamec uniPED: remote-controlled, mobile robotic height unit designed to support the 435 and 435S heads; can carry up to 220 pounds, including the weight of the head; footprint allows passage through a standard door; integrates with current Radamec control and pan/tilt head range.

732-246-0906; www.radamecbroadcast.co.uk

### **HD PORTABLE** SIGNAL GENERATOR

Hamlet Protean 292X: smallest HD video and embed-

ded audio test signal generator; measures 6" x 4" x 1" and weighs less than one pound; provides 16 different serial digital test patterns.



fully compliant with SMPTE requirements; test patterns are user-selectable at any of ten frame rates on 1080 lines. plus 720-line 60Hz progressive and 59.95psf.

+44 (0) 1494 793763; www.hamlet.co.uk

### **AUTOMATION SYSTEM**

Martinsound Flying Faders II: main screen has been reworked to provide a multi-tabbed graphic interface; offers one-click access to any setting; new features include control and automation of multiple computers. and multiple platforms, and complete integration with DAW markers and regions, as well as the ability to save and recall the entire mix tree, and local event control from the fader panel.

800-582-3555; www.martinsound.com

### **MASTERING VTR**

Panasonic AJ-HD3700: industry-standard D-5 HD multiformat/multi-standard mastering VTR; enhanced with new capabilities that make it a true universal, international mastering recorder; can record and playback both 625 PAL and 525 NTSC D-5 cassettes, as well as D-5 tapes from all previous versions.

800-528-8601; www.panasonic.com/hdworld

### **DISPLAY PROCESSOR WITH** WIDE-SCREEN MODE

RGB Spectrum 4View 100: displays four video inputs on a monitor, flat panel or projection screen; displays all four signals at full resolution on a 1280x1024 pixel screen, providing higher video guality and superior viewing experience; new wide-screen mode has one large window plus three stacked smaller windows on the side to utilize the available display real estate.

### 510-814-7000; www.rgb.com



### WIRELESS SYSTEMS

Audio-Technica 5000 and 4000 Artist Elite: both systems come in multiple configurations, including handheld and UniPak transmitters; multiple receivers of both series can be linked and both feature IntelliScan frequency selection and dual compansion; the 5000 series includes PC- and Mac-compatible control software.

330-686-2600: www.audio-technica.com

### NONLINEAR EDITING SYSTEM

Leitch dpsVelocitvQ: combines multistream real-time hardware and enhanced NLE software into a fully integrated solution for creating content for video, broadcast, CD-ROM, DVD and the Internet; powered by dpsQuattrus hardware; features real-time simultaneous playback of four video streams in any combination of uncompressed or compressed video, and six dynamic graphics streams.

### 416-445-9640; www.leitch.com



# Made to Measure .....



## CHOOSE THE MULTI-FUNCTION LCD SCOPE 400 WVA FOR ALL YOUR WAVEFORM, VECTOR AND AUDIO SIGNAL MONITORING NEEDS.

- New 10 bit processing
- Full waveform and vector monitoring feature set
- Composite, YC
- Component YCrCb/RGB
- Analog stereo audio bar graphs
- SDI with embedded audio\*
- Digital audio to analog output included

- Gamut indicator and alarm
- Hands Free Timing
- Display on quality LCD
- No CRT problems
- Built in Battery for portable use
- Carry case\*\_
- Single and Dual rack mount kits\*

The LCD Scope is CRT replacement technology that slots into all 3U, 1/2 rack enclosures



### **CHOOSE THE ADEPT FOR YOUR ON SCREEN MONITORING NEEDS.**

- Composite
- YC 📕
- Component YCrCb/RGB
- Analog stereo audio bar graphs
- SDI with embedded and AES audio\*
- DV with embedded audio\*
- \* Optional

- Digital audio to analog output included
- Gamut display, indicator and alarm
- Picture Scaler, built in test patterns
- Display on analog composite, YC, component, SDI\* and SVGA\* monitor
- Single and Dual rack mount kits
- **New Superior Test and Measurement Products at Sensible Prices**

### West Coast Representation

TECADS, INC Foothill Ranch, CA Tel: 949-597-1053 Fax: 949-597-1094 Email: perry@tecads.com

#### East Coast Representation

ADVANCED MEDIA, INC Kissimmee, Florida Tel: 321-939-0457 Fax: 321-939-0458 Email: advancedms@msn.com

#### **Corporate Head Office**

Hamlet Video International Ltd Chesham Bucks England Tel: +44 1494 793 763 Fax: +44 1494 791 283 Email: sales@hamlet.us.com Web site www.hamlet.us.com So, no one told you the DA frame you bought wouldn't pass HD signals. Wondering why? Maybe they want you to buy a new frame for HD (of course the new frame would be a lot shiner and have a cool HD sticker on it).



PatchAmp frames are what we call Coaxial Universal. They will accept any coaxial signal and with the use of the right DA module, will pass the signal right back out stronger and healthier than ever.

> Too good to be true? Call us and we'll prove it.

PATCHING & DISTRIBUTION TECHNOLOGY

Call us for a side-by-side comparison of leading manufacturers vs. PatchAmp **201-457-1504** 20 East Kennedy Street, Hackensack, NJ 07601 www.patchamp.com

# Interested in Nonlinear Editing?

For FREE access to highly valuable information simply visit The **NLE Buyers Guide** at www.NLEguide.com

The NLE Buyers Guide still offers comprehensive technical and operational information on turnkey nonlinear editors, stand alone NLE appliances, card and/or software packages, and disk recorders/servers aimed at editing, but now you can:

- BROWSE our database of over 200 NLE products.
- SEARCH for specific products by application,

type, host platform, video input/output, cost range, manufacturer or name.

• KEEP UP TO DATE via our free monthly newsletter. The NLE Buyers Guide @ NLEguide.com is a SYPHA publication.

## Simply visit http://www.NLEguide.com

### **New Products**

### DIGITAL PRODUCTION SWITCHER OPTIONS

Ross Video Squeeze & Tease 3-D and Ultimatte Insider: these options have been added to the Synergy 100 digital production switcher; Squeeze & Tease 3-D option provides two channels of 3-D DVE effects to the Synergy 100 enabling transitions, over-the-shoulder boxes, and the ability to fly and transition any type of key; Ultimatte Insider provides advanced keying in super critical applications.

613-652-4886; <u>www.rossvideo.com</u>

### FILM LIBRARY

Artbeats Digital Film Library: contains over 125 titles, including 18 high-definition clips; film/video source material is digitally scanned; dust,



scratches and flaws are removed; and footage is color-corrected; content can be delivered on CD or accessed via the Web; all standarddefinition stock footage products are licensed royalty free for all uses and delivered in QuickTime format in NTSC and PAL.



800-444-9392; <u>www.artbeats.com</u>

### VIDEO COAXIAL CABLE

Belden Brilliance NEC-rated 1505F: exceptionally flexible version of Belden's 1505A RG-59 digital video coax cable; combats installation-related stresses such as repeated pulling, flexing, bending and crushing; ideal for use in patch bays, mobile studio trucks, remote outdoor field locations and studio settings.

800-BELDEN-4; www.belden.com




### FILTER

Andrew DTV Triple-Mode Filter: for use in medium-power digital television broadcast systems; low insertion loss filter (7.5kW reflective type or 15kW constant impedance type) is

suitable for medium-power DTV transmitters; compact size; tunable for a variety of frequency responses to meet broadcaster requirements; all-aluminum construction. 708-349-3300; <u>www.andrew.com</u>

### New Products



### VIDEO MULTIPLEXING EQUIPMENT

IFS VT/VR71630: offers true realtime eight-bit digital video performance; transmits video signals that exceed the RS-250C medium-haul performance specification; transmits up to 16 real-time video channels with a consistent signalto-noise ratio up to the maximum optical path loss of the system.

203-426-1180; www.ifs.com

DOWNCONVERTER

Miranda Technologies QDC-801i: 10bit HD downconverter that conforms to SMPTE 292M and outputs to SMPTE 259M-C for SDI, SMPTE 170M for NTSC, and ITU 624-4 for PAL; both automatic line format and frame-rate input, as well as VLI and WSS information insertion, are provided; offers advanced 3-D de-interlacing with edge detection and interpolation and 3:2 pull-down detection.

800-224-7882; <u>www.miranda.com</u>



### VIDEO STREAMING SERVER

Optibase MGW 2400: Microsoft Windows Media compatible streaming server allows ISPs to offer broadband services over digital subscriber lines (DSL) and cable modems to residential and enterprise markets; system does not require end users to download or install a special player application. 800-451-5101; www.optibase.com



### FIBER TRANSMISSION MODULES

Optelecom 9815T transmitter, 9815R receiver and 9815TR transceiver: accept serial digital data conforming to SMPTE 259M, 294M and 305M standards at data rates up to 360Mb/s; versions are available for multimode fiber with transmission ranges up to 4Km, and single-mode versions with transmission ranges to 71Km; 9815T transmitter and 9815R receiver utilize one fiber, while the 9815TR transceiver uses two fibers.

301-840-2121; www.optelecom.com



142 Sierra Street • El Segundo, CA 90245 USA Phone (310) 322-2136 • Fax: 310.322.8127 www.ese-web.com



Control Interface

www.henryeng.com Tel: 626.355.3656 Fax: 626.355.0077

ENGINEERING


Blueboxe



Get the information you need to make informed decisions. Broadcast Engineering. The mustread publication of digital television. Visit our Web site today for a free subscription. www.broadcastengineering.com

**BroadcastEngineering** 







www. broadcastengineering .com

# For Sale



### A PRIMEDIA Publication Broadcast Engineering

Editorial Director: Brad Dick, bdick@primediabusiness.com International Editor: Jerry Walker, jwalker@primediabusiness.com Technical Editor: Donald Keller, dkeller@primediabusiness.com Sr. Assoc. Editor: Susan Anderson, sanderson@primediabusiness.com Assoc. Editor: Laura Collins, lacollins@primediabusiness.com Asst. Editor: Chevonn Payton, cpayton@primediabusiness.com Asst. Editor: Elizabeth Wakeman, ewakeman@primediabusiness.com Sr. Art Director: Michael J. Knust, mknust@primediabusiness.com Assoc. Art Director: Robin Morsbach, rmorsbach@primediabusiness.com Technical Consultants: Computers & Networking - Brad Gilmer Antennas/Radiation - John H. Battison Digital Video - Michael Robin Transmission Facilities – Donald L. Markley Legal - Harry C. Martin New Technology – John Luff News Technology Editor – Larry Bloomfield Industry Watcher - Paul McGoldrick New Media – Craig Birkmaier International Technology - Sypha VP: Peter May, pmay@primediabusiness.com Publisher: Dennis Triola, dtriola@primediabusiness.com Marketing Dir.: Christina Heil, cheil@primediabusiness.com VP, Production: Thomas Fogarty, tfogarty@primediabusiness.com VP, Mkg/Comm.: Karen Garrison, kgarrison@primediabusiness.com Sr. Ad Prod. Coord.: Sonja Shaffer, sshaffer@primediabusiness.com Sr. Dir. of Production: Curt Pordes, cpordes@primediabusiness.com Classified Ad Coord .: Mary Mitchell, mmitchell@primediabusiness.com VP, Audience Dev.: Christine Oldenbrook, coldenbrook@primediabusiness.com Audience Marketing Dir.: Leann Sandifar, Isandifar@primediabusiness.com Audience Marketing Mgr.: Gayle Grooms, ggrooms@primediabusiness.com PRIMEDIA Business Magazines & Media CEO: Timothy M. Andrews, tandrews@primediabusiness.com President: Ronald Wall, rwall@primediabusiness.com COO: Jack Condon, jcondon@primediabusiness.com Sr. VP, Integrated Sales: Dan Lovinger, dlovinger@primediabusiness.com Primedia Business to Business Group - 745 Fifth Ave., NY, NY 10151 President & CEO: David Ferm, dferm@primedia.com Chief Creative Officer: Craig Reiss, creiss@primedia.com Creative Director: Alan Alpanian, aalpanian@primediabusiness.com Primedia Inc Chairman & CEO: Tom Rogers, trogers@primedia.com Vice Chairman & General Counsel: Beverly Chell, bchell@primedia.com President: Charles McCurdy, cmccurdy@primedia.com MEMBER ORGANIZATIONS Sustaining Members of: Society of Broadcast Engineers

Society of Motion Picture and TV Engineers

Member, American Business Media; Member, BPA International

BROADCAST ENGINEERING, ISSN 0007-1934, is published monthly (except semi-monthly in May and December) by PRIMEDIA Business Magazines & Media Inc., 9800 Metical FAve., Dverland Park, KS 65212 (primediabusiness.com). Ourrent and back issues and additional resources, including subscription request forms and an editorial calendar, are available on the World Wide Web at broadcastengineering.com.

SUBSCRIPTION RATES: Free and controlled circulation to qualified subscribers. Non-qualified personsmay subscribe at the following rates: USA and Canada, 1 year, \$70.00, 2 years, \$135.00, 3 years, \$200.00, Outside USA and Canada, 1 year, \$85.00, 2 years, \$165.00, 3 years, \$240.00 untrice mail[1 year, 155.00, 2 years, \$225.00, 3 years, \$440.00 aimail delivery]. For subscriber services or to order single corpus, write to *Bracaticast Engineering*, 2104 Harvell Circle, Bellewe, NE 68005 USA; call 866 505-7173(USA)or 402-505-7173(outside USA); or visit <u>www.btracatestengineering.com</u> **ARCHIVES AND MICROFORM:** This magazine is available for research and

retneval of selected archived articles from leading electronic databases and online search services, including Factiva, LexisNexisandProquest, For microformarialibility, contact ProDuest at 800-521-0600 or 734-761-4700, or search the Serials in Microform listings at proquest.com.

REPRINTS: Contact Wright's Reprints to purchase quality custom reprints or e-prints of articles appearing in this publication at 877-652-5295 (281-419-5725 outside the U.S. and Canada). Instant reprints and permissions may be purchased directly from our Web site; look for the iCopyright tag appended to the end of each article.

PHOTOCOPIES: Authorization to photocopy articles for internal corporate, personal, or instructional usernay be obtained from the Copyright Clearance Center (CCC) at 978-750-8400. Obtain further information at copyright.com.

PRIVACY POLICY. Your privacy is a priority to us. For a detailed policy statement about privacy and information dissemination practices related to Primedia Business Magazines and Media products, please visit our Web site at www.primediabusiness.com

CORPORATE OFFICE: Primedia Business Magazines & Media, 9800 Metcalf, Overland Park, Kansas 66212 • 913-341-1300 • primediabusiness com Copyright 2002, PRIMEDIA Business Magazines & Media Inc. All rights reserved.

# Help Wanted

KOMU-TV, an NBC affiliate located in Columbia. Missouri, is currently seeking a Chief Engineer with a minimum of 6 years working in television broadcast engineering. Applicant must have a bachelor degree in electrical engineering or a combination of equivalent education and experience. Applicant should also have experience in broadcast engineering management including budgeting, project management, employee supervision and evaluation, as well as solid working knowledge of FCC regulations. Troubleshooting electronics down to the component level, equipment design, integration, and installation are also required. VHF NTSC and UHF ATSC transmitter experience is also required. Experience with computers in both hardware and operating systems is desirable. This position will require working in a team environment setting goals, developing projects and strict timelines to further the mission of the station. KOMU-TV is a commercial television station licensed by the Curators of the University of Missouri. To apply, send resume, indicating Vacancy #SC69651 to: Sheryl Cullina, University of Missouri-Columbia, Human Resource Services (MU), 130 Heinkel Building, 201 South 7th Street, Columbia, MO 65211-1340 (573) 882-7976, FAX: (573) 882-9975 email: umchrs@missouri.edu webpage: http:// mujobs.missouri.edu/eeo/aa

EOUIPMENT RENTAL HOUSE in Atlanta has immediate opening for the position of Engineer. Applicants must have an engineering degree or equivalent experience and a minimum of five years broadcast engineering experience. A solid engineering and broadcast perspective is required with knowledge in system distribution and component level trouble shooting. Please fax resumes to Rose Smith at 404-351-9315 or email us at info@charterabs.com.



Playboy Entertainment Group, Inc., a division of Playboy Enterprises, Inc., is seeking a technical professional to join its Engineering team at our new Studio facility.

### SENIOR BROADCAST **ENGINEER**

Responsibilities include the maintenance, operation and supervision of the engineering functions of Master Control, Production Control, Audio Control, Avid Post Production, Duplication and Transmission. Duties include set-up and maintenance of Sony Triax cameras, Sony Digital switcher, Digital Betacam VTRs, Pinnacle servers, Louth automation, various audio equipment and various transmission equipment. Qualified candidates will have a minimum of five years engineering experience in a multi-channel Broadcast facility or Television facility with at least one year of supervisory experience. Knowledge of the following areas are required: SDI Digital and NTSC/PAL for TV Production, current Analog/Digital audio and video technology, Sony Triax cameras, Sony Digital switcher, Harris/Louth Master Control automation systems, Pro-tools Sound Post-Production, MPEG Broadcast Servers, Avid Post-Production, databases, MS Office and CAD. Live TV experience strongly preferred. Must be able to work flexible hours.

Interested candidates should send their resume and salary requirements to:

Playboy Enterprises, Inc. Attn: Human Resources 9242 Beverly Blvd., Beverly Hills, CA. 90210 Fax (310) 246-4050 or email: resume@playboy.com

EOE

### **Professional Services**

### D.L. MARKLEY & Associates, Inc. CONSULTING ENGINEERS

2104 West Moss Ave. Peoria, Illinois 61604 Phone (309) 673-7511 • FAX (309) 673-8128 www.dlmarkley.com Member AFCCE

### Why not run your business card here?

Only \$172 per insertion. Frequency discounts available.

### Call 800-896-9939

GILMER & ASSOCIATES, INC TECHNOLOGY / MANAGEMENT CONSULTANTS

RESIDENT

BRAD GILMER 2207 RINGSMITH DR ATLANTA, GA 30345 TEL (770) 414-9952 FAX (770) 493-7421 EMAIL bgilmer@atlnet.co

JOHN H. BATTISON P.E. CONSULTING BROADCAST ENGINEER, FCC APPLICATIONS AM, FM, TV, LPTV Antenna Design, Proofs, Fieldwork 2684 State Route 60 RD \*1 Loudonville, OH 44842 419-994-3849 FAX 419-994-5419

### NETCOM

STATE OF THE ART ENGINEERING FOR AUDIO AND VIDEO ENGINEERING DESIGN • CAD DRAFTING SERVICES CABLE FAERICATION • PRE-WIRED PATCH PANEL RACKS SYSTEM INSTALLATIONS • EQUIPMENT SALES (201) 968-0684

FAX: (201) 968-0688 20 EAST KENNEDY ST. HACKENSACK, NJ 07601

### The NLE Buyers Guide

A buyers guide to nonlinear video editing systems and disk recorders / servers for editing with a searchable database of over 200 products http://NLEguide.com

### www.broadcastengineering.com

# **Help Wanted**

### **Discover a New Opportunity**

We are continuing to grow and we are looking for energetic, self-motivated individuals who want to join our team. If you are interested in working for a highly recognized network in beautiful sunny South Florida, this could be your opportunity. Discovery Channel Miami, in partnership with Randstad North America, has the following position available in our Engineering department.

### **RF Engineer**

We are currently seeking self-motivated team players with a minimum of 3 years' RF experience, including significant experience in a digital environment. This position requires hands-on maintenance and support of all broadcast television equipment, including Master Control and Satellite Uplink systems. You will be required to diagnose to the component level and must possess thorough knowledge of test signals and equipment. SBE certification and CAD experience are pluses. Experience with the following equipment is preferred: Phillips Saturn and Venus, MCL HPAs and Scientific Atlanta Power VU Plus. An electronics degree, or equivalent work and/or military experience, is required. Excellent communications skills, both written and oral, are imperative. Workweek is based upon a four-day week with 10-hour days. This is a 24/7 facility; therefore, weekend and/or shift work may be required.



Please send your resume to: Randstad Human Resources/Discovery Channel, ATTN: Bobby Owens, 6505 Blue Lagoon Drive, Miami, FL 33126; FAX: (786) 273-4883; or email: Joe\_Walker-cw@ discovery.com

Discovery Communications, Inc. is proud to be an equal opportunity employer.

### OUTSTANDING CAREER OPPORTUNITY

A dynamic manufacturer and marketer of high quality audio video accessories and cable is seeking a **Product Area Manager** to specialize in the development of its quickly growing market in power conditioning products. **DUTIES:** The PAM will be responsible for capturing and defining the product as well as training the sales teams. You will also recommend specifications, marketing collateral, rollout timing and provide promo support. Lastly, you will be involved in channel marketing distribution.

**REQUIREMENTS:** Must have experience with the following: consumer electronics, power product development, electrical engineering, development with AC power line noise filtration, analog/digital noise isolation, surge protection, amp design, and/or circuit board design. Must be able to develop and train with Power Point slides. Industry certification is also desired. (UL, TUV, CE, etc.) **WORK LOCATION:** Northern California, with 50-60% travel required. **CONTACT:** DL455@email.msn.com



### **RF TRANSMITTER SERVICE TECHNI-**

**CIAN:** Seeking a versatile transmitter technician with a blend of bench and field experience to support US sales/customer service facility in Philadelphia area. Duties include telephone diagnostics, inhouse repair, field service, and analog/ digital transmitter installations. Solid understanding of high power and LPTV installations and remote control systems a must. Minimum 5 years experience required. Mail resume to Human Resources. Itelco USA, Inc., 1224 Forest Parkway, Unit 140, West Deptford, NJ 08066. Email hr@itelco-usa.com.



CHIEF ENGINEER. Kgun9 seeks a Chief Engineer, a strong performance based leader with proven technical, organizational, planning, and people skills. The successful candidate must demonstrate the ability to provide the technical expertise required to achieve station strategic goals and objectives. Hands on, proactive approach required. Previous television technical management experience a must. A strong Assistant Chief who feels ready to lead a technical department will also be considered. Send resumes to: Jan Robinson, Executive Assistant, KGUN9, 7280 E. Rosewood St., Tucson, AZ 85710. NO PHONE CALLS PLEASE

**RADIO & TELEVISION ENGINEER KSKA/KAKM TV:** KSKA/KAKM, Anchorage, AK seeks Engineer to serve as asst. chief engineer. BS, EE, or comparable degree and/or relevant exp. 3-6 yrs. in field including supervisory exp. For more information visit our website at www.livingstonasociates.net or contact Tom Livingston at (703)691-8737

FOX 2 DIRECTOR OF ENGINEERING: -KTVI, a FOX affiliate in St Louis, MO seeks a full time Director of Engineering to manage the daily operation of KTVI's Engineering and Operations Department. This position directs activities to insure: all positions are covered, all equipment is maintained in accordance with FCC rules and good engineering practices. It also reviews technical logs and oversees activities of remote facilities with special emphasis on our transmitter facility. Candidate must have a minimum of 5 years experience in television engineering and must be able to work productively with our News managers and possess strong and recent electronics background - including radio frequency (RF) installations. Also required are excellent follow up and follow through instincts and appreciation for correct and precise performance of all duties in addition to a FCC General Class or higher license. Candidate must be able to work all hours and shifts. This position reports to our Vice President of Engineering and Operations. Send resume and letter to: KTVI/ Fox 2, Human Resources Director, 5915 Berthold Avenue, St. Louis, MO 63110. An Equal Opportunity Employer.

### JOBS • SERVICES • EQUIPMENT

**CLASSIFIED ADVERTISING ONLINE** 

**Contact:** Jennifer Shafer Classified Ad Sales 913-967-1732 or 800-896-9939 jshafer@primediabusiness.com Broadcast Engineering is not responsible for errors in the Advertisers Index.

Advertiser Web site Hotline Address

Page

#

# Sales Offices

### **US/CANADA**

WEST

Chuck Bolkcom (775) 852-1290; Fax: (775) 852-1291 chuckbolk@aol.com

*Rick Ayer* (949) 366-9089, Fax: (949) 366-9289 ayercomm@earthlink.net.

#### EAST

Josh Gordon (718) 802-0488; Fax: (718) 522-4751 jgordon5@bellatlantic.net

#### EAST/MIDWEST

Joanne Melton (212) 462-3344; Fax: (212) 206-3618 j\_melton@primediabusiness.com

### INTERNATIONAL

#### EUROPE

Richard Woolley +44-1295-278-407 Fax: +44-1295-278-408 richardwoolley@compuserve.com

#### EUROPE

*Tony Chapman* +44-1635-578-874 Fax: +44-1635-578-874 ARCintect@aol.com

#### ISRAEL

Asa Talbar Talbar Media +972-3-5629565; Fax: +972-3-5629567 talbar@inter.net.il

#### JAPAN

Mashy Yoshikawa Orient Echo, Inc. +81-3-3235-5961; Fax: +81-3-3235-5852 mashy@fa2.so-net.ne.jp

#### CLASSIFIED ADVERTISING OVERLAND PARK, KS Jennifer Shafer

(800) 896-9939; (913) 967-1732 Fax: (913) 967-1735 jshafer@primediabusiness.com

#### REPRINTS

Wright's Reprints (877) 652-5295; International inquiries, (281) 419-5725 eramsey@wrightsreprints.com

#### LIST RENTAL SERVICES

Marie Buganti, Statlistics (203) 778-8700 x146; (203) 778-4839 primedia@statlistics.com

#### Customer Service: 913-967-1707 or 800-441-0294

BROADCAST ENGINEERING (ISSN 0007-1994) is published monthly and mailed free to qualified persons by Primedia Business, 9800 Metcalf, Overland Park, KS 66212-2216. Periodicals postage paid at Shawnee Mission, KS, and additional mailing offices. Canada Post International Publications Mail (Canadian Distribution) Sales Agreement No. 0956295. PDSTMASTER: Send address changes to *Broadcast Engineering*, P.O. Box 2100, Skokie, IL 60076-7800 USA. CORRESPONDENCE: Editorial and Advertising: 9800 Metcalf, Overland Park, KS 66212-2216 Phone: 913-947-1300; Edit. fax: 913-967-1905. Advert. fax: 913-967-1904. © 2000 by Primedia Business All rights reserved.

• · ·	
Acrodyne	1-5
ADC Communications	43
AJA Video	56
Avalon	
Avid Technology	
Azden	
Calrec Audio Ltd	
CGS Inforgraphics Automation	
Clear-Com Intercom Sys.	
Discreet	
Dolby Labs Inc.	
ESE	
Euphonix	
Evertz Microsystems Ltd.	
Grass Valley/Thomson	
Hamlet Video	
Harris Corp./Broadcast Div.	3
Henry Engineering	96
Horita	96
Hotronic	140
IDX Technologies	
Inscriber Technology	
Leader Instruments	
Leitch BC	
Maxell Corp	
Miranda Tech	
Modulation Science 61	
Network Electronics	
NVision	
Odetics 22	
Opticomm Corp.	-23
District Distribution & District	89
Panasonic Broadcast & Digital	. 89 7
Panasonic Broadcast & Digital Patchamp	. 89 7 . 94
Panasonic Broadcast & Digital Patchamp PESA Switching	89 7 .94 .51
Panasonic Broadcast & Digital Patchamp PESA Switching Prime Image	89 7 .94 .51 .29
Panasonic Broadcast & Digital Patchamp PESA Switching Prime Image Production Hub	89 94 51 29 78
Panasonic Broadcast & Digital Patchamp PESA Switching Prime Image Production Hub Quantel	89 94 51 29 78 -13
Panasonic Broadcast & Digital Patchamp PESA Switching Prime Image Production Hub Quantel 12 Rohde & Schwarz	89 94 51 29 78 -13
Panasonic Broadcast & Digital Patchamp PESA Switching Prime Image Production Hub Quantel	89 94 51 29 78 -13 19 ,73
Panasonic Broadcast & Digital Patchamp PESA Switching Prime Image Production Hub Quantel	. 89 . 94 . 51 . 29 . 78 . 13 . 19 . 73 . 21
Panasonic Broadcast & Digital Patchamp PESA Switching Prime Image Production Hub Quantel	89 94 51 29 78 -13 .19 .73 .21 .17
Panasonic Broadcast & Digital Patchamp PESA Switching Prime Image Production Hub Quantel	89 94 51 29 78 -13 19 ,73 21 17
Panasonic Broadcast & Digital Patchamp PESA Switching Prime Image Production Hub Quantel Rohde & Schwarz Ross Video Ltd Sachtler Corp. SeaChange Sencore Sennheiser Electronics	. 89 7 . 94 . 51 . 29 . 78 . 19 . 78 . 19 . 73 . 21 . 17 . 57 . 79
Panasonic Broadcast & Digital Patchamp PESA Switching Prime Image Production Hub Quantel Rohde & Schwarz Ross Video Ltd Sachtler Corp. SeaChange Sencore Sennheiser Electronics Solid State Logic	. 89 7 . 94 . 51 . 29 . 78 . 78 . 78 . 78 . 78 . 19 . 73 . 21 . 17 . 57 . 79 . 75
Panasonic Broadcast & Digital Patchamp PESA Switching Prime Image Production Hub Quantel Rohde & Schwarz Ross Video Ltd Sachtler Corp. SeaChange Sencore Sennheiser Electronics	. 89 7 . 94 . 51 . 29 . 78 . 78 . 78 . 78 . 78 . 19 . 73 . 21 . 17 . 57 . 79 . 75
Panasonic Broadcast & Digital Patchamp PESA Switching Prime Image Production Hub Quantel Rohde & Schwarz Ross Video Ltd Sachtler Corp. SeaChange Sencore Sennheiser Electronics Solid State Logic	. 89 7 . 94 . 51 . 29 . 78 . 78 . 78 . 78 . 78 . 78 . 78 . 71 . 77 . 75 . 35
Panasonic Broadcast & Digital Patchamp PESA Switching Prime Image Production Hub Quantel Rohde & Schwarz Ross Video Ltd Sachtler Corp. SeaChange Sencore Sennheiser Electronics Solid State Logic Sony Business Systems & Solutions Co.	. 89 7 . 94 . 51 . 29 . 78 . 78 . 78 . 78 . 78 . 78 . 78 . 73 . 21 . 77 . 75 . 35 . 98
Panasonic Broadcast & Digital Patchamp PESA Switching Prime Image Production Hub Quantel Rohde & Schwarz Ross Video Ltd Sachtler Corp. SeaChange Sencore Sennheiser Electronics Solid State Logic Sony Business Systems & Solutions Co. Studio Exchange Switchcraft	89 94 51 29 -78 -78 -78 -78 -78 -78 -78 -78 -78 -78
Panasonic Broadcast & Digital Patchamp PESA Switching Prime Image Production Hub Quantel Rohde & Schwarz Ross Video Ltd Sachtler Corp. SeaChange Sencore Sennheiser Electronics Solid State Logic Sony Business Systems & Solutions Co. Studio Exchange Switchcraft	89 94 51 29 -78 -73 -73 -73 -73 -77 -75 -79 -75 -35 -98 -53 -98
Panasonic Broadcast & Digital Patchamp PESA Switching Prime Image Production Hub Quantel Rohde & Schwarz Ross Video Ltd Sachtler Corp. SeaChange Sencore Sennheiser Electronics Solid State Logic Sony Business Systems & Solutions Co. Studio Exchange Switchcraft Sypha Systems Wireless	89 94 51 29 78 31 29 78 78 79 73 73 77 57 79 57 57 57 57 57 98 53 98 53 98 53 53
Panasonic Broadcast & Digital Patchamp PESA Switching Prime Image Production Hub Quantel Rohde & Schwarz Ross Video Ltd Sachtler Corp. SeaChange Sencore Sennheiser Electronics Solid State Logic Sony Business Systems & Solutions Co. Studio Exchange Switchcraft Sypha Systems Wireless Telecast Fiber Systems Inc.	89 94 51 29 78 78 78 78 78 78 78 78 78 78 78 78 77 77
Panasonic       Broadcast & Digital         Patchamp       Petchamp         PESA       Switching         Prime       Image         Production       Hub         Quantel       12         Rohde       & Schwarz         Ross       Video         Ross       Video         SeaChange       Seachange         Sencore       Solid         Sony Business       Systems         Systems       Witchcraft         Sypha       Systems         Systems       Wireless         Telecast       Fiber         Systems       Inc.         Telex	89 94 51 29 78 -13 29 -78 -13 19 -73 21 .73 21 .73 .73 .73 .73 .94 .53 .94 .63 .20 .25
Panasonic       Broadcast & Digital         Patchamp       Petchamp         PESA       Switching         Prime       Image         Production       Hub         Quantel       12         Rohde       & Schwarz         Ross       Video         Ross       Video         SeaChange       4'         Sencore       Sennheiser         Sony       Business         Systems       & Solutions         Studio       Exchange         Systems       Wireless         Telecast       Fiber         Systems       Inc.         Telex       Terrasonde	89         94         91         94         51         29         78         13         13         13         13         14         73         21         17         57         35         98         53         94         63         20         25         28
Panasonic Broadcast & Digital Patchamp PESA Switching Prime Image Production Hub Quantel Rohde & Schwarz Ross Video Ltd Sachtler Corp SeaChange Sencore Sennheiser Electronics Solid State Logic Sony Business Systems & Solutions Co. Studio Exchange Switchcraft Sypha Systems Wireless Telecast Fiber Systems Inc. Telex Terrasonde Valmont Communication	89         94         51         29         78         13         173         21         73         75         35         98         53         94         63         225         28         65
Panasonic       Broadcast & Digital         Patchamp       PESA         PESA       Switching         Prime       Image         Production       Hub         Quantel       12         Rohde       & Schwarz         Ross Video       Ltd         Sachtler       Corp.         SeaChange       Seachange         Sencore       Solid State Logic         Sony Business Systems & Solutions Co.       Studio Exchange         Switchcraft       Sypha         Systems       Wireless         Telecast       Fiber         Valmont       Communication         Videoframe       Sideoframe	89         94         51         29         78         13         173         21         73         75         35         98         53         94         63         225         28         655         96
Panasonic       Broadcast & Digital         Patchamp       PESA         PESA       Switching         Prime       Image         Production       Hub         Quantel       12         Rohde       & Schwarz         Ross       Video         Ross       Video         SeaChange       SeaChange         Sencore       Sennheiser         Sony Business       Systems         Solid       State         Sypha       Systems         Systems       Wireless         Telecast       Fiber         Valmont       Communication         VideoTek,       Inc.	89 94 51 29 78 51 39 51 29 78 -13 19 73 21 73 21 73 57 57 57 57 57 57 57 53 53 53 53 53 53 20 25 53 20 53 53 20 53 53 53 53 53 53 53 20 53 53 53 53 53 53 53 53 53 53 53 53 53
Panasonic       Broadcast & Digital         Patchamp       PESA         PESA       Switching         Prime       Image         Production       Hub         Quantel       12         Rohde       & Schwarz         Ross Video       Ltd         Sachtler       Corp.         SeaChange       Seachange         Sencore       Solid State Logic         Sony Business Systems & Solutions Co.       Studio Exchange         Switchcraft       Sypha         Systems       Wireless         Telecast       Fiber         Valmont       Communication         Videoframe       Sideoframe	89 94 51 29 78 51 29 78 -13 29 78 -13 29 17 57 57 57 57 57 57 57 57 57 57 57 57 57

800-227-6143 adc.com/broadcast 530-274-2048 aja.com 303-293-9331 ava.com 800-949-AVID avid.com 516-328-7500 azdencorp.com +441422842159 calrec.com 859-737-4548 cgsautomation.com 510-496-6666 clearcom.co 800-869-3504 discreet.com 415-558-0200 doiby.com 310-322-2136 ese-web.com 650-855-0400 euphonix.com 905-335-3700 evertz.com grassvalley.com/ad. +44 1494 793-763 hamlet.us.com 800-4HARRIS harris.com 626-355-3656 henryeng.com 949-489-0240 horita.com 408-378-3883 hotronics.com 310-891-2800 idx.tv 800-363-3400 inscriber.com 800-645-5104 leaderUSA.com 800-231-9673 leitch.com 800-533-2836 maxellpromedia.com 514-333-1772 miranda.com 732-302-3090 modsci com 631-928-4433 network-electronics.com NVision1.com 714-774-2200 odetics-broadcast.com 858-450-0143 800-528-8601 panasonic.com/broadcast 201-457-1504 patchamp.com 631-845-5020 pesa.com 408-867-6519 primeimage.com 877-629-4122 productionhub.com quantel.com 410-910-7800 rohde-schwarz.com 613-652-4886 rossvideo.com 516-867-4900 sachlter.com 978-897-0100 seachangeinternational.com 800-736-2673 sencore.com 860-434-9190 sennheiserUSA.com +1-212-315-1111 800-883-6817 sony.com/professional 818-840-1351 www.studio-exchange.com 773-799-2700 switchcraft.com 800-542-3332 drakeus.com 508-754-4858 telecast-fiber.com 800-392-3497 telex.com 888-433-2821 HearDigital.com 888-880-9191 valmont.com 530-477-2000 videoframesystems.com 800-800-5719 videotek.com 252-638-7000 wheatstone.com 818-991-0360 360systems.com

# EOM

# What's in a name?

BY PAUL MCGOLDRICK

hat do Dolby, Gates, Leitch, Moseley and Orban have in common? They were all companies that took their founders' names as the company name. That's not been an unusual thing in the history of incorporation – think Ford, Heinz or Disney – but it doesn't seem very popular today.

In fact the "professionals" out there now say that it is a bad idea to name a business after yourself because you may, among other reasons, end up selling your name with the company down the road. However, Harris, for example, had no problem squashing the Gates name above the front door, while it continued to be used on the products for some time.

Nor, they say, should you indicate in the business name anything about the nature of the business: You may, after all, find out that the things you can make and sell – or provide a service for – are not the ones you were originally thinking about. That's why International Business Machines had to become IBM, they indicate, because of the PC; General Electric had to become GE because of its spacecraft work; Minnesota Mining & Manufacturing had to become 3M... you get the picture. (Incidentally, there is a story that the head of General Electric traveled to England in the early part of the 20th century to talk with executives at The General Electric Corporation based there. Their discussions were to determine if one of the companies should change their name to avoid investor or customer confusion; they decided neither should because business would never be international enough for there to be any problem!)

At the same time there is nothing wrong with the name Amtrak to show very clearly the nature of its business (the inability to succeed in it is another matter). But decisions by a company like Burlington Northern to get into the "transport" business rather than just rail traffic made it drop railroad from its name pretty quickly. Any name may end up dating or pigeonholing you.

People-named companies are often



someone can come up with words with such initials. If they do, it won't be in English!

In our industry there were no bad effects for Parker Gates, James Leitch, Jack Moseley or Bob Orban in the getahead game of doing business. Yes, their names stuck with the company

# There are actually consultant companies out there who will take a small fortune from you to tell you what you should call your company.

very successful ones: Peter Norton is the one that immediately comes to mind, and I will still remember his name when the "strategic" names have long disappeared; names like Avaya, Accenture, Azanda, Anadigm, Agere, Agilent – and that's only the "A"s. At the other end of the alphabet the combinations using the letter X and Z are unbelievably complex, and you really hate to ask some of these companies how they believe their name should be pronounced.

There are actually consultant companies out there who will take a small fortune from you to tell you what you should call your company. People ask, they say, for company names with fewer than seven letters, but some of the experts are analyzing customer reactions to companies with as many as three words in the name.

Maybe the Internet has caused a lot of this. Are some companies basing their names on their ability to register a domain? I suspect they are. Apparently all the possible three-letter combination domains are gone; but if you go look, some of them are hilarious, others have no relationship whatever with the company's trading name, and still others, like zjx.com, are being held by speculators – in the obvious belief that at sale – in one way or another – but we continue to think of all of them as reliable and dependable. Surely that has something to do with the feeling that there was a stopping point for the buck in each of those companies, as we still think of Ray Dolby. Have you seen any of the companies involved in last year's scary financial tricks with the founder's name still attached? I believe Morgan-Stanley is it, as even Arthur Andersen had changed its name by that time.

The experts – yes, them again – say that the new owners of the company you have named after yourself could harm your reputation after ownership changes, but that has certainly not happened with any of the above broadcast equipment companies. Nor is it likely to, because we're a technological industry where the inventor's vision went into the products. You would have to work really hard to mess it all up.

We could talk about Martha Stewart Omnimedia. But that's another column.

Paul McGoldrick is an industry consultant based on the West Coast.



Send questions and comments to: paul\_mcgoldrick@primediabusiness.com

## A Smart Investment in DTV



Consensus: Strong buy recommendation on a hot new issue in Test and Measurement.

## VTM-420HD/SD

Videotek introduces the latest in Multi-format On Screen Monitors with auto-recognition HD and SD Videotek's new VTM-420HD/SD beats the street by incorporating an abundant array of features that are traditionally available only in several stand-alone products:

- High Definition Waveform, Vector, Audio Measurement and display
- SDI Waveform, Vector, Audio Measurement and display
- HD and SDI picture monitoring in 16:9 and 4:3 formats
- SVGA high resolution monitor output
- Closed Captioning display in HD and SDI
- Auto-detection of input formats: 720p, 1080i, 1080p, 525/60, 625/50, 480p embedded in 1080i
- · Signal quality verification with time and date stamps
- User-definable alarm conditions for HD and SDI video and audio
- Metering and monitoring Dolby Digital and Dolby E formats (optional)
- Ethernet connectivity (optional)

The VTM-420HD/SD includes SpyderWeb<sup>III</sup> Unattended Network Monitoring software, free software updates and the Videotek assurance of quality with a five-year warranty.

Compare the capabilities of this Emmy winning platform that saves you thousands of dollars and exceeds your High Definition/SDI test and measurement expectations.

A SMART INVESTMENT INDEED ...

Call Videotek Today!



Toll Free: 800-800-5719 www.videotek.com Direct: 610-327-2**2**92



You need maximum flexibility. You've chosen Leitch. As usual, you've made the right decision.

Leitch infrastructure platforms provide maximum flexibility. So no matter what your requirements, Leitch's extensive range, superior service and support, and history of proven performance guarantee that any decision you make is the right one.



#### NEO - Premier Modular Platform for Evolving Technology

- Maximum functionality for analog, digital and high-definition content
- Offers fast and easy adaptation of evolving standards and technology
- \* Advanced and extensive control and monitoring capabilities
- Genesis Exceptional Balance of Advanced Functionality, Control Capability and Value • Offers the widest array of functions and electrical-optical connectivity
- Proven performance with a large installed base worldwide
- Extensive control and monitoring capabilities
- 6800 World Leader in Installations, Exceptional Value and High-Quality Processing • Ideal for "set and forget" applications
- World's largest installed base of a modular platform (original "Digital Glue")
- Supports all core video processing and distribution requirements

### For more information, please visit www.leitch.com/vp and get your free reference guide.



Canada +1 (800) 387 0233 USA East +1 (800) 231 9673 USA West +1 (888) 843 7004 Brazil +55 (11) 3151 5093 Latin America +1 (305) 512 0045