

HD production systems
Connecting the pieces

DAW update
More than just a mixer

# WHEATSTONE D-9 DIGITAL AUDIO MIXING CONSOLE

IN 1993 WHEATSTONE began manufacturing the D-500 digital audio mixing console for the radio broadcast industry, and after 10 years of experience in the field it was only natural we would apply this digital technology base to the surround television market.

The new WHEATSTONE D-9 DIGITAL AUDIO CONSOLE, despite its small footprint (25 inches front-to-back), is FULLY loaded with all the functions and control capability needed by most television broadcast facilities. With integrated routing, multiple outputs, surround sound, subgroups, DCM masters, full monitor functions and powerful communication circuits, the D-9 offers a wealth of operational choices for the most demanding of live television applications.



### **Connectivity Without Complexity**



#### Revolutionary Net VX™ integrated networking solution.

The complex task of distributing, producing and transmitting audio, video and data in a digital, multichannel world with multiple formats, compression schemes and distribution protocols ... just got simpler.

Within one box Harris delivers its high-speed Net VX answer to the "too many formats and networks" problem. Never again work within bi-directional traffic environments with hybrid technical systems.

Replace five racks of equipment with a single platform solution that delivers media in multiple formats across hybrid networks. An easy to manage integrated

solution for IP routing and ATM switching, that supports services across fiber, microwave, and satellite networks simultaneously. Reduce ongoing maintenance of multiple "black boxes" and lower service agreement and support costs. Count on Net VX scalability for true plug-and-play expansion.

Broadcast more efficiently, more cost effectively – and smarter. Visit us at **www.broadcast.harris.com** or call 1.800.622.0022 to learn more about the simplicity of Net VX connectivity.





#### **FEATURES**

40 Advances in DTV transmission technology: Getting the most bang for your digital buck

By Dave Glidden


New technology and techniques can help stations increase efficiency and reduce operating costs.


**50** Producing HD on the road: Making mobile profitable

By Mark Howorth

NMT's new all-HD truck features innovations that make HD production easier and more cost-effective.







rame ive pixels	13.5 MW/s C <sub>B</sub> datastream		
rame ive lines	13.5 MW/s C <sub>R</sub> datastream	MPX and TRS adder	C <sub>B</sub> /C <sub>A</sub> multip frame 720 active 483 active
ame ive pixels ive lines	27 MW/s Y datastream	TRS adder	20

name chronized channels	Bit rate	Equiva
	64kb/s	One vo
Т-1	1.544Mb/s	24 voic
	44.736Mb/s	28 T-1s
	1.727Mb/s	Synchr
STS-1*	51.840Mb/s	1 DS-3
STS-3*	155.52Mb/s	3 DS-3
	622.08Mb/s	12 DS-
	622.08Mb/s 2.488.320Gb/s	12 DS-

#### **BEYOND THE HEADLINES**

Download

12 Buy, sell or trade?

**FCC Update** 

16 DTV signal may be used for analog must-carry

**Business Models** 

18 Centralized graphics

#### DIGITAL HANDROOK

**Transition to Digital** 

20 720x483p SDTV format

**Computers and Networks** 

24 SONET

**Production Clins** 

28 Digital audio workstations

#### ON THE COVER:

Sharing a tower is one option for broadcasters who want to lighten the financial load of upgrading their RF systems. The 2000foot Houston and 1600-foot Dallas multitenant towers depicted on the cover were designed and built by Richland Towers.

(continued on page 6)

## the possibilities

Creative opportunities abound with Panasonic's new AJ-SDX900 camcorder.

Do it all: ENG or 4:2:2 studio quality EFP; 4:3 or 16:9 widescreen; 60 fields interlace, 24 or 30 frames progressive. Supported by economical dual-mode DVCPRO VTRs with IEEE-1394 interfaces at both 25Mbps and 50Mbps 4:2:2 data rates. For more information, visit www.panasonic.com/dvcpro or call 1-800-528-8601.



switchable ideas - From the AJ-HDC27 VariCam™ HD Cinema Camera to the AJ-5DX900 to the AG-DVX100 Mini-DV camcorder, ClneSwitch™ technology brings the flexibility of multiple frame rates, including 24P, to any production.

Panasonic ideas for life

## Broadcast Engineering

## Systems Design & Integration

Systems Design Showcase

**30** WCBD-TV protects against severe storms

**Transmission & Distribution** 


36 So many stations, so few antennas







What cable television company announced in 1998 that it planned to downcovert 1080i broadcast HD signals to 480p (calling that format "HDTV") to save bandwidth? Correct entries will be eligible for a drawing of Broadcast Engineering T-shirts. Enter by e-mail. Title your entry "Freezeframe-July" in the subject field and send it to: bdick@primediabusiness.com. Correct answers received by Sapt. 17, 2003, are eligible



## 58



## NEW PRODUCTS & REVIEWS

**Technology in Transition** 

**56** Central casting solutions

**New Products** 

58 Digital Juice Back Traxx, plus other new products

#### **DEPARTMENTS**

8 Editorial

10 Reader Feedback

**61** Classifieds

65 Advertisers Index

66 EOM



## LCD TURNS PRO

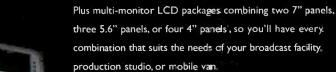
As a studio professional, you know Sony monitors. Evaluation monitors, presentation monitors, confidence monitors — the most extensive, high-performance line of CRT monitors in the industry. Now, Sony brings the same studio-quality professionalism to LCD monitors.

Sony Luma LCD Monitors offer cost-effective, space-saving design. Less power consumption with less weight. Future-proof multi-format capability. And uncompromising, mission-critical performance that meets your demands and exceeds your expectations.

There's a full line of Luma monitors to suit any working environment. Including 23" and 17" models with an innovative two-piece

design; a light, thin, high-resolution LCD panel for clean, simple installation... driven by

a separate Multi-Format Engine packed with video inputs and production functionality.



It took Sony to make LCD turn pro. Naturally, Sony Luma is the LCD Monitor series that pros will turn to.

Work Smart. Work Sony.







### Broadcast Armageddon

rab your wife, your children, your friends. Store away your videotapes, record your favorite shows now – quickly. Disaster is about to consume us. Media Armageddon is coming. The end as we know it will come soon, starting as an epidemic of media mergers. The hundreds of media companies will be quickly consumed by a few, omnipotent



corporations. In the end, they will join together, creating a viewer's worst nightmare – Mega Corporation.

Mega Corporation's unquenchable thirst for sinfully large profits drives this monster. This white male-controlled machine is just waiting to sacrifice the needs of our women, children and minorities upon its altar of profits. The result will be the extinction of viewer choice, programming variety and yes, even that lofty goal of every liberal — diversity.

The result of this coming mega merger will be Americans with no media choice. The Corporation will control the vertical. The Corporation will control the horizontal. Brace yourselves, we are about to enter the Twilight Zone of Media Deregulation.

Sound extreme to you? Apparently not to our two Democrat FCC commissioners, Jonathan Adelstein and Michael Copps. They think the media sky is falling because of the FCC's June 2 action to raise media ownership caps.

Commissioner Copps characterized the rule changes as "...centralization, not localism; uniformity, not diversity; monopoly and oligopoly, not competition." His diatribe went on for 23 pages!

Based on the extremist's hype about the FCC's actions, viewers might think that the entire commercial television industry had decided to broadcast nothing but pornographic films 24 hours a day, complete with obscene dialogue.

The real truth is that the broadcast industry is highly regulated. And, unless broadcasters have the freedom to manage their businesses like other American enterprises, they won't be in business. Without, dare I say, *profits*, there won't be any free television. Perhaps Copps and his ilk prefer we have more government-funded (that means tax-payer funded) networks like PBS and NPR.

Unlike those taxpayer-supported channels, commercial broadcasters are companies that strive to serve their viewers' (customers') needs. They are only rewarded financially by how successfully they meet those needs. You see, commercial stations don't get free money from the government like PBS and NPR. They have to earn every dollar they get. Each commercial station has to serve their audience or they don't survive. Apparently Copps, Adelstein and their whining media kin, can't grasp that fact.

So, unless those media doomsayers are willing to fund all TV stations, they need to shut up and let the industry, viewers and the realities of capitalism work out the details. Powell did exactly what Congress said to do and the results will be exactly what our industry needs – the flexibility to grow, sell, buy and produce profits just like other companies.


So, take a deep breath Mr. Copps. Relax. The sky isn't falling and the media Armageddon you predict isn't coming.

editorial director

Send comments to: • editor@primediabusiness.com • www.broadcastengineering.com

#### PUMP UP YOUR PROFITS

L-3 Communications now has the most efficient IOT Technology!



The CEA is now "ON THE AIR" at WDSE in Duluth, MN!

The breakthrough CEA (Constant Efficiency Amplifier) tube utilizes a Multi-Stage Depressed Collector (MSDC) and requires only half the power of a standard IOT. The Dramatic Savings on your electric bill will easily pay for the CEA and add to your bottom line. The most efficient IOT in the broadcasting industry today is now available from L-3 Communications' Electron Devices (formerly Litton Electron Devices). For more information please call L-3 Communications Electron Devices at (570) 326-3561.



Electron Devices www.L-3Com.com/edd/

#### **Networking 101**

Hello Brad,

I've just finished reading your January article, "Computer Networking for Beginners – Part 1," and I have a couple of questions.

First, take the company who is assigned an IP address by the ISP. Why would anyone choose a subnet mask other than 255.255.255.0?

What would be the purpose of choosing, for example, 255.255.255.252, which allows only two IP addresses?

Second, my company uses NetBEUI protocol on its NT4.0 network and, as far as I know, TCP/IP is not installed. Does every device on the network still have an IP address?

Also, a related issue that you haven't discussed so far in your series is how to handle firewalls on a network. Does the firewall need to be installed on every computer on the network or only the one that serves as the gateway to the Internet? (We have DSL through one computer, which is then distributed over the LAN with an Alcatel router.)

ART WAGNER

Brad Gilmer responds:

Hi Art,

First, thanks for your interest in the article. Now on to your questions: First, regarding subnets, almost everyone I know uses a subnet of 255.255.255.0. This is easy to remember and makes sure that all addresses on the network are usable. However, you might consider using a different subnet if for some reason you wanted to set a limit on the number of computer addresses on the network. This might be desirable if, for instance, you were setting up a network to be used only by a set number of computers in, say, the accounting department, and didn't want someone else to come in and grab another address on this network.



Perhaps others would disagree, but I would say keep it simple and use 255.255.255.0 unless you have a specific reason to limit the address range on your network.

On your second question, NetBEUI and TCP/IP can co-exist, but they are separate networking technologies. In the old days, NetBEUI/NetBIOS comprised Windows Networking. But as TCP/IP became the dominant networking technology, Microsoft modified NetBIOS to run on top of TCP/IP. This greatly reduced the everyday usage of NetBEUI in medium- to largescale networks. If you enable TCP/IP on your network, each computer will need its own IP address, but you can run NetBEUI by itself. If you do that, all you need is to assign each computer to a workgroup (usually Workgroup), and assign each computer a computer name. If you would like to run NetBEUI alongside TCP/IP, you can do that too. All you need to do is enable TCP/IP in the "Properties" of the particular network card you are using. If you want to replace NetBEUI with TCP/IP, you can do this and still run NetBIOS. So it all depends on how you would like to configure your network.

On your firewall question, whether or not you need to install a firewall on every computer on the network depends on how the gateway is configured. If the gateway is configured to do network address translation (NAT) to conceal the addresses of computers on your internal network, and if the gateway is running a firewall to block things like the ports that enable Windows for Workgroups, then you only need one firewall. If the gateway is not running a firewall, then I strongly recommend running a firewall on each computer. Also, if some of the computers in your company are laptops, they should be running firewalls in case their owners dial into the Internet while traveling. People have their own preferences, but I have been very happy with the Zone Alarm firewall. If you want to check to see if your computer is exposed, you can go to www.grc.com and run the tests under the "Shields Up!" section of the site. This great site run by Steve Gibson provides a quick test to see how vulnerable your computer is to hacking over the Internet.

To Brad Gilmer:

Well... you've done it again!

You've said in two short pages what an entire networking for dummies book took two chapters to do.

Good article and good job! Best,

TONY BE

#### February Freezeframe:

Q. What was the last year that the NAB convention was held outside Las Vegas, and where was it held?


A. 1996 was the last year the convention was held outside Las Vegas, in Dallas. No one correctly guessed the year, although several got the place correct.

#### Test your knowledge!

See the Freeze Frame question of the month on page 6 and enter to win the redesigned *Broadcast Engineering* t-shirt.

Send answers to bdick@primediabusiness.com





You need to thread multiple formats through one server as cost-effectively as possible.

Meet the only platform that can pull it off.

The PVS 3000 Profile® XP Media Platform supports SD and HD materials in the same server—and on the same timeline. No external devices. No extra staff for converting materials. No automation system reprogramming.

Just one system that handles everything.

Need to mix an SD commercial with an HD sporting event? Or an HD ad with an SD newscast? The PVS 3000 converts materials on the fly to the appropriate format. In fact, it literally cuts in half the number of channels necessary for multi-format broadcasting.



To learn more about the PVS 3000 and what it can do, please visit: www.thomsongrassvalley.com/pvs3000.

## Buy, sell or trade?

BY CRAIG BIRKMAIFR

ust in case you've béen away on a world cruise, or you are a broadcaster caught in the Golden Age of TV time warp, the Federal Communications Commission completed a biennial review of its media ownership rules on June 2, as mandated by the 1996 Telecommunications Act. This is the same legislation that authorized the broadcast DTV transition and launched massive radio industry consolidation, resulting in single-owner radio clusters in most major markets.

For 20 months, the NAB, the broadcast networks, large station groups, a variety of public interest groups and hundreds of thousands of citizens inundated the FCC with comments to three notices of proposed rulemaking related to media ownership. In the weeks leading up to the announcement of the new rules, the big media actually started covering the story. The story is that the new rules could lead to a new media reality in which the masses would get the majority of their information through a rapid proliferation of broadcast portals controlled by a handful of powerful media companies.

If the new rules stand up to anticipated court challenges and/or legislation that would reimpose most of the existing ownership caps, the content delivered by newspapers, radio and TV stations, and Internet news portals could become a homogenized product produced by a few big media conglomerates. Who will control these broadcast portals in a brave new digital world, is far from certain.

The decisions made over the next



#### **Balance of powers?**

After the FCC released the new rules, Chairman Powell noted that the number of outlets and the number of independent owners have risen dramatically over the course of the last 40 years – from three broadcast networks originally, to three 24 hour all-news networks, seven broadcast networks and over 300 cable networks today.

Clearly there appears to be an abundance of sources of information to-

## Who will control these *broadcast portals* in a brave new digital world, is far from certain.

few years by independent owners of newspapers, radio and TV stations will strongly influence the outcome. Is it time to sell out, take the money and run? Or is it time to move proactively, buying, trading and partnering in an effort to compete with the conglomerates who seek to control both content and distribution, and most important, the billions and billions in advertising revenue generated in more than 200 U.S. markets.

day. The content flowing through those portals, however, is largely controlled by only five media conglomerates. Disney (ABC), NewsCorp (FOX), General Electric (NBC) and Vicacom (CBS) control about 80 percent of the combined broadcast/cable/DBS viewing audience. AOL/Time Warner controls another 10 percent.

Few things escape the attention of those aligned on one side or another of any issue, and Powell is correct in asserting that there are many new ways to bypass the mass media gatekeepers. The real power of the mass media, however, lies in its ability to determine whether an issue is covered in the media most likely to reach the masses.

Just weeks before the FCC made its decision, a media industry leader sent a letter to the FCC asking it to extend the comment period on the ownership rules. "I heard about this public comment opportunity through word of mouth," he wrote. "The major networks have done very little to inform the public of this extremely important issue." The letter was from Michael Eisner, CEO of Disney, which owns ABC, one of the

FRAME GRAB A look at the issues driving today's technology

New services may generate revenue

DBS subscribers show interest in DVR, HD and VOD

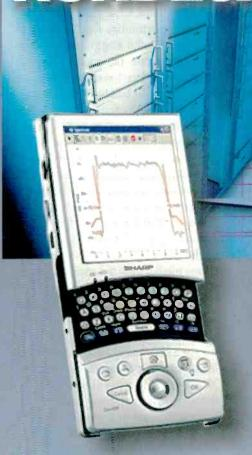
New Service	Percentage of DBS customers interested
DVR	27
HDTV	23
Satellite Radio	18
VOD*	14
*Defined as a service subscribers for a per- and rewind features.	e currently available to digital cable use fee offering pause, fast forward

SOURCE: Taylor Research

www.taylorresearch.com

EFA Family of Television Test Receivers

### ROHDE&SCHWARZ



tell you what your transmitter is doing?

## Ours William EFA-NET

**ROHDE & SCHWARZ, INC.** 

8661 Robert Fulton Drive Columbia, MD 21046 410-910-7800 1-888-837-8772 2003 Silver Jubilee RSA in USA

http://www.rohde-schwarz.com

networks that ignored the story even as it lobbied heavily for the rule changes.

The massive consolidation that took place in the radio industry after deregulation in 1996 has been cited frequently as an example of the downside of media consolidation. In particular, Clear Channel, which now owns more than 1200 stations, was a

target. The company has become a dominant force in the music industry through its control of playlists and concert venues in major markets. The Federal Trade Commission is investigating to determine if they are exerting monopoly powers in this area. And Clear Channel has used technologies like voice tracking to control costs and gain the

efficiencies that Chairman Powell and his fellow Republican FCC commissioners cited as a potential benefit of the media cross-ownership and consolidation.

On one hand, Clear Channel has reduced opportunities for the DJs and announcers who might otherwise be employed across the country. On the other hand, they have brought a degree of "market balance" to an industry dominated by the music industry oligopoly.

The need to improve operational efficiencies is a fact of life for broadcasters today. The abundance of consumer choices and resulting market fragmentation make it more difficult for second-tier stations to succeed financially. The newspaper industry consolidated in the face of competition from electronic media; now broadcasters face a similar competitive environment.

While many people are expressing concerns about the potential negative impact of media consolidation, there may be a silver lining to this cloud. Most of the network conglomerates left the NAB because it opposed increasing the network ownership caps. Large station groups, who are in a position to grow and provide a counterbalance to the big networks, now dominate the NAB. Perhaps more important, larger groups may be able to invest in content, as we have seen with Scripps Howard, which created a group of successful cable networks including the Food Channel and HGTV.

This is not a time for independent broadcasters to fold their hands...the game is just getting interesting.

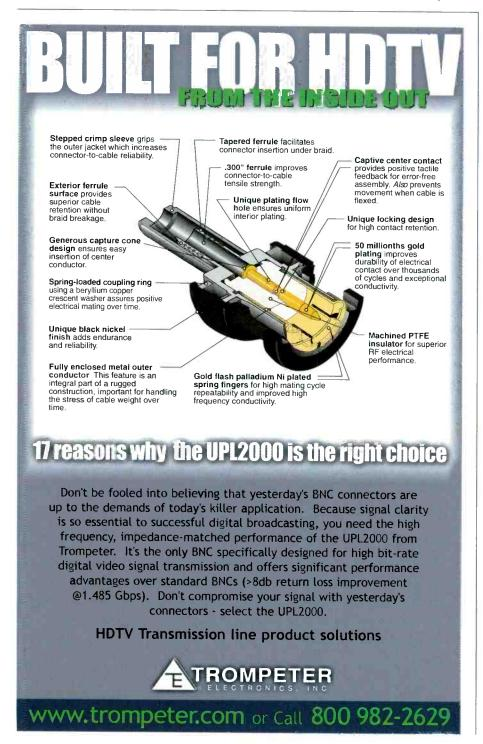
Craig Birkmaier is a technology consultant at Pcube Labs, and hosts and moderates the OpenDTV Forum.

#### IN ADDITION


For a closer look at the issues surrounding the media ownership ruling, visit

www.broadcastengineering.com.





#### **Trust your ears**





JUST ADD TALENT

DPA microphones have proven their excellence in natural sound for decades - becoming a reference standard in studio microphones. Today, we provide a wide range of professional microphone solutions for studio, live, house of worship and broadcast use. Whether you're in sound reinforcement or in search of a perfect recording, capturing your original sound in crystal-clear quality is a good start. That's why we encourage you to take a closer listen to DPA microphones.

## DTV signal may be used for analog must-carry



BY HARRY C. MARTIN

he FCC recently ruled that an analog TV station is entitled to must-carry status on local cable systems if its DTV signal reaches the cable headend, even if its analog signal does not.

Under the FCC's rules, if a station's over-the-air signal does not have a "good quality signal" at a certain headend, the station is not entitled to carriage on that system. However, the FCC has long allowed full-power stations to qualify for must-carry by using alternate means. These include microwave hops, fiber, translators or satellite links.

A station's DTV signal may cover a broader area than does its analog signal, but for must-carry purposes, the FCC has just recently recognized DTV coverage as an alternate to analog. The station's DTV signal is picked up overthe-air at the headend, then converted to analog and transmitted on the cable system like any other analog TV signal. Cable TV operators have seen this as a form of "back door" must-carry for DTV, and have opposed it. This situation has changed as a result of the new decision.

#### **Dateline**

Stations in the following states, commonwealths and territories must file their biennial ownership reports with the FCC, and place their annual EEO reports in their public files and on their Web sites, by Aug. 1: Alaska, American Samoa, Florida, Guam, Hawaii, Iowa, the Mariana Islands, Missouri, North Carolina, Oregon, Puerto Rico, South Carolina, Virgin Islands, and Washington.

The decision was in response to a must-carry complaint filed by a station with an analog station, as well as a simulcast DTV signal on another channel. The station demanded carriage on a particular cable system, even though there was no dispute that the analog over-the-air signal did not meet the FCC's minimum strength requirements at the cable headend.

The bureau ruled that the station's DTV signal could be used to transmit the station's programming to the headend, and qualify for must-carry, as long as (1) the programming on the DTV signal is identical to that of the analog signal; and (2) the station pays the costs of conversion equipment at the headend. The bureau also stated that this does not constitute "dual carriage" because only the station's analog signal is being carried, and only one feed of the station will be carried on the cable system. The bureau reaffirmed the current commission policy that stations with both an analog and a DTV signal are not entitled to mustcarry for the DTV signal until the analog license is surrendered.

While the FCC decision may be appealed, TV stations should now consider using their DTV signals to qualify for analog must-carry, as long as they are willing and able to fulfill the simulcasting and converter-provision conditions in the new decision.

#### **Environmental action plan**

FCC Chairman Michael Powell is serious about protecting historic and environmental resources from burgeoning tower construction. Powell released a statement in May announcing his "action plan," the agency's first comprehensive strategic plan to improve the FCC's ability to comply with the long-standing mandates of the National Environmental Policy Act of 1969 (NEPA) and the National Historic Preservation Act of 1966 (NHPA) while simultaneously accelerating deployment of communications infrastructure, including broadcast towers.

The four basic initiatives are to increase agency expertise and modify rules as needed; improve transparency and communication with external parties; make commission processes more effective and efficient; and provide vigorous enforcement.

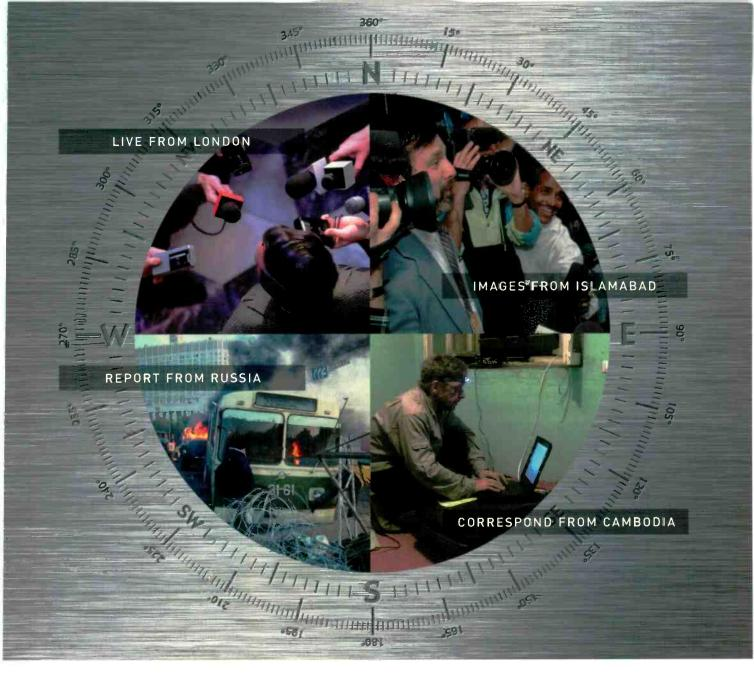
For years the FCC has declined to consider the overall issue of the placement of towers in or near environmentally, historically or culturally sensitive areas. While Congress has long directed the commission (and other agencies) to consider such issues in connection with their normal activities, and while the commission did, in response, dutifully adopt a set of environmental rules several decades ago, by and large the commission has shown no enthusiasm for expanding its regulatory role into the environmental, historical or cultural arenas.

Chairman Powell's "action plan" may reflect a major shift away from that historical reluctance. If the full commission follows Powell's lead, broadcasters are likely to find that the process of relocating their towers will be subject to a good deal more complication and uncertainty.

Harry C. Martin is an attorney with Fletcher, Heald & Hildreth PLC, Arlington, VA.



Send questions and comments to: harry\_martin@primediabusiness.com



## TRACKING DOWN THE STORY MIGHT BE HARD. SENDING IT WON'T.

Unfortunately, the places in the world that make news don't always build the best local communications networks. Which can be a bit of a problem for reporters and broadcasters, especially when live transmissions or urgent news updates are demanded. But, fortunately, Inmarsat has the answer. Or rather, a range of them. Our unique network covers almost the entire globe, with an unrivalled record for reliability. And offers a full suite of Inmarsat Global Area

Network solutions, including high-speed voice, data and video transmission; web access; e-mail and fax. To find out how we can help make sure your stories get across, just visit our website at www.inmarsat.com/media

inmarsat

Total Communications Network

©2003 Inmarsat Ltd. All rights reserved.

Wherever. Whenever.

Monitoring

**Tracking** 

Voice

Data

### Centralized graphics C. JASON MANCEBO

ith the recent FCC rulings on ownership rules, interest will likely increase in the topic of centralized graphics in news production departments. A brief overview is in order to assist in determining if a centralized graphics workflow system is right for your operation.

#### **Overview and discussion**

The Weather Channel and TV Guide had two of the first centralized graphics operations. These pioneering systems were in place and up and running before the terms centralized graphics or centralcasting were coined. Now centralized graphics systems are widely used, primarily by station groups with news operations in multiple markets. With limitations on single-market ownership relaxed, it is logical that centralized graphics will also be engaged within markets to further increase operational efficiencies.

Centralized graphics is a system that provides a central location for creating graphics and a system of distributing these graphics to remote facilities. Centralized graphics are frequently employed by station groups seeking to consolidate, centralize and ultimately lower the expense of creating graphics content. While management is not reducing head count at facilities, a centralized workflow allows reduced hiring in graphics creation and news departments by allowing journalists and other non-artist members of the team to either selectively drag and drop remotely created packages into their newscast or automatically apply a graphics template created for a local "look and feel" to remotely created content.

Additionally, by employing more experienced graphics talent at hub locations, station groups are able to increase the quality and uniformity of the "look and feel" at local stations.

#### **Operations and workflow**

In a centralized graphics workflow, there are two distinct types of facilities. The central or hub location acts as the primary graphics content creation and distribution facility for the system. The remote or spoke locations



By providing the protocols to make their systems MOS compliant, most vendors are eliminating the need for customers to spend time and money on an extensive customization project. But, in the case of legacy systems or non-MOS systems, some level of customization is to be expected. While

#### Now centralized graphics systems are widely used, primarily by station groups with news operations in multiple markets.

are typically smaller-market stations using the content created at the hub for local broadcast. Many real-world facilities often have three or four spoke locations functioning as hubs. A centralized graphics system does not use a real-time, centralcasting type of distribution, but rather, employs a filebased, non-real-time content distribution network (CDN). In addition to getting content from the hub location, spoke stations often search peer spoke systems. The centralized graphics system facilitates this sharing.

Increased collaboration is a natural byproduct of such active sharing of information. Peer-to-peer relationships allow multiple locations to actively use relevant graphic information.

The challenges of such a complex system may at first seem daunting, but most vendors are aware of the situation and are prepared to work with professional systems integrators and their customers to accomplish the project goals. The main issues faced in the integration of these systems today are communication with legacy systems and integration with current

there's not a perfect plug-and-play solution, vendors are aware of and prepared to work on these issues.

While several vendors are now selling varied solutions to solve broadcasters' issues, the most successful return on investments are seen where a strong centralized infrastructure was put in place as a key and integral part of the project. In addition to content creation systems, a full-featured and specifically designed asset management system is key to gaining all of the benefits of a centralized system. Systems that are not built on industry standards such as those from the World Wide Web Consortium (www.w3.org), are short-lived, because they are islands unto themselves and as such are more costly and limit extensibility and expandability. Successful vendors are wisely conforming to the standards. As a result, more complete, full-featured, interoperable systems are available to the broadcaster seeking a solution for long-term success in remote graphics.

C. Jason Mancebo is president and chief technologist at Korsade Technologies.



#### Careful. Other stations might get jealous.

Speed. Quality. Flexible workflow. From acquisition to air, you can have it all with Avid. Of course, your competition might not be too happy about it. For more info, visit www.avid.com or call 800 949 2843.

Avid.

#### 720x483p SDTV format

BY MICHAEL ROBIN

he latest revision (Feb. 7, 2003) of SMPTE Stan-dard 293M, 720x483 Active Line at 59.94-Hz Progressive Scan Production – Digital Representation, defines the SDTV 720x483p image sampling system. The standard covers both GBR and YC<sub>B</sub>C<sub>R</sub> formats. Its ITU counterpart, ITU-R BT.1358, covers the 525-and 625-line progressive systems.

The formats described in both standards have a 16:9 aspect ratio. The 483 figure in the SMPTE version refers to the active number of lines per frame. The principal application of this standard is to produce enhanced standard-definition television (EDTV)

Item	Parameter	Value
1	Frame rate (Hz)	59.94Hz
2	Interlace ratio	1:1
3	Number of total lines	525
4	Number of active lines	483 (43-525)
5	Blanked lines	1 to 42
6	Line frequency (f <sub>H</sub> )(Hz)	31,500/1.001 ±3 ppm

Table 1. Picture scanning characteristics of the 525x483/59.94 format

signals for digital television broadcasting as per the ATSC standard. Table 1 details the picture scanning characteristics of the 720x483p format.

#### The digital representation

Table 2 details the digital representation of the format. The digital coding is based on one luminance,  $E'_{\gamma}$ , and two color-difference,  $E'_{CB}$  and

 $E'_{CR}$ , analog signals. The specified coded signal matrix coefficients are as in ITU-R BT.601. The specified color primaries and transfer characteristics are as per SMPTE 170M. The implication here is that format conversion applications into and from ITU-R BT.709 (HDTV formats) require matrixing as well as colorimetry parameters recalculation.

The luminance sampling frequency of 27MHz is obtained from

the analog input video sync signal using a phase-locked-loop-controlled oscillator operating at 858 x  $f_H$ , resulting in a Nyquist frequency of 13.5MHz. The specified anti-aliasing low-pass filter has a cutoff frequency of 12MHz.

www.kagan.com



The color-difference signals' sampling frequency is 13.5MHz or 429 x f<sub>H</sub>, resulting in a Nyquist frequency of 6.75MHz. The specified anti-aliasing low-pass filter has a cutoff frequency

Item	Parameter'	Value
1	Coded signals	$E'_{Y} = 0.587 \; E'_{G} + 0.114 \; E'_{B} + 0.299 \; E'_{R}$ $E'_{CB} = 0.5643 \; \{E'_{B} - E'_{Y}\}$ $E'_{CR} = 0.7133 \; (E'_{R} - E'_{Y})$
2	Sampling frequency (MHz)	Y: 858 x $f_H$ = 27.00 C <sub>B</sub> : 429 x $f_H$ = 13.5 C <sub>R</sub> : 429 x $f_H$ = 13.5
3	Sampling structure	-Orthogonal -Line, field and frame repetitive -C <sub>B</sub> , C <sub>R</sub> samples cosited with odd Y samples in each line
4	Samples per total line	Y: 858 C <sub>B</sub> : 429 C <sub>R</sub> : 429
5	Samples per active line	Y: 720 C <sub>B</sub> : 360 C <sub>R</sub> : 360
6	Coding	Uniformly quantized PCM
7	Black level Y	040 <sub>n</sub> (64)
8	White level Y	3AC <sub>h</sub> (940)
9	Lower peak C <sub>B</sub> ,C <sub>R</sub>	040 <sub>h</sub> (64)
10	Upper peak CB,CR	3CO <sub>h</sub> (960)
11	Vide a data range	004 <sub>h</sub> to 3FB <sub>h</sub> (4 to 1019)
12	Lower prohibited codes	000 <sub>h</sub> to 003 <sub>h</sub> (0 to 3)
13	Upper prohibited codes	3FC <sub>h</sub> to 3FF <sub>h</sub> (1020 to 1023)

Table 2. Digital representation of the 720x483/59.94 format

of 6MHz. The selected sampling frequencies result in an active line with 720 Y samples and 360 each  $C_{\rm B}$  and  $C_{\rm R}$  samples.

As shown in Figure 1 on page 22, the digital representation assumes two separate bit-parallel datastreams consisting of:

- A digital datastream conveying a digitized luminance bit-parallel signal Y with a data rate of 27Mwords/s.
- A digital datastream conveying digitized time-division-multiplexed bit-parallel signals  $C_B$  and  $C_R$  with a data rate of 27Mwords/s.

Each datastream carries the active video information as well as its own TRS information, end of active video (EAV) and start of active video (SAV), and the ancillary data if present.

In a 10-bit system, the digital information occupies a range extending from  $000_h$  to  $3FF_h$  (0 to 1023 decimal).

				RA		bus	ines			t tomorrow's technology rtunity	
Rev	/enu	es gi	row a	s con	sum	ers t	ap in	to m	obile	data services	
	25		71 100	- AVA 0		T		24.	505		
ars :	20							232	332		
in billions of dollars	15				15.6		043				
iltions	10	9.0		13.0! 861	50						
=	5 4.8	353									
	0	2004	2005	2000	2007	2000	2000	2010	2011		
	2003	2004	2005	2006	2007 Year	2008	2009	2010	2011		

SOURCE: Kagan

## Versatile. Reliable. Affordable. The new WVR600 Series Waveform Rasterizer. From Tektronix, of course.



Tektronix WVR600 Series Waveform Rasterizer. Powerful yet easy-to-use, the new Tektronix WVR600 Series Waveform Rasterizer lets you monitor SD-SDI, analog composite and audio signals. And with the new FlexVu<sup>™</sup> display, you can view four different aspects of the same signal simultaneously, configuring the display to fit your specific application. The WVR600 Series, with its all-digital architecture, provides the accuracy, stability and repeatability modern video demands. Plus you get session screens, error logging and Tektronix' exclusive gamut displays. Finally, it's backed by the brand you trust. Monitoring your signal has never been easier. Find out why at 800-426-2200 x3088 and www.tektronix.com/wvr600-us



Table 2 shows that the luminance (Y) signal normally extends from black,  $040_h$  (64), to  $3C0_h$  (960). In order to cater to overshoot and undershoot, the allowed range is extended from  $004_h$  to  $3FB_h$  (4 to 1019). Values from  $000_h$  to  $003_h$  (0 to 3) and  $3FC_h$  to  $3FF_h$  (1020 to 1023) are reserved for TRS signals (EAV and SAV).

The EAV and SAV signals each consist of a four-word sequence:

•The three synchronizing words with hexadecimal values of, respectively, 3FF, 000 and 000.

•The XYZ word, which carries the V bit, the F bit and the H bit. These bits define the vertical and horizontal blanking. Note that the F bit is always zero as there are no fields requiring identification. In addition, bits P0, P1, P2 and P3, which assume values depending on the status of the V, F and H bits, provide a limited error correction (single error) and detection (two errors) of these bits.

## Table 3 compares the potential in

Figure 2. Typical frequency response of the C<sub>B</sub>/C<sub>R</sub> and Y channels

#### **Resolution considerations**

The static vertical resolution, expressed in "lines per picture height," uses concepts dating back to the 1930s. It is equal to the number of active lines (483) multiplied by the controversial Kell factor taken as 0.7. So the 720x483 format has a vertical resolution of 483 x 0.7≈ 338 LPH. This holds true for camera source signals. Digitally generated signals can individually activate each scanning line, so here the Kell factor is meaningless, and the vertical resolution equals the number of active lines.

Given the active line duration of this format, the horizontal resolution factor is 29 lines/MHz. The specified luminance channel anti-alias filter has a cutoff frequency of 12MHz, as per Figure 2. The horizontal resolution is 12Mhz x 29 lines/MHz+348 LPH. So the luminance horizontal resolution practically equals the vertical resolution. Any

C<sub>B</sub> frame
360 active pixels
483 active lines

C<sub>B</sub> frame
360 active pixels
483 active lines

C<sub>B</sub> frame
13.5MW/s
C<sub>B</sub> datastream

TRS
adder

C<sub>B</sub> C<sub>C<sub>B</sub> multiplexed
frame
720 active pixels
483 active lines

TRS
Y datastream

TRS
adder

TRS
A</sub>

Figure 1. Formation of Y and C<sub>R</sub>/C<sub>R</sub> bit-parallel datastreams

reduction of the passband will result in a reduction of the horizontal resolution. Other digital standards like the 1920x1080 and 1280x720 have a less critical cutoff frequency.

luminance resolution of the 4:3 aspect ratio SDTV SMPTE 259M format (based on Rec. 601) with that of the 16:9 aspect ratio SDTV SMPTE 293M format. As shown, the SMPTE 293M format horizontal resolution is considerably lower than that of the SMPTE

Format	SM	APTE 259M	SMPTE 293M		
Component	E'y	E'CB.E'CR	E'y	E'cs.E'ca	
Sampling frequency (MHz)	13.5	6.75	27	13.5	
Nyquist frequency (MHz)	6.75	3.375	13.5	6.75	
Cutoff frequency (MHz)	5.75	2.75	12	6	
Number of pixels per active line	720	360 each	720	360 each	
Resolution factor (Lines/MHz)	- 79		-29		
Horizontal resolution (LPH)	- 454	-217	-348	-174	
Active lines per frame	485		483		
Vertical resolution (LPH)		~ 339	*338		
Multiplexed serial bit rate (Mb/s)		270		540	

Table 3. Comparison of resolutions of two SDTV 525-line formats

259M format horizontal resolution. This is due to the relatively low Y and  $C_B/C_R$  sampling frequencies. The result is stretching the Y samples (720 per active line) and  $C_B/C_R$  samples (360 each per active line) over a wider (16:9 aspect ration) screen. The serialization

of the bit-parallel Y (27Mwords/s) and multiplexed  $C_{\rm B}/C_{\rm R}$  (27Mwords/s) results in a bit-serial signal with a 540Mb/s bit rate. SMPTE Standard 344M covers the subject.

One of the early attempts at handling a 525-line interlaced format with a 16:9 aspect ratio, while maintaining the 4:3 aspect ratio horizon-

tal resolution resulted in a Y sampling frequency of 18MHz and a  $C_B/C_R$  sampling frequency of 9MHz each. The associated bit-serial signal had a 360Mb/s bit rate. The Panasonic D5 tape format could record this format, albeit

with an eight-bit precision. This was the only VTR capable of recording this format. This signal format has not survived and is not an ATSC suggested format.

Because the format is progressively scanned, the reproduced pictures do not suffer from interlace artifacts such as sporadic interline flicker and movement judder. When viewed side-by-side, while displaying the same program material, the 16:9 SMPTE

293M format picture looks better than a 4:3 SMPTE 259M format picture, even though the latter has a higher horizontal resolution. This, coupled with the fact that MPEG compression is easier to carry out on a progressively scanned video signal and that a 6MHz

ATSC channel can carry four SMPTE 293M programs, will undoubtedly attract a considerable segment of the broadcasting community.

Michael Robin, a fellow of the SMPTE and former engineer with the Canadian Broadcasting

Corp.'s engineering headquarters, is an independent broadcast consultant located in Montreal, Canada. He is co-author of Digital Television Fundamentals, published by McGraw Hill.



Send questions and comments to: michael\_robin@primediabusiness.com

## **Take Control of Television Loudness**



The first step to solve loudness variations between programs or channels of your television service is to take accurate and consistent measurements. The award-winning Dolby LM100 Broadcast Loudness Meter includes design innovations to easily measure the subjective loudness of dialogue in terrestrial, satellite, and cable services. Once television loudness is measured, at last, you can control it to make both you and your viewers happy.

For more information, please visit our website or email us at tvaudio@dolby.com.

#### LM100 Features

**Dialogue Intelligence™** is a revolutionary algorithm that analyzes the input signal and only measures during the presence of speech.

Multiple Inputs accept twochannel analog and digital, multichannel Dolby Digital and Dolby E, and, optionally, in-the-clear analog CATV and off-air RF signals (LM100-NTSC version).

#### Software Remote Control

allows extended logging and enhanced analysis via PCs.

#### Comes in two configurations:

LM100-LTC can log to external timecode; LM100-NTSC additionally measures NTSC CATV and off-air signals.



LM100 Software Remote Control



#### SONET

BY BRAD GILMER

n the November column, we gave an overview of ATM and briefly described how ATM uses synchronous optical network (SONET) as its transport layer. This month, we take a closer look at SONET and some of the telephone-industry nomenclature behind the technology.

You might wonder why broadcasters would care about or need to know a core telecommunications technology such as SONET. The answer is simple: convergence. We are now at the point where video, data and voice are commonly being carried over the same infrastructure. And SONET is an ubiquitous, standardized, high-speed network capable of delivering information at very high speeds.

#### **Evolving jargon**

Broadcasters frequently run into terms such as T-1, DS-3 and OC-48. Let's see how these terms evolved. When the telecommunications industry transitioned from analog to digital, it settled on a speed of 64kb/s for one voice channel. This defined the lowest level or base signal for digital

Channel name Non-synchronized channels	Bit rate	Equivalent
DS-0	64kb/s	One voice channel
DS-1 or T-1	1.544Mb/s	24 voice channels
DS-3	44.736Mb/s	28 T-1s or 1968 voice channels
SONET		
VT-1*	1.727Mb/s	Synchronous equivalent to DS-1
0C-1* or STS-1*	51.840Mb/s	1 DS-3 (plus overhead)
0C-3* or STS-3*	155.52Mb/s	3 DS-3s
0C-12*	622.08Mb/s	12 DS-3s
OC-48*	2.488.320Gb/s	48 DS-3s
OC-192*	9.953.280Gb/s	192 DS-3s
*Denotes synchronous transp	oort	

Table 1. Various telecommunications circuits and associated bit rates.

transport. A trunk line (T-1 line) carries 24 voice channels and runs at 1.544Mb/s. (If you take 64 and multiply it by 24, you come up with 1.536, not

1.544. Extra bits are added to each channel for synchronization.)

AT&T long ago referred to the T-1 datastream as simply a datastream (DS). The resulting nomenclature is DS-n, where "n" indicates the number of datastreams. A DS-0 is equivalent to a 64kb/s voice channel. A DS-1 is the same as a T-1 and has a bit rate of 1.544Mb/s. SONET's base level, optical channel 1 (OC-1), is 51.84Mb/s and is equivalent to one DS-3. OC-n stands for optical channel "n." STS-n stands for synchro-

data model, where you may substitute layers without disrupting layers below.

#### Timing is everything

As you can see from Table 1, DS-n channels are asynchronous. DS-n data rates can vary up to 20 parts per million (a DS-3 at 44.736Mb/s can vary by as much as 1.7kb/s). This has several impacts. First, if you want to stack multiple DS-ns together, you have to add extra space for stuffing bits to deal with the variation in timing of each

## You might wonder why broadcasters would care about or need to know SONET. The answer is simple: convergence.

nous transport signal "n." OC-n is the optical equivalent of the electrical transport provided by STS. Table 1 shows the various telecommunications circuits and their associated bit rates.

Currently, OC-192s is the highest speed of commonly deployed SONET networks. At 9.9Gb/s, an OC-192 can carry 129,024 voice circuits or more

than 3000 3Mb/s, MPEG-2-com-pressed television signals. Only connections between the largest cities require this much bandwidth.

SONET is designed to be payload unaware – as an underlying transport technology it has no knowledge of what it is carrying.

And any higher protocol layers such as ATM or IP cannot have any dependency on SONET technology per se. This is a classic implementation of the ISO 7 layer

individual DS-n. Since telecom infrastructure is built upon combining tributary datastreams into larger transport pipes, this compounds and becomes significant wasted space.

SONET networks are synchronous and they control timing very tightly. SONET switches use a Stratum 1 atomic clock for their reference, and SONET includes a hierarchy that allows lower nodes to derive timing references from these highly accurate and stable clocks. This tight timing greatly reduces the need for stuffing bits (SONET uses pointers instead). Since DS-3s are commonly used as tributaries to SONET streams, SONET includes the concept of the virtual tributary (VT). VTs are synchronous versions of DS-3s that run at a constant 1.728Mb/s. In this way, asynchronous tributaries can contribute to synchronous SONET networks.

Additionally, tight timing allows switching in the optical domain. This is important because optical switching is faster, more reliable, less costly and results in less signal degradation

#### The Most Advanced CG Ever Created





















Inscriber Inca Studio is part of a revolutionary new family of products that will change the way you think about character generators. Instead of tying up several switcher rails with multiple CGs, DDRs, logo generators and other equipment, Inca Studio lets you do it all on a single channel with features such as:

- independent clock and logo channels- create & display clocks and bugs without using a separate box or channel
- realtime clip to clip dissolves- dissolve between clips which can reside on any surface of Inca Studio's multi-layer composited graphics
- key & fill input- the ability to input both key and fill for capture as well as for video passthrough allows you to use it as part of your compositing stream
- realtime organic transitions- no NLE required, Inca Studio provides realtime transitions using images as mattes
- multi-layer 3D effects- apply 3D effects like warp, twist and page curl to backgrounds, text or graphics

Contact Inscriber to discover more reasons why Inca Studio is the most advanced CG ever created.



than switching in the electrical domain. Without this capability, signals would have to go through an optical-to-electrical (O/E) conversion, be switched as required, and then go through an electrical-to-optical (E/O) conversion for onward transmission.

#### Like TV but different

Understanding how data are loaded into a SONET frame is easy for a television engineer. In a television analogy, each SONET STS-1 frame consists of a television "line" that is 90 bytes wide. Each television "field" comprises nine television lines. The computer scans the line from right to left, jumps down to the next line and does it again. At the beginning of each line is a "horizontal sync pulse" (transport overhead). STS-1 frames are sent at a rate of 8000fps. The math to get to 51.840Mb/s per SONET STS-1 frame is dead simple: 90 bytes per line x 9 lines x 8 bits per byte x 8000 fps = 51.840 Mb/s

#### **Topologies and features**

As you might expect, SONET supports a wide number of networking topologies, including point-to-point, star and ring. It also supports add-drop, a cable-television-industry term with which you may be familiar. Remember, SONET is doing all of this in the optical domain. This is important. Until the advent of SONET, it was not possible for telecommunications companies to switch or to

provide handoffs to other carriers in the optical domain. An O/E and subsequent E/O conversion was required to go between boxes from different manufacturers. SONET enabled interoperation of vendors' equipment in the optical domain, allowing carriers to interconnect at lower cost and higher speeds.

SONET's add-drop feature is critical to telecommunications providers and may ultimately prove critical to broadcasters as well. Because SONET is a core transport technology, carriers must be able to add or delete even a single 1.5Mb/s VT-1 circuit from a 2.4Gb/s OC-48 feed (or any other combination, for that matter). Users want to be able to add and remove payload from the system at any point. The process by which SONET enables this is fairly simple, but it involves a whole lot of terminology that we cannot wade through here. Suffice it to say that SONET supports the ability to add or delete tributaries from a larger pipe.

SONET was designed from the ground up to provide "carrier-quality" transport, meaning that it must have very low error rates and elaborate alarming and restoration features. Broadcasters understand the concept of low error rate. But the concept of alarming and restoration may have slightly different connotation in the telecommunications world. Carriers have developed elaborate automated error-monitoring, alarming and

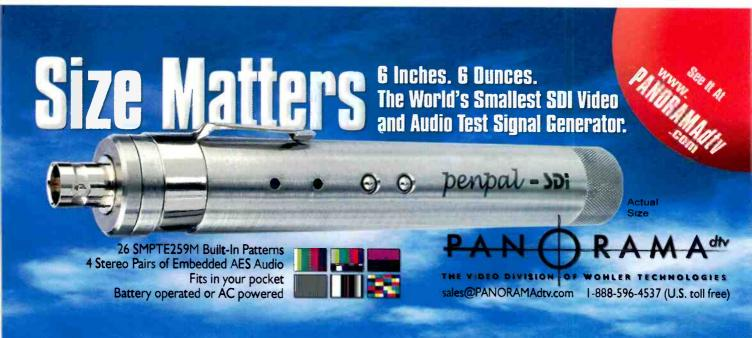
restoration features on their networks. These systems constantly monitor transport circuits for errors. When errors on one circuit exceed a preset threshold, the system switches to a backup path and generates an alarm. When the equipment is repaired, the system automatically switches it back into service. Note that it is difficult to equate errors in a SONET network (typically expressed as bit errors) to video error measurements such as EDH errors. Also, because MPEG has varying responses to errors depending on where in the MPEG bitstream the error occurs, it is difficult to correlate errors in an underlying SONET network with outages experienced on a video feed. But broadcasters should know that video ultimately transmitted over SONET is carefully monitored and that elaborate alarm technology is present on all major SONET circuits.

As convergence becomes a reality, it is important for broadcasters to acquaint themselves with a growing body of knowledge and terminology from the telecommunications and IT world. SONET is a key underpinning of almost all terrestrial WAN video transport.

Brad Gilmer is president of Gilmer & Associates, executive director of the Video Services Forum, and executive director of the AAF Association.



Send questions and comments to: brad\_gilmer@primediabusiness.com





What's the difference....

Centralcasting cuts costs.

ShareCasting cuts costs and keeps advertisers happy.

ShareCasting provides more for profitability than what centralcasting alone can offer.

Centralcasting provides wonderful cost savings. It eliminates duplicated efforts in television station groups. But what about the ability to interact with the local community?

Sometimes the news department wants to change the number of breaks, or move commercials so they don't conflict with the stories.

The local sales manager sometimes wants to give a special position to a favored customer.

A local advertiser will call in to find out what time his new commercial is on so he can show his friends.

ShareCasting gives you this local control. Your station is interacting with the community and controlling its own destiny just as it always has. At the same time, ShareCasting centralizes redundant operations. Your profits go up as your costs go down.

Best-kept secret: Florical has solved the last-mile problem, even for the smallest markets. Every station group can now benefit from ShareCasting.

ShareCasting—central cost-cutting with local control.



## Digital audio workstations

BY YASMIN HASHMI

here is now a multiplicity of formats with which the audio professional may have to deal, not least of which are the various multichannel surround choices for TV and theatrical film, and the competing DVD-A and SACD consumer formats. An increasing number of systems are addressing these markets, such as the Cube-Tec AudioCube with its CubeDVD-A authoring package.

For SACD, Sonic Studio has three new products, ranging from an eight-channel processor card and Sonic Studio DSD application software, to an add-on processor board that adds a further eight channels and supports DSD-native EQ and dynamics processing, to an SACD authoring application. The Merging Technologies Pyramix also supports 16 channels of DSD, along with a new DSD de-noise plug-in by Purnotes.

The new SADiE Series 5 DSD8 offers multichannel DSD processing as well as being a fully fledged eight-channel PCM editor supporting all high-resolution formats.

For audio post to picture, an increasing number of digital audio workstations (DAWs) now support multichannel surround in one form or another, with useful features such as the multitrack trim of surround stems as supported by the AMS Neve AudioFile.

In addition to loop mixing, waveform editing, DSP effects, mastering and analysis tools, and audio restoration, the Syntrillium Cool Edit Pro includes a multichannel encoder for surround sound. The Steinberg Nuendo supports a Dolby Digital encoder plug-in for AC3 encoding from mono to 5.1, and can also export DTS-encoded audio as a WAV file to directly burn a 5.1 mix to CD. The Digidesign Dolby Surround Tools option allows

users to produce Dolby Surround LCRS mixes (not Dolby Digital 5.1 mixes) on both Mac and Windowsbased Pro Tools TDM systems.

#### Multichannel and portable recording

While most DAWs have multichannel operation internally, some are designed specifically for the multitrack recording and playback market. These offer multiple inputs and outputs, sometimes freely routable, sometimes fixed to tracks, and tend to be modular in groups of eight or 24 tracks.

Among the latest arrivals to this mar-

for basic recording to a 10-track model designed for multitrack, high-bit-rate applications. Recording can be to the internal hard disk, internal DVD and external FireWire drive at the same time, with each disk supporting a different file type and sample rate.

#### **Working together**

As commercial realities hit home, an increasing number of manufacturers are working on project interchange. At least 20 DAW manufacturers have either already implemented or are planning to implement AES31 so that whole projects can be inter-

## Many manufacturers are supporting formats for third-party file and plug-in support.

ket is the Otari DR-100. This operates as a 48-track at 48kHz or as a 24-track at 96kHz, has a dedicated 48-track remote, waveform GUI, seamless punch-in/out, several DSP functions, a variety of analog and digital I/O, a removable hard disk, and the ability to import sessions previously created on the RADAR-II system.

The Genex GX9000 supports eight channels of 24-bit/192kHz and DSD recording/playback, while the GX9048 accommodates up to 48 tracks of 24-bit/192kHz or up to 48 channels of DSD recording/playback from a single hard drive. A choice of file formats is supported, and a built-in sample rate converter operates up to 192kHz as well as enables conversion between PCM and DSD.


For multichannel portable or location recording, a handful of new products has come onto the market. Zaxcom has launched three hard disk recorders, namely Deva III, IV and V. These range from a six-track model

changed with other systems. Many manufacturers are supporting an increasing number of formats for thirdparty file and plug-in support.

In addition to AES31, SADiE V5 software allows drag-and-drop of DirectX plug-ins onto a mixer strip. The effect can immediately be heard or bounced in non-real time, and DirectX processes may also be chained on the same mixer channel.

The Merging Technologies Pyramix V4.1 includes direct project interchange formats, including AES31, Open TL, Pro Tools and Sonic Studio. The Emagic Logic Platinum 6.1 allows Digidesign TDM users to use Emagic software instruments in combination with TDM DSP hardware on the Mac OS X platform. It also supports import of Akai S1000/3000 samples.

Yasmin Hashmi is a partner in SYPHA, publisher of The DAW Buyers Guide at www.SYPHAonline.com.



## Relax and CUT THE CORD!

At remote locations around the country and around the world... Systems Wireless has served the Broadcast Industry for 28 years. We've been there / done that and then, wrote the book on it.


So, free yourself up – enter the world of 24/7/365 RF Service superiority - and let us help you to... *CUTTHE CORD!* 

**RENTALS • SALES • SERVICE** 



1.800.542.3332

www.swl.com



## protects against severe storms

CBD-TV Channel 2 was operating with equipment seriously in need of updating when its parent company Media General decided to build an entirely new facility for the station, directly adjacent to their old building and tower.

Although it was unlikely WCBD would ever originate HD programming, Media General did want the new station to be a fully SDI plant, capable of switching and pass-through of HD.

#### Weathering the storm

The region's frequent and severe storms were a major factor in the design and construction of the new facility. When Hurricane Hugo swept through South Carolina in 1989, it destroyed the station's newsroom and

rendered its outdoor generator virtually useless. The new facility had to be able to withstand such severe storms and still remain on the air.

The new building's first floor sits 13 feet above sea level. The broadcast studio, training room, reception area and remote camera storage are all located on this level, along with a covered garage for the station's news vehicles and staff parking. If the studio is threatened by floodwaters, television cameras can be popped off their tripods and installed in a second-floor newsroom.

Master control, production control. edit suites, audio rooms, rack rooms, and the news, marketing and sales departments are all located on the second floor, at 24 feet above sea level, with technical gear including UPS and transmission racks another two feet higher. The station's transmitter was installed at a separate location. If the station is cut off from outside power, it

#### **Equipment** List

Thomson Grass Valley Kalypso and M2100 switchers 7500 series routers Concerto router Encore control system Ikegami HL-45 studio cameras Avid AirSPACE servers Pinnacle MediaStream servers

**FXDeko** 

Thunder LT Lightning

Miranda Densité audio and video DAs

## On-Air With Max Air

Digital Audio For Broadcast

Reliable

Powerful

Affordable

Easy to Learn and Use

Packed with Features

Max Air at KRON Local News Studio San Francisco KRON

Be Sure

www.euprorix.ccm



©2003 Euphonix, Inc. All rights reserred • 220 Fortage Avenue • Fale Flto, CA 54306 • Phone: (650) 85540400 • Fax: (650) 855-0410

can switch to its 750kva generator, equipped with a 4000-gallon fuel tank.

#### **Designing the facility**

Professional Communications Systems (PCS) was chosen as the systems integrator, and set out to deliver a large-market station on a mid-market budget. They adopted engineering practices to utilize 100 percent of each piece of equipment, and took the

operator's perspective to design everything for efficient use by a minimal staff.

Most of the equipment can be operated at multiple points, and individual operator positions have access to most control panels for graphics, CG, automation and ingest. An Avocent KVM router allows control of any graphics or automation systems, the Miranda iControl, and numerous other systems from several designated locations. So, when a graphics operator is not on duty, the TD can control the graphics. During breaking news the MCR operator can control the graphics equipment. Use of the router also reduced the clutter at workstations responsible



A Thomson Grass Valley four-M/E Kalypso switcher and new Pinnacle graphics equipment work together to help WCBD achieve a large-market look.

for the control of several pieces of equipment. System flow and equipment layout were designed around a core infrastructure that can be expanded with minimal cost and effort. To maximize control and monitoring compatibility and redundancy, different equipment platforms were kept to a minimum. Miranda iControl was used for the station's distribution and conversion requirements. The

system allows operational positions to adjust any parameter of the video and audio signals within the complex.

#### Mixing old and new

WCBD wanted to transition existing equipment to the new facility, so PCS adjusted the operation of the old facility to allow removal of designated equipment at specific turnover points.

Prior to the switch to the new facility, commercial playout and automation had to be simultaneous in both buildings. Provision for multiple feeds to both the new and old buildings also had to be made for services such as satellite feeds and microwaves. The project team planned for redundancy so equipment removal wouldn't affect operations.

#### **Making news**


Media General chose Panasonic DVCPRO as the tape format for all of its stations, and 25Mb/s DVC is used for all acquisition and playback at the station, with a mixture of linear and nonlinear editing suites. All external news feeds via satellite, microwave or IP are recorded in the feeds room.

A Thomson Grass Valley four-M/E Kalypso switcher was chosen for production control due to its built-in DVE and still stores, remote control of serial connected devices and

## During breaking news the MCR operator can control the graphics equipment.


its bypass capability, which allows redundant backup via the router in case of switcher failure. The Kalypso, used with Pinnacle graphics equipment, give news programs a large-market look with strong, distinctive branding. The switcher was also configured for control of all videotape players in the feed area as well as serial control of the moving graphics, which reduced staffing demands.


The system ties in well with the station's new 7500 series router and Encore control system. The Encore system maximizes the features of the extensive Image Video UMD and tally systems, which draw information from the routing





Eliminating obstacles for today's broadcaster





#### **Introducing the Pioneer**

When we asked broadcasters what they want in a transmitter, one theme continually resurfaced - broadband. A broadband transmitter allows group owners to minimize spare parts stock and adds simplicity for stations planning to move DTV channels to current analog frequencies, or community broaccasters relocating to core channels. Introducing the Pioneer and Pioneer DT, meeting the needs of today's broadcaster like no other solution on the market. The modular LDMOS amplifiers cover the entire UHF band with no retuning, allowing simple channel changes and minimizing spare parts stock. And all Pioneer and Pioneer DT transmitters can be upgraded to high power with nearly 100% reuse. For over 20 years, the best-engineered transmitters have come from Axcera - The RF Experts.

Axcessing the new era of digital communications
www.axcera.com \ T: 724.873.8100 \ F: 724.873.3105 \ info@axcera.com

system to keep the UMD updated. Active UMD and tallies indicate when the switcher is live to air.

The station chose to use analog audio in its new facility since most of the external feeds into the station were still analog, and the net gain in quality was not enough to justify the additional expense of using AES digital.

A Calrec S2 audio console was chosen for its ability to deal with the varying uses encountered in production control. The console also has extensive intercom capabilities for IFBs and multi-way working, essential for handling the number of live satellite and ENG feeds in use every day.

The facility's new studio is equipped

#### Design team

Media General:
Ardell Hill, sr. vp
WCBD:
Richard Fordham, GM
Jack Becknell, CE
Professional Communications
Systems (PCS):
Glenn Thomason, DE
Rich Merriam, sr. designer
Ed Kothera, sales engineer
C.T. Stellwag & Associates, building
engineering consultant
Rosser International, architect

with Ikegami HL-45 digital cameras, and large plasma screens are used for both news presentations and weather, giving newscasts a distinctive look. Flat panels are used for all preview monitoring for the talent.

Pinnacle MediaStream spot servers, 50Mb/s DVCPRO tape and Avid AirSPACE program

servers are used for acquisition and playback, with each server mirrored for redundancy. Spot servers are one-in, two-out, with one output for monitoring. Program servers are three-in, three-out with one output for monitoring.

WCBD had a small Florical automation system in its old facility, and it made sense to expand on that system. For the transition, PCS moved part of the system over to the new facility, and then used one of the new program servers as a spot server. This meant program and spot redundancy had to be provided by tape machines. After the transition, the system was migrated such that the station had the two old Pinnacle servers for spot playback and the two new Avid servers for program playback.



The new studio utilizes lkegami HL-45 digital cameras, and makes extensive use of large plasma screens for news and weather.

Staying within the Thomson Grass Valley platform, the team chose an M2100 switcher for master control.

#### Meeting a tight deadline

When the system pre-build began at PCS' Tampa facility, on-site installation was scheduled for just three months later.

PCS met the target date, reconstructing the system starting from the core and working out – rack room to master control to production. Today, WCBD's new building is a fully SDI facility, designed and built with the ability to expand and grow easily.

Pete Rightmire is a writer with 25 years experience in the video industry.

**Multi-Channel Master Control** 

**QMC** is the most flexible, most scalable, Master Control system you can buy.

**QMC** is stable, shipping, and On-Air, with more than 130 channels delivered.

- 1-60 Channels
- Up to 4 key levels
- Signal protection
- Dual-channel DVE
- Built-in Logo Store
- New HD Channel
- New SD Twin-Channel





Call for a demo now!

Toll Free 888-638-8745 www.quartzus.com

## it's a digital world:

#### Over 900 TV stations broadcasting in digital

he DTV transition reached another milestone as the NAB count of digital stations exceeded 900 this week. Some 98% of U.S. TV households are in markets served by at least one DTV broadcaster. 78% are served by fig.

#### **OVER 1,000 MPEG IMX DECKS DELIVERED** TO U.S. TV STATIONS AND PRODUCTION HOUSES

ony's MPEG IMX production system achieved another plateau this month as cumulative sales in the United States surpassed 1,000 units. Over 8,000 units have been shipped worldwide. Users praise the format's phenomenal picture quality. operating costs and backward compatibility with decades of assets reco and Betacam SP®, format

#### Over 380,000 DVCAM units sold

Fastest growing professional recording format ever introduced by Sony

#### MPEG IMX IS THE FORMAT OF CHOICE FOR REALITY TV

Los Angeles based rental houses report that influential and successful Reality TV series are converting to the MPEG IMX system. The

ports program

producers with exceptional image quality, an easy migration path from analog gear, workflow improve ments, and advantage

worldwide sales exceed 380,000 VTRs and corders, the DVCAM format has scored I achievements as Sony's fastest-growing the world's number one pro digital video format. DVCAM products have proven popular for television news, corporate and event videos, documentaries and digital cinematography.

#### 40 EPISODIC TV PROGRAMS SHOT ON 24P

Sony's 24P CincAlta™ high definition production format is the brightest star of the relavision season. Some 40 sho

comedies on the six broadcast networks. CineAlta systems are also being used for police and courtroom dramas, as well as live







#### So why are you still using analog?

The Digital Era has reached critical mass. And Sony is making it happen.

Sony DVCAM® and MPEG IMX™ equipment delivers superb digital quality. And wicked fast digital workflow. And digital savings in tape stock and maintenance.

DVCAM and MPEG IMX systems are not just tape formats. They're entire platforms with a full range of nonlinear editors, servers, disk recorders, IP

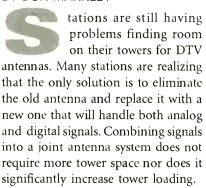
networking, metadata and play-to-air solutions. You can even choose MPEG IMX decks that play back Betacam tapes from as long ago as 1983! That's investment protection the Sony way. And when Sony optical disc arrives, it will be compatible with both DVCAM and MPEG IMX platforms. So you'll be set for years to come.

DVCAM and MPEG IMX recording: The ultimate analog to digital converter. Work Smart. Work Sony.

SO JOIN THE DIGITAL WORLD... TODAY. VISIT US AT WWW.SONY.COM/GODIGITAL TO FIND OUT HOW TO GET YOUR FREE "GO DIGITAL" HAT AND LEARN MORE ABOUT SONY'S DIGITAL SOLUTIONS

## So many stations, so few antennas

BY DON MARKLEY



prior to the conventional hybrid combiner. Then, one station is connected to one of the batwing's inputs and the second station to the other input. The result is two output signals, separated by 90 degrees in phase.

For more flexibility in the antenna, the

parts than a '36 Ford when you add in all the lines, straps, dividers, etc. Yet broadcasters accept it as fully reliable. Panel antennas, both VHF and UHF, are just as reliable when properly designed and installed. The real issue here is the installation. Someone with experience



#### VHF + VHF

Perhaps the simplest of the combinations occurs where both analog and digital signals are VHF and occupy the same portion of the band. That is, they are both either high-band or low-band VHF (either 2 to 4 or 5 to 6). For this application, the familiar batwing or superturnstile antennas are usable because of their excellent bandwidth.

In some cases, a batwing permits two stations to use the same antenna with a minimum of additional hardware. The stations, if analog, must be diplexed

#### When one station is VHF and the other is UHF, your choices dwindle.

conventional solution would be to use a VHF panel array. In that configuration, it is easy to design a directional antenna to meet protection needs. Panel antennas also offer good power handling and bandwidth characteristics.

Some broadcasters have complained that panel antennas have too many components that can cause maintenance problems. Granted, such a configuration requires power dividers, matching networks, multiple feed lines, etc. But the good old batwing antenna has more

A look at the consumer side of DTV

installing batwing antennas must install it or supervise the installation. Grounding and panel adjustments are critical to its performance and reliability.

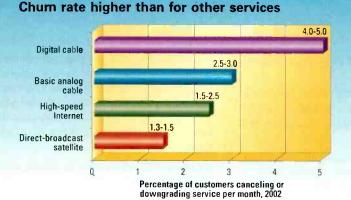
#### VHF + UHF

The next combination is a little more difficult to deal with. When one station is VHF and the other is UHF, your choices dwindle. The obvious solution is to install two antennas. You can stack one antenna on top of the other, sidemount one antenna and top-mount the other, or use either a "T" top or candelabra on the tower. Most manufacturers can provide a VHF antenna on a sufficiently strong mast to support a UHF antenna on top. The transmission line is normally routed on the outside of the lower mast, which does have a minor effect on the antenna pattern.

Dielectric offers a more sophisticated approach to the VHF/UHF problem. The company has developed an antenna that will work with either low-band VHF and UHF or high-band VHF and UHF. In both cases, directional patterns are available and the two signals can be tailored somewhat independently of the other – a neat trick not normally available in multiple-station antennas.

#### FRAME GRAB

Digital cable losing revenue



SOURCE: The McKinsey Quarterly

www.mckinseyquarterly.com

# SATISFYING YOUR REQUIREMENTS, EXCEEDING YOUR EXPECTATIONS.





# NEW DIGITAL PRODUCTION CONSOLE

- Intuitive and easy to learn control surface
- Compact console sizes up to 64 faders and 72 channels
- Extremely lightweight and small footprint
- Full automatic redundancy for all system DSP cards, control processors and power supplies
- All cards and panels are hot-pluggable
- Embedded control system works independently of host computer
- Up to 24 Multitrack / IFB Outputs
- Mix-minus Output per channel
- 12 Aux busses
  - 4 Stereo/Surround 5.1 Outputs
- 8 audio sub-groups
- Powerful signal processing available at all times

Scalable and providing high levels of redundancy with hot-swappable cards and panels throughout, Sigma 100 is aimed at production facilities that do not require large-format consoles but cannot sacrifice reliability or technical specification.

Sigma 100 is available in four cost-effective processing configurations and three frame sizes with a variety of 1/0 interfaces.

CALREC AUDIO LTD.
NUTCLOUGH MILL HEBDEN BRIDGE,
WEST YORKSHIKE HX7 8EZ UK
TEL: +44 (0) 1422 842159
FAX: +44 (0) 1422 845294
EMAIL: enquiries @ calrec.com
WFB: www.caluec.com

NORTH EASTERN USA & CANADA STUDIO CONSULTANTS INC. SALES/SERTICE TEL: (212) 586 7376 FAX: (212) 582 7169 EMAIL: scioloug@aol.com

SOUTH EAST & MID WESTERN USA
REDWOOD MARKETING INC.
SALES/SERVICE TEL: (615) 871 0094
FAX: (615) 872 7080
EMAIL: recwool@isdn.net

WESTERN USA TERRITORIES
SALES TEL/FAX (310) 544 8388
EMAIL: jimw@cairec.com
SERVICE TEL: (310) 849 8516
EMAIL: pstech@varrhllink.net

MERICO
RESPUESTA INTEGRAL, SA de CV
SALES/SERVICE TEL: 0052 55 5766 3018
FAX: 0052 55 5794 6373
EMAIL: respirite @prodigy.net.mx

# "They were eager to make us happy."

# Julie Cameron, Director of Engineering | KWTV, OKLAHOMA CITY, OK



For trusted advice, technology know-how, and broadcast solutions, call PCS. From systems integration to after sales support.

solutions visualized.™

1.800.447.4714 www.pcomsys.com





# **Transmission & Distribution**

By the way, you can find all of these antennas on the manufacturer's Web pages. Some of these sites offer a lot of really neat free software and catalog information.

See the expanded version of this article at www.broadcastengineering.com for new developments in combining multiple UHF stations on the same antenna.

## **Handling power**

One last thing you must consider is the antenna's power-handling ability. If the antenna must accommodate five or six stations, each with an ERP of 5MW and non-directional patterns, well...lots of luck. The best power-handling capability available is about 150kW average power. That's ok for one or two high-power stations, depending on the pattern, and some lower-powered DTV stations. The ideal situation would be a bunch of approximately 200kW DTVs. One panel

antenna can handle enough of those for a medium-sized city. The problem here is the power-handling capability of the individual panels along with their transmission lines. The size of the internal lines is restricted by a limited amount of space available. The same applies to the power dividers.



# **Helpful hints**

When doing the original planning, work with the manufacturers carefully to determine the power budget on the antenna. Remember, as you modify beam tilt and null fill, the power distribution to the various panels will vary. The hottest panel will ultimately determine the power

Richland Towers' dualpurpose antennas on the Richland Atlanta broadcast tower stand 120 feet above the tower. The stack on the left shows these two broadband antenna systems, both carrying DTV and NTSC signals.

rating of the antenna. There is one additional advantage to panels: you can make some really weird designs. For example, beam tilt and null-fill amounts can vary with azimuth to comply with the terrain around a site. So far, patterns must stay essentially the same for all channels, but do not be surprised if someone comes up with a cure for that problem as well.

Don Markley is president of D. L. Markley and Associates, Peoria, IL.

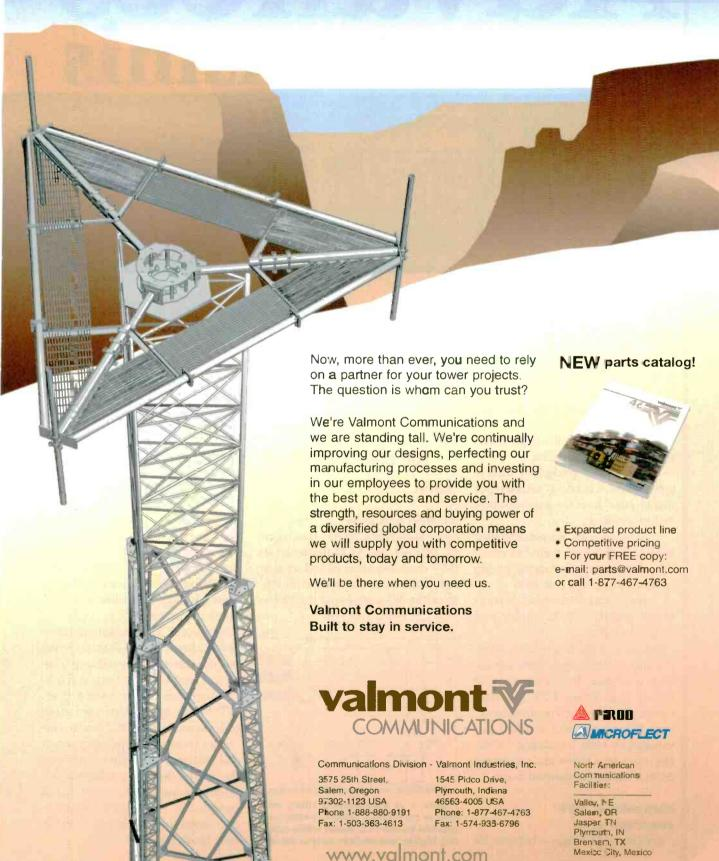
# IN ADDITION

For a closer look at how to fit multiple signals on one antenna, visit www.broadcastengineering.com.



Send questions and comments to: don\_markley@primediabusiness.com

# Standing Tall



# Advances transmis



BY DAVID GLIDDEN

s broadcasters near the completion of the initial on-air phase of DTV, they must manage new challenges to ensure that the entire digital transition is successful. Compared to the initial scope of DTV planning, the challenges in 2003 include:

- An increased emphasis on maximizing UHF coverage area
- An extended period of uncertainty about broadcast interference due to later dates for maximization and replication
- Additional costs of operating dual facilities for a longer period of time
- A need to operate aging analog transmission plants past 2006
- Fewer trained technical personnel to maintain both analog and digital facilities.

Unless managed carefully, these challenges could overwhelm the resources of many broadcasters in this critical stage before DTV generates significant revenue. Fortunately, recent technology and product advancements offer broadcasters effective ways to address and overcome each of these transmission issues.

# Maximizing DTV coverage area

To minimize interference between TV

stations, the FCC requires all stations to limit the amount of power they radiate outside of their designated 6MHz channels. This restriction is in violation of the new mask. To comply with the new mask, they had to reduce their transmitter power output by about 10 percent, which

# By placing a sharp-tuned filter at the output section of the amplifier, a station can eliminate unwanted out-of-band emissions before they are transmitted.

specified by a power vs. frequency curve known as a "mask" (see Figure 1). In 1998, the FCC tightened its DTV mask requirement and, as a result, broadcasters operating at the limits of the old mask found themselves

CVI 5<sub>21</sub> AM 148 MAD 10 ABO 10

Figure 1. A sharp-tuned filter, with proper correction, enables better compliance to the FCC mask while allowing higher transmitter output power.

reduced their coverage area. Many of these broadcasters responded to this by purchasing more powerful transmitters (which have a wider linear operating range) to maintain the same coverage area while conforming to the new mask.

But recent advancements allow broadcasters to achieve greater power output without additional amplification. Combining a temperature-compensated sharp-tuned filter (STF) with appropriate correction techniques in the DTV exciter increases transmitter operating power and efficiency while also attenuating the intermodulation products in adjacent channels. The result is full compliance to the DTV mask requirement and enhanced interference protection.

# in DTV sion technology

# Getting the most bang for your digital buck



High-power transmitters located at (from left to right) KCPQ,Tacoma, WA; WCBS-DT, New York; and WDWB and WWJ-TV in Detroit. These stations are benefiting from advancements in transmitter technology.

### Sharp-tuned filtering

Power amplifiers have a finite linear operating range. At the upper portion of this range, the harder an amplifier is driven, the more distortion it will create. A DTV broadcast station typically uses three or more linear amplifiers in parallel to achieve its desired output power. To avoid distortion that could create out-of-band emissions, the station drives these amplifiers well below saturation. But, by placing a sharp-tuned filter at the output section of the amplifier, a station can eliminate unwanted out-of-band emissions before they are transmitted.

Thus, sharp-tuned filtering frees the broadcaster to drive the amplifiers harder because the filtering will eliminate the out-of-band emissions caused by the increased distortion. This increases the station's operating efficiency. It may also allow the station to use fewer amplifier sections in the amplifier to reach its required output power, reducing power consumed by cooling and other ancillary systems.

Sharp-tuned filters also provide the level of isolation needed for upper-adjacent combining into a single antenna without serious degradation to the lower analog channel. With this

level of isolation, it is also possible to combine two DTV signals or a lowerchannel DTV and upper-channel NTSC signal.

However, while the sharp-tuned filter effectively suppresses out-of-band radiation caused by transmitter nonlinearities, it can increase in-band nonlinearities such as ripple and group delay as the power output is increased. These nonlinearities can degrade the in-band signal-to-noise performance in a way that cannot be corrected by a receiver's adaptive equalizer. Consequently, broadcasters must use adaptive pre-correction

# Advances in DTV transmission technology

# Getting the most bang for your digital buck

techniques to limit and pre-correct these artifacts if the transmitter is to achieve the minimum signal-to-noise ratio of 27dB.

# Adaptive pre-correction

Since transmission chains are subject to environmental and operating anomalies that can affect the quality of the RF transmission, adaptive precorrection techniques are critical to ensuring that stations are radiating only within their licensed channel. Adaptive pre-correction continuously samples the DTV signal at the output of the channel combiner or the mask filter. If the pre-correction system detects any distortions, it feeds them back to the exciter and automatically corrects them without interrupting transmission.

Until recently, 8-VSB exciters provided effective techniques for adaptive linear correction, but little in the way of nonlinear adaptive correction. New exciters can provide continuous sampling of the transmitted signal before it is filtered, and then add the needed adjustments automatically to correct nonlinearities that could result in non-mask-compliant, out-of-band performance.

Nonlinearity correction ensures compliance with the FCC's DTV RF mask in the two critical regions 500kHz inside the lower and upper limits of the 6MHz channel – regions that a standard mask filter cannot protect. Prior

# Broadcasters never anticipated that they would operate both analog and digital transmission plants for an extended period.


to these recent advancements, transmitter engineers had to perform tedious manual adjustments or difficult computer-to-exciter interface adjustments. The latest techniques are self-contained, using intelligent algorithms to perform all the underlying digital filter adjustments on a continual basis in a way that is essentially transparent to the user.

As more and higher-power DTV transmitters come online, adaptive correction techniques can help mitigate the effects of a crowded RF environment by ensuring ongoing DTV transmitter compliance with the FCC's DTV RF mask.

# Higher-efficiency transmitters

In their initial DTV planning, broadcasters never anticipated that they would operate both analog and

# Nobody ever got fired for buying high quality products at a great price.





So, why haven't you tried Kenwood two-way radios yet?

Still paying too much for another "name brand" communications solution? Top broadcast companies have discovered the Kenwood difference. With two-way radios and repeaters from Kenwood, your studio, engineering team and crews will be in instant communications. Easy to use and affordable Kenwood radios are the answer when you need to connect your entire team without pricey monthly airtime bills. The quality, price and versatility of Kenwood two-way radios are the smart solution.



FOR MORE INFORMATION, CALL 1-800-950-5005 OR VISIT OUR WEB SITE AT www.kenwood.net <u>For Custom Radio System</u> Solutions, Call on Kenwood Communications Systems Division





www.clearcom.com



# Advances in DTV transmission technology

# Getting the most bang for your digital buck

digital transmission plants for an extended period. As the period of dual transmission stretches out, it is critical that broadcasters find ways to reduce operating costs. In addition to the positive impacts of sharp-tuned filters and adaptive correction, new amplifier technologies are promising dramatic

improvements in transmitter efficiency. For digital high-power UHF operations, a new generation of multistage depressed collector (MSDC) devices promises to improve the operating efficiency of inductive-output tubes (IOTs) as much as 50 percent compared to IOTs with conventional collectors.

## Inside the MSDC

In a conventional IOT collector, the kinetic energy of the electrons striking the collector electrode is converted into heat, which is wasted energy. If the collector could slow the velocity of the electrons before collecting them, it would convert their kinetic energy into potential energy, which could then be returned to the power supply. This might be simple if all the electrons traveled at the same speed, but they don't. During IOT operation, signal modulation varies the speed of the electrons as they travel from the cathode to the collector. In fact, the velocity of the electrons entering the collector ranges from zero electron volts (corresponding to the cathode voltage) to several thousand electron volts (corresponding to the anode or collector voltage), and an infinite number of velocities in between. If the collector

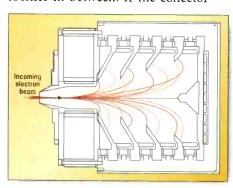


Figure 2. This cutaway view of a four-stage MSDC shows the five electrodes that create the electrostatic field and collect the incoming electrons.

could reduce the kinetic energies of all the electrons to zero velocity by using electrodes with corresponding voltages, it would collect them with perfect efficiency. But, of course, it is impossible to build a collector with an infinite number of collector electrodes. Even implementing more than just five collector electrodes in a tube significantly increases its design complexity and cost.

Several manufacturers are developing MSDC IOTs that typically have five collector electrodes instead of the one found in conventional IOTs (see



# GET A GRIP ON AUDIO WITH OCTA STRE Eliminate Audio/Video Timing Error • 64x64 Single Channel Digital Audio Routing and Mixing OctaBus TDM Module Interconnect Process 8 To 80 Channels In 2 RU To find out more, visit our website SIGMA www.sigmaelectronics.com

# Advances in DTV transmission technology

# Getting the most bang for your digital buck

Figure 2). Such an MSDC has an electrode at the back of the collector that is set at cathode (ground) potential and four conical-shaped electrodes that are set at higher voltages. The conical-shaped electrode at the mouth of the collector has the highest voltage. The next one has a lower voltage, and so on. Together, the five electrodes create an electrostatic gradient, albeit a very uneven one. As the electrons enter the MSDC, the electrostatic gradient slows them down, converting their kinetic energy to potential energy (voltage). The conical-shaped electrodes collect the electrons at four usable voltage levels and return them to the power supply, thus saving energy that would otherwise be wasted as heat. Initial figures from tube manufacturers show that an MSDC increases an IOT's beam efficiency by 50 percent while reducing the power required to drive the tube by one third.

We should mention here that, unlike klystrons, IOTs that use MSDC technology offer only a minimal efficiency benefit to NTSC stations – perhaps too little to justify the implementation cost.

Eventually, DTV broadcasters may be able to choose five-stage, oil-cooled tubes, three- and five-stage tubes that are cooled with de-ionized water, or a three-stage tube that cools two stages with de-ionized water and one stage with air. All systems require a secondary cooling loop of water and glycol to port the heat to outside dry coolers. Five-stage tubes should operate at greater efficiency than three-stage designs, but may require a trade-off analysis of operating efficiency, system complexity and initial transmitter cost.

The first transmitters using MSDC technology are now coming online, and most IOT transmitter manufacturers


will be shipping MSDC solutions within the next year, in time for stations planning to replace their initial low-power DTV transmitters with maximized UHF facilities.

# Digital-ready analog systems

With the uncertain timing of analog TV's sunset, many stations are struggling to keep their aging analog transmitters operating because they cannot justify new analog transmitters.

For stations planning to revert to their analog channel assignment for DTV, one clear answer is to purchase a digital-ready analog system. Many manufacturers offer systems that can be readily upgraded to digital.

When the final channel selection choice is not clear, or if the station plans to stay with its current DTV channel assignment, a viable solution might be to upgrade only part of the



# **CARRY-CODER** Field Proven!

KRON in San Francisco reaped the highest ratings ever for the Bay to Breakers Foot Race. They equipped a motorcycle with a CARRY-CODER which relayed to a BMS helicopter pod.



"The damn thing never locked up - even when we went underneath bridges! The only word to describe the CARRY-CODER'S performance is FLAWLESS".

- Don Sharp, News Operations Manager, KRON

At the Anti-War protests in Portland, the CARRY-CODER got shots from within the crowd, near the police, and from the roof tops - LIVE!

"While other cameras (and stations) were zooming in from blocks away, we were LIVE in the middle of it, or showing angles that no one else could get".

- Scoti A. Ogren, Sr SNG Tech, KPDX

More POWER means more COVERAGE and more ROBUST performance! That's the CARRY-CODER advantage.

We invite you to see for yourself what the Industry Leader can do! Contact: 800-669-9667

www.bms-inc.com dept400@bms-inc.com

Broadcast Microwave

12367 Crosthwaite Circle #10 - Poway, CA 92064

Services, Inc

# UTAH-400

# 

The UTAH-400 High-Density Digital Routing Switcher, already the world's most advanced switcher, now offers even more:

- Analog I/O Ports Your digital Audio or Video router can now be fitted with analog I/O in blocks as small as 8 ports. No more warries about integrating your existing analog source and destination equipment into your new digital plant!
- A New 64x64 Frame Now all of the UTAH-400's advanced features are available in a compact (4RU) frame for smaller applications.

No matter what size, all UTAH-400 systems offer the same set of world class features at the industry's lowest prices:

- SD/ND Compatibility
- Reduced Power Consumption
- Full-time Monitoring of Input/Output Signals
- Advanced Digital Audio Routing Capabilities

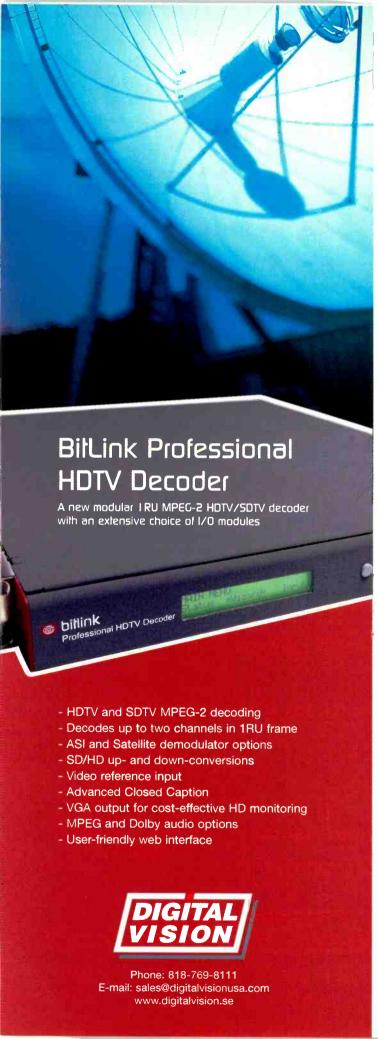


Utah Scientific has a full range of solutions to the most demanding requirements for routing and presentation systems. Let us help you find the most cost-effective and future-proof digital signal managment system for your facility. Visit us at <a href="https://www.utahscientific.com">www.utahscientific.com</a> or call (801) 575-8801 today for more information.

USSCIENTIFIC

New Directions in Digital Switching

4750 Wiley Post Way, Suite 150, Salt Lake City, UT 84116 USA Ph: 801.575.8801 • Fax: 801.537.3099 • Email: sales@utahscientific.com



older transmitter, or upgrade the transmitter in stages. For example, a broadcaster might replace an aging, unreliable control system with a newer one while keeping the existing amplifiers in service.

In some cases, stations and ownership groups might need additional versatility in their systems. Some of the newest transmitters are based on a single control and drive/amplifier cabinet that can be used as a stand-alone transmitter or as a driver for higher power systems, including high-power IOT transmitters. In addition, these new systems can convert readily from analog to digital operation.

Such designs offer ease of upgrading and redeployment and can be an effective way to ensure that capital equipment remains in use for years to come.

# **New monitoring and control systems**

Each year, the pool of qualified RF engineers is shrinking. For the remaining engineers, the need to operate multiple air chains and provide technical direction during the DTV transition is an ongoing problem.

But new approaches to transmitter monitoring and control are making it easier to manage complex facilities. While traditional systems required point-to-point connections and specialized programs, a new generation of control systems enables engineers to control transmitters using a standard Intranet connection and Web browser.

In addition to transmitter control, these new systems also provide Simple Network Management Protocol (SNMP) agents for real-time fault reporting and trend analysis. Performance monitoring provides oversight of transmitter spectral emissions, 8-VSB signal-quality monitoring, and control and metrics for linear and non-linear adaptive correction.

As station groups implement more complex transmission plants with fewer technical resources, these advanced systems can also enable the transmitter manufacturer to provide enhanced remote diagnostic and repair services that further increase system reliability and lower operating costs.

## The next step

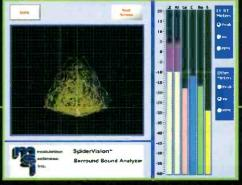
While many challenges remain in the digital transition, broadcasters can choose among a growing range of technology and product advancements to ensure that the next stage of DTV is poised to operate efficiently and effectively while capturing the maximum possible audience. Be sure to discuss your upcoming challenges with your consultant or transmitter supplier as you plan your next step. Solutions to your transmission requirements might be easier and more effective than you think.

David Glidden is director of television transmission products at Harris' Broadcast Communications Division.

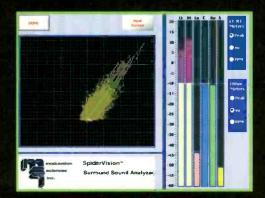
# See your sound in **Spidervision**\*\*The second in the seco

- Complete Surround Sound monitoring Solution
  - Pro Logic®
     Surround
     5.1
     Stereo
     Mono
- Winner of the prestigious 2003 Mario Award
- Ensures consumer compatibility from 5.1 to mono

Introducing a revolutionary **NEW** product and **WINNER** of the prestigious, 2003 Mario Award . . . the **Spider Vision**™



Center and Surround



Left Heavy

**SpiderVision** provides a complete visual analysis of your Pro Logic® surround sound field. It is the only tool you need to ensure your sound is compatible, regardless of the way your viewers are listening. Perfect for use in a variety of environments including Master Control, Remotes, Production, Live Sports Events and Centralcasting.

# PERFORMANCE.

SpiderVision takes Left and Right audio in, analog or digital, and separates the left, right, center and surround channels. It then displays the sound field as the SpiderVectors®, which provide quick, accurate, at-a-glance monitoring of the average sound field. The SpiderMesh® provides a more detailed real-time view. The bar graphs deliver level information, such as Left and Right, Center and Surround audio in absolute, PPM or VU modes.

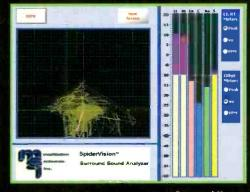
# FEATURES.

The built-in, full color display is bright and easy to see. In a half-rack wide case, **SpiderVision** has the same form factor as a standard waveform monitor for easy mounting. With a simple push-button or remote screen selector, **SpiderVision** is a true "plug and play" instrument. Some important user selectable features include operating level adjustment, vu, peak or ppm metering standards and **SpiderVision** or standard XY display modes.

Web: www.modsci.com



Contact Modulation Sciences, your Sound Authority:
12A World's Fair Dr. Somerset, NJ 08873
Toll-Free (800) 826-2603
Voice (732) 302-3090
Fax (732) 302-0206
E-mail: sales@modsci.com



**Surround Heavy** 



o far, 2003 looks to be the year that high definition television (HDTV) finally turns the corner toward its long-promised arrival as a consumer medium. CBS and The Madison Square Garden Network (MSG) were early pioneers in offering sporting events in HD. MSG has been providing high-definition feeds of home games for the Knicks and Rangers since 1998, and CBS recently entered the arena by broadcasting highprofile events such as the 2002 Masters Golf Tournament and the 2002 season of SEC college football in HD. Encouraged by the success of these early adopters, other networks are offering increasing numbers of sporting events and prime-time programs in the new format. And the prices of HD-ready television sets are declining. These are encouraging signs that the mainstream

viewing public is ready to accept HDTV. But HD's continued acceptance hinges on the development of enabling technologies, along with the growth of distribution outlets.

Making HD production easier and more cost-effective was the goal behind HD4, National Mobile Television's first all-digital, multiformat HD truck. Its first application was a simultaneous 1080i HD and NTSC widescreen SD break from the traditional design philosophy of broadcast trucks. Unlike previous generations of HD trucks using an HD layer on top of a digital layer, HD4 is a purely HD truck. Everything this truck does is HD, in one format or another. To produce standard NTSC video, it uses a downconversion process.

Building a truck of this magnitude required an unprecedented investment of \$10 million.

# HD's continued acceptance hinges on the development of enabling technologies along with the growth of distribution outlets.

BY Mark Howorth Making mobile profitable

feed of a May NBA playoff game and continued through the NBA finals. The truck already has signed to a multi-year contract to broadcast ABC's "Monday Night Football" in HD. It is a complete

The fact that ABC would use one of its most high-profile sports telecasts as a springboard for HD clearly illustrates the network's commitment to the format. The show's consecutive 18-week



annual schedule presents demanding broadcast challenges for a mobile facility. Adding HD to the equation raises the bar even higher, especially considering that a great deal of HD technology is still emerging and many engineers are still unfamiliar with the process. HD broadcasting not only requires new technology, but also new ways of working with audio and video that were never encountered in the analog world, especially with digital audio where issues like latency and synchronization are much more challenging.

Right now, HD equipment is experiencing a technological boom. Compared with cameras or switchers that were introduced a year ago, those introduced today may include completely new functions and features, simply because new production requirements have cropped up that required an immediate update. In fact, during HD4's construction, some equipment that was delivered looked completely different than what was originally ordered because the manufacturers were designing and building until the last minute.

NMT's Venue Services Group designed and built the 53-foot HD4 truck to handle more than 30 cameras and 30 channels of VTR and DDR. The truck features a Thomson Grass

Valley HD XTenDD production switcher with four mix/effects busses and 90 inputs, as well as 22 Thomson Grass Valley LDK 6000 MKII cameras. It can operate as a native 1080i30, 1080p24 or 720p60 production unit with a fully digital audio system that can support stereo, 5.1 surround, 6.1 surround, eDolby, ProLogic and CircleSurround.

### **Monitors**

The truck's main production monitor wall, which uses CRT, plasma and LCD technology, can display a total of 95 images. The plasma and LCD monitors produce less heat, weigh less and use less space than their CRT counterparts. For example, in one 50-inch plasma monitor, you can put the equivalent of 16 separate nine-inch images. Such virtual monitors increase flexibility.

But plasma monitors are designed to work horizontally, in a landscape orientation, and there simply isn't that kind of real estate available in any truck. So NMT rotated the plasma monitors 90 degrees and uses BARCO's Hydra universal multi-video insertion unit to display the images in a portrait orientation. This allows the truck crew to enjoy the benefits of virtual display technology while still maximizing use of the available space.

# **ECARTONI**

# LAGED

The NEW CARTONI FOR DV, ENG and 16mm Professional Support



Cartoni USA, A division of Ste-Man, Inc. 10663 Burbank Blvd ♦ North Hollywood, CA 91601 800.845.6619 ♦ Fax 818.760.8805 ♦ www.ste-man.com



# Producing HD on the road Making mobile profitable

### Communications

Using communication-enabling technology is important. To this end, the truck features a 128-port Telex ADAM digital matrix intercom system.

All of the equipment in the truck is designed to provide a plug-and-play environment at nearly any venue across the country. It has also been "future-proofed" by including dual high-speed LANs with Dell, Cisco and 3Com components, which provide full control and recall for all major systems as well as onboard client services. Also built in is a wireless access point (WAP) for 802.11b network access, as well as the capability to seamlessly integrate broadband service for communications, data and remote control/diagnostics.

# Video storage and playback

The VTR/DDR complement offers multiformat VTRs as well as dual-format DDRs. Six Panasonic HDVCPRO

recorders, two Panasonic D5 machines and two Sony DigiBeta units make up the standard videotape complement. This is supplemented by four EVS LSM-XTHD DDRs. The HD LSM is capable of working either in 720p or 1080i HD formats. All are tied together over an EVS SDTI network that allows file sharing and access by any channel to any other channel in real time.

An EVS Spotbox is tied to the SDTI network. This four-channel HD DDR is coupled directly to the switcher, providing hours of dedicated storage for playing back elements such as replay effects and head shots. Because it is part of the EVS network, the Spotbox can access clips from any EVS channel and can make its content available across the network in real time without distracting the technical director or the production team. HD4 is designed to accommodate additional VTRs or DDRs based on a particular show requirement.



HD4 features a complete walkthrough environment to improve efficiency and workflow, with all departments accessible from any point in the truck.

## **Cameras**

Twenty-two Thomson Grass Valley LDK 6000 MKII cameras permit native operation in all HD formats. Since the cameras operate on triax cable, the truck is compatible with the existing

# SAVE A BUNDLE

# ON DIGITAL MASTER CONTROL AND ROUTING

Even if your DTV transmitter is bought and paid for, that's just the tip of the iceberg. Sooner or later, you're going to need to upgrade your entire station to digital. And chances are, that includes a new master control switcher and router.

Our new NV5128-MC Master Control/Router is a fully integrated system that can save you 50% or more over the cost of separate master control and routing switchers. Plus, if you have a mix of digital and analog sources, its multiformat input capability will save you the cost of external converters.

Planning to originate more than one program stream? The NV5128-MC may be configured to handle up to four independent channels. The system is automation ready, and a variety of manual control options are available.

### **Features**

- 128 system inputs
   —digital, analog, or mixed
- Supports up to four independent channels
- Provides mixing, keying, and voiceovers
- Built-in squeeze back and logo store
- Up to 96 router buses—digital, analog, or mixed
- HD ready
- Compact 8RU frame



For more information about this and other NVISION products, contact your nearest NVISION sales representative, or visit us on the web at www.nvision1.com



Masters in Digital Audio, Pioneers in HDTV

# DEPENDABLE INNOVATIVE





# **Hi-Que Digital Networking Interface**

· Intelligently links local, national, or international matrices with up to 60 digital trunk lines per card

- · T1 Interface provides for up to 48 Telco lines without costly hybrids and respective ports
  - · Unmatched Flexibility Single card can share Telco and Networking requirements
    - · Configurable redundancy provides failsafe and automatic system fallback
    - · Cost effective and simple to install No special triax or fiber requirements
      - · Unparalleled Reliability No need for a master trunking combiner
        - · Uses standard twisted-pair cabling

Talk to our Intercom Specialists today:

WEST Dave Richardson

888.810.1001

John Kowalski 800.542.3332



# Producing FID on the result Making mobile profitable

infrastructure at most major venues in the United States. In HD4's initial assignments, the crew has been able to employ triax cable to unprecedented distances of up to 3000 feet.

### **Audio**

The truck's audio room features a full complement of current audio production equipment, including a Solid State Logic MTP digital audio console with 216 AES inputs, 104 analog line inputs and 192 mix-down channels on motorized faders. The console can generate multiple and simultaneous 5.1, stereo and mono program and transmission-signal paths.

## **Conversion and routing**

The truck employs Evertz multiformat HD upconverters and AJA distribution amplifiers (with built-in aspect-ratio converters and HD downconverters) in its infrastructure.

Teranex Xantus One converters provide additional up-, down- and crossconversion. The truck has over 200 downconversion devices allowing SD feeds (in either 4:3 or 16:9) of every source in a production. It can also upconvert 20 discreet SD sources. The dual Thomson Grass Valley Trinix routing systems allows simultaneous HD and SD feeds of all truck sources.



HD4's audio room features a Solid State Logic MTP digital audio console (pictured), Genelec surround sound monitors and Sennheiser mics.

# Mechanical innovations

Actuators mounted below the truck's expandable 48-foot by 5-foot side expand and retract the side. This contrasts with conventional expandable trucks, which often use "tooth-and-gear" drive arrangements prone to jamming and slipping.

A trailer made entirely of aluminum is not unique, but for a trailer of this size and scope to have an aluminum frame is significant, especially when combined with the use of graphite composite materials for the floors and corrugated polyethylene for the walls to reduce weight and improve the trailer's insulation capability.

To further reduce weight, the truck uses "boat cables" to carry AC voltage to the equipment racks. These flooded cables are held in place by special straps and are ideal for very rugged, high-vibration environments. The cables are filled with a special material that keeps the water out and minimizes vibration of the conductors.


### Room to move

The truck boasts the largest amount of interior square footage (in excess of 640 square feet) of any television truck in the United States. The design team capitalized upon this by providing a complete walk-through environment. Users can enter through any door in this truck and walk its entire interior length. This provides easier access to all departments – video, audio, transmission, videotape or production – and improves the efficiency and workflow of the production teams.

### The bottom line

Every company in the industry is feeling its way through the HDTV transition, learning that HD production costs more and is more time-intensive from an engineering standpoint. Eventually, it will become easier. But right now it's really an investment in the future of broadcasting.

Mark Howorth is CEO of National Mobile Television.







Making Digital Broadcasting

More Affordable

# Image Server Features

- Up to 6 video outputs with 24 audio channels
- Up to 300 hours of storage
- RAID disk array
- SDI and Composite video I/O
- 4:2:2 MPEG-2 to 50 Mb/Sec
- MXF files transfer on Gigabit Ethernet
- VDCP & NDCP automation
- · Redundant power & cooling



Two outputs+record: About \$10,000 Six video outputs: About \$24,000

Introductory pricing valid until July 15, 2003. Specifications subject to change without notice. © 2003, 360 Systems. Our new family of MPEG video servers delivers the features and quality you expect, with economics that make sense.

Take our *Image Server 7000*. It delivers 6 video streams, 24 audio channels, and up to 300 hours of program storage. All with impeccable image quality.

Or, for the same features on a smaller scale, the *Image Server 2000* handles three video streams with an impressive 144 hours of storage. We've included analog and digital ports for video **and** audio, to help make the transition to DTV easy.

Whether you're in a large-market or going digital in a small one, 360 Systems' Image Servers deliver big results at less than half the cost of other servers.

Isn't it time to rethink what you're paying for video storage? Visit us at www.360systems.com, or call us to learn how Image Servers can make your transition to digital more affordable.

26 Systems BROADCAST

Westlake Village, California Tel: (818) 991-0360

www.360systems.com

# Centralcasting solutions

BY JOHN LUFF

he word "solution" implies the existence of a problem. In the case of broadcasting, the word "answer" might be more applicable because centralized operations are not a solution so much as an answer to the question, "How can the cost of local operations be reduced?"

In the context of group ownership, the answer takes on significant importance, as margins are eroding constantly. Advertisers place their commercials on not three or four national services, but literally hundreds, which vary from enormous audiences to narrowcasting streams. The result is that broadcasters' share of total media buy revenue is not increasing, though costs are. Labor costs, and indeed program acquisition costs, are harder to control. At the same time, network compensa-

tion revenue is down, and the threat exists to have broadcasters paying networks for programming in "reverse compensation."

The net result is close scrutiny of cash flow from operations. Any method of reducing costs is appealing, and centralized operations holds promise to do just that. It is not, however, a panacea for other problems. Savings in centralized operations come largely from reduced head count at the local station. The trick is to automate the onair stream and move much of the labor to a "hub," where a small pool of labor can con-

trol several stations as effectively as they used to be controlled locally.

Balancing the central operations savings is an increase in interconnection cost. To the extent that the labor savings

is significant and the interconnection costs are modest, the savings could accrue quickly in large amounts. But the cost of interconnection often does not fall low enough to make the savings attractive enough.

From a technical perspective, several recent developments can allow

scheme used in all affected traffic systems, but clearly multiple playlists must be able to draw on a common pool of content. In the future, service companies may well deliver the content with the timings in MXF format, ready to be moved seamlessly to the air servers inclusive of all metadata.



significant savings to be achieved. Reliable automation at modest cost has a major impact on the equation. An automation system that removes as much human intervention as possible is key. For instance, show timings for multiple stations, if done separately, are costly. If the automation system

Efficient centralcasting requires the ability to manage and coordinate content across a number of channels while minimizing the level of manual intervention. Shown here is master control operations at KGET-TV, the Ackerley Group's NBC affiliate in Bakersfield, CA. Photo courtesy KGET.

can share the timings and content in many playlists (in appropriate time slots, of course) then repeated manual ingest operations are saved. This might be as simple as standardizing the numbering Servers have a major impact on centralized operations. If the content is stored not on videotapes, but rather in a server system that homogenously serves multiple output streams, the result is less redundancy and the ability to simultaneously play the same content to multiple stations, even if

start times are staggered. This applies to interstitials as well as program-length content. Even more attractive is a server system that can be interconnected over arbitrarily long distances to "put, or get" via FTP content to or from remote servers. The logical result is what appears to be an arbitrarily large server system, one that can move content under automation or media asset management control as needed for on-air operations.

An outgrowth of sophisticated modern servers is a return to the roots of the

first Tektronix (now Thomson Grass Valley) Profile server. Several manufacturers now offer "edge servers" – small and cost-effective servers whose functionality is chosen to be limited

in the interests of cost, and whose scale and complexity look remarkably like early server products. These servers are deployed near the playout point without the need to have large amounts of storage, for their function is to play limited amounts of content, and to do so locally.

A word must be said about switching and monitoring of feeds, for the paradigm of a single station control room does not work for centralized operations. When many streams are to be controlled by fewer personnel, one must look at the presentation of visual, aural and control information critically. If the operator is overwhelmed by large monitor walls or computer displays that look like spreadsheets gone whacky, they cannot hope to assimilate all of the information in the order of its importance. Monitor matrices and integrated control systems can allow

burrowing down to find problems before they take a station off the air. In addition, status and monitoring must be returned from the remote station to the hub so the operators can fully appreciate the effect of any actions or failures. Many manufacturers have developed products in this area that can work on low-bandwidth return circuits.

Today switching has become more a question of local branding because the number of live parallel sources needed in MCR is considerably lower with server playout of content. Many stations are moving to "branding boxes," which offer squeeze back, internal character generators, background graphics and templates. In this case, the station's routing switcher can provide parallel access to all required sources.

Finally, a short word on low-hanging fruit. Centralizing air operations is

risky and not very rewarding if the cost of interconnection is high. But centralized operations could easily work to reduce the cost of traffic, accounting, and promotion and graphics production.

In centralizing these departments, interconnection can be T-1 bandwidth and still be quite effective, and the potential for labor savings is every bit as high in many operations as with onair control. Promotions can be centrally produced and sent via FTP as bandwidth is available at low risk. This can create a common look for all stations and may allow a small, highly creative department to produce superior results for many outlets in a costeffective way.

John Luff is senior vice president of business development at AZCAR. To reach him, visit www.azcar.com.



# The competition just discovered the price of the new Pro-Bel Halo router!





You know Pro-Bel routers are of the highest quality but if you think they're expensive you obviously haven't heard the price of the new Halo router!

- High performance SDI and ASI compatible
- Available in 16 x 16 or 32 x 32 configurations
- Removable dual redundant power
- Editable database (with control for up to 8 breakaway levels) plus fully compatible with all Pro-Bel control systems













www.pro-bel.com

UK +44 (0) 1189 866 123 USA +1 631 845 2000 France +33 (0) 1 45 18 39 80 Asia +852 2850 838

# **MUSIC LIBRARY**

Digital Juice-Back Traxx: Two-volume CD library with more than 900 tracks for use in presentations, multimedia projects and Web pages; 128kb/s MP3 format; more than 400 tracks per volume; 128kb/s 44.1kHz MP3s; PC- and Mac-compatible and HTML index included.



800-525-2203; www.digitaljuice.com



# **VTR REPLACEMENT**

Thomson Grass Valley M-Series iVDR: Familiar VTR interface; provides for removable media and multichannel playout and record capabilities; uses trim to create video clips and subclips; build playlists; touch-screen interface; simultaneous record/playout; stores up to 64 hours of DV material; supports both DV and MPEG files; variable speed playback; compact 4RU size.

530-478-3000; www.thomsongrassvalley.com

### VTR

Panasonic Triple-Mode Feeder VTR: Triple-mode feeder VTR that works at 2x normal speed with 25Mb/s DV and DVCPRO video or 1x speed with 50Mb/s DVCPRO50 video for appropriately configured IEEE 1394-based computer editing, dubbing and archiving applications.

201-392-4127; www.panasonic.com/nab

# **GRAPHIC PROCESSOR**

Panasonic Real-Time HD/SD Graphic Processor: Multiapplication, multiformat real-time graphics processor; designed for on-air sports/live graphics, virtual set, and computer-generated character applications; High-end HD/ SD graphics system offers real-time rendering of broadcast quality graphics for 1080i and 480i video; rendering of 720p/60 and 1080/24p HD graphics is optional.

201-392-4127; www.panasonic.com/nab

# SOFTWARE

Arkemedia Version 2.3: Software modules cover all areas of digital media workflow: ingest, management, manipulation and delivery with full machine control; can be applied to any application.

+44 1256 869200; www.arkemedia.com

# **PORTABLE HD CAMERA**

Sony HDVS: Multiformat, multi-frame rate portable studio camera for remote and EFP applications; capable of capturing 1080i 50/60 images (720p optionally); uses a 2.2 million pixel CCD imager and a 12-bit AD converter.

800-686-7669; bssc.sel.sonv.com

# **EDITING RECORDER**

Sony MPEG IMX: MPEG-2 4:2:2 Profile@ML records at 50Mb/s, I frame only; eight-bit, 4:2:2 digital component recording; compact 4RU height; can play back Betacam SX and MPEG IMX and supports I/O bit rates of 30-, 40- and 50Mb/s with built-in SDTI-CP interface; features preread, dynamic motion control, and eight 16-bit digital audio channels or four 24-bit digital audio channels at 48kHz; audio channels can be independently edited in either mode.

800-686-7669, bssc.sel.sony.com

# DIGITAL AUDIO MIXING CONSOLE

Euphonix Max Air: Designed for on-air and live-to-tape broadcast production applications; uses the same DSP core and converters as Euphonix System 5-B; includes hardware redundancy and software diagnostics.

650-855-0400, www.euphonix.com/broadcast/products



# **CAMCORDER**

Panasonic AJ-SDX900: Dual-mode DVCPRO cinema camcorder offers operator-controllable selection of EFP-quality 4:2:2 sampled DVCPR050 or classic 4:1:1 sampled DVCPRO recording, native 16:9 widescreen or 4:3 aspect ratios; offers film-like 24fps progressive scan (480/24p) acquisition and 30fps progressive (480/30p) and 60 fields per second interlace scan (480/60i) capture.

201-392-4127; www.panasonic.com/nab



### FIBER OPTIC CONNECTOR

Fiber Systems International Model 1300 Optical Loss Test Set for TFOCA: Designed to address the test and verification of multi-fiber optic cable assemblies; includes two optical sources and two power meters in a single unit with an integral interface connector; comes with a loopback plug, AC power adapter/recharger, four interchangeable AC adapter plugs, light source/power meter and a graphic display.

214-547-2415, www.fibersystems.com/

## **HDTV ENG-STYLE LENS**

Fujinon HA42x9.7BERD: Focal length of less than 10mm for a lens in its class with 9.7-410mm and 19.4-820mm with a 2x extender; includes Fujinon's built-in OS-Tech image stabilization system, QuickZoom, Zoom Limit and Inner Focus; designed to complement 2/3-inch high-definition video cameras.

973- 633-5600, www.fujinonbroadcast.com

# VIDEO-ON-DEMAND TRANSPORT PRODUCT

Artel VSGx and VSGm: Designed for cable operators rolling out VoD services; highly scalable platform can transport up to 30,000 MPEG streams on a single fiber; reduces transport costs by 50 percent; a 1RU passive DWDM platform enables the deployment of flexible, dense and robust VoD networks; add/drop/pass filters with 19-59 ITU channels.

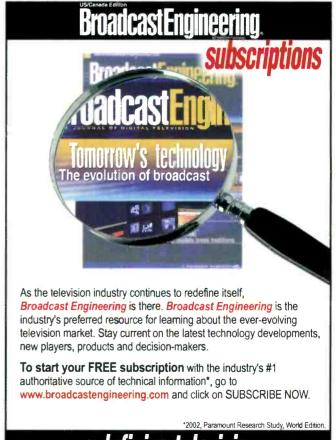
508-303-8200: www.artel.com

# **AUDIO/VIDEO CAPTURE DEVICE**

AJA Video Systems Io: Takes advantage of the features in Apple's Final Cut Pro 4; offers users uncompressed SD editing on the Mac in professional broadcast or production environments; supports 10-bit component and composite analog video; SDI digital video and multiple audio formats.

800-251-4224; www.aja.com





# **BroadcastEngineering**

Editorial Director: Brad Dick Indick@nrimediahusiness.com International Editor: Jerry Walker iwalker@primediahusiness.com Technical Editor: Donald Keller, dkeller@primediabusiness.com Sr. Assoc. Editor: Susan Anderson, sanderson@nrimediahusiness.com Sr. Assoc. Editor: Laura Collins. Jacollins@nrimediahusiness.com Asst. Editor: Chevonn Payton, cpayton@primediabusiness.com Editorial Intern: Heidi Hueseman, hhueseman@primediabusiness.com Sr. Art Director: Michael J. Knust. mknust@primediahusiness.com Assoc. Art Director: Robin Morsbach, morsbach@primediabusiness.com Technical Consultants: Computers & Networking - Brad Gilmer

Antennas/Radiation - John H. Battison Digital Video - Michael Robin Transmission Facilities - Donald L. Markley Legal - Harry C. Martin New Technology - John Luff Industry Watcher - Paul McGoldrick New Media - Craig Birkmaier International Technology - Sypha

Sr. VP: Peter L. May, pmay@primediabusiness.com Publisher: Dennis Triola, dtriola@primediabusiness.com Marketing Dir.: Christina Heil, cheil@primediabusiness.com VP, Production: Thomas Fogarty, tfogarty@primediabusiness.com VP, Mkg/Comm.: Karen Garrison, kgarrison@primediabusiness.com Sr. Ad Prod. Coord.: Sonja Shaffer, sshaffer@primediabusiness.com Sr .Dir. of Production; Curt Pordes, cpordes@primediabusiness.com Classified Ad Coord.: Mary Mitchell, mmitchell@primediabusiness.com Sr. Dir., Audience Marketing: Susi Cordill, scordill@primediabusiness.com Audience Marketing Dir.: Leann Sandifar, Isandifar@primediabusiness.com Audience Marketing Mgr.: Gayle Grooms, ggrooms@primediabusiness.com

# PRIMEDIA

Business Magazines & Media COO: Jack Condon, jcondon@primediabusiness.com Sr. VP, Sales Operations: John French, ifrench@primediabusiness.com

Primedia Business to Business Group - 745 Fifth Ave., NY, NY 10151 President/CEO: Charles McCurdy, cmccurdy@primedia.com Creative Director: Alan Alpanian, aalpanian@primediabusiness.com

CEO (Interim): Charles McCurdy, cmccurdy@primedia.com Vice Chairman & General Counsel: Reverly Chell, hohell@primedia.com

### MEMBER ORGANIZATIONS

Sustaining Member of

Society of Broadcast Engineers

Member, American Business Media: Member, BPA International

BROADCAST ENGINEERING, ISSN 0007-1994, is published monthly (except semi-monthly in June and December) by PRIMEDIA Business Magazines & Media Inc., 9800 Metcalf Ave., Overland Park, KS 66212 (primediabusiness.com), Current and back issues and additional resources, including subscription request forms and an editorial calendar, are available on the World Wide Web at broadcastengineering.com.

SUBSCRIPTION RATES: Free and controlled circulation to qualified subscribers. Non-qualified persons may subscribe at the following rates: USA and Canada, 1 year \$70.00, 2 years, \$135.00, 3 years, \$200.00; Outside USA and Canada, 1 year, \$85.00, 2years, \$165.00, 3years, 245.00 surface mail (1 year, 155.00, 2 years, \$295.00, 3 years, \$440.00 airmail delivery). For subscriber services or to order single copies, write to Broadcast Engineering, 2104 Harvell Circle, Bellevue, NE 68005 USA; call 866-505-7173 (USA) or 402-505-7173 (outside USA); or visit www.broadcastengineering.com

ARCHIVES AND MICROFORM: This magazine is available for research and retrieval of selected archived articles from leading electronic databases and online search services, including Factiva, Lexis Nexis and Proquest. For microformavailability, contact ProQuest at 800-521-0600 or 734-761-4700, or search the Serials in Micro form listings at proquest.com.

REPRINTS: Contact Wright's Reprints to purchase quality custom reprints or e-prints of articles appearing in this publication at 877-652-5295 (281-419-5725 outside the U.S. and Canada). Instant reprints and permissions may be purchased directly from our Web site; look for the iCopyright tag appended to

PHOTOCOPIES: Authorization to photocopy articles for internal corporate, personal, or instructional use may be obtained from the Copyright Clearance Center (CCC) at 978-750-8400. Obtain further information at copyright.com.

PRIVACY POLICY: Your privacy is a priority to us. For a detailed policy statement about privacy and information dissemination practices related to Primedia Business Magazines and Media products, please visit our Web site at www.primediabusiness.com

CORPORATE OFFICE: Primedia Business Magazines & Media, 9800 Metcalf, Overland Park, Kansas 66212 • 913-341-1300 • primediabusiness.com Copyright 2003, PRIMEDIA Business Magazines & Media Inc. All rights reserved.

# **NOW SHIPPING**



# **COMPOSITING AND EDITING SYSTEM**

Pinnacle Systems Liquid Chrome: Designed for professional post production, Liquid chrome combines three Pinnacle components — Pinnacle Liquid editing software, the TARGA 3000 compositing engine, and the K2 single-chip 3-D DVE; features high quality codecs for I-frame MPEG-2 4:2:2 up to 50Mb/s; uncompressed and DV25 video formats; real-time 2-D and 3-D DVE capability; four real-time video streams and unlimited lavering. 650-526-1600; www.pinnaclesys.com

## **MEDIA COMPOSER**

Avid Media Composer Adrenaline System: Offers real-time, multi-stream, uncompressed standarddefinition video editing and 10-bit high-definition media expandability; has enhanced color correction and HD expandability.

800-949-2843; www.avid.com



# **REAL-TIME EDITING SYSTEM**

Media 100 844/X Version2 and Xblur: Supports new toolsets for color correction, unlimited-layer compositing, editing and audio.

800-773-1770: www.media100.com





To view all 2003 **Broadcast Engineering products** look for The Product Shop logo at www.broadcastengineering.com

# NOW FROM LAS VEGAS

# Pick A Card, Any Card **PCI Time Code Cards**

NAB Booth#C566



**Translate** 

Generate

**Various Connector Options** 

TIME CODE LOCK YOUR PC'S CLOCK

Universal 3.3/5 Volt Versions Available

**Closed Caption/** LINE 21/XDS Reader 30/25/24 fps

FAX 1-702-896-3034

Window-Burn/OSD

Tel. 1-800-782-2321

Call today for configuration options and cost effective pricing on the System 1000. Adrienne Electronics Corporation

quality.

www.AdriElec.com

Edit Sweet

The Benchmark System 1000 is the · 4-channel, 24-bit, 96-kHz, A-to-D and D-to-A Converters

1, 2, and 4-Channel Microphone Preamplifiers

Analog and Digital Distribution Amplifiers

• Better than D.DOO8% Real World THD+N!

Jitter Immune UltraLock™ technology

• 11D  $\Omega$  and 75  $\Omega$  AES Interfaces

· WECO, EDAC, Molex, BNC, Optical, and/or XLR Connectors

Cost Effective and Expandable: Perfect for Edit Suites



perfect tool set for the audio-for-video

and broadcast professional. Twelve

audio module positions are available

for a diverse range of devices. The

sonic performance of each System

unsurpassed. This becomes paramount as customers demand ever increasing

1000 module is absolutely

800 262-4675 www.BenchmarkMedia.com

# DVB. ASI. ATSC. Now DVEO

The New Standard in Digital Video



DVEO, the newly formed broadcast division of Computer Modules, delivers a diverse line of products, ranging from PCI cards and software to complete turnkey systems at prices far below other manufacturers. For a free 30 day trial\* of any DVEO products, please call 858 613-1818. Or visit www.dveo.com. \*Visit Web site for details



Computer Modules, Inc

a t s c

Systems




Phone: 847-584-1000 www.antennasystems.com

Fax: 847-584-9951

sales@antennasystems.com

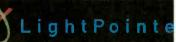


SCL090BSBK: 90' Self Supporting Tower......\$1656.00 25G110D170: 170', 110 MPH, Guyed Tower.....\$5284.00 55G090D300: 300', 90 MPH, Guyed Tower....\$11,420.00 SSV190D090: 190' Self Supporting Tower......\$13,850.00



# ⊋uickSet

QPT 90: 24VDC, 435° Range, PN# 7-59005-2.....\$2489.00 QPT 90: 12VDC, 435° Range, PN# 7-59120......\$3160.00 Gibraltar Tripod: 85" Max Height, 200# capacity ....\$2085.00



# Light Pointe Free Space Optics


When disaster hits your fiber "backbone", why not have a backup plan? We are pleased to introduce the world renowned Light Pointe line of FSO™ products.

FS 52/4000: 52 mbps @ 2.5 miles, SNMP capable......\$20,695.00 FS 155/4000: 155 mbps @ 2.5 miles, SNMP capable......\$25,870.00 FS 622/1000: 622 mbps @ 0.62 miles, SNMP capable......\$40,100.00

FS 1.25G/1000: 1.25 gbps @ 0.62 miles, SNMP capable.....\$42,500.00

Other models / speeds available. Call with your specific application PCI Cards Software





# TALLY MAPPER™

- ◆ Tally Routing & Mapping
- One Button Operation
- Store Maps Internally
- ♦ Edit From a PC/Laptop



A Compact Solution, Ideal for Mobile Units and Multiple Production Setups.

# Videoframe™

**Control System Solutions** 

Tel: 530-477-2000

www.videoframesystems.com

# **Bookstore**

# SOCIETY OF BROADCAST ENGINEERS SBE Members can purchase technical books at up to 20% off retail www.sbe.org • (317) 846-9000

# **Business Wanted**

# BUSINESS WANTED

Private investor seeking to purchase broadcast manufacturing firms, distributorships, divisions or product lines from established companies. No dealerships, please. Contact mark@towerpower.com or fax to 845-246-0165.

# **Broadcast Engineering**

**Jennifer Shafer** 1-800-896-9939 Classified Advertising Manager



# Professional Services

JOHN H. BATTISON P.E.
CONSULTING BROADCAST ENGINEER,
FCC APPLICATIONS AM, FM, TV, LPTV
Antenna Design, Proofs, Fieldwork
2684 State Route 60 RD \*1
Loudonville, OH 44842
419-994-3849 FAX 419-994-5419

# D.L. MARKLEY

& Associates, Inc.
CONSULTING ENGINEERS

2104 West Moss Ave. Peoria, Illinois 61604

Phone (309) 673-7511 • FAX (309) 673-8128 www.d!markley.com *Member AFCCE* 

# The NLE Buyers Guide

A buyers guide to nonlinear video editing systems and disk recorders / servers for editing with a searchable database of over 200 products

http://NLEquide.com

GILMER & ASSOCIATES, INC.

TECHNOLOGY / MANAGEMENT CONSULTANTS

BRAD GILMER

2207 RINGSMITH DR. ATLANTA GA 30345 TEL (770) 414-9952 FAX (7701 493-7421 EMAIL bgilmer @ailnel.com





PH: 423-585-5827 FAX: 423-585-5831

Vocal Booths Broadcast Booths etc...

E-MAIL: whisper@lcs.com WEB SITE: www.whisperroom.com

116 S. Sugar Hollow Road Morristown, Tennessee 37813



# AcousticsFirst Toll-Free 888-765-2900

Full product line for sound control and noise elimination.

Web: http://www.acousticsfirst.com

# **Ad Rates**

Advertising rates in Broadcast Engineering are \$152°° per column inch, per insertion, with frequency discounts available. There is a one inch minimum.

Ads may also be purchased By-The-Word for \$2.35 per word, per insertion. Initials and abbreviations count as full words. Minimum charge is \$50° per insertion. Frequency discounts and reader service numbers not available for by-the-word classified space.

To reserve your classified ad space, call Jennifer Shafer at 1-800-896-9939

or 913-967-1732 Fax: 913-967-1735

e-mail:

jshafer@primediabusiness.com

# Vocals

# SINGERS. VOCALS Unlimited Free Backgrounds from Original Standard Recordings! Thompson Vocal Eliminator VE-4 Free Brochure/Demo 24 Hour DemoUnifo Line (770)482-2485 LT Sound Dept BE-1 7980 LT Parkway, Lithonia, GA 30054 W.W. Vocal Eliminator comis, of BE Better Than Karaoke For Over 25 Years!

# Services

# THE TECH SHOP

CUSTOM WIRING & DESIGN
Post/Recording/Television
INSTALLATIONS & INTEGRATION
Patchbays/Panels/Rack Custom Cable Fabrication
18 - 5 0 8 - 1 0 7 0

the-tech-shop.net

# SEARCH & PLACEMENT ENGINEERING/TECHNICAL SALES/MANAGEMENT

Professional - Confidential Serving All USA States Employer Paid Fees Over 20 Years Experience

# KeystoneAmerica

Dime Bank, 49 S. Main St., Pittston, PA 18640 USA Phone (570) 655-7143 • Fax (570) 654-5765 e-mail: mail@KeystoneAmerica.com website: KeystoneAmerica.com

We respond to all
Employee & Employer Inquiries
ALAN KORNISH / MARK KELLY

# **Help Wanted**

TV BROADCAST TRANSMITTER ENGINEER WSVN Television in Miami, Florida is seeking a TV Broadcast Transmitter Engineer. Candidates must have a minimum 5 years experience with VHF Transmitters and good people skills. Experience in troubleshooting and installation of RF equipment a must. Applicants should send resumes to: WSVN-TV, Human Resources, 1401-79th Street Causeway, North Bay Village, Florida 33141, Email: personnel@wsvn.com NO PHONE CALLS

# **A&E Television Networks**

# **Director, Engineering & Production Operations**

A&E Television Networks is seeking a Director, Engineering & Production Operations to manage Studio and AVID editing facilities installation, upgrades and maintenance. Provide support for live and remote location events. Oversee evaluation and acquisition of corporation wide media equipment. Evaluate technologies implemented on behalf of AETN by third party facilities providers. Manage budgets.

Candidates must have a college degree (Communications or Engineering). Only candidates with a minimum of 7-10 years technical experience in cable or broadcast with 5 years managing technical facilities would be considered. Forward OR fax your resume (with salary history) to:

A&E Television Networks
Attn.: Human Resources Dept./DirTF
250 Harbor Drive, Stamford, CT 06902
FAX: 203-353-7280 • EMAIL: Recruiter2@aetn.com
NO PHONE CALLS PLEASE EOE M/F/D/V

WTTG / Fox 5 & WDCA / UPN 20 Washington DC Director of Engineering Operations RESPONSIBILITIES: Director of Engineering WTTG / WDCA a powerhouse duopoly in the Nations Capital has an opening for a Chief Engineer. We are seeking an experienced, hands-on technical manager who will assist the VP of Engineering by overseeing the day-to-day technical operations of this fast-paced, news-oriented station. The successful candidate will need to have 6 or more years experience providing Engineering and IT support to broadcast News and Master Control/On-Air operations at a major market television station. This position includes managerial responsibilities as well as the need to understand complex digital video, digital audio, and LAN systems, with a proven ability to diagnose and rectify problems quickly. The need to understand users' workflow requirements and provide training on new systems requires that the candidate have excellent communications skills and a proven ability to work well with others under pressure. REQUIRE-MENTS: A solid background in video, audio, RF, and IT components and systems, and project management experience, is a must. A college degree in an Engineering field is preferred, as well as prior experience working with labor contracts in a represented facility. WTTG/Fox 5 & WDCA/UPN 20, Human Resources Department, 5151 Wisconsin Avenue, NW, Washington DC 20016 www.fox5dc.com • WTTG-HR@foxtv.com



A&F TELEVISION

NETWORKS

# Chief, P4 Television Operations Unit United Nations, New York

Functions: The Chief, Television Operations Unit, supervises the day-to-day operations of thirty UN and contractual technical staff performing television and video operations and maintenance at the UN headquarters in New York. The incumbent provides technical advice for the procurement of equipment and for the design of modifications or additions to the UN audio-visual and videoconference technical facilities, manages the stock of spare parts and equipment, follows the introduction of new technologies and advises on future needs accordingly.

Qualifications: Advanced university degree in electronic and electrical engineering with specialization in television broadcasting and video technologies. 8 years experience managing the operation and maintenance of large-scale television facilities. Knowledge and experience designing telecommunications systems is desirable. Candidates with a first level university degree and ten years management experience may be considered.

Languages: Fluency in oral and written English is required; knowledge of another official UN language is an asset.

Deadline of Application: 20 August 2003

The position is based in New York, Preference will be given to equally qualified women. The United Nations offers a competitive benefit package. (Please refer to our homepage <a href="www.un.org">www.un.org</a> for more information)

Candidates are invited to visit <a href="http://iobs.un.org">http://iobs.un.org</a> and to submit their application on-line. Chief, Television Operations Unit, P-4 (Information System and Technology). Vacancy Announcement Number: XX-IST-DM-401377-R-New York.

UNIVISION KDTV San Francisco is seeking to fill the position of Broadcast Engineer. The eligible candidate for this position will be responsible for the day-to-day functionality of all broadcast related equipment. This equipment includes, but is not limited master control equipment, newsgathering equipment and office equipment. This position also has supervised responsibility for the microwave links to and from the station, and the transmitter sites and there related parts. This position requires a High School Diploma, a two-year degree or certificate in Electronics or Engineering or equivalent electronics training. This position also requires a minimum two years experience in television broadcast or radio equipment maintenance and repair (SBE or FCC certified a plus). The qualified applicant will be skilled in electronic troubleshooting and have technical experience in: Communications systems, technical documentation (knowledge of CAD helpful), computer operation and networking skills, general knowledge of audio and video flow in a given operation. Background in all of the Microsoft office software is helpful as well as basic DOS instructions. The qualified candidate will be able to show that they have the ability to work closely with others in problem solving capacity, and that they are a team player. A valid California driver's license and clean driving record is required. Bilingual Spanish/English desired but not required. Univision is an Equal Opportunity Employer. Send resume to Human Resources Javier Gonzalez c/o Univision KDTV via e-mail at jagonzalez@univision.net or fax resume to Javier Gonzalez attention at (415) 538-8053.

CHIEF ENGINEER: WTVG-TV 13 ABC has an immediate opening for a Chief Engineer. The Chief Engineer will report to the WTVG-TV Director of Engineering. The successful candidate will have an indepth knowledge of digital and analog technologies as used in a broadcast environment, as well as a complete understanding of broadcast and microwave RF technology. This position requires experience in TV broadcast engineering management including studio and transmitter facility maintenance, capital projects implementation, production and on-air operations. The candidate must also have a thorough working knowledge of all building systems and knowledge of, compliance standards of all governmental and industry regulations. A degree in a technically related field or equivalent work experience is preferred. \* Send resume to: Human Resources, WTVG TV 4247 Dorr Street, Toledo, Ohio 43607 EOE

# Sales Offices

	Page #	Advertiser Hotline	Web site Address
Adrienne Electronics Corp.	61		
Analog Way	59	212-289-1943	
Antenna Systems	61	847-584-9951	antennasystems.com
Avid Technology	19	800-949-avid	avid.com
Axcera	33	724-873-8100	info@axcera.com
Benchmark Media Systems	61	800-262-4675	benchmarkmedia.com
Broadcast Microwarve Services	46	800-669-9667	bms-inc.com
Calrec Audio	37	+44 1422842159	calrec.com
Cartoni USA	51		pagusa.com
Clear-Com Intercom Sys	43	510-496-6666	clearcom.co
Computer Modules	61	858-613-1818	computermodules.com
Digital Vision USA	48	818-769-8111	digitalvision.se
Dolby Labs Inc.	23	415-558-0200	dolby.com
DPA Microphones	15	866-dpa-mics	dpamicrophones.com
Euphonix	31	650-855-0400	euphonix.com
Evertz	62	905-335-3700	evertz.com
Florical Systems Inc	27	352-372-8326	florical.com
Harris Corp./Broadcast Div	3	800-4HARRIS	harris.com
Henry Engineering.	62	626-355-3656	henryeng.com
Horita	94	949-489-0240	horita.com
Inmarsat	17		inmarsat.com/media
Inscriber Technology	25	800-363-3400	inscriber.com
Image Video	48	416-750-8872	imagevideo.com
Kenwood Communications	42	800-950-5005	kenwood.net
Leitch	B C	800-231-9673	leitch.com
L3 Communications	9	570-326-3561	I-3com.com/edd/
Modulation Science	49	732-302-3090	modsci.com
Nvision	52		nvision1.com
Panasonic Brdcst. & Digital	5	800-528-8601	panasonic.com/broadcast
Patchamp	38	201-457-1504	patchamp.com
Pro-bel	57	+44 1189 866 123	pro-bel.com
Production Hub	54	877-629-4122	
Professional Communications	38	800-447-4714	pcomsys.com
Quartz USA	34	888-638-8745	quartz.com
Rohde & Schwarz	13	410-910-7800	rohde-schwarz.com
Sennheiser Electronics Corp	44	860-434-9190	sennheiserUSA.com
Sigma Electronics	45	717-569-2681	sigmaelectronics.com
Sony Business Solutions	7		sony.com/luma
Sony Electronics Inc.			sony.com/godigital
Studio Exchange	63	818-840-1351	www.studio-exchange.com
Switchcraft	IBC	773-792-2700	switchcraft.com
Systems Wireless	29,53	800-542-3332	drakeus.com
Tektronix-Measurements		800-426-2200	tektroni <b>x</b> .com/wvr660-us
Telecast Fiber Systems Inc.	IBC	508-754-4858	telecast-fiber.com
Thomson Broadcast/Grass Valley	11		thomsongrassvalley.com/newsproductions
TMB		818-899-8818	tmb.com
Trompeter Electronics	14	800-982-2629	trompeter.com
Utah Scientific		801-575-8801	utahscientific.com
Valmont Communication		888-880-9191	valmont.com
Videoframe		530-477-2000	videoframesystems.com
VideoTek, Inc		800-800-5719	videotek.com
Wheatstone		252-638-7000	wheatstone.com
Wohler Technologies		888-596-4537	panoramadtv.com
360 Systems	55	818-991-0360	360systems.com

# **US/CANADA**

### WEST

Chuck Bolkcom (775) 849-8404; Fax: (775) 849-8403 chuckbolk@aol.com

Rick Ayer (949) 366-9089, Fax: (949) 366-9289 ayercomm@earthlink.net.

### EAST

Josh Gordon (718) 802-0488; Fax: (718) 522-4751 jgordon5@bellatlantic.net

### **EAST/MIDWEST**

Joanne Melton (212) 462-3344; Fax: (913) 514-9249 imelton@primediabusiness.com

## INTERNATIONAL

### **EUROPE**

Richard Woolley +44-1295-278-407 Fax: +44-1295-278-408 richardwoolley@btclick.com

### **EUROPE**

Tony Chapman +44-1635-578-874 Fax: +44-1635-578-874 ARCintect@aol.com

### **ISRAEL**

Asa Talbar Talbar Media +972-3-5629565; Fax: +972-3-5629567 talbar@inter.net.il

### **JAPAN**

Mashy Yoshikawa Orient Echo, Inc. +81-3-3235-5961; Fax: +81-3-3235-5852 mashy@fa2.so-net.ne.jp

# CLASSIFIED ADVERTISING OVERLAND PARK, KS

Jennifer Shafer (800) 896-9939; (913) 967-1732 Fax: (913) 967-1735 jshafer@primediabusiness.com

### REPRINTS

Wright's Reprints (877) 652-5295; International inquiries, (281) 419-5725 eramsey@wrightsreprints.com

# LIST RENTAL SERVICES

Marie Briganti, Statlistics (203) 778-8700 x146; (203) 778-4839 primedia@statlistics.com

# Customer Service: 913-967-1707 or 800-441-0294

BROADCAST ENGINEERING July 2003, Vol. 45, No.7 (ISSN 0007-1994) is published monthly and mailed free to qualified persons by Primedia Business, 9803 Metcalf Ave., Overland Park, KS 66212-2216. Periodicals postage paid at Shawnee Mission, KS, and additional mailing offices. Canada Post International Publications Mail (Canadian Distribution) Sales Agreement No. 0956295. POSTMASTER: Send address changes to Broadcast Engineering, P.O. Box 2100, Skokie, It. 60076-7800 USA. CORRESPONDENCE: Editorial and Advertising: 9800 Metcalf, Overland Park, KS 66212-2216 Phone: 913-341-1300; Edit. fax: 913-967-1905. Advert. fax: 913-967-1904. © 2003 by Primedia Business. All rights reserved.

# Cry havoc! Let slip the dogs of war

BY PAUL MCGOLDRICK

une 2, 2003, started a new era in media ownership in the United States with the relaxation of ownership rules by a 3:2 (Republican: Democrat) FCC. The two sides of this debate have been extremely polarized, but this column is not about to get into the political ramifications in this arena. Rather, we need to look at what it means and how it happened.

This has been a two-sided fight to change the ownership rules that were adopted between 1941 and 1975. On the pro-change side have been the Republican chairman and two Republican commissioners, together with the large networks – News Corp/FOX, GE/NBC, Viacom/CBS, Disney/ABC – and publishers such as Tribune and Gannett. On the anti-change side have been the two Democratic commissioners, together with consumer advocates, small broadcasters, academics, musicians and writers, with two strange bedfellows in the form of the NRA and NAB.

Just spending lobbying money has not been the manner of trying to change the commissioners' views. The largest contributor to travel for the FCC has been the NAB. It has spent \$191,472 in the last eight years to bring FCC officials to its shows, while the total spent by the industry on FCC travel for 2500 trips over the past eight years has been \$2.8 million. The destinations, in order of popularity have been Las Vegas; New Orleans; New York; London; Orlando, FL; San Francisco; Miami; Anchorage, AK; Palm Springs, CA; Buenos Aires, Argentina; and Beijing.

These numbers come from the Center for Public Integrity (www.publici.org) that has shown over the five years of its existence little or no favoritism for either political caucus.

The center also has detailed the

amount of time senior executives from the industry have spent in ex parte meetings in relation to the ownership rules – meetings that are not recorded or minuted. It tells of the day in March 2003 when 18 FCC officials met with executives from ABC and Disney in six different sessions, and the days when Rupert Murdoch (News/FOX) and Mel Karmazin (Viacom/CBS) dashed from one meeting to another with commissioners and top FCC staff.

The swing vote on the present commission has been considered to be Republican Kevin Martin. He was the most visited commissioner during the from the moment the commission ruled in favor of the "big guys" they were no longer on the same team. It would seem logical that one would expand their ownership in the TV media by going after affiliates with whom they have had soured relation-

I have no doubt that the big players have already drawn up their first-, second- and maybe even third-tier lists of targets, together with identified station valuations, most valued players, most valued equipment and most valid market futures. We're certainly going to see the stations that have invested in DTV

ships for many a year.

# From the moment the commission ruled in favor of the "big guys" they were no longer on the same team.

run up to June's vote, with 16 visits – Viacom, three times; NBC, three times; ABC, two times; Hearst, two times; and one time each with Clear Channel, Cox, Cumulus, Gannett, News Corp, and Radio One.

Obviously the most pressure was from the TV broadcasters who were looking to consolidate the industry, as well as cross-own other media. The general argument they put forward is that if consolidation is not allowed then they will be short of money and will not be able to afford to make or purchase the programming that the cable networks are able to put together. The shouts from the other side have been mostly about Big Brother, the lack of local content, and the dumbing down — or even ownership control — of news content.

Everyone I have talked to says that consolidation of TV broadcast stations will be a slower process than what happened with radio. That may be so, but go first – that will help keep the FCC off the networks' back over DTV date quotas – and in the second and third rounds we will see the smaller markets fall. If we look to radio as an existing example, there could be four or five levels of consolidation with maybe only two networks left at the end of it all – and a few independents stubbornly hanging on.

The arguments are over. Things will never be reversed from this point and, the industry as a whole, particularly the equipment vendors, needs to realize that the rules just changed in the way one will sell their products as well. Don't let any feelings of how things should be get confused with the realities of June 2.

Paul McGoldrick is an industry consultant based on the West Coast.



Send questions and comments to: paul\_mcgoldrick@primediabusiness.com



### ADDER 162 and 882i

The heart and soul of any live set, the Adder 162 carries 32 mic/line audio, 6 intercom/IFB, and 4 duplex data and closures, all on one fiber conductor. Supports data for stats and scoring, courtesy audio feeds to the booth and commentator feeds to the truck. Further expand your capacity with the Adder 882i, which carries 10 intercom/IFB, 8 data and 4 closure signals in both directions.



### SHED and HDX

Run your HD cameras on ordinary singlemode fiber, without the need for heavy, bulky hybrid cables. The SMPTE Hybrid Elimination Device (SHED) simplifies your infrastructure, while the HDX also supplies power to your HD field cameras.



### VIPER II

Small throw-down modules are ideal to augment your production. POV links for NTSC and HD point-of-view cameras provide full duplex data for camera and PTZ control, plus genlock/trilevel sync return and power to the camera. Other links support NTSC/audio, SDI and HD distribution to all locations in the venue.



### **COBRA**

Send your triax camera signals with this patented, field-proven converter. All bidirectional video, audio, intercom and control signals on a single fiber with ten times the distance, one-tenth the weight. Designed for most popular camera families, including slow motion and HD triax.

# HD BOOTH PACKAGE

# ADDER 162 + DIAMONDBACK VIPER II 5292 + COPPERHEAD

- · 24 audio to truck
- · 8 audio and video to booth
- 3 PL/IFB channels
- · 4 duplex data paths
- · 1 HD feed to booth
- · 1 full HD camera link



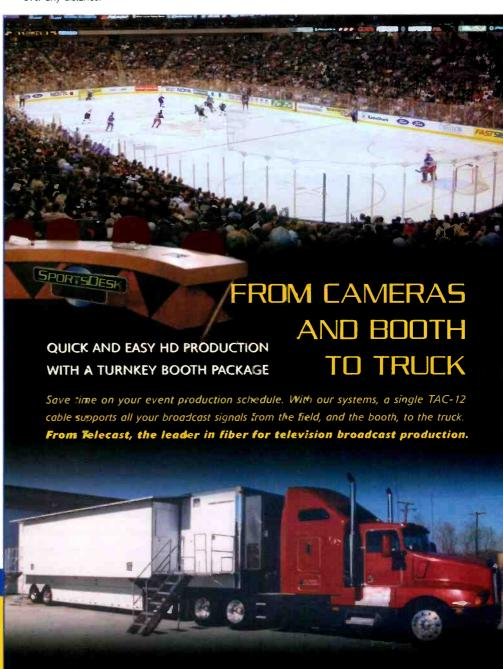
### COPPERHEAD HD/SDI

Replace your triax backs and cumbersome base stations with this camera-mounted fiber transceiver, and turn your ENG camera into a remote production camera. Provides all your bidirectional signals, including HD/SDI/analog video, audio, genlock/tri-level sync, intercom, data control, return video, IFB, tally and PTZ over any distance.



### DIAMONDBACK

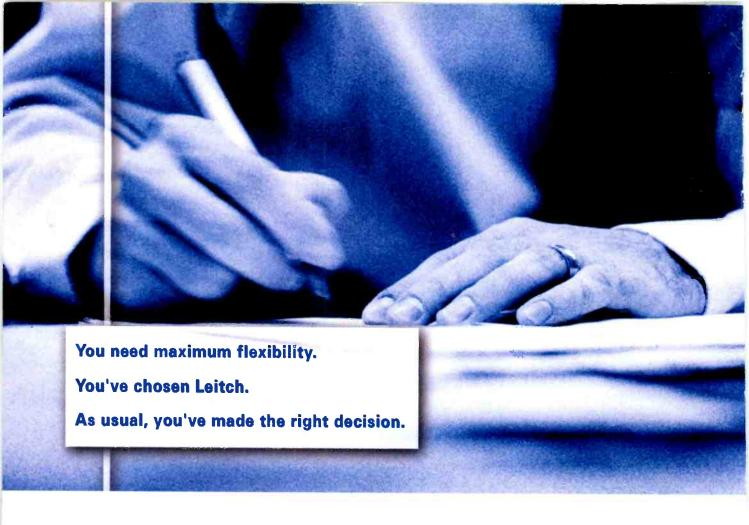
This video mux is ideal for distributing monitor feeds to a booth, set, monitor wall or to other trucks. Uses only one fiber to transport 8 NTSC signals, with expansion to 64 videos per strand using CWDM. Or swap out any video channel for 16 audio circuits, using an Adder serial coax output.



(508) 754-4858

www.telecast-fiber.com





Leitch infrastructure platforms provide maximum flexibility. So no matter what your requirements, Leitch's extensive range, superior service and support, and history of proven performance guarantee that any decision you make is the right one.







# NEO - Premier Modular Platform for Evolving Technology

- · Maximum functionality for analog, digital and high-definition content
- · Offers fast and easy adaptation of evolving standards and technology
- · Advanced and extensive control and monitoring capabilities

# Genesis - Exceptional Balance of Advanced Functionality, Control Capability and Value

- Offers the widest array of functions and electrical-optical connectivity
- Proven performance with a large installed base worldwide
- Extensive control and monitoring capabilities

# 6800 - World Leader in Installations, Exceptional Value and High-Quality Processing

- Ideal for "set and forget" applications
- World's largest installed base of a modular platform (original "Digital Glue")
- · Supports all core video processing and distribution requirements

For more information, please visit www.leitch.com/vp and get your free reference guide.

