www.broadcastengineering.com

**N** 


#### LANUARY 200

### Remote truck Business issues drive technical decisions

Special report Multichannel broadcasting Is it the "killer app"?

### Download: 50 years of progress How far we've come

A PRIMEDIA PUBLICATION



### It's not just a Digital Console, IT'S AN ENTIRE AUDIO INFRASTRUCTURE

YOU CAN START with a simple AES router with analog and digital inputs and outputs. From there you can add logic I/O cards and scheduling software; you can link multiple master bridge cages together to achieve thousands and thousands of I/O ports; you can create a custom system that includes multiple smaller remote satellite cages— with everything interconnected via CAT5 or fiberoptic links.

But That's JUST THE BEGINNING: you can also add mix engine cards, interface to your automation system; you can choose from two different WHEATSTONE series control surfaces (D-5.1 or D-9), each specially configured for production room, onair or remote truck applications. We also provide a full complement of Ethernet protocol remote router control panels, as well as a complete family of plug-in modules that interface the routing system to existing Wheatstone digital and analog standalone consoles.

an a share but the presence of the section of the sec

Wheatstone Knows Live Audio. The D-5.1 is loaded with MXMs, foldbacks, and clear easy-to-read displays. You'll have all the power you need when the news breaks! Its intuitive layout helps your operators work error-free, and it can handle and generate all the 5.1 content and simultaneous stereo capability any large or medium market station could need.

### the digital audio leaders

600 Industrial Drive, New Bern, North Carolina, USA 28562 tel 252-638-7000 / fax 252-635-4857 / sales@wheatstone.com

reatstone

The D-9 is

**Compact yet Powerful:** 

It can route, generate and monitor 5,1

to-show transitions fast, easy and accurate,

surround signals and produce simultaneous 5.1 and stereo master signals for your dual broadcast chain.

The console also provides extensive, rapid communication

paths throughout your entire Bridge system. Motorized

faders and control setting storage and recall make show-

www.wheatstone.com Made in USA.



It's zero degrees and snowing. The transmitter needs to be checked. And it was your day off.



#### Remote, in-depth transmitter and transmitter facility analysis and management...anywhere, anytime...from Harris!

Tired of the personal sacrifices you make every time something's not right at the transmitter? Tired of watching your 50-hour week turn into 80?

We understand. And <u>we've got the solution: Harris Remote Management.</u> Now, take advantage of a fully integrated suite of remote tools that offer complete studio monitoring and control, transmitter monitoring, and transmitter facility monitoring. With an unmatched history as the technology leader for broadcast facility management, Harris provides the ultimate IP-driven control and intelligence products, products you can integrate as separate components (with later upgrades) or as complete solution. You'll enjoy web-based monitoring available through wireless laptop, cell phone, and PDA. You'll be able to solve problems with your counterparts dozens...or thousands of miles away. Best of all, you'll work more efficiently...and get your life back.

eCDI", ReCon and HBM are three separate packages that work great together.

eCDi<sup>\*\*</sup>- Transmitter Remote Management: Transmitter status control and monitoring with transmitter signal performance monitoring.

ReCon – Facilities Remote Management: Remote control power and flexibility along with ease of installation and use.

HBM – Network Remote Management: Consolidate expert manpower, cut response time and increase broadcast system availability.

For more information about Harris Remote Management and ReCon, eCDi<sup>™</sup> and HBM, contact your local District Sales Manager or visit us online at www.broadcast.harris.com.



#### www.broadcast.harris.com

www.broadcastengineering.com

Engineeri

50

FEATURES

0

### 50 Remote trucks

By Barry Bennett Actually building a remote truck might be easier these days, but deciding what to build is tougher than ever.

### 56 Special Report: Multichannel broadcasting

By Jim Boston

Broadcasting multiple channels could be the answer to increased revenue generation.

### BEYOND THE HEADLINES

Download

- 12 50 years of progress? FCC Undate
- 18 FCC acts on DTV extension applications

### DIGITAL HANDBOOK

- **Transition to Digital**
- 20 Composite video basics Computers and Networks
- 26 Networking fundamentals Production Clips
- 30 Program loudness: What satisfies listeners?




#### **ON THE COVER:**

Miles of audio and video cable all carefully labeled and bundled into racks and then connected to equipment form the backbone of today's digital remote broadcast trucks. Photo courtesy Bennett Systems.

(continued on page 6)







BT-LH900

BT-LS1400

BT-LH1500

TT

BT-LH1800

Step into the light with Panasonic's new broadcast-quality hat panel displays. Outperforming traditional CRT technologies, these color-accurate, long-life LCD monitors are lightweight, space saving, energy efficient, and offer optional DC power for in-field use (BT-LH900). Panasonic continues to unlock the power of the desktop video revolution. For more details, visit us at www.panasonic.com/breadcast or call 1-800-528-8601.

Panasonic ideas for life

www.broadcastengineering.com

Engineering

### Systems Design & Integration

O F

Systems Design Showcase

32 The Georgia Dome
Transmission & Distribution
47 Peanut whistle DTV





### New Products

### & Reviews

**Technology in Transition** 

- 62 Graphics and effects technology New Products
- 64 Clear-Com RS-600 series, plus other new products


### DEPARTMENTS

- 8 Editorial
- **10** Reader Feedback
- 66 Classifieds
- **69** Advertisers Index
- 70 EOM


### Name this VTR



What was unique about the NEC SR-10 recorder? Correct entries will be eligible to win a *Broadcast Engineering* T-shirt. Enter by e-mail. Title your entry "Freezeframe-January" in the subject field and send it to: bdick@primediabusiness.com. Correct answers must be received by March 17, 2004, to be eligible. High Definition. Higher Standards. Highest Performance.



As hi-def takes over the field, one media company is prepared to exceed your neecs. At Maxell, we set a higher standard. Thus, each and every Maxell hi-def product, from D-5 to HD Cam, incorporates the most advanced technologies and manufacturing techniques to deliver the highest performance possible. To learn more about Maxell Professional Media, call 800-533-2836 or visit www.maxell.com



**Portable Energy** 

**Data Storage** 

**Recordable Media** 

Technological Partnerships

# Editorial

### IS HD a subscription service?

igh-definition images will save over-theair broadcasting. Right? Not so fast, TV breath. It seems that viewers are so confused about HD that almost half don't know if HD programming is available in their area and 23 percent don't even know if they have an HDTV set!

A recent study by Dove Consulting provides a conflicting image of viewers' perceptions of HD programming and technology. The study, which was based on



1500 consumers, was finished in November 2003.

More than 87 percent said they had some awareness of HDTV. That's up from 81 percent in April 2003. Also, there's an increased willingness among viewers to pay a premium for an HDTV set. About 10 percent of those surveyed said they would pay \$1500 for an HDTV set. This rate doubles to 20 percent if the set costs \$1000, and almost one-third said they'd buy an HD set if it cost \$700.

When it comes to HD programming awareness, it's clear that both broadcasters and the consumer electronics industry have again failed to educate the public. Of the less than half that do know that HD programming is available in their area, 56 percent learned about it from some form of advertising. Cable is the most effective at marketing HD, with almost 33 percent of viewers learning about HD programming from their local cable provider. Only 11 percent learned about the availability of HD programming from their local electronics stores. This again shows that the local retail electronics outlets are missing an important opportunity to educate the public about the availability of HD programming.

One aspect of the study does concern me, and it centers on what viewers think they have to do to receive HD programming.

There appears to be a viewer perception that HD is only available through the rental of a receiver or STB. Some 45 percent of non-HDTV set owners said they would be more interested in buying an HDTV monitor if they could "rent the set-top box/receiver from the cable/satellite provider for a small, additional fee." Note there is no mention of free over-the-air reception.

Among those planning to purchase an HDTV in the next six months, a whopping 75 percent would be even more interested in buying an HDTV monitor, if they knew they could "rent" the set-top box.

All this hints that consumers may mistakenly believe that HD programming is strictly a subscription-based service. They also may wrongly assume that HD receivers are expensive, hence their desire to rent one.

Unfortunately, this study supports my own experience. In all my travels this year around the country, I have never seen an analog television station promote their own digital service. That tells me a lot about how little these stations value their digital signals. Worse, it does nothing to promote the technology that represents their future.

If broadcasters won't promote HD as a free, off-theair service, why would a consumer ever bother to install an antenna? After all, they are being told by cable that HD is a subscription service.

Brod Dick

editorial director

Send comments to: • editor@primediabusiness.com • www.broadcastengineering.com

### HIGH DEFINITION

**DOWNCONVERSION & GRAPHICS TO HD** UPCONVERSION/ HD EMBEDDING & **DV ENCODING** DOWNCONVERSION **DE-EMBEDDING** DVC-800 Imaging Series Densité Series UIIII. III. EIIIIIIE CONTIN **HD DISTRIBUTION & HD ROUTING Network Series** FIBER OPTICS Densité Series HDTV Milling strand MULTI-IMAGE DISPLAY **HD MONITORING** CHANNEL BRANDING MASTER CONTROL Kaleido-K2 Presmaster 2 Imagestore HDTV

Miranda

# Ready for HD? We are.

Miranda's broad range of HD products delivers real affordability plus class leading performance.

For instance, our new Imaging Series upconverter offers top quality processing on a single card for under \$10,000. And this level of value runs across the range.

So if you're on the HD path, talk to Miranda.

Miranda Technologies tel.: 514.333.1772 - ussales@miranda.com

#### WWW.MIRANDA.COM/HD

# **Reader Feedback**

### An accurate test?


To the editor:

I read with great interest your November article entitled "Dolby Pro Logic II vs. SRS Circle Surround." While we at SRS appreciate the positive points made about Circle Surround, we have some serious concerns about the accuracy of the article.

Regarding the steering torture test, the Circle Surround decoder was designed to provide highly stable and accurate steering under a wide range of real-world conditions. In direct comparison tests performed at SRS Labs, we found that on both Dolbyencoded and Circle Surround-encoded music and movie soundtracks, the Dolby DP564 decoder exhibited transient steering instabilities that were not evident with the Circle Surround decoder.

As a result of the design decisions made to provide highly stable steering, the Circle Surround decoder may not respond as quickly to high-speed transient material moving between the channels. Due to the complex nature of steering trade-offs made in matrix surround solutions, it is quite possible to create test material that confuses the steering logic of any decoder. Depending on the test material and the decoder's particular algorithm, one decoder may fail a test that another decoder passes, while different source material would cause the opposite result. Because of this, we believe the kick drum portion of your testing did not represent a real-world situation that accurately reflects what users would experience with normal use of the system.

> Alan Kraemer SRS Labs



Ken Pohlmann, director of the music engineering program at the University of Miami, responds:

Pro Logic II and Circle Surround were subjected to the same test signals, and the results were interpreted independently, without any editorial influence by

either SRS or Dolby Laboratories. We stand behind our test methodology and our independent assessment of the results.

### **Job loss**

To the editor:

I find it hard to believe that you would support the FCC's push to further station consolidation. You must not talk to many folks that you don't see at NAB. The issue is job loss. The fact is that laying people off saves money, props up earnings, makes shareholders (the folks you DO see at NAB) happy and feeds the juggernaut of technology.

The New York Times Company digital operating center runs about 11 stations from a control room in Norfolk, VA. Is it technically feasible? Yes. Is it cost-efficient? Yes. Is it humane? Not to the people who lost their jobs over it. The operators that work at the DOC are simply asked to do more for the same pay. I know they stopped coming to our SBE luncheons when we raised the price to \$10 per person; I don't know any who own HD sets either.

I realize that technology will progress whether we want it to or not. I don't advocate that we should return to the days of three-person camera crews, or one operator per tape machine. My point is that so many technicians already work for janitorial wages. Job loss through consolidation just puts the actual mop in their hands.

CHARLIE FARR VIRGINIA BEACH, VA

### September Freezeframe:

Q. Who was the FCC chairman Broadcast Engineering magazine referred to as "the most disliked chairman ever" for his actions on broadcasting?

A. William Kennard

### October Freezeframe:

Q. Can you answer this question from one of Michael Robin's recent columns: What is the vertical resolution of a 1920x1080/60i format signal expressed in LPH? A. 756 lines per picture height (LPH)

### November Freezeframe:

Q. What were the names of the two incompatible digital video disc formats that were later standardized into what is now officially called the digital versatile disc (DVD), and when was the format officially launched? (Hint: The format war was between Toshiba/ Time Warner and Sony/Philips. A: SD from Toshiba/Time Warner and MMCD from Sony/Philips. Officially launched at the Winter CES show, January, 1996.

#### Winners:

September — Garen Braun October — Augusto Villasenor, Globecomm Systems

### Test your knowledge!

See the Freezeframe question of the month on page 6 and enter to win a *Broadcast Engineering* T-shirt. Send answers to *bdick@primediabusiness.com* 

#### AFFORDABILITY THROUGH INNOVATION One board. More than a dozen functions.



You can't see all the features we've packed into our Kameleon<sup>™</sup> Media Processing System. But you'll sure notice a lot of empty rack space once you start using them.

By combining extensive signal conversion, synchronization, and processing capabilities onto one module, the Kameleon system is a perfect fit for multi-channel operations—from digital cable and satellite uplink facilities, network hubs, and broadcaster centers to OB vans, and production trucks.

For instance, one Kameleon multifunction module can automatically detect an incoming analog composite or SDI signal, open the appropriate processing path, then quickly convert the video to your preferred format—as well as process up to eight audio channels and synchronize them to your video and house timing. And you can combine Kameleon multifunction modules with Grass Valley<sup>™</sup> singlefunction modules to create a signal-processing solution that fits your facility with even greater precision.

All without crowding your equipment racks.

Because there are more than a dozen ways to combine the signal-processing capabilities of a single Kameleon multifunction module—enough to handle almost any I/O requirement. And you house up to four of these modules in a single 1 RU frame, cutting your space and cabling requirements even further.

To get a good look for yourself, visit www.thomsongrassvalley.com/kameleon.



#### www.broadcastengineering.com

# Download


# **50 years** of progress?

BY CRAIG BIRKMAIER

id you know that NTSC just celebrated its *golden* anniversary? On Dec. 17, 1953, the FCC adopted the "compatible color" NTSC standard.

On Dec. 30, 1953, Admiral announced a 21-inch color console for \$1175, but it was not the first color TV

LITTELFUSE protects the FIRST Admiral color TV set



Admiral's 21-inch color console sold for \$1175 in December 1953.

to ship. Many collectors consider the 15-inch RCA CT-100 to be the first compatible color TV offered for sale; the price tag was \$1000. But Westinghouse introduced a 15-inch color TV several weeks earlier at a price of \$1295.

It took another decade for NTSC color TV to reach critical mass as a consumer product. Four decades later, NTSC is still going strong, delaying one of the last major transitions from analog to digital content distribution. (It is not surprising that the other holdouts are AM and FM radio



RCA's CT-100 is considered by collectors to be the first colorTV sold. It cost \$1000.

AM and FM radio broadcasts, and analog cable TV.)

IBM introduced the first magnetic hard-disk drive on Sept. 13, 1956. The 5MB IBM 305 Random Access Method of Accounting and Control drive (RAMAC) was not for sale, but could be rented for only \$3200 per month. IBM estimates that today's dollar cost per megabyte of that disk would be \$100,000 or \$100 million per gigabyte.

IBM projects that the cost for one gigabyte of hard-disk storage will be 23 cents in 2006, the 50<sup>th</sup> anniversary for the hard disk. This represents a cost reduction of more than 400 million to one!

If NTSC color TVs had declined in

DSL prices dropping Countries cut prices 25 percent from last year						
	Start	September 01	March 02	October 02	March 03	September 03
NTT (Japan)	100	110	120	72	64	56
/erizon (USA)	100	125	125	140	100	78
BT (UK)	100	100	75	75	75	69
Deutsche Telekom	100	88	88	48	58	58
Global index	100	110	113	112	105	84



cost by the same factor, you would be able to buy 4000 13-inch color TVs for one penny today! Somehow, this makes the fact that you can buy *one* 13-inch color TV for \$69 today a little less amazing.

Fortunately for the manufacturers of consumer electronics products, displays are not following the same geometric progression that is

driving the cost of devices that process bits in a relentless downward spiral.

On the other hand, some view it as unfortunate that traditional professional video equipment manufacturers are caught up in this digital spiral. Customers of these companies may find this downward pricing pressure to be good news however. It means the tools of the video trade are growing in capability, even as the prices tumble. But it's a zero sum game for manufacturers there is no way to survive this ride when the number of professional customers is NOT growing, and revenue per unit is declining every year.

Meanwhile, less-tradition-bound companies are riding this downward spiral, and in doing so, are changing the landscape of digital television. At NAB2003, companies such as Avid, Apple and Discreet Logic offered software-based tools for video editing, special effects and composition — tools that are equally capable of cranking out an NTSC news story in the back of a HumVee crossing the Iraqi desert, or an HD movie in a Hollywood studio.

#### It's only software

Jan. 22, 1984, is another important date in television history. This was the year EFA Family of Television Test Receivers

# 8VSB Demodulator Trade-In Program

# Trade In and Save TRADE UP FOR SUCCESS



# UP TO **\$10,000** TRADE-IN ALLOWANCE

For selected 8VSB measurement instruments Toward the purchase of a NEW

### **EFA-53**

Precision 8VSB Receiver/Demodulator Analyzer

Offer ends March 31, 2004



8661-A Robert Fullon Drive Columbia, MD 21046 1-888-TEST-RSA

http://www.rohde-schwarz.com

### Download

that Apple ran the now famous 1984 advertisement launching the Macintosh. It also was the year that I used one of the new Macs to help with the introduction of the Grass Valley Group Model 100, almost 20 years after Intel's Gordon Moore observed that the number of transistors one could put into an integrated circuit would double for the same

5

u

DLIN

L E

ш

I

0

X O X

ш

20

cost every 18 months. The Model 100 took advantage of microprocessors and software to create a platform optimized for linear video editing under the control of a computerized editing system.

*Control* is the operative word here. The computerized editing systems of

that era used microprocessors and RS-422 serial links to control many of the devices in a million-dollar linear edit suite, including the source and



On Jan. 22, 1984, Apple launched the Macintosh computer with its nowfamous commercial during the Superbowl.

record linear tape machines, the video switcher and some form of audio-follow-video mixer. Together with a new generation of lower-cost products aimed at the emerging business and industrial video markets, the Model 100 made it possible to create a computerized A/B roll editing system for less than \$100,000.

> While I was busy at NAB1984 with the Model 100 introduction, there were two other product introductions that caught my attention: the Montage Picture Processor and the Lucas Arts Edit Droid. These nonlinear editing sys-

tems used banks of VCRs and laser disc players respectively, to simulate random access to source material. Montage introduced the use of picture labels on a timeline.

Despite the fact that the personal computer revolution was now in full swing, it never occurred to me that it would be possible to edit video without some form of linear recording devices. A single frame of video could gobble up nearly all the memory available in a PC in 1984. The ability to store and play video from a hard disk drive seemed impossible in 1984.

By 1990, digital video compression was beginning to show promise, and the impact of Moore's Law on anything digital was beginning to sink in. With compression we could store video on the hard disk drives of a personal computer. We could now put the guts of a video editing system inside a PC, using a few expansion cards to handle the video compression and video processing. Avid was one of the first companies to market with a compression-based nonlinear editing



Perfect for signal aquisition, the 8500 module is a converter, frame sync, proc amp, and more. With both digital and analog I/O, it can handle any signal you can throw at it. This turbo charged module has 12 bit video and 24 bit audio.

Perfect for broadcast, great in remote trucks, it's the alternative to dedicated 1 RU frame syncs. The Avenue 8500 is the most powerful, single module solution available.

And with Avenue PC Software and Avenue Touch Screens, you can control and monitor all types of Avenue modules from any location in the world.



### The Clear Difference



The DPA 4056 microphone is designed for exceptional sound and comfort. Successful professionals such as Linda Kruse, a model, actress and product demonstrator, choose the 4066 for its highly articulate sound and adjustable headband.

The versatile 4066 is compatible with most all wireless and hard-wired systems and built to perform with utmost reliability. The low profile microphone boom detaches for easy mounting on either the left or right side and can be quickly adjusted for a comfortable fit. For broadcast and theatrical applications and conference presentations and worship environments, the DPA 4066 provides a clear difference in sound quality, flexibility and ease-of-use.

For more information call 1.866.DPA.MICS or visit www.dpamicrophones.com. DPA Microphones, Inc. info-usa@dpamicrophones.com



JUST ADD TALENT

### Download

system. It soon became clear that it would only be a matter of time until somebody developed an online-quality nonlinear editing system.

That milestone was passed in 1995, when Media 100 delivered the first online-quality nonlinear system. That same year, the FCC adopted the ATSC digital television standard, with its computationally intensive HDTV formats. Traditional video equipment vendors re-invented the million-dollar edit suite to support HD editing.

Assuming that HD is six times the resolution of NTSC, one could extrapolate that online nonlinear editing of HD would be possible in about four years. Turns out that this was



#### receiver, 1000BT bodypack transmitter, and 1000XT plug-in transmitter, delivers performance and features usually associated with systems costing thousands more.

•121 UHF channels (723-735MHz) user-selectable, with LCD readout.

- True diversity system with 2 complete front-ends and high-gain antennas.
- Proprietary DLC (Diversity Logic Control) circuitry for reduced dropouts.
- State-of-the-art dielectric filters throughout, for improved image rejection and superior diversity isolation High 5th order filters for improved S/N ratio.
- Multi-function LCD shows channel number and frequency, battery info, AF

tightwo co for

The 1000URX receiver shown here with the Anton Bauer "Gold Mount", is designated the 1000URX-AB

System prices start at \$1350 MSRP

level, and diversity operation. • Ultra small, lightweight, switchable, Earphone-out w/level control. • <u>Note: Order cables specifically</u>

for your camera and battery configuration.



147 New Hyde Park Rd., Franklin Sq. NY 11010 Telephone (516) 328-7500 • FAX (516) 328-7506 E-mail: azdenus@aol.com web site: WWW.**AZdencorp.com**  overly pessimistic, since hard disks have been doubling in capacity every 10 months since 1994. The hard-disk revolution, together with faster processors and more RAM, made it practical to handle uncompressed SDTV editing in real time by 1999. Uncompressed HDTV editing is now a practical reality.

But that is only one aspect of this story. Treating video as just another form of data has had an even more profound effect on the creation of special effects and graphics. We now manipulate visual objects within a composition directly, rather than trying to control switchers, DVEs and character generators. These products are now used only for live video production, while many of the visual elements that they integrate are pre-produced using computer-based tools.

Hard-disk arrays have been used to record uncompressed HD files from 24p camcorders for more than a year. Another milestone will be passed in 2004 as professional video acquisition systems move from linear tape to random-access optical discs and solidstate memory (flash RAM). Soon it will be possible to take a PCMCIA acquisition module out of your camera, plug it into a notebook computer and edit video ... using *only* software.

Craig Birkmaier is a technology consultant at Pcube Labs, and he hosts and moderates the OpenDTV Forum.



Send questions and comments to: cbirkmaier@primediabusiness.com

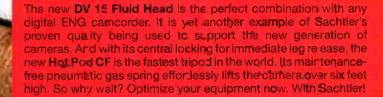
### Web links

National Television Systems Committee www.ntsc-tv.com/ntsc-index-01.htm Projecting the Cost of Magnetic Disk Storage Over the Next 10 Years wwww.berghell.com/whitepapers/ Projecting%20the%20Cost%20of%20 Magnetic%20Storage%20Over%20the%20

Next%2010%20years.pdf

### The Fastest Alternative in the World!

NEW EDITION



www-sachtler.com



### sachtier corporation of america

55, North Main Street Freeport, N.Y. 11520 Phone: (516) 867 4900 Fax: (516) 623 6844 email sachtlerUS@aol.com

3316, West Victory Blvd., Burbank. CA. 91505 Phone: (818) 845-4446



### set your ideas in motion!

#### www.broadcastengineering.com

# FCC Update

## FCC acts on DTV extension applications



he full commission recently

granted additional thirdtime extensions to complete construction of digital television facilities to a group of 104 stations, while it denied extensions to seven others and deferred any decision with regard to 30 TV satellite stations.

The commission accepted a variety of justifications for the requested extensions. They included adverse weather, unexpected equipment failures, delay or failure in delivery of equipment, and natural disasters. Some stations claimed they faced difficulties in obtaining necessary local, state or federal approvals needed for the construction of new towers, although the stations involved have diligently sought to overcome those obstacles. Other stations were said to be awaiting commission action on modification applications, channel change rule-making proceedings, special temporary authorization (STA) requests, or assignment applications. Further extensions were granted to another group of stations due to ongoing financial difficulties, which the stations said they were working to resolve. Some group owners had

### Dateline

TV stations in D.C., Maryland, Virginia and West Virginia must begin their pre-filing renewal announcements on April 1, 2004, in preparation for filing their renewal applications on June 1, 2004. Also on April 1, stations in Delaware, Indiana, Kentucky, Pennsylvania, Tennessee and Texas must place their annual EEO reports in their public files. proposed, among other plans, a staggered timetable for completing construction of their multiple stations.

Thirty other stations that operate as "satellites" had their construction deadlines deferred pending the resolution of a rule-making proceeding to determine whether such stations should be allowed to turn in their digital authorizations, forego simulcasting, and simply make a "flashcut" switch to DTV at the end of the transition period.

Seven stations had their extension requests denied. The common thread leading to denial was the commission's That's the final word from the U.S. Court of Appeals, which denied an appeal from makers of TV sets, VCRs and DVD players, all of whom sought to block the FCC's 2007 deadline.

The consumer equipment manufacturers argued that most people do not want or need digital tuners because they get a full panoply of digital features through their cable or satellite providers' set-top boxes. But the court found the FCC had legal authority to impose the deadline on manufacturers. The commission wanted consumers to be able to plug in and immediately use a new TV to receive free over-

# The commission wanted consumers to be able to plug in and immediately use a new TV to receive free over-the-air broadcasts.

conclusion that these stations had not taken sufficient actions during the most recent extension period or had not provided any new reasons to justify further delay. The good news for stations in this group, however, is that they were nonetheless given a final six months to finish DTV construction. The stations were admonished, and they must submit periodic progress reports to the commission. These stations also face the threat of additional sanctions if they fail to submit the required reports, if the commission determines that they were acting in bad faith, or if they fail to commence DTV operation within six months.

#### All-digital TV tuner rule upheld

All TV sets sold in the United States must include DTV tuners by 2007.

the-air broadcasts. Without a built-in digital tuner, consumers would have to buy an external decoder if they lacked cable or DBS service.

The commission is phasing in digital-ready requirements. Beginning next year, half of all big-screen TVs larger than 36 inches must have digital capacity. By July 2007, all sets 13 inches or larger, as well as VCRs and DVD players, also must be DTV-ready. Pocket-sized or wristwatch TVs will not be required to have digital tuners — although those that do not come so equipped will require external digital decoders to receive increasingly prevalent DTV broadcasts.

Harry C. Martin is an attorney with Fletcher, Heald & Hildreth PLC, Arlington, VA.



Send questions and comments to: harry\_martin@primediabusiness.com

MUTIPLE SOURCE I AT A CLAN STATIONIROL A SAN USER WHERE PUE MUTIPLE SOURCE A A PANCE IA ONTROL SOURCE AL A GLANCE I AL A GLANCE I STATIONI AUSAN VEES WHERE PUE AL A GLANCE I STATIONI AUSAN VEES WHERE PUE AL A GLANCE I STATIONI AUSAN

### Avid iNEWS.





### Your business is hard news. Ours is making it easier to manage.

Avid<sup>®</sup> iNEWS<sup>™</sup> is the only newsroom computer system designed to work the way you want to work: customizable user interface, advanced machine control, incredibly accurate rundowns, and integration with editing systems. Rock-solid, proven software built on a new high performance server platform provides unmatched functionality, flexibility, and scalability – and makes it easy to manage hard news.

AV RYWHERE 2 SUBPLICED WERE NOUS RYSTANDARD FECHNOLOGY ACCURATE NEWSCAST PRODUCTION MEATINE OUT OF MEATING STATUS MONTORING ACTION OF STANDARD FECHNOLOGY ACCURATE NEWSCAST PRODUCTION MEATINE OUT OF AT A GUARGE ATALES MONTORING ACTION ACTION OF STATES FATCHES BROADSCHATEBERATION ACCURATE AND A DEVICE INFAGE CONTROL ADVANCED VENDOR INDERVICENT WIRE SEARCH SCALABLE DUITIVE AND CUSTOMIZABLE CONFERENCE AVA GUARCED VENDOR INDERVICENT WIRE SEARCH SCALABLE DUITIVE AND CUSTOMIZABLE CONFERENCE AVA GUARCE DUITINE IN A CLUB NO ELECTINO OF A CORY ELECTRICE DUITION MOSTOPHIZABLE CONFERENCE ALL AGUARCE STATUS MONITORINE PRECISE RUNDOWN TIMING INTEGRATED COTTUNE EXTENSIVE THIRD PARTY MACHINE ONTROL ADVANCED VENDOP INDER VOENT WIRE SEARCHES BROWSE INTEGRATION MOSTOPHIZE FORMAT. MULTIPLE SOURCE WIRE INGEST CUITINE NEEDSATION MULTISITE SEARCHES BROWSE INTEGRATION MOSTOPHIZE CONNECT VERVICE AD CANCED VENDOP INDER VOENT WIRE SEARCHES CONSECUTIONE EXTENSIVE THIRD PARTY MACHINE ONTROL AD ANCED VENDOP INDER VOENT WIRE SEARCHES COLOGY ACCURATE NEVISEAST PRODUCTION MULTIPLE FORMAT VERVICES OUTSEE WIRE INGEST FOR THE ADDING PY STANDARD TECHNOLOGY ACCURATE NEVISEAST PRODUCTION MULTIPLE FORMAT VERVICES AND A WIRE ADDING PY STANDARD TECHNOLOGY ACCURATE NEVISEAST PRODUCTION MULTIPLE FORMAT VERVICES AVEC AND ACTION OF THE SEARCHES BROWSE STEERATION MOSTOPHICE INFACE VERVICES AVEC AND AND ALL PHEASE RUNDOWN TIMING INTEGRATED CONTROL AD ANOLOGY ACCURATE NEVICES AND AND ADDITION AND ACTION AND ADDITED AND A THE SEARCHES BROWSE STEERATION MOSTOPHICE INFORMAT AND A PRECIDENCE AND ACTION AND ADDITIONAL THE SEARCHES ADDITED AND A DESTROPORTION AT THE PREVIOUS AND ADDITION AND ADDITION AND ADDITION AND ADDITION ADDITION AND ADDITION ADDITION AND ADDITION AND ADDITION AND ADDITION AND ADDITION AND ADDITION ADDIT



این سید دست را دوست بردی و این و دست روز این این در بین میلار در در مواقع میلید در میرد در در میرد را با را ما این مواد میلید در این میلید در این این این این این این این این مواد در میلی مواد در میلید و ۲۵ میلید. مواد این م

## Composite video basics

#### BY MICHAEL ROBIN

n 1941, after many experiments with television, the Federal Communications Commission approved the NTSC standard. This was a revolutionary approach to television. It offered a high resolution of 525 interlaced scanning lines, negative video modulation with a 4.2MHz full

upper sideband and a vestigial lower sideband, and FM sound — all transmitted in a 6MHzwide channel. It also specified a VHF transmission channel allocation in preparation for the expected rapid development of television. By 1948, the VHF channel allocation had undergone several changes, including the disappearance of channel 1 and the introduction of UHF channels 14 to 89.

In 1950, following several years of experimenting with color television, the FCC approved a CBS-proposed sequential R G B c

CBS-proposed sequential R,G,B color television system. This system used a

rotating R,G,B segmented color wheel concept, which was incompatible with the NTSC all-electronic black-and-white standard.

The compatibility constraints are:

• *Monochrome compatibility:* A monochrome receiver must reproduce the brightness content of a color

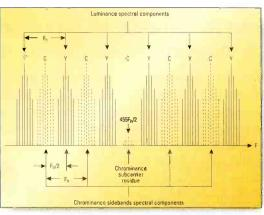


Figure 1. Details of NTSC FDM spectrum around the chrominance subcarrier

signal correctly in black and white, with no visible interference from the



color information.

• *Reverse compatibility:* A color television receiver must reproduce a monochrome signal correctly, with no spurious color components.

• Scanning compatibility: The scanning system used for color transmissions must be identical to the one

> used by the existing monochrome service.


• *Transmission channel compatibility:* The color system must fit into the existing monochrome television channel and use the same spacing between the vision and sound carriers.

### NTSC composite video concept

Following several years of experimenting with NTSC monochrome-compatible color television concepts, the FCC approved in 1953 the current ana-

log color television standard. The NTSC system is based on the concept of composite video. Composite video describes a signal in which luminance, chrominance and synchronization information are multiplexed in the frequency, time and amplitude domain for single-wire distribution. The contemporary characteristics are defined in the SMPTE 170M standard.

• The luminance information: Monochrome compatibility requires the generation and transmission of a full bandwidth (4.2MHz) luminance electrical signal ( $E'_{\gamma}$ ) representing the brightness component of the image. This signal is obtained by a linear combination of three electrical signals ( $E'_{C}$ ,  $E'_{B}$  and  $E'_{R}$ ) representing the three primary colors green, blue and red. The prime sign indicates that the respective signal is gamma corrected. The luminance signal is



• True shared storage: Simultaneous access to all content by all users

- · Ultra-fast Gigabit Ethernet IP connectivity: High-speed access for media and asset management
- · Integrated shared-content editing: Ingest, edit, to air-with no content transfers
- . Total integration: Support for all the software you count on most
- Extreme extensibility: Additional storage and channels in low-cost increments

Just add ICE.

Turbo-charge your Integrated Content Environment: www.leitch.com/nexio

Canada +1 (800) 387 0233 USA East +1 (800) 231 9673 USA West +1 (888) 843 7004 Latin America +1 (305) 512 0045





**NEXIO:** The new server platform for your Integrated Content Environment (ICE)

### **Transition to Digital**

### www.broadcastengineering.com

represented by the mathematical expression:

 $E'_{Y} = 0.587 E'_{G} + 0.114 E'_{B} + 0.299 E'_{R}$ 

• The chrominance information: The chrominance information is transmitted by two of the primary colors (blue and red), less the brightness component, and are known as the color-difference signals. These signals have a reduced bandwidth, of the

order of 500kHz, reflecting the reduced eye resolution. The mathematical expressions for these signals are:

 $E'_{B} - E'_{Y} = -0.587 E'_{G} + 0.886 E'_{B} - 0.299 E'_{R}$ 

and

 $E'_{R} - E'_{Y} = -0.587 E'_{G} - 0.114 E'_{B} + 0.701 E'_{P}$ 

The  $E'_{G} - E'_{\gamma}$  signal can be recreated in the receiver by a suitable combination of the three signals.

The color-difference is scaled in amplitude by suitable multiplication factors to avoid transmitter overmodulation. The scaled color-difference signals are:

 $E^{'}_{B-Y}$  = 0.493 ( $E^{'}_{B}$  -  $E^{'}_{Y}$ ) and  $E^{'}_{R-Y}$  = 0.877 ( $E^{'}_{R}$  -  $E^{'}_{Y}$ )

Each color-difference signal modulates an assigned subcarrier. The two subcarriers are of identical frequency (about 3.58MHz) but of different phase. The phase difference between the two subcarriers is 90 degrees, so the original signals modulating the two subcarriers can be demodulated without crosstalk. The two subcarriers are obtained from a common crystalcontrolled oscillator. The type of modulation used is suppressed-carrier amplitude modulation. Because the subcarrier is suppressed, only the sidebands are obtained at the output of the modulators. This results in complete cancellation of the chrominance signal when no colors are present.

The system takes into consideration the fact that in an analog video signal's spectrum is not continuous but features clusters of spectral components at the horizontal scanning frequency

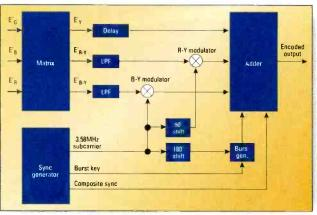


Figure 2. Simplified block diagram of an NTSC B-Y/R-Y encoder

 $F_h$  and its multiples. So the subcarrier frequency ( $F_{sc}$ ) is chosen to be an odd multiple of half of  $F_h$ , resulting in an interleaved chrominance/luminance spectrum known as half-line offset.

Figure 1 on page 20 shows the simplified representation of the NTSC interleaved spectrum around the chrominance subcarrier. It is to be noted that the original monochrome scanning frequencies of 30Hz and 15,750Hz have been altered to, respectively, 29.97Hz and 15,734.25Hz. This was aimed at reducing the visibility of the potential 920kHz beat between the color subcarrier and the audio subcarrier (4.5MHz). Therefore, the subcarrier frequency is:

 $F_{sc} = 455F_h/2 = 3,579,545 \pm 10Hz$ • *The chrominance synchronization:* A burst of nine cycles subcarrier is transmitted during the backporch horizontal blanking interval to synchronize the receiver's local crystal oscillator.

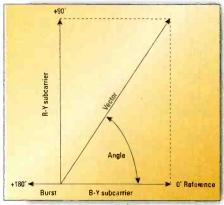


Figure 3. The instantaneous amplitudes of the subcarrier result in a vector whose amplitude represents saturation and phase represents hue.

Figure 2 shows a conceptual block diagram of an NTSC encoder using B-Y/ R-Y color-difference signals. Green, blue and red signals are fed to a resistive matrix that algebraically combines percentages of the three primary color signals to form the luminance and the two color-difference signals. Each color-difference signal is band-limited before being fed to the

respective balanced modulator.

A 3.58MHz subcarrier feeds the B-Y balanced and, through a 90-degree phase-shift network, the R-Y modulator. The adder combines the luminance, chrominance sidebands, composite (vertical and horizontal) sync, and a 180-degree phase-shifted gated subcarrier burst into a composite color signal.

Figure 3 shows a vector representation of the chrominance subcarrier modulation process. A given color, described by a given set of  $E'_{B-Y}$  and  $E'_{R-Y}$ signal values, is represented by two amplitude-modulated subcarriers in phase quadrature. The instantaneous values of the two modulated subcarriers result in a vector described by its amplitude and phase angle with respect to the B-Y subcarrier reference phase. The vector amplitude represents the color saturation, and its phase angle represents the hue.

#### **Problems with NTSC**

NTSC was a compromise aimed at squeezing color information into a 6MHz monochrome television channel. The solution was brilliant, but the electronic tube technologies of the time were at best inadequate and at worst unacceptable. Solid-state technologies have removed many of the early problems. Here are a few of the problems: •*Transmitter overmodulation:* The color-difference signals are scaled to avoid transmitter overmodulation. The video transmitter is modulated in amplitude and uses negative

### SONY



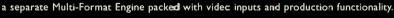
# LCD TURNS PRO

As a studio professional, you know Sony monitors. Evaluation monitors, presentation monitors, confidence monitors – the most extensive, high-performance line of CRT monitors in the industry. Now, Sony brings the same studio-quality professionalism to LCD monitors.

Sony Luma<sup>®</sup> LCD Monitors offer cost-effective, space-saving design. Less power consumption with less weight. Future-proof multi-format capability. And uncompromising, mission-critical performance that meets your demands and exceeds your expectations.

There's a full line of Luma monitors to suit any working environment. Including 23" and 17" models with an innovative two-piece

design: a light, thin, high-resolution LCD panel for zlean, simple installation...driven by





It took Sony to make LCD turn pro. Naturally, Sony Luma is the LCD Monitor series that pros will turn to. Work Smart. Work Sony.





LUMA Sony Professional LCD Monitor ©2003 Sony Electronics for. Reproduction in whole or lin part without written perflission is prohibited. All rights reserved. Sony and Luma are trademarks officing. Simulated pictures on wontors. Features and appendications are subject to change written restrict diagonally. FOR MORE INFORMATION ON LUMA LCD MONITORS VISIT WWW.SONY.COM/LUMA

### **Transition to Digital**

modulation. In a negative modulation system, increasing the brightness of the transmitted picture produces a decrease of the modulation envelope amplitude.

The picture modulation envelope has four reference levels: peak white level, black level, blanking level and sync level. Figure 4 shows the NTSC reference levels as used in North America. White level (100 IRE) reduces the carrier to 12.5 percent. The carrier cancels at 120 IRE. Saturated yellow and cyan colors can produce video signal levels of

130.8 IRE, resulting in carrier cancellation and inter-carrier "buzz." Because saturated yellow and cyan colors do not normally exist in nature, camera-generated video signals would not create problems. However,

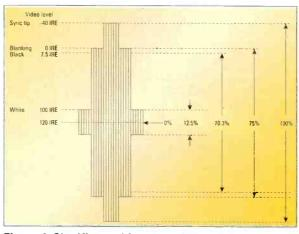


Figure 4. Significant video signal levels shown as a percentage of carrier amplitude in negative amplitude modulated systems

synthetically generated signals (100 percent color bars or character generators) could create problems.

• Video signal distortions: Analog composite video signals are subjected to various types of cumulative distortions and noise. Separate distortions of the luminance and the chrominance components as well as inter-modulation between them are likely to occur. PAL is more tolerant of luminance/ chrominance inter-modulation. Such distortions can be reduced by performing all, or at least a major part of, production operations using component video signals.


Michael Robin, a fellow of the SMPTE and former engineer with the Canadian Broadcasting

Corp.'s engineering headquarters, is an independent broadcast consultant located in Montreal, Canada. He is co-author of Digital Television Fundamentals, published by McGraw-Hill, and recently translated into Chinese and Japanese.



Send questions and comments to: michael\_robin@primediabusiness.com

### The Broadcast Quality Server With a Price that Makes Sense.



Up to now, it's been tough explaining how buying more video servers would fatten up your bottom line.

Which is exactly why 360 Systems has introduced the Image Server 2000<sup>™</sup>. It delivers three independent video streams, and all the features of the high-cost competition, for just \$10,000. Complete. Image Server 2000 is the perfect replacement for tape machines – use it for satellite ingest, program delay, slowmotion, commercial insertion, or full time play-to-air.

Its advanced design provides composite and SDI video, 12 AES channels, balanced analog audio, up to 128 hours of internal RAID-5 protected storage, impeccable images, great specs – and zero maintenance. And at \$3,333 per channel, the Image Server 2000 also makes good business sense. Isn't it time to rethink what you're paying for video storage?

Check out the Image Server 2000 at www.360systems.com, or call for a demonstration at your place.

BROADCAST

Tel: (818) 991-0360\* E-mail: servers@360systems.com

©2003 by 360 Systems. Includes 48 hours of storage at 12 Mb for \$10.00

### ADDED mobility with the new

DRIVING THE FUTURE OF

CHEETAH

ON BOARD

PESA understands mobile video production. This is proven by our commitment to offer one of the most flexible routing switchers in the world. The Cheetah SD/HD multi-rate digital rout ng switcher is the perfect solution for mobile truck applications. When size matters, the Cheetah is your answer. When flexibility is a concern, the Cheetah flexes. Features include an opticnal 10-bit D to A output card capable of supporting legacy analog equipment and our new HD to SDI output conversion card providing the greatest cost and space-saving solution ever. When the road to success depends on the right equipment, Cheetah is your next right turn.

35 Pinelawn Road • Suite 99E • Melville, NY 11747 USA • Tel: +1 (631) 845-5020 • (800) 328-1008 • Fax: +1 (631) 845-5023



256×

128

For More Information On These and Other Products Visit WWW.PESA.COM

- ANALOG AND SD/HD DIGITAL VIDEO
- SIZES FROM 64x64 UP TO 512x512
- NEW ADVANCED 3500PRO CONTROL
- OPTIONAL 10-BIT D TO A OUTPUT CARD
- OPTIONAL HD TO SDI CÓNVERŜION OUTPUT CARD



an 1

## Networking fundamentals

#### BY BRAD GILMER

his month's article is written for people who are just getting to know computer networking, or for those who want to increase their knowledge of the basics.

Computer networks were invented to connect computers together to allow

them to share resources such as files and printers. Of course, networks have been around for quite some time. Early network implementations were proprietary (because there was noth-

ing else). The networking capability was written into the application (an accounting system for example), and the choice of network protocol (communications software) and hardware was hard-coded into the application package. But this created problems. If the user or manufacturer wanted to change any of the networking components, the core application had to be rewritten. When networking really took off, it seemed that there was a "protocol flavor-of-the-month." Things were changing so fast that it became impractical for application vendors to keep up. There had to be a better way.

In response to this problem, engineers developed the open systems interconnect (OSI) layer model for networking. This layered model allows the application (an accounting program, editing application, etc.) to reinterface called an application programming interface (API). Standardization of the API allowed manufacturers to substitute different technology at lower layers without having to overhaul their applications.

The layered model in Figure 1 illus-

Application	The application the user sees
Protocols	The software used for networking
Physical Hw	The hardware used for networking

#### Figure 1. Simplified layered model.

trates another fundamental concept in networking. Note that the protocols are a separate layer from the physical layer. This allows a given networking technology such as Ethernet to be implemented over different physical media. For example, users could implement Ethernet using unshielded twisted pair (UTP) or optical fiber. In fact, these different physical media types could be mixed within a network. The signals riding on these different media types are Ethernet. The layered approach to networking makes this possible.

It also is possible to select protocols independently from the physical hardware upon which these protocols are transported. For example, both Ethernet and Fibre Channel can be carried on fiber.

There are many variations of the OSI model. The most common has

### Computer networks were invented to connect computers together to allow them to share resources such as files and printers.

main separate from the layers below. This way, software protocols and hardware can be upgraded without having to rewrite the overarching applications. The application then interacts with the protocols through a software

seven layers: physical, data link, network, transport, session, presentation and application.

While it is not important to understand what all these layers do, you should know that there are fundamental differ-



ences in how network signals are moved, and that many of these differences center around whether switching decisions are made at Layer 2 or Layer 3. It is not always possible to make a clear distinction between the different layers. There are many excellent OSI model tutorials available on the Internet.

#### **Network protocols**

The two dominant networking technologies these days are Ethernet and Fibre Channel. Ethernet, a packetbased networking technology, has by far the largest technological deployment. Data from an application is sent to the protocol layers. In these layers, the data is chopped up into packets. Next, a destination address is put on the front of the packet, and the packet is sent to the physical layer for transportation on the network.

Figure 2 shows a simplified Ethernet packet. Thousands of these potential Ethernet packets are generated by a

#### Application Data

#### Figure 2. Simplified Ethernet packet.

computer each second and shipped across the network, each packet traveling independently. The address on the packet allows the network to route the packet to its destination. The protocol layer at the destination computer is responsible for reassembling the packets in the proper order and presenting the application with the original data.

Ethernet is used ubiquitously both for intranets (networks that are local to a given facility), and on the Internet. The Internet (capital "I") is comprised of a large number of networks and switching technology that allows computers to send data across the country or around the world. While the switching and scope of these networks is vastly

# A Story Only Breaks Once.



### 🌼 inca autocg





### Give it impact with compelling graphics.

Breaking the story? Difficult. Making it more powerful with dynamic graphics? Easier than you think.

Inscriber's Inca AutoCG is your solution for driving superior full screens, shoulder graphics, banners and more live-to-air. When integrated with your news service provider, Inca AutoCG will insert breaking news into pre-set templates and broadcast the content instantly and automatically.

Utilizing Inscriber's innovative new Inca platform, Inca AutoCG provides the latest in CG advancements, such as multi-layer graphics, clocks, logos, real-time clip-to-clip transitions and more on a single channel.

Use Inca AutoCG's unique Direct Control component to manage content from anywhere on your network. Direct Control's intuitive interface makes it easy for even inexperienced operators to drive content to air with maximum speed and flexibility.

From newsroom to control room, Inca AutoCG gives you the confidence and control to be the first to air with dynamic graphics. Every time.



### www.inscriber.com

North & South American Sales – 26 Peppler Street, Waterloo Ontailo Canada N2J 3C4 Toll free +1 8/0 363 3400 Tel ±1519 570,9111 Fac ±1 519 570 9140 European Sales – Zijdstraul 72 1431 EE Anlsmeer, The Netherlands Tel ±31 297 380930 Fax +11 297 380939 Asia-Pacific Sales \_ Level 9, AlG Building 1 1 3 Marunouchi, Chiyoda N2 100 0005, Lapat Tel ±13 1528 5237 Fac ±51 48 818 648 \* Pincither is a registered tademark and lica AutoCG is a tademark of His inter Technology Corporation Other product names mentioned may be registered tademarks of their respectively. Technology Corporation Other product names mentioned may be registered tademarks of their respectively.

### **Computers & Networks**




Figure 3. Hub-and-spoke Ethernet network.

different from that of an intranet, the basic Ethernet packet remains unchanged. In fact, usually the same Ethernet packet travels across a local intranet, through a gateway computer and on to the Internet.

There are many different Ethernet topologies. Topology refers to how computers in the network are connected together. The most common topology is called hub-and-spoke, in which each computer has a single, dedicated Ethernet connection to a central Ethernet switch. (See Figure 3.) If Computer A is transferring files to Computer B, it can do this at full speed while Computer C is transferring files to Computer D.

A star network is casy to build and troubleshoot, and it can provide high bandwidth to the desktop if it is designed properly. But there are caveats. To get the maximum bandwidth between devices connected to the network, the switch itself must have the capacity to operate at double the bandwidth of the individual connections to the computers. In our example, if this is a 100Mb/s network, the switch must have at least 200Mb/s of available bandwidth.

Fibre Channel is a computer network that is frequently confused with Ethernet. They are two separate, and incompatible technologies created to solve different problems. The confusion arises because they both can run on the same physical network. It looks as if you can just plug a Fibre Channel cable into an Ethernet fiber switch. But this will not work. The two networks use fundamentally different protocols or language to talk, and they come from different origins. Fibre Channel was created to connect computers to disk drives. In the early days of computing, there were strict limits on how far the disk drive could be physically located from the computer itself. Remember, CPUs sat in one box, and storage sat in another box. As computers got faster, they needed faster connections to the disk drives that served them. Parallel connections to drives became the norm. But this too reached a practical limit as the lengths of parallel cables started to give rise to termination problems, RF crosstalk, and poor frequency response. Computer designers needed a cable extender for disk drives that could be easily supported on existing

systems. At this time, the Small Computer System Interface, or SCSI, was being used for many high-performance drives. Network engineers went to work designing a computer network that could transport SCSI commands. They came up with Fibre Channel — a network that established virtual connections between devices, allowing the robust transmission of SCSI commands across virtually unlimited distances. Now, Fibre Channel is the predominant local network in use for the connection of high-speed peripherals to computers.

There are a number of other networking technologies in use today, including Firewire and wireless. These networks are usually variations on the theme of packet-based interconnections created to allow the transfer of data from one computer system to another. If you do not know where to start, you might consider enrolling in a basic networking course at a local community college. You might also consider purchasing a couple of inexpensive computers and a switch and see what you can do. There is nothing like hands-on experience.

Brad Gilmer is president of Gilmer & Associates, executive director of the AAF Association and executive director of the Video Services Forum.



Contact Network Electronics Phone: 800 420-5909 E-mail: ussales@network-electronics.com 11025 South State Street, Suite 27 Salt Lake City, Utah 84070

# 

#### LATEST TECHNOLOGY

It's a competitive world. You need the latest and the best technology to stay at the top of your game. Our MTBF numbers are industry leading and will give you peace of mind.

#### QUICKEST DELIVERY

No more waiting! Our huge inventory guarantees speedy deliveries. 50–100 small routers usually ship in 5 working days; 10 routers or less can ship the same day.

#### FASTEST SERVICE

Through our Advanced Replacement Policy you will receive a new unit BEFORE you send the old one back – no questions asked!

#### **HIGHEST INNOVATION**

Need space? Need flexibility? Need expandability? Our compact routers, signal processing products and optical modules address every format in the most configurations available today.

#### **3 YEAR WARRANTY**

Worry free! Stress free! Our extensive warranty gives you peace of mind for 3 years. And if you want even more ask about our NET-CARE system that extends your coverage to 5 years or longer.

#### TOTAL PICTURE

A full range of products to accommodate every need, every format, every budget. Our TSS (Technical System Sales) Group is ready to design your system to suit your requirements at prices you can afford.

ROUTERS • FIBER OPTIC TRANSPORT • SIGNAL PROCESSING www.network-electronics.com

# "WITH NO SECOND CHANCES CANON HD LENSES ARE FIRST."

Tom Campbell HD Cameraman, Former Force Recon Marine.



Tom Campbell doesn't mince words when he talks about having the right equipment for the job. As a former member of the U.S. Marine Corp's Elite Force Recon Unit, he understands first hand about the importance of getting it right the first time. That's why when he became an HD cameraman, he chose Canon HD lenses "the finest lenses available to guarantee perfection at getting the shot the first time." From the 11X wide-angle to our 40X with built-in image stabilization, Canon HDxs lenses have you covered.



"I use Canon lenses because whether I am shooting tiny macro creatures smaller then your little ingernail or 15 foot great white sharks in Africa, I get reliability while producing absolutely tack sharp images." ©Tom Campbell, -op, above left © Jus-in Bergeron, above right.



For more info: Call 1-800-321-HDTV (In Canada: 905-795-2012, http://www.canonbroadcast.com

#### Maximize Your Camera's Performance.

Canon and Canon Know How are registered trademarks of Canon Inc. @2003 Canon JSA, Inc.

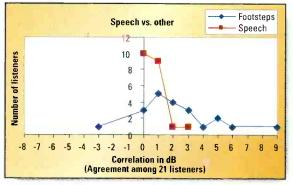
KNOW HOW®

# **Production Clips**

### **Program loudness** What satisfies listeners?

#### BY JEFF RIEDMILLER

oday, many television viewers experience audio level discrepancies in programming that far exceed what most would consider acceptable. Presumably there is some loudness range, or comfort zone, within which a typical listener will accept loudness changes within teners agreed with each other to within 1dB when evaluating speech. However, when the listeners evaluated the footsteps item they disagreed with each other by up to 12dB! One listener indicated that the footsteps item was 3dB too quiet, while another indicated that it was 9dB too loud. From this,



#### Figure 1. Agreement among listeners when evaluating speech items vs. other signal types, such as music or effects

and between programs. Assuming that the non-speech elements of programs are appropriately "balanced" around speech, listeners will not be annoyed if the speech elements fall within their individual comfort zone. To the best of our knowledge, the magnitude of this comfort zone has never been determined. So we undertook a series of subjective experiments to define it.

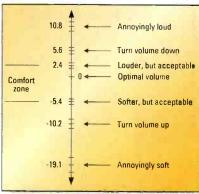
#### The importance of speech

During our research, it became apparent that listeners agree with each other more consistently when evaluating content that primarily contains speech. When listeners evaluated other types of program content, such as music and/or sound effects, they sometimes disagreed widely. Figure 1 compares the results of 21 listeners evaluating the level of an audio program containing speech and one containing only the sound of footsteps compared to a reference. Nineteen out of 21 lisb too loud. From this, we concluded that adjusting the speech portions of programs to a consistent loudness will lead to greater listener satisfaction.

#### Defining the comfort zone

A second experiment placed listeners in a typical listening or viewing situation. The subjects were pre-

sented with several paired, monophonic reference and test program samples, reproduced by a single loudspeaker in front of them. They were instructed to adjust the master play-



#### Figure 2. Relative loudness (in dB) of the listening levels investigated, with 95 percent confidence intervals.

back level until the reference item (speech) was reproduced at what they considered a "comfortable volume." The experimenter then asked them to set the test volume control to one of the six points shown in Figure 2. The questions were asked in random order, and were also randomized between subjects.

From the results it's clear why television broadcasters have been plagued by complaints of "loud ads." An increase of only 2- to 3dB in subjective loudness is enough to move a program out of the typical listener's comfort zone. There is much more latitude on the softer side of the "optimal volume" point. The results of this experiment assisted us in developing the requirements for a useful loudness meter, as well as in offering guidance to broadcasters about what their listeners might find objectionable.

Broadcast and post-production personnel often overlook the importance of speech loudness while assessing program levels. And many of the traditional measurement methods and devices in use today do not specifically consider the dialogue portions of the signal. Yet the need for better loudness management in content creation and throughout the broadcast process is well recognized. And we believe that the best results can be achieved by measuring and normalizing content based on the level of speech, utilizing an objective loudness measure.

A more detailed explanation can be found in the AES paper "Intelligent Program Loudness Measurement and Control: What Satisfies Listeners?"

Jeff Riedmiller is broadcast product manager at Dolby Labs.



### **SE4000 MPEG-2 Contribution Encoder**

SE4000 TIERNAN

MPEG-2 ENCODER Configi Status Faults

NTSC AND PAL AND DVB AND SDI Video AND 4:2:2 AND 4:2:0 MPEG ENCODER AND Analog AND AES Digital Audio AND BISS AND PGCA Scrambling AND QPSK AND 8PSK AND 16QAM AND 70 Mhz AND 140 Mhz AND L-band.

The SE4000 car be purchased with the minimum features at a very low cost, and can be easily upgraded to the most feature-rich encoder available today. The encoder can have BISS, DVB-8PSK, IF and L-Band outputs, and composite video input signal conditioning.



LOWEST PRICE!

4

Phoenix: 602-437-9620 • San Diego: 858-458-1800 UK: 44-1420-540233 • Latin America: 858-458-1800 Singapore: 65-6225-4016 • Beijing: 86-10-65831975

(- (+) (-)

100

www.radn.com • NASDAQ: RADN

Gepco cables provided the foundation for the Georgia Dome's new equipment. The cabling had to be able to handle the analog, digital and HD formats used in the suite.

**H**()

**By Beverly Wilson** 

he Georgia Dome was built in 1992 as a multipurpose stadium and home to the NFL's Atlanta Falcons.When the state-owned facility opened, Georgia Dome Productions was created for all in-house broadcast needs.


Any facility associated with the NFL must have broadcasting capat-ilities that comply with the league's rigorous standards. This meant that the antiquated analog systems in the stadium's control suite had to be upgraded to SD<sup>-</sup>, and its broadcast infrastructure prepared for an upgrade to high-definition in the future.

The suite, operated by Georgia Dome Productions, produces its own in-house show on game day. While it is relied upon heavily for productions, the Georgia Dome has two LED video boards and over 500 monitors, it also receives a broadcast feed from VyVX for league highlights shown on the same monitors. Another aspect of the Georgia Dome that separates it from many other NFL stadiums is its ability to broadcast outside of the facility. The control suite, which can handle uplinks as well as downlinks, has a fiber line that runs directly out of the room to parent company Crawford Communications' satellite teleport.

Most control rooms throughout the NFL are only used from August to January and then are stored away until the next season, but the Georgia Dome is used yearround. It hosts events such as Supercross, NCAA SEC championship football and basketball, NCAA men's and women's basketball, professional bull riding, concerts, and conventions. The facility's full-time use stressed the need for an upgrade to a higher-quality system.

The control room, originally had linear editing equipment supplied by Crawford Communications, including a Grass Valley routing switcher; an 230 Ampex video switcher, an ACE editor and ADO-1000 digital effects from Ampex; an Abekus A42 still store; and BVW75 and BVW65 Beta decks and a <sup>3</sup>/<sub>4</sub>-inch VTR from Sony. Since some of the gear was more than 20 years old, it was time to bring the suite up-to-date.

Comprehensive Technical Group (CTG) was contracted by Georgia Dome Productions to perform the installation and system integration. CTG was hired on June 6, 2003 and had to have the room up and running by the Falcons' first preseason game on Aug.



9, 2003. However, the actual installation had to be finished closer to Aug. 1, 2003, to allow the stadium crew a week to become accustomed to the new setup.

CTG began with a two-stage design process and turned to an assortment of Thomson Grass Valley products. A Zodiak 64-input production switcher was one of the main units in the installation. Other Thomson Grass Valley units included a Concerto routing switcher, framed at 128x128, but populated at 64x64, and a GVEous DVE.

The upgrade also allowed the suite to get away from the traditional monitor wall found in most control rooms and move to an Evertz multiview processor, which is displayed on three Mitsubishi LCD monitors. There are still some standard monitors in the suite for program previews and tests, but the majority of monitoring is handled by the 40-inch LCDs. The Evertz multiview processor is easily reconfigured for the facility's events.

One of the constants when performing the various aspects of the overhaul was the use of Gepco audio total of 40,000 feet of Gepco's VPM2000 and VSD2001 cables were used in the upgrade.

CTG supplied the suite with four Leitch DPS-575 frame synchronizers in order to integrate feeds into the inhouse production. The room also receives feeds from several cameras throughout the stadium, providing the crowd with the same views and angles that the referee has for instantreplay challenges during the game.

With the suite located on the press box level of the stadium, space was at an expensive premium and was a major factor in the room's design. The tight parameters of the room are analogous to what one would find in a large broadcast truck, so it was decided to keep the design and equipment consistent with a standard remote truck. Therefore, this design also provided a familiar layout for the freelancers who are often hired.

In addition to upgrading the production equipment, Georgia Dome Productions also wanted to update the editing equipment. Previously the facility was using an Ampex ACE editor

### With the suite located on the press box level of the stadium, space was at an expensive premium.

and video cables. It's one thing to upgrade to high-tech A/V equipment, but if the material that connects it all is faulty, then the new gear becomes irrelevant. The cabling had to be able to handle the analog, digital and HD formats used in the suite. A combined that was physically located in the production control room. An Avid Media Composer was added, and it allows individuals to operate separately from the control room.

To handle the new digital formats, as well as the remaining analog units,



The Georgia Dome chose the Evertz MVP multivideo processor, with three Mitsubishi LCD monitors for display instead of a traditional monitor wall found in most control rooms.

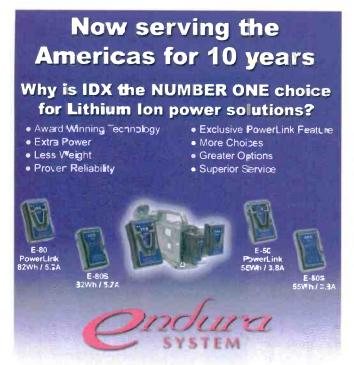
the production suite was equipped with a Sony IMX deck, which allows the playback of legacy tape formats such as Beta, Beta SP and DigiBeta. The Sony IMX further increased the facility's versatility and ability to manage multiple formats with ease.

The installer could have brought in enough equipment either to bring the entire control room suite up to date, or to change everything over to HD. Considering the numerous clients that the Georgia Dome services aside from NFL football, CTG opted to upgrade the room, while taking the first step in HD preparation. When the time comes for a complete upgrade to HD, the suite will only need



**JANUARY 2004** 

broadcastengineering.com 33



ENDURA System batteries are complemented with four charger options and the widest selection of accessories to meet your most demanding applications

Main Office:

1602 Lockness Place, Torrance, CA 90501 Phone: (310) 891-2800 Fax: (310) 891-3600 Eastern Region Sales: Phone: (201) 236-2103 Fax: (201) 236-2131 Email: idx.usa@idx.tv

Website: www.idx.tv



ling the World



### THE NLE BUYERS GUIDE THE PRO CAMERA GUIDE THE DAW BUYERS GUIDE

Free online guides to video editing systems, pro cameras and camcorders and audio workstations.

### http://SYPHAonline.com

few extra matrixes for the routing switcher. As the season closes for the Atlanta Falcons, the upgrade has been a success. The new equipment has been easier to use and created a more reliable production and editing environment. In 2004, the Georgia Dome will play host to the Chick-Fil-A Peach Bowl, Mon-



ADC video patch panels were chosen for the job since they are rated for HD signals.

ster Jam and Honda's "Battle of the Bands" 2004 invitational showcase.

Beverly Wilson is operations manager for the Georgia Dome.

### **Design team**

#### CTG:

Jim Wile, owner, project engineer Steve McCormick, owner, sr. engineer Jonathan Miller, lead installer Ry Alford, sales, project manager Georgia Dome Productions: Beverly Wilson, operations manager Crawford Communications: John Bradford, chief engineer, post production

### **Technology at work**

Thomson Grass Valley Zodiak production switcher Concerto router **GVEous DVE** Mitsubishi LCD monitor ADC patch panels Ensemble Designs SDI-to-NTSC converter transcoder A/D converter Leitch DA and DPS-575 frame sync Marco production and CC custom camera consoles Evertz SDI optical converter and MVP monitor wall processor Ikegami color and B&W monitors Tektronix portable waveform monitor SDI waveform monitor and sync generator Ross GVG 110 digital upgrade kit Fast Forward Video DDR Sony IMX VTR **DNF Controls VTR controller** 

**Transmission & Distribution** 





BY DON MARKLEY

t is common knowledge that many stations have delayed broadcasting at full authorized power and are operating under an STA at much lower power levels. The FCC's only requirement is that they provide a city-grade signal level over the city of license. These little stations are doing a pretty good job, and the service is much better than many expected. The required signal levels for low-power operation are 35dBu for low-band VHF, 43dBu for high-band VHF and 48dBu for UHF, all based on FCC F(50,90) values.

By the way, "peanut whistle" is a derogative term that used to be applied to any ham station operating with low power, primarily those hams that felt they needed a kilowatt to communicate across town.

Since the commission determined DTV standards, naysayers have predicted that the system wouldn't work and that the horizon was a definitive limit on any possible service. All had one belief in common ---- that DTV was going to be a terrible disappointment and wouldn't work in any acceptable manner. Basically, they were wrong.

Many stations are finding that they

#### FRAME GRAB

are covering their cities of license better than they ever anticipated, operating at low power levels. DTV is turning out to work, and work well.

Back to low-power operation — one needs to realize that it isn't necesary to have an antenna weighing tons to have good electrical performance.

We seem to forget that the reason for having big, massive antennas is because of their mechanical strength, not necessarily their electrical performance. If with 7/8- or 1-5/8-inch lines will handle input powers in the 5kW neighborhood. This can easily result in ERP values of 100kW or so, which will serve a good-sized area when coupled with reasonable height.

On the negative side, effective radiated power values of 1MW are not going to be possible. While the suits may not be interested in that level of power now, they might be once NTSC goes away and they realize that some

### DTV is turning out to be robust, with service that works and works well.

we desire a high-power nondirectional top-mounted antenna, we need a physical structure that will survive a hostile environment while maintaining its electrical characteristics. You can't do that cheaply. However, you can sidemount a lightweight antenna, feed it with flexible cables and still get excellent performance at limited power.

With panel and other flex-line antenna types, the power divider sets the initial power limit. Remember, the goals here are performance and low cost. A small power divider coupled

A look at the consumer side of DTV Watch out for snoops Neighbors might peek at unprotected Wi-Fi networks Yes Maybe 21% 23% No 56% SOURCE: 2Wire www.2Wire.com

stations in their market have more power than they do.

Also on the negative side, more maintenance will be required on these antennas. The flex lines are more susceptible to lightning damage than larger rigid lines. They also need to be inspected periodically to ensure that they are being properly supported to avoid damage from rubbing on tower members. This isn't a big deal -batwing antennas and panels have been in use for years, with lines running all over the place. It's just that they must be maintained, even in an era when management seems to think one technician is enough to handle five or six transmitting plants.

As to coverage, the FCC describes a manner of using F(50,50) curves to generate F(50,90) curves. The problem with this analysis is that it is based on the average terrain between two and 10 miles from the site, along however many radials are to be studied. The commission says to use 36 radials to determine city service. However, any interference calculations still must be based on the Technote 101 method,

# Transmission & Distribution www.broadcastengineering.com

commonly known as the Longley-Rice propagation model. Longley-Rice uses the actual terrain elevation along each radial all the way from the transmitter to the point where one wants to determine the field strength. This method is much more accurate in determining actual service than the older FCC curves. Unfortunately, it isn't a method

that easily can be done with just the curves and a map. It requires massive number crunching.

To accurately determine signal strength using this method, you will need a reasonably fast computer, one of the many programs commercially available to run the study, and a database containing terrain elevations for

# How smart can you get?

All the interface you expect, plus innovative products you won't find anywhere else. Here are just three.

#### TANDEM

Do anything with analog or digital embedded audio with one of the world's most popular and flexible products.

Flexible? Configure it as a single embedder or de-embedder, a dual embedder or de-embedder or a mixed embedder/ de-embedder. Make use of the huge range of features - shuffle, replace, delay, bridge, process and monitor your audio - or just embed or de-embed

#### **COCO**

Comprehensive color correction for broadcast television with an easy-to-use control panel.



Adjustment of overall gain and black, as well as RGB gain, hue, gamma and much more - all on a 4 x 10.5 inches board



SAFIRE The only interface system to include



keying for virtual studios and sports programming across the world, Safire can be combined with any interface module, including video delay. scan reverser or 8 x 8 router.



Add to this another 50 modules along with overall PC control, and you've got a worldclass interface system. The equipment will look great in your MCR, too, with a range of frame sizes to suit all applications. Come along and see us at NAB2004 or contact us now to try something different.

Crystal Vision

Converting you the smart way! 1000 West McNab Road, Pompano Beach FL 33069.

Tel: (954) 788-3334 Fax: (954) 943-2035 E-mail: sales@crystalvision.tv www.crystalvision.tv





Broadcasters should remember that lightweight, low-power antennas require more maintenance. Photo courtesy Dielectric.

the area of concern. The least expensive programs are identified as 30-second files, which contain the elevation of the area or the whole country for every 30 seconds of latitude and longitude. The next move up is to a threesecond database, which contains the elevations of the logical points.

Perhaps the simplest way to handle this is to go to either the station's consulting engineer or to one of the many services that will perform that calculation for you. If all that is required is a simple coverage map or study, the price should be a small fraction of the cost of acquiring the software and databases.

Most engineers will get their biggest surprise when they compare the service area and population covered between operation with 100kW ERP and 1000kW ERP. For something really eye-opening, calculate the cost per person that is added to the service area by that power increase. It will give you a whole new respect for peanut whistles. RF


Don Markley is president of D.L. Markley and Associates, Peoria, IL.



Send questions and comments to: don\_markley@primediabusiness.com

**JANUARY 2004** 

## Turn Up the Experience with Dolby Pro Logic II



DP563 Dolby Surround and Pro Logic II Encoder

Audiences love Dolby® Digital 5.1 discrete surround in digital entertainment such as DTV, DVDs, and video games. But what about surround sound for two-channel audio delivery?

Dolby Pro Logic<sup>®</sup> II offers the best matrix-surround experience for stereo-only television services, top-selling video games, or VHS tapes. With five full-range channels, improved steering logic for greater channel separation, and an exceptionally stable sound field, Dolby Pro Logic II remains compatible with consumer decoders with Dolby Pro Logic, stereo, or mono outputs.

Encode your analog or digital twochannel productions in engrossing Dolby Pro Logic II matrix-surround, now available with the DP563 Dolby Surround and Pro Logic II Encoder.

www.dolby.com/pro





**Barry Bennett** 

his article attempts to outline some of the choices involved in building a truck today, both from a technical and a production perspective. The designer must consider all of the various methods of production and their implementation.

Each topic below could easily be the subject of its own magazine article. This limitation notwithstanding, the article attempts to point out, in general terms, the major items that must be evaluated before starting on a vehicle design.

#### The quandary

Building a remote broadcast truck today is an enormously challenging task. Recent advances in equipment design have made the actual system engineering more straightforward in some ways. But the question of just exactly what to build has become increasingly difficult. The choices and realities of format and aspect ratio, and today's economic considerations, have added several layers of complexity to the decision-making process.

It was not long ago that the main considerations in putting together a

large-scale television truck were more or less limited to relatively simple decisions regarding specific equipment manufacturers. One simply needed to decide this camera vs. that camera, what brand switcher to use, what audio console, etc. Ok, maybe it wasn't so simple. It was, however, a lot more simple than the multitude of choices facing the truck builder today.

In the past, broadcasters could be fairly secure in assuming that their multimillion-dollar investment would enjoy a lifespan that would have a chance of retiring their investment The choice between analog and digital monitors is based mainly on cost and/or engineering factors. Different options must be weighed within the scope of the project – there is no one set solution. For instance, this monitor wall uses analog for the small monitors and digital for the large displays.



debt. Now, not only is there extreme economic pressure, but technology that once would have remained viable for five years or seven years, or even longer, is no longer secure from rapid obsolescence.

Adding to the confusion are the aforementioned issues of format and aspect ratio, which include HD and

and perhaps side issues such as surround sound and fader automation. The question of digital audio — where and how much to use it — is bound to arise. Even so, it is straightforward and relatively easy to answer.

There are other decisions that must be made during the initial design phase, including type of monitoring,

#### The question of just exactly what to build has become increasingly difficult.

SDI digital with all their various flavors, and analog NTSC for the immediate future and possibly even longer. New trucks must be multi-standard vehicles, requiring additional equipment to allow either simultaneous production in multiple formats, or the ability to switch between formats as clients' needs change.

Audio, while equally important as video to the production, at least presents fewer core technical choices at the moment. The main audio decisions will probably focus on analog vs. digital (in the remote truck world), tally display and intercom, as well as the physical details of layout, HVAC, and power and weight distribution.

Perhaps the first, and arguably the most complex, step truck builders must take is to decide what video formats the truck must produce, and how to monitor them.

#### **Truck** eyes

Let's begin with the cameras, the "eyes" of the truck. Camera manufacturers have done an incredible job of creating cameras that can be easily switched among various formats and

The actual system engineering for a remote truck might be easier — thanks to advances in equipment design – but the complexity of format and aspect ratio makes deciding what to build in the first place a tougher question than ever. aspect ratios. Some of them can even output multiple formats simultaneously. Keep in mind what the truck needs to produce. Is the end product to be NTSC analog, SDI digital or HD? Most likely, on any given day, it could be any of these.

An equally important issue is the type of camera cable the truck will employ. Thankfully, today's choices formats simultaneously, the complexity can increase exponentially. One trend that may alleviate some of this complexity is that some end users may have started relaxing their requirements regarding output conversion. For example, it's theoretically possible to produce a show in HD/1080i or in HD/720p and convert the output to whatever the secondary standard may

# If the truck must produce multiple formats simultaneously, the complexity can increase exponentially.

are limited to just fiber and triax. Fiber, while providing some potential advantages, is a lot more expensive to maintain and much more fragile than triax. It also suffers from the expensive disadvantage of not being pre-cabled into the majority of stadiums around the country. But, over time, the majority of venues around the country will likely install permanent fiber, as they did with triax many years ago.

The cameras chosen will need to be able to go either way, or at least be convertible at minimal cost and difficulty. Different camera manufacturers accomplish this in different ways, so be sure that you and your consultant evaluate each one against the specific needs of the project. It is also likely that the camera manufacturers will implement multiple-cable design at an attractive cost point, which will allow either type of cable to be used with little or no camera conversion.

Another decision is whether to have the camera output multiple formats right out of the CCU, and if simultaneous multiple formats are needed at all. A variety of "in the CCU" output solutions offer a bewildering array of options. And, of course, external conversion is also an option. The truck may end up with a mix of both. This decision will depend largely on the type of monitoring being used (discussed separately below).

If the truck must produce multiple

be — either the alternate HD format, SDI or even NTSC. In the case of NTSC, there are additional considerations such as graphics insertion and aspect ratio, which may require a compromise in camera framing in the HD show. While these are certainly critical production decisions, their technical implementation can be even more critical and sometimes bewildering, as well as costly. Fortunately, some, if not all, multi-standard cameras offer various monitoring options at the camera viewfinder, allowing camera operators to see the framing for both 4:3 and 16:9 simultaneously in most cases.


#### **Operator eyes**

The production monitor wall is another excellent example of conflicting decisions facing a prospective truck owner today. Standard design would implement a tube-type monitor wall with 75 to 100 small black-and-white or color monitors and at least two 20-inch color monitors for program and preview. Today, there are additional choices and technical/production considerations that must be evaluated. Because this truck is, at some point in its life, going to be called upon to produce 16:9 shows, should the monitoring therefore be primarily 16:9? Should it be capable of 16:9 switching? If the truck owner is shooting a show in 16:9, and has clients that want a 4:3 show as well, a decision will need to be made as to the monitoring

format. Perhaps a mix will be required. A 16:9 image on a 9-inch monitor can appear rather small. Broadcasters may wish to implement multiple monitor sizes in the main display wall.

Another possibility would be implementing one of the various "virtual" monitor walls available today. A side issue to monitoring is tally display. On-screen tally is necessary with any of the virtual monitor wall concepts. Otherwise, yo u must choose between the built-in tally light on the monitors, or an under-monitor display (UMD) system. A virtual monitor wall may have the added feature of providing essentially any display right on the wall itself, including operator names, or audio and video level meters.


Yet another decision in video monitoring is analog or digital. For all intents and purposes, this is a cost/engineering decision, because the difference in the picture quality (as viewed in the production room on the smaller monitors) is not sufficient to sway the decision. It is possible that, in the virtual monitor wall scheme, digital may have significant engineering advantages. It is also possible that, if the rest of the truck is digital, the addition of analog monitoring could add a layer of



Depending on the formats the truck supports, truck owners may decide a mix of analog, digital and HD monitoring is required. The large plasma displays here were fed HD signals.

complexity and cost that could be offset by the use of digital monitoring. There is no one simple answer to this question. It must be evaluated within the entire design and production specification of the proposed vehicle.

## Managed monitoring for broadcast and distribution



- Efficient solution to display analog, digital & High Definition video, audio, alarms, network load and computer generated data.
- Autonomous or multi-screen display to monitor up to 60 windows simultaneously.
- Perfect control room design offering the best possible combination of display technology, hardware and software for 24/7 operation.

Barto Control Rooms Noordlaan 5, 68520 Kuurne - Belgium Phone: +32 56 36 82 11 • Fax: +32 56 36 82 48 email: sales.bcd@barco.com

Barco Projection Systems 3240 Town Point Drive, Kennesaw, Georgia 30144 - United States Phone: +1 770 2183200 • Fax: +1 770 2183250 email: bpsmarketing@barco.com



#### Tape vs. disk

The tape room is another area of the truck that requires special attention. Today's usage still demands some standard tape formats, such as digital and analog Beta, and various flavors of disk-based recording. Sports production requires, at the very least, an EVStype system, and sometimes more than one. This could be in addition to a Profile or other mass-storage device. The time is rapidly approaching when the entire "tape" room may migrate to a server-based system, regardless of the production format. This dictates that the core design of the truck be flexible enough to grow with the changing formats, or be upgradable with a minimum of fuss and expense. It is possible to implement a design that will allow for major future changes with a minimum of downtime and expense.

#### Nuts, bolts and wires

The actual physical construction of an HD/multiformat vehicle needs special attention also. The issues of production space, heat, overall weight, weight distribution, airflow and power are critical in a truck of this size and complexity.

Cabling in the high-data-rate world of high-definition video may need to be larger, and consequently heavier, than standard digital or analog cable. This larger cable takes up more space, and can lead to decreased airflow and potential heat problems if not implemented properly. The same holds true with digital audio cable — particularly if twisted pair is selected over coaxial. Careful system design specifications and integration practices can minimize the need for larger cable.

This can alleviate the inescapable airflow and weight issues, as smaller is better when installing wiring. Experienced systems integrators can put the correct cable where it is needed while minimizing the space it occupies. Overall weight must always be considered when engineering a large-scale truck. With proper engineering, up to 1000 pounds can be saved by careful cable selection alone. The cost of cable, and even system integration, diminishes rapidly when factored into the overall cost of the truck.

By selecting the proper system designer, you will enjoy savings in equipment (selecting the proper piece for the job) and gain long-term advantages such as simplifying daily operation, maintenance, and future changes and upgrades.

Generally speaking, digital production equipment may be expected to produce more heat, in roughly the same space, than the analog equivalent. So, airflow and overall cooling capacity, as well as AC power considerations, will need to be carefully designed and specified. Choosing a virtual monitor wall instead of a CRT monitor will further save weight, space and power.



Careful cable choice and neat installation can help alleviate airflow and weight issues in truck construction.

As a prospective truck owner today, you face a bewildering array of choices in production equipment. And you must make these choices before the first walls and wires are put into the CAD drawings. The issues are complex and interrelated as never before in our industry. But careful design specifications in the planning stages will lead to a truck that can handle the various formats necessary in production today, and well into the ever-changing future.


Barry Bennett is the owner of Bennett Systems, a firm providing systems consultation, engineering and integration.

"Omneon is the one server that fits our tight budget, meets all our requirements today and supports us as our needs change."

> Helge Blucher Vice President Detroit Public Television

With Omneon SPECTRUM™ media servers, Detroit Public TV implemented a solution that works across their entire operation, was configured precisely to their needs, and can expand in smart, manageable increments—all without replacing the original system and in many cases, without taking the system off-line.

To learn more about the unique advantages of an Omneon SPECTRUM media server system visit when compension



lt's not just what you serve.

#### It's who.



# Trusted.



#### When a world audience is watching a unique event, there's no chance for a 'take two'.

For almost 30 years, the world's largest broadcast organisations have trusted SSL conso es to cover events of this importance and scale.

SSL's latest digital broadcast console, the C100, is designed to comfortably meet the needs of surround production and interactive programming. Security and performance are built in, with a host of redundancy and fail-safe features such as Self-Healing DSP.

The C100's freelance-friendly control surface makes for a short learning curve, and the ability to scale consoles also helps to meet your budget.

The C100 is already the first choice for respected broadcasters worldwide, including: NBA-TV • The Golf Channel Disney Broadcasting • Danish Radio & TV • NHK • Seoul Broadcasting.

Find out how the C100 can help achieve your audio goals.

www.ssl-broadcast.com

#### Solid State Logic BROADCAST AUDIO TECHNOLOGY

Begbroke, Oxford OX5 TRU, England. Tel: +44 (0)1865 842300 Fax: +44 (0)1865 842118 Imail=sales@solid-state-logic.com Web: www.solid-state-logic.com

NEW YORK Tel: +1 (1)212 315 1111 LOS ANGELES Tel: +1 (1)323 463 4444 токуо Tel: +81 (0)3 5474 1144 PARIS Tel: --33 (0)1-3468-4666 MILAN Tel: +39 039 2328 094

# Multichannel broadcasting

#### **BY JIM BOSTON AND MARK BROWN**

ocal stations' migration from providers of a single NTSC over-theair service to that of multiple ATSC services is slowly gaining speed. To the broadcast community, this migration has moved beyond a mandate to a matter of downright survival. Most broadcasters, especially commercial broadcasters, began with the minimal required DTV services. By contrast, PBS stations have received additional funding to deploy leading-edge projects, and some have gone beyond the base FCC requirements and experimented with ATSC's potential — offering multiple services from the beginning. These stations understand the business potential additional services can offer. Conversely, commercial broadcasters, as a rule, have looked upon DTV as an added burden that brought much to the expenses column and thus simply subtracted from the bottom line.

However, commercial broadcasters are now starting to realize that in just a few more years, DTV and supporting services may be all that they have to offer. The time is approaching when broadcasters will have to start thinking about how to craft their DTV infrastructure in order to garner a return on their massive digital investment. The revenue pie continues to shrink, and the competition for eyeballs increases. Many are now realizing that there might be far fewer stations in 10 years than the nearly 1600 stations in the United States currently. Even in the large markets, general managers are wondering if more than three competing newscasts can remain viable. Local and national advertisers are finding new and creative ways of getting exposure via alternative program and cable operators. According to a recent study by Marian Azzaro, professor of marketing at Roosevelt University in Chicago, advertisers would need to buy 42 percent more commercial inventory on the three major networks than they did 10 years ago just to reach the same





size audience today. It's not just competition with cable programmers; other media, including the Internet and the video game industry, are also siphoning off viewers. In fact, the video gaming industry is a \$28 billion dollar force that now rakes in more revenue than all commercial television in this country.

#### **Revenue generation**

Within the last year, HD has emerged as one of television's potential "killer apps." A number of For some broadcasters, multichannel is the next step in their digital evolution. KCSM-DT in San Mateo, CA (bottom left), broadcasts one HD and two SD channels; KTXT-DT in Lubbock, TX (center), broadcasts four SD channels along with its HD channel; and KLVX-DT (top right) delivers a mix of one HD and three SD channels, along with 12 channels of instructional television services, to its Las Vegas, NV, viewers. Photos courtesy SignaSys.



elements have aligned to make this technology finally gel for content providers, distributors and consumers. On the content side, cameras were introduced that were native in both 720p and in 1080i. This allows remote trucks — programming and production vendors to the networks — to invest in HD equipment, as they no longer have to invest in two types of cameras or expensive conversion equipment to serve the separate ABC/ESPN/FOX and CBS/ NBC/PBS HD camps. Secondly, HD



equipment has dropped enough in price that there is a chance of making the investment pay off sooner, rather than later. On the distribution side, ABC, CBS and NBC are now offering all prime time programming in HD. In addition, ESPN is investing \$200 million in a large HD production facility in Bristol, CT, and has plans to produce 3700 hours of HD content annually starting in 2004.

Getting back to the option presented by multichannel, many of the major networks are considering or implementing plans to provide multiple program streams to the affiliates. Here again, PBS is leading the way — with PBS-HD, PBS-Kids and PBS-You.

#### Implementing multichannel

Many local broadcasters are waking up to the fact that the first station in a market to put up a local repurposed news wheel, or extended news coverage on a secondary channel, stands a much better chance of survival than the third or fourth to follow suit. The cost of adding multiple program services to a DTV transport stream is low compared to initial DTV start-up costs, typically 10 percent per additional channel. If a multichannel operation is implemented correctly, the recurring operational cost impact is also low — it typically requires the same level of human resources as a single-channel operation.

A benefit of multichannel operation is that it allows for cross-market penetration. If your newscast is to be cannibalized by someone, you might as well do it — thus conserving your views and advertising revenue.

Let's define the term "multicasting" as multichannel ATSC broadcasting that

#### The cost of adding multiple program services to a DTV transport stream is low compared to initial DTV start-up costs,

effectively and efficiently manages and integrates several services.

Figure 1 on page 58 illustrates an ATSC multichannel environment. There are a number of considerations involved in the deployment of a multichannel facility. Additional services do not necessarily require more staff, but often do require changes in operational duties. Therefore, workflow and other operational impacts will have to be considered. Changes to infrastructure also need

to be considered carefully — including the topology, redundancy, failover capabilities and fault isolation required to successfully apply the technology to meet your station's business goals.

An important aspect of multichannel operation is that the application processes in-

volved need to be more collaborative and cohesive. Automation, typically driven from traffic, now must control ATSC encoder/muxing elements to change their service profiles (i.e. en-

coder status and limits, bandwidth to service allocation, etc.). Multiple traffic logs and dynamic PSIP tables must also be kept in coordination so that programming reflects information contained in appropriate PSIP text tables. This coordination can become cumbersome with certain types of live programming, such as sporting events that don't run their scheduled length.

**QMC** · Scalable

Master Control

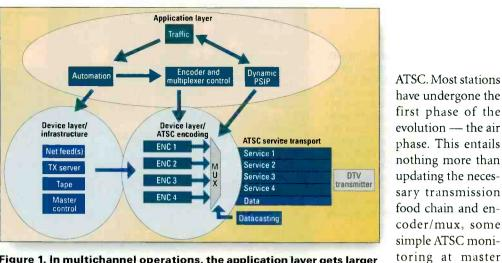


Figure 1. In multichannel operations, the application layer gets larger and more processes must collaborate to effectively manage the additional services.

#### Making the switch

As Figure 2 depicts, television stations commonly follow a three-phase migration path when converting from single-channel NTSC to full-service acquisition equipment to pass through their network's digital feed. Some large-market stations have also undergone the second phase — the plant phase. Here the migration to "digital" is extended

Air phase	Plant phase	Enhancement phase
Transmission	Enhanced traffic	Datacasting
Encoder/multiplexer Simple master control monitoring Acquisition	Multichannel automation Infrastructure - Multiformat routing - Central server - Conversion and distribution - Tape	Archive and asset management Production Additional channels
	Master control - Enhanced monitoring and control Facility enhancements	

Figure 2. Most stations have completed the air phase of the transition to DTV. Some larger stations have also completed the plant phase - converting the rest of their operations to digital.

through the rest of the plant's infrastructure, including extended switching and enhanced branding. The third phase — the enhancement phase — is the final leap into the full possibilities of ATSC. Here additional channels, along with HD production and datacasting, might be thrown into the mix,

control, and some

A number of new issues arise with the implementation of additional channels,

The most flexible, most scalable, Master Control system you can buy. 200 channels On-Air now in 20 countries.

1-60 Channels

- Up to 4 key levels
  - Internal signal protection
    - Dual-channel DVE
      - Built-in Logo Store

## HD Version Now Shipping!

Call for a demo now- 888.638.8745 www.quartzus.com sales@quartzus.com



including how to handle EAS and closed captioning (see Figure 3 for a typical multichannel conceptual). First, the FCC requires that all major ATSC program services carry required emergency alerts. So the infrastructure to insert the alert needs to be in place for each program, even if additional program streams are simply a "passthrough," or a series of clips from a server. Usually the same device that handles that chore also inserts logos and, potentially, enhanced branding. problem with most SD streams, because closed captioning information is still carried along in the vertical interval or ancillary data space. But there is no standard for doing the same thing in HD. Although there is a standard for embedding serial data into the ancillary data space of a SMPTE 292 stream (SMPTE 334), it is not closed captioning-specific, and not all encoders support extracting the data. Plus, the standards for baseband captioning are different: EIA-608 for SD (SMPTE-59)

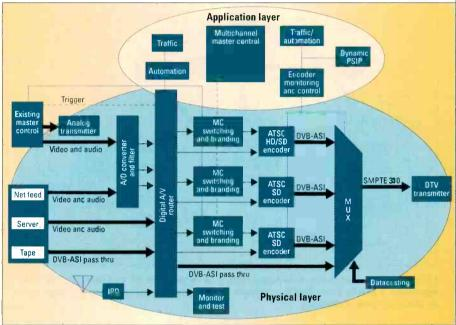


Figure 3. In this conceptual drawing of a multichannel operation, the left side of the physical layer shows legacy infrastructure, while the right side shows the ATSC food chain necessary to support multiple feeds. The dotted lines show interaction between master control and switching and branding, and routing functions.

Seldom do these additional channels have their own master control infrastructure. Some multichannel facilities drop only a single instance of a master control switcher into a specific program path that requires transitions more complex than a simple cut; otherwise a router crosspoint is used to select sources. Other approaches include integrating switching and possibly branding in each program path to embellish the content's look and feel.

Closed captioning is another implementation issue facing local multichannel providers. This is typically not a at 960 baud, and EIA-708 for HD at 9600 baud. There are devices that extract closed captioning from an SD signal and embed the resulting EIA-608 data into an EIA-708 data field, this is commonly done in new encoders. The resulting data can also be interfaced to the ATSC encoder.

Soon additional issues will face the broadcaster, including the Broadcast Flag, and audio metadata issues such as dial norm and Dynamic Range Control (DRC). Newly deployed multichannel systems should take these issues into consideration.



#### A PRIMEDIA Publication BroadcastEngineering www.broadcastengineering.com

Editorial Director: Brad Dick, bdick@primediabusiness.com International Editor. Jerry Walker, jwalker@primediabusiness.com Sr. Assoc. Editor: Dunald Keller, dkeller@primediabusiness.com Sr. Assoc. Editor: Susan Anderson, sanderson@primediabusiness.com Sr. Assoc. Editor: Laura (Collins) Dixon, Idixon@primediabusiness.com Asst. Editor: Haura (Collins) Dixon, Idixon@primediabusiness.com Sr. Asto Editor: Heidi Hueseman.phueseman@primediabusiness.com Sr. At Director: Michael J. Knust, mknus@primediabusiness.com Assoc. Att Director: Robin Morsbach, morsbach@primediabusiness.com Assoc. Att Director: Robin Morsbach, morsbach@primediabusiness.com Assoc. Att Director: Robin Morsbach, morsbach@primediabusiness.com

Antennas/Radiation – John H. Battison Digital Video – Michael Robin Transmission Facilities – Donald L. Markley Legal – Harry C. Martin New Technology – John Luff Industry Watcher – Paul McSoldrick New Media – Craig Birkmaier International Technology – Sypha

Sr. VP: Peter L. May, pmay@primediabusiness.com Group Publisher: Dennis Triola, dtriola@primediabusiness.com Marketing Dir:: Christina Heil, dheil@primediabusiness.com Sr. Ad Prod. Coord.: Sonja Shaffer, sshaffer@primediabusiness.com Classified Ad Coord.: Michelle Hooper, mhooper@primediabusiness.com Dir, Audience Marketing: BaharaKummer, Jukummer@primediabusiness.com Group Show Director/LDI: Sharon Morabito, smorabito@primediabusiness.com

#### **PRIMEDIA** Business Magazines & Media

COO: Jack Condon, jcondom@primediabusiness.com Executive Vice President: John French, jfrench@primediabusiness.com Corp. Comm/Mkg.: Karen Garrison, kgarrison@primediabusiness.com

Primedia Business to Business Group - 745 Fifth Ave., NY, NY 10151 Chief Executive Officer: Martin Maleska martin maleska@orimedia.com

#### Primedia Inc.

Chairman: Dean Nelson: dean.nelson@primedia.com President and CEO: Kelly Conlin, kelly.conlin@primedia.com Vice Chairman & General Coursel: Beverly Chell, beverly.chell@primedia.com

#### MEMBER ORGANIZATIONS





Society of Broadcast Engineersers
Member, American Business Media; Member, BPA International

BROADCAST ENGINEERING, ISSN 0007-1994, is published monthly (except semi-monthly in June and December) by PRIMEDIA Business Magazines & Media Inc, 9800 Metcaif Ave., Overland Park, KS 66212 (primediabusiness.com). Current and back issues and additional resources, including subscription request forms and an editorial calendar, are available on the World Wide Web at broadcastengineering.com.

SUBSCRIPTION RATES: Free and controlled circulation to qualified subscribers. Non-qualified persons may subscribe at the following rates: USA and Canada, 1 year, \$70.0.0, years, \$135.00, 3 years, \$200.00, Dutside USA and Canada, 1 year, \$85.00, 2 years, \$165.00, 3 years, \$24.00 surfacemail() year, 155.00, 2 years, \$295.00, 3 years, \$440.00 airmail delivery). For subscriber services or to order single copies, write to Bradrast Engineering, 2104 Harvell Circle, Bellevue, NE 8005 USA, call 866 505-7173(USA) or 402-505-7173(outside USA); or visit www.broadcastengineering.com.

ARCHIVES AND MICROFORM: This magazine is available for research and retrieval of selected archived articles from leading electronic databases and online searchservices, including factiva, LexisNexisandProquest. Formicroform availability, contact ProQuest at 800-521-0600 or 734-761-4700, or search the Serials in Microform listings at proquest.com.

REPRINTS: Contact Wright's Reprints to purchase quality custom reprints or e-prints of articles appearing in this publication at 877-652-5295 (281-419-5725 outside the U.S. and Canada). Instant reprints and permissions may be purchased directly from our Web site; look for the iCopyright tag appended to the end of each article.

PHOTOCOPIES: Authorization to photocopy articles for internal corporate, personal, orinstructional usernay be obtained from the Copyright Clearance Center (CCC) at 978-750-8400. Obtain further information at copyright.com.

PRIVACY POLICY: Your privacy is a priority to us. For a detailed policy statement about privacy and information dissemination practices related to Primedia Business. Magazines and Media products, please visit our Web site at www.primediabusiness.com.

CORPORATE OFFICE: Primedia Business Magazines & Media, 9800 Metcaif, Overland Park, Kansas 65212 • 913-341-1300 • primediabusiness.com Copyright 2004, PRIMEDIA Business Magazines & Media Inc. All rights reserved. Multichannel broadcasting presents a considerable change in master control operators' primary duties. A master control operator's job migrates from switching feeds to air to keeping a system on air. Under these new requirements, operators will primarily react to systemic faults, rather than actively switch between sources. They react to changes that have occurred in one program log that will need to a simple system concept, or even on a multi-image display wall. Because this approach uses Web-based technologies, remote personnel can also gain access and monitor system status. In addition, broadcasters are employing a slew of generic and more television-specific SNMP applications, long used by the telcos to spot problems across far-flung networks. SNMP applications allow for simple

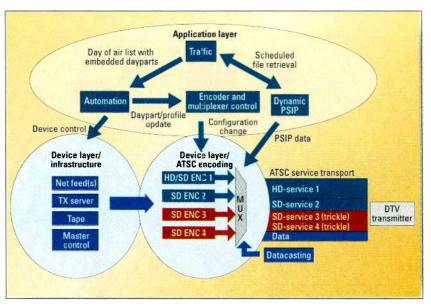


Figure 4. In multichannel broadcasting, a large part of the master control operator's job is reacting to system faults, and keeping program logs up-to-date across channels.

ripple across other logs. (See Figure 4.) Monitoring multiple programs' health can consume a fair amount of the operator's time.

In support of fault isolation, multiimage displays with integrated alarming and status elements will be needed to aid the operator in isolating subsystem faults and returning programming to air. In addition, more sophisticated methods of automatically trapping system faults are now available. These include integrated stream probes that monitor signal status and, as necessary, provide alarming information along the entire signal path via a visual display. These probes allow an operator to see streaming thumbnails of actual video and audio information, which can be displayed on an HTML Web page as checks such as for video continuity; active video presence; EDH errors; audio discrepancies, including volume, phase and balance; and metadata problems such as with closed captioning and PSIP.

In multichannel infrastructures, the human and software processes that comprise the application layer need to work much more collaboratively. This collaboration, rather than the signal flow, defines workflow in today's station. Implementing a workflow-based multichannel operation will enable broadcasters to benefit by delivering a broader range of services more effectively.

Jim Boston is senior director of technology, and Mark Brown is CTO, for SignaSys.

#### A new generation of intercoms that just made your life a whole lot easier!

Introducing the advanced digital matrix intercom that offers up to 208 communications ports in 6RU the highest port density of any existing system—PLUS intelligent linking; expandable system architecture; modular, configurable stations; and powerful, transparent interfacing.

> Clear-Com COMMUNICATION SYSTEMS

www.clearcom.com

## **Graphics and** effects technology

BY JOHN LUFF

igital video effects were first introduced to the broadcast marketplace in the early 1970s. The first commercial unit was the Vital Industries Squeezoom. It had up to four channels of video and could perform the type of scaling functions that we see on our computer screens every day. Squeezoom was the first digital videoeffects unit available. It was followed by the NEC Mark I and Mark II DVEs, which Thomson Grass Valley marketed with its line of production switchers. Joining these were Abekas, Ampex, Quantel, Sony and others, all of which built hardware-processing devices to produce digital effects.

#### **Processing progress**

At the same time, some companies were putting research efforts into generic image-processing engines. Abekas, Thomson Grass Valley and others pursued this market and eventually built digital video switchers that used image-effects processing. But the device everyone sought was a generalpurpose computing platform that could manipulate image data in real time. There were predictions that the days of the special-purpose box, i.e. video switchers and DVEs, were numbered, and that HP, SGI, Sun and others would own the broadcast space in a matter of years.

Until recently, general-purpose computers weren't powerful enough to make complex image transformations in real time. Even today, much of the complex processing is offloaded to processing engines tuned specifically for that purpose. We can expect that software will be able to run at sufficient speed to accomplish most, if not all, effects processing for standarddefinition pictures in the coming years. HDTV processing probably will lag some years behind, because the amount of data that must be processed to generate complex effects in HD is simply too large.

#### **Processing update**

The more we expect, the more we seem to drive the creative engineering community to develop more com-



#### **Live graphics**

Graphics, in many respects, are a different matter. Pre-canned graphics elements that appear to be created live can be played live in productions. Consider the head shots used in sports. They are obviously pre-produced, but their live insertion is a critical production element. These capabilities are well supported by special-

# The capabilities that were once the province of ADO and its successors have shown up inside production switchers.

plex and capable solutions. Computing platforms have taken the lead position for some applications, especially those where the work can be done offline outside of live production. In those instances, rendering time is not an issue, and pre- or post-production techniques are most appropriate.

#### Live mattes and DVEs

Sophisticated mattes and DVE moves must be created online for live sports and news, and for high-profile productions of major entertainment events (Emmys, Oscars, etc.). This requirement has grown in sophistication, and has encouraged the manufacturers of digital production switchers to include increasingly complex effects capability in tightly integrated, or internal, DVE channels. Pinnacle, Ross, Sony, Thomson Grass Valley and others all have built multiple-channel DVEs into current production switchers. Some have a limited range of capability. But, increasingly, the capabilities that were once the province of ADO and its successors have shown up inside production switchers. And there is every reason to expect this trend to continue.

purpose computing platforms, often with graphics engines under software I/O and user-interface control. Triggering them from production switchers is commonplace. For sports, it is common to have the official time and score delivered to the graphics engine in real time, allowing complex presentations to be made on-the-fly using templates created in advance.

For decades, this technique has been used for election-night graphics; now it has moved into the mainstream. Graphics-intensive computers have adapted quite well to these specialpurpose needs. An example is the use of "first and ten" graphics inserted live at sports venues. The computation is complex. Data from the camera(s) on pan, tilt and zoom is fed to a computer that calculates a 3-D representation in real time and provides key signals to either an internal or external keyer. These capabilities are closely related to virtual sets and are extensible to a wide range of future uses. RF

John Luff is senior vice president of business development for AZCAR.



Send questions and comments to: john\_luff@primediabusiness.com





#### A DIGITAL CONSOLE FOR LOCAL TV AND RADIO PRODUCTION

As a broadcaster you can't afford to compromise. With the Zeta 100, you don't have to. Based on Calrec's field-proven Alpha architecture, the Zeta 100 provides exactly the same broadcast-specific features as our larger Sigma and Alpha 100 consoles. Over 30 years of broadcast experience in a console designed for local TV and radio production. No compromise, no problem, just sound broadcast ense.

- Intuitive control surface designed for on-air operation
- Compact up to 48 faders/88 signal paths, configured as 32 stereo and 24 mono channels
- Hot swappable cards and panels throughout
- Interrogation facility on every buss
- 2 stereo / 5.1 Surround Main Outputs
- 8 stereo/mono audio sub-groups

■ 8 auxes, 16 Multitrack/IFB outputs

the charter and the contraction of the contraction

- Comprehensive Mix-minus/Direct
- Output per channel
- Powerful relay system
- Automatic redundancy on power supplies, DSP and control processors
- Power up and operation independent of the on-board PC
- Comprehensive buss structure.
   No restrictive buss allocations

The Sigma 100 medium format, digital production console

The Alpha 100 large format

digital production console

CALREC AUDIO LTD, NUTCLOUGH MILL, HEBDEN BRIDGE, WEST YORKSHIRE, HX7 8EZ, UK TEL: 01144 1422 842159 EMAIL: enquiries@calrec.com WEB: www.calrec.com South and Mid West States - TEL: (615) 871 0094 EMAIL: ericj@redwoodweb.com North East States and Canada - TEL: (212) 586 7376 EMAIL dsimon@studioconsultants.com Western States - TEL: (818) 841 3000 EMAIL: jschaller@audiospec.com

## **New Products**

#### BELTPACK

Clear-Com RS-600 series: has ultra-compact, bodyhugging design; features onboard setup options with display LED; includes advanced setup options with free PC software; edit and store up to four different setups in memory; has an additional 2.5mm cell phone-type headset jack; series includes standard single- and dualchannel units.

510-496-6666; www.clearcom.com

#### **MPEG-2 MONITORING SYSTEM**

Rohde & Schwarz R&S DVM: upgraded with the additional capability of monitoring and analyzing MPEG-2 transport streams to ATSC broadcast standard; R&S DVM 100 base unit allows simultaneous control of two, three or four transport streams at data rates of up to 216Mb/s; adding an R&S DVM 120 expansion unit increases the number of transport stream inputs up to eight with a maximum of 20 inputs per system; monitoring results and individual stream content are displayed on a high-resolution GUI.

410-910-7800; www.rohde-schwarz.com

#### INTERFACE

AJA Video Systems Io LD and Io LA: support the highest quality 10-bit uncompressed video available on both the digital and analog inputs and outputs; smaller and lower cost relatives of lo interfaces are applicationspecific: lo LD is designed to work with SDI signals, and lo LA is for analog components or signals.

800-251-4224; www.aja.com



#### JACKS AND PLUGS

Neutrik RCA phono connectors: RCA jacks feature isolated recessed sockets in nickel or black chrome D series-style housings; either connector can be ordered with black, red, yellow, blue, green or white ID rings to enable color-coding for video

applications; the new NYS-373 plugs feature gold-plated contacts; RCA phono jacks feature a rated current and voltage of 1A and 50V, with an insulation resistance of 5GW, contact resistance of 10mW and dielectric strength of 500V; optimized for use between -25 degrees and +70 degrees Celsius.

732-901-9488: www.neutrikusa.com

#### **BATTERY-FREE POWER SYSTEM**

Active Power CleanSource UPS: has four models in power ratings from 65kVA to 130kVA; stores kinetic energy in a constantly spinning, quiet, low-friction, solid steel disc; features flywheel energy storage; has programmable input and output contacts; includes redundant cooling fans, back-feed protection and auto restart; has a static bypass wraparound contactor and a bi-directional converter; features local emergency power off (EPO). 512-836-6464; www.activepower.com



#### VIDEO TRANSPORT SYSTEM

Streambox ACT-L3: is a real-time digital video solution: includes the ACT-L3 codec, a video compression engine; features adjustable video latency; video and audio signals automatically reconnect after loss of video signal or network connection; automated system restarts after loss of power and restarts the decoder from the encoder; includes back-channel monitoring on PC or TV on T1/E1 and IP-based systems; has a customized standby image; has an automated 30-second system uptime, after power outage or from system reboot.

206-956-0544; www.streambox.com



#### DIGITAL RECORDER

Thomson Grass Valley M-Series iVDR: a familiar user interface with traditional VTR capabilities



including record, playout, removable media, and the ability to ingest from a DV camera via Firewire connection; supports multiple channels, simultaneous playout and recording, robust network support, clip editing and trimming, playlist creation, and the ability to

exchange materials with a variety of applications using industry-standard protocols.

+33 1 34 20 70 00; www.thomsongrassvalley.com

#### **HDTV DECODER**

Digital Vision BitLink: supports extensive decoding and system modes for use in ATSC/DVB contribution and professional network monitoring applications; video decoding formats include interlaced and progressive HDTV formats as well as SDTV for 50Hz and 60Hz systems; digital and analog video outputs are available. +46 8 546 182 00; www.digitalvision.se

# TAKE YOUR STATION TOTHE NEXTLEVEL

www.nabshow.con

IBOC, DAB, HD, DTV, SAN, RF, DBS, DTH, KA Band, Digital Cinema, Multicasting, Broadband...if these are the buzzwords of your business, then you already know this is the only place to explore the entire world of content management and delivery technologies. Targeted conferences, on-floor educational pavilions and the world's largest broadcast marketplace, offer insight, cost-saving solutions and alternative technologies to keep you competitive.

If you're a broadcast engineer...you need to be at NAB.

#### SHOP THE GLOBAL CONTENT WARKETPLACE See the World's Leading Suppliers – 1,300+ Exhibitors!

Accom - Beck - BBC Technology - Canon - Dolby -DNF Controls - Evertz - Florical - Fujinon -Harmonic - Harris Corporation - IBM - Ibiquity Digital - Irdeto - Leitzh - Masslech - Miranda Technologies - Nagravision S.A. - Nautel Maine -Nvision - Panasonic - ParkerVision - Pathfire -Pinnacle Systems - Roas Video - Scopus -SeaChange International - Sencore - Sony -Sundance - Tandberg Televisior - Telestream -Thomson Grass Valley - Triveni Digital - VIAccess S.A. - Vinten - and more!

Visit www.nabshow.com for a complete list.

#### STAY AHEAD OF THE COMPETITION Learn From the Industry's Leading Experts

Broadcast Engineering Conference Radio & Television Management Conferences Digital Asset Management Pavilion NEW! Satellite Business & Technology Pavilion

For Sponsorship information, contact us at 1.202.429.5426 or advertising@nab.org For Exhibit information, contact us at 1.202.595.2051 or exhibit@nab.org For Membership information, contact us at 1.202.429.5300 or membership@nab.org ELECTRONIC MEDIA SHOW April 17–22, 2004 · Las Vegas, NV Exhibits: Monday, April 19 - Thursday, April 22

REGISTER TODAY ONLINE

THE WORLD'S LARGEST

#### **CAPACITORS FAIL MORE OFTEN THAN ANY OTHER COMPONENT** Check any Electrolytic Capacitor **In Circuit** with 100% Accuracy in 3 Seconds---GUARANTEED\*



Automatically discharges capacitor first Checks DCR with alerts for leakage or shorts Measures DCR to 500 ohms with Alert Measures ESR from .1 to 20 ohms @ 120KHz Checks capacitors from 0.47uF to 2200uF Beeps one to five beeps for capacitor quality Color chart shows good-fair-bad readings One-handed tweezer test probe included Checks both through-hole and surface mount 60-day satisfaction money-back guarantee

The trick to locating bad capacitors *in-circuit* is not to measure capacitance, but to measure ESR at high frequencies, and compare readings *in relation* to capacitance. The **CapAnalyzer 88A** is the only test instrument that will perform the series of tests and conditions that will guarantee 100% accuracy. Even NASA uses it!

Maintenance engineers for the major TV networks ABC, NBC, CBS and FOX specify the *CapAnalyzer 88A*, as well as technicians at AT&T, GTE, Verizon, Comcast and AOL/Time-Warner. Service engineers for professional broadcast equipment companies like Panasonic Broadcast, JVC, and Sony specify the *CapAnalyzer 88A*, as do thousands of independent service technicians.

**\$179 MSRP** ELECTRONIC DESIGN SPECIALISTS, INC. 561-487-6103 www.eds-inc.com



The Benchmark System 1000 is the perfect tool set for the audio-for-video and proadcast professional. Twelve audio module positions are available for a diverse range of devices. The sonic performance of each System 1000 module is absolutely unsurpassed. This becomes paramount as c. stomers demand ever increasing quality.

Call today for configuration options and cost effective pricing on the System 1000.



- 4-channel, 24-bit, 96-kHz, A-to-D and D-to-A Converters
- 1, 2, and 4-Channel Microphone Preamplifiers
- Analog and Digital Distribution Amplifiers
- Better than 0.0008% Real World THD+N!
- Jitter *Immune* UltraLock™ technology
- + 110  $\Omega$  and 75  $\Omega$  AES Interfaces
- WECO, EDAC, Molex, BNC, Optical, and/or
- XLR Connectors
- Cost Effective and Expandable: Perfect for Edit Suites

800 262-4675 ™ www.BenchmarkMedia.com DVB... ASI... ATSC... Now DVEO

> The New Standard in Digital Video



DVEO, the newly formed broadcast division of Computer Modules, delivers a diverse line of products, ranging from PCI cards and software to complete turnkey systems at prices far below other manufacturers. For a **free 30 day trial**\* of any DVEO products, please call 858 613-1818. Or visit

www.dveo.com. 'Visit Web site for details



## TALLY MAPPER<sup>™</sup>

- Tally Routing & Mapping
- One Button Operation
- Store Maps Internally
- Edit From a PC/Laptop



A Compact Solution, Ideal for Mobile Units and Multiple Production Setups.

Videoframe™ Control System Solutions Tel: 530-477-2000 www.videoframesystems.com

# Gallerv

# Classifieds

#### HORITA

#### **Precision Color Bar & Test Signal Generators**

\$379

#### **CSG-50**

- Digitally synthesized full/SMPTE color bars,
- blackburst, composite sync, 15 Hertz Ref.
- Built- in timer switches bars to black, tone to silence at 30/ 60 seconds.
- Crystal controlled, 1 Khz, 0 dB audio RS170A, SC/H phased. No adjustment needed.

#### CSG-50B \$538

All features of CSG-50 PLUS 3-5 outputs of blackburst + subcarrier

#### **TSG-50**

- Generates 12 digitally synthesized video test signals/ patterns

\$469

- Built- in timer switches pattern to black, tone to silence at 30/ 60 seconds.
- Outputs: video, composite sync, 400/ 1KHz,
- 0dB audio tone, 15 Hertz Ref. RS170A, SC/H phased. No adjustments needed \$628

#### TSG-50B

- All features of TSG-50 PLUS
- 3-5 outputs of blackburst,
- + subcarrier



#### Unconditionally Guaranteed!

)RITA® www.horita.com Contact your local video dealer or call (949) 489-0240

#### Business Wanted

#### BUSINESS WANTED

Private investor seeking to purchase broadcast manufacturing firms, distributorships, divisions or product lines from established companies. No dealerships. please. Contactmark@towerpower.com or fax to 845-246-0165.

#### Certification



#### **Business Opportunity**

#### NETWORK ELECTRONICS SEEKS PARTNERS FOR ITS EXPANDING US OPERATIONS

NETWORK ELECTRONICS, a leading manufacturer of innovative product lines for Broadcast, Telco, and Multimedia Industries, is seeking aggressive and enthusiastic Representatives, Dealers, System Integrators, Consultants, and Contractors for our growing US Operations.

NETWORK ELECTRONICS has opened a new US Headquarters office in Salt Lake City and needs partners who share our goal of being leaders in the industry by providing customers with high quality, cost effective, and above all, reliable equipment. Join a Company that has already achieved global success with its popular VikinX® Routers, flashlink® Optical Transport, and ConQuer® Signal Processing Modules, all offering both Digital and Analog components.

The US office joins 15 other NETWORK ELECTRONICS worldwide offices, with distribution networks in 90 countries. NETWORK ELECTRONICS offers top-notch performance and customer care, unique delivery time, lengthy warranties along with solid financial strength. Contact our US office and become another successful NETWORK ELECTRONICS Partner.

Tel: 800-420-5909 • E-mail: ussales@network-electronics.com www.network-electronics.com

#### **Equipment For Sale**



#### www.broadcastengineering.com

# **Classifieds**

#### For Sale



#### **Help Wanted**

#### **EMPLOYMENT SERVICE**

(All Engineering/Technical Positions) TV, Broadcast Technology, Satellite Professional - Confidential Serving All USA States • All Client Levels Over 20 Years Experience

KeystoneAmerica

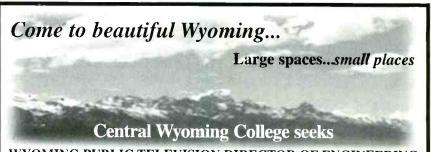
Dime Bank, 49 S Main St., Pittston, PA 18640 Phone (570) 655-7143 Fax (570) 654-5765 e-mail: mail@KeystoneAmerica.com website: KeystoneAmerica.com We respond to all Employee & Employer Inquiries Contact: ALAN KORNISH

Senior Broadcast Project Engineer Gearhouse Broadcast LA For full details on this job please check on our website www.gearhousebroadcast.com click onto Contact and then the Jobs section.

#### ASSISTANT CHIEF ENGINEER - KMAX-

TV, Sacramento, CA. Minimum five years experience in television operations and maintenance. Strong background in transmitters, translators and microwave systems. SBE Certification a plus. Resumes to: KMAX-TV; Personnel–Job Code AW 12-1; 500 Media Place; Sacramento, CA 95815. No telephone calls. Position open until filled. EOE

#### Help Wanted



#### WYOMING PUBLIC TELEVISION DIRECTOR OF ENGINEERING

Open until filled with priority review to begin on February 2, 2004. Salary Range: \$46,069 - \$60,719 plus a generous benefits package.

Located in Riverton, WY, **Central Wyoming College** is in the valley of the Wind River Mountains. The area has an international reputation for offering some of the best climbing, hiking, fishing and snow-mobiling in the world. The mountains are also well known for outstanding alpine scenery. Hundreds of lakes, rivers and reservoirs offer fishermen and water skiers limitless possibilities, while mountain bikers and hikers enjoy back roads and trails that lead to outstanding scenic vistas.

The complete position announcement can be found on our web site at http://cwc.edu/administration/human\_resources/position\_announcements.php



CENTRAL WYOMING COLLEGE is an equal opportunity employer and does not discriminate on the basis of race. color, national origin, ancestry, sex, age, religion or disability in admission or access to, or treatment or employment in, its educational programs, services or activities.

### Can you make things

Shape the ongoing success of the most recognized company in the real world media and

entertainment industry, and a recognized best place to work by Fortune magazine.

#### **Director of Engineering**

#### Television Operations Group (TOG)

Use your strong management skills and ability to tap into staff talent to oversee the engineering and maintenance functions of the Discovery Television Center. You'll also be deeply involved in the design, construction and testing of this facility. Requires 7-10 years of management-level engineering in a largescale, multi-channel, playout environment, with facility construction/large-scale project management skills.



#### Discovery Production Group (DPG)

You will lead the engineering effort for Discovery's production and post-production facilities including identification of new technical directions for the group. Strong skills are required in the following areas: capital and expense budgeting, standards and practices, repairs/maintenance and systems networking. Requires an EE degree (or equivalent) and 7-10 years of experience in technical engineering management.

View complete job descriptions and apply online at http://corporate.discovery.com We are an Equal Opportunity Employer.

#### Advertise With Us

Contact: Jennifer Shafer • Classified Sales Manager 800-896-9939 • jshafer@primediabusiness.com

# Ad Index

Broadcast Engineering is not responsible for errors in the Advertisers Index.

Dago

	Page #
AvidTechnology	10
Azden	
Barco	
BenchmarkMedia	
CalrecAudioLtd.	
CanonUSABroadcast	
Clear-Com	
Computer Modules	
CrystalVision	
Dolby Labs Inc.	
DPA Microphones Inc.	
Electronic Design Specialist	
Ensemble Designs	
Evertz Microsystems Ltd.	
Harris Corp. Broadcast Div.	
Harris corp. Broadcast Div.	
IDX Technology	
Inscriber	
Leitch Incorporated	
Marshall Electronics	
Maxell Corp. of America	
Miranda Technologies	
NAB Broadcasters	
Network Electronics	
Omneon	
Panasonic Broadcast	
PESA Switching Systems	
Quartz USA	
Radyne-Com Stream	
Rohde & Schwarz	
Sachtler	17
Solid State Logic	
Sony Business Systems	35-46
Sony Electronics	
SYPHA	
Thomson Broadcast	11
Videoframe	
Wheatstone Corporation	IFC
360 Systems	

and the second	
Advertiser Hotline	Web site Address
800-949-avid	avid.com
516-328-7500	azdencorp.com
770-218-3200	barcocontrolrooms.com
	benchmarkmedia.co
+441422842159	calrec.com
800-321-HDTV	canonbroadcast.com
	clearcom.com
858-613-1818	computermodules.co
954-788-3334	crystalvision.tv
415-558-0200	dolby.com/tvaudio
866-dpa-mics	dpamicrophones.com
530-478-1830	
905-335-3700	evertz.com
408-990-8200	broadcast.harris.com
310-891-2800	idx.tv
800-363-3400	inscriber.com
800-231-9673	leitch.com
800-800-6608	LCDRacks.com
800-533-2836	maxell.com
514-333-1772	USsales@miranda.com
202-429-5300	NABshow.com
800-420-5909	
	omneon.com
800-528-0601	panasonic.com/dvcpro
631-845-5020	PESA.com
888-638-8745	
602-437-9620	radn.com
888-837-8772	rohde-schwarz.com
516-867-4900	
212-315-1111	solid-state-logic.com
	sony.com/xdccan-dvd
	sony.com/luma
	SYPHAonline.com
	thomsongrassvalley.com/newsproductions
252-638-7000	wheatstone.com
818-991-0350	360systems.com
010-001-0000	000000000000000000000000000000000000000

# **Sales Offices**

#### US/CANADA

**WEST** *George Watts III* (360) 546-0379; Fax: (360) 546-0388 georgeww3@aol.com

#### EAST

Josh Gordon (718) 802-0488; Fax: (718) 522-4751 jgordon5@bellatlantic.net

#### EAST/MIDWEST

Joanne Melton (212) 462-3344; Fax: (913) 514-9249 jmelton@primediabusiness.com

#### INTERNATIONAL

EUROPE Richard Woolley

Hichard Woolley +44-1295-278-407 Fax: +44-1295-278-408 richardwoolley@btclick.com

#### EUROPE

*Tony Chapman* +44-1635-578-874 Fax: +44-1635-578-874 ARCintect@aol.com

#### ISRAEL

Asa Talbar Talbar Media +972-3-5629565; Fax: +972-3-5629567 talbar@inter.net.il

JAPAN

Mashy Yoshikawa Orient Echo, Inc. +81-3-3235-5961; Fax: +81-3-3235-5852 mashy@fa2.so-net.ne.jp

#### CLASSIFIED ADVERTISING OVERLAND PARK, KS

Jennifer Shafer (800) 896-9939; (913) 967-1732 Fax: (913) 967-1735 jshafer@primediabusiness.com

#### REPRINTS

Wright's Reprints (877) 652-5295; International inquiries, (281) 419-5725 eramsey@wrightsreprints.com

#### LIST RENTAL SERVICES

Marie Briganti, Statlistics (203) 778-8700 x146 (203) 778-4839 primedia@statlistics.com

#### Customer Service: 913-967-1707 or 800-441-0294

BROADCAST ENGINEERING January 2004, Vol. 46, No. 1 (ISSN 0007-1994) is published monthly and mailed free to qualified persons by Primedia Business, 9800 Metcalf Ave., Overland Park, KS 66212-2216. Periodicals postage paid at Shawnee Mission, KS, and additional mailing offices. Canadian Post Publications Mail Agreement No. 40597023. Canada return address: DP Global Mail, 4960-2 Walker Road, Windsor, ON N9A 6J3. POST-MASTER: Send address changes to *Broadcast Engineering*, P.O. Box 2100, Skokie, IL 60076-7800 USA. CORRE-SPONDENCE: Editorial and Advertising: 9800 Metcalf, Overland Park, KS 66212-2216 Phone: 913-341-1300; Edit. fax: 913-967-1905. Advert. fax: 913-967-1904. © 2004 by Primedia Business. All rights reserved.

**JANUARY 2004** 

#### www.broadcastengineering.com



## Attention, broadcast shoppers

BY PAUL MCGOLDRICK

verything has a price and, generally speaking, in our technology world the price reduces fairly consistently over the duration of time that the product has been released. Entering 2004 we now have the \$29.95 DVD player, while DVD recorders are reaching price levels where they are going to threaten the VHS machine.

Yet, some consumer items never seem to come down in price: When did you last see a replacement model car be cheaper? And some prices increase for reasons that can only be defined as silly.

Cable advertises that satellite dishes are useless because the subscribers lose pictures in all kinds of weather. Living at about 45 degrees latitude with a winter climate where the rain is driven horizontally at rates that sometimes reach two inches per hour, I feel I represent a good test bed for the satellite companies' systems. In about six years, I have seen the weather take the picture out maybe twice and that was with hail the size of golf balls coming down.

I'm probably not the average installation. The site selection for the dish is away from the worst winds with a coaxial cable run of less than 12 feet. and all the connectors are properly attached. It's also a little unusual because I do have a lightning rod connection in the cable run. I've seen what lightning can do at a broadcast installation. Still, I would hope that the professional installers that the satellite companies use are at least reasonably clued in on the basics. At my location, the choice is between cable and satellite; the only receivable terrestrial stations are two low-power transposers, both diplexed into a common antenna with one operating at 1W peak video.

The local cable company is a joke, with the feed to my house actually spliced in the street. You can get good reception just by pointing an antenna at the nearest cable box, because they have continually pumped up the levels at the headend so they can expand the system without adding line amplifiers. At a time when the satellite providers



sends threatening letters to about one percent of its customers, telling them that they will suspend Internet service; the one percent, Comcast says, uses 28 percent of the company's bandwidth.

This is going to be a spectacular year for the broadcast industry. We have presidential elections and the summer Olympic Games out of Athens, Greece.

#### Comcast decided to usher in the new year in at least one market with increases of about 5 percent across the board.

are hitting heavy with special offers and providing more and more local channels — albeit at the cost of bit rates on some other channels — where should the cable providers be spending their promotional money? What message should they be sending to persuade the average user that cable is better? How about by increasing their prices?

Yes, at a time when they are fighting for every possible viewer, when their competition is flaying the market with advertising and special offers, at least one of the cable companies, Comcast, decided to usher in the new year in at least one market with increases of about 5 percent across the board. There is a serious disconnect somewhere here, and I don't believe it is at my end of things. For the 40 odd dollars a month that my family spends to bring a 100-channel package, plus networks, plus the "SuperStations," you now can have "standard cable" in the Portland, OR, metropolitan area.

Go digital with Comcast — and the satellite companies aren't pushing the "We're already digital" message nearly hard enough — and you can spend up to \$95 a month before adding \$35 for broadband, from a company that And in a recent visit at a large transmitter manufacturer, it seemed clear that engineering money is available too. With the FCC cut-off year of 2006 looming closer, although unlikely to be held firm by the commission, there are a lot of full-power transmitter orders expected to be placed. Between the election advertising and advertising placed both during the Olympics' coverage and the competing channels' programs, engineering is going to get its much deserved share.

This makes the disconnect between services and hardware even more dramatic. Comcast believes that there is no consumer cut-off point for programming charges, and that is reflected in what they think they can charge for hardware. There may be \$29.95 DVD players out there, but they think they can charge up to \$450 for a non-returned set-top box. Everything does have a price.

Paul McGoldrick is an industry consultant based on the West Coast.



Send questions and comments to: paul\_mcgoldrick@primediabusiness.com



## Rising of the most advanced Multi-Image Viewer System.

The MVP is the most comprehensive Multi-Image Display and Signal Monitoring System available... **Today!** 




00:00:00

11:20:15

WSRYHD

## TAKE CONTROL OF SIGNAL PROCESSING IN EVEN THE HARSHEST CONTENT ENVIRONMENT.

#### NEO76800+ Processing with NAVIGATOR Control



A Winning Video Processing Team for Your Integrated Content Environment (ICE) NEO and 6800+ Give You an Integrated, Cost-effective System with Unprecedented Control:

- Reduce operational casts: Navigator's extensive control and monitoring capabilities allow unsurpassed views of your processing systems—from a single module to racks of equipment in multiple locations—saving you time and resources.
- Flex your processing options: A wide range of products in both NEO and 6800+ allows processing of analog and digital signals, and provides compatibility with SD, HD, fibre optics and more.
- Design your system to lit your needs: The 6800+ and NEO platforms allow you to design a cost-effective, high-quality solution that is easy to configure and operate.

Put this team to work in your Integrated Content Environment (ICE): www.leitch.com/6800+ice and www.leitch.com/neo+ice

Get a free ICE poster at www.leitch.com/poster

Canada USA Eas<sup>1</sup> USA West Latin America +1 (800) 387 0233 +1 (800) 231 9673 +1 (888) 843 7004 +1 (305) 512 0045

