FEBRUARY 2006

BOOCAST ENGINEERING

THE multichannel NEWSROOM

Creating new services through efficient technology

REDUCING ENERGY COSTS

Tips for saving big money on HVAC bills

UNDERSTANDING JPEG 2000

A multiformat solution?

THE BROADCASTER'S GUIDE TO STORAGE

Tape? Disk? Optical? Maybe all three?

A Prism Business Media Publication

THIS IS NOT AN AUDIO CONSOLE



OTHER SURFACES can share common audio

resources

THE D-9 interfaces to WHEATSTONE's router-based BRIDGE MIXING SYSTEM—a digital network that lets multiple control surfaces share common audio resources, accessing signals and sending mixes throughout your facility.

Studio 2

I/O CONNECTIONS can be at point-of-use and accessed by any control surface

DEDICATED DSPs and controls, redundant automatic failover CPUs, mix engines and power supplies are all integral to the system. Components interconnect via CAT5 or fiberoptic cables for single-wire system integration.

A traditional intuitive surface layout gets your operators up and running FAST—even in full 5.1 surround mode.

TRUE RELIABLE mixing power; ease and clarity of operation — take ADVANTAGE of the WHEATSTONE BRIDGE Network System!

CENTRAL FRAME can control a 1024 x 1024 mixing based router



Engineering

Engineering




Talk to your STATION ROUTER bi-directionally for smooth integration

Wheatstone

sales@wheatstone.com / tel 252-638-7000 / www.wheatstone.com

Copyright © 2005 by Wheatstone Corporation



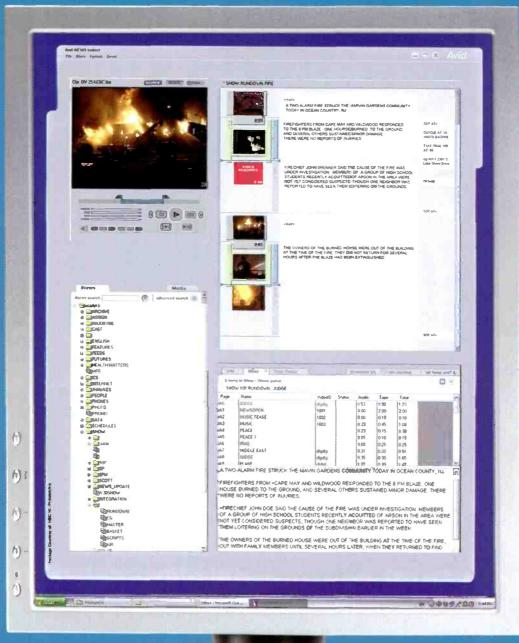
Surrounding broadcasters with total content delivery solutions.

A world of possibilities is well within reach. From content creation to viewer consumption, surround yourself with Harris' full spectrum of enterprise-wide solutions. Now

deliver the right content to the right person on the right device at the right time. Our latest breakthroughs include the new H-Class™ content delivery platform, 5.1 surround

sound and transmission systems for mobile video. No matter where you turn, Harris' mission-critical solutions and unparalleled customer support have you covered from every angle.







Radically familiar. Avid iNEWS Instinct.

The newsroom is changing. You're doing more than ever. That's why you inspired us to design the revolutionary Avid® iNEWS® Instinct® system. An advanced tool that will seem radically familiar. Everything you need to build the story—feeds, footage, VO, graphics—at your fingertips. The power to send a package straight to production—or play to air with the push of a button. You're a journalist. Trust your instinct.

Get the complete story at www.avid.com/instinct or call 800.949.AVID

Avid iNEWS Instinct. The industry is taking notice:













FEATURES

48 Finding your customers: The multichannel newsroom

By David Schleiffer

With the right tools, broadcasters can make a wider range of content available to a larger audience.

60 Special report: Digital weather channels

By Peter Levy

Investing in an automated weather channel system can generate revenue for your local weather channel.

64 Saving energy in on-air studios

By Charbel Farah

Cutting down HVAC use and lighting each day can translate into annualized substantial savings.

JPEG 2000 image compression


By Christine Bako

Low latency and multiple resolution decoding capabilities are among JPEG 2000's key features.









BEYOND THE HEADLINES

Download

14 Don't panic: The broadcaster's guide to storage

FCC Undate

20 FCC looks at à la carte model for cable

DIGITAL HANDBOOK

Transition to Digital

22 The progression toward digital video standards

Computers & Networks

28 Networking tutorial: Part II

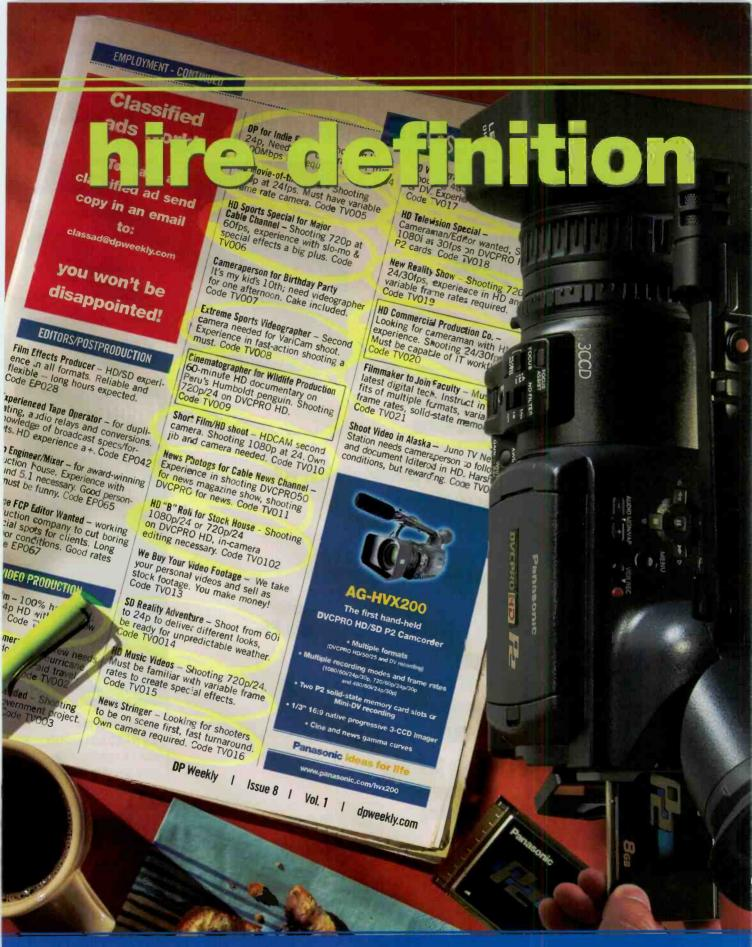
Production Clins

32 Integrating HD and SD video and audio

ON THE COVER:

WFTV. Orlando Eyewitness News 9 Newsroom uses an Avid end-to-end broadcast digital workflow.

(continued on page 8)



Opportunities abound with the new AG-HVX200 DVCPRO HD P2 camcorder. Available now. Visit www.panasonic.com/hvx200 or call 1.800.528.8601.

Panasonic ideas for life

gineering

Systems Design & INTEGRATION

Systems Design Showcase

39 RAI finds new speed from a new newsroom

Transmission & Distribution

44 Fiber-optic advancements







New Products & REVIEWS

Applied Technologies

- 92 Breece Hill's iStoRA digital video archive
- 102 Harris' H-Class Platform for metadata usage
- 104 FOR-A's VPS-700 video production switcher
- 106 HDNews accelerates HD video editing with Sanbolic's Melio FS

Field Renort

- 108 Canare's Cable Checker at **New Century Productions**
- 145 AKG's WMS 40 PRO Series

Technology in Transition

150 Asset management and archiving

New Products

152 Sony's **XDCAM** and more ...



- 10 Editorial
- 12 Reader Feedback
- 155 Classifieds
- 158 Advertisers Index
- 160 EOM

The basic MPEG-2 standard defines profiles and levels. The information needed to decode a single picture is contained in the

layer. Readers submitting winning entries will be entered into a drawing for *Broadcast* Engineering T-shirts. Enter by e-mail. Title your entry "Freezeframe-February" in the subject field and send it to: editor@prismb2b.com. Correct answers received by April 1, 2006, are eligible to win.

October Freezeframe

- Q. Which of the following NTSC test signals can be used to measure gain/frequency distortion?
- -Color Multipluse
- -FCC Multiburst
- -Multiburst 60 or 100
- -Multipulse 70 or 100
- -NTSC-7 Combination
- -Sin X
- Χ

A. All of the above

Winner:

None





MARCY GILBERT BLOWN AWAY BY MAXELL





Marcy Gilbert, President & CEO of IDC (International Digital/Duplication Centre Inc.), is the ultimate Maxell Professional. IDC is America's premiere post production facility, utilizing a variety of Maxell professional products, including Digital Betacam, Betacam SP, Betacam SX, DVCPRO, HDCAM, D2 and D3. "I depend on Maxell to help achieve maximum video and audio quality with the highest levels of reliability and integrity." You can reach Marcy at Marcy@idcdigital.com. To learn more about Maxell Professional Media, call 1.800.533.2836 or visit www.maxellpromedia.com.



To download a PDF version of our new DVD Authoring and Duplication booklet, visit www.maxellpromedia.com.







Your viewers are, well, watching you

've taken to watching most of my local stations via their digital feeds. It's painfully obvious that while they are capable of producing good-looking ENG video, the same can't be said about their studio feeds. When comparing studio images with ENG-generated images, some of the studio content looks like it came from a TK42!

In order to protect the innocent, I'll simply refer to the stations as A, B, C and D. No sense in getting the chiefs riled up. Here is what I saw:



Station A. This station had a consistently soft studio image. Yet, its ENG camera feeds looked sharper (as video, not live).

Station B. The images from the studio and ENG-sourced video were similar, no huge quality difference.

Station C. The third test station's studio feed was — How do I put this nicely? — bad. I've seen sharper video from a \$6000 camcorder. Was that fog in the studio or was the gain misadjusted? The ENG video was OK.

Station D. The last signal I examined was worse than all of the above stations. It was unbelievably soft. In fact, the images reminded me of an old Ampex camera I used in 1972 in Wichita, KS. We tried to solve the problem by installing some CBS box that was supposed to sharpen the camera's images.

We did one newscast with the device in the circuit

while recording the program to tape. After reviewing the inaugu-

ral newscast with the image enhancer in the circuit, both news anchors blew a gasket. Seems the new box was "generating wrinkles" on their faces. So much for engineering's technical solution to the age-old problem of, well, aging.

The bottom line in my test is that the ENG video from the stations looked pretty good. My broadcasters seem quite able to produce good-looking remote video. Why couldn't they do the same in the studio? Does it matter?

Yes, it does, and now to my point: What's going to happen when viewers become familiar with HDTV-quality images from the networks and on comes the local news? All of a sudden, those crisp, focused, well-lit images the viewer has just become used to now remind them of the old 8mm home movies they have in the attic!

Chief engineers and DEs (even of groups) say that news will never go HD. At the last *Broadcast Engineering* News Technology Conference, guys I respect said, "Show me the money." There's no money in doing news in HD, they told me.

My response is that when presented with obvious differences in image quality, viewers will often choose the higher quality ones, especially once they've become familiar with good HD from the networks.

Late last month, CBS announced that two of its O&O stations would begin shooting news in HD with Sony's new XDCAM HD platform in March. Other O&O stations will soon follow. A few stations are already originating their local newscasts in HD, and more follow monthly.

HD news is a whole lot closer than many *Broadcast Engineering* readers may realize. Get your facilities on the HD bandwagon now. Viewers expect it and will tune to those stations that provide it. And once you finally face the HDTV reality, you will find that it is not the million-dollar expense it used to be.

Brow Dick

editorial director

Send comments to: • editor@prismb2b.com • www.broadcastengineering.com



Add all the HD branding you need

With Imagestore HDTV and Imagestore Intuition HD, you can deliver the most compelling HD channel branding. Their closely integrated video mixing, dual DVEs, multi-level character generation and animation/clock insertion offers full creative freedom, along with essential EAS support. Highly versatile 'Smart Templates' also simplify graphics

data interfacing, and speed the creative workflow. Exceptional audio performance to match is provided by a 16 channel mixer with eight channel audio playout. All this can be controlled with proven automation performance and by the advanced **PresStation** and **Presmaster** panels. So for more complete branding solutions, contact Miranda.



Tel.: 514.333.1772 | ussales@miranda.com

HDTV: MAKING IT HAPPEN



Defining a snipe

Dear editor:

I enjoyed your October 2005 article on snipes. Several years ago, I was working with the promotions manager, and we were talking about putting snipes on the air. He had to explain what he was talking about to me, because I did not know what the word snipe meant.

I found a definition on an Internet dictionary, which I copied and pasted below. I didn't find anything good or pleasing about the definition of a snipe, which is understandable considering that having pieces of information placed all over our programming is not pleasant to watch.

By looking at the third definition below, we can conclude that what we are being bombarded with on the tube are malicious underhand remarks or attacks. Snipes do get very annoying.

snipe, intr.v., sniped, snip-ing, snipes

- 1. To shoot at individuals from a concealed place.
- 2. To shoot snipe.
- **3.** To make malicious, underhand remarks or attacks.

MARTY HEFFNER WICHITA, KS

Attack of the snipes

Editor:

I enjoyed reading your October 2005 article "Lower the visual vol-

ume" about snipes. The Broadcast Engineering Web site Flash ads drive me nuts. I now resort to deleting most Broadcast Engineering e-mails or cutting and pasting the article of interest into a Word document. Graphic artists, directors, producers and Web authors are obsessed with using every tool someone wants to sell them — often without regard to the moment of truth: the reader.

Richard Dyer Virginia beach, VA

Street cred

Editor:

In response to your October 2005 column, I totally agree with you that there is far too much extraneous information being crammed onto our TV screens. However, if you are after "authority and credibility," I can't help but wonder why you are watching FOX News in the first place!

RON WHITTAKER, PH.D.

14:9 broadcasts

Michael Robin:

I've just finished reading your October 2005 article "The analog-digital hybrid" and was a little surprised that in your discussion of how to cope with mixed 4:3 and 16:9 material and displays, you made no mention of the approach that is used in both the UK and Australia, namely 14:9 letterbox/pillarbox. While the UK is only just about to start HD broadcasting, digital 16:9 SD broadcasts have been the UK norm for many years now, and 14:9 shoot and protect has been the accepted approach by all broadcasters from the outset.

I can't do better than point you to the BBC's own guidelines on the matter, available online at www.bbc. co.uk/guidelines/delivering_quality/tv.shtml#Widescreen. I hope this is of some interest.

DAVE HEATH

Plasmas vs. LCDs

Michael Robin:

I read your January 2005 article on gamma correction, which I found interesting. But one question came to me when I finished reading it: Why are you so sure that CRTs will be replaced by plasma screens? Instead, I would expect them to be replaced by LCD monitors.

In my opinion, plasmas might behave more accurately in terms of color reproduction and the overall gamut, which is not very satisfactory with LCDs because they use gas tubes for light source, which feature a discontinuous spectrum and are not consistent over time.

On the other hand, plasmas require a complex method to display different light levels (e.g., midtones) because their pixel light source can either be on or off during certain time intervals. Therefore, the human eye would integrate a certain brightness response. This process is suffering a lot when the whole picture content changes from one frame to the other, such as in a camera pan.

ANKE STEFFENS

Michael Robin responds:

The market will decide which replacement of the CRT — LCD or plasma — will prevail. My main concern is that the television standards were developed with CRTs in mind. CRT replacements, such as LCD or plasma, have a different transfer characteristic than what the standards assume, so the whole concept of gamma correction needs to be addressed and redeveloped.

Test Your Knowledge!

See the Freezeframe question of the month on page 8 and enter to win a Broadcast Engineering T-shirt.

Send answers to editor@prismb2b.com

AFFORDABILITY THROUGH INNOVATION Sophisticated Switching in an Affordable 1 M/E System



With handling you'll love and a price you can afford, the Grass Valley™ Kayak⊃D digital production switcher offers superior image quality in a compact system with more power than any other 1 M/E switcher.

Leveraging many of the features found in our Kalypso™, Zodiak™ and XtenDD™ switchers, the KayakDD can handle everything from live studio and mobile productions to small corporate studios and editing applications.

With four keyers, two backgrounds, a utility bus, and up to four chroma keyers, the KayakDD switcher gives you more power in one M/E than any other switcher in its class. To create even higher levels of production value, the KayakDD switcher supports up to four transform engines for sophisticated digital video effects. Other options include a 4x4 second

RAMRecorder™ for internal clip and still storage and RGB color correction—all packed into a compact 2RU frame. The intuitive 19" control panel, combined with our MaKe Macro™ editor, makes it easy to create complex sequences and trigger them with the push of a button.

Give it a run.

To learn more about the KayakDD digital switcher and what it can do, contact your local distributor or visit: www.thomsongrassvalley.com/kayak



Don't panic: The broadcaster's guide to storage



BY CRAIG BIRKMAIER

ome things are better left to the imagination. For example, I first encountered the parallel universe in which Douglas Adams existed in 1981 when I began working at the group now known as Grass Valley. While driving to an off-campus brainstorming session with my boss, we listened to the original BBC radio series "The Hitchhiker's Guide to the Galaxy," recorded on the audio storage technology of the day — a compact cassette. I was hooked. (See "Web links" on page 18.)

The BBC tried to make a TV series from the radio scripts, but the video technology of the day failed to deliver on the incredible imagery that Adams created in our minds. Last year, the story finally made it to the big screen. Thanks to modern computer-generated imaging techniques, massive rendering farms connected to terabytes

of hard disk drives and high-res digital compositing techniques, Zaphod Beeblebrox and the rest of Adam's bizarre cast of characters came to life on the big screen — but not in my head.

Adam's words stimulated my imagination in ways where computer-generated pixels failed. To be fair, I'm also a Tolkien junkie, and I thoroughly enjoyed Peter Jackson's interpretation of "Lord of the Rings." Perhaps the difference is as simple as looking back with historical perspective versus forward into an improbable future.

According to "The Hitchhiker's Guide," via Wikipedia, "Though often mistaken for a planet, Earth is in reality the greatest supercomputer of all time, designed by Deep Thought to discover the Great Question of Life, the Universe and Everything." In Adam's universe, everything was part of the fabric of this supercomputer, in-

cluding the most intelligent creatures on Earth — mice — and the third most intelligent — people.

The infinite improbability drive

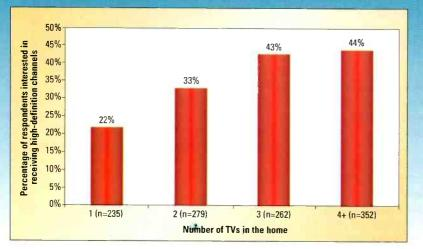
If you had asked anyone in the world of broadcasting, circa 1984, what the world of digital television would look like a decade or two later, it is improbable that their imaginations could have come close to modern realities. The audio CD — the first digital audio format for consumers — was just reaching critical mass. The first professional digital video formats were still on the drawing board. Analog component video formats would continue to reign supreme for more than a decade. And the IBM PC XT came with 128KB of RAM and a 10MB hard drive.

A decade later, digital video compression had burst onto the scene and companies like Avid and Data Translations were making improbable claims that they would soon be able to edit online-quality video on a personal computer with off-the-shelf hard disk drives. At the Winter SMPTE Conference in San Francisco in 1995, I used my first nonlinear editing system to present a paper exploring the convergence of video and computing. The improbable had become reality as I played online-quality video on a 20ft screen from an NLE.

That system, which became the Media 100, used a Mac with off-the-shelf SCSI hard disks and a board that made it possible to input and output composite and component video and stereo audio. The built-in Ethernet network could move bits around at 10Mb/s.

Percent of respondents interested in HD

22 percent of people owning one TV are interested in HD channels



Source: Parks Associates

www.parksassociates.com

From the umpire's call to the roar of the crowd, nothing delivers surround sound like Dolby®E.



Today's HDTV viewers expect surround sound with their programming, and Dolby® E makes it happen. With Dolby E you can easily deliver surround sound from the remote truck to the network, from the network to the local station, and within cable and satellite operations. Dolby E converts your two-channel broadcast plant to a multichannel audio facility.

Dolby E carries audio metadata to ensure the integrity of your program's original sound. It automatically controls the complete audio delivery path—from production to the viewer's home. And with all the other broadcast products now incorporating Dolby E, you can deliver surround sound more easily than ever. Join the hundreds of broadcast and postproduction facilities that already know how well Dolby E delivers. It's the right call to make.

www.dolby.com/tvaudio



Traditional broadcast equipment suppliers warned that these new computer-based tools were nothing more than toys and that the real-time world of broadcasting required dedicated hardware solutions to satisfy the performance and redundancy requirements faced in television stations and production facilities.

The upstarts responded, telling potential customers to fire the editor. Layers of middlemen and technical complexity were removed from the traditional linear world of television, as new computer-based tools set free the imaginations of a new generation of digital media content producers. These tools set the stage for the digital media workflows that are now beginning to change the way broadcasters create and manage the video and audio content that is their lifeblood.

The scalability of deep thought

For a brief period of time in the late '90s, many broadcasters imagined that the information technology revolution would hit a wall — the high-definition television wall. The sheer volume of bits would overwhelm off-the-shelf technologies.

They did not understand the fundamentals of Moore's Law, which impacts

almost every aspect of information technology. Riding the Moore's Law curves for CPU performance, storage densities and network bandwidth, the improbable happened again.

The relentless pace of IT enables the HD revolution. The tools for SD video production have easily scaled up to meet the challenges of HDTV. In fact, an NLE system capable of working with uncompressed HD sources is now cheaper than the first product, developed by a team led by Al Kovalick, was a video server using MPEG-2 compression. The division was eventually acquired by Pinnacle Systems, which was acquired last year by Avid. Kovalick is now the chief technology officer for Avid's West Coast operations.

Kovalick has been working on the bleeding edge of video server and media networking technologies for more than a decade. He has been in-

Layers of middlemen and technical complexity were removed ... as new computer-based tools set free the imaginations of a new generation.

compressed online-quality NLEs delivered in 1995.

In the early '90s, I had the opportunity to work with a team of people at Hewlett Packard who were motivated to do something new. Their instrumentation division was being mothballed, and they were given the opportunity to start a new business, if it could leverage other HP technologies. They decided to see what they could do with video.

The first product was a video capture device — a frame grabber frontend for HP printers. The second

volved in product development and broadcast standards development in organizations, including the SMPTE and EBU. You could say he has written the broadcaster's guide to AV and IT convergence.

Well, he kind of did, but he named it "Video systems in an IT environment." To learn more about the issues confronted in the design of media workgroup environments that can stand up to the demands real-time broadcast operations, with full redundancy and monitoring tools, read the book. (See "Web links" on page 18.)

Curious? See you at NAB 2006, Booth C8507





ARIST

THE ADVANCED COMMUNCATIONS PLATFORM*

*Decentralized master-less intercom architecture, matrix size 1,024 x 1,024, full summing, non-blocking, redundant dual ring fiber optic network, AES3 audio, intultive configuration software



*2-channel intercom operation on standard XLR cables, noise-free, digital audio quality, easy analog-style set-up incl. daisy-chaining. Successfully utilized at the 2004 Olympic Games and the 2005 Acadamy Awards.

Riedel Communications Inc. • 3605 W. Pacific Avenue • Burbank, CA 91505 • USA • Phone: +1 818 563 4100 • Fax: +1 818 563 4345 • www.riedel.net



Now with Multibridge Extreme it's easy to edit in SD, HD and 2K film quality



Multibridge Extreme is the first bi-directional converter featuring built-in PCI Express. Connect to the new Mac G5 or PCIe Windows computers for the world's highest quality broadcast editing, effects and paint solution.

Connect to any Deck, Camera or Monitor

Multibridge Extreme supports standard and high definition SDI 4:2:2, SDI 4:4:4 and analog YUV, as well as NTSC/PAL video in and out, Work with any deck, camera or monitor. Multibridge Extreme also features 8 channels of sample rate converted AES audio and analog stereo XLR audio in and out, combined with two channel RCA audio outputs, great for low cost HiFi monitoring.



Advanced Digital Monitoring

Multibridge Extreme includes built-in dual link DVI-D and HDMI monitoring. With dual link DVI-D, Multibridge Extreme can even support 2K digital film editing on Apple's

30 inch Cinema Display, or use HDMI for connecting to the latest big screen televisions and video projectors.



World's Highest Quality

Multibridge Extreme works natively in 4:2:2, RGB 4:4:4 or 2K digital film resolutions. Featuring the industry's only true 14 bit analog conversion – there's no higher quality solution.

Converter or a Capture Card

When not connected to your Mac G5 or PCIe Windows computer for editing, Multibridge Extreme works as a bi-directional video and audio converter. Only Multibridge Extreme is two products in one, always adapting to your changing needs.



Multibridge Extreme US\$2,595

Learn more today at www.blackmagic-design.com

The workgroups of doubt

So here we are, two decades into the digital revolution, yet many broadcasters still have largely analog facilities, with a few digital islands, including standalone NLEs and play-out servers for commercials. Few have embraced the technologies that are needed to take full advantage of the new digital workflows. These workflows rely heavily on file-based media ingest and networking to allow workgroup collaboration, be it in the newsroom or the production department.

This may not be such a bad thing. Media workgroup solutions have been available since the late '90s, and the technology has been improving, while the cost has been following the Moore's Law curve. In his book, Kovalick explores the topologies for media workgroups that have been used in recent years and trends for the future.

Web links

About "The Hitchhiker's Guide to the Galaxy" http://en.wikipedia.org/wiki/The_ Hitchhiker's_Guide_to_the_Galaxy

Network attached storage (NAS) http://en.wikipedia.org/wiki/ Network_attached_storage

Storage area networks (SAN) http://en.wikipedia.org/wiki/SAN

Serial ATA (SATA) http:en.wikipedia.org/wiki/SATA

"Video systems in an IT environment" by Al Kovalick www.theavitbook.com

Avid Unity ISIS media network www.avid.com/products/unityISIS/ index.asp

Avid Unity ISIS media network white paper www.avid.com/resources/whitepapers/Avid_Unity_ISIS_WP.pdf

Most workgroup solutions today are built around a centralized Fibre Channel switch to which arrays of disks are attached. Client machines typically use a Fibre Channel controller that is connected to the switch. A

Two copies of the file are stored on separate Data Blades, and the files are randomly distributed across all of the storage units. If a drive fails, the system controller can copy files that were on that drive to any available Data Blade.

As the world of digital television evolves, there will be many new opportunities to exploit.

file manager keeps track of all of the files and manages permissions (who can read a file, who can write files, etc.). In many cases, a separate metadata server is also used to manage the metadata files that are now produced by many video acquisition and production systems. The client machines typically use an Ethernet connection to the metadata server.

This type of workgroup topology is know as a storage area network (SAN). In some larger installations, a network attached storage (NAS) controller is attached to the SAN to deliver media files to additional clients using Gigabit Ethernet. (See "Web links.")

Avid recently introduced a new media workgroup solution called the Unity ISIS media network. (See Weblinks.) The system offers a glimpse into the future of intelligent storage networks, which will offer more capabilities and built-in redundancy, while reducing cost and complexity.

The heart of Avid's system is called a Data Blade. In essence, it is a NAS unit with two Gigabit Ethernet ports. Each Data Blade contains two Serial ATA (SATA) hard disks for 1TB of storage. The Data Blades are attached to Gigabit Ethernet switches, creating two redundant paths from any client to any Data Blade.

A system director keeps track of where all files are located, including metadata files. It also manages system loading and redundancy should a Data Blade or one of the Ethernet paths fail. File redundancy is accomplished using simple file mirroring techniques.

There is no need to rebuild the failed RAID array. This can take place even if the failed disk is not replaced and is typically faster than rebuilding the multiple-drive RAID volumes used in existing SANs.

Mostly harmless

Given the incredible pace of change over the past two decades, one might come to the conclusion that off-the-shelf IT solutions will eventually replace such products as Avid's Unity ISIS or that it is improbable that companies developing dedicated solutions for broadcasters will survive. Don't bet on it.

As the world of digital television evolves, there will be many new opportunities to exploit. For example, Avid is now working with Google and Yahoo as these Internet-spawned companies move into the video download business.


The real problem that must be addressed by broadcasters is what will their businesses look like in a decade — in two decades. It's time for those imaginations to start working overtime on the future.

Who knows, the improbable could happen again, and broadcasters could become a critical part of this supercomputer, otherwise known as the Earth. Until next month, so long and thanks for all the fish.

Craig Birkmaier is a technology consultant at Pcube Labs, and he hosts and moderates the OpenDTV forum.



ENCODING CAN MEAN THE DIFFERENCE BETWEEN CANNES CANNED



DETAILS MATTER.

Your genius flowed into every frame, but what will flow out after encoding?

Inlet's advanced VC-1 encoding solutions provide control over the encoding process, preserving the details of your creative vision. Our Fathom™ encoder combines the power of hardware with the finesse of analysis tools, for frame-accurate encoding, in real-time. That means you hit your deadlines, with no frame left behind. Fathom gives you speed, control and, most importantly – quality. Quality, after all, defines your work.

Do you have an eye for detail? We should talk.



Learn more.
Call: 919-256-8145
www.inlethd.com



Fathom Pro for SD Only \$9,999.00



The Channel to Digital Media

FCC looks at à la carte model for cable

BY HARRY C. MARTIN

n testimony before a Senate forum on indecency issues in November 2005, FCC Chairman Kevin Martin decried the increasing coarseness, violence, profanity and sex on television. He opined that one solution would be for cable operators to offer a family-friendly programming tier. It would allow parents to buy a package that excludes channels with racy programming. Alternatively, the chairman suggested that programming channels should be offered for sale on a channel-by-channel, or à la carte, basis.

The à la carte debate

The chairman's suggestion is completely opposite from an FCC staff report released in 2004, which concluded that à la carte is not economically

Dateline

April 1 is the deadline for television, LPTV, Class A and TV translators in Texas to file their 2006 renewal applications.

April 1 is the deadline for Texas TV stations to file, along with their renewal applications, their biennial ownership reports and EEO program reports. Class A TV stations in Texas must file EEO program reports with their renewals, but not ownership reports.

April 1 is the deadline for TV stations in Delaware and Pennsylvania to file their 2006 biennial reports.

April 1 is the start date for prefiling renewal announcements for television stations, Class A stations and LPTV stations that originate programming in the states of Arizona, Idaho, Nevada, New Mexico, Utah and Wyoming, in anticipation of a June 1 renewal filing date. feasible and could lead to higher prices and fewer programming choices for consumers. In his testimony, Martin disavowed that earlier report and said the FCC's staff would issue a corrected report in support of à la carte.

With his elevation to chairman, Martin is now in a position to direct the staff to take a more thorough look at the issue. The resulting new initiative is being used as a vehicle to promote Martin's long-expressed desire to clean up cable programming through the creation of family-friendly programming tiers.

Cable MSOs, satellite operators and cable programming networks have vehemently opposed à la carte requirements, insisting that an à la carte approach would lead to higher prices as channels raise fees to recoup lost audience reach and reduced ad revenues. The industry also claims that niche and new programming channels would fail en masse because large audiences would refuse to pay for channels that they have never heard of before. Moreover, cable operators and programming providers' agreements with one another often guarantee placement of certain channels on programming tiers that are available to the widest possible number of households.

While the FCC has not yet opened a proceeding to deal with the issue, the mere threat of an à la carte-friendly report has started producing the desired results from the cable operators. According to a cable industry representative, several major cable companies, including Comcast, Time Warner and Insight, plan to start selling family tiers over the next several months. The details of how these tiers will be structured and what channels will be included remain uncertain.

Clearing roadblocks to local cable competition

The commission has initiated a rule-making to establish standards for preventing local franchising authorities (LFAs) from unreasonably refusing to award cable franchises to competitive entrants. The Notice of Proposed Rule Making (NPRM) seeks to further the FCC's interrelated goals of enhanced cable competition and accelerated broadband deployment and is responsive to recent initiatives by Verizon and AT&T to provide competitive video services.

In the NPRM, the commission tentatively concluded that the underlying section of the Communications Act — Section 621(a)(1) — should be interpreted to prohibit more than just the ultimate refusal by an LFA to award a franchise. The FCC believes that it has authority under the act to ensure that local franchising processes do not present unreasonable barriers to entry for competitive cable operators.

The commission also tentatively concluded that any law or regulation of a state or LFA that causes an unreasonable refusal to award a competitive franchise is deemed pre-empted and superseded by Section 621(a)(1). For instance, local standards requiring build-outs in low-income areas on unreasonably tight schedules would be subject to challenge under the proposed rules. But the commission's rules would not restrict LFAs from requiring new entrants to provide a reasonable complement of public, educational and government access channels.

Harry C. Martin is the immediate-past president of the Federal Communications Bar Association and a member of Fletcher, Heald and Hildreth.



Send questions and comments to: harry_martin@prismb2b.com

target.



With digital network installations in progress, video service providers are taking aim at new services. But what will set them apart, best the competition and create a great return on network investment?

Localization on demand – it turns national broadcasts into local-casts by creating programming and advertising tailored to the needs of the region and locale – and eventually the individual – and delivered over existing bandwidth in real-time, on a mass-scale, on-demand.

Terayon is the leader in creating video solutions that enable content to be localized and delivered "on-demand" based on the regional and local interest of your customers. We deliver results to you where it matters most – on the screen and the bottom line.



The progression toward digital video standards

BY MICHAEL ROBIN

standard can best be described as an agreement between several parties and, consequently, as a compromise that restrains the freedom of the participants. Agreement to a standard indicates that the parties have certain perceived advantages that offset the limitations of freedom of choice.

Many telecommunications and broadcasting industries operate and prosper thanks to the existence of worldwide (as well as regional) accepted standards. They have a tradition of participating in standards bodies and usually assign their best personnel to help achieve uniform standards. In doing so, they are driven by their assumed role of public service providers.

Invariably, governments play a major role in the development of industry standards for telegraphy, telephone, radio and television. History shows that their involvement has both helped and hampered the creation of international standards.

The history of standards

1865: The first International Telegraph Convention agreement was signed. It harmonized the different systems used.

1885: The Telegraph Union started drawing up international rules for telephony.

1906: The first Radiotelegraph Con-

made responsible for drawing up international standards.)

1927: The Telegraph Union allocated frequency bands to the various radio services existing at the time, such as fixed, maritime and aeronautical, broadcasting, amateur and experimental.

1934: The International Telegraph

Many telecommunications and broadcasting industries operate and prosper thanks to the existence of worldwide accepted standards.

vention agreement was signed.

1924: The International Telephone Consultative Committee (CCIF) was created.

1925: The International Telegraph Consultative Committee (CCIT) was created.

1927: The International Radio Consultative Committee (CCIR) was created.

(The CCIF, CCIT and CCIR were

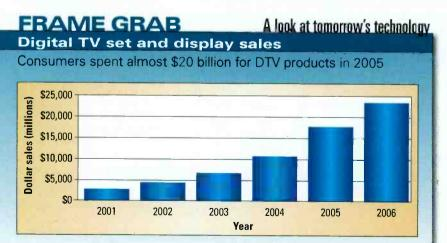
www.accessintel.com

Convention of 1865 and the International Radiotelegraph Convention of 1906 merged to become the International Telecommunication Union (ITU).

1941: The United States National Television System Committee (NTSC) developed the 525/60 NTSC television system, embodying such revolutionary concepts as negative video modulation, vestigial sideband transmission, FM sound and a multichannel frequency allocation. The original VHF channel allocation, with the exception of the removal of channel 1, has withstood the test of time, and in the 1950s, UHF channels were added. 1953: The second NTSC committee developed the NTSC-compatible color television system, a revolutionary application of frequency division multiplexing of chrominance and luminance information.

1956: The CCIT and the CCIF were amalgamated to the International Telephone and Telegraph Consultative Committee (CCITT).

Today: The CCITT is called ITU-T and the CCIR is called ITU-R. All



Source: Access Intelligence

(DConvergent Design

Introducing the Missing HDV Connection



The HD-Connect LE features either HD or SD output in a simple-to-use package. HDV Conversion has never been easier or more affordable.

HD-Connect LE Features

- HDV → HD/SD-SDI (with embedded audio and time code)
- 1080i60, 1080i50 (Sony/Canon);
 720p30, 720p25,
 720p24 (JVC)
- Simultaneous HD/SD-SDI, Component, Composite (SD), LTC, AES Outputs
- Unique HD or SD Video Output
- RS422 → 1394 or 1394 → RS422 Deck Control
- ASI (MPEG2 over SDI)
- Simple Operation
- \$1995







NOW SHIPPING

these bodies are operating under the umbrella of the United Nations. Other internationally recognized regional standards bodies are the European Broadcasting Union (EBU) and the Society of Motion Picture and Television Engineers (SMPTE). In the United States, transmission standards are regulated and enforced by the FCC. In Canada, the Department of Communications (DOC) regulates it. Similar organizations exist in other countries.

The international standards

After World War II, most of Europe adopted the 625/50 scanning standard. France adopted a high-definition 819/50 scanning standard, as did Belgium, Monaco, Algeria and Morocco. England retained the prewar 405/50 scanning standard. Both France and England later adopted the 625/50 scanning standard while retaining the alternate standards for the benefit of older TV set owners.

While the United States and other countries in the Americas recognized the need to have identical transmission standards and VHF/UHF channel allocations, Europe did not feel the need to have either a common scanning standard nor a common transmission standard.

In addition to several line standards, there were quite a few transmission standards in Europe — creating a nightmare of channel allocations. By the early 1960s, there were no less than three scanning standards and seven incompatible transmission standards in Europe.

With the advent of color television, the choices multiplied dramatically, as NTSC was chosen by 525/60 countries with the exception of Brazil; PAL was adopted by the majority of 625/50 countries; and SECAM was chosen by France (as well as former and remaining French territories), most of the East European (communist) countries (with the exception of Romania, the former Yugoslavia and Albania) and some Middle Eastern countries (such as Egypt, Lebanon and Iran).

CCIR Report 624-4 uses 33 pages to describe all these television standards. All these standards had in common was interlaced scanning and film aspect ratio (4:3). By the early 1980s, the French transmissions in 819/50 and the British transmissions in 405/50 were phased out. And currently, Europe shares a single SDTV scanning standard (625/50), two color standards (PAL and SECAM) and four incompatible transmission standards — a marked improvement.

Other industries, particularly the consumer electronics and the com-

ital sampling family known as 4:4:4, 4:2:2 and 4:1:1, with common sampling frequencies in the two standard definition scanning standards (625/50 and 525/60).

The dominant format is 4:2:2. The SMPTE 259 standard defines the characteristics of the bit-serial interface for 4:2:2 digital signals with a bit rate of 270Mb/s. A host of SMPTE standards relating to the new component digital technologies were subsequently developed.

The late 1980s witnessed the development of a new concept: the com-

In addition to several line standards, there were quite a few transmission standards in Europe — creating a nightmare of channel allocations.

puter industries, have in the past taken a different approach. Individual companies — or a group of companies — develop standards and offer them to the marketplace for use.

Typical examples include the competing Betamax and VHS consumer VCR formats and the non-compatible and non-standard component video signal levels of Betacam and MII as marketed in North America. Occasionally, these non-standards are offered to a standards body for ratification. Among the standards developed by the manufacturers and submitted to standards bodies for ratification was the composite digital (4f_{SC}) standard. The short-lived D2 and D3 digital VTR formats are based on this standard.

Standard success


In the early 1980s, an interest evolved in the standardization of studio digital signals. The first successful internationally accepted digital television approach was Recommendation 601 of the then CCIR. This concept consists of using time-division multiplexing of three digital component video signals — Y, C_R, C_B — for parallel or serial distribution. What resulted was a component dig-

pression of 270Mb/s signals by a factor of 25 to 35 while preserving the original picture quality. What resulted was the MPEG compression.

The majority of the MPEG-2 levels and profiles start with a 4:2:2, 10-bit component digital signal. The bit rate is reduced by using such methods as downsampling to 4:2:0, discrete cosine transform, requantizing, variable length coding, run length coding and buffering to achieve the constant bit rate required in transmission in a given RF bandwidth or variable bit rate, such as used in DVD recordings.

What resulted was the appearance of various digital video and audio compression schemes with application to recording and transmission of digital video. In tandem with the MPEG developments, there evolved a number of advanced digital modulation techniques resulting in superior bandwidth-saving transmission methods of digital audio and video. The result was the ATSC standard, which uses a 6MHz television channel to transmit a single HDTV signal compressed from 1.5Gb/s to a bit rate of 19.38Mb/s or several SDTV signals compressed and multiplexed into a bit rate of 19.38Mb/s.

Ikegami's HDK-79EC CMOS Camera: SHOOT TO THRILL In Any HD Format.



CMOS image sensors are now being incorporated nto many of Ikegami's popular broadcast cameras. These include the new HDK-79EC, a multi-format, full digital HDTV camera system, supporting both triax and SMPTE fiber camera cable. CMOS is a "new" technology with many advantages over traditional CCD image sensors, including the ability to create "any flavor" of HDTV image (progressive or interlace) while also achieving superior picture quality, a wide dynamic range, and no vertical smear. Each pixel of the CMOS sensor has its own amplifier so it can perform amplification on a pixel basis. CMOS sensors allow for smaller camera size (with drive, amplification and 14-bit A/D inside the sensor itself),

decreased power consumption, high-speed (fast frame-rate) capabilities, and multi-native format capabilities. CMOS imaging advantages are also available in several other new Ikegami cameras, including the new HDN-X10 EditcamHD, a tapeless HDTV camcorder, and the new HDL-40HS High-Speed HD box style camera, which can produce images at 1080/60p and 720/120p for slow-motion applications in conjunction with an EVS server.

Ikegami Electronics (USA), Inc. 37 Brook Avenue, Maywood, NJ 07607 East Coast: (201) 368-9171 West Coast: (310) 297-1900 Southeast: (954) 735-2203 Southwest: (972) 869-2363 Midwest: (630) 834-9774 www.ikegami.com Ikegami

Tapeless • Wireless • Seamless

So what's next?

The trend towards DTV 16:9 formats produced three line-scanning standards: 525, 750 and 1125 total

19.38Mb/s, which could not accommodate progressive scanning with an uncompressed bit rate of 3Gb/s when using MPEG-2 compression. The ap-

new technology into consideration. Interestingly, Europe, which was late in migrating to HDTV, now has the advantage of new and highly efficient MPEG4 technologies. Stay tuned!

More efficient MPEG-4 technologies allows the compression of a 3Gb/s 1125 line progressive scanning signal into a 19.38Mb/s bit rate with an excellent picture quality.

Michael Robin, a fellow of the SMPTE and former engineer with the Canadian Broadcasting's engineering headquarters, is an independent broadcast consultant located in Montreal. He is co-author of "Digital Television Fundamentals," published by McGraw-Hill and translated into

lines per picture. The 750 line standard specifies progressive scanning. The 525 and 1125 line standards may use progressive or interlaced scanning. The refresh rates are based on film rates (24Hz) or power line frequencies (50Hz or 60Hz) at nominal or NTSC-friendly rates. Until recently, the ATSC-compearance on the market of more efficient MPEG-4 technologies allows the compression of a 3Gb/s 1125 line progressive scanning signal into a 19.38Mb/s bit rate with an excellent picture quality. The technology is available at competitive costs as demonstrated by DirecTV, which is in the process of migrating from MPEG-2 to MPEG-4 to carry all the present and future HDTV programs.

The ATSC would do well to take this

Chinese and Japanese. Send questions and comments to:

michael robin@prismb2b.com



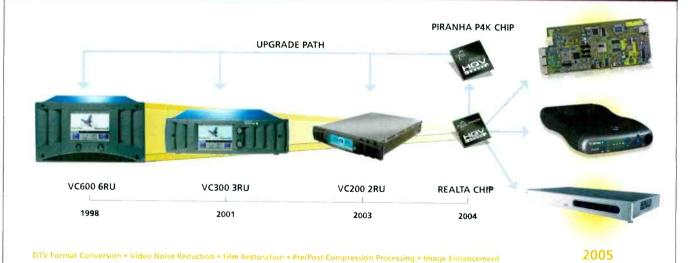
The second edition of Michael Robin's book may be ordered directly from the publisher by calling 800-262-4729. The book is available from several booksellers.

stricted to interlaced scanning due to the ATSC transmitted bit rate of

patible 1125 line standard was re-

TERANEX + SILICON OPTIX =

- World Class Video Processing & Scaling
- High Quality, Low Cost Products
- Continual ASIC Advancements
- · Long Term Value



Teranex - U.S.A. 7800 Southland Blvd. Suite 250

Orlando, FL 32809 Tel: 407-858-6000 Fax: 407-858-6001 www.teranex.com



Future Proof Solutions







Networking tutorial:



BY BRAD GILMER

hese days, almost all computers are networked in one way or another, whether it be through a conventional wired network, wirelessly or over a dial-up connection. In order for the computer attached to the network to send and receive packets, the computer must have a unique address.

of the ISO 7 layer network model. Layer 1 describes the network hardware — the characteristics of the data transmitters and receivers; whether the network is optical, wireless or wired; and so on. Layer 2 describes how to organize bits to be sent over a particular network — Ethernet, ATM or token ring, for example. Layer 3

In order for the computer attached to the network to send and receive packets, the computer must have a unique address.

Many years ago, when programmers wanted to write a program that made use of a connection between two computers, the programmers would not only write the application they were concerned with, but also they had to write low-level code to access the networking hardware. I once worked on a project to develop one of the first network-based automation systems. The network drivers were an integral part of the application. If you changed the network card, you had to rewrite the automation system program. This approach worked, but it created a monolithic program that incorporated all of the nuances of a particular networking card into the application itself. Clearly, this was not an optimal situation.

Application programmers needed something that would isolate them from the rapid changes that were occurring in networking technology. The solution came in the form of a layered approach to networking.

Network layering

Figure 1 shows a simplified version

deals with organizing groups of computers into discreet networks and how computers on those networks are addressed. Layer 4 formats data from an application into datagrams and describes behavior of the network under error conditions.

The layered approach allows engineers to change out hardware at layer 1 and replace the software at layer 2 without having to completely rewrite the application that is using network services.

MAC and **IP** addressing

Interestingly, in the case of Internet Protocol (IP) over Ethernet, two addresses are required. The first is the layer 2 Ethernet MAC address, and the second is the layer 3 IP address. In Ethernet applications, each card is given its own unique 48-bit MAC address. This address is permanently assigned to the card when it is manufactured. (Security note: In some cases, this address can be changed or spoofed.) The MAC address takes the form nn:nn:nn:nn:nn, where

nn can be either a number or letter from a to f. An example of a valid MAC address is 00:09:6b:8d:79:96. Blocks of MAC addresses are assigned to a manufacturer by the Institute of Electrical and Electronic Engineers. Within that block, it is up to the manufacturer to ensure that each address they assign is unique. Therefore, the MAC address above can also be written IBM_8d:79:96 because IBM has been assigned the block of MAC addresses beginning with 00:09:6b.

Layer 2 addresses provide positive identification of a particular computer. But they cannot be changed and provide no way to organize computers into groups or networks. The MAC addresses of computers in an

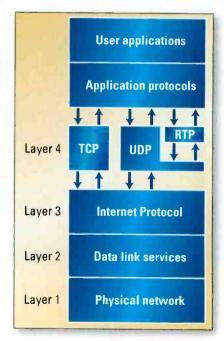



Figure 1. This simplified network layer model illustrates the separation of networking functions from the applications they serve.



Largely covered by water

engineering department will be entirely random. For a router on the network to know whether a particular packet was destined for a local computer or for a computer on the Internet, the router would have to store the MAC address of every computer both locally and on the Internet — an almost impossible task.

The solution to organizing computers into groups or networks is provided by layer 3 of the ISO model. In this layer, machines are identified by network address, and this address can be set by the user. TCP/IP is the most commonly used networking protocol today. IP addresses are written in dot notation, with four numbers between 0 and 255, separated by periods (e.g., 127.0.23.41).

An engineer can assign a group of computers to a logical network, sometimes called a subnet, by assigning them addresses within the subnet range (e.g., 127.0.23.0 to 127.0.23.254 with a subnet of 255.255.255.0). Layer 3 allows the network designer to clearly identify a group of computers that belong together. It also allows routers and switches to forward packets to other switches without having to know the exact location and route to the destination computer.

Where do you get IP addresses?

If you are building a network and you are free to assign your own IP addresses, how do you know where to start? Fortunately, some of the decisions have already been made for you.

In the early days of the Internet, developers realized they needed documents to describe how the Internet functions. These documents are known as a Request for Comments (RFC). Currently, there are thousands of RFCs relative to TCP/IP and the Internet.

A good reference concerning RFCs is www.rfc-editor.org. One particularly helpful document is RFC 1918, which defines IP addresses for private networks. This document sets aside three blocks of IP addresses solely for private networks — IP addresses set

```
D:\WINNT\System32\cmd.i
                                                                                                                        _ | D | X
    Votracert www.cisco.com
 Tracing route to www.cisco.com [198.°33.219.25]
       a maximum of 30 hops
           15 ms
                          16 ms
                                        16 ms
                                                  68,155,202.1
   2 3 4 5
           16 ms
                          15 ms
                                        16 ms
                                                  209. 49.96.65
                                                  209. 49.96.158
           15 ms
                          16 ms
                                        16 ms
           16 ms
                          15 ms
                                                   209. 49.96.238
                         15 ms
           16 ms
                                                  0.so-1-0-0.GW12.ATL5.ALTER.NET [157.130.76.237]
                                                 0.so-0-0-0.XL2.ATL5.ALTER.NET [152.63.80.6]

0.so-1-0-0.TL2.ATL5.ALTER.NET [152.63.85.225]

0.so-1-2-0.TL2.SAC1.ALTER.NET [152.63.10.114]

0.so-7-0-0.XL2.SJC2.ALTER.NET [152.63.113.22]

POS1-0.XR2.SJC2.ALTER.NET [152.63.56.142]

192.ATM6-0.GW5.SJC2.ALTER.NET [152.63.48.81]
           16 ms
                         16 ms
                                        15 ms
           15 ms
                         16 ms
                                        16 ms
           78 ms
                         78 ms
                                        78 ms
                         78 ms
   9
           78 ms
                                       94 ms
           78 ms
                         78 ms
 11
12
           78 ms
                          78 ms
           78 ms
                          78 ms
                                       94 ms
                                                  ciscosys-gw1.customer.alter.net [65.208.80.242]
 13
           78 ms
                                                 sjce-dirty-gw1.cisco.com [128.107.239.89]
sjck-sdf-ciod-gw2.cisco.com [128.107.239.102]
www.cisco.com [198.133.219.25]
           78 ms
                         78 ms
 15
           79 ms
                         78 ms
Trace complete
```

Figure 2. Shows an example of the path across the Internet from a computer in Atlanta to Cisco Systems located in San Jose, CA.

aside for use inside a facility. The IP addresses you use and the subnet you select will depend on the number of PCs and network devices you plan to install. (See last month's article for a discussion of subnetting.)

It is important to note that private IP addresses are unroutable, which means they cannot be projected onto the Internet. If you want computers on the local area network (LAN) side of an Internet gateway router to be able to access the Internet, you will need to use a router that can perform Network Address Translation (NAT). NAT will automatically translate the source address of packets sent from a LAN computer to the WAN address of the Internet gateway. Your Internet service provider normally assigns this public IP address.

Anyone on the Internet can access the gateway by typing in the IP address. The NAT built into the router allows workstations inside your organization to access the Internet, but the actual IP addresses of the individual workstations are never projected onto the Internet. The LAN network interface on the Internet gateway will be entered as the gateway address for all devices on the LAN. All packets with network addresses that are not part of the LAN will be sent to the gateway address

of the Internet router and on to the Internet.

For example, if you are at a workstation on a LAN and attempt to visit www.cisco.com (IP address 198. 133.219.25), the computer looks at the IP address, sees that it is an address that is not on the local network and forwards it to the gateway. The router then looks at the address and continues to forward it on its way to Cisco. You can actually see this process by entering the traceroute command on a computer. (See Figure 2.) Enter "traceroute www.cisco.com" on Mac OSX and Unix systems or "tracert" on Windows machines. The number of hops will vary depending on the route from your computer to Cisco.

There are many facets to the subject of network addressing. We can only just touch the surface in the space available in this column. If you would like to learn more, go to your favorite Internet search engine and type in "network addressing." You will find a number of excellent articles and tutorials on the subject.

Brad Gilmer is president of Gilmer & Associates, executive director of the Video Services Forum and executive director of the AAF Association.





West End, London

Broadway

ive Cone

Show

eaters

Sports Events

Reliably covered by Sennheiser RF wireless

You can always rely on Sennheiser wireless microphone systems, wherever you are in the world, whatever task you face, even under the most hostile conditions. As one of our customers puts it, "Sennheiser RF works where others fail". So call on Sennheiser for the most comprehensive RF wireless product portfolio worldwide—with microphones of every sort, a wide range of accessories and custom-made "specials". Get assistance from our global RF support team and find complete system solutions for every broadcast, stage or theater production, including the only true solution for multichannel applications. Our equipment is upward and downward compatible, ensuring that Sennheiser always remains a worthwhile investment. www.sennheiser.com

Integrating HD and SD video and audio

BY JEAN-CLAUDE KRELIC

critical issue in the successful deployment of HD services is the management of content with different aspect ratios and effective audio processing. Naturally, the complexity of format issues is dependent on the scale of HD operations at a facility, but these signal-processing challenges are typically faced by all HD facilities.

Aspect ratio conversion

Broadcasters working with both HD and SD need to maintain separate HD and SD output paths, while also broadcasting the same content on both channels. While most new material will be acquired natively in HD, broadcasters will continue to receive some SD material in both 16:9 and 4:3 formats. You also need to still work with your 4:3 formatarchived material. Efficiently handling all these different aspect ratios has become a major issue for many broadcasters.

Dealing with a mix of aspect ratios on a daily basis involves multiple challenges if the broadcast output is to be of the quality today's viewers expect. In the past, broadcasters would select one aspect ratio conversion (ARC) and use that format at all times. This practice often led to the postage-stamp look or other undesirable effects. To overcome this, broadcasters must use the appropriate ARC for the HD content in order to maintain the shape of an image and avoid cutting out key elements of the picture.

To address this challenge, broadcasters use automation and traffic systems, which allow operators to specify the ARC format for each piece of content. This setting can be recalled

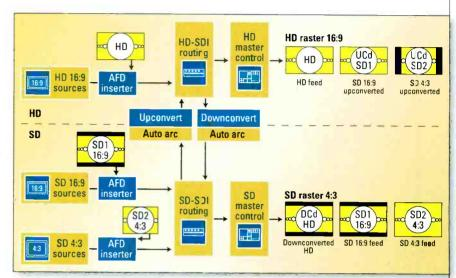


Figure 1. Aspect ratio control with AFD in a hybrid family

by the output conversion card for the HD and SD signal paths.

While the automation system determines whether the ARC works for the station output, it doesn't apply to other parts of the facility, such as the studio, online editing suite and ingest area. What's more, the addition of all of this information to the automation system brings greater

complexity to the playout process. And because it relies on multiple operators to enter the correct ARC information, it opens the door to errors and playout using the wrong ARC format.

To solve this issue, Miranda Technologies developed a new standard, "Image Formatting Information — Active Format Description (AFD),

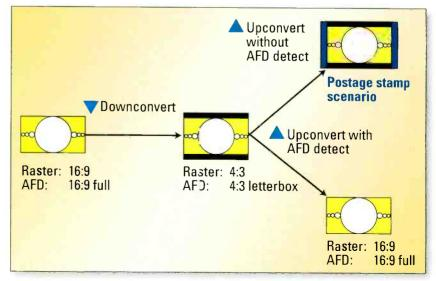


Figure 2. AFD for sequential up- and downconversion

Bar Data, and Pan-Scan," to identify the different source ARC types and automate all these conversions. This standard has been proposed to SMPTE and currently is undergoing evaluation. (See Figures 1 and 2 at left and Figure 3 on page 35.)

In HD and SD signals, the AFD information is inserted into the vertical ancillary data, and it identifies not only the raster (4:3 or 16:9), but also the video signal's ARC type, whether that be 16:9 full screen, 16:9 with black pillarbox, 4:3 full screen, 4:3 with letterbox, etc. In SD, the user can also apply the modified SMPTE RP-186 standard to identify the ARC type of the material. Because this information becomes part of the video signal, it is maintained as material moves throughout the broadcast facility.

AFD information can be inserted by different devices, in-

The audio-processing challenge for multiformat, HD/SD installations is significant.

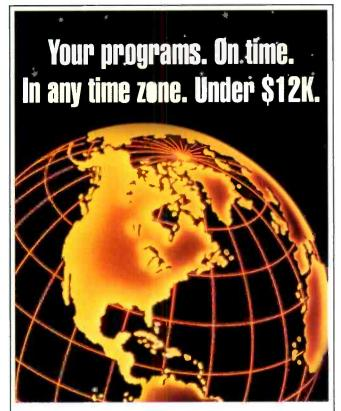
cluding the frame sync; incoming-feed cards; up-, downand crossconverters; or simply by an AFD flag-inserter card. Every signal that comes into a station can be flagged, either automatically or manually. With up-, down- and crossconverters, the flag is inserted automatically during the conversion.

Once this identifying information is included in video content, it can be used by the conversion card to perform the appropriate ARC automatically. The broadcaster need only predetermine the look that is wanted for an up- or downconverted signal, and all converter cards using the AFD information will be able to apply the appropriate conversion without station automation or manual intervention. Another key advantage to this solution is that the up-, down- or crossconverter card will do the ARC change automatically on a frame-by-frame basis, thus ensuring frame-accurate performance.


Preserving audio metadata

The audio-processing challenge for multiformat, HD/SD installations is significant. Broadcasters need to provide a stereo output (LoRo) or a Pro-Logic (LtRt) output for the SD signal, along with a 5.1 or 2.0 signal fed to the AC-3 encoder for HD broadcast as Dolby E, AC-3 or simply as discreet audio as part native HD content. The key challenge here is to maintain and apply audio metadata across the broadcast plant.

Working with 5.1, Dolby E or AC-3 audio always involves handling associated metadata, which includes such information as the type (e.g., 5.1, 2.0, 2+2+2+2), dialnorm values, dynamic range and other details defining the signal. Metadata must accompany the video signal because this information allows the home viewer's



Model 2470 Broadcast Time Delay



360 Systems' new Broadcast Time Delay lets you create delays from 20 seconds to more than 24 hours — enough for any time zone on earth. Now, get outstanding image quality, 4 channels of audio, and all VBI lines at far lower cost than video tape or a traditional server.

Model 2470 Features

- Outstanding image quality
- MPEG-2 video, 4:2:2 Profile, 30 Mb I-frame
- Embedded audio, AES/EBU and +4 analog
- Composite and SDI video
- RAID-5 disk array, easy drive replacement
- Captures all VBI lines
- Includes frame synchronizer
- Frame-accurate long-term operation
- Operates with or without genlock
- Easy-to-set user interface, non-volatile settings

The new 2470 Broadcast Time Delay sets a new standard for technical excellence with the reliability you need for 24/365 operation. For more information, visit www.360Systems. com, or call us at (818) 991-0360 to discuss your requirements.

360 Systems BROADCAST

www.360systems.com Voice: (818) 991-0360 Fax: (818) 991-1360

Copyright 360 Systems @2005.

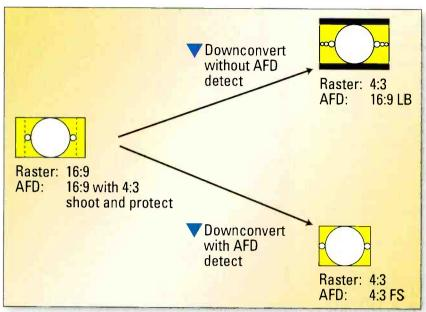


Figure 3. AFD for downconversion

AC-3 decoder to react properly and provide the right sound effect at the right moment.

Until recently there were no effective means of maintaining metadata inside a plant without a Dolby E or RS422 interconnect. Miranda Technologies has worked with customers and other manufacturers to develop a standard that will enable carrying of metadata in the ancillary space of the HD-SDI signal. It was logical to embed the audio into the HD-SDI signal, so why not embed the audio data as well? By allowing broadcasters to carry this metadata throughout their facilities, this solution expands the opportunities for producing material with 5.1 audio.

Downmixing and upmixing audio

The preservation of audio metadata is critical to up- or downmixing audio signals. Although more material is produced with 5.1 audio, broad-

available — particularly given the need to provide 5.1, SAP and descriptive video. In an eight-channel server system, for example, there is no room for a stereo pair.

To overcome this obstacle, broad-casters can implement a stereo-coded downmix from the 5.1 audio. (See Figure 4.) The stereo-coded output allows home users with a Dolby surround decoder to enjoy sound separation for multiple audio channels. Downmixing is also used throughout a broadcast facility for dubbing purposes and to provide an audio sample similar to the sound experienced by home viewers watching the broadcast in SD.

While a basic stereo downmix is relatively easy, a stereo-coded output gets a little bit complicated. Using only the 5.1 audio with the metadata simplifies the audio scheme. When the audio is still 2.0, the device performing the downmix must auto-detect that the signal is 2.0 and deliver a stereo-encoded signal with the appropriate metadata. When no metadata is avail-

While a basic stereo downmix is relatively easy, a stereo-coded output gets a little bit complicated.

casters still need to provide the SD output with a stereo or stereo-coded signal (Dolby Pro Logic I or Pro-Logic II). Some broadcasters can carry both a 5.1 and a stereo signal, but others simply don't have enough channels

able, the device must be able to generate a default value for 2.0 metadata to be sent with the audio.

With the move toward 5.1 audio, some broadcasters would rather not carry 2.0, but they still want to have a 5.1 signal created from the 2.0 (stereo) signals. Transforming a stereo 2.0 signal into a 5.1 audio signal is called an upmix, and this function helps to create the sound effects desired. It simplifies the audio path and functions in a facility and delivers a higher-quality experience to the home viewer. Hence, the ability to create and manage high-quality up- and downmixes is also fundamental to successful HD plant operations.

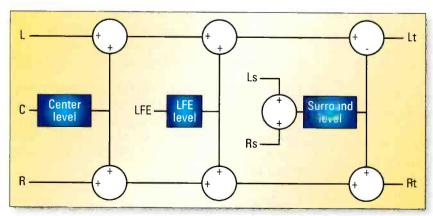



Figure 4. Creating an audio downmix

Jean-Claude Krelic is interfaces project manager for Miranda Technologies.





World-Class * Legendary Service * High Standards

The QuStream Group of Companies are committed to service excellence, because our reputation depends on it. We offer more than products — we bring value after the sale. You can count on our team to provide 24/7 support for your mission-critical operations. You can be assured that QuStream is passionate about customer satisfaction.

With a clear goal to earn your business, QuStream offers the most economical solution for broadcast, cable, and satellite, as well as production studio applications. Our approach focuses on innovation, not imitation, to provide you with outstanding performance at affordable prices.

Stay tuned, the game has just begun...





24 Woodbine Ave, Suite 16, Northport, NY 11768 Tel: +1 (631) 912-1301 • (800) 328-1008 Fax: +1 (631) 912-1302 www.pesa.com



3305 Breckinridge Blvd, Ste 118, Duluth, GA 3009 Tel: (770) 806-0234 • (800) 530-5542 Fax: (770) 806-0244 Www.foneldty.com









finds new speed

BY MICHAEL GROTTICELLI

hen the RAI, the American subsidiary of Italian public broadcast provider RAI Radiotelevisione Italiana, had outgrown its old, mostly analog facility, the decision was made to find a new location. For Michael Harabin, head of production, and Sal Paglia, chief engineer, it was a chance to learn from their previous, labor-intensive workflow and get it right this time.

About a year ago, they secured the top floors of a space formerly occupied by AT&T on the Avenue of the Americas in New York. From their location, RAI's signals would always be available to Rome headquarters, no matter what type of catastrophe might befall the area. The NOC is bulletproof. The building has four diverse video paths,

A need for speed

The company has maintained a North American news bureau in New York for more than 40 years, producing every type of story - from the

From this location, RAI's signals would always be available to Rome headquarters, no matter what catastrophe might befall the area.

including redundant fiber, for incoming and outgoing signals, and 24/7 operation is protected with three massive backup generators.

Gulf Coasts flooding to the New York City Marathon — from an Italian perspective. Recognizing increasing demands, Harabin and Paglia set out



RAI's main production studio features Sony BVW-550 digital studio cameras, while field acquisition is done with Sony XDCAM PDW-510 cameras.

to replace some of their tape-based systems with a shared storage network that would be robust enough to support five Italian networks (RAI 1, 2 and 3; RAI News 24; and RAI International), as well as other RAI subsidiaries.

With help from The Systems Group, RAI moved into a new, all-digital facility in June 2005, while continutive and get stories to Rome faster.

The result: a production workflow design that has fostered a closer synergy among the journalists, producers and production staff. They have more communication and collaboration on stories than ever before. Now when they do live remotes for late-breaking events, getting a journalist on the air takes as little as 10 minutes. In most

The result: a production workflow design that has fostered a closer synergy among the journalists, producers and production staff.

ing to operate from the old facility in midtown Manhattan. The complete changeover occurred about a month later. The idea was to replace all the sneakernetting and yelling down the hall in search of videotapes with an IT-centric system that would enable editors and producers to be more produc-

cases, stories are produced in New York within an hour and sent to Rome for insertion into a larger newscast throughout the day.

The new newsroom

RAI's legacy facility had a tape room for recording news feeds and

Design team

RAI

Michael Harabin, head of production Sal Paglia, chief engineer The Systems Group

four linear A/B suites, two of which were combo control rooms for the two studios. Feeds were recorded in groups of four decks, each to provide copies to those involved in creating the programming, resulting in time-consuming duplication and stacks of tapes everywhere. The new facility reduces RAI's reliance on videotape, though it is not gone from the workflow completely.

The digital newsroom, based on Grass Valley digital news production systems, features the ability to prepare and organize media and materials in a highly efficient manner. The facility includes Grass Valley Kayak DD video

Affordable CHANNEL HD VIDEO SERVER

Broadcast Time Delay Commercial Insertion Live to Air Playback Sports Slow-Mo VTR Replacement





MCS-HD Multi-Channel HD Video Server 2 record & 2 play independent video channels

System Compatibility

- HD-SDI, SDI input and output
- P2, VDCP, Odetics and GFI control
- Compatible with leading automation systems
- Automated playback via our ListMaker software

Reliable and Upgradeable Design

- Lower cost 2 channel configuration available
- Dedicated video hardware platform
- External RAID5 storage
- Redundant power supply

Multi-Channel HD Video Servers start at \$30,900 Multi-Channel SD Video Servers start at \$9,900





production switchers, Concerto series routers with an Encore control system, NetCentral monitoring software, and Kameleon and Gecko modular products.

The new space boasts one linear edit room, five NLE suites, two production studios, control rooms (which are often shared via fiber), an anbuilding for added flexibility. This includes a panel on the roof to provide a panoramic backdrop for stand up stories. There are also two POV cameras inside the newsroom.

Faster field to finish

Footage is shot with Sony XDCAM PDW-510 camcorders, and every producer has an XDCAM PDW-1500

Broadcast service panels, with audio and video connections, have been installed at strategic locations throughout the building.

nounce booth, a radio interview studio, graphics workstations, a master control area and a machine room. There are also three incoming satellite feeds and a CBS NewsPath server with plans to add CNN as a news source in the near future.

Cat 6 fiber connections allow reporters to review segments from their desks. And broadcast service panels, with audio and video connections, have been installed at strategic locations throughout the

compact deck on his or her desk. The XCDAM systems' use of proxy files speeds up the process of selecting desired shots, creating a rough EDL and getting them into the edit suites for conforming and finishing.

Once footage comes from the field, editors, working on Grass Valley NewsEdit XT NLE systems, have instant access to those materials via NewsBrowse software at 16 seats. This enables editorial decisions to be made quicker and stories to contain more elements, making them more well-rounded than they would have been from RAI's previous location.

The new facility includes five NewsEdit XT systems, two NewsEdit LT field laptop systems, 200 hours of NAS storage, 1000 hours of low-browse storage, four M-Series intelligent digital video recorder (iDVR) servers (supporting eight channels of ingest and eight for playout), an ingest station and a smart bin server.

Using the iVDRs and eight potential channels, the staff can record six simultaneous channels, leaving two for redundancy. The clips are sent to the smart bin server. Within a minute, refresh begins transferring files to the NAS for use by the NLE editor workstations. Finished sequences are pushed to the iDVR or NewsQ Pro for scheduled playouts, or used as roll-ins for live feeds to Rome. For major breaking news, RAI can go live to three networks with three different journalists at the same time.



At RAI, signals are managed with Grass Valley Concerto routers, controlled by Encore software, to get signals to the proper destination at the proper time.

Storage to go

The biggest challenge for RAI is managing storage and moving clips between online and offline storage. For now, this process is carried out manually, but it will become more automated as time goes on. Finished stories, raw footage and B-roll images are archived on the same XDCAM optical discs used in the field.

Ending uncertainty

When RAI set out to build a dream facility that would support its wideranging production needs, there were a lot of uncertainties. How would the technology work within an SDI infrastructure that included some tape? How soon would the staff get up to speed on the new technology? And how much would it improve the news creation process?

The RAI staff shouldn't have worried. The end product has delivered on the promise it held during preliminary planning sessions and has made RAI more productive, which is exactly what the team was after.

Michael Grotticelli regularly reports on the professional video and broadcast technology industries.

Technology at work

Grass Valley

Concerto routers with an Encore control system

Kameleon and Gecko modular products

Kayak DD video production switchers

Profile XP Media Platform servers

M-Series iVDR

NAS system

NetCentral monitoring software

NewsBrowse software NewsEdit XT and LT NLEs

NewsQ Pro news playout

Pinnacle F/X Deko CG

Sony

Betacam SP VTRs BVW-550 Studio cameras XDCAM PDW-510 camcorders XDCAM PDW-1500 compact decks



Fiber-optic advancements

BY JOE COMMARE

tics has made it possible to achieve far greater signal capacity than was ever possible when the technology was first introduced in the late 1970s. But while fiber optics is not fundamentally a complex subject, the rapid, sometimes uncoordinated development of the industry has unnecessarily increased the level of complexity. The existence of some 80 different connectors and all sorts of fiber types speaks to this trend.

In addition, thanks in part to the increasing popularity of bandwidth-heavy HDTV signals and to lack of foresight, early fiber installations are already overwhelmed and being tasked to handle far more signals than they were built for. From this quandary has emerged more cost-effective electrical and optical signal multiplexing techniques that allow us to get more signals onto less cores while facility managers and broadcasters

find ways to pull in more glass.

Now that the fiber-optic industry is beginning to mature, there is a greater need for manufacturers to dedicate effort to identifying what methods work best in broadcasting applications and move toward developing techniques that reduce the artificially elevated level of complexity. An industry-wide adoption of the same

on cable types, fiber counts and connectors that allow the availability, durability and compatibility that you, as remote broadcast engineers, demand.

Wavelengths and multiplexing

For many years, data transmissions over fiber networks used the same 1550nm wavelength that telephony

With the advent of coarse wavelength division multiplexers, it's now possible to send eight signals down a cable solely within the 1300nm window.

fiber cabling and connectors will make it easier for mobile broadcasters to have access to compatible equipment, maintain spare parts reserves, find qualified technicians and ultimately keep the equipment clean and working. Paramount to this is settling companies also use. The 1550nm optical window is attractive in telephony applications because it propagates well over long distances, and cables tend to be permanently installed. However, in the far more demanding operating environment of remote broadcasting, this operating wavelength has been less than ideal when using single-mode fiber cables because it is more susceptible to losses from tight corners and microbending — small bends at the microscopic level that create additive optical losses along a given cable length. But, of course, as soon as we make a sweeping statement like that, new fiber

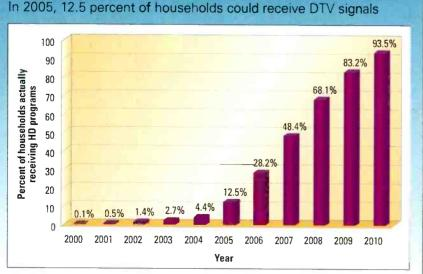
In contrast, 1300nm window wavelengths are more stable, making them better suited for use in mobile broadcast fiber installations. The 1550nm wavelength would not have been used in these applications if not for one reason: the need to optically multiplex multiples multiples gignals onto a single strand of fiber. Because the 1550nm and 1310nm wavelengths don't

technologies promise to overcome

these limitations.

FRAME GRAB U.S. DTV reception

A look at the consumer side of DTV



Source: CEA

www.ce.org




NVIDIA Quadro® FX 4500 SDI by PNY, featuring NVIDIA® PureVideo™ technology, is THE INDUSTRY LEADING graphics-to-video solution for broadcast and video professionals DELIVERING THE HIGHEST QUALITY uncompressed SDI video, enabling direct connection to broadcast equipment.



Key Features:

- Fully programmable NVIDIA Quadro graphics board
- Uncompressed 8-bit, 10-bit, or 12-bit SDI
- · SD, HD, and 2K Support



For more information and where to buy NVIDIA Quadro by PNY, visit www.pny.com/quadro



www.broadcastengineering.com





Telecast Fiber Systems' four-core MX expanded beam plug and receptacle is a standard for harsh environments.

interfere with each other while in the glass, both can occupy the same fiber strand without problem, allowing networks to double up on the number of signals that can be sent down a fiber.

With the advent of coarse wavelength division multiplexers (CWDM), it's possible to send eight signals down a cable within the 1300nm window. If we then add eight more wavelengths ranging up to the 1550nm window, our signal payload increases.

Connector advancements and cable core counts

There are many different connector types available. But just like restaurants in New York City, the good ones flourish and the bad ones don't last long. For single fibers, the ST has offered the best combination of durability and cost for many years. The fact that it looks a lot like a BNC makes it a favorite among broadcasters. But patching lots of STs together in long fiber runs is not efficient, so we set out to find a multi-core connector that was tough and relatively foolproof. The Delphi hermaphroditic connector, in four- and 12-core counts, was an easy choice. The SMPTE committee thought so too, making it a standard for harsh environments.

Now, more than a decade later, the pin and socket design of the Delphi is being supplanted by the even more advanced expanded beam connector technology that uses lenses flush with the mating plane so that there are no longer recesses that can trap dirt and other contaminants. These MX connectors promise even higher performance, tool-less cleaning, easy maintenance, smaller size and, ultimately, lower cost. They will be available in two- and four-fiber configurations.

Fiber core counts are also a critical consideration when building your system. The trick is to design in enough cores to cover your requirement and still have capacity for some spares and/or redundancy while incorporating connectors that are reliable and maintainable. For trunking applications, we created configurations using 12-fiber cables and connectors. But with the emergence of CWDM, we now can easily transport more signals on less cores. So, standardizing on two- and four-core fiber cables with hermaphroditic expanded beam connectors offers a solution that dramatically reduces costs and complexity.

Pulling the pieces together

New fiber technologies combined with new connectors and advanced electronics are making remote broadcasting jobs easier. Further standardization on the use of CWDM with two- and four-core expanded beam connectors for additional redundancy will boost the ability of fiber optics to support a high volume of signals while eliminating the limitations that previously plagued high-bandwidth signal transport over copper. Once these elements are accepted on a wide-scale basis — and incorporated into existing and future systems and rental inventories — we will all benefit with quicker setups and strikes; easier cleaning, maintenance and troubleshooting; more efficient signal transport; and significantly less expensive repairs in the event of unavoidable cable damage. This translates into fiber-optic systems that are better, faster and cheaper. As the fiber-optic industry continues to mature, the push for standardization on best-of-breed solutions will fundamentally benefit all broadcasters.

Joe Commare is vice president of sales and marketing for Telecast Fiber Systems.

extremence performance

The new XR video modulators and demodulators offer wild capabilities.

DM240 XR DVB-S/S2 Modulator

- 30% Bandwidth Savings
- 1-250 Mb/s QPSK/8PSK/16QAM
- Gigabit IP/HISSI/ASI/G.703
- Upgrades to S2 and higher speeds





HE4000 HD and SD Encoder

- HD & SD Encoding Simultaneously
- Up to 5 Stereo Audio Pairs
- Available internal DVB-S2/S Modulator
- 1-160 Mb/s with built-in color Monitor

DD240 XR DVB-S/S2 Demodulator

- 30% Bandwidth Savings
- 1-250 Mb/s QPSK/8PSK/16QAM
- Gigabit IP/HISSI/ASI/G.703
- Upgrades to S2 and higher speeds





HD4000 HD and SD Decoder

- Selectable HD or SD 4:2:2 or 4:2:0
- Supports BISS and Embedded Audio
- Available internal DVB-S2/S Demodulator
- Color Video Confidence Monitor

Phoenix: 602-437-9620 San Diego: 858-805-7000 U≺: 44-1420-540233 Singapore: 65-6225-4016 B∌ijing: 86-10-65831975 Latin America: 561-487-7972

RADYNE



www.radn.com NASDAQ: RADN

FINDING YOUR CUSTOMERS:

The multichannel newsroom

BY DAVID SCHLEIFER

t's mid-afternoon and your viewing audience is at work. They've heard there is a bad storm coming but have no TV access. Will they be able to access your latest report from their work computers? At the same time, a busy executive is in line at the airport and wants to check last night's sports highlights. Can he do this with just a cell phone?

In both of these situations and in many more, viewers are looking for alternative sources for information. They can't wait for the scheduled nightly television broadcast. In most cases, they will look for familiar sources — the sources they trust — if they can find them.

In today's age of digital instant gratification, broadcasters need to have a vehicle to deliver late-breaking stories to their viewers — anywhere and at any time. Broadcasters have an opportunity to make a wider range of content available to a larger audience, provided they have the tools.

Eliminating the barriers between you and your audience

Not so long ago, the only way to get rich media content out to consumers was over the air or via cable. When Internet arrived, dial-up connections made it difficult to deliver compelling and competitive content. This has changed. With more than 60 percent of U.S. homes connected to high-speed Internet connections and even higher numbers in other countries, more people are experiencing the full potential of the Internet, with fast access to text, pictures, sound and video.

And we now see a push to cell phones and other personal wireless devices. The rollout of 3G phone networks such as EV-DO promises bandwidth that is comparable to what viewers can get at home. The bottlenecks are disappearing rapidly.

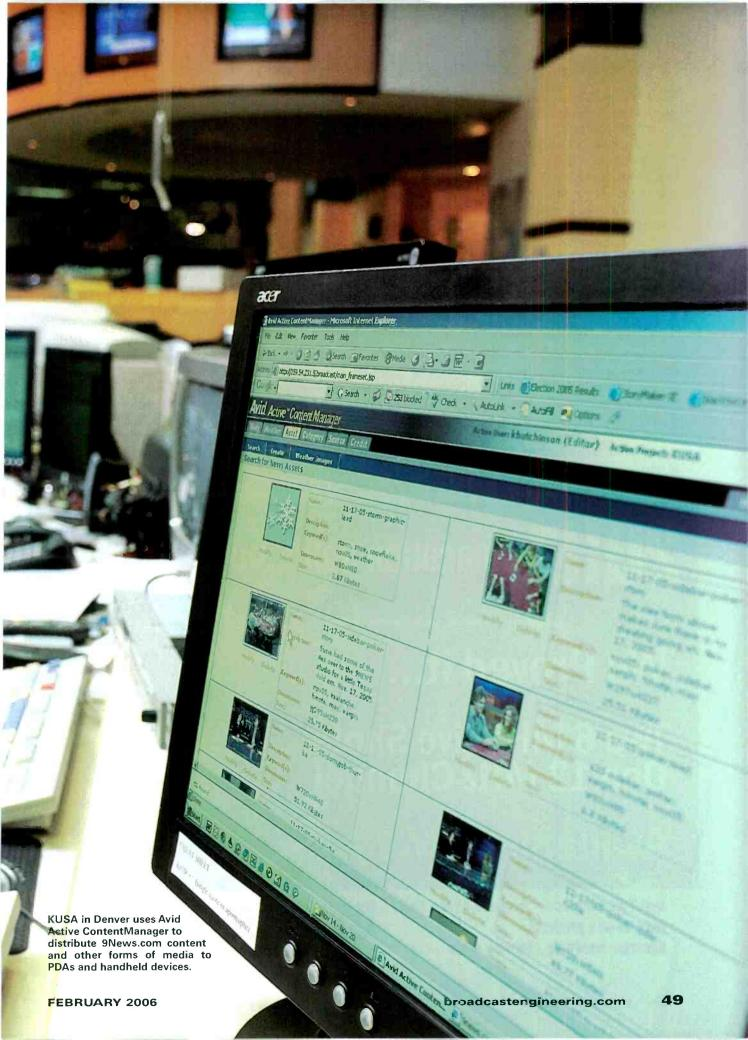
Anticipating the technical challenges is critical to implementing and managing multichannel distribution. When broadcasters design a newsroom, there are several factors to consider that can make the process simpler and more cost-effective.

One of the most important issues is workflow. Publishing in a multichannel newsroom requires many things to happen in parallel. As obvious as this seems, broadcasters need to take a hard look at what this means. Systems need to allow for all of the feeds and raw material to come in from the field in high resolution for efficient on-air broadcast management.

Systems also need to allow simultaneous transcoding of media for the Web and other delivery destinations. In fact, systems need to support multi-user access to media so

In today's age of digital instant gratification, broadcasters need to have a vehicle to deliver late-breaking stories to their viewers — anywhere and at any time.

FEBRUARY 2006



FINDING YOUR CUSTOMERS

that a Web producer can choose and edit content at the same time as the 6 p.m. news producer.

The foundation is a real-time shared storage solution and flexible, scalable bandwidth. Starting with an underpowered media network will quickly limit what you can do and potentially cost thousands of dollars to rectify.

Focusing on the Web is a good way to reach your audience. There are several different ways to push content to the Web. One way is to take an on-air broadcast and simply stream it out to the Web simultaneously. All this requires is to feed a copy of your onair signal to a streaming server. While this is a good way to deal with breaking news, watching TV is a passive process whereas finding information on the Web is a proactive process.

Users on a station's Web site are more likely to look for stories that are of interest to them. If they have logged on to search for a particular piece of information, they will not want to sit around and wait for it in the middle of a half-hour broadcast.

An alternative to streaming continuous content is to chop it up, segment the stories and make all or some of them available as individual packages. This is a better approach, especially when accompanied with text to help users decide on the relevance of the story they are about to view.

The challenges and choices

To decisively win the battle for viewers and get more hits on the Web, broadcasters need to put as much care into what content makes it to the Web as they do in working out their on-air product. The formatting of something shot and edited for SD or HD programming will likely be unusable by the devices consumers may be using in the future. Imagine a gorgeous

panoramic vista edited and formatted for a 60in HD screen. Now imagine that same picture on a cell phone display — accompanied by mismatched audio capabilities.

But there is still an opportunity here. That executive in the airport is the perfect target for a preview or version of a story that he or she can watch as soon as they get home. You can lead them to follow the story either on the Web or on that big 60in screen.

The keys to success lie in repurposing the same story in several different ways: delivering short, targeted information to mobile devices; offering in-depth research and background information on the Web; and broadcasting graphically arresting images to the big TV screen.

But how do you do all of this without tripling your staff? The answer is in the centralized bandwidth your infrastructure can provide. At its core,



Don't just replace - upgrade to the best!

Easy-to-use products
Superior warranty / service plans



BROADCAST MICROWAVE SERVICES, INC.

12367 Crosthwaite Circle Poway, CA 92064 U.S.A. www.bms-inc.com Tel: +1-858-391-3050 Toll Free (U.S.): 800-669-9667 Fax: +1-858-391-3049 E-mail: dept100@bms-inc.com



You expect more from your channel branding.

WE KNOW.




VertigoXG

Channel branding has never been more critical to your broadcast ratings. You need a flexible, powerful branding engine that delivers everything your GM demands: automated promos and snipes, headline crawls, weather and stock tickers, EAS, Amber Alerts, sponsor logos, school closings... But your current channel branding engine isn't up to the task. Take the VertigoXG challenge and change what you expect from a branding engine.

Key Features	Your System	Vertigo XG	Vertigo XG
Video Formats		V	SDI or HD/SDI inputs with A/B switching in a single or dual channel configuration
Format Conversion		Ø	HD/SD cross conversion with VxScaler module
Audio		V	AES - 16 embedded and 8 discrete stereo channels
Graphics Layers		V	Unlimited layers for multiple animations, tickers, crawls, and DVEs
Clip & Graphic Formats		V	Support for MOV + alpha, AVI + alpha, WMV, MPEG, DV, DivX, plus over 150 image file formats
Video Bypass		V	Auto-detect bypass on hardware, power, or software failure
Station Integration		V	Integration with MOS newsrooms, station automation, and traffic with full as-run logging
Data Support		V	Drag & Drop data linking from databases, spreadsheets, web & live data feeds
Reliability		V	Up to 1 TB internal RAID with redundant power, networking & fans
Future		V	SD-HD field upgradeable

VERTIGO X MEDIA we know graphics







Avid's Active ContentManager lets broadcasters manage and publish video, audio, graphics and text to Web, wireless, ITV and other IP-based distribution points. It collects content from multiple sources to form a consistent online presence.

your system should be designed to support multiple simultaneous workflows in order for you to manage multiple simultaneous channels of output. Today, new tools and technology are emerging that let broadcasters leverage the same content-gathering and content-creation efforts across Internet-based channels.

If you ask your staff to just "get it done" without giving them the right tools to do the job, they will fail. A single Web producer can focus on his or her audience, select appropriate material, reuse what is produced for air, edit out what doesn't fit, send off transcoding jobs to the proper

systems, and publish all of this to the Web and other devices extremely efficiently — as long as he or she has access to all of the right media all of the time.

The minute he or she has to wait for tapes, re-digitize them at Web resolutions and wait before being able to view them, there's going to be a problem with getting the news to viewers on time. If the Web producer doesn't have real-time access to the material, you will likely need to hire several more people to manage peripheral tasks. And in the end, you will never get the flexibility to repurpose content to fit alternative

FINDING YOUR CUSTOMERS

channels and deliver added value to consumers. The system you build for your newsroom will determine how effectively you can leverage other methods of distribution.

Everyone can help

Another key to getting the job done well with few people is getting everyone to help - even if they don't know that they are helping. If the copy from the newsroom computer system can make it to the Web seamlessly, then your writers will have helped the process. If the shot selections that your editors, journalists and photographers make as they cull material for your top story are also available to your Web producer, then they have all helped that Web producer focus on the best material. The result: When the Web producer quickly needs alternate shots or more background material to publish, it will be at the ready.

You can also focus on training people to work in ways that allow others to leverage what they are doing. For example, teaching your teams to select and identify additional good shots, alternate sound bites and background information will also help differentiate Web and on-air material.

Additionally, using tools that make sharing and reuse easy will make the process less intimidating. If the tools offer integrated functionality and are easy to use, you can rely on a wider group of people to do the job — as opposed to a workflow that requires your news producer to be an expert in Web publishing tools, sophisticated NLE systems, asset management systems and more.

While we all know the Web is here to stay and we can see the interest in delivering media to cell phones and other devices, we can't predict what the future will bring. We can, however, predict that it will require us to leverage the same core content, brand and effort to every new opportunity.

We need to make sure that our systems are agile, allowing us to change direction in the future. Technologies may come and go, but the cost of

CALREC BROADCAST SYSTEMS

THE EVOLUTION OF BROADCAST AUDIO PRODUCTION

The System Plus platform represents a new milestone in facilities which are now avai able across the Alpha, Sigma and Zeta range.

Sigma System Sus offers broadcasters a wealth of upgraded specifications. A new programmable monitoring system provides greatly expanded monitoring options and new colour TFT metering enables user defined metering schemes to be individually memorised. Also new is the provision for SNMP reporting to an external network for sophisticated status reporting

SIGMA

Up to 64 channel/group faders Up to 120 equivalent more channels Automatic redundancy or PSUs, DSP and control processors

All cards and panels are hot-swappable Comprehensive colour TFT metering


Fully configurable monitoring with full-user profiles can monitor up to 112 different sources at any one time

Console operates independently of PC

Console and racks boot from power on in less than 20 seconds Full control system reset in less than 15 seconds with no loss of audio

8 stereo or mono audio groups 12 auxes 24 IFB / multitrack outputs 4 main stereo or 5.1 surround outputs Simultaneous LCRS, stereo and mono





COMPATIBLE WITH #YPP NETWORKING

South and Mid West States: North East States and Canada Western States:

Tel: (615) 871 0094 Tel: (212) 586 7376 Tel: (818) 841 3000

Email: ischaller@audiospec.com

Email: ericj@red:woodweb.com Email: dsimon@studioconsultants.com

Find out why the world's biggest broadcasters trust Calrec with their most crucial creative decisions at www.calrec.com

Contact: Calrec Audio Ltd, Nutclough Mill, Hebden Bridge, West Yorkshire, HX7 8EZ, UK Tel: 01144 1422 842159 Email: enquiries@calrec.com Web: www.calrec.com



For the fast-paced news and sports world, one logging tool is up to the task:

OmniBus OPUS News Logging



With fast, one-button-press news logging, user configurable events buttons, and intuitive on-screen control of live and pre-recorded feeds, the OmniBus OPUS News Logger gives you tools for critical logging functions as the story is happening. Add to that the robust capabilities for recalling, sorting, and accessing materials, and it's really everything you need. You can easily capture key frames to rapidly build story boards, reviewing and filtering logged events. Zero in on the most logged periods and quickly create shot lists, review them, and export to craft editors.

Fast, intuitive news content management . . . integrating and enhancing your news operation.

See the range of OmniBus products available for newsrooms now at:

www.omnibus.tv

+1 303 237 4868

Make an appointment to see us at NAB in booth SU2983

FINDING YOUR CUSTOMERS

experimentation should be low, A recent example is podcasting. Will viewers develop regular habits like downloading podcasts of their favorite content? CBS is betting that they will and has started offering podcasts of the evening news.

Bandwidth and business models

No one is better prepared to leverage all of today's available bandwidth than the broadcaster. The real expense is in gathering, sorting and disseminating the news and other content. Once these costs have been assumed, there are cost-effective ways to add new distribution channels.

Broadcasters are in a powerful position because their brand adds tremendous value. Viewers are more likely to trust a familiar station, logo, personality and identity.

Today, the business models are shaping up in two ways. The first is to resell content on other channels. Sprint and other companies are launching payto-view services for TV programming on their mobile devices. Many manufacturers are producing handheld video devices. Time will tell whether this is a fad or market-driven trend. It is difficult to see how consumers will shift to paying for content that they are getting for free over the air or as part of their cable package.

The second way to benefit from making your content available in multiple places is not only to sell more advertising based on increased viewers, but to drive those viewers where you want them to increase the value of your brand. If, by delivering content to

cell phones, you drive viewers to your newscast, then you will win in both places. But if the content on the phone means that the viewer no longer needs to tune in to the television broadcast, then you will need to extract the same revenue from that viewer on the phone as you do over the air. Broadcasters have to think about how to deliver bandwidth-appropriate content and promotions in order to offer a richer, more complete product.

Desire, demand and delivery

Broadcasters are in a powerful position because their brand adds tremendous value. Viewers are more likely to trust a familiar station, logo, personality and identity. All of these components have value regardless of how the content is delivered.

As the Internet becomes a viable alternative to on-air sources, broadcasters are seeing a growing shift of focus as viewers are moving from the TV set to the computer throughout the day and relying less on scheduled newscasts. Broadcasters need the desire to deliver their content to a broader audience — a desire that is often driven by the need to make up for a loss of viewership.


If broadcasters shy away from new distribution channels, they will find that others will quickly take their place, offering content and eventually building brand identity and awareness with customers. Cable is a good example of this, with new names and entities created to fill a void, mainly because there was a demand for content that was not being filled. CNN and Nickelodeon are examples of programming streams that were created when the traditional networks and Disney were limiting their involvement with cable when it was taking hold. The bottom line: If you don't do it, someone else will!

David Schleifer is vice president of broadcast and workgroups for Avid Technology. The views expressed in this article do not necessarily represent the views of Avid Technology.

Demand More.



Demand More. Expect More. Get More.





Demand More.

First, we took some of the brightest minds in meteorology, and put them in the same room with supercomputers. Once the numbers were crunched and the models were run, hyper-local forecasts of unprecedented accuracy became available to the broadcaster. BAMS' 96-hour model runs are the most accurate, credited with saving countless lives during the 2005 hurricane season. Along with the wealth of forecast data BAMS delivers, there's also our exclusive Air Quality model. This kind of technology should be in your weathercast. And BAMS is the only place you'll find it.





Expect More.

Speed. Agility. Performance. While these are words more typically associated with fast Ferraris or the latest jet fighter, we find they work for Baron Doppler radar, too. Because it's time to expect more from this weather center workhorse. To that effect, no other vendor offers the leadership in Doppler design that our radar division does. Field-proven in broadcast television, overseas markets and the US military, Baron's live radar systems come backed with years of design experience. Superior accuracy and speed are at your command. We'll blow your expectations away.





WxWorx

Get More.

Why did heavyweights like Garmin, Rockwell Collins, Cessna and XM Satellite Rad o choose to work with us? Because they knew they could get more with WxWorx, our mobile weather company. But there's more to the story than that. After all, it was our innovations in the broadcast arena that opened the doors for WxWorx. Now, your trust in us is repaid in the form of unprecedented value. In fact, some clients have saved literally hundreds of thousands of dollars. Funny how things always come full circle.





Demand More. Expect More. Get More.

it's time to expect more from your weather vendor. But we bet you didn't expect this. Baron Services is the only complete weather company, providing winning weather solutions like the all-encompassing VIPIR system—a one-box solution for 365 days of weather, whatever they bring. Sensors, radar, forecasting, storm tracking—everything comes to you from one vendor, at an unprecedented value, and supported with exceptional service. Your viewers deserve this. You have the right to demand it for them. Do you want to win weather? Then this is where you have to be.

The Only Complete Weather Company

Four Companies in One More than just the biggest weather company.

It's not that we don't enjoy being the biggest guys on the block. But the most important thing about Baron Services' unique "Four Companies in One" structure is how it lets you beef up your weather presence while saving money.

Our live graphics and sensors, instant alerts and storm tracking are simply the best in the industry. Then there's Doppler radar, advanced forecast modeling, mobile weather - you name it. Only Baron Services provides the only Complete Weather Solution.

It's more than the convenience of getting all your weather from one trusted source. Over the past few years, we have helped our customer stations save literally hundreds of thousands of dollars.

Superior technology. Superior value. It's finally okay to expect more from your weather vendor.


The Only Complete Weather Company





WxWorx







Produced in Partnership with



The NAB Broadcast Engineering Conference is the venue where industry leaders provide the largest, one-of-a-kind resource for professional technical education in the world. Strengthen your competitive advantage in the rapidly changing broadcast environment with cutting-edge techniques and smart solutions designed to inspire and innovate.

Choose from over 24 sessions offering new and expanded content on the hottest broadcast engineering topics, all designed to expand your expertise with opportunities to network with your industry peers.


This year's must-attend conference will arm you with the knowledge for success. Register Today!

Opportunity x 3— the NAB Broadcast Conference Package includes the NAB **Eroa**dcast Engineering Conference, the NAB Broadcast Management Conference and the NAB Business, Law and Regulation Conference.

A Conference Program of



CONFERENCES: APRIL 22-27
EXHIBITS: APRIL 24-27
LAS VEGAS CONVENTION CENTER
LAS VEGAS, NEVADA USA
WWW.NABSHOW.COM



SPECIAL

REPORT) G A WEATHER CHANNELS

PETER LEVY

s the quest for additional advertising dollars and the pressure on operating margins continues throughout the broadcast industry, the digital revolution has created new opportunities for generating revenue. The FCC has mandated the move to the digital spectrum, thus enabling broadcast stations the ability to air additional programming channels.

In today's model, stations are typically airing their primary signal on their D-1 (primary digital channel) in HD format. The station's primary signal in HD format uses approximately 14Mb of the available 19Mb of the allocated digital bandwidth. This leaves approximately 5Mb of bandwidth for use by additional digital channels (D-2, D-3, etc.). A standard-definition SDI channel will use approximately 3Mb, uncompressed bandwidth.

Additional channels, at a relatively low cost, were primarily available to cable companies in the past. The broadcast industry now has the opportunity to air additional local programming channels and generate additional revenues using their allocated digital spectrum. One of the best opportunities lies in building a local weather channel. A weather channel requires minimal bandwidth, therefore allowing plenty of opportunity for other new revenue-enhancing channels.

Research has shown that viewers want instant access to live weather information and local forecasts. Stations that provide it first will secure their position as the dominant weather leader in the market. A station's weather presence will be further enhanced through the additional programming channel, increasing the visibility of both its on-air staff and local newscasts.

Most broadcast stations have tens of thousands of dollars of weather computers in their weather centers and a weather team, all generating content 24 hours a day. They spend tremendous amounts of money on their local weather brand and programming, so local weather channels seem a natural programming outlet for a station's digital spectrum. By cross-promoting the station's digital local weather channel, the station can retain viewers to its weather brand 24 hours a day, thus keeping its viewers from turning to other sources for their weather information.



DIGITAL WEATHER CHANNELS:

Generating revenue with a local digital weather channel



KTUL Tulsa





WPRI Providence



WZZM Grand Rapids

Building a local weather channel can create extra revenue for stations.

Broadcast stations now have the opportunity, on their digital spectrum, to create their own programming without being beholden to their network affiliate, thus retaining 100 percent of the programming control and revenue generated. This may be a little more work initially, in the long-

tal weather channel products available today from various vendors, including WSI, Weather Metrics, Weather Central and AccuWeather. All of these systems are tied to the weather data feed provided by the vendor, except Weather Metrics, whose system is on an open platform and non-vendor specific for

Broadcast stations now have the opportunity to create their own programming without being beholden to their network affiliate.

term, however, the return should be optimized, and the programming will always be 100-percent controlled by the local station. By retaining the programming control, the station will benefit by having the ability to modify its programming to meet the changing needs of its viewers while optimizing revenue.

Types of programming

How are stations addressing this new opportunity and what type of programming are they airing? The stations that have taken the plunge into a second digital channel have used a variety of programming. In one model, NBC is offering its affiliates the NBC WeatherPlus programming product, which combines national content generated by NBC with local cut-ins.

Local weather channels have been operating in several markets for more than 10 years. Most of these channels have been analog-based and have been broadcast in conjunction with local cable companies. With the advent of the digital spectrum, local weather channels are a natural progression for a station's digital bandwidth.

Once the station has created its own programming channel, then it must comply with FCC requirements for closed or open captioning, severe weather notification, children's programming, etc. The station must also take into consideration how to incorporate commercial spot insertion and billing when creating a doit-yourself system.

There are several off-the-shelf digi-

weather data. The systems have, to different degrees, the ability to extend the station's branding through customization of the on-air presentation.

As you consider the off-the-shelf systems, make sure they have the flexibility that your station requires. Flexibility will give your station the longevity and ability to adapt as your market needs change.

As the digital channel matures, you will want to update the programming wheel to reflect more information and different types of information. The Internet is a big resource for content, so you want to make sure your system can take advantage of all of the new Internet protocols and data feeds, such as RSS, XML, CAP, severe weather, etc.

Automation

Automation is the single most important factor at the station level. Engineering and IT resources are being cut, and during severe weather, your weather team does not have the time to change programming of the digital channel.

Some of the systems being aired today require full-time staffs to operate; this will dramatically cut into the station's return and viability of succeeding. Systems that are fully automated and robustly supported by their vendors are required to ensure the highest probability of success in your market.

Integration of your new digital programming channel with other station equipment is a critical factor in determining the automation and flexibility of the systems

you are considering. If the new system can "talk" with the station's existing systems, you expand the capability and flexibility of what you air and how robust your presentation will be.

Vendor considerations

When doing your homework, ask the vendor what additional equipment may be required to create an on-air presentation like the DVD presentation that it showed you. Better yet, ask the vendor to visit your station and do a demonstration of an actual live operating system at the station, like the one you will be purchasing.

By seeing a demonstration, you will see exactly how the equipment works and the complexity of the system. DVD presentations look great, but they will not show you how the system actually operates. With most vendors, your station has the ability to decide what programming airs in a pre-configured, programming wheel.

A few questions you might want to ask your vendor if you are considering a 24-hour local weather channel are:

- Does the system have the capability to record a short weather segment?
- Does the system have a severe weather, Amber Alert, school closing and crawl system built-in?
- Can we cut to our live signal and simulcast during severe weather coverage?
- How do we insert commercial spots?
- Does the system create a billing log for the spots that run?
- Can we put our live, local weather Internet sites in the presentation?
- Can we automatically schedule different programming wheels for different times of the day without shutting down the system?

Summary

By using existing core production and transmission capabilities, stations will generate new revenue through additional digital channels and cable partnerships. By selecting a system that integrates commercial spots, various logo placements and weather network location sponsors, the station can customize the promotional capabilities of the system, thus enhancing revenue.

Investment in an automated weather channel system that capitalizes on your station's current look, staff and branding will create a high-quality local digital programming channel. This will satisfy the FCC's demands for local digital programming, while generating additional revenue at a low cost of production.

If stations find the right combination of products and services, they will be able to optimize their return on investment and generate a profitable, new revenue source with their digital channel programming.

Peter Levy is president of Weather Metrics.

Broadcasters Trust Telecast Fiber for ALL their Fiber Optic Needs.



ADDER and ADDER II

Whether you need analog audio, AE\$, intercom or even A-D and D-A signal conversion, there is an Adder system ready to handle any audio challerge. Up to 256 channels per fiber, at 24-bit resolution, with optical redundancy for quiet, reliable sound.



SHED/HDX and COBRA

For Triax and hybrid cabled cameras, we have solutions to liberate you from your Feavy copper. SHEDs eliminate your costly hybrid :ables on HD cameras, while Cobras replace triax on HD or SD camera systems...with ten times the distance.



VIPER I / SIDEWINDER

For 14 years the Viper and Sidewincer have supported ENG/SNG applications around the globe. The reel-mounted Sidewinder and Viper Musse Shell are immediately familiar as the workhorse systems that have proven themselvas in the most extreme conditions...day in and day out.



VIPER II

With small "throw down" modules that can be converted to rack mount, the Viper I is an expandable system that grows with your facility. Modules range from video: do the the to ordice HD/POV, for incredible flexibility using simple building blocks.



COPPERHEAD HD/SDI

Our camera-mounted CopperHead makes light work of a wide range of applications, from news coverage to digital cinematography. Turn your ENG camera into a remote production camera, and avoid the cumbersome, expensive triax backs and base stations.



DIAMONDBACK II

Picking up where its predecessor left off, the DBII new offers 8 channels of broaccastquality NTSC/PAL video on each wavelength. With optional audio and CWDM technology a huge Lackbone can be implemented on a single optical core.



Save time on your event production schedule. On a single lightweight cable we support all your broadcast signals from the field and the booth to the truck. From Telecast, the leader in fiber for television broadcast production.




(508) 754-4858

All products mentioned herein are trademarks of Telecast Fiber Systems

www.telecast-fiber.com

SAVING ENERGY

in on-air studios




BY CHARBEL FARAH

very building manager, especially in the broadcast industry — and particularly in post-production — is continuously on the lookout for new ways to cut energy costs. With energy prices being what they are right now, assessing the energy efficiency of a facility makes good business sense. Given the fact that utility bills for on-air studios and support facilities can easily reach thousands of dollars per month, saving even a few hours of HVAC and lighting per day translates into substantial annualized savings. These savings can help avoid budget cuts in other more painful areas.

PLATINUM.

The dawn of a new era in routing.



Platinum™. The router you've been waiting for.

Processors

Servers

Editing

Graphics

Digital Signage

Test & Measurement

Monitoring & Control

Master Control & Branding

Management Software

Networking Equipment

H-Class* Content Delivery Platform

TV & Radio Transmission Systems

Large routing was due for a shake up, and Platinum delivers. High-density, compact systems – 256x256 in 15RU, 512x512 in 28RU. Routing of any signal – video and audio, from analog to HD, all in the same frame. Exceptional serviceability. Extraordinary pricing. The latest technology.

Then Platinum goes a step further:

Unprecedented Reliability

- Distributed control system that eliminates potential single point of failure
- Eight signals per I/O module limits number of signals affected by any one module
- Redundancy that extends from power and control all the way to complete signal paths

Superior Control & Monitoring

- Multi-level access security and customizable alarm management
- Support for real-time CCS™ and SNMP protoccls and our new NUCLEU5 user-configurable, real-time control panel



And that's just the beginning. Platinum's innovative, future-proof design anticipates feature additions that will render traditional core routers obsolete. So revolutionary, it's almost unfait to call it a router.

Enter the new era in routing. Learn more at broadcast narris.com/platinum.

Canada +1 800 387 0233 | USA East +1 800 231 9673 | USA West +1 888 843 7004 | Latin America +1 305 512 0045





Utility bills for on-air studios and support facilities can easily reach thousands of dollars per month, so saving as little as a few hours of HVAC and lighting per day can translate into substantial annualized savings.

The process of analyzing potential energy savings can be disarmingly simple, even if the means to realize those savings are not usually as straightforward. Monthly energy

costs can be determined by the following formula: (consumption kWh/day) x (hours of operation per day) x (365 days/year) x (1year/12months) x (cost \$/kWh).


Next, determine the energy savings that could be achievable by reducing the use of HVAC and lighting. Based on the above equation, the energy savings can be obtained by replacing the hours of operation by the

The biggest culprit for high-energy costs in a studio setting will always be the HVAC system.

number of hours that can be saved by turning the HVAC and electrical systems down.

Cutting down HVAC costs

The biggest culprit for high-energy costs in a studio setting will always be the HVAC system. This holds particularly true for older facilities that do not have energy saving features or means, such as a variable air volume (VAV) system, direct digital



The most capital-intensive method for HVAC savings is the installation of a cogeneration plant, which involves the simultaneous generation of electricity and use of waste heat to drive a chiller and boiler. Photo courtesy Paul Turang Photography.



NASA Lifts Off With Euphonix


NASA has installed a 64 fader System 5-B audio mixing system to handle audio from the shuttle and space station communications, mission commentary, media feeds, Presidential and VIP hcokups, and audio from the various NASA operations centers together with audio for NASA TV.

euphonix.com



digital emotion

©2005 Euphonix, Inc. All rights reserved • 220 Portage Avenue • Palo Alto, C3 94306 Phone: (650) 855-3400 • Fax: (650) 855-0410





These HVAC systems are installed next to the temporary broadcast facilities at the 2006 Winter Olympics in Torino, Italy.

control (DDC), heat recovery units, etc. Thus, these older facilities have to rely on a constant volume system and manually regulate studio temperature during the various production stages.

Given the fact that the average one-hour live-audience show requires up to four hours of preparation time, it's easy to see how converting a constant volume HVAC system to a VAV system could significantly cut down on energy use, depending on the size of the facility and the capacity of the HVAC system.

Implementing automation, such as DDC, can also play a major role in maximizing energy savings. Such an automated system allows the user to properly plan and control the space temperature in addition to the lighting.

That could be easily achieved via a control integration system. Control integration may include HVAC, lighting, security and other building systems. Overall, studio managers could save between 15 percent and 20 percent on utility costs, depending on usage.

There are three main ways to make a studio more energy efficient. The

Overall, studio managers could save between 15 percent and 20 percent on utility costs, depending on usage.

least expensive way is taking an already existing HVAC system and turning it into a VAV system.

The next best option for energy savings involves the installation of heat-recovery units that allow a facility to recover some of the energy that is being released back into the atmosphere in order to comply with code requirements. The air that is being exchanged for outside air is usually low temperature and large quantity air. Putting this air through an airto-air heat exchanger, heat pipe or enthalpy wheel presents a cost-conscious alternative to using compressors and chillers to bring the hot outside air temperature down to the desired room temperature.

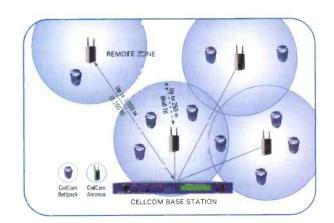
The costs of such a retrofit are low to moderate, depending on the type of facility, age of equipment and space availability. From a logistical point of view, such an undertaking entails converting existing systems and installing variable frequency drives, controls and a heat recovery wheel.

The third, but admittedly most capital-intensive method of saving energy, involves the installation of a cogeneration plant. Cogeneration by definition is the simultaneous



Cellcom 10 digital wireless intercom. Truly new, truly revolutionary. The first stand-alone wireless to offer small group person-to-person conversations among beltpacks.

- Complet programmability with up to six communications routes per beltpack
- The ability to remote and customize coverage area, and connect with two wired party-line and four digital matrix channels
- Ten beltpacks per base all license free, above the UHF television bands with no need for frequency coordination







Witness our award winning intercom technology at NAB 2006, Booth #C5119D, April 24-27, 2006.



Studios like KTLA Channel 5 News in Los Angeles typically use up 75W/sq ft for lighting compared to 1.5W/sq ft for the average office building. Photo courtesy Kino Flo.

generation of electricity and use of waste heat to drive a chiller and/or boiler that provides cooling and heating to a building.

Historically, it has been employed to generate energy for large-scale applications, such as industrial complexes, college campuses and hospitals, where there is considerable electricity usage. Today's changing economy and technology advances now make it a viable alternative so-

Complex dimmer systems are a viable option, with up to 60 circuits that would allow a studio operator to switch to many different lighting configurations.

lution for many other uses. An example of a small-scale cogeneration application is generating electricity on-site in a building to supplement utility-supplied power while also providing chilled water, heating hot water or domestic hot water for the building's domestic use.

An added benefit is the fact that several states, including New York and California, and many utility companies nationwide offer some financial incentives to install cogeneration facilities. However, for broadcast facilities, this tends to be the least-favored energy saving approach. The reason may be that studios mostly operate within leased spaces and thus tend to refrain from high-end, long-term investments.

Reducing lighting costs

Studios will typically use up to 75W/sq ft for lighting. Compare that to 1.5W/sq ft for the average office building, and it is clear that cutting down on even two operating hours of full lighting time can have a substantial impact on energy cost.

Automating lighting systems, changing light controls and adding different lighting options are all extremely effective means to significantly cut energy costs. For instance, installing adequate maintenance fluorescent lighting for use during preparation for a show will result in energy reduction by keeping the high-wattage studio lights off until the commencement of the actual show or taping.

In many studio designs, installing house light fluorescent fixtures with energy-efficient lamps help cut energy costs. The fluorescent lighting can be used during tasks that don't require spotlight level, such as preand post-work.

In other cases, complex dimmer systems are a viable option, with up to 60 circuits that would allow a studio operator to switch to many different lighting configurations.

Education is key

Proper use of automated control systems will allow lighting and HVAC use to be carefully scheduled, ensuring the entire studio isn't turned on during pre-production or the space is cooled for full-house use when only a handful of employees are working and that the spotlights are off.


But as is always the case with technological innovations, reaping the full benefits requires that these systems be used properly. All too often, facilities fail to realize the level of



Automating lighting systems and changing light controls are a couple ways to reduce energy costs. Photo courtesy MBDTV.

savings they expected due to lack of proper training. Staff must be educated on the systems in place and possess the discipline necessary to ensure the system functions at its optimal potential. Not only is initial training required, but also follow-up training sessions are necessary to refresh facility personnel.

Charbel Farah, P.E., is associate partner in the Los Angeles office of Syska Hennessy Group, a consulting, engineering, technology and construction firm that provides technical solutions in such areas as building system design, facilities management, energy management, technology consulting/engineering and turnkey design/build services.



Ahead of our time.

If your business depends on managing large numbers of quality video and audio signals, you've come to the right place. NVISION is the leader in HD, SD, and digital audio routing systems. By specializing in routing, we've developed the most innovative products and systems to flawlessly manage signals from point to point. And we do it more efficiently, reliably, and cost effectively than anyone else.

Since 1989, the biggest names in TV broadcast, entertainment and post production have trusted NVISION award winning technology behind the scenes to keep them years ahead of the times. NVISION's history of industry breakthroughs include:

THE FIRST synchronous AES router for audio, 1992 THE FIRST time code router with digital signal processing (US patent awarded), 1992

THE FIRST bidirectional machine control router with dynamic port management (US patent awarded), 1996

THE FIRST large-scale HD-SDI router (US patent awarded), 1998

THE FIRST integrated multichannel master control switcher and multiformat router, 2003 THE FIRST large scale digital video router small enough for mobile trucks, 2005

We firmly believe that the key to our success, and the high satisfaction of our customers — large or small — depenos upon our understanding of each facility's unique needs and budget. We always create a best-in-class routing solution that achieves your goals, even when others say it's impossible.

rk flowing flawlessly.





MOBILE TRUCKS

Does size matter? For mobile video production it's critical. That's why NVISION offers any size router, for any size mobile truck, in any format you need. NVISION builds the most reliable routers in the world, so even in the harsh environment of a mobile truck, you can depend on trouble-free operation when the pressure is on. And we protect your capital investment. To scale up, simply add more feeds or capability with front-serviceable modules. For the ultimate in truck routers, test drive the new NV8288. The smallest big router in the world, it houses an ultra high density 288×576 system in a 10RU frame just 12 inches deep. It supports HD and SD and expands to 576×576 in only 20RU. Low power consumption and front-to-back forced air cooling make it the perfect fit for your truck.

TELECOMMUNICATIONS

IPTV is challenging cable and satellite for a share of the pay TV market. Telecommunication leaders, like Verizon and KDDI in Japan, are ramping up for IPTV with NVISION's NV8256-Plus router. Its redundant crosspoint technology, recognized for high reliability and superior quality, is the obvious choice for backbone signal transmission and bandwidth provisioning. NV8256-Plus and NV5128 routing systems deliver error-free signal distribution for SDI, HD-SDI and composite video. They protect your installed equipment base and enable a cost-effective upgrade path that extends the life of capital investments. The NV9000 system provides a unified command and control environment with a uniform control layer distributed over secure VPN links. Deliver a quality viewing experience with precise and reliable transmission of content.

Count on local service and rapid response from real people.

Routing problems are like people: each one is unique. NVISION's customer service, support team, and world-class, third party system integrators are committed to helping you solve your technical problems, and getting you back on the air or in production as soon as possible. Located across three continents, we're ready with local support worldwide. At our Grass Valley, California headquarters, the service and support groups are located with engineering and manufacturing, giving you ready access to new product developments, the latest upgrades, and our in-house knowledge base.

For detailed product information

and technical specifications, visit our website. Then let us help you plan your next installation. Call our toll free number and talk to a real person who understands routing. Put NVISION behind the scenes and you'll always be ahead of your time.

1-800-719-1900 www.nvision.tv

ound the globe depend on us to keep the wo



LOCAL STATION GROUPS

How much will it cost for your transition to digital? Even if you think you can't afford it, DTV is now a legal requirement. NVISION will help you make the transition while protecting your investment in analog equipment. The NV5128-MC Master Control Switcher provides flexible support of analog audio and video, AES, SDI and HD-SDI input and output signal formats. It simplifies integration of analog and digital formats by combining routing and conversion in the same frame. Upgrade to HD-SDI or increase the number of channels of master control by simply adding modules to the frame. Multi-channel control and flexible panel delegation increase plant reliability, simplify distributed facility design, and reduce service and support costs. It's also the only master control system offering fully integrated Dolby E deceding with delay management for seamless handling of full 5.1 channel audio.

POST PRODUCTION

Your demanding post production schedules require efficient, multiformat, signal management. Join Ascent Media, ILM, Laser Pacific, Modern VideoFilm and a long list of prestigious studios that choose NVISION. The gold standard in routing systems and router control, NVISION helps you manage signals flawlessly and securely, regardless of complexity. Our video routers handle any data rate from 3 Mb/s to 1.5 Gb/s and manage all digital video formats inside one frame, simultaneously. With N-on-1 crosspoint redundancy, NV8256-Plus is a bulletproof 256 x 256 video router, field expandable to 512 x 512. Our digital audio routers handle AES, analog, and MADI signals, with a host of advanced features like full mono channel routing. For the ultimate in system power and flexibility, add the NV9000 router control system. Plug-in modules make upgrading and expanding easy — without the cost and pain of rewiring and recabling.




System longevity lowers your total cost of ownership.

Installing the intelligent and innovative NVISION routing and master control platform in your facility today paves an upgrade path for the future. Our philosophy is that DA cards are disposable, facilities are not. Our forward-looking designs leverage your investments and help you avoid costly replacements, recabling, or ground-up installations. You can expand capacity or upgrade capability quickly and cost-effectively with simple, front-plane module replacement. High product quality and strict control of manufacturing at our US headquarters ensure NVISION products continue running reliably, year after year.

The *smallest* big router in the world.





<u>NEW NV8288:</u>

the studio router built to go.

Size matters when it comes to mobile video production. As trucks get larger and more complex, the number of signals you must manage multiplies. Increasing the physical size of the routing system is not an option. So NVISION invented the smallest large scale router, two and a half times as dense as other routers. It offers the same high level of performance you've come to expect from NVISION's full studio routers. Yet we fit 288 x 576 in 10RU and 576 x 576 in only 20RU. Available configured with SD and HD I/O and Composite Outputs or any mix, these routers guarantee troublefree operation day or night, even in the harsh environment of a mobile truck.

Test drive the new NV8288.
Call us for a demo at
1-800-719-1900
Or visit
www.nvision.tv
to learn more.

NVISION

Moving pictures and sound around, perfectly

125 Crown Point Court Grass Valley, CA 95945

DO Dolby E



Why broadcasters and studios ar

Ascent Media scovery Modern VideoFilm **Moving Picture Compan** LaserPacific Game Creek Comcas

NFL Films



BROADCAST NETWORKS


Are all your eggs in one basket? A centra ized broadcast operation center (BOC) improves efficiency. Yet it significantly increases the impact of a system failure. The NV8256-Plus, with patented redundant crosspoint technology, provides affordable, error-free video routing that protects you from single point failures. Major networks worldwide depend on NVISION synchroncus audio and HD-SDI routers in their BOCs for 100% reliability and proven performance. Built-in system features such as integrated video encoders and decoders, MADI, and audio mono routing add significant value. With the NV5128-MC Master Control you have a complete, integrated path for program play-out in any format—analog, digital, SD or HD. You can easily upgrade by simply replacing modules. Rest easy. Your eggs are secure with NVISION.

Simplify HD with the ultimate in precision routing and master control.


For broadcast networks and post production facilities, error-free video and audio signal processing and distribution means faster installations, lower operations cost, and a nonstop HD viewing experience for audiences. NVISION pioneered, and continues to set standards for, serial digital HD-SDI routing and multichannel, mu tifofmat master control. We provide flexible control of all your program material, including Dolby E and Dolby Digital Audio. Dolby compatibility and well-managed signal flow ensure low-cost, robust video playout. Format independence and modular systems maximize plant flexibility and give you room to grow.

Moving pictures and sound around, perfectly.





JPEG image compression



he JPEG 2000 standard, finalized in 2001, defines a new image-coding scheme using compression techniques based on wavelet technology. Its architecture is useful for many diverse applications, including Internet image distribution, security systems, digital photography and medical imaging.

A lot of confusion exists as to what JPEG 2000 is and how it compares with other compression standards, such as MPEG-2, MPEG-4 and JPEG. With brief comparisons to other compression standards, this article highlights some of the often misunderstood and rarely mentioned potential benefits of JPEG 2000.

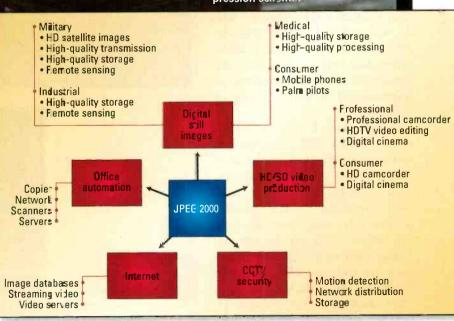


Figure 1. JPEG 2000 applications

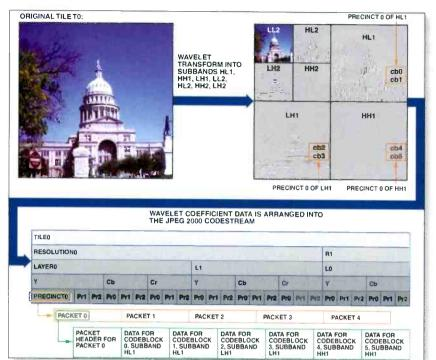


Figure 2. An image encoded with JPEG 2000 uses the wavelet transform to break the image into subbands and offer multiple resolutions.

Limited-bandwidth applications

When transmitting or storing picture information, compression must be employed to maintain picture resolution while making the best use of limited channel bandwidth. Compression is defined as lossless if full recovery of the original is available from the channel without any loss of information; otherwise, it is lossy.

Standards are required to ensure interoperability. JPEG 2000 provides for both lossless and lossy compression. As such, it lends itself to applications that require high-quality images despite limitations on storage or transmission bandwidths. (See Figure 1 on page 77.)

An important feature of systems based on JPEG 2000 is the ability to extract a variety of resolutions, components, areas of interest and compression ratios from a single JPEG 2000 code stream. This is not possible with any other compression standard, because the image size, bit rate and quality must be specified on the encode side and cannot be determined or changed on the decode side.

For example, a closed circuit TV (CCTV) security system can make use of this feature by sending a single

JPEG 2000 code stream over a low bandwidth network. High-res images can be stored on a hard disk drive, while several low-res images are displayed on monitors. The operator on the receive side can decide what information to extract from the single code stream that is sent.

JPEG 2000 is frame accurate. Every single frame of the input is contained in the compressed format. MPEG sys-



tems, on the other hand, reduce the amount of data through temporal compression. Temporal compression does not encode each frame as a complete image, therefore MPEG compression is not frame accurate. For this reason, legal issues restrict the use of MPEG compression in some security applications. To get around this problem, security system and equipment providers have had to develop their own compression schemes — or use the highly inefficient motion JPEG (M-JPEG) compression standard — in order to provide a compressed stream that contains every single field of the original. They can now use JPEG 2000 for new designs.

Internet applications

Progressive coding, another feature of the JPEG 2000 standard, means that the bit stream can be coded in such a way as to contain less-detailed information at the beginning of the stream and more detailed information as the stream progresses. This makes it ideal for Internet and network applications — especially with large images and low bandwidths — as the image can be seen instantly on the decoding side, even with low-speed networks or image databases. The lower subbands are

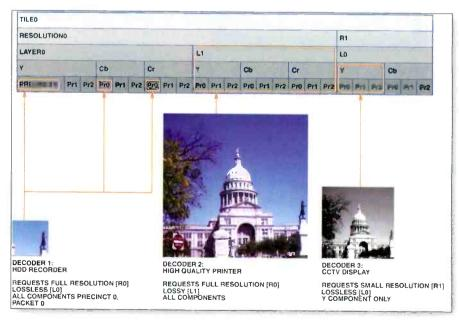



Figure 3. One JPEG 2000 stream can be received by several decoders and extracted at different resolutions.



ADC's Pro Patch™video panels

have long been recognized as the leader in video patching. Panels are available in a wide variety of configurations for rack sizes, jack types, and color options. The PPI series panels are the ideal choice for demanding professional environments:

- Durable welded-steel frames prevent bent, cracked and broken ears
 - Widest variety of jack types available including standard, midsize, and MUSA standard
 - Exclusive snap-over designations keep cards and windows in place and make changes easier
 - Durable molded ABS inserts prevent stripped screws and cracked inserts

Whether it's copper or fiber, ADC's audio, video and data products are built to provide unmatched performance and reliability, and all ADC products are backed by outstanding pre/post-sale engineering support as well as the industry's best warranty.

Contact us today and find out why ADC means "performance by design."



2x32 Midsize PPt Series Super Video Jack Panel Call today for fast delivery!

For a free copy of ADC's 13th edition broadcast product catalog, call 1.800.366.3891 ext. 20000. Or visit adc.com/broadcast.



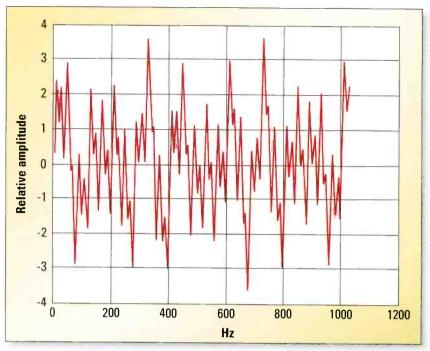


Figure 4. Input signal 1 containing frequencies A, B and C

shown first, and more detail is added as time progresses. Therefore, the picture becomes sharper and more detailed over time, and the entire image does not have to be downloaded before it can be seen.

With the low-quality image instantly available, the user at the receiving end can decide whether to view the picture in its fully decoded version or to pass it by and scan the next picture. Clients can view images at different resolutions or quality levels (compression rates), making them suitable for any transmission bandwidth, connection speed or display device. In addition, JPEG 2000 coding provides the option to zoom in or out on a particular area of the image or to display a particular region of the image at a different resolution or compression rate.

HD applications

At extreme compression levels, JPEG 2000 video starts to blur but is still viewable. MPEG or JPEG artifacts are much more disturbing to the eye, with the picture visibly broken down into small blocks at high compression ratios. The high image quality at medium-to-high bit rates; contents that contain a lot of motion and lack block artifacts; and high efficiency make JPEG 2000 ideal for such HD applica-

tions as digital cinema, HD recording systems and HD camera equipment.

Many applications require exact bitrate control, which only JPEG 2000 can provide. Exact bit-rate control is possible because an entire frame or field is transformed at once. It is then broken down into bit streams or code blocks that can be processed independently. This is in contrast to



the alternative of breaking the frame or field into 8 x 8 pixel blocks prior to transform (as is done with DCT systems), thus making exact bit-rate control impossible. The rate-control algorithm used in JPEG 2000 truncates each bit stream to meet a specific target bit rate, adjusting the truncation and requantization of each code block's data as required.

In addition to programming the target bit rate, the standard allows the user to specify a particular quality metric. In this case, the target bit rate will vary to meet the specified quality factor, as long as the performance does not fall below a specific peak signal—to-noise ratio (PSNR). The PSNR is an indication of picture quality comparable to perceived picture quality.

JPEG 2000 code stream

A given input image or part of the image (tile) is sent to a set of wavelet filters that transform the pixel information into wavelet coefficients, which are then grouped into several subbands. (See "Web links" on page 86.) Each subband contains wavelet coefficients that describe a specific

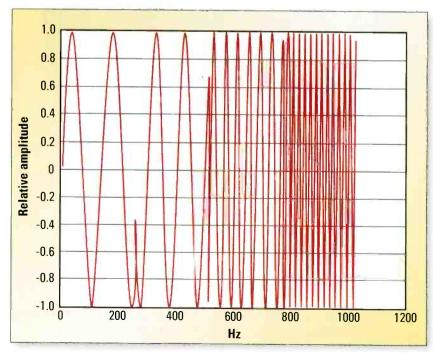



Figure 5. Input signal 2 containing frequencies A, B and C

Technical Excellence, Advanced Features, An Affordable Price



Sometimes it takes a new company to turn advanced technology into reality. In the server business, the new name is 360 Systems. In truth, we've spent the last 33 years designing advanced digital technology into broadcast products.

Now, the Image Server 2000 delivers a level of technical excellence unique to the broadcast industry. Its true next-generation design includes an exceptionally broad set of features, and a high standard for reliability. But most important, the Image Server 2000 establishes a new, reasonable price for broadcast video servers.

Join the hundreds of broadcast professionals who made the Image Server 2000 their first choice. Visit www.360Systems.com for the complete story on the next-generation Image Server 2000.

Sales line: (818) 735-8221 E-mail: Servers@360Systems.com

360 Systems .
BROADCAST

What Can an Image Server 2000 Deliver at \$11,999?

- Three video channels
- 12 audio channels
- SDI and composite video
- AES digital and +4 analog audio
- 100 hours of RAID-5 storage
- MXF file transfers over Gigabit Ethernet
- Premium quality video to 50 Mb/sec
- VDCP, Odetics, P2 and GPI control
- On-screen GUI for full control, plus trimming, segmenting and playlisting
- Only 31/2" of rack space

NEW Multi-Format Server Option

- Import and play DV-format video
- Play TARGA graphics with Key-and-Fill
- Cortrol by Ross Synergy™ switchers

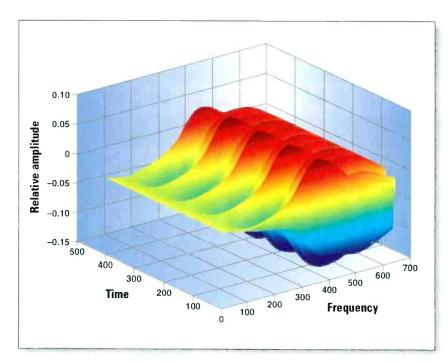


Figure 6. Wavelet transform of signal 1

horizontal and vertical spatial frequency range of the entire original image. This means that lower-frequency, less-detailed information is

contained in the first transform level, with more-detailed, higher-frequency information is contained in the higher transform levels.

JPEG image compression

For simplicity, only two levels of transform will be used for this example. The first transform level results in subbands LH1, HH1, HL1 and LL1. Only subband LL1 is passed on for further filtering, generating the next transform level and creating subbands LH2, HH2, HL2 and LL2.

Equally-sized code blocks, which are essentially bit streams of data, are generated within each subband. This breakdown is necessary for coefficient modeling and coding and is done on a code-block-by-code-block basis. In essence, the actual compression is achieved by truncating or requantizing the bit streams contained in each code block. These bit streams are further decimated using entropy coding known as rate-distortion optimization (RDO).

Code blocks can be accessed independently. Their bit streams are coded with four coding passes. This

Now you can have MORE Totally DIGITAL Viewing Area in the SAME 5RU Rack Space for MUCH LESS Money



Marshall's new line of rack mount ready dual 10.4-inch, 1.44 MegaPixel monitors provides up to 20% more viewing area than our competitors 8.4-inch LCD or 8 and 9-inch CRT models yet occupies the same amount of rack space. Each model offered features our Award Wining Digital TFT-Megapixel[™] system plus Hyper Process[™] motion compensation with Match Color Conversion to emulate SMPTE-C phosphor of a CRT.

Marshall Electronics

Tel.: 800-800-6608 Fax: 310-333-<u>0688</u> LCDRACKS.COM

MCL's New Control of the Control of

Where the "A" stands for advantage

Now More Frequency Bands!

C-BAND: 400W X-BAND: 400W Ku-BAND: 400W DBS-BAND: 270W DUAL C-/Ku-BAND: 400W



Features Include:

- Reduced Chassis Depth
- Output RF Power Hold
- Easily Accessible Diagnostic Port
 - Programmable Alarms
 - Event And Maintenance Logs
 - Ethernet Interface
 - Field Replaceable Modules For Unsurpassed Serviceability
- Closed-Loop Forced Air Cooling
- Typical Phase Noise 12 dB Below IESS-308
- Control Dial For Easy Set-Up And Adjustment

MT3200A sets new standards for the next generation of High Power TWT Amplifiers.

Based upon our proven field history of the MT3200, and the combination of both MCL and MITEQ's commitment to quality, reliability and service, it too is backed by an unprecedented 3-Year Warranty, which includes the traveling wave tube.

For additional information or technical assistance, please contact MCL's Sales Team.

501 S. Woodcreek Road, Bolingbrook, IL 60440-4999 (630) 759-9500 FAX: (630) 759-5018

sales@mcl.com www.mcl.com



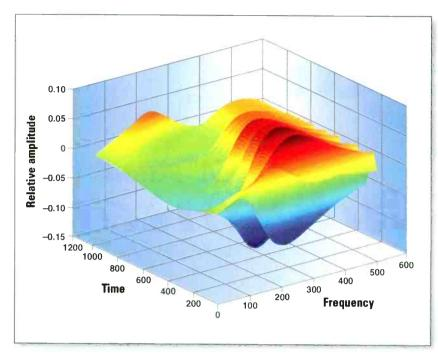


Figure 7. Wavelet transform of signal 2

process, called context modeling, is used to assign information about the importance of each individual coefficient. The code blocks can then be grouped according to their significance. On the decoding side, it is then possible to extract information according to its significance, allow-

JPEG image compression

ing the most significant information to be seen first.

JPEG 2000 can contain up to 16 layers, which are defined by RDO and context modeling. Each layer stands for a particular compression rate, where the compression rate is achieved from the quantization, rate distortion and context modeling processes.

Layer 0, for example, contains bit streams that were not truncated and contain no coding passes, and thus provide the lowest compression rate and the highest quality. Layer 16 contains bit streams from the lossy wavelet transform (WT), is requantized and ordered according to code-block significance — with the most significant information coming first — and provides the highest compression rate and the lowest quality.

Tiles or images are further partitioned into precincts. Precincts





CHECK IT OUT



HFO Camera Cable Checker

Compact and easy to use

Measures optic loss

Verifies electrical continuity

Features Canare HF connector design

Backlit LCD display for easy reading

California: 531 5th Street, Unit A San Fernando, CA 91340

Tel: 818.365.2446 • Fax: 818.365.0479

New York: 60 E. 42nd Street, Suite 2306 NY, NY 10165

Tel: 212.682.9661 • Fax: 212.682.9480







Visit us on the web: www.canare.com

Discover all our new Optic Products and more!

- Hybrid Fiber Optic Camera Connectors
- Palm-size Camera Cable Checker
- EO/OE Converters and CWDM
- New Mid-size Video Jacks
- Recessed A/V connectors

Affordable, compact, Simple and Smart Solutions



contain a number of code blocks and are used to facilitate access to a specific area within an image in order to process this area in a different way or to decode only a specific area of an image. Arranging code blocks or precincts into an array of packets with the lower subbands coming first generates the JPEG 2000 bit stream.

The JPEG 2000 stream starts with a main header containing such information as uncompressed image size, tile size, number of components, bit depth of components, coding style, transform levels, progression order, number of layers, code block size, wavelet filter type and quantization level. The entire image data, grouped

JPEG image compression

in code blocks of LL, HL, LH and HH subbands, follows the header. Data is not contained in the header information. This format, or table of contents, can be stored on the encode side and allows a decoder to call up a certain resolution on demand, without first having to decode or download the entire JPEG 2000 code stream. (See Figures 2 and 3 on page 78.)

Efficiency

One major advantage of JPEG 2000 is that it significantly reduces the processing power and memory required for the compression and decompression processes, thus mak-

JPEG 2000 ... reduces the processing power and memory required for the compression and decompression processes.

ing it suitable for HD applications. JPEG 2000 uses the WT to reduce the amount of information contained in a picture, while MPEG and JPEG systems use the discrete cosine transform (DCT).

It is true that the WT requires more processing power than the DCT, but MPEG systems require more than just the DCT. The DCT, or any type

Web links

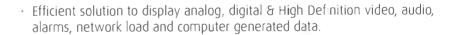
The use of wavelets in encoding was first explained in Analog Dialogue 30-2 (1996); www.analog.com/library/analogdialogue/archives/30-2/wavelet.html

The Digital Cinema Initiative will use JPEG 2000 in the delivery of digital motion pictures; www.itscj.ipsj.or.jp/sc29/29w02901.pdf



Managed monitoring for broadcast and distribution





- Autonomous or multi-screen display to monitor up to 60 windows simultaneously.
- Perfect control room design offering the best possible combination of display technology, hardware and software for 24/7 operation.

Barco Visual Solutions 3240 Town Point Drive, Kennesaw, Georgia 30144 - United States Phone: +1 770 2183200 - Fax: +1 770 2183250 email: bpsmarketing@barco.com



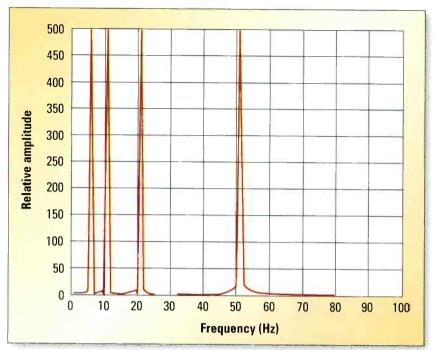


Figure 8. Fourier transform of signal 1 with four frequency components

of Fourier transform, expresses the signal in terms of frequency and amplitude — but only at a single instant in time. The WT transforms a signal into frequency and amplitude over time and is therefore more efficient. Figures 4 through 9 on pages 80 through 88 demonstrate this.

To obtain the same amount of information as with one WT pass, the DCT must be used for every frequency. Each of these frequencies must be transformed at each time instant for each 8 x 8 pixel block. In addition, MPEG systems use interframe compression (motion estimation) in order to reduce the amount of data further for motion estimation. This requires storage of at least two entire fields in external memory. The computationintensive motion estimation process requires a powerful processor. Temporal compression can be used in JPEG 2000 systems, but it is not inherent in the JPEG 2000 standard.

The advantages

All MPEG standards are complex and computation-intensive. This translates into extensive processing latency and memory requirements in SD applications. These factors become even more of a problem when HD formats

are considered — and JPEG 2000 becomes even more desirable.

Another strength of JPEG 2000 is the standard itself, which allows immense flexibility and control in many different applications. There is also much versatility regarding formats: It supports anything from 8 bits per sample to 14 bits per sample, whereas MPEG only supports 8-bit data.



JPEG 2000 continues to gain popularity, even though MPEG-2 is the established standard for DVD and broadcast applications. JPEG 2000 is also popular in HD applications that require high-quality storage or transmission of HD images over wireless or other links.

New silicon

One JPEG chip manufacturer, Analog Devices (ADI) has invested heavily in wavelet-compression R&D. ADI's newest wavelet codec, the ADV202, is thus far the only dedicated JPEG 2000 IC on the market. (See Figure 10 on page 90.) A complete single-chip JPEG 2000 compression/decompression IC, the ADV202 works with both HD and SD video and still images. It supports all features of the ISO/IEC15444-1 (IPEG 2000) image-compression standard except Maxshift ROI. Its patented SURFspatial ultra-efficient recursive filtering technology enables low-power, low-cost, wavelet-based compression.

Containing a dedicated WT engine, three entropy codecs, a RISC processor and on-board memory systems, the ADV202 provides a glueless interface

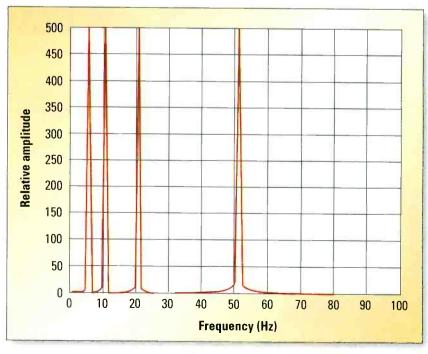



Figure 9. Fourier transform of signal 2 with four frequency components

Looking for the perfect fit?



The new VTM™ Series of multi-format test instruments — the final piece of the puzzle.

contains standard features like waveform monitor, vectorscope, gamut, audio, picture monitor and the patented

Q-See™ adjustable display. But, it's the unrivaled modular construction that empowers. You decide which options

CUSTOMIZABLE INPUT CONFIGURATION — HD/SD, SD, and Composite Analog input boards available. Monitor up

Introducing the world's first fully customizable, multi-format test and measurement console. The all new VTM™ Series

Processors

Routers

Servers

Editing

Graphics

a. aprila

Digital Signage

Test & Measurement

Monitoring & Control

Master Control & Branding

Management Software

Networking Equipment

TV & Radio Transmission Systems

H-Class Content Delivery Platform

you want - and every piece is a perfect fit.

to four input sources simultaneously.

VIDEO OPTIONS — Add features like Eye Pattern with Jitter meter.

AUDIO OPTIONS — Audio monitoring options featuring Dolby® decoding.

Create your solution today with the Videotek® VTM Series. www.videotek.com

Canada +1 800 387 0233 | USA +1 800 800 5719 | Latin America +1 305 512 0045



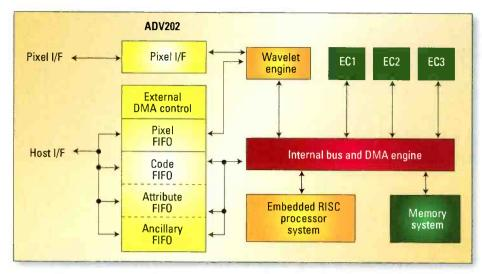


Figure 10. A block diagram of Analog Devices' ADV202, a JPEG 2000 compression/decompression IC

to such common video standards as ITU.R.BT656, SMPTE274M and SMPTE296M. The result is that it can create a fully compliant JPEG 2000 code stream (.j2c, .jp2). It can also provide raw code-block and attribute data, allowing the host processor to have complete control over the gen-

eration and compression processes.

Even though digital signal processor (DSP) performance has improved significantly, a DSP would have to perform 20 billion instructions per second to match the performance of the ADV202 in an SD encode application.

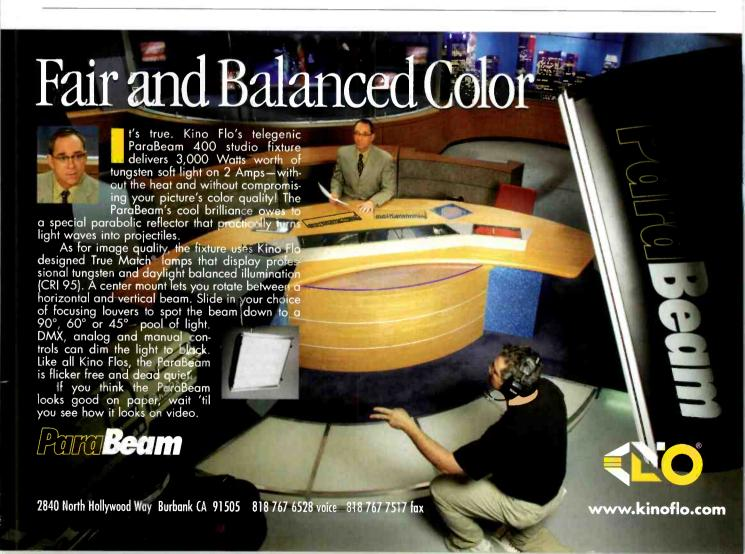
JPEG image compression

The outlook for JPEG 2000

A major advantage of using a JPEG 2000 hardware solution is the low latency as compared with other compression schemes. Several major manufacturers of video and broadcast equipment are now implementing JPEG 2000 into their HD products, including real-time encoding and decoding systems and video servers.

The Digital Cinema Initiative recently announced that it will use JPEG 2000 as the compression method in the delivery of digital motion pictures. (See "Web links" on page 86.) Broadcasters can look for even more JPEG 2000-based equipment to appear. Its combination of low latency, multiple resolution decoding capabilities and high quality make it a good fit for these professional applications.

Christine Bako is an applications engineer at Analog Devices in Austin, TX.









Imagination to Creation

www.for-a.com

HD/SD 2M/E Digital Video Switcher

HVS-3800HS "2M/E HANABI"

With HD/SD multi-bit rate/multi-format support, color correction, forced background, and a host of other functions, the all-new HVS-3800HS "2M/E HANABF" will take your video productions to an entirely new level. The 2M/E HANABI stands out from the competition with unparalleled features and performance.

- Supported formats: 1080i/60, 59.94, 50, 24g, 24sF, 23.98p, 720p, 525/60, 625/50
- New compact main frame and control panels
- 16 inputs standard; max. 28 inputs
- 6 keyers (with 4 Chroma keyers)
- Real 3D DVE support and a wide range of 3D effects
- Allows addition of a wide array of other furctions, such as up/down converters, 4-split screen display, color corrector and movie file support
- HVS-380CS SD model upgradeable to HVS-3800HS



FOR-A Company Limited / Head Office (Japan): USA (CA, NY, FL) / FOR-A Corporation of America: Tel: +1 714-894-3311 CANADA (Toronto) / FOR-A Corporation of Canada: Tel: +1 416-977-0343

Tel: +81 (0)3-3446-3936

UK (London) ✓ FOR-A UK Limited ITALY (Milan) / FOR-A Italia S.r.l. Tel: +44 (0)20-8391-7979 Tel: +39 02-254-3635/6

KOREA (Seoul) / FOR-A Corporation of Korea: Tel: +82 (0)2-2637-0761

Breece Hill's iStoRA digital video archive

BY CHRIS STONE

or decades, small and midsized newsrooms and broadcast facilities have been accumulating massive local film and video libraries built upon growing shelves of expensive Beta, VHS, reel and DV tapes. These physical video libraries are staggering in size and expense and often render professionals powerless to locate, retrieve and reference specific high-value content in a timely fashion.

Broadcasters know that digital video archiving is the solution. But until recently, this option has been way too costly and technologically complex to implement, especially for smaller broadcasters and production facilities. Breece Hill, XenData and Pictron have collaborated to offer an all-in-one video archive server that new solution makes it easy for local libraries to be shared among an organization's nationwide and global locations, such as between the growing number of sister stations found

Legacy tape can now be converted at the local station level and automatically shared by sister stations.

allows facilities to transform outdated physical libraries into modern digital video archiving systems at an affordable cost. In addition, this in today's broadcasting industry. Legacy tape can now be converted at the local station level and automatically shared by sister stations.

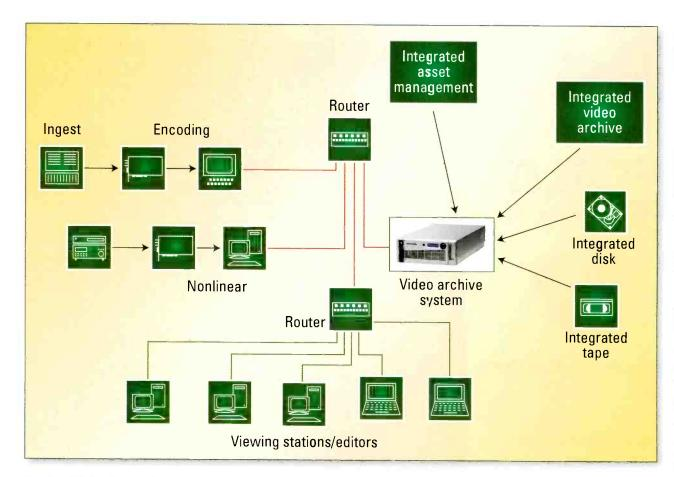



Figure 1. Digital video archive and media asset management system

Don't Even Think About It.



- SD and HD test signals
- Tri-Level Sync
- Audio Option
- Redundant Power Option
- Modular Convenience

Pulse Generator, you can relax and forget about, it. You just want a solid SPG that gives you all the outputs you need and runs forever. Avenue delivers.

The control system and alarms make it easy to integrate. You also get more than 30 test signals including special HD up/down conversion patterns.

And the price is right too.

AVENUE

Signal Integration System

ENSEMBLE

DESIGNS

Tel +1 530.478.1830 ▲ Fax +1 530.478.1832 www.ensembledesigns.com ir fo@ensembledesigns.com PO Box 993 Grass Valley CA 95945 USA

Digital video archives: The time is now

The powerful yet economical integrated solution for digital video archiving begins with Breece Hill's iStoRA video archive server. It occupies 4RU of space in a control room and can store up to 560 hours of content at 25Mb/s MPEG-2.

The server runs XenData's Archive Series Video Edition software along with Pictron's Media Gateway product suite. The software is provided by a systems integrator and offers powerful media management tools, including automatic scene change detection, customizable metadata entry and remote search by frames, transcripts, storyboards, metadata and keywords. It also offers a similarly robust suite of archive management features.

Bringing this storage approach to the small and mid-sized broadcaster, the tiered system allows video content to be stored on a combi-

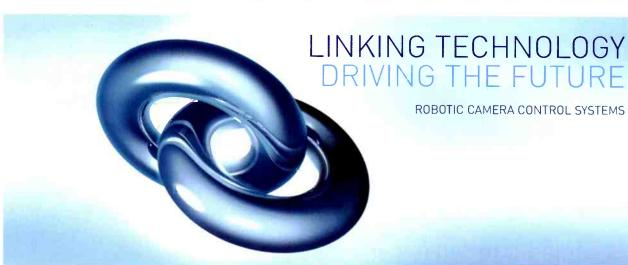
ta archive software using a standard Windows file system. Exported tapes are controlled by bar code, making re-



Breece Hill's iStoRA video archive server occupies 4RU of space and can store up to 560 hours of content at 25Mb/s MPEG-2. It runs XenData's Archive Series Video Edition software and Pictron's Media Gateway product suite.

digital data tapes. Tapes are easily exported out of the unit to the shelf and are then managed by the XenDatrieval from the shelf fast and easy.

Digital video archives also can be easily shared with other stations,





FOR MORE INFORMATION VISIT WWW.VINTEN.COM OR EMAIL: CONTACT@VINTEN.COM

Telephone: (845) 268 0100 Facsimile: (845) 268 0113

SINGAPORE

Facsimile: +65 6297 5778

Telephone: +81 (0) 3 5456 4155

Facsimile: +81 (0) 3 5456 4156

Telephone: +49 (0)671 / 483 43 - 30 Facsimile: +49 (0)671 / 483 43 - 50 UNITED KINGDOM

Telephone: +44 (0)1284 752121 Facsimile: +44 (0)1284 750560

FRANCE Telephone: 00 33 (0) 820 821 336 Facsimile: 00 33 (0) 825 826 181



Portable precision.

Outstanding TV measurement performance is finally available in a compact, portable package.

The unique new R&S®FSH3-TV gives you all the functionality you need for demanding TV broadcast and cable TV system field service measurements. It's compact, portable, and battery-powered, and works in almost any lighting conditions.

The R&S®FSH3-TV is a combination spectrum analyzer and full-featured TV measurement demodulator. It comes with TV measurement software, pre-amplifier, and tracking generator. It weighs just 6 pounds, and is tough enough for the demands of daily use. It's outstanding in the field.

The R&S®FSH3-TV gives you everything you need in the field, at a very reasonable price:

- Spectrum analysis to 3 GHz
- Digital TV measurement demodulator
- Battery-powered field portability

It supports analog and digital broadcast and digital cable standards used throughout the world.

Call us to find out more.



allowing each station or facility to archive new content locally and convert older footage on an as-needed basis. This can be done with relatively inexpensive systems because once the video clips have been cataloged and archived, the video can be stored on high-capacity, inexpensive digital media.

Breece Hill uses modern digital data tape that is tested and proven

of data in a cartridge measuring 4 1/4in x 4 1/4in x 3/4in. This results

That's enough to store more than 1500 hours of DV on a single 36in bookshelf.

every day for storing data. Each digital data tape can store up to 400GB

in a much smaller physical library because each tape alone can hold 36 hours of video of MPEG-2 at 25Mb/s — that's enough to store more than 1500 hours of DV on a single 36in bookshelf.

Value of an asset management system

The archive solution enables distributed user access through its bundled Pictron software. During ingest, the software creates a low-res proxy from the high-res video. This proxy is then used as the basis for a searchable database. Metadata can be added to the proxy file by subject matter, cameraman, editor, date and time, catalog categories (e.g., sunset, beach) or any other specific database grouping for the user. The asset management package will also storyboard the clip based on scene changes, extract any line 21 closed captioning and perform audio-totext conversion.

Media asset management software programs allow users to log in remotely via the Web and search content many different ways. Users can search using the metadata, a key frame, or a key word contained in either the closed-captioned text or the text converted from the audio tracks. They can even use facial recognition to search for a particular person.

All the clips are available to browse and play out remotely (using the low-res copy), allowing editors to select candidate video clips that they wish to repurpose from remote group facilities. The XenData video archive software module then manages the video files archived on the digital data tapes located online or on the shelf.

Once an editor selects the clips he or she needs, it's a simple matter to retrieve the full clip from the archive.



Does your news archive look like this? (it doesn't have to.)

Finally, the world has a practical alternative to tape libraries!
Introducing NewsCat, the affordable, integrated cataloguing and archive solution for news. With tight integration to newsroom computer systems, video servers and nonlinear edit rooms, NewsCat archives news stories and makes them easily searchable for reuse.

Automation just got easier.



www.crispincorp.com sales@crispincorp.com 919.845.774

UTAH-400

t Just Keeps Getting Better Better

The UTAH-400 High-Density Digital Routing Switche already the world's most advanced switcher now offers even more:

Automatic crosspoint redundancy in all matrix sizes UTAH-400 The UTAH-400 allows you to protect your critical signal paths against interruption with AUTOMATIC internal redundancy.

Three Frame Sizes -- 64x64, 144x144, and 288x288
You can use the UTAH-400 for any digital router application from the smallest utility router to the largest central matrix.


In any size, all UTAH-400 systems offer the same set of world-class features -- and the industry's lowest prices:

- Full time Input / Output Signal Monitoring
- Reduced Power Consumption and Rack Space Requirements
- SD/HD Compatibility
- Fiber Optic I/O Option





New Directions in Digital Switching







All the clips are available to browse and play out remotely, allowing editors to select candidate video clips to repurpose. Photo courtesy Pictron.

Even if the video isn't online, the software will identify the bar code of the required tape. The server can support remote handheld bar code readers, allowing librarians to search and locate the correct tape on the shelf quickly and easily. It's then a matter of putting the data cartridge in the import/export slot of the unit and reading the required tape. The archived clip can be placed on the hard disk of the server unit for future use. The archive software built into the machine also allows for multiple tape copies to be made for off-site disaster protection or as a second copy for a centralized storage or group station.

An integrated media asset management and digital ar-

The archive software built into the machine also allows for multiple tape copies to be made.

chive system can be constructed as a searchable catalog library at shared local group stations and can be accessed easily by each group member station. Users can log in to the various stations, search for content, play it in low-res format in a Web-based viewer (i.e., Windows Media Player, QuickTime, RealPlayer) select the clips they wish to access, create a playlist and export the high-res images from the local system.

Only one transfer is necessary to move the high-res clip between stations. This can be done via digital FTP transfer or physical delivery on a tape or DVD.

With solutions like these, it's now practical and costeffective to transform outdated physical tape libraries into a top-notch, well-organized digital video archive that can be shared with other facilities and sister stations. This additional benefit allows each station to manage and retain control

You Configure It. We Build It.

The New Optiva™ **Configurable System**

by Opticomm



Design Your Own Fiber Optic System On-line.

The Product Configurator at www.opticomm.com lets you design a fiber optic transmission system to your precise needs. In one short visit you can select the exact signals you wish to transport, the optics and connectors you need, and the most suitable housing unit. You even get a diagram of the system you create, all at the touch of a button.

The Optiva™ Series of fiber optic systems are digital laser-based multiplexers with optional combinations of various video, audio and data signals. Optiva™ systems utilize daisy-chain multiplexing to optimize bandwidth allocation. Anywhere from one to hundreds of channels can be transmitted over one optical wavelength, where required.

All Optiva™ systems can be controlled and monitored using the SNMP based OptivaView[™] Network Management System.

All transmission is broadcast quality, without compromise.

Select from any of the following protocols to transport over multi-mode or single-mode fiber:

Video

Composite (NTSC/PAL/SECAM)

Studio Composite (NTSC/PAL/SECAM) (12-Bit Processing)

SDI

HD-SDI

DVB-ASI

S-Video

Audio

Analog (Balanced and Unbalanced)

Studio Analog (18 dBu)

Digital AES/EBU

Data

10/100 Ethernet

RS-232

RS-422

RS-485 (2 or 4 wire)

Contact Closure

See Opticomm's pre-configured systems for transmission of additional protocols.



Visit us at NSCA in Las Vegas Booth 3331

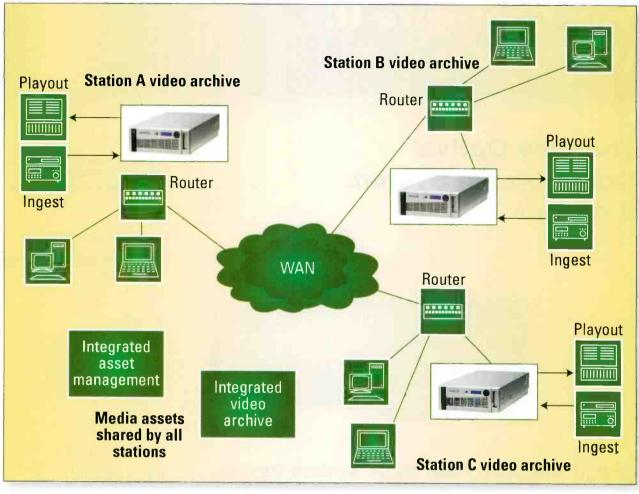


Figure 2. Shared group media asset management system

of content while making it available to other stations for use. In the end, broadcasters save space and are more efficient, and viewers get more diverse, on-target content.

Chris Stone is VP of product management for Breece Hill, an information storage and retrieval provider.

network

MOT-BOX

- Mobile Optical Transport Enclosure
- · 4 fiber hermaphroditic expanded beam connector
- Ruggedized "outdoor ready"
- · Backplanes for all boards in flashlink series
- · Houses 2RU flashlink frame
- Low weight





Network Electronics provides unparalleled reliability for mission critical events! Our routing and transport equipment is found at major sporting events across the globe, including the Olympics, Soccer Championships and World Cup Skiing Contests.

Network Electronics US 800-420-5909

ussales@network-electronics.com www.network-electronics.com/us

ROUTING • SIGNAL TRANSPORT • SIGNAL PROCESSING

simple

assembly... durability... value

Fastest XLR Assembly in the World!

The AAA XLR Connector

Another first from Switchcraft...the quickest, easy-to-assemble XLR connector available today. The 2-piece construction of the AAA XLR Connector saves time in assembly, and increases your job efficiency.

And second...the all metal, RF shielding body is made with Switchcraft durability.

Put them together and you have a new level of value in critical components!

- Integral strain relief locks cable in shell, while 4 barbs comfortably adjust to cable diameter.
- Exclusive one-piece head with solder pots.
- 2-piece, all-metal, RF shielding construction.
- Available with:

- 3 to 7 pins, gold or silver plated contacts
- Black or Nickel finish

V sit www.switchcraft.com/aaa.pdf for detailed information on the new AAA XLR Connector.



www.switchcraft.com 5555 N. Elston Ave. • Chicago, IL • 60630

ph: 773.792.2700 • fx: 773.792.2129

Harris' **H-Class Platform** for metadata usage

BYTARAS BUGIR

ost discussions on the role of metadata in the management of content have centered around broadcast operations or nonlinear content editing. Missing from these discussions is the larger role of metadata in the content lifecycle. For such discussions to be meaningful, metadata must be considered in a broader context, beyond its physical operational attributes such as titles, SOM, duration and encoding

management that supports increased organizational efficiencies. Such efficiencies lead to increased operational scalability, a more cost-efficient mechanism to repurpose content and an ability to generate new revenue streams.

Beyond operations

Consider Figure 1. In its passage from the creator, content travels a disjointed path through departmenof programming, sales, material library, traffic and finance. All touch the content from a business viewpoint, yet each uses software applications that abstract and transact the content from their respective requirements, always distant from the content itself. This is a major cause of discrepancies and inefficiency.

Consider what those isolated software applications have in common. Each has a data structure that de-

scribes such things as the state of the content, i.e. has it been acquired, how and when it can be used, how much it costs, where the material is located, on what media, has it been dubbed, has it been paid, was it profitable, were the spots invoiced and many other issues that must be tracked in order for the business to be financially viable.

Consider Figure 2. The Harris H-Class Platform approach to creating an integrated content-model enables metadata usage for both business and operational control.

This approach is to ingest the metadata into the platform to ensure that

> business applications can access and manipulate metadata as required, all without jeopardizing the integrity of the air-ready content.

Platform technology

Import/export capabilities to all industry standard formats allow for maximum interoperability. However, within the confines of the platform, the content can

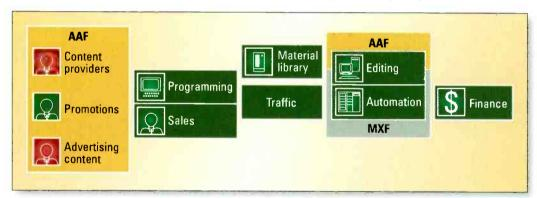


Figure 1. Typical broadcast model with operational focus on content metadata

formats. One must consider the wider financial and business usage of the content, such as usage rights, cost and scheduling constraints.

Harris has developed an integrated approach to metadata usage and

tal islands in the broadcast operation. While there are two major standards for metadata management — AAF and MXF — their focus is on production and operational efficiency.

However, consider the departments

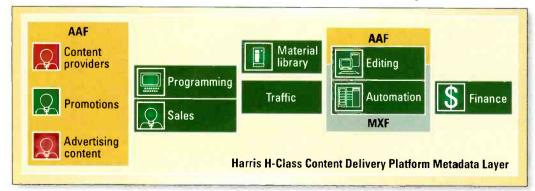


Figure 2. Integration operation with platform-based common content metadata model

be protected and reliably transacted by all departmental applications through the digital asset management system that is inherent in the platform architecture. It is this characteristic of the H-Class Platform that allows applications to transact metadata for multimedia business models. It also provides a business software layer that allows organizations to get the right content, to the right consumer, at the right time on the right device.

Harris developed the H-Class Content Delivery Platform using an n-tiered architecture with well-defined services that provide workflow-focused data to the calling application.

All database calls are handled by the platform, and only the required information is presented. This results in efficient data management and abstraction of the underlying data structures. The result is an environment that supports evolutionary changes to the system without disrupting the

New opportunities to leverage content must be managed in a cost-effective manner.

applications resident on the platform. Compare this to monolithic applications that must be reinstalled, retested, reintegrated, retrained and reconfigured every time a new version or feature is added to the operation.

This service-based approach to software is the first of its kind in the media industry for integrated end-to-end workflow management, and it represents a scalable architecture that actively encourages the integration of third-party software. It dramatically reduces the effort of system integration and subsequent maintenance.


Coupled with the inherent integration of business operations, it is not unreasonable to realize efficiency gains of more than 25 percent. This figure is consistent with management studies showing that organizations that are aligned with consistent strategies and support infrastructure realize efficiency gains of the same order.

Future opportunities

As broadcaster bandwidths increase, new opportunities to leverage content must be managed in a cost-effective manner. The economics do not allow for increased personnel to staff the increased management requirements of new channels and services.

Through the use of a content-focused platform, knowledgeable of business metadata, content-aware applications can allow organizations to scale for the increased volumes of content that will necessarily follow. This not only will present up-sell opportunities for subscription-based content, but also it will drive the advertising content pushed to them.

Taras Bugir is chief strategy officer of the Software Systems business unit within the Broadcast Communications Divison of Harris.



FOR-A's VPS-700 video production system

BY KENTRUONG

OR-A's VPS-700 switcher began with one developer's simple question: "Couldn't we create fantastic images if independent DVEs are used for each input?" This became the key point and the initial concept for this digital video switcher.

Because the demand for SD-SDI switchers has not diminished in many regions, FOR-A began using a product concept based on SD-SDI input/output for a 1M/E, compact (2RU) chassis. A wide range of functions were incorporated in the standard configuration, such as six keyers, six chromakeyers, six powerful mask generators, six-channel DVEs, six trail stores and six border generators. The development also included adding multilayer support for optional

configurations, which otherwise would only be available in large-size switchers, as well as capability for representing multilayer transitions.

Multilayer and multi-DVE

Despite being a 1M/E compact switcher, with the proper configuration, the VPS-700 can create multilayer, multi-DVE images that would normally only be possible with a large-size switcher. Multi-DVE capability means that up to a 38-DVE engine can be used when optional boards are installed. Also, with multilayer capability, there are 17 layers in each precombiner unit (DVE assignment and background matte to 16 channels) and eight layers in the M/E unit (PGM,

PVW, four keyers and two DSKs) for a total of 25 layers (up to 40 pictures can be displayed simultaneously).

If a large-size switcher is used, complex images can be made by making a cascade connection of the M/E composition results. However, to clarify the concept of adding DVEs to each input, consider each input as a single layer, making this a layer-type switcher because of its capability to compose multilayering image with a combiner.

The layer system is based on keyers. Video and keys are sent to the combiner by each layer, and the background and priorities for each layer are determined and composed by the combiner. (See Figure 1.) An optional VPS-70DS (input DVE/pre-combiner) board can

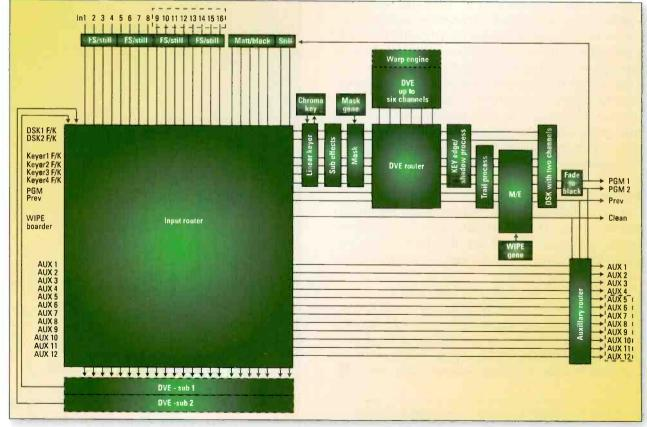


Figure 1. A block diagram depicting the workflow of the FOR-A VPS-700 digital switcher

be added to the standard 1M/E configuration switcher functions for realizing the layer system functions.

The digital video switcher is capable of assigning DVEs to each input (up to 16 inputs), generating video and key signals, composition by setting the priority and transparency with a pre-combiner and returning these signals to the M/E. The returned signals are handled as cross point and keyer elements. Despite being a 1M/E switcher, the input DVE and pre-combiner functions enable the realizing of composition effects equivalent to multi-level M/E.

This switcher can accommodate up to two input DVE/pre-combiner VPS-70DS boards for enabling creation of complex images. However, it can also be used as a basic 1M/E compact switcher, when needed, without installing the boards. Then, when the user wants more advanced image creation, a VPS-70DS board can be added for realizing operation as a layer-type switcher with composite effects equivalent to a multilevel M/E switcher.

System configurations

In the standard system configuration, eight inputs and eight outputs (PGM1-2, PVW, Clean and four AUXs) are provided, and four keyers, two DSKs (with six CKs), six DVEs (2.5D), edge/ shadow generator and other features are available. In its standard configuration, the system can be introduced into such production environments as cable TV stations, production creation and editing, live event recording and studio switchers. It can also be used as a base unit (L-shaped composite) that combines a broadcast with different types of information screens, such as regional information, emergency bulletins and weather forecasts.

Adding the optional VPS-70WARP, VPS-70DS, VPS-70SDI and VPS-70SDO boards enables the system to be used as a pre-combiner, to wipe effects as line DVEs and to create complex images for high-level presentations. For example, the VPS-700 combined with a switcher can be used as an external DVE capable of warp effects.

Or the pre-combiner function can be used to realize multiple picture-in-picture effects without using a keyer for making more complex compositions of key composition base video.

Future development will focus on the tally unit and AUX control panel developed in the HANABI series and development of analog I/O board products that can be incorporated in the main unit. Because expansion slots are limited, it will be difficult to make a fully analog design for input/output, but an effort is underway to provide a method to enable effective use of existing equipment.

Ken Truong is technical manager for FOR-A.

Over 1,000,000,000 seconds of precision timing



HEN you require the best, most accurate in precision timing look only to ESE. Designed for "Precision Timing", ESE Master Clocks & Accessories have been the industry standard for over three decades.

Whether using GPS, WWV, Modem, Crystal or line frequency accuracy – all ESE Master Clocks can drive digital or analog slave clocks, as well as interface with video and/or computer based systems. Call or visit our web site for more details.

• 3-Year Warranty •



142 Sierra Street • El Segundo, CA 90245 USA Phone: (310) 322-2136 • Fax: 310.322.8127

www.ese-web.com

HDNews accelerates HD video editing with Sanbolic's Melio FS

BY MOMCHIL MICHAILOV

OOM HD Networks provides HD entertainment programming to the United States, including 10 original HD channels, which are created by Rainbow Media and currently available to Dish Network subscribers.

When VOOM embarked on the creation of a new HD 24-hour news channel, HDNews, the company determined it needed an advanced video editing and storage solution that would support uncompressed 1080i video content. The solution needed to have the bandwidth and performance to allow multiple editors to access and share the same video content at the same time. This capability would simplify workflows and accelerate the

editing and storage solution out of industry standard component products. It turned to Sanbolic, a Storage-Tek and Cisco Systems partner, to provide software tools and services to enable high bandwidth-shared access

called FlexLine) from StorageTek, a division of SUN

- MDS 9216 storage switches from Cisco Systems
- · video editing workstations with Adobe Premier Pro editing software

The resulting shared SAN storage system delivers the high throughput performance required for work with large uncompressed 1080i HD video files.

to data. Sanbolic designed and implemented a high-performance Fibre Channel storage area network (SAN) to support the company's digital editing and storage needs. The compoand Bluefish HD capture cards.

The resulting shared SAN storage system delivers the high throughput performance required for work with large uncompressed 1080i HD video



HDNews' post-production editing system is connected to the SAN, which includes a dual Xeon-based PC running a Melio file system, LaScala volume manager and Adobe Premiere Pro with a Bluefish HD I/O.



A computer feeds video from an editing system on the SAN to a Grass Valley broadcast system.

production of news clips and promotional content.

After evaluating the features, functionality, costs and availability of the market's off-the-shelf solutions, HDNews decided to build its own

nents of the solution include:

- Melio FS, an advanced symmetrical cluster file system, from Sanbolic
- · LaScala, a symmetrical cluster volume manager, from Sanbolic
- · D-Series disk storage systems (now

files. The Melio FS clustered file system and LaScala volume manager allow multiple edit stations to have concurrent read and write access with guaranteed bandwidth of more than 165MB/s, which is required

to avoid video stutter or dropped frames. In aggregate, the solution, built on high performance disk arrays, provides more than 1GB/s of bandwidth to the network from the shared storage pool.

On the SAN's back end, the D-Series disk systems deliver the high reliability

tralized creation, management and assignment of storage volumes, improving workflow management.

The shared SAN storage solution has increased staff workflow editing efficiency, simplified storage management, enhanced data consolidation and reduced overall storage costs.

The shared SAN-based storage allows the operations team to manage a single pool of data and a single disk system.

that's needed for HDNews' aroundthe-clock operations. The system is robust and has been in almost constant use over the past year and a half.

The use of the new shared SANbased storage allows the operations team to manage a single pool of data and a single disk system, rather than multiple smaller storage pools. LaScala volume manager enables cenStaff members can work in any editing room, have access to the same pool of data and make edited program material available in any other room. For instance, while editors work on news clips, promotions personnel can put together promos for the same stories and help keep pace with the tight deadlines of news programs.

The solution offers built-in redun-



HDNews Studio allows users to record and edit onto shared storage.

dancy. If any edit room goes down, staff can move to another editing room and continue working with the same content, available via the SAN.

Looking ahead, HDNews has the option of directly integrating near-line archiving into the SAN so its employees can more easily repurpose existing content and archive.

Momchil Michailov is the CEO of Sanbolic.



Canare's **Cable Checker at New Century Productions**

BY DAVID W. CHASE

t's an all too common occurrence: You're on location, preparing to broadcast, and you have a camera go down. Is there a problem with the camera system? Is the cable failing? Accurate trouble-shooting is an essential skill for remote broadcasting and is even more critical for live shows. Choosing the wrong path will cost you valuable time, and the on-site team may have only moments to trace the trouble and correct it. New Century Productions (NCP) faces these challenges daily.

As a full-service remote video production company, NCP employs many hybrid fiber-optic cameras and cable assemblies for our high-definition systems. In our many travels from job to job, equipment is frequently set up, taken down, moved, jostled and otherwise stressed. Although hybrid-fiberoptic (HFO) technology is excellent for even long-distance transmission under ideal circumstances, the downside is that small amounts of dust in a connector can deteriorate a signal. Errors also can be caused by cable kinking or pinching. Our greatest challenge has been identifying when failures are due to camera equipment or cables.

Lacking the time to use the complicated SMPTE fiber test equipment historically available, we often found ourselves employing several different camera and cable configurations until we found the right combination. We also were frequently repairing or replacing fiber cables that may or may not have been faulty. We needed an easy-to-use cable tester that any crew member could implement without special training. That's when we found Canare's Cable Checker.

When I got my first look at the spec-



David W. Chase, New Century Productions' field shop/maintenance supervisor, uses Canare's Cable Checker to assess HFO camera cable integrity.

ifications, I knew the FCT-FCKIT was our answer. It is well laid-out and usable by anyone. The tester consists of a hand-held unit that transmits and receives an optical signal and a loopback unit. The main unit is connected to one end of a cable and the loopback to the other. Both use Canare's SMPTE 304M-compatible HFO connectors for fast, easy connection. The technician need only to press the measure button and, in seconds, the checker displays optic loss and electrical line continuity information. Almost instantly, the crew knows if a cable needs cleaning, is functioning within specifications or should be swapped out for another cable.

Additionally, the construction of the checker is exceptionally functional. The large, backlit LCD read-out makes the test results easy to see in any lighting. The durable metal body and included carrying cases (when purchased as a kit) are essential for field use, and the auto-off feature saves batteries. It's obvious that the designers had mobile

broadcasters in mind during every step of development.

Using this tool, our staff can easily test a cable and quickly get on with the business of television. The unit is small and portable, taking up virtually no space. We also keep one at our field shop to test incoming cables after each assignment. The shop staff then knows if a cable needs cleaning or other maintenance so that it will be ready for immediate deployment the next time it is required.

The Cable Checker saves so much time and effort that ENG and mobile broadcasters will find it to be a musthave tool. Nothing else available offers HFO assembly integrity information so quickly and easily. In addition, the incredibly low price makes the unit affordable to broadcasters of any size. The savings in time and unnecessary repairs more than covers the cost of the unit.

David W. Chase is the field shop/maintenance supervisor for New Century Productions.

Competitive Television Through Through Technology For Stations, Groups & Networks FEBRUARY 7-8, 2006 SECAUCUS-MEADDWLANDS, NEW JERSEY Competitive Through Through Technology Stations of the Competitive Through Throu

SECAUCUS-MEADOWLANDS, NEW JERSEY

CHALLENGÉS and OPPORTUNITIES

Creating new profits with technology in a time of change

oadeast Engineering



A LETTER

from the publishers

The television industry is experiencing a period of rapid change in technology and the business strategies needed to succeed. However, one factor remains constant: the need to serve the entertainment and information needs of the local audience. Whether it is programming for the widescreen HDTV in the living room or the small LCD screen on a mobile phone, stations can leverage their special connection with their communities to provide content that will build their brand and capture new revenue.

B&C and Broadcast Engineering magazines have developed a series of exclusive seminars to help television executives cut through the clutter of noise and hype that so often surrounds new developments. The goal is to help these executives focus on identifying the unique solutions that may benefit their stations while at the same time reducing the risk of making incorrect technology choices.

This year's Competitive Television Summit is supported by leading equipment providers and attended by more than 100 television executives from leading facilities across the county. Attendees encounter a series of fast-paced and intensive sessions covering a variety of topics from IT conversion to strategies for implementing HD. Between the sessions, they have an ample opportunity to meet fellow executives so they can share ideas and thoughts on how our industry will meet the challenges that face us.

We hope this glimpse of the technology issues provides the information and encouragement you need to help make your enterprise more competitive.

Regards,

Ionathan Chalon Group Publisher Broadcast Engineering

Chuck Bolkcom Group Publisher *B*めて

Chuch Bolherm





AUTOMATION:

In the drive for efficiency, lower operating costs and greater ROI, television automation is shifting into high gear.

"television automation" conjured images of robots grabbing cassettes from a central repository and neatly inserting them into tape decks to be aired according to the traffic schedule. Once played, the cassette would be whizzed away to storage until it reappeared in the play schedule.

Fast forward to today. The tools have changed, but the mission is the same: improve return on investment (ROI), make better use of station personnel and reduce or eliminate mistakes and the associated, costly make good. With such a calling, it's no wonder TV automation continues to advance and grow.

"The trend towards automation has been ongoing for decades now," said Sundance Digital president, Robert Johnson. "Of course, the definition of automation continues to change and grow. For example, a Betacart could certainly have been considered automation in 1990 but isn't today. And the systems have become more sophisticated.

"In our opinion, automation, at some level, is no longer a luxury for larger stations. We see stations from all market sizes embracing automation as a way to make their stations operate more effectively."

The latest wave in station automation can be tied to the proliferation of video playout servers, according to Pathfire stations and groups product manager, Jamie Meyer. "The introduction of automation typically goes hand in hand

with the introduction of video servers for play to air," he explained. "At this point, we believe that about 50 percent of stations have play-to-air automation. The use of automation is not limited to market size."

However, the scope of what an automation system handles is often tied to market size, according to Larry Stephens, systems sales engineer and account manager for Professional Communications Systems. "Automation systems are being implemented across the board depending on needs and budget," he said.

Pathfire's Meyer agreed. "The problems that can be addressed do vary by market. For example, the amount of syndication content is inversely related to market size. Automation can be a significant cost savings in playing out this syndication content. In the large markets, the core driver was ad content, taking the problems of tape away from the cash register," he said.

THE GROWING GOAL

Historically, automation systems have dealt primarily with master



The work of the SMPTE S22-10 Data Exchange Working Group is intended to streamline communication between traffic and master control.

"Small and medium-sized markets are confined to spot playback and basic automation requirements. This is due primarily to available budgets and actual ROI. Larger markets have implemented more sophisticated automation systems because they can clearly see a lower cost of ownership and, therefore, higher ROI."

control and managing a station's playout. However, the quest to seek greater ROI and improved efficiencies is expanding that role.

"As broadcasting in general becomes more complex the leading automation providers have to expand their presence in the station. Automation needs to expand beyond master control and facilitate the integration of master control into the rest of the station," said Sundance Digital's Johnson. "Master control has always been an island inside a broadcast facility with large barriers preventing effective communication with the rest of the station. Automation must play a key role in breaking down these barriers and integrating with the rest of the station," he said.

A major step in that direction is the work of the SMPTE S22-10 Data Exchange Working Group. Composed of a variety of automation, traffic, storage and content delivery system "The role of the traffic department has always been to direct what is supposed to play on-air, but because the interface between traffic and automation has been rudimentary at best, master control personnel had to modify the list extensively," explained Sundance Digital's Johnson. "Sundance is a charter member of the SMPTE S22 committee, which is developing a sophisticated XML protocol for automation and traffic to communicate with each other. The end result will be tighter communication between the two systems, and



S22 also encompasses content delivery systems, furthering their integration into station operations.

"The SMPTE working group is designing a protocol that will facilitate real-time communications between these systems, as well as the content delivery systems."

—Jamie Meyer, Pathfire

vendors, the group will soon submit a proposed standard to SMPTE for a messaging system that moves critical data back and forth between traffic, server, asset management, content delivery and master control systems. this will potentially allow traffic to drive the master control automation. Ingesting and program timing will continue in the domain of master control, but the management of the list will migrate to traffic."



A standardized interface and communications protocol makes both manufacturer and clients happier by reducing hardware and software conflicts.

That means many things from a practical point of view, but perhaps the most important is the proposed S22 standard, which will allow incompatible traffic and master control systems to communicate with each other.

S22, or a standard like it, is necessary because traffic and automation systems have different origins with different development histories. "Historically, the proprietary operations of the disparate systems resulted in highly complex file

translation schemes that were often unique to this process," explained Pathfire's Meyer. "Couple that with batch-oriented processing of the traffic information, and this makes for a complex task of getting the schedule into master control.

"The SMPTE working group is designing a protocol that will facilitate real-time communications between these systems, as well as the content delivery systems. This level of communications will significantly change the nature of the operations and can extend the master control console directly to the desks of the traffic personnel. Managing scheduling of last minute ad sales, routine schedule changes and media management tasks can immediately benefit from these communications."

The upside of this approach is clear to Paul Turner, vice president of product market for Omneon Video Networks. "You certainly can see in this scenario the advantages. Rather than filling out a paper request and going to the master control operator, you actually can do this from traffic. Now you can start to see the value of this and deal with the business realities of TV."

MULTICASTING AND BEYOND

Better communication between traffic and master control couldn't



G/grass valley

come at a better time. When fully implemented, S22 should dramatically improve station efficiency — a critical factor as stations go forward and look for ways to program, schedule and control multicast channels.

"The profit margins on multicasts are simply not the same as on the broadcaster's main channel," explained Sundance Digital's Johnson. "For this reason alone, automation is a requirement to keep costs down."

Stephens of Professional Communications Systems concurred. "The use of automation in single

of make goods to customers, thus increasing profits," he added.

"Automation can assist in the task of multicasting," explained Pathfire's Meyer. "Formats used in multicasting can be the larger driver to successful implementation of the multiple channels. New content outlets, such as podcasting, provide a unique set of challenges to the station that an automation system cannot solve. However, automating a high-definition feed and downconverting to the analog feed can be easily accommodated



WMFE-TV runs a multichannel operation with the aid of a Professional Communications Systems-designed workflow.

"The use of automation in single and multichannel operations has proven to improve a station's performance, reduce overhead and increase profits."

-Larry Stephens, Professional Communications Systems

and multichannel operations has proven to improve a station's performance, reduce overhead and increase profits," he said.

"Master control requires fewer operators, thus lowering overhead. Scheduling and play-to-air responwith the automation system, just as multiple channels are broadcast from a single facility today."

Ed Casaccia, news workflow manager for Grass Valley, put it another way: "Automation is the crux of any multicasting strategy. Without it, all



KTCA in Minneapolis-St. Paul, MN, relies on station automation from Sundance Digital.

sibilities are being streamlined to the traffic department, eliminating the need to pass daily logs through more than one set of hands, thus reducing the possibility of errors. Fewer mistakes means a lower rate you've done is moved your personnel cost from one point to another."

Beyond multicasting, the reach of automation may encompass content production and asset management, explained Sundance Digital's Johnson. "Leading automation providers will be integrating sophisticated asset and workflow management engines into their products so that the management of media can start much farther up the content creation chain. The asset management system's integration with automation will also facilitate alternate means of distribution by links to various VOD providers," he said.

"Streamlining the process of content preparation is the current target of the automation vendors," said Pathfire's Meyer. "With the proliferation of digitally delivered content and ready access to the metadata, this process is an easy candidate for automating."

Already Grass Valley is putting the concept of automating content preparation to work in the form of Ignite, which lets users produce news and entertainment programming with one or two people.

"With systems like Ignite," said Grass Valley's Casaccia, "we are taking the automation philosophy of being able to continue a high level of performance with a low level of cost beyond transmission and into creation of content. Ignite uses some of the same technology as station automation, delivering the ability to do more with less as well as with creation."

HD Leadership

We understand your demand for more advances in HD solutions for sports, drama, and documentary production. That's why we offer the industry's broadest range of cost-effective HD and multi-format solutions—from cameras, switchers, and servers to feature editing, control-room, transmission, infrastructure, and digital-mobility technologies.

We're also in sync with the demand for HD news solutions. It's why we created the Infinity Series of IT-immersed camcorders, digital media recorders, and REV PRO™ removable media; the Aurora™ HD hard-news editor, the Canopus Edius™ multi-format craft editor, a full range of software codecs, and our Ignite HD control-room solution.

For post-production professionals, we offer HD and multi-format desktop video editing solutions, desktop media-conversion devices, digital intermediate workflow products, and digital cinematography solutions.

And as HD continues to become an important component of digital distribution, we are ready with a full complement of encoders, decoders, multiplexers, and network adaptors.

Any content. Any time. Any place.

Like HD, the demand for and accessibility to IPTV services will grow at a brisk pace. And mobility applications aren't far behind.

Our end-to-end strategy sets us apart because of our support for multi-authored, multi-format, multi-distribution content-publishing models. Whether it's play to air, online, into archive, or mcbility, we have solutions to help deliver your high-value content.

In broadcast, we support solutions for live production, broadcast and content playout, facility infrastructures, and media and facilities management.

We also offer everything from infrastructure software and hardware to deliver live programming and video-on-demand (VOD) services, to set top boxes.

We also support cellular operators with a full complement of solutions for television services, including content creation and head-end equipment as well as middleware and VOD servers needed for 3G services.

No other company can help you get more content to more places.

"...and get it to all these different destinations?"

To learn more, please visit www.thomsongrassvalley.com/workflows





MANAGING ASSETS:

With today's move to file-based workflows, asset management has never been more important.

sset management systems, which have become a reality of life for broadcasters existing in a file-based world, come in all shapes and sizes. On their most basic level, content management tools are used to schedule simple playback functions from a playout server. On the other end of the continuum are massive repositories of online, near-line and offline storage for a combination of highresolution and proxy material on everything from television playout servers to DVDs.

But for broadcasters looking to put their hands on a news clip that aired last week, a promo from last month or a segment from last Sunday's local roundtable show, the need is pretty clear, even if the terminology might not be. Broadcasters want to search their archive, retrieve the right item and get on with their business.

Unfortunately, according to Sundance Digital president, Robert Johnson, that's not always what they've gotten. "Traditionally, the asset management systems sold to broadcasters have been developed for another business — such as pre-press — and have also been extremely expensive. This has been attributed to a low adoption rate of asset management systems at broadcast facilities and also — not surprisingly — a high failure rate for the companies who have been selling these products!" he said.

"What does make sense for broadcast facilities of almost any size is a purpose-built, cost-effective asset management system," Johnson said. "The new breed of systems ties in tightly with automation and with other broadcastspecific pieces of hardware, such as graphics CGs and editors."

Tight integration with automation systems addresses one level of asset management, said Grass Valley chief technology officer, Ray Baldock. "You already have a content and asset management system as a fundamental part of every automation system. If it can ingest mate-

agement is a little more complex because there are far more users. It needs to support various resolutions and include the notion of lifecycle management. Content may often be identified as raw footage, edited content, approved for air or aired, and content in the archive may also be archived," Baldock said.

Where things get a little dicey is asset management on a grand scale, he said. "Where I believe there is a struggle in embracing asset management is the notion of establishing it at a higher level to facilitate the exchange of assets between stations or between companies



Content and asset management is part of every automation system and can scale from there in complexity and expense.

rial, it has to be able to manage and provide searchable access for users. But admittedly, this is rudimentary and is often only implemented on a local scale," he said.

"The next step up is a newsroom system. The newsroom's asset man-

distributed geographically. This is where the advantages have rarely been able to justify the costs, especially if a return is expected in the short term," he said. However, for most stations such sweeping systems and the concerns over return on investment associated with acquiring them are not a factor.

For small stations, the thought of adding another system can be daunting, but it shouldn't be, said Omneon Video Networks vice president of marketing, Geoff Stedman. "Sometimes small stations get scared off. That's yet another system that has to get put in, and it will be costly and disruptive," he explained. "As automation systems integrate more

puter market to keep costs under tight control. And while that applies to aspects of asset management, stations that rely on off-the-shelf disks, RAIDs and network switches for online storage do so at their own peril, said Grass Valley news workflow manager, Ed Casaccia. "Whenever you build a technological device — particularly a computer IT-based device — there are biases built into it in terms of what size files will be

Partitive Direct (RIMOTERNIT) So CR Sord Market Jode Spic Price S Send Market Jode Spic Frace S Send Market Jode Spic Fr

Pathfire's direct encode side provides content providers complete control.

"Even though the hardware might be the same, there are crucial differences to make this equipment appropriate for the area it will work in."

- Ed Casaccia, Grass Valley

content management functionality, stations evaluating how to manage their content will be able to find systems that offer the level of content management they need. Systems that make it much easier and offer serving functions at the same time are important. There are content management systems that are

stored and how the firmware will deal with large files and small files," Casaccia explained.

"Even though the hardware might be the same, there are crucial differences to make this equipment appropriate for the area it will work in," he said. "The thought that you can buy a bunch of RAIDs of broadcast and workgroups, David Schleifer, concurred, "Most generic content management systems are not optimized for the type of files, volume, size and lifecycle of files that broadcasters use and as a result can slow the process of broadcast down."

However, such systems may have an important role to play in near-line or offline storage where demands on hardware performance are far less. "The off-the-shelf systems simply lack throughput for playout. In almost all cases, that is what renders off-the-shelf storage inappropriate," said Omneon Video Networks vice president of product marketing, Paul Turner.

"A more generic approach can be appropriate as long as the systems controlling that storage are tuned for media in offline applications," he explained. "A lot of off-the-shelf systems are good with small files, but when asking for very large files — gigabytes in size — those systems are not tuned for that."

What will be stored offline, online or near-line is a function of the importance of the media in question. "Where do you store media?" Turner asked rhetorically. "It depends on the value of material at the time. News material is extremely valuable while it's current. The whole point is to get it on-air. Store it directly on the



Transmission and reception of files via satellite rather than video add efficiency and savings.

appropriate for smaller stations," Stedman said,

OFF THE SHELF

One of the most attractive promises of IT is leveraging the economies of scale of the immense com-

and a switch and have a multiplestream, high-bandwidth system that's stable is wildly optimistic. It's in the software, the firmware, where the hardware is optimized for a given application."

Avid Technology vice president

Avid play-to-air solutions: complete confidence

It all comes down to this: going on air as scheduled with all channels playing the right program—day after day, year after year—without fail. Avid play-to-air solutions are trusted by broadcasters around the world for their unmatched flexibility, video quality, and reliability, because everything depends on getting the picture to air.

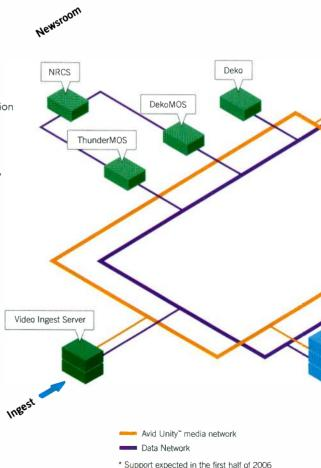
MediaStream play-to-air servers Switch between SD and HD delivery

With standard HD and SD support, MediaStream™ servers let broadcasters save, store, move, and play clips in SD or HD within the same system. Because there is no need to buy separate SD and HD storage, this makes a faster return on investment possible for stations of all sizes.

In addition, every MediaStream system features built-in up-conversion and down-conversion so that broadcasters can take programming in any format and move from SD to HD or HD to SD instantly—and back out to air. There's no need for separate SD or HD systems or even separate SD and HD playlists. One server system, one playlist, and one consistent video format ensure interoperation with third-party broadcast solutions and seamless play-to-air operations, regardless of format.

Streamline multichannel playout

MediaStream servers can be configured from just a few channels using a standalone server to up to 100 simultaneous channels with completely redundant networked storage. All chassis-level components are the same, so a small server configuration can be easily upgraded to a larger server configuration.





TransferMarager* DekoCast* Thunder TransferManager* Thunder Thunder ThunderBrowse NewsCutter* Adrenaline** NewsCutter* Adrenaline*

Thunder live production servers Handle live events anywhere

Thunder® systems consolidate playback of animated backgrounds, packages, stills, promo clips, sports and entertainment graphics, short video clips, and branding elements in HD or SD. Combining multiple channels of video clips, keys, audio, and gorgeous Deko® graphics with comprehensive automation and MOS support, the compact Thunder system is built for live production, replaces multiple devices, and puts up-to-the second stills and clips at the director's fingertips.

Fast-paced live events require constant updating of scores, prices, stats, results, or standings. Avid Deko CG systems enable live data integration, reducing the chance of errors under the most demanding circumstances. Graphics producers create templates for full-screen, lower-third, ticker-style, or multi-layered text displays—once—and ensure on-air accuracy with dynamic data pulled directly from live databases.

Broadcasters can prepare clips, graphics, stills, and packages ahead of time. No matter what happens, Avid Thunder video servers have everything available at the push of a button—ready for any news, sports, or live event surprises.

At playout, the operator can execute fast, mistake-free playout of graphics, clips, animations, and custom functions with single keystrokes.

To learn more visit www.avid.com/Broadcast





A strategic approach to media storage will assign the appropriate level of storage performance to the demands of the task at hand.

playout server, and when you're done with it, move it to a storage server. Playout severs have specific technology taken into account to meet playout requirements."

Media should be moved from one storage device to another as its value changes, and that movement isn't one-way, Turner explained. "News is very valuable when you first get it. That's when you put it on a relatively quick access storage media, then move it off to another storage media as its timeliness wanes," he said.

Pointing to the July 2000 crash of the Concord outside Paris, Turner illustrated how the value of an asset can change and in the process change where it should be stored. "When the Concord went down in Paris, the material was of massive importance for the first week. It waned a week out from that. Then it dropped in value until modifications were made to the Concord. On the one-year anniversary, the value of that material rose. There are spikes," he said.

"In the second stage, you move it to some spinning disk that is less expensive than playback storage but still gives you nonlinear access," Turner explained. As it continues to wane, move it to a DVD library or some StorageTek device. Then as it peaks again, you bring it back to the mid-point. You have to be able to search it, store it and find it and tell it to easily move from Point A to Point B."

In other words, whatever layer of storage is used in television needs to be matched to the requirements of the workflow. "Think of a broadcast operation as a manufacturing factory for media," Omneon's Stedman said. "It is a workflow, and to the extent storage can be an active part of workflow, it will make that

FADETO BLACK

Part of the reason asset management means different things to different people is because most systems are as unique as the needs of their users. Taking a strategic approach to media storage management is a necessity, according to Sundance Digital's Johnson. "The 'correct' answer for which type of storage to use varies greatly depending on several factors, including budget," he explained.

"You have to be able to easily search it, store it, find it and tell it to move from Point A to Point B."

-Robert Johnson, Sundance Digital

process more productive. Generic, passive, off-the-shelf storage is available, but it really isn't as useful to broadcasters."

As Avid Technology's Schleifer put it, "Broadcasters — like many others — are driven to want everything everywhere all of the time.

For example, Johnson says, "The cost of spinning disk storage continues to drop dramatically. And this is certainly a good place to park media.

"However, removable storage, be it tape or DVD, is still cheaper on a per terabyte level. And it also



Most stations choose a combination of storage platforms for digital assets. For online storage, systems optimized specifically for broadcast are needed.

Technology and price still get in the way of achieving this goal.

"Today, it makes a lot of sense to maintain a large pool of online storage to enable the workflow benefits that it supports. Behind the online storage, you can then position an archive system or a near-line and an archive system," he said. has the added benefit that it can be removed and stored off-site," Johnson said.

"Given the budget," he said, "most broadcast facilities are opting for a combination of a spinning disk cache combined with a larger robotic storage system for longer term storage."

From wide screen to small screen...

From home to mobile phone...

From "broadcast for all" to "just for me"...




Multi-channel, multi-format and multi-resolution systems that enable you to simultaneously deliver value-added services over wireless and wired networks to a variety of devices. Powerful solutions for generating a more dynamic and personalized viewing experience that better attracts and satisfies viewers. **Harmonic.** Market-leading digital video, broadband transport and IP delivery solutions that are literally multiplying the power of TV for broadcasters around the world.

Call us or visit harmonicinc.com to learn how we canmultiply the power of TV for you.

Harmonic Mu

Harmonic Inc. • 549 Baltic Way • Sunnyvale, CA 94089 • Tel: 1.800.828.5521 or +1.408.542.2559



DISTRIBUTION AVENUES:

The Web, cell phones and other channels allow local TV stations to serve viewers on the go.

ot too long ago, the competitive landscape of television was clearly understood. But today, several factors are converging to change the lay of the land.

New, more affordable means of production are broadening the accessibility of video creation to a growing circle of people. Broadband Internet coupled with efficient video codecs is making the Web a practical avenue for content distribution on a mass scale. With an estimated 47 million broadband customers in the United States and 215 million worldwide in 2005, the ability to reach a sizeable audience via nontraditional means has never been greater.

Already, specialty Internet television channels devoted to niche topics, such as yacht racing, extreme sports and home movie clips, abound. Brightcove, a startup company developing a self-described open Internet TV service, says that there will be as many video channels as there are Web sites at some point in the future.

Add to that the growth of videoenabled cell phones, 14 million iPods sold over the Christmas holiday (many of which were video iPods), 8 million video downloads from iTunes since its introduction and the burgeoning interest in IPTV among telecommunications companies, and it's clear that video distribution is changing radically.

While it's unclear exactly how these alternate distribution avenues

will take hold, which will succeed and which will fail, one fact remains certain: These new distribution avenues are a double-edged sword for broadcasters. On the one hand, they increase competition for viewership from never-before-contemplated competitors. On the other, they offer networks and local broadcasters a new way to serve their established audience how and when that audience wants to be served. In doing so, they reveal a potentially important opportunity.

KEEP IT LOCAL

The dramatic use of webcasting helped New Orleans broadcasters serve viewers after their transmitter an important element: localism. That's the special magic of hometown television stations.

"The concept of local, video-based (as opposed to print) news is one that will stay with us for a long time," said Sundance Digital president, Robert Johnson. "While the method of distribution may change over time, there is no doubt that there is a market for local newscasts. Many local stations currently put news clips on their Web sites. And the transition from Web-based video to iPod, cell phones or video on demand is fairly simple."

Grass Valley news workflow manager, Ed Casaccia, agreed. "Local broadcasters have spent almost



Broadcasters looking to generate revenue from emerging distribution avenues must find ways to repurpose what happens on the set for new aspect ratios, bit rates and resolutions.

sites were destroyed by Hurricane Katrina. The everyday use of the Web allows TV stations to stream news stories to their audience. These distribution channels share 60 years developing the tools and operational infrastructure to do a thorough and economical job of capturing local audio/video actuality," he said. "The appeal of it is

MPEG

MPEG

VC

3

reasons

more operators are betting their service on Harmonic

High-Performance DiviCom® Encoding Solutions



Call us or visit harmonicinc.com to find out how Harmonic can build exceptional value for you.

Harmonic Inc. • 549 Baltic Way • Sunnyvale, CA 94089 • Tel: 1.800.828.5521 or +1.408.542.2559



More efficient codecs enable alternate distribution channels, transforming satellite backhaul at this PanAmSat Ellenwood facility.

something that can't be matched by satellite service or any other national service.

"The same thing that makes the local news appealing — the 'let's all get together at 6 p.m. and find out about our community' — works in the mobile environment. And it is the same sort of appeal that is found in radio."

Vigorously pursuing these new distribution channels with coverage of news, weather, sports scores and other items of local interest is likely to benefit stations in a couple of ways. "There are two reasons to deliver content through nontraditional methods," explained Avid Technology vice president of broadcast and workgroups, David Schleifer.

"The first is to derive specific revenue from them, and that comes down to subscription services or advertising. The second is to increase the value of the brand and to control your user's experience by reaching viewers when it is appropriate and moving them to your revenue-generating outlets. For example, increase your ratings (and revenue) by giving your phone viewers a compelling reason to tune in," he said.

However, there is no automatic success in these uncharted waters. Generating revenue and increasing brand awareness demands proper planning in the view of Larry Stephens, system sales engineer and account manager at Professional Communications Systems.

"In order to compete effectively in the marketplace, broadcasters must be able to define and fully understand their business goals and objectives," he said. "Each department plays an important role in making a station's plan ultimately successful. Similarly, having buy-in from each department and its personnel will make achievement of the goal that much more viable. My recommendation is that stations have been putting the technology and workflow in place to serve up a combination of SD and HD channels once the DTV transition is complete. Such flexibility gives them a leg up in serving up content for multiple distribution formats.

"The key issue is how to create a flexible environment that can switch seamlessly to the requirements of whatever job is thrown at it — an environment that works in SD/HD or a combination of the two (and does so in a way that the operator may not even notice be-

"There are two reasons to deliver content through nontraditional methods: ... derive specific revenue (and) increase the value of the brand." —David Schleifer, Avid Technology

tions take the time, effort and money to put together a comprehensive, firm plan," Stephens added.

A LEG UP

Today's broadcasters exist in a world of mixed resolutions and as-

cause the equipment takes care of the conversion). This means one set of equipment, one set of operators, one set of training and so on," said Snell & Wilcox vice president of strategic marketing, Joe Zaller. "At Snell & Wilcox, we have made it



Local broadcasters can always attract an audience, regardless of how that news is distributed, because of viewers' interest about what's happening in their communities.

pect ratios and may have an advantage when it comes to capitalizing on the opportunities these new distribution avenues present. After all, for the past several years, many staour mission to eliminate incompatible standards and formats, making technology an enabler, not a limitation for our customers," he said.

"A file-based approach certainly

THE WEB IS GOLDEN FOR LOCAL STATIONS, SAYS TVB-SPONSORED SURVEY

ocal TV online advertising grew at an exponential rate last year and is expected to grow by 39 percent across all markets this year, according to a new Television Bureau (TVB) survey.

The survey, "Benchmarking the local Web site marketplace," was commissioned by TVB and conducted by Borrell Associates. It found that during 2005, local TV stations increased their online ad share an average of two percentage points over the 12-month period. The survey revealed that several stations captured more than 15 percent of all locally spent online advertising dollars in 2005 and that some station groups are now generating millions of dollars from Internet operations.

Among other findings, the survey reveals:

- By 2005's end, local broadcast stations had generated an estimated \$283 million, twice as much as they did in 2004.
- Many TV Web operations stepped up sales efforts last year, growing their online ad revenues an average of 46 percent.
- More than 100 stations many of them UPN, WB and Fox affiliates — started generating money from their

Web sites for the first time in 2005.

- In 2005, TV local Web revenues accounted for a 6 percent share of all locally spent online advertising, a gain of two percentage points from 2004. The gain, though on a relatively small portion of \$3.9 billion, is still impressive.
- The survey further projects local online advertising will grow 28 percent in 2006 across all local markets. Adding local paid search advertising to the equation, the growth climbs to 39 percent.

The survey revealed that smaller markets did a better job capturing online share than those in big markets — on average three times more ad share. It also found that last year, more than 20 percent of broadcasters reported that online sales grew more than 100 percent from the previous year. Most stations generated hundreds of thousands of dollars from online sales in 2005.

While cars and health care were the most popular ad sales categories, nontraditional ad revenue, particularly from real estate and financial services, showed growth in 2005.

helps with multiple resolutions and aspect ratios," said Grass Valley's Casaccia. "We are having to do that for the broadcast infrastructure, combining 16:9 and 4:3. So we need the tools to deal with different resolutions, file types and bit rates on the same timeline. That al-

other than the usual TV experience
— for the lean-forward computer
experience and hold-it-out-atarm's length experience as opposed
to a lean-back TV experience."

In terms of technology, the fundamental enabler that will support broadcasters as they repurpose the he explained. "In reality, parallel workflows — that allow all of these deliverables to be processed at the same time and support reuse of materials — are the keys to success, and they depend on simultaneous access to the media and information throughout the process."

Omneon Video Networks vice president of marketing, Geoff Stedman, concurs. "You are basically talking about files to start with and making different versions for different distribution venues — being able to implement a shared storage environment to support file-based workflows."

However, unbridled access to these assets across a group of editors and producers isn't the answer, Schleifer warned. "Managing all of these assets is critical. You need to know that al. of these are tied back to the same story," he explained.

"You need to take advantage of everything possible that is common across the distribution vehicles, and you have to allow each deliverable to be worked on without disturbing any of the others.




With the prospect of delivering viewer access to content via multiple platforms on the horizon, broadcasters will have to find economic models that make sense.

lows you to determine which set of output options you want when you publish content.


"These options will allow users to compose the content for a medium

same basic content for various distribution channels is the storage, according to Avid Technology's Schleifer. "It may seem odd to say this, but shared storage is the key,"



CineAlta[™] 24P, HD, optical disc recording, and editing on your laptop... all for a suggested list price under §17K. www.sony.com/CineAlta

SONY





THE NEW WAY OF BUSINESS

Video Over IP AV/IT 16:9 Mülti-Format HD SNMP Proxy Edit XDCAM" HD

For example, someone building a story for a cell phone can't interrupt or add burden to the people putting your product on the air," he said. That, according to Johnson of Sundance Digital, is the province of a "sophisticated automation system and asset management software so that broadcasters can leverage the material."

Fundamental to serving content to such diverse distribution avenues is deciding what format and bit rates will be supported out of the playout server and whether or not content must be real time before you begin. "At some point in time, you need to transcode from the input format to the final output format, and that transcoding can be real time using hardware, which has its limits, or a non-real-time multi-pass process using VC1 or MPEG-4 AVC," explained Omneon Video Networks vice president of product marketing, Paul Turner.

"That's good for when you wish to allow the software to chew on the material for enough time to get the desired bit rate. If you are delivering something at a relatively high bit rate, such as MPEG-1, MPEG-2 and even MPEG-4 at the moment, streamed in real time to your audience, you'll do that with a real-time piece of hardware. This approach is appropriate for companies providing news and sports," he said.

About 18 months ago, Harmonic saw that broadcasters, cable operators and others would soon want to serve content through these yet-to-emerge distribution avenues without having to change direction. To do so would require significant investment in capital and operational resources, said Harmonic director of satellite and broadcast marketing, Shahar Bar.

"The market has a need to distribute to multiple vehicles. Broadcasts and other content providers ask, 'How do I build for these different distribution platforms with-

out duplicating infrastructure?" he explained.

"Two years ago, they would have had to build a platform for ATSC, a second for IPTV, a third for the Web and a fourth for another platform. dant infrastructure. "Hypothetically, let's say I was to build distribution for three vehicles with a \$100,000 capital expenditure per vehicle. That's an expenditure of \$300,000. I would wind up paying half of that

"At some point in time, you need to transcode from the input format to the final output format." —Paul Turner, Omneon Video Networks

Technically, that approach is possible, but it is very expensive from a capital perspective and an operational cost perspective," Bar said.

"Instead of having multiple platforms, why not build a single platform that serves multiple distribution avenues? That's important for our service providers and broadcasters to have, and hence we developed that into a product, the Electra 5000," he said.

At IBC2005 in Amsterdam, Harmonic unveiled the Electra 5000, an encoder with a single input that outputs via multiple codecs at different target resolutions at the same time.

if I were to use the Electra 5000. On capital expenditures, it will save you 50 percent, and the more distribution you have, the more it saves you. The operational savings will depend on the size of the facility, but it will require fewer people to operate."

DILUTING THE AUDIENCE

While the allure of new revenue streams and building the brand are tempting, is there a possible downside to pursuing new distribution avenues? For instance, could putting the newscast on the Web for viewers stuck in traffic also erode the existing audience as they learn



Efficiencies resulting from a file-based workflow from master control to the newsroom may free up resources that broadcasters will need to feed the new demand for content via alternate means.

"It can feed an ATSC signal, an IPTV signal and a cell phone or mobile device simultaneously," Bar said.

The intention, according to Bar, was to remove the financial burden of building and operating redun-

that they can time shift via the Web? How would advertisers respond to station sales people explaining that although the ratings have slipped, the audience is really migrating to the Web? From single-channel local stations to international broadcasting power-houses with hundreds of channels, the Omneon Spectrum™ media server satisfies broadcasters' requirements for performance, reliability and flexibility.

Ask any of our customers and they will tell you that Omneon more than meets their expectations.

When the world's eading broadcasters select media servers, they choose Omneon Spectrum media servers. Omneon provides a cost-effective solution that combines operational efficiencies and the flexib lity to satisfy multiple requirements.

Built around the concept of Smart ScalabilityTM, Omneon Spectrum systems can be configured to meet precise format channel count, bandwidth and storage specifications. What's more, Omneon Spectrum systems can then be expanded in smart, manageable increments—without replacing the original system and in many cases, without taking the system off-line.

To learn more about the unique advantages of an Omneon Spectr_m media server visit www.omneon.com.



It's not just what you serve.

It's who.



> www.omneon.com +1 866.861.5690

MOBILE ESPN KICKOFF

elevision continues its march to the small screen with this month's nationwide release of Mobile ESPN, a cell phone service giving die-hard sports fans access to sports news, scores, statistics and about 40 video clip highlights per day.

The Feb. 5 national kickoff of Mobile ESPN coincides with Super Bowl XL when the ESPN-branded Sanyo phones go on sale for \$199 at 600 Best Buy retailers. The Mobile ESPN service plan will cost subscribers between \$35 and \$225, depending on usage.

ESPN may have built its business on 24-hour cable sports, but to remain a leader in sports, it must be there whenever fans turn to a new platform, even if that means being in the palm of the viewer's hand, George Bodenheimer, co-chairman of Disney Media Networks and president of ESPN and ABC Sports, told a recent financial gathering.



ESPN hopes that die-hard sports fans will appreciate the network's repurposed video game highlights, sports news and scores for cell phones with its Feb. 5 national rollout of Mobile ESPN. Photo by Plamen Petkov.

"This could happen," said Avid Technology's Schleifer, "but each medium is different and offers different benefits. The Web offers the opportunity for depth on a subject, the phone offers immediacy and the HD screen offers unmatched picture quality and

stations to offer extended information about stories on their Web sites. That current model should prove effective for other distribution means as well," he continued.

Grass Valley chief technology officer, Ray Baldock, sees little danger

"It is incumbent on the stations to package their alternately distributed mews content ... to encourage the viewers to seek the main broadcasts." —Robert Johnson, Sundance Digital

the opportunity to tell the story with impact. If broadcasters leverage the benefits of each, they should bolster viewership, not dilute it."

In the view of Sundance Digital's Johnson, keeping or bolstering viewership doesn't just happen. Ensuring there's no audience dilution will be a proactive responsibility of every station pursuing these new distribution channels.

"I believe it is incumbent on the stations to package their alternately from audience dilution. The real threat, in his opinion, is failing to act on the opportunity these new distribution avenues present. "Think about the your news content and about an audience sitting in a bus or at a park. If you can reach that audience with some news or game highlights, you've gained audience, not lost audience — unless you choose to not participate," he said.

"Ad revenue is still a challenge," he continued. "The networks have



Simultaneous access to content as files on video servers allow a news producer to put together a version for broadcast, while an editor accesses the source content to assemble a version for cell phone subscribers.

distributed news content in such a way as to encourage the viewers to seek the main broadcasts for current, timely news," he said. "Likewise, the live broadcasts can drive viewers to the other distribution channels. It is common now for

been bringing these questions to Nielsen and Arbitron and asking when they are going to measure the real audience, including time shifting. As these new channels emerge, it will be important that there is a measure of that audience."

CONNECTING YOUR WORLD



From Ingest to Air, Pathfire Connects Your World

Pathfire's family of Connect Solutions enable hands-free movement of digital content and metadata throughout broadcast facilities.

Pathfire's solutions integrate with industry leading play-to-air servers, automation systems, news editing systems and newsroom computer systems. Pathfire's solutions eliminate the expensive, labor-intensive process of content preparation and use.

Find out now how Pathfire's solutions can provide you with the integration, control and digital asset management needed to more efficiently and cost effectively manage your operations.





ORIGINATION:

The switch from SD to HD local news origination can be made gradually, if broadcasters plan ahead.

his year, for the first time, consumers will buy more high-definition televisions than analog sets, according to the Consumer Electronics Association. The association estimates that nearly 16 million will be sold in 2006, generating \$23 billion in revenue.

These impressive numbers come on the heels of 2005, which produced a few noteworthy milestones, including:

- the production and presentation of 24 of 25 college football bowl games in HD
- the addition of "Good Morning America" to the increasing list of network HD offerings
- growing local commitment to HD for news origination
- an estimated 16 million U.S. homes with HD sets by year's end.

It's safe to say that the HD train is leaving the station, which raises the question about when the vast number of local stations will jump aboard with the origination of local news and programming. As Avid Technology vice president of broadcast and workgroups, David Schleifer, put it, "The move to HD is inevitable at this point. Generating new revenue will come from the facility's willingness to get out and establish their brand in the HD space. In part, the task of keeping the eyeballs on your HD output will rely on how much relevant content you put there."

Given the importance news has when building a station's identity

and brand, HD origination could elevate a station in viewers' eyes. "Local news is the source of station identity within a local market," explained Pathfire stations and groups product manager, Jaing the first in the market to present HD news? For KSDK-TV in St. Louis, the answer is the chance to ride the coattails of NBC Sports as it presents the Winter Olympics in HDTV from Turino, Italy. The

"The task of keeping the eyeballs on your HD output will rely on how much relevant content you put there."

—David Schleifer, Avid Technology

mie Meyer. "We anticipate local HD news origination to become more and more prevalent on a market-by-market basis. A local market will remain SD-only until one station in the market takes the leap forward into full HD produc-

Gannett-owned station will join sister stations KUSA-TV in Denver and WUSA-TV in Washington, D.C., in offering local HD news beginning on Feb. 6.

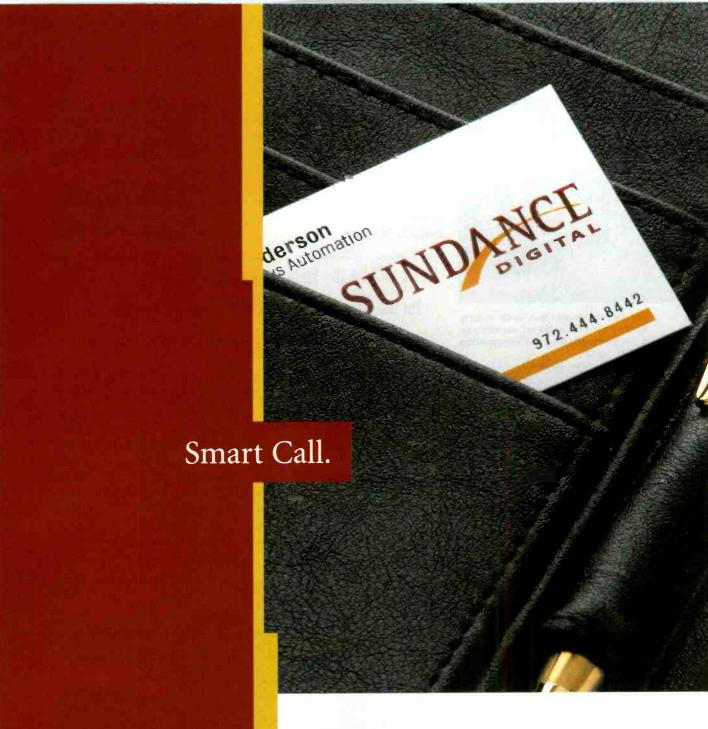
Other news stations will be motivated by news competitiveness.



ESPN created resilient, physically dispersed HD-SDI and AES paths to support its HD-originated programming.

tion, and then the competitors will follow."

But what will tip a station over the edge and make it commit to be"If I were making the decision for a local TV news operation, the first time I saw research that said one person watched my competitor



With Sundance Digital automation software, good broadcasting also means improved business results — more efficiency, greater accuracy, increased productivity and higher profitability. Now, how smart is that?

The secret lies in managing digital workflow. By integrating digital television and information technologies, our automation software handles the core operations of your broadcast business. This Digital Workflow Management helps you perform the same complex tasks you're already doing. Only with greater speed, more control and unprecedented flexibility.

That not only improves your on-air product, but also your bottom line. Just the kind of thinking that makes Sundance Digital the smartest call in the business.

SUNDANCE

BROADCAST AUTOMATION SOLUTIONS

www.sundancedigital.com

972.444.8442



For television stations with a long history of conventional operations, a gradual approach to HD origination makes sense.

and not me because of HD would be the trigger," said Ed Casaccia, a former news director and now news workflow manager at Grass Valley.

Perhaps Bob Ott, Sony vice president of optical and network products marketing, put it best, "I think it will be the same as saying, 'Should we go to color for our news or stay in black and white?' If your competition goes color, you will go color."

Ott continued, "The level of content available in HD is just going to continue to grow." Within the past few weeks, CBS announced that its owned-and-operated local affiliates will begin HD news operations with assistance from Sony XDCAM HD. The first CBS stations to begin using the optical disc recording technology for news will be WBZ-TV in Boston and WBBM-TV in Chicago.

A growing amount of HD content is spurring demand, and that becomes apparent when the United States is compared with the rest of the world, according to Shahar Bar, director of satellite and broadcast marketing for Harmonic. "I think the interest in HD in the United States is somewhat different than what is happening in the rest of the world," he said. "The United States

is moving toward HD much faster. The volume market will adopt HD quickly, and the transition from standard definition to high definition will be fast. Once they are used to high definition, many consumers are not likely to choose SD programming when an HD version is available," he said.

most cases, it has been about building out the infrastructure over time — first the transmitter and routing, then the playout servers and editing.

"It is possible to produce standalone, less time-intensive programs like magazine shows with a few cameras and one or two stand-

"It will be the same as saying, 'Should we go to color for our news story or stay in black and white?' If your competition goes color, you will go color."

—Bob Ott, Sony

HDTRANSITION

Next to a lack of audience, which is changing dramatically, the next most common objection to HD local program origination — especially news — is the lack of a sound business model. But that point of view assumes that the switch to HD would require a new set of everything.

alone editing systems. News is an area where there is some complexity. While we could deliver an endto-end HD solution to the market today, most facilities will still be getting their feeds in SD, so inevitably stations will still be in a mixed mode for a while."

Snell & Wilcox vice president of marketing, Joe Zaller, agreed, "Most



Even if broadcasters choose not to air HD at this time, they may still want to begin building an HD news archive by capturing in HD now.

Fortunately, stations have an alternative. Rather than creating HD from nothing, stations now have the option of easing in to HD.

"Moving to HD has not been about throwing the switch over a weekend and making an exclusive transition," said Avid's Schleifer. "In stations plan for a gradual transition of their operations to HD," he said. "At Snell & Wilcox, we've taken the decision to, whenever possible, make all our products both SD- and HD-capable. This means that a broadcaster can buy a piece of equipment that's fit for purpose

today and have the peace of mind that the same equipment will work equally well in the future when the station moves to HD operations," he said.

The company's SD-HD production switcher is an example of this philosophy in practice, he said. "Kahuna's powerful functionality has many practical benefits beyond the elimination of external upconvert-

same media in XDCAM HD as in XDCAM SD. And if you look, you see the same capability in analog with Betacam and Betacam SP; Betacam SP playing back in Digital Betacam and IMX decks," he said.

"If your station is not going to HD today, you can use the DVCAM recording capability of XDCAM HD, or you can — with the built-in downconverter — play out SD in

One design goal of the Snell & Wilcox Kahuna production switcher was to help stations ease into HD production when they are ready.

HD with certain modifications based on the infrastructure. And

we have an HD-SDI connection for

interface to switchers with that in-

Grass Valley, too, has designed

put," Ott said.

"People previously had only one option: buy an HD camcorder and throw away their SD camcorder." —Ray Baldock, Grass Valley

ers and downconverters. The problems associated with the size, positioning and resolutions of graphics becomes a thing of the past. And Kahuna does all this as part of an integrated system that incorporates minimum delay," Zaller said.

Snell & Wilcox is not alone in its desire to design equipment that smooths the transition from SD anamorphic, 4:3 centerpunched or letterbox. This approach allows you to archive all of your news in HD and deliver with your existing SD system until you're ready for HD," he said.

"The second aspect of our system is we originate at 25Mb," he explained. "We have a variable bit rate, 35Mb and 18Mb. But 25Mb

its Infinity newsgathering and production system around the concept of allowing customers to make an easy SD-to-HD transition. "Let's talk about the barriers to making the shift to HD," said company chief technology officer, Ray Baldock. "People previously had only one option: buy an HD camcorder and throw away their SD camcorder. That's a barrier — a big one for many local stations.

"So part of the approach we are

"So part of the approach we are taking with Infinity is to provide both HD and SD in a camcorder and field editing equipment. Then as people invest in field equipment, they can have confidence that they can continue shooting in SD, and they can make the switch to HD by simply flipping the switch," he said.

"And we have tried to lower the cost by providing comprehensive connectivity from all of our new products to the IT world, including the laptops many news crews are carrying. We use a standard Iomega rigid removable hard disk format called REV. Customers can buy a portable 3.5in REV drive, plug it



Like its SD predecessor, Sony's XDCAM HD offers flexibility in the field for local stations seeking an evolutionary way to ease into HD news acquisition.

to HD in the future. Sony's new XDCAM HD was designed to protect stations today and let them plan for tomorrow, said the company's Ott.

"Sony has made the decision to protect legacy formats as much as possible. We use the

was the standard established with DVCAM, and that is available on XDCAM HD," he said.

"If I have an editing system set up with 25Mb capability, I wouldn't have to increase storage. If you were able to pass a DV signal though your plant, you can pass XDCAM



MPEG 4 AVC and DVB S2 are adding new efficiency to satellite transmission of HD programming.

into the USB 2 port of their laptop, take the disk out of their camcorder and have an HD viewing station. That's another way we are trying to ease the transition.

"We are also affecting the cost of transition from the point of view of the lens. With the Infinity camcorder, stations can use their old SD lens. While I'm not advocating this for optimal HD performance, it can be done. For many stations, the cost of upgrading the glass is a substantial barrier. It can almost double the cost of moving field equipment to HD."

The bottom line for broadcasters is that the huge gap in pricing between SD and HD equipment is closing. The key task for local stations is careful planning of the transition to HD operations. As Snell & Wilcox's Zaller put it, "Broadcasters need to create an infrastructure and environment that can operate in a flexible, hybrid way for as long as needed."

Zaller, who pointed to his company's IQ Modular Infrastructure products and Kahuna production switchers as two examples of products designed for an industry in transition, said dual support also has benefits when it comes to training. This means that you train your operators on one set of equipment, and that these op-

erators work in whatever resolution the job requires," he said. "This flexible hybrid environment leads to workflow efficiencies and greater utilization of existing and new hardware. Keep in mind that to move to HD, you don't need to throw away everything you own and start over."

MIXED WORLD

While the trend on the news and production side of television stations is to ease into HD con"There's room to grow in terms of compression efficiency in SD and HD — but especially in HD," said Harmonic's Bar. "If you look at the market for MPEG-2 HD encoders, it's not small, but it has not reached the size of the SD market. So a lot of attention was focused on SD, and it was taken to new heights. In MPEG-2 for HD, there is a lot more room to grow in compression efficiency."

Greater compression efficiency means the possibility for broad-

"Broadcasters need to create an infrastructure and environment that can operate in a flexible, hybrid way for as long as needed." —Joe Zaller, Snell & Wilcox

sists of dual standard-compatible products, that's not the only place broadcasters can expect to see the gradual progression toward better service take hold.

On the transmission side of the station, work is underway to help stations transition into getting

casters to offer a greater number of multicast channels. "Most stations currently offer one HD and one or two SD channels," said Bar.

"There's room to grow to three SD and possibly a fourth SD with an accompanying HD channel," he said. Improvements in MPEG-



TBS relies on an HD file-based production workflow with a range of modular products from Snell & Wilcox.

more out of their 6MHz channels. MPEG-2 isn't going away as part of ATSC-compliant transmission, but efforts are underway to improve its efficiency.

2 compression efficiency coincide with ratcheting up the performance of statistical multiplexing, Bar said. "Together, the two will allow that growth in efficiency."

"They listened to what we wanted, and brought us what we needed."

PCS is the ONLY integrator with a direct involvement in the day-to-day operations of dozens of TV stations.



solutions visualized.™

1.800.447.4714 www.pcomsys.com

Mike Simmons, Director of Engineering WMFE, ORLANDO, FL

"First, they did a Scope of Work plan. Then we bid it out to several integrators. The PCS proposal was custom-made for us, not a cookie-cutter approach. Plus, while we thought we knew what equipment to choose, they knew more."

For systems integration, equipment upgrades, technology expertise, installation and ongoing support, call



A MEDIA GENERAL COMPANY



WORKFLOW:

File-based workflows are transforming TV, improving efficiencies and making people more productive.

toring video files on servers and making them widely available to news, promotions, traffic and even sales departments is transforming TV one station, group and network at a time. It's easy to understand why. File-based workflows increase productivity and reduce costs compared to working with tape.

The typical station in the 1980s dubbed spots to a cart machine, recorded most of its programming via satellite, shuffled tapes around the station and used paper logs and adhesive-backed cassette labels to track which program was on which cassette. Compare that with a filebased approach.

"A file-based workflow creates a centralized access to content and offers an increased number of people access to the content," explained Grass Valley chief technology officer, Ray Baldock. "A file-based approach changes it from a linear to a parallel process."

According to Grass Valley news workflow manager, Ed Casaccia, the accessibility of content means that everyone in the station can grab portions of a video file — even as it's being recorded. Greater access equals improved efficiency.


"A linear-based workflow is a waste of time," he said. "With a linear approach, people are waiting for the relay baton — the videotape — so they can start what they must do."

RETURN ON INVESTMENT

Beyond efficiency, a file-based workflow offers a business advantage. "The well-known improvements from switching to a file-based system are better video quality, more flexible playback options and reductions in media and maintenance expenses," said Sundance Digital director of broadcast operations, Rick Stora.

"But, simply replacing tape with a video server in the on-air operations area does not relieve most of the workflow issues as long as the content is still being manipulatThe details stored in databases can be shared with other departments and business processes.

"The cost savings reveal themselves in the obvious ways of reduced media costs and videotape machine maintenance. But, really significant savings are only realized when broadcasters attempt to expand their activities and enjoy the lack of coincident cost increases that would have formerly accompanied such expansion. Since the returns on expanded activities are typically lower than a main channel operation, the expansions may only be profitable



File-based workflows position stations to provide simultaneous access of content to a variety of personnel, such as news editors, producers, craft editors and promo producers.

ed in the video domain," he said. "When a broadcaster adopts the IT methodologies of file transfer and metadata tracking for their content, huge improvements are exposed. Video can be delivered in faster-than-real-time and stored in a format that is ready to air at will.

— hence viable — because of the new workflow efficiencies."

MULTIPLE VENDORS

The challenge in implementing these systems is file exchange between IT solutions from different vendors, according to Larry

Stephens, system sales engineer and account manager at Professional Communications Systems. "The concept of a file-based workflow infrastructure is the ultimate destination. The missing element that makes it such a challenge is the lack of a universal standard that all manufacturers can and will agree on. Without it, stations face difficult decisions regarding infrastructure and technology," he said.

"Currently, there are manufacturers that offer turnkey system solutions for specific station applications, i.e., news systems, playback systems, production systems and editing," said Stephens. "What hapfile (e.g., whether it's a video, audio or data file, what kind of codec was used to compress it, the file's duration). The metadata embedded in the MXF wrapper is intended to provide enough information between two applications so they can seamlessly exchange the file.

Industry-wide implementation of MXF is well underway, but not all implementations are identical — in part because of the flexibility of the MXF format. Being a broad standard, MXF gives vendors a chance to optimize their implementation for their specific needs, such as capture, storage, archiving and interchange. That means MXF is continually



File-based systems reduce maintenance expenses and offer more flexible playback.

marketing, Joe Zaller. "Whether a company uses Snell & Wilcox MXF tools or not, the evidence suggests that they probably test their implementation against our tools."

Even if file exchange between ITbased systems from various vendors isn't an issue at a particular station, maximizing the benefits of a file-based workflow just doesn't happen without forethought and effort, according to David Schleifer, Avid Technology vice president of broadcast and workgroups. "Measuring ROI is always difficult, more so in this case because some filebased systems deliver the potential to be more efficient, but they do not dictate what you do with that efficiency. It is worth pointing out that you can work in a file-based workflow where the file replaces tape, and is moved around in a similar fashion, and in fact does not deliver much new efficiency."

"The concept of a file-based workflow infrastructure is the ultimate destination."

-Larry Stephens, Professional Communications Systems

pens, however, if a customer likes one manufacturer's editor but not its server? They can look at conversion equipment but that is expenimproving and evolving. Efforts are underway with SMPTE to harmonize aspects of MXF, such as ongoing work to standardize XML tags.



If the broadcast production system and the station's general computer network must be connected, building firewalls and blocking ports not needed for the specific application will help protect the system.

sive and complicates the overall system architecture. In addition, if there is a problem, the question always arises as to whom is at fault."

Such industry efforts as Material Exchange Format (MXF) are an important start. MXF is basically a file wrapper that describes what's in a

Snell & Wilcox has taken a leadership role in advancing the MXF standard with SMPTE. And the company offers a free MXF toolkit to the industry. Since its first offering in 2004, more than 2000 companies have downloaded the toolkit, said company vice president of

SAFETY FIRST

While greater efficiency and the likelihood of a good return on investment is enough to put stars in the eyes of a station manager contemplating a file-based workflow, a nagging concern remains. Is putting all of the station's assets in the digital basket risky? Will much of the evening news mysteriously vanish compliments of a virus or worm du jour?



The Pathfire DMG server enables digital file transfer rather than distribution of video via satellite.

"Stations face the same vulnerabilities as any group that exposes its system to the outside world," said Omneon Video Networks vice president of marketing, Geoff Stedman. "Those situations can be avoided and prevented. You don't often hear about the New York Stock Exchange or a foreign exchange getting hit. That's because there is a lot of technology to insulate these systems from the outside world."

Pathfire stations and groups product manager, Jamie Meyer agreed. "These types of issues (vulnerability to viruses, etc.) exist in any environment. The extent to which transitioning from a tapebased to a file-based workflow increases these vulnerabilities really depends on the architecture of the network infrastructure within the station. There are two facets to this: how the systems associated with the file-based workflow could be impacted by threats from elsewhere in the station and whether the introduction of file-based systems brings with it any additional vulnerabilities," he said.

"We hear many people say that they are nervous about file-based systems being vulnerable to attacks, or that they may introduce worms when these systems use the Internet for any part of the file delivery process," Meyer said. "This is a valid concern, but in many instances the biggest threat comes from the possibility that a virus or worm could be introduced by somebody in the newsroom or other part of the station opening an e-mail or visiting a Web site and downloading malware, which might then propagate into the file-based delivery systems."

There are steps stations can take to protect themselves. According to Meyer, the risk is best mitigated by building separate networks for provides alerts when any suspicious traffic is detected and, in many cases, can also actively suppress this traffic and act as a virtual patch."

DISTRIBUTION

Besides the advantages a file-based workflow offers individual stations internally, moving files rather than video can make program and commercial distribution extremely economical and reliable. The PBS Media Operations Center's deployment of a file-based program distribution

"The extent to which transitioning from a tape-based to a file-based workflow increases these vulnerabilities really depends on the architecture of the network."

—Jamie Meyer, Pathfire

broadcast production systems and for general users. He advises keeping them isolated or establishing connections between the two networks using firewalls and restricting the traffic between the two netsystem to hundreds of local public broadcasters is a prime example.

"Although, PBS currently transmits its schedule of programing hours to member stations, it eats up much more time than that for the




Once a file-based workflow is established, disaster recovery systems and procedures can be put in place for automatic safeguarding of assets.

works to only trusted devices that are absolutely necessary.

"In addition, it is prudent to block all ports other than those required for the specific applications," he said. "This security can be further enhanced by using an inline intrusion protection system, which satellite to deliver it," said Omneon Video Networks vice president of product marketing, Paul Turner. Omneon supplied server technology as part of the massive project.

"The reality of transmitting via satellite is rain fade on the way up and down. Workflow is based on




Kahuna - The world's first multi-format SD/HD production switcher

Standard definition? High definition? With Kahuna yau don't have to worry. It can handle both of them, either separately or at the same time. Even more remarkably, thanks to a new technology called FormatFusion, it can integrate any SD material, such as camera feeds or archives into HD productions, seamlessly, without the need for upconversion.

Kahuna is the most versatile switcher on the morket and the most economical. It enables you to manage the transition to HD without having to re-equip with all-HD sources and without having to put an upconverter on every SD input.

If you have no plans to go HD just yet, you can install in SD only. Then when you are ready, switch to full multi-format mode using software only, with no operational disruption.



Broadcasters can use satellite links as an effective way to move video and data between primary and backup sites.

people in Alexandria, VA, hitting play on the playout server and a whole bunch of people hitting the record button to get it in. If someone fails to press the record button in time, Alexandria has to resend the material," he said.

But that approach has been transformed into transmitting files — not video — and doing it via an FTP approach with forward error correction. In the event of rain fade, member stations can request packets. "If a couple of packets are lost, they resend those packets over a wire network, or if it's a large number of packets, they retransmit over satellite," said Turner.

As senior vice president of North American sales for PanAmSat, Kurt Riegelman has seen the transformation of video to file distribution firsthand. "Three years ago, 90 percent of syndication was delivered on an analog basis. That means that Warner Bros. rolled a tape in Los Angeles and every station had a person to flip on a recorder and record it. If it took an hour, it took an hour. That whole business has gone to a file delivery approach due to BitCentral and Pathfire," he said.

"The studios are delivering to the server, and it is easily manipulated. Packages are now real time. They show up on the server and get confirmation. The people getting them don't have to convert them. They go

right into the server. That reduces labor and cycle time and increases quality," Riegelman said.

"This one-to-many distribution model also works with news clips, making it valuable for network news," explained Riegelman. "ABC, alternatively, uses one-way distribution. It puts news on a server that local stations can access and pull material from. NPR has taken this a step further, creating a two-way distribution system called ContentDepot. It's a giant catalog that member stations can look at and order from on demand as well as offer their own inventory for fellow member stations to pull from. Creating systems that local stations can access content from is a cost-efficient and fast way to disseminate files."

DISASTER RECOVERY

If FTP has found a prominent role in the distribution of commercials and programming, couldn't simple off-site archives to full-blown redundant systems that operate in sync with the main system, but potentially never make it to air."

Omneon Video Network's Turner agreed, "The beauty of a file-based approach is you can set up an FTP site to upload files automatically, provisioning for disaster recovery through this connectivity."

This approach to disaster recovery works because copies of content can be created automatically and moved virtually anywhere over ubiquitous networks. "File-based systems have an inherent advantage when it comes to restoring lost files. Digital assets can be backed up on a regular basis or mirrored so an emergency repository is constantly maintained," said Pathfire's Meyer.

"While a backup archive can have significant results restoring content for catastrophic failures, we shouldn't overlook the benefits an archive brings to daily operations,"



Sony's XDCAM and HD XDCAM record files to optical media and easily integrate into a file-based production workflow.

the same technology be used to inoculate the content of a local station, group or network from the effects of a natural or man-made disaster?

"Many facilities that exist in potentially risky environments make provisions to keep backup copies of important materials off-site," said Sundance Digital's Stora. "These systems range in complexity from he said. "Everyday cost-incurring inconveniences that require requests for re-feeds or a resend of a dub tape can be handled by restoring a file from an off-site or centralized archive. As metadata standards are solidified, retrieving missing content from central archive will be seamless and automated. Central archiving is a significant focus in our product planning."

SAVE THE DATE



SUMMIT 2006 OCTOBER 25-26 ATLANTA

Be our guest at the fifth annual exclusive gathering of industry executives to discuss advances in News Technology.

Slated for **October 25th** and **26th** in Atlanta, News Technology Summit is a networking event designed to explore key issues—with detailed case studies, high-level keynotes and in-depth analysis.

This private summit will focus on efficiencies and opportunities in news coverage, presentation, workflow and what's ahead for this critical profit center.

Network and Station Owners, Presidents, CEO's, VP's of News Management, VP's of Technology and News Director for Stations, Groups and Networks are encouraged to attend.

Broadcasting & Cable and Broadcast Engineering NEWS TECHNOLOGY SUMMIT

Dates: Wednesday/Thursday, Oct. 25-26, 2006

Sessions begin with luncheon keynote at Noon, Wednesday and end with luncheon keynote Thursday, concluding at 2:00pm. Please schedule your your departure flights no earlier than 4:30. Program includes group cocktails and dinner Wednesday.

Location: Renaissance Concourse Hotel, Atlanta Hartsfield Airport

Attendance is limited.

This is an exclusive event, with 80-100 of the top broadcast industry executives expected to attend.

To RSVP, please contact Sandy Friedman at 646.746.6740 or safriedman@reedbusiness.com



BroadcastEngineering.

Broadcast Engineering and



We would like to thank the following sponsors for their support of our Competitive Television Summit and supplement:

GOLD SPONSORS







SONY

SILVER SPONSORS















AKG'S WMS 40 PRO Series

BYTOM PATRICK MCAULIFFE

rom cell phones and computer Internet access to low-cost microwave transmitters for ENG teams, everything is going wireless these days. Audio microphones in particular have excelled from wireless technology.

Over the years, wireless mic systems have gotten better in quality and less expensive. The new WMS 40 PRO Series wireless mic system from AKG is typical of this new breed of product.

It includes a handheld or lavalier mic, which is the transmitter, and a single or dual antenna stationary base station. For our tests and when using it for video/ENG applications, the PR 40 Miniature Portable Diversity Receiver, part of the Microtools series of add-ons to the system, helped us use it with a camera.

Working in a high RF environment

More ENG and TV documentary makers are using smaller DV

and DVC/DVCPRO cameras. And as most folks who have used them know, the onboard mics leave much to be desired.

Shooting a behind-the-scenes documentary at the recent PGA Sony Open, we needed to do one-on-one interviews with a handheld wireless mic that didn't cost an arm and a leg At the Sony PGA Open, there wasn't much time to change batteries or adjust frequencies. Luckily, the transmitter and receiver operated for more than 24 hours on a single AA size battery.

With AKG's FLEXX Diversity system technology, each unit has three frequencies for each channel in addition

There's no faster way to end a small, independent shoot than to have your gear step on the audio of a national or local TV crew.

and would work in the high RF environment with tons of other wireless systems around it. There's no faster way to end a small, independent


shoot than to have your gear step on the audio of a national or local TV crew. The WMS 40 PRC fit the bill with its High Definition Audio Performance technology, which offers a high degree of noise rejection.

to its fixed frequency. This enables you to zero in on a good frequency that won't bother other shooters and will still deliver good audio to your camera. This allows you to use your system in conjunction with other systems and add additional mics (up to nine for each base unit).

The included HT 40 Pro Cardioid handheld mic/transmitter is both handsome and rugged while being



AKG's new WMS 40 PRO Series of wireless mic solutions includes the Microtools PR 40 mini receiver, which can easily attach to any video camera.



lightweight. It weighs less than 6oz. The mic is also color coded with a small tag so it can easily be matched with its base unit or portable receiver, which makes it user-friendly.

Add-on options galore

The WMS series offers multiple options. You can have a lavalier or a handheld, multiple receivers feeding multiple recorders or audio systems,

and wireless transmitters, which are useful for musicians. All of these options are called Microtools.

The WMS Microtools PR 40 UHF portable diversity receiver is of special

TRUST

The guy you want sitting next to you...



Broadcast Engineering is that guy.

Want information about what's going on at the FCC that might affect the way you do business? Say no more.

How about news regarding the ever-changing technical data, specs, interfaces, industry trends, and equipment needed to stay that crucial techno-step* ahead?

Well look no further than Broadcast Engineering's E-Newsletters:

- RF Update Digital Signage Update News Technology Update
- Sports Technology Update
 Strategic Content Management
 Show Updates

And the great thing is, we'll never ask to borrow money for lunch.

Subscribe today and thrive tomorrow: http://www.broadcastengineering.com

*Testimonial courtesy of Kevin White, Independent Program Producer

TRUSTED, Technology Industry Leader

NETWORKING & SECURITY FOR TELEVISION:

A How-To Webinar Series from Avid and Cisco Systems

Join Broadcast Engineering with Avid and Cisco Systems® in a FREE, three-part, live Webinar series that will teach you the basics of networking and security for television. The series will show how modern IT equipment can be used to create an effective, workflow-improving media network for production and broadcast applications.

S Œ Ш



Brad Gilmer Contributing Editor Broadcast Engineering



Al Kovalick Strategist and Fellow Workgroup Solution Avid Technology



Pete Balkus Architect Avid Technology



Neville Wheeler Senior Manager Strategic Alliances Group Cisco Systems, Inc. Cisco Systems



Robert Welch Systems Engineer

SESSION 1 - BUILDING VIDEO NETWORKS

Wednesday, February 22nd 2 p.m. Eastern Standard Time

This section takes you through the process of designing a network for video and audio applications.

- Understand user requirements for video networks
- Find out how to implement video networks with IT components
- Learn best practices for building fault-tolerant networks

SESSION 2 - VIDEO AND AUDIO APPLICATIONS IN AN IT ENVIRONMENT

Wednesday, March 15th 2 p.m. Eastern Standard Time

This session builds on the first, addressing the key differences between AV transport and non-time-based applications.

- Learn the three models for moving AV digital assets across IT networks
- QOS basics for AV/IT networks eliminate the glitches
- Understand and improve TCP performance in LANs and WANs
- Find out how to create efficient workflows appreciating the tapeless advantages

SESSION 3 - NETWORK & MEDIA CONTENT SECURITY

Wednesday, April 12th 2 p.m. Eastern Standard Time

Network security

This section describes best practices for building efficient networks while maintaining a high level of security from network-based threats.

- Find out the types of network threats both internal and external
- Learn about firewalls and other security technology
- Detection and response discovering a breach and repairing it

Digital media content security, planning and putting it all together

This section describes best practices to address security from the desktop and application level.

- What are the threats, how do they propagate, what steps can you take to protect from and limit threats?
- Access vs. protection: Learn the best practices to avoid problems while meeting users' needs
- Putting it all together: the successful digital media network

Attend all three sessions and receive a certificate that may be applied to SBE re-certification.

ORGANIZED AND MODERATED BY:

Broadcast Engineering.





interest to video camera operators. The small receiver, about the size of a box of Tic Tacs, attaches to your camera and feeds the audio from the mic to the camera. This feature includes two cables, both of which have an 1/8in I/O for connection to the micro receiver. One cable has a 1/4in male plug for connection to a high-

We were able to run from one interview to another with no set up time, and the audio sounded great.

impedance input. The other has a Y connector with a 1/8in female output for headphones and a 1/8in male output for connection to the cameras or the VTR's audio input. Operating on a fixed-quartz stabilized frequency in the UHF frequency range, the PR 40 uses two swiveling antennas and two AAA batteries.

One of the nice features of the WMS 40 series is that we were able to run from one interview to another with no set up time, and the audio

sounded great. And the mic and rig look professional, which is beneficial when you are not with a major news or sports organization.

We tried the unit with two different cameras: a Sony VX-1000 DV camera and a JVC KY-27 with a BetacamSP back. We also used the WMS 40 PRO

Going to NA

Don't forget to take your March issue of

BroadcastEngineering

It's your complete guide to all the technology on the show floor.

- · Exhibitor map: Your guide to every exhibitor and booth
- FASTtrack: Quickest path to booths that have what you want
- DTV Marketplace: Hundreds of new products and services

ALL THIS AND MORE IN THE MARCH ISSUE

TRUST



SUBSCRIBE

to the Trusted Technology Leader and Stay on Top of the Industry!

For over 45 years, readers have learned to TRUST **Broadcast Engineering** editors to bring them timely, reliable and indispensable technical information.

You can TRUST Broadcast Engineering to deliver the best: It is ranked #1 most authoritative global source of technology information in the industry.*

Stay on top of the latest technology developments, new players, products & decision-makers.

SUBSCRIBE to Broadcast Engineering.

To start your FREE subscription, go to www.broadcastengineering.com and click on SUBSCRIBE NOW.

*2003 Paramount Research Study



as the Technology Leader.

TRUSTED, Technology Industry Leader

with a K-Tek boom pole. In all cases, it performed flawlessly.

The only feature I would want to add to it is a three-prong Canon balanced output on the base unit to go along with the 1/4in high-impedance balanced out. This would allow an

Balance and value

Having the ability to custom-configure a wireless mic system and mix a handheld with a lavalier are benefits that can't be overstated. I've used many different wireless mic systems, both as a professional videographer

with a balance of value and features at a cost that's less than other pro systems with similar features.

Once you've gone wireless, you'll never go back now that the audio quality of these systems rival that of corded microphones. With costs of equipment rising across the board, videographers and ENG crews looking for a professional and cost-effective wireless mic solution should consider the WMS 40 PRO series.

The abilities to custom-configure a wireless mic system and mix a handheld with a lavalier are two benefits that can't be overstated.

even better integration with mixers and audio processors. Adding a digital I/O wouldn't be a bad idea either.

and as a musician. The WMS 40 PRO and PR 40 micro receiver offer a perfect solution for today's videographer

Tom Patrick McAuliffe is a journalist, video creator and former member of the U.S. Navy's Combat Camera Group.



View an online product demo whenever you see this logo.

www.broadcastengineering.com

The Henry Stewart

Over 150 Speakers Including:

Frank Albano, VP of Operations, **E! Networks** Graham Allan, Director, Project Mgmt & Michael Martin, Senior Media Engineer, Media Tech. Board & Madi Weland Solomon, Corporate Taxonomist,

The Walt Disney Company Gordon Castle, Snr Technology Fellow for Production

& Christopher Grakal, VP DAM, Turner Broadcasting Systems Dan DiPierro, Executive Director, Archives, CBS News Carin Forman, Director, DAM

& Kevin Loftis, VP, CMS,
Discovery Communications

David Furst, Program Manager, Digital ActHive, **CanWest** Lars Holmes, Director of Media Technologies, **MTV Networks** Lou Latham,

Principal Analyst, **Gartner** Dave MacCarn, Chief Technologist, **WGBH**

Chief Technologist, **WGBH** Michael Moon,

President & CEO, **GISTICS**Stan Scoggins, VP WW Digital
Assets, **Universal Studios**Justin Shaffer,

VP & Chief Architect,
MLB Advanced Media

Skiff Wager, Principal, **SEW Consulting**, Former CIO, Scripps Networks

12th Digital Asset Management Symposium

March 13 & 14, 2006, The Hilton New York, Manhattan, USA

"Since its inception, the Henry Stewart DAM conference has been an amazing asset for me to meet others in the industry. Rather than relying on vendor showcases, this conference focuses on users of DAM systems. The contacts I have made and the information I have gained have been invaluable to me as I have moved from my first steps as a small department to an Enterprise-Wide providet of increasingly complex data." – Stan Scoggins, Universal Studios

Featuring over 100 Breakout Sessions including:

- Keynote Presentation: A History of DAM at CNN Building from Scratch
- Deploying DAM Throughout the Media Organization
- A Detailed Map of the Broadcast Engineering Workflow, Powered by DAM
- Closing the Gap Between High Level Strategic Business Requirements
 DAM Process & Technology Implementation
- The Rise of the Librarian in DAM: The Critical Role of the Archive
- Incorporating DAM into Production Processes, Workflows & Working Practices
- Production Media Asset Management & Production Workflows
- Experiences with Enterprise DAM
- How DAM has Extended Our Brand & Revenue Generating Opportunities
- Views from Companies Redefining Digital Media: From P2P Consume Networks, Blogging & Podcasting to Mobile Access Devices

"The consistent focus on DAM over the years has made this an event whose value grows the more often I attend. The story of asset management, as the technologies, processes and understanding have developed, has unfolded here with unique clarity. Henry Stewart distinguishes these events from others in the field by the wealth of real world experience represented in their panels and speakers. These are the people to learn from." – Graham Allan, The Walt Disney Company

Expo Passes Available Only \$100!

\$600 Discount for End Users

> STEWART CONFERENCE STUDES

Created & Organized by:



Register now at www.DAMusers.com

Asset management and archiving



BY JOHN LUFF

he first asset management system I remember was a small desktop file cabinet at Ohio University Television (affectionately called the OUT House). That simple cabinet held 3in x 5in cards with a record of the entire permanent tape and film library. Archiving happened when we moved tapes out of the way to a storage room somewhere else on campus. Simplicity.

Today, there are archives that hold tens of thousands of tapes in nearby storage and many more tapes in offsite storage. Managing that many physical assets requires more sophistication than what a 3in x 5in card index could supply. Of course, the 3in x 5in card approach seemed a good deal more sensible in an era when all libraries kept a card catalog.

As low-cost computers came to the broadcast business and database programs moved from the exclusive province of mainframes to much smaller machines using off-the-shelf shrink-wrapped packages, it became practical to computerize media library records. At first, this still required a huge amount of discipline because the value of the records is entirely in knowing what you have, what it contains and where it is. The best tape librarian, computerized or not, can tell you things you could not even guess at knowing.

Digitizing the content

Archiving has been dramatically affected by computerization as well as by the infusion of video servers into our industry. Once content has been stored to a server, the bits that comprise it are no different

than any other digital content. This means that complex organizations with data-intensive processes, such as is required for bank records and academic records at large universities, produce content that need not be kept beside your desk. However, it must be accessible in the event it is needed in the future.

the computerization of our industry has made the technology approachable. However, media asset management software must store a lot more than an index number and the title of the program. The number of fields in this database can be literally dozens.

The rights information, links to the original source material, date of

The most valuable diamond in the world is not likely to be as important to protect as the ... assets that record the Super Bowl this month.

Servers digitize analog content. The process of recording to a server makes digits out of analog content. Once there, that data can be treated in exactly the same way as bank records. There is, however, an important proviso: Content records in our industry can be many gigabytes in size and have enormous value as intrinsic assets. The most valuable diamond in the world is not likely to be as important to protect as the original footage from a motion picture by George Lucas or the assets that record the Super Bowl this month. This incredible rich trove of content we create in the tens of thousands of hours per day worldwide has become a staggering problem to manage and keep track of. It would not be enough to say I know we have the original footage of the final minutes of the Super Bowl, but not to know where it is.

Clearly, the need is real for a digitized asset management system, and

recording, date of last archive clone, who is in a program, episode numbers and metadata from the original shoot — including GPS and camera pointing data — are all potential elements of metadata that must be stored with, or linked inexorably to, the original content. When it is moved somewhere, the database must be updated with the location of the real asset. It might have been moved to a tape in a robotic data library, put in a box and sent off to a limestone mine, or sent to a commercial off-site data warehouse where it can be called back on a moment's notice.

The search is on

Today, many asset management systems provide rich search engines allowing content to be selected using the stored data, including visual information and caption data. Often, a link is provided that ties the original content and a proxy copy together

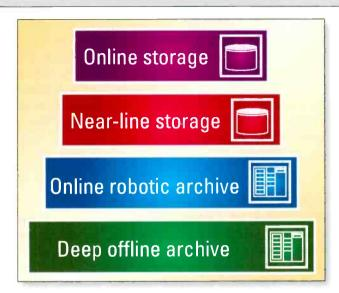


Figure 1. The four layers of archival storage. A near-line storage system acts as the first low-cost step in archiving.

so that desktop searches can be performed and the results viewed immediately, even when the original content has been moved to an off-site location.

It is not unreasonable to think of the proxy in a parentchild relationship to the high-res media. Proxies created for the purpose of a searchable archive of content can be quite "skinny" by using WM9, H.264 or other high-compression systems, unlike proxies made for editing, which must be editable frame by frame. The key is the link between the media, which must be absolute.

Layers

Archiving is certainly linked to asset management. However, it is important to look at archiving as more than a binary selection of locations. Today, layered storage systems are increasingly prevalent. In such a system, in addition to the online full-res media and proxies, a near-line storage system acts as the first low-cost step in the archiving process. (See Figure 1.) A near-line archive is usually built of arrays of inexpensive disks with high reliability, but lower performance than the storage for the online media content. It is often between 10 percent and 50 percent of the cost of implementing the online system.

Backing up the near-line archive is a deep archive. It may be a robotic DVD library or data tape archive with huge capacity. The cost per byte of storage is lower, and the quantity of storage available can be much larger than the combined near-line and online storage systems. The access time is much slower, with both the latency of the robotic search as well as the linear nature of the media slowing down retrieval and storage.

A fourth level of archive can be added with mirroring of the deep archive and even off-site storage of the physical media. This can further reduce the cost because the mechanical robot is not expanded linearly with increased total archive contents. The media asset management system must keep track of where all the assets are and contain expert rules to make decisions about where content should be stored. The decisions are made on expected or predicted needs or simple rules that take content older than a trigger value and move them to the next lower tier of the archive system.


Implementing a new system

Understanding the purpose is a good starting point when making decisions about implementation of asset management and archive. It is even better to thoroughly look at workflow and how such new systems can improve total operating efficiency. You might be surprised how much can be achieved without going to the most expensive system. Check into near-line storage as a transitional approach to a full implementation of asset management. You will find specialized vendors and automation companies that sell this kind of product at effective prices.

John Luff is the senior vice president of business development for AZCAR.




Send questions and comments to: john_luff@prismb2b.com



CAMERA

FOR-A VFC-1000: A high-speed variable frame rate camera; full frame features 250fps; split frame features a maximum of 8000fps; black and white and color models are

available; electronic shutter function enables speeds of up to 1/100,000 second for capturing sharp, high-speed images; standard recording time of four seconds, with an optional expandable recording time of 16 seconds.



714-894-3311; www.for-a.com



HD OPTICAL MEDIA CAMERAS

Sony XDCAM HD: Includes the PDW-F330 and PDW-F350 camcorders and the PDW-F70 and PDW-F30 decks; can record up to two hours of HD content; cameras offer 24p recording in SD or HD, interval recording and slow shutter; decks can upconvert XDCAM SD content recorded in the DVCAM format to 1080i HD at output.

800-686-7669; www.sony.com/professional

MULTICHANNEL DIGITAL MOSAIC SYSTEM

Harmonic IP-based ProStream 8000: Decodes and resizes embedded videos to produce video tiles or thumbnails: can integrate with existing digital television infrastructures; each multichannel mosaic is transmitted as another channel in the lineup to ensure compatibility with existing STBs and TVs; features an intuitive point-and-click user interface.

800-788-1330; www.harmonicinc.com

MEMORY BLADE

SeaChange Memory Streaming Blade: Blade adds streams, storage and ingest to independent files; features SeaChange's Axiom video operation system software, which manages the lifespan of content and offers realtime capture of content from broadcast and other sources: 1000 streams per blade can be served without impacting a server's disk performance; has four GigE ports and 3.7Gb/s throughput.

978-897-0100; www.schange.com

3-D DVE SUITE

Snell & Wilcox Kahuna IMPAKT: Switcher option offers up to four twin-channel 3-D DVEs that can apply in SD, HD or both; works in source-based or bus-based modes; effects include spheres, slabs, zooms and warps; requires no additional connections or extra rack space; controls effects from the main Kahuna control surface or from a separate 1M/E Kahuna control panel.

212-481-2416; www.snellwilcox.com

TRIPODS

Gitzo Carbon 6X: Carbon fiber tripods; feature a sixcrossed multilayer tube measuring 1mm; have an anti-leg rotation system that allows for a fast and smooth setup: are 30 percent lighter than previous versions; top castings feature high-quality corrosion-resistant, polished, stainless top casting bolts.

201-818-9500; www.bogenimaging.us

PRODUCTION SOFTWARE

Blackmagic Design DeckLink Series: The editing and composition products feature 4:4:4 10-bit RGB video capabilities; support real-time effects in HD resolutions and a full 10-bit workflow within Adobe Production Studio applications, enabling seamless transitions between video and graphic applications, including Adobe Premiere Pro 2.0. Adobe After Effects 7.0 and Adobe Photoshop CS2.

702-257-2371; www.blackmagic-design.com



TRANSPORT SYSTEM

Multidyne RGB-5000: Single-fiber, single-wavelength, digital, RGB and UXGA fiber-optic system; features Coarse Wave Division Multiplexer (CWDM) laser; transports up to 18 high-res RGB/UXGA signals on one fiber, has 10-BaseT Ethernet and bidirectional data; includes daisy-chain and star capability for point-to-multipoint monitor configurations; has total analog bandwidth of up to 500MHz supporting loop-through HD15 XVGA inputs.

516-671-7278; www.multidyne.com

Wheatstone Generation: Features MXM assignment flexibility software: MXM bus assignments save sources at setup time that can be recalled later when the source is called up on any control surface channel; assignment functions follow the source through any routing path.

252-638-7000: www.wheatstone.com



STUDIO MONITORS

JBL Professional LSR4300 Series: Monitors include the LSR4326P-powered 6in two-way system and the LSR4328P-powered 8in two-way system; feature network intelligence and a new automated version of JBL Professional's Room Mode Correction system: included in both is the Harman HiQnet network protocol that enables system-wide intelligence and allows all speakers to be centrally controlled from the mix position.

818-894-8850; www.iblpro.com

WIRELESS MONITOR TRANSMITTERS AND RECEIVER

Sennheiser SR3254-U. SR3256-U and EK3253-U: Single-channel transmitter, dual-channel transmitter and body-pack receiver are compatible with Sennheiser Evolution Series wireless G2 monitor products; offers extended tuning flexibility and 100mW output; features a 36MHz switching bandwidth; are tunable in 5kHz steps across the frequency range, offering a total of 7200 frequencies; products ship with 16 pre-coordinated preset frequencies and 16 user-assignable presets.

860-434-9190: www.sennheiserusa.com



COMMERCIAL INSERTION AND PROFANITY CLEANER

Doremi Labs LiveEditPro: Is designed for profanity delay and commercial in-

sertion systems; works with Doremi's MCS broadcast video servers and controls servers via Ethernet; delays incoming video feeds for up to several hours; to replace profanity, a pre-recorded segment, video pattern or black video can be inserted; automatically increases or decreases the delay time.

818-562-1101; www.doremilabs.com

GRAPHICS MANAGEMENT SYSTEM

Chyron MOS version 2.0: Manages graphics and creates content using any version of Chyron's Lyric CG software, online or offline; administration control is available from anywhere on the network; features a new, one-step search and fulfill menu; immediate updates of rundown changes are reflected in playlists on playout devices.

631-845-2000; www.chyron.com



empowering creativity.com

'Sure, we had detailed HD migration plans inear edit bays into non-linear HD suites for the control room, but converting With these guys on our team was beyond us



153

COLOR CORRECTOR


Edifis Finaliser SD: Color corrector system features six hours of internal SD storage and eight hours of audio; is fully automated; includes a still store for reference frames and a wipe pattern generator; has motion tracking and flare and starbust effects; features real-time signal processing and restoration tools; can be field-upgraded.

530-839-2104; www.edifis.us



Specialized Communications CinePorter CP-2: Mounts to various Panasonic P2 cameras; works like a large P2 card while writing to a shock-mounted on-board hard drive; capacity ranges from 100GB to 240GB; is hot-swappable; supports DV, DVCPRO, DVCPRO50 and DVCPROHD formats.

800-359-1858; www.spec-comm.com



AUDIO CABLES

Belden Brilliance Low Cap Speaker cables: Cables' performance gains are achieved through high-conductivity, oxygen-free, copper conductors; use a low-capacitance polyolefin dielectric; are available with 10-, 12-, 14- or 16-AWG bare copper conductors; feature round, brightly colored and satin-finished PVC jackets.

800-235-3361; www.belden.com

NEWS GRAPHICS PRODUCTION SYSTEM

Avid Technology DekoMOS 3.0: Newsroom system lets users quickly insert up-to-the-minute Deko news and information graphics into stories; features a new playback controller; graphics can be activated with production switcher or other control system; playback controller supports up to nine channels of Deko; each channel is under automatic or manual control.

978-640-6789; www.avid.com



PORTABLE WIRELESS RECEIVER

Lectrosonics UCR401: UHF receiver has a Digital Hybrid Wireless design that overcomes channel noise by combining digital audio with an analog FM wireless link; features SmartSquelch technology that adjusts squelching behavior; a DSP-generated ultrasonic pilot tone from the transmitter controls the receiver audio muting and eliminates thumps, pops and other transients.

800-821-1121; www.lectrosonics.com

DVI SWITCHER

Oxygen DCT Switcher 4:4: Is a four-input, four-output dual-layer data router for DVI and RGBHV signals; switches any input to any output independently on both the DVI layer and the analog RGBHV layer; has signal optimization facilities on each input and output; is controlled via push buttons, Ethernet or RS-232 port for integration into third-party control systems.

+44 8707 4 62062; www.oxygendct.com



INTEGRATED PRODUCTION SUITE

NewTek VT[4] version 4.6: Graphics suite includes improved 3-D animation and motion graphics tools, enhanced support for multiple monitors and improvements to the NewTek codec; features FX Monkey motion graphics and animation wizard; supports systems with three or more monitors; has new audio mixer skins; title templates now support low-res background images.

210-370-8000; www.newtek.com



GRAPHICS PLUG-IN

Inscriber TitleMotion Pro HD: Plug-in for Inscriber Title-Motion lets users strike 3-D text, effects and multilayered compositing; can add animated textures and animated kerning; 3-D effects can be applied to text and graphic objects; improves efficiency by providing offline creation capability that exports into editing studio applications.

519-570-9111; www.inscriber.com

REMOTE CONTROL SUPPORT

Euphonix EuCon, Digital Audio Denmark (DAD) AX24: AX24 converter supports Euphonix's EuCon remote control protocol; can control the AX24 directly from the Euphonix System 5-MC and MC digital audio workstation controllers via EuCon; control of the AX24 is achieved via DAD's DADman remote control software; by running DADman software, a MADI-equipped AX24 converter can transmit eight audio channels over a single coax cable to a Euphonix console.

650-855-0400; www.euphonix.com

HD/SD VIDEO CAPTURE CARD



AJA Video KONA 3: Capture card features a four-lane PCI-Express bus interface with integrated AJA QuickTime drivers; works with the Apple PowerMac G5s and Final Cut Pro; supports any uncompressed SD or HD format; features DVCPROHD hardware acceleration and HDV hardware acceleration; has Dynamic RT Extreme hardware acceleration; includes broadcast-quality hardware 10-bit up- and downconversions.

530-274-2048; www.aja.com

CONVERTER

Teranex Mini: DTV format converter can be used as a stand-alone portable DTV format converter, or three can be rack-mounted on a 1RU shelf; includes NLE ingest/playout conversions, SD camera upconversion and HD VTR downconversion; SD/HD SDI I/O with embedded audio is standard, with an option for DVI, HEMI and analog component out.

407-858-6000: www.teranex.com

MID-FRAME MATRIX

Clear-Com Eclipse Median: Frame incorporates eight interface slots and provides 112 ports in 6RU; each of the 16-port matrix cards provides full duplex connections with panels and external lines, plus intelligent interfacing to other matrices; supports E-Que card for T1, ISDN, IP and FreeSpeak/CellCom.

+44 20 8939 4650; www.vitecgroup.com

CABLES



Gefen DVI and HDMI: Supplies all-fiber components bundled in a durable cable that protects data while it travels from the source to HD display; available in varying precut lengths with either DVI or HDMI connectors on both ends.

818-884-6294; www.gefen.com

MOBILE ROUTER

NVISION NV8288: Digital video router can be configured for asymmetric configurations up to 288 x 576; can be expanded without distribution amplifiers to create routers up to 576 x 576; card cage is 10 x 12; features one-on-one redundant power supplies and one-on-one redundant control modules.

800-719-1900; www.nvision.com

TRIPODS

Gitzo Carbon 6X: Carbon fiber tripods; feature a six-crossed multilayer tube measuring 1mm; have an anti-leg rotation system that allows for a fast and smooth setup; are 30 percent lighter than previous versions; top castings feature high-quality corrosion-resistant, polished, stainless top casting bolts.

201-818-9500; www.bogenimaging.us

TALLY MAPPER™

- ◆ Tally Routing & Mapping
- ♦ One Button Operation
- ♦ Store Maps Internally
- ♦ Edit From a PC/Laptop



A Compact Solution, Ideal for Mobile Units and Multiple Production Setups.

Videoframe™

Control System Solutions Tel: 530-477-2000

www.videoframesystems.com

■ Video Over IP With Pro-MPEG FEC



- Robust wide-area iP video transport that complies with the latest Pro-MPEG Forum FEC standards, for flawless broadcast-quality video transmission over IP
- Row and column Forward Error Correction
- Embedded Linux® 2.6 OS
- Web-based interface and SNMP v1, v2, and v3 control for remote management

Products:

QVia[™] - MPEG-2/ASI IP Encoder Fast Pass III[™]/FEC - DVB-ASI IP Gateway FireBlaster[™] - HDV to ASI Converter

For more information, please call 858-613-1818, or visit **www.dveo.com**.



DV3

PCI Cards

Software

Broadcast Engineering Digital Reference Guide

The Broadcast Engineering
Digital Reference Guide
is your easy reference online
yellow pages to equipment
and services in the
TV broadcast industry.

Search by company name or select from a list of product categories. You can find everything from Audio Accessories to Satelite Equipment to Video Storage.

CHECK US OUT AT: http://www.bedigitalreference.com



Broad Cast Engineering THE JOURNAL OF DIGITAL TELEVISION OF THE SOURNAL OF DIGITAL TELEVISION OF THE SOURNAL OF

Broadcast Engineering is aimed at the market that includes corporate management, engineers/technicians and other management personnel at commercial and public TV stations, post-production and recording studios, broadcast networks, cable, telephone and satellite production centers and networks.

To reach industry professionals, place your ad today!

SUSAN SCHAEFER

p 484.478.0154 | f 484.478.0179 | sschaefer@prismb2b.com

Univision 19 in Sacramento Seeking MAINTENANCE ENGINEER

Demanding environment requires an experienced Maintenance Engineer for multi channel station. Must be quality driven and be a self-starter bilingual is a plus (Spanish/English). Must be familiar with DVC PRO tape machines, Cameras, Switchers, Routers, ENG Trucks, News Gathering equipment, Microwave and UHF transmitters. Must have knowledge of all FCC rules and regulations as well as test equipment operation for diagnostics of all digital and analog signals.

Flexibility required to work all shifts and overtime when required. Excellent verbal and writing skills required i.e. Outlook, Word, Excel and Access. Good driving record is required with dependable vehicle. Other duties will not be limited to list above and will be assigned by Chief Engineer as needed.

> Fax resume to (916) 614-1907 Engineering Department

TECHNICAL FACILITIES MANAGER

KGO TV is looking for a technical Facilities Manager to work in the TV engineering department. Must be able to Install, test and maintain the station's technical facilities and supervise the maintenance staff. Excellent troubleshooting skills required.

ASSISTANT MANAGER BROADCAST MEDIA INFORMATION SYSTEMS

KGO TV is looking for a Assistant Manager of Broadcast Media Information Systems. Must be able to Install, support, and maintain all l.S. related aspects of the On-Air broadcast television environment.

If interested, mail your resume and cover letter to: KGO-TV/ABC 7

900 Front Street, San Francisco CA 94111 Attn: Human Resources Department

Or e-mail your resume and cover letter to kgo-tv.hr@abc.com. Please include the position you're applying for in the subject line.

> Information Line (415) 954-7958 No Phone Calls Accepted

For Sale



Full product line for sound control and noise elimination. Web: http://www.acousticsfirst.com

VHF Transmitter 4 Sale I kw Larcan, solid state, like new condition, DTV capable, redundant power supply, spare power amp board, offline soon.

856-767-8884 ext. 204

Mihwaukee Area Technical College Milwaukee Public Television

MANAGER, MPTV TECHNICAL FACILITIES

Direct and supervise engineers, technicians and other to accomplish supportive maintenance and installation of public television station's equipment and systems. Work requires use of independent judgment working from broad institutional policies, general objectives and specific project goals at Milwaukee Public Television stations WMVS-TV/DT & WMVT-TV/DT.

Requires a Bachelor's degree in broadcast engineering or related field; a Master's degree in Facilities Management is desirable; ten (10) years of progressively responsible professional experience in television engineering; four (4) years of supervisory experience; or other equivalent combination of experience and training

TV ENGINEER (ASSET ENGINEER)

Responsible for operation and maintenance of televi-sion broadcast and production equipment, maintaining and enhancing storage procedures for a physical media library, setting archival standards for the storage, cataloguing and retrieval of digital content files. Also, organizing and maintaining a functional media library at Milwaukee Public Television stations WMVS-TV/DT & WMVT-TV/DT. Maintain the flow of production, broadcast and related media. Participate in planning for new media asset management systems.

Requires a Bachelors Degree in Library Science, MLS or MIS preferred. Certificate or other training in video preservation desirable. Four (4) years work experience working in archives containing television, film or digital video media; or other equivalent combination of experience and training

To apply, please visit our website at www.matc.edu or call (414) 297-7770 for an application and job descrip-Resumes and letters of application will not be accepted in lieu of a MATC application.

MATC is an Affirmative Action/Equal Opportunity Institution and complies with all requirements of the Americans with Disabilities Act.

DIRECTOR **BROADCAST ENGINEERING**

Director of Broadcast Engineering for Boston based eastern TV Production/Transmission Company. Responsibilities include developing, designing, implementing and maintaining systems and equipment for broadcast facilities. Actively seek out new technical solutions to improve, expand business and improve efficiency. Provide guidance, training and management of the department staff. Based in Boston the position requires periodic travel to facilities in Philadelphia, Baltimore and remote production locations. 7+ years of experience in Engineering Management in a broadcast or production environment, with full range of skills in all broadcast technologies including AutoCAD and IT. Must have effective verbal and written communications skills. Please e-mail resume to HR@videolink.tv.

For Lease

Maryland Public Television, having broadcast towers at various locations throughout the state of Maryland, has tower space available for lease. For additional information interested parties may contact Miriam DePalmer at 410-581-4033.

EXPLORE OUR WORLD!

The Randstad Group, one of the largest temporary and contract staffing organizations in the world, in partnership with Discovery Television Center-Miami, is seeking the following professionals to join our Engineering department. Contact us today about these exciting opportunities in the Human Resource Department in Miami, FL.

Assistant Manager - Systems

This position requires hands-on maintenance, as well as employee supervision and training. The Systems Engineering Staff is responsible for the maintenance and support of all master control and post-production suites as well as core equipment. We are looking for a self-motivated team player with a minimum of 7 years television/ broadcasting systems experience, including significant experience in a digital environment. Ability to diagnose to the component level and familiarity with test signals and equipment. This is not an IS position. Minimum 3 years supervisory and management experience required. Excellent communication skills, both written and oral, a must, plus strong interpersonal skills. SBE certifi-cation, FCC general class license and knowledge of Spanish and/or Portuguese are pluses

Television Systems Engineer

Be a part of a team of engineers responsible for, but not limited to, the preventative and corrective maintenance of all television equipment within the Television Center. Requires a minimum of 3 years maintenance experience in a broadcast or post-production facility. Significant experience with digital audic and video signals. Minimum AS degree in electronics or computer science. degree in electronics or computer science. Experience with Avid Media Composer/Avid DS, Sony Digibetas Odetics, Louth, HP or Omneon servers, and Phillips/B°S switching systems a plus. SBE cartification, FCC general class license a plus. Multilingual capabilities in Spanish or Portuguese would be beneficial, but not necessary. Please note: This is not an IT/ISS position.

RF Engineer

Team players with a minimum 3 years RF experience, including significant experience in a digital environment. This position requires handson equipment maintenance and support of all broadcast television equipment, including Master Control and Satellite Up-Link systems. You will be required to diagnose to the component level and must possess thorough knowledge of test signals and equipment. SBE certification and CAD experience are pluses. Experience with the following equipment is preferred. Phillips Saturn and Venus, MCL HPA's and Scientific Atlanta Power VU Plus. Electronics degree or equivalent work and/or military experience is required. Excellent communications skills, both written and verbal, are imperative.

This is a 24/7 facility; therefore, weekend and/or shift work may be required. Please direct all inquiries and communication to: Discovery TV Center/Randstad Human

Resource, 6505 Blue Lagoon Drive, Miami, FL 33126; fax: 786-273-4883; e-mail: jeanette_cooper-cw@discovery.com. EOE

nr randstad



Broadcast Engineering www.broadcastengineering.com

Editorial Director: Brad Dick, bdick@prismb2b.com Editor: World Edition: David Austerberry, editor@broadcastengineeringworld.com Managing Editor: Susan Anderson, sanderson@prismb2b.com Assoc. Editor/Webmstr: Chevonn Payton, cpayton@prismb2b.com Assoc. Editor: Spring Suptic, ssuptic@prismb2b.com Asst. Editor: Angela Snell, asnell@prismb2b.com
Sr. Art Director: Michael J. Knust, mknust@prismb2b.com Art Director: Robin Metheny, rmetheny@prismb2b.com Technical Consultants: Computers & Networking - Brad Gilmer Antennas/Radiation - John H. Battison Digital Video - Michael Robin Transmission Facilities - Donald L. Markley Legal - Harry C. Martin New Technology - John Luff Industry Watcher - Paul McGoldrick New Media - Craig Birkmaier

Sr. VP: Peter L. May, pmay@prismb2b.com Group Publisher: Jonathan Chalon , jchalon@prismb2b.com Marketing Dir.: Kirby Asplund, kasplund@prismb2b.com Online Sales & Marketing Dir.: Samantha Kahn, skahn@prismb2b.com Vice President of Production: Lisa Parks, Iparks@prismb2b.com Sr. Ad Prod. Coord.: Kathy Daniels, kadaniels@prismb2b.com Classified Ad Coord.: Sarah Goulding, sgoulding@prismb2b.com Dir., Audience Marketing: Barbara Kummer, bkummer@prismb2b.com Group Show Director/LDI: Sharon Morabito. smorabito@prismb2b.com

BUSINESS MEDIA Prism Business Media Inc. President/CEO: John French, jfrench@prismb2b.com COO/CFO: Andrea Persily, apersily@prismb2b.com

The Missouri Association of Publications

MEMBER ORGANIZATIONS Sustaining Member of:

broadcastengineering.com.

broadcastengineering.com.

Member, American Business Media; Member, BPA International,

BROADCAST ENGINEERING, ISSN 0007-1994, is published monthly (except semi-monthly in June and December) by Prism Business Media Inc., 9800 Metcalf Ave., Overland Park, KS 66212 (prismb2b.com). Current and back issues and additional resources, including subscription request forms and an editorial calendar, are available on the World Wide Web at

SUBSCRIPTION RATES: Free and controlled circulation to qualified subscribers. Non-qualified persons may subscribe at the following rates (Prices subject to change): USA and Canada, 1 year, \$70.00, 2 years, \$135.00, 3 years, \$200.00; Outside USA and Canada, 1 year, \$85.00, 2 years, \$165.00, 3 years, 245.00 surface mail (1 year, 155.00, 2 years, \$295.00, 3 years, \$440.00 airmail delivery). For subscriber services or to order single copies, write to Broadcast Engineering, 2104 Harvell Circle, Bellevue, NE 68005 USA; call 866-505-7173 (USA) or 402-505-7173 (outside USA); or visit www.

ARCHIVES AND MICROFORM: This magazine is available for research and retrieval of selected archived articles from leading electronic databases and online search services, including Factiva, LexisNexis and Proquest, For microform availability, contact ProQuest at 800-521-0600 or 734-761-4700, or search the Serials in Microform listings at proquest.com.

REPRINTS: Contact FosteReprints to purchase quality custom reprints or e-prints of articles appearing in this publication at 866-436-8366 (219-879-8366 outside the U.S. and Canada). Instant reprints and permissions may be purchased directly from our Web site; look for the RSiCopyright tag appended to the end of each article.

PHOTOCOPIES: Authorization to photocopy articles for internal corporate, personal, or instructional use may be obtained from the Copyright Clearance Center (CCC) at 978-750-8400. Obtain further information at copyright.com.

PRIVACY POLICY: Your privacy is a priority to us. For a detailed policy statement about privacy and information dissemination practices related to Prism Business Media products, please visit our Web site at www.prismb2b.com.

CORPORATE OFFICE: Prism Business Media, 9800 Metcalf, Overland Park, Kansas 66212 • 913-341-1300 • prismb2b.com

Copyright 2006, Prism Business Media Inc. All rights reserved

Broadcast Engineering is not responsible for errors in the Advertisers Index.

Page #	Advertiser Hotline	Website Address
ADC Telecommunications Inc79	1-800-366-3891	adc.com/broadcast
AJA Video84	530-274-2048	aja.com
Avid Technology4-5	800-949-AVID	avid.com/instinct
Avid Technology \$10-S11	800-949-AVID	avid.com/broadcast
Avid and Cisco Webinar147		broadcastengineering.com/
	webcast	/networking_and_security
Barco Visual Solutions87	1-770-218-3200	barco.com/controlrooms
Blackmagic Design17		blackmagic-design.com
Broadcast Microwave Services50	+1-858-391-3050	bms-inc.com
Baron Weather Services55-58	256-881-8811	baronservices.com
Calrec Audio Ltd53	212-586-7376	calrec.com
Canare Cable Inc85	818-365-2446	canare.com
Clear-Com Communication Systems 69	1-510-496-6600	clearcom.com
Convergent Design Inc23	720-221-3861	convergent-design.com
Crispin Corporation96	919-845-7744	crispincorp.com
Digital Asset Management Symposium 149		DAMusers.com
Dolby Labs Inc 15		dolby.com/tvaudio
Doremi Labs Inc41	818-562-1101	doremilabs.com
Ensemble Designs93	1-530-478-1830	ensembledesigns.com
ERI Electronics Research Inc98	877-ERI-LINE	eriinc.com
ESE105	310-322-2136	ese-web.com
Euphonix67	650-855-0400	euphonix.com
Evertz Microsystems LtdIBC	905-335-3700	evertz.com
Fischer Connectors	800-551-0121	fischerconnectors.com
For-A Corporation of America91	+1-714-894-3311	for-a.com
Harmonic IncS13, S15	1-800-828-5521	harmonicinc.com
Harris Broadcast3	800-4-HARRIS	harris.com
Ikegami Electronics Inc25	201-368-9171	ikegami.com
Inlet Technologies	919-256-8145	inlethd.com
Kino Flo Inc90	818-767-6528	kinoflo.com
Leitch Inc	800-387-0233	broadcast.harris.com/
		platinum
Leitch IncBC	800-387-0233	leitch.com/velocityXNG
Marshall Electronics Inc 82	800-800-6608	lcdracks.com
Maxell Corp. of America9	800-533-2836	maxellpromedia.com
Miranda Technologies Inc11	514-333-1772	miranda.com
Meta Media Creative Technologies 153		empoweringcreativity.com
Miller Camera Support103	973-857-8300	millertripods.com
MITEQ 83	630-759-9500	mcl.com

	Page #	Advertiser Hotline	Website Address
NAB 2006	59		nabshow.com
NEC Solutions America	43	866-NEC-MORE	necdisplay.com
Network Electronics	100	800-420-5909	network-electronics.com
News Technology Summit	S35	646-746-6740	
NVIDIA Corporation	45		pny.com/quadro
NVision Inc.	71-76	1-800-719-1900	nvision.tv
Omneon Video Networks	S21	1-866-861-5690	omneon.com
Opticomm Corp	99	800-867-8426	opticomm.com
Omnibus Systems	54	1-303-237-4868	omnibus.tv
Panasonic Broadcast	7	1-800-528-8601	panasonic.com/hvx200
Pathfire	S23	770-619-0801	pathfire.com
PESA Switching Systems	35-38	1-631-912-1301	pesa.com
Pro-Bel	86		pro-bel.com
Professional Communications Sy	stems S29	1-800-447-4714	pcomsys.com
Radyne Corporation	47	602-437-9620	radn.com
Riedel Communications	16	+1-818-563-4100	riedel.net
Rohde & Schwarz	95	1-888-837-8772	rohde-schwarz.com/usa
Sennheiser Electronic GmbH	29, 31		sennheiser.com
Snell & Wilcox Ltd.	S33		snellwilcox.com
Sony Electronics Inc.	S18-S19		sony.com/cinealta
Streambox	98	206-956-0544	streambox.com
Sundance Digital	S25	972-444-8442	sundancedigital.com
Switchcraft Inc	101	773-792-2700	switchcraft.com
TBC Consoles Inc.	107	1-888-CONSOLE	tbcconsoles.com
Tektronix Inc.	27		tektronix.com/seeandsolve
Telecast Fiber Systems Inc	63	508-754- 4 858	telecast-fiber.com
Telemetrics Inc.	151		telemetrics.com
Teranex	26	407-858-6000	teranex.com
Terayon Communications	21		terayon.com
Thomson/Grass Valley	13	tho	omsongrassvalley.com/kayak
Thomson/Grass Valley	S5, S7	thomsor	ngrassvalley.com/workflows
Utah Scientific	97	801-575-8801	utahscientific.com
VertigoXmedia	51	1-514-397-0955	vertigoxmedia.com
Videotek Inc	89	800-800-5719	videotek.com
Vinten Broadcast Ltd	94	845-268-0100	vinten.com
Wheatstone Corporation	IFC	252-638-7000	wheatstone.com
360 Systems	33, 81	818-991-0360	360systems.com

US/CANADA WEST

George Watts III (360) 546-0379; Fax: (360) 546-0388 georgeww3@aol.com

EAST

Josh Gordon (718) 802-0488; Fax: (718) 522-4751 jgordon5@bellatlantic.net

MIDWEST

Emily Kalmus (312) 840-8492; Fax: (913) 514-6131 ekalmus@prismb2b.com

INTERNATIONAL EUROPE

Richard Woolley +44-1295-278-407 Fax: +44-1295-278-408 richardwoolley@btclick.com

Israel

Asa Talbar Talbar Media +972-3-5629565; Fax: +972-3-5629567 talbar@inter.net.il

JAPAN

Mashy Yoshikawa Orient Echo, Inc. +81-3-3235-5961; Fax: +81-3-3235-5852 mashy@fa2.so-net.ne.jp

CLASSIFIED ADVERTISING

Susan Schaefer (484) 478-0154 Fax: (484) 478-0179 sschaefer@prismb2b.com

REPRINTS

FosteReprints (866) 436-8366; International inquiries,(219) 879-8366

LIST RENTAL SERVICES

Marie Briganti, Walter Karl (845) 620-0700 (845) 620-1885 marie.briganti@walterkarl.infousa.com

Customer Service: 913-967-1707 or 800-441-0294

February 2006, Vol. 48, No. 2 (ISSN 0007-1994) is published monthly and mailed free to qualified persons by Prism Business Media, 9800 Metcalf Ave.. Overland Park, KS 66212-2216. Periodicals postage paid at Shawnee Mission. KS, and additional mailing offices. Canadian Post Publications I/Aail Agreement No. 40597023. Canada return address DHL Global Mail, 7496 Bath Road, Unit 2, Mississauga, ON L4T 1L2. POSTMASTER: Send address changes to Broadcast Engineering, PO. Box 2100, Skokie, IL 60076-7800 USA. CORRESPONDENCE: Editorial and Advertising: 9800 Metcalf, Overland Park, KS 66212-2216 Phone: £13-341-1300; Edit. fax: 913-967-1905. Advert fax: 913-967-1904. © 2006 by Prism Business Media. All rights reserved.

Network fretworking

BY PAUL MCGOLDRICK

hen you think about it sensibly, the major networks in the United States are anachronisms in the business of television. They were created for purely commercial reasons, with the affiliate distribution system designed to cheaply get advertising (in the guise of programming) into the most number of houses in the country.

The model closely resembles that of the travel industry, in which travel agents enabled airlines, hotels and car

our industry in the way that productions were made, which is still something that many equipment vendors in the broadcast business have not woken up to. The spread of advertising revenues creates different financial models in the industry. Satellite TV, with more channels, has diluted those revenues even more.

Somehow, network television has come through it all, still paying premium prices for productions, whether they are from a studio, inside a penthouse at Trump Tower or from



see revenue in those new viewing options. But it is a changed form of revenue. Payment for a product must be made available in a different format and come directly from the viewer instead of an advertiser.

This is causing the networks to stray from their core product, which is not making programming — it is to sell advertising. If you think this is a callous approach, you must not have met the same people in the industry that I have. I have seen major companies collapse because they have deviated from their core product. The USPS, Amtrak and Greyhound are prime examples.

Technology is not going to stop developing. As the information pipe to our homes and offices gets larger and larger, there are people who see the chance to beat the networks at their own distribution game. The industry has been hijacked with live productions being carried out on the Internet, and it won't be long — if it hasn't happened already — before pay-per-view materials are also hijacked — much like the pirated movies that are available before their theatrical releases.

As much as I love transmission equipment, I would hate to be personally responsible for paying the utility bill to broadcast 24/7 to an audience that is going in other directions for their visual entertainment.

Paul McGoldrick is an industry consultant based on the West Coast.

People don't sit down with their TV dinners to watch three hours of carefully lined up network television, with productions vying for the best time slots. They watch on their own time.

rental companies to reach the maximum audience. And look at that business now.

In the same way that the travel industry has bypassed those agents — driving its clients to the Web for a much easier booking experience — the networks can also squeeze out broadcast affiliates at their whim and fancy. But are the networks going to be squeezed out first?

If you think that is a bizarre question, think about how our viewing habits (isn't that a dreadful word to describe a supposedly entertaining event in our lives?) have changed over the last 50 years. The networks held a solid footing with the public until the grown-up versions of cable TV came along, replacing the terrible systems of the 1970s, which were examples of engineering at its worst. The creation of so many new channels, all being fed with programming material, changed

a sporting event. As the only place for viewers to catch a Super Bowl or a Rose Parade, network television has continued taking the top advertising dollars in the industry.


The networks have been hit with new technology: first VCRs, then TiVo and now recordable DVDs, all of which have been a disaster for advertisers' confidence in the broadcast product. The fact is, the old concept of primetime television is a thing of the past. People don't sit down with their TV dinners to watch three hours of carefully lined up network television, with productions vying for the best time slots. They watch on their own time. They record programs they want to watch on their own time. They buy DVDs of the series to watch on their own time. They download programming to watch on their own time.

Those facts are not lost on at least some of the network executives who





HD/SD Multi-Format Routers by **evertz**.



Unprecedented HD & SD power in a small box

- The Xenon from Quartz is a powerful and highly flexible 'Signal Processing' router essential for your broadcast, production or AV facility
- Xenon is available in 4RU or 8RU with matrix sizes ranging from 32x32 to 128x128
 - Find out how Xenon can power your operation call for a demo now!

The Leaders in HDTV and now the Leaders in Routing & Master Control

US & International Sales 905.335.3700 sales@evertz.com US West Coast Sales 818.558.3910 LAsales@evertz.com

New York Sales newyorksales@evertz.com

Washington DC Sales 703.330.8600 dcsales@evertz.com UK Sales 011 44 118 926 0871 uksales@evertz.com Quartz Electronics Inc. 011 44 118 935 0200 sales@quartzuk.com Velocity XNG.

News editing at maximum velocity.



Turbo-Charge Your Truck for Breaking News

Remote sharing of onsite-edited content using Leitch's new VelocityXNG™ and award-winning NEXIO NewsNet™ shared storage

Special thanks to Touring Video of Burbank, CA, for use of their truck for this photograph

Processors

Routers

Servers

Editing

Graphics

Grapine

Digital Signage

Test & Measurement

Monitoring & Control

Master Control & Branding

Management Software

Networking Equipment

TV & Radio Transmission Systems

H-Class** Content Delivery Platform

VelocityXNG™ is a powerful, software-based, non-linear field editor that pairs with the NEXIO NewsNet™ shared storage to turbo-charge your on-location news gathering.

Fast — Using NEXIO's MedialD™ technology, VelocityXNG eliminates the need to flatten files before air — allowing instant playback of edits.

Flexible — With VelocityXNG, you can edit while ingesting from any server/shared storage port — and edit DV, MPEG, IMX and HDV native all on the same timeline at server-defined bit rates.

Feature-Rich — Fully MOS-compliant, VelocityXNG integrates with popular Newsroom Computer Systems (including ENPS® and iNEWS®), enabling you to tie rundowns and scripts to finished edits and time shots to read-rates of presenters.

True shared storage access, no flattening files, faster speed to air -- now you're editing at maximum Velocity.

For more information about VelocityXNG go to www.leitch.com/VelocityXNG

Canada +1 800 387 0233 ! USA East +1 800 291 9673 ! USA West +1 888 843 7004 | Latin America +1 305 512 0045

Leitch is a brand of Harris Corporation.

>LEITCH

