# OPTINIZING ANDENIZING FOR DOBILE Tutorial on performance improvements

ering.co



# ALSO INSIDE:

пел

CAMERA LENS IMAGE STABILIZATION: PART 1 Sharp images for portable HD lenses

FEBRUARY 2011

Live, Local, First

C LG

R

MASTER CONTROL AND CHANNEL BRANDING Stereoscopic 3-D stretches today's capabilities

ETHERNET FOR BROADCAST Selecting wire and cable for 3Gb/s

www.solidstatelogic.com

# Big console power in a compact, simple and affordable package.



- Integrated 'Production Assistants' like Dialogue Automix and 5.1 Upmix
- Renowned SSL reliability and support
- Premium audio quality, ready for 5.1 production
- Simple to install with flexible I/O options
- Easy to operate for users of all skills levels

### Take the video tour at:

www.solidstatelogic.com/C10


### Get in touch

East Coast -Steve Zaretsky | T: 1 (212) 315-1111 ext. 15 | stevez@solidstatelogic.com West Coast -George Horton | T: 1 (213) 249-9229 ext. 15 | georgeh@solidstatelogic.com



# Solid State Logic

# **Broadcast Audio. This is SSL.**





# Make the Most of Your Media with Avid Interplay

Your media is your lifeblood. From t flows the two most essential elements of your business: creativity and profit.

Avid<sup>®</sup> Interplay<sup>±</sup> is the media management foundation of today's competitive media organization, providing you with the most innovative MAM and PAM technology available. Whether you produce or manage news, sports, reality, drama, documentaries, or any other type of content, Interplay enables you to:

- · Create more content, and distribute it to more outlets than ever before
- Instantly find, access, and use media anywhere, anytime
- Dramatically boost efficiency and profitability

### Find out how. Visit www.avid.com/mmm/interplay

© 2010 Avid Technology, Inc. All rights reserved. Product eatures, specifications, system requirements, and availability are subject to change without notice. Avid, the Avid logo, and Interplay are trademarks or registered trademarks of Avid Technology. Inc. in the U.S. and other countries. The Interplay name is used with the permission of the Interplay Entertainment Corp, which bears no responsibility for Avid products. All other trademarks contained herein are the property of their respective owners.

# TABLE OF CONTENTS

VOLUME 53 | NUMBER 2 | FEBRUARY 2011

# **Broadcast**Engineering

# FEATURES

**36** Real-time transport of 3-D from the camera to the screen

This tutorial discusses the signal paths from camera to TV or cinema screen, highlighting the various areas of risk, and proposing techniques and standards to control them.

- **42** Camera lens image stabilization: Part 1 Vari-angle prism image stabilization delivers sharp images in portable HD lenses.
- **48** Master control and channel branding Stereoscopic 3-D is stretching the requirements of today's master control.

# **BEYOND THE HEADLINES**

### DOWNLOAD

**12** Mobile TV reception Maximizing mobile reception requires that broadcast antennas have the proper amount of vertical polarization.

# FCC UPDATE

**18** New law bans loud commercials The CALM Act would be effective by Christmas 2012.

# DIGITAL HANDBOOK

**TRANSITION TO DIGITAL** 

### 20 Internet TV

Here's a look at the technologies behind content distribution over the Internet.

### **COMPUTERS & NETWORKS**

**24** Media network hardware Choosing the right hardware is critical to reliable operations.

# **PRODUCTION ROOM**

### 28 Backup power

Find out what type of UPS system is best for your facility.

continued on page 6



### **ON THE COVER:**

The introduction of ATSC-M/H mobile TV is going to be an exciting new chapter for many broadcasters. Antenna image courtesy KNMD-DT 8 in Albuquerque, NM/Dan Zillich. Mobile DTV images courtesy OMVC.







# The most advanced 3 Gb/s converters for SD and HD that include AES/EBU and analog audio!

Build your studio with the world's most advanced converters. Only Mini Converters include auto SD/HD switching, redundant input, AES/ EBU and analog audio on 1/4 inch jack connections, plus advanced 3 Gb/s SDI! There are 8 great models to choose from depending on the conversion you need!



#### Auto Switching SD and HD

Mini Converters instantly switch between all SD and HD formats, including NTSC, PAL, 1080i/59.94, 1080i/50, 1080PsF/23.98, 1080PsF/24, 720p/59.94,

720p/50. Updates can be loaded via USB.

#### **Redundant SDI Input**

Most Mini Converters feature a redundant input and loop through SDI output. Connect a redundant SDI cable to the second input, and if the main SDI input is lost, Mini Converters will automatically switch over in an instant. That's great for mission critical tasks such as live events.

#### Pro Analog and AES/EBU Audio

Standard 1/4 inch jacks are built in to most Mini Converters for professional balanced audio that switches between AES/EBU or analog. Unlike other converters you don't need expensive custom audio cables.



#### 3 Gb/s SDI Technology

Mini Converters include the latest 3 Gb/s SDI technology, so you're always future proofed! 3 Gb/s SDI is also fully compatible with all your existing

standard definition and high definition SDI equipment.

#### **Broadcast Quality**

Mini Converters are built to the highest quality standards with low SDI jitter, so you get the longest SDI cable lengths combined with ultra low noise broadcast quality analog video and audio. Mini Converters are the world's first converters to include 3 Gb/s SDI on all models!

#### **Eight Exciting Models**

Mini Converters include more new technologies than other converters, while every model is an affordable \$495. The Sync Generator model is only \$295!



Mini Converters \$495 Sync Generator \$295

Learn more today at www.blackmagic-design.com

# TABLE OF CONTENTS (CONTINUED)

VOLUME 53 | NUMBER 2 | FEBRUARY 2011

# SYSTEMS INTEGRATION

### SHOWCASE

**52** For Canada's Proshow, size matters The company has built a new HD 38ft rig that is proving its 30,000lb weight in gold.

### **NEW MEDIA NETWORKS**

**32** Ethernet in broadcast Broadcast facilities should be properly outfitted for 3Gb/s speeds.

# **NEW PRODUCTS & REVIEWS**

## **APPLIED TECHNOLOGIES**

- 58 Harris Selenio
- 62 RadiantGrid Platform

### **FIELD REPORTS**

64 Elemental Technologies Elemental Server

### **TECHNOLOGY IN TRANSITION**

**66** MPEG-2, MPEG-4 and JPEG 2000 encoding JPEG 2000 offers advantages, but at high bit rates.

### **NEW PRODUCTS**

68 Neutrik's powerCONTRUE1 and more ...

# DEPARTMENTS


- 8 EDITORIAL
- 72 CLASSIFIEDS
- 73 ADVERTISERS INDEX
- 74 EOM



 $\mathbf{a}$ 

Register for upcoming training series webcasts, and download past events on-demand.

Learn more at www.broadcastengineeringworld.com



# 5588 SELLENIO Media Convergence Marform View Media View • Save







# **Mobile Television Ready**

The all-in-one broadcast analyzer now supports ATSC-MH (A/153)

The R&S ETL TV analyzer is the all-in-one broadcast analyzer combining the functionality you need most.

■ TV and FM (radio) signal analyzer I Video and MPEG TS analyzer Spectrum Analyzer

**I**TS generator and recorder

All this functionality and still under 20 pounds.

rohde-schwarz.com

Visit us at NAB 2011 Booth #SU3721







# It's all about the money

hat if a technology was available that was developed, highly refined, widely established and could support the transmission of SD, HD and multichannel, as well as video for mobile? What if that technology also was less susceptible to multipath than 8-VSB? Suppose more than 330 cities were already using the technology with an estimated 20 million devices deployed, some of which could be purchased for \$20? Wouldn't you be interested in at least testing the solution as a possible option for U.S. broadcasters?

The FCC isn't.

DEPARTMENT



The advocacy group SpectrumEvolution.org applied for an experimental license in late 2010 to put a five-cell, four-channel, OFDM-based DTV system on the air in the Portland, OR, area. Unfortunately, instead of the license going through a process that would normally require just staff approval, it has been denied and forwarded to the chairman for further consideration. In other words, the request for what is normally a staff-level decision has been stonewalled.

Greg Herman, president of SpectrumEvolution.org, in mid-November went to the FCC's office and conducted a live OTA demonstration for representatives of the commission's Office of Engineering and Technology. The presentation included the transmission of seven video streams to some 20 working consumer devices via Converged Multimedia Mobile Broadcasting (CMMB).

Herman calls CMMB a significant improvement over

the decade-old 8-VSB modulation scheme. According to Herman, CMMB is approximately four times more efficient in terms of digital throughput compared to ATSC-M/H for the delivery of mobile broadband-broadcast services. Yet despite what appear to be good reasons to move forward with tests, the FCC is saying no.

Could Chairman Julius Genachowski's hand be at work here?

Responding to an Oct. 20 op-ed article by Genachowski in *The Washington Post*, communications attorney Peter Tannenwald wrote, "But (Genachowski's) perceptions of the need for broadband and how to meet it are both misguided and backward-looking." Said Tannenwald, "That means promptly unleashing broadcasters from today's TV technical standards, which the FCC can do on its own with no congressional action. Freeing broadcasters from technical constraints will produce a much faster and more effective broadband result than the chairman's spectrum 'repurposing' plan. In other words, the question is not whether spectrum should be used for broadband OR broadcasting, but whether and when the FCC will allow it to be used for broadband AND broadcasting."

Some broadcasters might be eager to try out some new solutions in today's changing marketplace; however, the FCC appears focused on preventing the development of any new ideas that might delay Genachowski's goal of selling broadcast spectrum.

In a Jan. 14 interview with *Broadcast Engineering*, Herman said, "There can be no reason to deny (SpectrumEvolution.org) the ability to do the necessary field test work but for fear that we might succeed and/or a perception that the government will not profit as much from our technology as it might from incentive auctions that would shut down broadcast services. Success should never be feared."


Mr. Herman, your success is exactly what Genachowski does fear. His goal is to sell spectrum, reaping billions, and your ideas just might get in the way. From the chairman's viewpoint, it's better for you to just shut up and go away.

RF

As is often the case, it's all about the money.

Brod Dick

EDITORIAL DIRECTOR Send comments to: editor@broadcastengineering.com



# Rethink IT-based automated playout

Miranda's iTX is the world's most advanced IT-based automated transmission platform. It streamlines multi-format workflows, and rewrites the traditional cost of ownership model for multi-channel operations. With enterprise grade IT servers and software, iTX also delivers unmatched resilience, scalability, and speed of deployment. Additionally, with over 1000 iTX channels deployed worldwide at major broadcasters and playout centers, it's fully proven for primetime.





Rethink what's possible

# www.miranda.com/itx



Learn more about TriCaster at: WWW.Newtek.com/be

# TAKE CONTROL

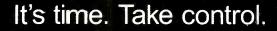


TCXDE

**NewTek** TriCaster<sup>TM</sup> TCXD850 is like having an HD live truck that fits in your rack or on your desk. In live production, there's no time to second guess. We get what you're up against, that's why we build TriCaster.

- Affordable 24-channel, native HD system (up to 1080p) that broadcasts, streams, projects and records
- · Eight external sources with the ability to mix and match formats
- · Eight virtual/mix channels for layered switcher effects
- Two built-in DDRs to deliver video clips, motion graphics, and more
- Multi-view monitoring with simultaneous views of all inputs
- 18 HD, live virtual sets provide a network-style setting in a small space

Add the TriCaste<sup>-</sup> TCXD850 CS hardware control surface and have illuminated buttons, a premium T-bar and three-axis jcystick mapped directly to the TriCaster TCXD850 workspace. Now, you can make split-second decisions with your eyes on the show and your hands at the controls.





TriCaster"



### BEYOND THE HEADLINES

# **Mobile TV reception** Maximizing mobile reception requires that broadcast antennas have the proper amount of vertical polarization.

BY BILL AMMONS

he introduction of ATSC-M/H mobile TV is going to be an exciting new chapter for many broadcasters. The old model of only serving viewers in a fixed location is being tested as many viewers will be on the move, either on foot or using some form of transportation.

With ATSC-M/H in action, your viewers are on the move in dynamic reception environments. The antenna in most cases is not in a horizontal position to take advantage of the polarization that many stations transmit in.

The main reason for the desirability of circularly or elliptically-polarized

Adding a vertical component to your signal can greatly enhance reception of the station. transmit antennas is because with a linearly polarized transmit antenna, as the television signals propagate from the transmitting to the receiving site, the polarization can be rotated due to the influence of external magnetic fields from sources such as the earth itself or large metallic structures like buildings that may have a magnetic moment.

This is referred to as Faraday Rotation. If the signals arrive cross-polarized from the transmitting to the receive antenna, the attenuation can be severe enough to cause the loss of signal to your mobile viewers. Adding a vertical component to your signal can greatly enhance reception of the station.

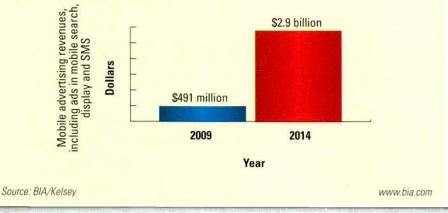
#### **Slot antennas**

The slot antenna is a TEM-Mode coaxial structure. Coupling structures inside the pylon will distort and couple to the fields in this coaxial antenna, causing a voltage to be applied directly across each of the slots in the antenna. This voltage alternates from

FRAME GRAB A look at the issues driving today's technology

#### U.S. mobile ad revenues to skyrocket

Mobile advertising revenues will grow from \$491 million in 2009 to \$2.9 billion in 2014.



plus to minus and back again at the channel frequency of operation.

The length of the slots is adjusted so that the oscillating electric fields that develop across the gap that the

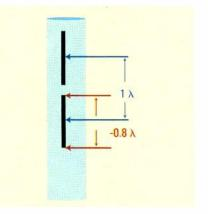


Figure 1. Shown here is a two-bay H-Pol slot antenna.

slot creates will launch a radiating system of fields, propagating away from the antenna.

If the coaxial pylon antenna is oriented vertically, with the slots cut in the outer conductor oriented vertically as well, the electric fields across these slots will be oriented horizontally. Figure 1 depicts a two bay H-Pol slot antenna.

Polarizer elements are mounted on either side of the slot. The polarizers are about  $1/8 \lambda$  each and launch a vertically polarized electromagnetic field one-quarter of a cycle or 90 degrees later than the horizontal field. When the axial ratio between the two fields is unity, we have circular polarization (C/P). When the horizontal field is stronger than the vertical, we have elliptical polarization. For ATSC-M/H, a 70/30 to 50/50 H to V ratio is ideal.

Figure 2 on page 14 shows the two-bay slot antenna with the added polarizers. The amount of vertical component is controlled by the

# From 3G to 3D, connect with AJA.

NEW

KONA 3G. Power. Performance. Price. Multi-format SD/HD/2K Video I/O Hardware

Designed for the latest desktop workflows, KONA 3G builds on the industry standard KONA 3 platform, adding 3G SDI I/O, and true 3D HDMI 1.4a monitoring support.

Chosen for their outstanding performance and unparalleled reliability, KONA cards are cross-platform, giving you the freedom to work with any format - in the software of your choice.

- Seamless Integration with Apple Final Cut Studio, Adobe CS5 and more
- Uncompressed Quicktime, and DPX file format support
- FCP Dynamic RT Extreme and DVCPro HD / HDV hardware scaling acceleration
- Broadcast quality hardware based 10-bit up-, down-, and cross-conversion
- \* RED Epic and ARRI Alexa workflow ease with true 2K playback and LUT support in realtime
- + 3D workflow support with discrete left and right eye output




#### Hi5-3D. Stereo 3D, Simply. HD/3G-SDI to true 3D HDMI 1.4a Stereo Mini-Converter

Joining out range of Mini-Converters, Hi5-3D is a fast, flexible way to monitor true stereoscopic 3D footage. Combining two SDI inputs into various multiplexed 3D'formats for output on true 3D HDMI 1.4a and SDI, Hi5-3D fully supports "side-by-side", "top-bottom", and "frame-packing" 3D modes.

Easy to set-up and configure, Hi5-3D features both dipswitch control and USB host control via AJA's Miri-Config application.

Find out about our workflow enhancing solutions by visiting us at www.aja.com





DOWNLOAD

Figure 2. The amount of vertical compenent in this two-bay slot antenna is controlled by the placement and distance of the polarizers from the slot surface.

placement and distance of the polarizers from the slot surface.

# Fixed OTA and ATSC-M/H reception goals

Trying to cover a broad area for OTA reception is changing with the introduction of mobile TV. Depending on your market, there could be a large cluster of mobile TV viewers fairly close in to your transmitter site. These clusters could include a major university or an entertainment district like the Las Vegas strip. Let's look at a few examples of how some small changes in transmitting antenna design can make a big difference in how well your new mobile viewer will be able to watch.

Project number one is a new LD station that's 1800ft above a valley floor. The station needs to cover up to 40mi out to hit outlying cable heads and OTA viewers. At the same time, the closest population is only a few miles away at a depression angle of -16 degrees. The core downtown area is -4 degrees below the horizon and is a prime target for mobile TV viewing. Here, the station has plenty of transmitter power available and wants to shoot for C/P to ensure the best coverage from the close in foothills to downtown.

We looked at two antenna patterns, a 12-bay slot antenna and a 10-bay

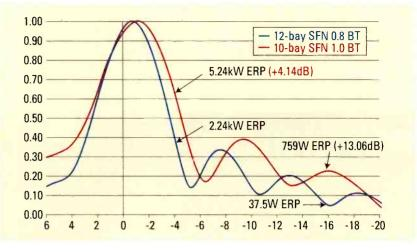


Figure 3. Shown here is a comparison of a 12-bay slot antenna and a 10-bay slot antenna. The 10-bay antenna produces a 4.14dB hotter signal downtown and a 13.06dB better signal at the base of the mountain.

slot antenna. (See Figure 3.) In both cases, we want about 95 percent of peak field at the horizon to hit the distant viewers. For mobile TV, we have two targets to hit: saturate the a 13.06dB better signal at the base of the mountain. The ERP down to -18 degrees is always 15 percent of peak field or better, for a minimum ERP of 337W. For this application, we

# Trying to cover a broad area for OTA reception is changing with the introduction of mobile TV.

downtown core at -4 degrees and ensure maximum coverage to the closein area down to -16 degrees. In this case, the 10-bay antenna produces a 4.14dB hotter signal downtown, and need 1.72kW of TPO. We have 1.8kW available, so this antenna is a perfect fit. This would be a good fit in a market like El Paso, TX; Phoenix; Boise, ID; or Vancouver, BC.

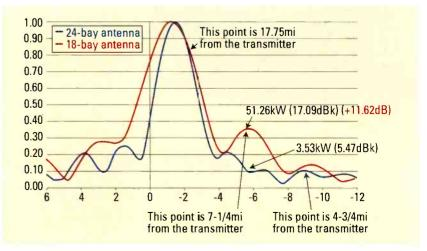


Figure 4. Shown here is a comparison of a 24-bay antenna (blue line) with a beam tilt of 1.5 degrees and an elevation gain of 22.3, and an 18-bay low RFR antenna (red line) with an elevation gain of 19.5.



Windows.<sup>®</sup> Life without Walls.<sup>™</sup> Dell recommends Windows 7.

# If you can imagine it, you can create it.

Set your imagination free – and bring your most amazing ideas to life – with Dell Precision<sup>™</sup> workstations with Intel<sup>®</sup> Xeon<sup>®</sup> processors.

# In the studio and now on the road, you have the power to keep up with your ideas and stay on top of your schedule.

- Speed your way through the most complex tasks with Intel® Xeon® processors.
- Collaborate, multitask, render and more with a system ISV-certified to run 90 applications including Autodesk® Maya® 2011, Autodesk® 3ds Max® and Adobe® CS5.
- Keep your software and hardware working seamlessly with optional Dell ProSupport<sup>™</sup> your single point of contact to over 75 software vendors for fast, efficient problem resolution.



### Learn More

Call 1-877-939-3355 or visit www.dell.com/smb/imagine

\*Availability and terms of Dell Services vary by region. For more information, visit www.dell.com/servicedescriptions Intel, the Intel logo, Xeon, and Xeon Inside are trademarks or registered trademarks of Intel Corporation in the U.S. and/or other countries. **DOWNLOAD** BEYOND THE HEADLINES

> The second project is a full-power UHF station that wants to replace its antenna with a new C/P model. The station sits on a 7700ft site overlooking the metropolitan area below.

> The station has a couple of goals and constraints to guide this project. It needs to cover the valley and wants to put as much signal as possible over

and are at a depression angle of -9 degrees. In addition to the metropolitan area, the transmitter feeds a number of translators and CATV headends that are between 1/2 and two degrees below the horizon.

The old antenna (depicted by the blue line in Figure 4 on page 14) is a 24-bay antenna with a beam tilt of

Mobile TV will be an important part of TV broadcasting. How successful it will be depends on how well the station can deliver a reliable product to the viewers.

a large university located about 7mi from the transmitter. The farthest point in the metropolitan area is 17-3/4mi away, with nothing but mountains beyond that. Close to the transmitter site, new homes have crept to within 4-3/4mi of the site 1.5 degrees and an elevation gain of 22.3. There is a lot of headroom in the transmitter, so going to a lower gain antenna might help increase field strength. Looking at several options brought us down to an 18-bay low RFR antenna (depicted by a red

line in Figure 4) with an elevation gain of 19.5. The secondary lobe of the antenna is at six degrees below the horizon and is aimed at the university. Compared to the old antenna, the new antenna will deliver a signal that is 11.6dB stronger there. In most other places, there will a 1dB or 2dB increase in signal strength — pulling some viewers back from the "digital cliff edge."

### Conclusion

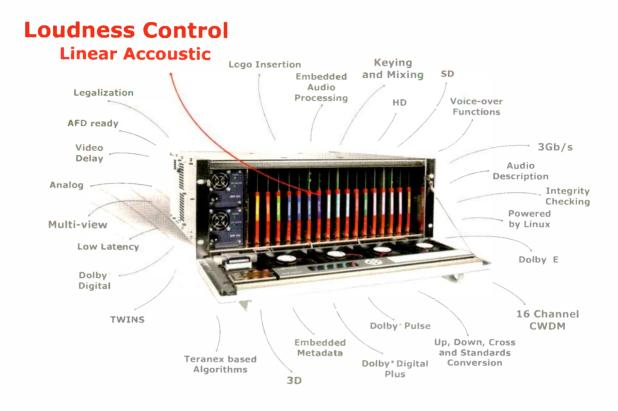
Mobile TV will be an important part of TV broadcasting. How successful it will be depends on how well the station can deliver a reliable product to the viewers. Some additional planning and analysis of your antenna options can go a long way to make that happen.

Bill Ammons is manager of marketing and sales for Micronetixx Communications.



# SSSSSHHHH...

# don't let your loudness drive viewers away



HD TV is about so much more than just great picture quality – high resolution audio matters too. Just how disappointed will your viewers be if they experience loss of surround sound and sudden shifts in soundness during their favourite TV program? Sadly, the 'loud commercial problem' is a common complaint amongst digital television viewers and can even drive them away from a channel.

Now, Axon has developed a simple, cost-effective and reliable solution. Based on proven technology developed by Linear Acoustic – a leader in this field – the DLA42 provides you with complete peace of mind, and it possesses the company's trademark ultra-compact modular design, simple installation and intuitive operation.

Don't let your loudness become a problem, come and talk to Axon.

www.axon.tv



glue and beyond



# **New law bans loud commercials**

The CALM Act would be effective by Christmas 2012.

he CALM Act (S. 2847) aimed at preventing loud commercials --- was signed into law by President Obama on Dec. 15. By voice vote a few days before, the House passed the bill with an amendment to make it compatible with the Senate version, which passed in October.

While the Act has now made it through the legislative process, that means only that Congress and the White House have passed the issue of loud commercials to the FCC. It is now up to the agency to adopt rules to implement the Act, and then it will be up to video providers to comply with whatever the FCC adopts.

Public support for the measure has been substantial. Broadcasters and multichannel video programming distributors subject to its requirements may not be as pleased, though. The new law will require them to comply with standards approved by the

# Dateline

 Noncommercial TV stations in Indiana, Kentucky and Tennessee must file their biennial ownership reports by April 1.

 By April 1, TV and Class A TV stations in the following locations must place their 2011 EEO reports in their public files and post them on their websites: Delaware, Indiana, Kentucky, Pennsylvania, Tennessee and Texas.

 April 1 is the deadline for TV stations in Delaware and Pennsylvania to electronically file their broadcast EEO midterm reports (Form 397) with the FCC.

BY HARRY C. MARTIN

Advanced Television Systems Committee. Those standards have, up to this point, been characterized as mere "recommended practices." Now that the president has signed the CALM Act (and once the FCC gets around to implementing it), those standards will be legally mandated.

Complying with the new law may entail acquisition and installation of potentially costly new equipment. But the Act specifically provides for "financial hardship" waivers. The fact that the concept of "financial hardship" shows up as a consideration this early in the process may be cause for alarm.

The Act requires the FCC to have its rules amended consistently with the Act within one year of its enactment. The new rules in turn will become effective one year after their adoption by the commission. So we can expect all to be "CALM" by Christmas 2012.

### **Spectrum sharing**

In an obscure and largely overlooked Notice of Inquiry, the FCC has begun to overhaul the foundations of radio communications by encouraging, or looking to require, spectrum sharing. The commission is still in the beginning stages of this initiative, however. To build a record, the agency is seeking ideas from the technical community on the following topics:

• The state of spectrum-sharing radios. Techniques for spectrum sharing include detecting and identifying other users' transmitters, exchanging information among users to determine whether a frequency is vacant, and detecting changes in the noise floor to see if there is room for additional traffic.

• Use of geolocation and real-time database for checking frequencies. The white-space proceeding will test this idea once the FCC solves the problem of database design. However, geolocation usually relies on GPS, which does not work well indoors.

 Building interference suppression into radios. Most experts would agree that good receivers are a key element of efficient spectrum use. Yet the FCC earlier considered but later dropped the idea of imposing standards on receivers.

• Improving interference prediction. Spectrum-flexible radios will have to avoid causing interference to other users. Effective technical rules must rest on good predictions of how radio signals at various frequencies behave in different environments.

· Policy radios. This is the next step beyond cognitive radios - i.e., transmitters programmed with broad policy constraints on spectrum usage. The concept is still in its early stages.

Under this plan, transmitters would automatically hop among frequencies, stepping into vacant channels temporarily and then moving on.

#### Correction

Last month's item on BAS policy changes implied that the requirement for frequency coordination for minor change modifications to fixedlink aural and TV BAS stations above 2.1GHz was a new FCC requirement. That is not the case. Frequency coordination has been required for new, major change and minor change BAS fixed-link applications since 2003.

Harry C. Martin is a member of Fletcher. Heald and Hildreth, PLC.



Send questions and comments to: harry.martin@penton.com

# Does your scan converter do this?

# **Upconvert YouTube and Skype to full screen HD.**




YouTube video upconverted to full screen HD SDI video



BrightEye Mitto<sup>™</sup> Scan Converter is the new way to take YouTube<sup>™</sup>, Skype<sup>™</sup> video, weather radar, maps and viewer emails to your SD, HD or 3 Gb/s master control or routing switcher. Even a small part of the computer screen is upconverted to full screen HD video.

Purveyors of Fine Video Gear - Loved By Engineers Worldwide



- High Performance Scan Converter
- Proprietary scaling and new filtering system outputs maximum detail, flicker-free video
- Genlock reference input, timeable output
- Easy-to-use Mac and PC interfaces, too
- New iPhone<sup>™</sup> and iPad<sup>™</sup> support

Tel +1 530 478 1830 www.ensembledesigns.com NAB N1323 **ENSEMBLE** D E S I G N S

# **TRANSITION TO DIGITAL**

DIGITAL HANDBOOK

# **Internet TV**

Here's a look at the technologies behind content distribution over the Internet.

BY ALDO CUGNINI

ontent distribution over the Internet is not a new technology. However, various forms of content delivery to PCs and Internet-connected TVs, using the Internet or Internet mechanisms, have emerged and have created a confusing landscape. At the same time, standards organizations such as the ATSC are investigating

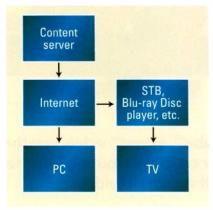
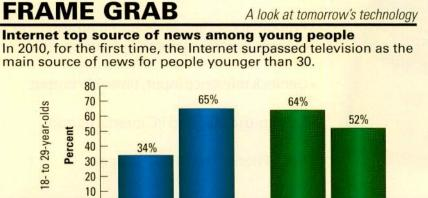


Figure 1. Online video distribution is possible through devices such as Blu-Ray-linked TVs, handheld devices, gaming consoles and set-top boxes. schemes to interoperate new consumer devices with terrestrial broadcasting. This month, we'll look at the technologies behind these services, and we'll look to the future as to where these are headed.

### **Online video**

The emerging alternate delivery mechanisms can be classified into different categories, depending on the different delivery paths and business models. Online video is perhaps the simplest mechanism, whereby content providers such as Hulu and Netflix serve up streaming or downloaded video on demand from Internet websites. Video content is prestored on servers and delivered to consumer devices as streamed files; the experience can be PC- or STB-based. The content is sent over a TCP-IP connection to the user, much the same way as web pages are sent to an Internet browser.

When displaying exclusively on a PC, any of various streaming video codecs is typically used, such as



<sup>1</sup>/<sub>0</sub>
 <sup>2</sup>/<sub>0</sub>
 <sup>1</sup>/<sub>0</sub>
 <sup>1</sup>/<sub>0</sub>
 <sup>1</sup>/<sub>2</sub>
 <sup>1</sup>/<sub>2</sub>
 <sup>1</sup>/<sub>0</sub>
 <sup>1</sup>/<sub>2</sub>
 <sup>1</sup>/<sub>2</sub>

Adobe Flash or Windows Media Video. Playback is also possible on other Internet-connected devices, such as Blu-ray-linked TVs, handheld devices, gaming consoles, and set-top boxes, as shown in Figure 1. An interesting dilemma that online video has caused is that of over-the-top (OTT) content, such as when a cable-TV

> An interesting dilemma that online video has caused is that of OTT content, such as when a cable-TV operator also provides Internet access.

operator also provides Internet access; viewers can then access video through the Internet connection, with that content essentially competing with the cable operator's own video service.

#### Retransmission

Retransmission is a form of online video, such as iviTV and FilmOnTV, whereby content is taken live from broadcast and other sources. The streams, captured by digital receivers, are re-encoded (or transcoded), sent to a central server, and then streamed out as an IP multicast. (See Figure 2 on page 22.) Without direct access to the content, off-air (or cable or satellite) receivers must be set up in every market from which the content is accessed. (While the actual mechanisms have not been publicly disclosed and could deviate from the

# When you need proven performance and reliability from a media server...

# Spectrum Delivers.



### Omneon offers you an easy, no-compromise choice.

With years of reliable service in hundreds of installations, the Omneon Spectrum<sup>™</sup> media server system sets the value standard for television production, playout and archive applications. As the industry's most scalable, reliable and cost-effective solution, it delivers unprecedented flexibility for your evolving broadcast environment. Everything you demand...**Spectrum Delivers!** 

www.omneon.com

For details, go to www.omneon.com/SpectrumDelivers or call us at 1-866-861-5690



©2010 Omneon, Inc. All rights reserved. Omneon and the Omneon logo are trademarks of Omneon, Inc

# TRANSITION TO DIGITAL

DIGITAL HANDBOOK

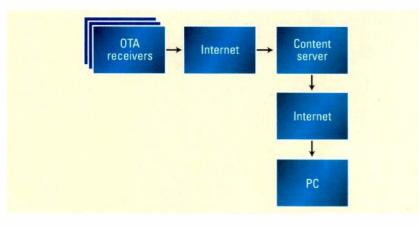
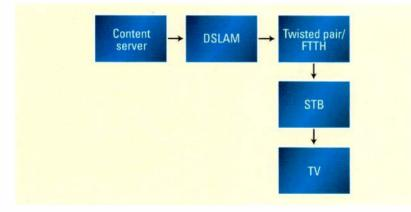
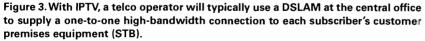


Figure 2. With retransmission, streams are captured by digital receivers, reencoded (or transcoded), sent to a central server, and then streamed out as an IP multicast.

mechanism described here, they are likely to be conceptually the same.)

This type of service is currently under litigation, as the service providers do not have explicit licensing arrangements with the content providers, who have balked at the service providers' fiber-to-the-home. A telco operator will typically use a Digital Subscriber Line Access Multiplexer (DSLAM) at the central office to supply a one-toone high-bandwidth connection to each subscriber's customer premises equipment (STB). (See Figure 3.)





interpretation of an implied license to broadcast content. NAB, CEA and a startup company are currently investigating a broadcaster-supportable scheme that addresses the out-of-market coverage issues regarding Internet carriage of local content.

### **IPTV**

IPTV, or Internet-Protocol TV, is a scheme such as AT&T U-verse, whereby video content is streamed to a STB by means of a subscribed telephone connection, usually twisted pair or While this mechanism does not actually use the Internet, it does encapsulate the video data into IP packets similar to those used to relay data over the Internet. With this type of service, the access to content is completely within a "walled garden," including a service provider-provided EPG that is used to access content. Although an IP connection is used, each subscriber has a dedicated line to the central office; hence, a full packetswitched network is not needed, lowering complexity and bandwidth, and guaranteeing a specific level of quality-of-service.

#### **Hybrid broadcasting**

Hybrid broadcasting, shown in Figure 4, is a technology whereby broadcasters use a combination of OTA and Internet paths to send coordinated content to Internet-connected TVs or STBs. Groups developing services in Europe, Japan and South Korea have described different forms of hybrid broadcasting. Perhaps the most visible of these is a European consortium, operating in concert with the DVB organization under the name Hybrid Broadcast Broadband TV (HbbTV). Among the services demonstrated by the group are "catch-up" TV, video on demand (VoD) and interactive advertising. A specification for HbbTV has been released by ETSI, and some STBs meeting this spec have been shown.

#### Web-TV

With Web-TV, Internet content is served up to a TV by means of a STB or specially-equipped TV, as shown in Figure 5. Web-like pages, browsing and apps are directly available to TV viewers. Though similar to online

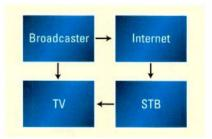


Figure 4. Hybrid broadcasting involves broadcasters using a combination of OTA and Internet paths to send coordinated content to Internetconnected TVs or STBs.

video and hybrid broadcast, the experience is not directed at PC delivery and display; the services rely on an improved user interface with which to navigate content, often integrating a proprietary cross-resource search engine that can locate content from both broadcast and Internet sources. The TV applications can also potentially integrate Internet, OTA, cable or satellite content, forming a rich media experience. In practice, however, the TV or STB merely provides a "seamless" switch between Internet-delivered and OTA-delivered content. A true hybrid broadcast experience, where content from these different sources is synchronized and integrated by the content owners, is not believed to exist on currently deployed devices.

#### Widget TV

With Widget TV, small applications, such as Intel widgets and Yahoo! widgets, run on a Web TV, bringing content, information and community features from the Internet to the TV. These widgets, which

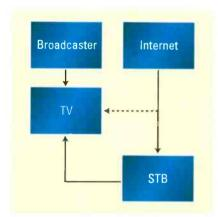


Figure 5. With Web TV, Internet content is served up to a TV by means of a STB or specially-equipped TV. The STB is also replaceable with newer Internetcapable TVs.

can be pre-installed or downloaded, offer users a way to customize their TV viewing and information access experience. In their simplest form, widgets might pop up an "app" that runs a local process, such as a trivia game; of greater interest to service providers are widgets that redirect the TV to an online website sourcing other content.

One of the issues of concern to broadcasters is the consistent behavior of these widgets across different devices. For this reason, a number of different "widget frameworks" have emerged, but these are currently driven by the developers of the graphics hardware or user interface middleware (such as the browser, often supplied by a separate content distributor). Ideally, broadcasters would like to provide widgets themselves, but this raises the issue of how to make the user experience — and content accessed by the widgets — consistent to users, across different broadcasters. The OTT issue is similarly problematic with Widget TV.

#### A look ahead


Various committees have studied the topic of enhanced television delivery, going back to the formative days of DTV. One such effort led to the Advanced TV Enhancement Forum (ATVEF) specification, which defined methods to create enhanced content to be delivered over a variety of media, including analog NTSC and digital ATSC. Around the same time, the ATSC developed the DTV Application Software Environment (DASE), which offered overlapping functionality.

For a combination of reasons, including timing and business issues, neither spec took off as an implemented framework. More recently, the ATSC has formed a new Internet Enhanced Television Planning Team (PT-3) to investigate the opportunities brought about by Internet-connected broadcast receivers, and to lay the foundation for future technologies and standards.

As content owners change their businesses to include a greater dependence on the Internet, it is reasonable to expect that broadcasting will evolve in the direction of integrating several forms of content delivery into a seamless experience for both fixed and mobile viewers. Exciting times are ahead!

Aldo Cugnini is a consultant in the digital television industry.

? Send questions and comments to: aldo.cugnini@penton.com



31

# **COMPUTERS & NETWORKS**

DIGITAL HANDBOOK

# **Media network hardware**

Choosing the right hardware is critical to reliable operations.

BY BRAD GILMER

ast month, I talked about media network design, primarily from an architectural point of view. This month, we will look at hardware to support professional media networks.

# Hardware for professional media networks

Let's start by looking at Figure 1, a more complete version of the diagram from last month's article.

As Figure 1 shows, the typical media facility has several distinct areas: the business office area, media production and on-air core. Typically, the majority of network traffic flows between computers in the same department, or between the computers and the Internet. But some traffic also flows between departments. Let's take a look at some of the key network components in this highlevel diagram.

Three hardware devices are typically used to connect computers together: hubs, switches and routers. Hubs echo whatever comes in on one port looks at the destination address of a packet and switches that packet to the appropriate port. It does not send all incoming traffic to all ports as a hub does. Also, a switch can send traffic across several ports at the same time, making them faster than hubs.

# Three hardware devices are typically used to connect computers together: hubs, switches and routers.

to all the other ports on the device. The hub makes no attempt to read the source or destination addresses of the packets. Hubs have largely been replaced by switches and routers. Switches are used to connect computers together into a network. A switch You may recall that when using IP over Ethernet, packets contain two addresses. The first is the Ethernet network interface card (NIC) address, and the second is the computer's IP address. Switches that operate based on NIC addresses are called Layer 2

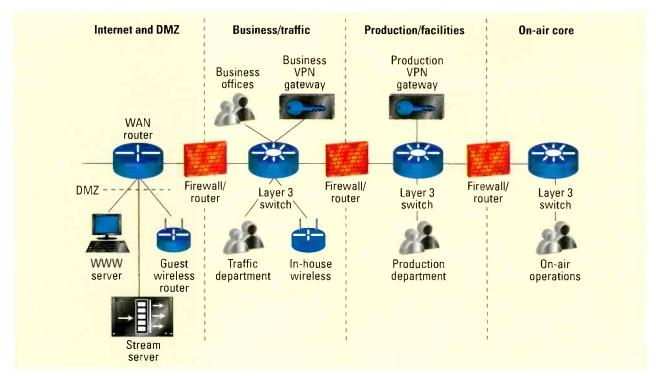


Figure 1. This high-level network block diagram of a typical media facility shows how router/firewalls are used to contain network traffic types within network segments and how core switches ensure adequate network capacity.

# Always the Best. Now Even Better.



# The UTAH-400 Digital Router is Better than Ever.

The UTAH-400 Digital Routing Switcher from Utah Scientific, the first 3G compatible router, the first router to cover all sizes from 32x32 to 1056x1056 with a single family of models, and the first router to offer a full 1056x1056 system in a single rack, has long been established as the industry's best choice for any routing application.

Now, this amazingly flexible family offers a wide range of exciting new capabilities including MADI routing, embedded audio processing, integrated multi-viewer options, and H.264 monitoring.

Coupled with the amazingly powerful Utah Scientific control system which combines ease of use with comprehensive management and monitoring features, including SNMP, the UTAH-400 is even more clearly the best choice for your router requirements.

**Utah Scientific is the worldwide leader in routing and master control systems.** Contact us today for full details on how the UTAH-400 can solve your routing problems.



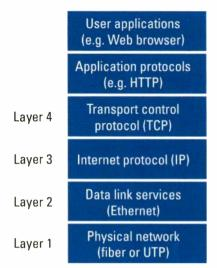
The Best in the Business



# **COMPUTERS & NETWORKS**

DIGITAL HANDBOOK

switches. Ethernet operates at Layer 2 of the Open Systems Interconnect (OSI) seven layer data model. Switches that operate based on IP addresses are called Layer 3 switches. (See Figure 2.)



#### Figure 2. Switches typically operate either at Layer 2 (Ethernet) or Layer 3 (IP).

Switches can direct packets to computers on the same logical network, but they cannot direct packets across networks. For example, if you have two computers connected to a single switch, and one computer has an IP address of 192.168.0.2 and the other has an IP address of 192.168.1.3 (given a netmask of 255.255.255.0), the two computers will not be able to communicate with each other. This is by design. The two computers are on separate logical networks, even if they are connected together through the switch. The only way to get two computers on different networks to communicate is to use a router.

Routers connect networks together. For example, a router allows a computer in the facility to access the Internet. In fact, that is exactly what the wide area network (WAN) router at the right of Figure 1 does.

Firewalls keep undesirable network traffic from passing through the device. Firewalls are frequently combined with routers in a single device. It is important to note that the default configuration for commercial firewalls is that all traffic is blocked, and that during configuration, the network engineer specifies exactly which type of traffic is allowed to cross.

Another device that figures prominently in the facility diagram is the virtual private network (VPN) gateway. The VPN gateway allows remote hosts to connect to the network, just as if they were physically present in the facility. In this case, there are two VPNs: one used for business office people operating remotely and another used by remote production houses to exchange content with the facility. In this drawing, the VPN gateways are shown to be connected to the switches in the respective departments, but in actuality, these VPNs would typically be configured as part of the WAN router.

Finally, Figure 1 shows two wireless routers. One provides wireless connectivity for guests, and one is used for in-house business network connectivity. Note that these are also combination devices, combining the functionality of a wireless access point (the radio-to-computer device) and a router.


#### **Network configuration**

There are a couple of guiding principles we covered in last month's article that will help explain the network design:

• Media networks and business networks should not be mixed.

• Careful attention should be paid to routers to ensure that network traffic goes where it should and does not go where it should not.

Moving from left to right in the network diagram, you go from the Internet, to the office environment, to the media environment. In the business environment, the network traffic



is generated almost exclusively by conventional office applications. Web browsing, office document exchange and database lookups are encountered here. Moving to the production environment, you see still, motion video file transfers and audio file transfers predominate. By the time you move into on-air operations, playlist transfers, program logs, automation commands and video file transfers become the norm. Increasingly, real-time messaging from media services are traversing these networks. It is clear that the network traffic in on-air operations is vastly different from the office environment.

The network in Figure 1 is configured to segment network traffic, keeping office traffic in the office network and critical on-air network traffic in the on-air network. Core switches are in each operational area, providing fast switching speeds for departmental traffic. Firewall routers are configured at each departmental boundary, allowing

# Having several firewall routers allows the network engineers to carefully control the traffic traversing each network boundary.

connectivity between departments. However, security becomes more tightly controlled as you move to the right in the diagram. Having several firewall routers allows the network engineers to carefully control the traffic traversing each network boundary. In a worst-case scenario, the on-air network can be physically disconnected from all other networks in the facility.

The demilitarized zone (DMZ) shown at the lower right of Figure 1 is an area effectively outside of the corporate firewall. This provides Internet connectivity for Web and streaming servers that are likely to be attractive to hackers. Keeping these servers outside of the corporate firewall provides a degree of security in the event that these servers are compromised. In many cases, guests visiting a facility require unrestricted wireless access to the Internet. Having these unsecured computers inside the corporate firewall represents a security risk, so these wireless routers are typically located in a DMZ. Normally, a second secure in-house wireless router is provided for employee access to the local network. Also, typically a firewall would be incorporated between the WAN router and the DMZ, but this has been omitted to simplify the drawing. RF

Brad Gilmer is president of Gilmer & Associates, executive director of the Advanced Media Workflow Association and executive director of the Video Services Forum.

Send questions and comments to: brad.gilmer@penton.com

# Powering High-Performance Audio & Video Workflows



From capture through distribution, ATTO powers highperformance audio & video workflows. Leading industry solutions rely on ATTO to provide reliable connectivity that is trusted by top audio & video professionals. You can now have the same technology that

Experience the Solution at NAB South Hall, Lower Level, Booth SL2510

drives their success.



## **PRODUCTION ROOM**

DIGITAL HANDBOOK

# **Backup power** Find out what type of UPS system is best for your facility.

BY PAUL HEILIGENBERG, EE

acility AC power is often taken for granted. Unfortunately, when it fails, or when it becomes noisy or intermittent, the problems those issues cause may become serious.

The primary reason to install UPS systems is to protect against power outages. The key point to remember is that UPS systems are not designed to supply long-term power. A UPS should be considered a *bridge* to an alternative power source, typically a generator or secondary AC mains. Unless the UPS system has a huge stack of batteries, backup power may last from two to perhaps 15 minutes.

UPS systems come in a wide range of sizes, with many features and functions. The bottom line for engineering managers should not be: Do I need UPS protection? Rather, it should be: What type of UPS system is best for my application?

Let's look at some options.

#### **Types of UPS solutions**

There are three basic types of UPS technology: passive-standby (offline), line-interactive and double-

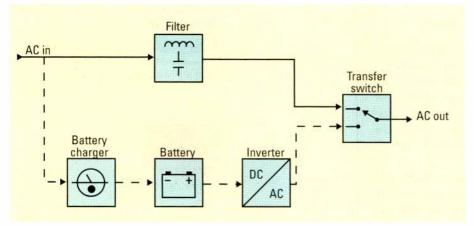
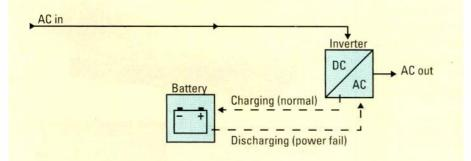
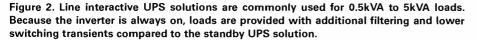


Figure 1.The least expensive backup solution is the passive-standby (offline) UPS. However, unless your equipment can endure the outage time of the transfer switch, it may not be the best solution.





conversion (online). Each of these three technologies do basically the same thing — provide back-up power long enough to safely shut down systems or get a generator started. However, the differences in how they operate and the performance level offered need to be examined in light of user goals.

A standby UPS, sometimes called an offline UPS, is the least expensive of the three technologies. (See Figure 1.) The key differentiating component is the transfer switch. It routes primary AC to the load during normal operation. If the AC mains fail, the relay switches to the output of the inverter, which is powered by the battery.

A key drawback of this design is the time it takes for the mechanical transfer relay to operate. Switching times of 1.5ms to 6ms are common. Older, analog equipment often faired quite well if a power blip was sufficiently short. An analog TBC might perk along without notable interruption. But with digital technology, a power drop — even for a few milliseconds — can result in any number of scenarios, most of which are not career enhancing.

If the power supply of the downstream device can ride out periods of AC interruption, this technology provides a cost-effective solution. If, however, key downstream digital devices cannot handle even brief power outages, consider an alternative.

A *line-interactive* UPS, shown in Figure 2, monitors the incoming line voltage and supplements it with battery power when the voltage drops below a certain level. Line interactive designs may include a tap-changing transformer, which adds voltage regulation by adjusting transformer taps as the input voltage varies.

# THE ART OF INTEGRATION PICTURE THE POSSIBILITIES

The seamless distribution of content produced to inform and entertain audiences around the corner — or across the globe — in any number of formats. This is the art of integration.

Experience the gallery of innovation that is the NAB Show<sup>™</sup> and let your next masterpiece take shape. Here you'll find the technologies leading broadcast engineering for 3D, HD and DTV, and the newest tools enabling automation systems, workflow and asset management solutions needed to stay competitive and drive business forward. Learn more and register today at www.nabshow.com.











Conferences April 9-14, 2011 • Exhibits April 11-14 Las Vegas Convention Center • Las Vegas, Nevada USA

Visit the NAB Show anline gallery to view the entire collection of Integration-insplied paintings.



WWW.nabshow.com

# **PRODUCTION ROOM**

DIGITAL HANDBOOK

This solution does not suffer from the outage problem of a transfer switch like the standby UPS. The DCto-AC inverter is always connected to the load. And this solution provides some degree of line noise filtering and conditioning, so it is better in that respect than a standby solution. incoming AC lines. The output is a regenerated clean and noise-free sine wave output.

#### **Power quality**

A second, and often less wellunderstood, issue about selecting backup power systems concerns

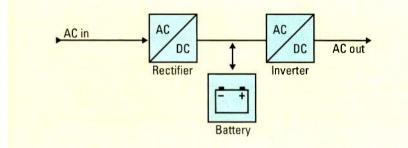


Figure 3. A key advantage of a line-interactive, double conversion UPS is that the load never sees a primary AC interruption.

One potential issue with this design is that if your facility suffers from low voltage (sags, which are described below), the batteries are continually in use. This may result in shorter battery life.

The double-conversion, online UPS technology shown in Figure 3 totally isolates the load from the primary AC line. Noise, sags, swells and outright power failure issues never reach the load.

The supply takes the incoming utility AC power and converts it to DC. The DC voltage is used to both charge the batteries and, more importantly, provide all of the downstream power. This process of converting AC to DC and then back to AC is called *double conversion*. These UPS systems can power 10kVA and larger loads.

The output voltage of this type of online UPS is not interrupted if the main power fails because it is continually producing output AC power through the DC/AC inverter. When the power fails, the batteries feed the inverter, and the output power continues uninterrupted.

The output of a double-conversion, online UPS is typically cleaner than line interactive devices because the double-conversion process removes any noise that may be on the voltage stability. Any power swell (increase) or sag (decrease) that exceeds +20 percent or -30 percent of the nominal voltage for more than 20ms (1.2 cycles) is likely to cause some digital equipment to fail outright, or generate errors.

If sags or swells are reflected through a device's power supply, they can play havoc with performance. For

# If devices come back online in errant order, a 3ms power blip could turn into an engineering nightmare.

example, equipment designed to initialize upon startup may re-initialize after a severe sag. It confuses the sag with the turn off and turn on of power. Other equipment may simply shut down and stay that way if the voltage drops below a certain value for more than a few milliseconds.

Particularly disruptive situations may occur if a sag causes some devices

in an integrated system to shut down and then restart after recovery, but the balance of the equipment does not. Consider that IP routers and modems require a specific boot-up sequence to reliably initialize themselves. If devices come back online in errant order, a 3ms power blip could turn into an engineering nightmare.

The opposite of a voltage sag is a voltage swell. Most consumer power runs a nominal 120VAC. If the AC mains swell by 10 percent, that means 132VA is being fed to every device. While most laptop power supplies can handle anything from 120VAC to 240VAC without problems, the same cannot be said about rack-mounted broadcast gear.

Over voltage can shorten the life of equipment, cause device failures and cause overheating. If equipment power supplies run hotter than normal, capacitors may dry out faster. Also, the extra heat generated places an additional load on a facility's HVAC and may stress nearby, rack-mounted equipment. The bottom line is that UPS that provides proper voltage regulation is a plus.

### **Battery life**

The last aspect of UPS operation we'll discuss is that of batteries. Each UPS technology affects the life of its batteries differently. One point should be obvious: The more a battery is used or the hotter it gets, the shorter its lifespan. See Figure 4.

In a fluctuating voltage scenario, a single-conversion (line interactive) UPS will switch to battery power often, sometimes for less than a second. Even such brief operations deplete the battery power and shorten their service life. More critically, depleted batteries have less energy available for the true power outages.

Online double-conversion UPS technology, when faced with a fluctuating voltage scenario, can supply the desired voltage without reverting to battery power. That means that the batteries stay fully charged and are ready for use during an emergency.

# **PRODUCTION ROOM**

DIGITAL HANDBOOK

Because the batteries stay charged, they provide full power during power outages. They also tend to last for the stated service life, driving down operating costs while still providing a stable voltage output.

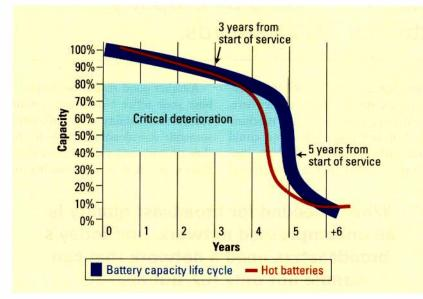


Figure 4. The IEEE recommends battery replacement within one year if its capacity is determined to be below 80 percent of the manufacturer's rating. Figure courtesy IEEE.

Finally, and not to be understated, batteries are classified as hazardous waste. Federal law requires that all used lead-acid [Pb] batteries be managed as Universal Waste under the CFR, Title 40 - Protection of Environment, Part 273 - Standards for Universal Waste Management. For this reason alone, facilities with a large number of Pb valve regulated or wet cell/flooded batteries often hire approved firms to handle all battery installation/maintenance and replacement. The potential for spills, improper disposal and resulting liability are just too great. Anyone recall the days of PCB disposal?

Fortunately, today's UPS technology is mature, reliable and cost-effective. If your facility needs this type of shortterm bridging backup, you have many options from which to choose.

Paul Heiligenberg is the national sales manager for Staco Energy Products.





# **DIVA**Solutions Migrate | Manage | Market your media

# Media puzzles solved.

Puzzled by media systems integration and workflow solutions?

Front Porch Digital brings you DIVASolutions, the world leader in integrated, video migration, management, and online publishing.

Our team of experienced video specialists is dedicated to supporting you 24x7 in the design, delivery and implementation of modular, scalable solutions that ensure your success.

Solutions that work the way you do. It's that simple.

visit fpdigital.com sales@fpdigital.com



SYSTEMS INTEGRATION

# **Ethernet in broadcast**

Broadcast facilities should be properly outfitted for 3Gb/s speeds.

remember getting a job at a parts distributor back in 1988. The new owner decided that the only way to keep track of inventory was to put in one of these newfangled computers. When this was announced, half of the sales force resigned or retired. They had been used to doing inventory by hand for more than 50 years, and the fear of this "new technology" was palpable.

The fear of the unknown is one of the main brakes on implementing any new technology. So when someone says, "We're moving to Ethernet," expect a lot of people to retire. Plus, Ethernet is taking over the known world, so changing jobs and moving to a different industry probably won't help. Obviously, the data world has embraced Ethernet; the factory floor is Ethernet; theater lighting is going to Ethernet; and homes are moving in the same direction. The best bet, then, is to double down on understanding the technology.

#### Ethernet

Why is Ethernet use so ubiquitous today? Ethernet was invented by Bob Metcalf and David Boggs in 1973 when they worked for Xerox. It turns out Xerox didn't want to be the next big computer company and gave Ethernet lock, stock and barrel to the IEEE. Thus, Ethernet became a "free" standard. Because free is a good deal, the Ethernet solution became hard to resist.

But you're reading a broadcast magazine. Are broadcaster's going to use Ethernet? Well, they've already moved in that direction, in case you haven't noticed. Certainly, office management, traffic, billing and similar applications rely on Ethernet, and you almost can't find a machine BY STEVE LAMPEN

that doesn't have an RJ-45 Ethernet jack on the back somewhere. That jack, at first, was for machine control and diagnostics. You could even network many of these machines together and have a control Another good reason not to combine your office e-mail with on-air content is reliability. You don't want someone downloading a huge file to slow or stop your video. Fortunately, there's no limit to the number of

# What's needed for broadcast quality is an uncompressed network, and today's broadcasters need a network that can handle not only HD, but also 3G.

network. Put that on the Internet with a password or two, and a manufacturer could look at its machine, update software and fix bugs. But these were control functions; none of this was on-air.

Now, we're talking about content, including audio and video. A video server is first and foremost a *server*. That data going in and out is *data*. The fact that it is video might require a certain data rate and bandwidth, but it's just a different kind of data.

### Video on a twisted pair

Does that mean you can just put video on your existing Ethernet network? That depends on what kind of video you are talking about: compressed or uncompressed? Some boxes out there will take vour HD video and turn it into a 150kb/s stream that can be carried on the network. While the picture at the other end might look pretty good, it would not be broadcast-quality. What's needed for broadcast quality is an uncompressed network, and today's broadcasters need a network that can handle not only HD (with a data rate 1.5Gb/s), but also 1080p/60, also called 3G or 3G-SDI (3Gb/s).

networks you can install. All missioncritical applications use dedicated networks, and they can be configured with redundant rings, so network failures are extremely rare.

Of course, at the mere mention of a separate dedicated network, your IT person will be at your office door protesting. Data networks are their territory, not yours. But, you argue, you are talking about content, i.e., on-air content. This data isn't just some spreadsheet or Word document. This is an argument that continued in many facilities until the two jobs became one.

What kind of Ethernet network can carry 3Gb/s? Certainly not the 10Mb/s of yesterday or a 100Mb/s network, made popular by Cat 5 data cable. Not even a 1Gb/s network could handle HD or 3G. Sure, these networks could carry compressed versions, and those compressed versions are easy to send anywhere or to record and play back. You can already get servers for the newsroom that ingest, edit and output compressed formats on 1Gb/s networks. But uncompressed HD and 3G require something more, the next level of data networking: 10Gb/s networking.



# Vegas Pro 10: A new dimension

New Vegas<sup>™</sup> Po 10 software brings the third dimension to video production; edil and produce stereoscopic 30 video in all leading formats! The preferred platform for creative professionals, Vegas Pro 10 offers new features designed to further its reach including comprehensive closed captioning, enhanced plug-in support, and robust audio improvements.

Vegas Pro's intuitive interface makes in easy to learn and use. Its array of professional effects and flexible editing workflows lets you produce and create the way you want; its ability to ingest, edit and deliver content across varied formats, from tape to file based to DVD/Blu-ray, means you'll alwoys have ultimate control. Vegas Pro 10 also includes a full featured integrated 5.1 digital audio workstation, providing maximum functionality for scoring, sound design, and multitrack recording.

Filmmaker Justin Fornal relies on Vegas Pro to create his hit BronxNet TV show "*Bronx Flavor.*" "Nothing gets you from new footage to final render quicker than Vegas Pro," Justin says. "Plus, ts audio support consistently delivers the highest production values available."

Vegas Pro 10 celivers more than ever before. It's a feature-rich, multi-media production environment, offering new dimensions for both you and your audience to explore.

Realize your vision in all its dimensions with new Vegas Pro 10.

For more information, please visif: www.sonycreativesoftware.com/food





Copyright ©2010. Sony Creative Softwore Inc. All rights reserved. "SONY" and "make,believe" are trademarks of Sony Corporation. Bronx Flavor is the exclusive property of BronxNet Media and Fornoll Films LLC. Photo Kim M. Fornal.

# NEW MEDIA NETWORKS

SYSTEMS INTEGRATION

Hollywood clearly saw this coming, so SMPTE set up a committee, DC-28, to research this. One of its conclusions was the need for a 10Gb/s network. The technology initially required a fiber infrastructure, but it's now possible to handle 10Gb/s on twisted-pair copper. This is called 10GBASE-T, which simply means 10Gb/s networking on twisted pairs.

The copper version requires four data pairs, and each pair carries 500MHz. All four pairs send and receive data at the same time in duplex mode, so there's some pretty amazing number crunching going on to get those 10Gb/s on only 2GHz (total) of the four pairs. This is accomplished by complex coding called pulse-amplitude modulation (PAM)-16, which means that there are 16 levels from zero to one. This provides a data rate of 10Gb/s that can theoretically carry six HD bit streams, or three 3Gb/s bit streams. The only thing missing is the box to convert from uncompressed HD or 3G to Ethernet.

This need for speed means that your video network is going to be a dedicated, broadcast-only network, and a redundant ring or two might be a good idea to increase reliability. The real problem is the installation of the network.

#### **Physical connections**

Back in the day of 10Mb/s networks (10BASE-T), almost anything would work as long as you got the right wire order. By the time the industry reached 100Mb/s (100BASE-T), the cable and connectors became more critical. At 1000BASE-T (1GBASE-T), the physical connectivity demands became much greater.

At a gigabit, Cat 5e cable was measured differently because all four pairs were working, not just two pairs as before. Cat 5e cable was the same as

The need for speed means your network is going to be a dedicated, broadcast-only one. The real problem is installation.

Cat 5 cable (100MHz per pair) but measured differently for this higher data rate. Cat 6 extended the bandwidth to 250MHz per pair to reduce the complexity of the boxes. We're now at 500MHz per pair with 10GBASE-T.

But as bandwidth goes up, so do the demands placed on the physical path. For instance, connectors, which were a nonissue at 10BASE-T, became important at 100BASE-T and critical at 1000BASE-T. You could easily put a male plug on a 10BASE-T network (Cat 3), but you had to be a bit more careful with 100BASE-T (Cat 5). By the time you get to 1000BASE-T (Cat 6), some odd things often happened with connectors. Many of those simple connectors would no longer function correctly. Male RJ-45 plugs had up to a 70 percent failure rate when used for Cat 6 GigE.

Why is that? There are a number of reasons, including simple things like the untwisting of the twisted pairs. At high frequencies, the impedance of the pair is a critical value. The cable has a native impedance of  $100\Omega$ . When the pairs are untwisted and separated, the impedance changes: It's no longer 100 $\Omega$ . Signals going down those pairs see an impedance mismatch, something other than 100Ω. And as RF engineers understand, mismatched impedances produce reflections. The result is that signals reflect back to the source and even radiate from the cable at that point, and crosstalk between pairs in the connector increases, perhaps causing the network to fail.

This is why, in the networking world, installers can put punching



# **NEW MEDIA NETWORKS**

SYSTEMS INTEGRATION

wires on the back of a *jack* to make it work, but not on a *male plug*. Instead, factory-made patch cords must be used. But broadcast engineers don't install jacks and patch cords to route audio and video. If your audio and video were on Ethernet, a broadcaster might simply wire point-to-point.

It's no wonder that the worst data installations I have ever seen were in broadcast stations: These engineers aren't data installers; they're broadcast installers. These people simply did not understand the issues behind Ethernet and proper installation techniques.

Once a network's speed exceeds 10GBASE-T, it's time to think about a different solution. One could buy a handheld tester to test everything, but that may cost almost \$10,000. One possible solution is to let a manufacturer build your network before it is installed, called preterm. The engineer provides the manufacturer a CAD and tells the vendor how many and low long the cables should be.

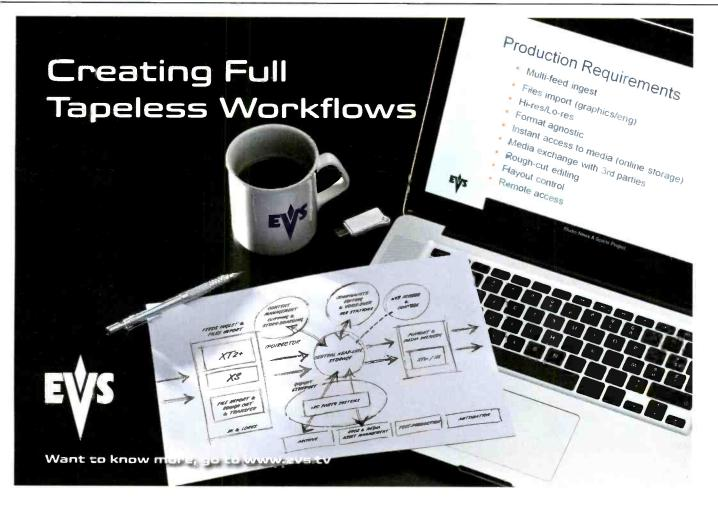
Cables can then be built in the factory and often packaged in groups of six, bundled in mesh with a pulling eye on each end. This solution uses a patch panel with feed-through,

> Once a network's speed exceeds 10GBASE-T, it's time to think about a different solution, such as a manufacturer building your network before it's installed.

female-to-female jacks. All you have to do is pull in the cables and plug them in. The entire network is then prebuilt and pretested, with verified test results. The labor savings for installation and testing can be dramatic. When employing this tactic, don't let a vendor tell you that a 10Gb/s network "has to be shielded." That just adds the potential for ground loops. There are plenty of unshielded, ungrounded installations that work just fine.

Don't fear this plug-and-play network. It doesn't mean you're going to be out of a job for lack of things to do. The cable in a network installation accounts for about 3 percent of the total cost. You'll still have the other 97 percent to keep you busy and gainfully employed.

Steve Lampen is multimedia technology manager and product line manager for entertainment products at Belden.



# **Real-time transport of 3-D** from the camera to the screen

BY NIGEL SETH-SMITH

-D stereoscopic signals for TV or digital cinema consist of a Left eye (Le) and Right eye (Re) pair. The signals are very similar, with the subtle differences carrying the depth information. The two signals need to be captured, transported, recorded, synchronized, processed, coded, decoded and displayed in a way that is as close as possible to identical. If they are not, the differences induced in the signals will

with disturbing results for the viewer. Existing standards and procedures for video signal processing do not take into account this important requirement. They deal only with single streams, without regard for relative performance between pairs. Special equipment will be needed to address this issue.

create artificial and distorted depth cues,

### **Depth information**

Depth information is coded as relatively small horizontal differences between the positions of objects in the Le and Re images. Much of the depth information has a disparity of no more than 1 percent of the picture width. Perceived depth is, therefore, sensitive to small errors in position, from whatever source.

This is in contrast to the relative insensitivity of the viewer to geometry errors. The widespread acceptance of incorrect aspect ratio settings, with a geometric error of 33 percent, is an extreme example of this insensitivity. Even within



#### REAL-TIME TRANSPORT OF 3-D FROMTHE CAMERA TO THE SCREEN

professional environments, the common use until recently of scanning electron beams for capture and display meant that geometric accuracy of better than 1 percent was difficult to achieve, and no great distress was caused by such errors. So a parameter of the broadcast chain that is insensitive to absolute error has become highly sensitive to matching error between 3-D Le and Re channels.

#### **3-D** capture

A 3-D camera typically consists of a pair of identical camera bodies and lenses, mounted with a controllable horizontal offset. They also have a variable relative angle, so that the plane at which their fields

## For side-by-side camera setups, the cameras must be accurately matched for geometry.

of view converge is controllable. For all but the smallest cameras, the horizontal offset required for good stereoscopy is smaller than the width of each camera, so they cannot simply be set side-by-side on a jig. The smaller intra-ocular distance is obtained by setting a half-silvered mirror at 45 degrees, with one camera viewing the scene through the mirror and the other viewing the reflected scene. This process inverts the image into the second camera. The image is then flipped electronically to correct its orientation. (See Figure 1.)

#### **Camera matching**

For side-by-side camera setups, the cameras must be accurately matched for geometry. This requires lens matching across all zoom settings. Figures 2 and 3 show the artificial depth information that will be introduced

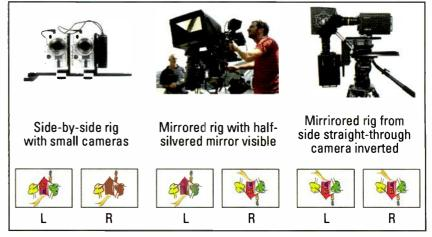


Figure 1: 3-D camera configurations and their different output formats



Figure 2. One channel of a 3-D signal



Figure 3. Artificial depth introduced by a small lens distortion in one channel

if there are geometric differences between the two cameras, even if they are nominally co-sited (i.e. with the intra-lens distance set to zero).

For mirror rig cameras, any asymmetrical distortions, even if they are the same for both cameras, will cause mismatch after one image is flipped. (See Figure 4.)

There is also the risk of timing disparity caused by a vertical image flip in one camera signal. (See Figure 5.)



Figure 4. Artificial depth introduced by identical horizontal nonlinearity in both cameras, with one camera inverted

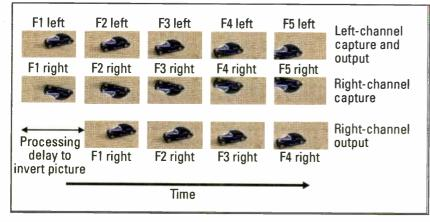


Figure 5: Processing delay introduced into one channel as the signal is inverted electronically to correct for optical inversion in the camera

REAL-TIMETRANSPORT OF 3-D FROM THE CAMERATO THE SCREEN

# Horizontal keystoning from converged cameras

As the cameras' convergence (toein) is increased to bring close objects to the neutral depth plane, there will be differential keystone distortion between the channels. This will create vertical differences between objects in the Le and Re channels, which are particularly disturbing to viewers as there is no natural mechanism for such differences. (See Figure 6.)

#### 3-D over a 3G link

The 3-D signal consists of a pair of co-timed video signals with audio, metadata, etc. 3G SDI allows the transport of two separate co-timed HD signals over a single link. As SMPTE standard ST 425 describes, all 3G signals consist of a pair of virtual streams. When the 3-D signal consists of a pair of 1.5Gb/s HD signals, it is necessary only to define which stream carries which of the Le and Re channels, and where the audio and metadata should be carried. SMPTE is currently defining just this



Figure 6. Keystone distortion from toe-in (exaggerated)

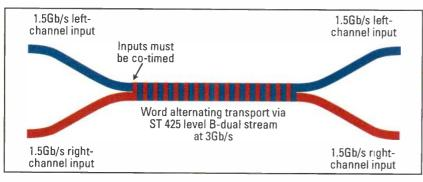


Figure 7. Dual 1.5Gb/s signals over a single 3Gb/s link

set of parameters for a 3-D signal, and also a new ST 352 signal identifier code to specifically identify a 3-D pair. (See Figure 7.)

#### 3-D over multiple 3G links for 1080p production

The arguments for producing and archiving at the highest possible signal quality are equally strong for 3-D as they are for 2D. Indeed, the potential for mismatching in de-interlacers

#### REAL-TIME TRANSPORT OF 3-D FROM THE CAMERA TO THE SCREEN

makes the argument for the use of 1080p/60 or 1080p/50 even stronger for 3-D. However, each 1080p signal needs a data capacity of 3Gb/s, with a 3-D stereo pair needing a total of 6Gb/s.

Standards are being generated for multilink 3G SDI, with new ST 352 signal identifier codes, data transport formats and timings. (See Figure 8.)

#### **Frame synchronization**

A frame synchronizer is essentially a flexible buffer that writes the input data to a store as it arrives based on the input timing and reads it back at the correct time for the desired output timing. At some point, the input and output timings start to overlap, and the synchronizer drops a frame from the input or repeats a frame, depending on whether the buffer is full or empty. The timing for this frame drop or repeat is not critically defined.

If two independent frame synchronizers were used for a 3-D stereo signal, it is practically certain that they would make their drop/repeat decisions at different times, leaving a potentially long period with a frame difference in timing between the Le and Re images. A 3-D optimized synchronizer needs to have a communication channel between the control circuits for the two channels. (See Figure 9.)

#### **Standards conversion**

A standards converter creates new fields and frames by combining information from several input fields. The quality of the conversion is dependent on proprietary algorithms, which are of considerable value to the individual manufacturers and so are not published.

Even with identical converters, the exact decisions made by the conversion process will not be the same. Standards converters depend on a combination of linear and nonlinear decisions as to which input data to use to construct each output pixel. These decisions are dependent on many pixels from many input fields and may have history going back several frames.

As with frame synchronizers, the decision-making processes for frame rate conversion need to be synchronized between the Le and Re signals.

If the video format is interlaced, there is an implicit de-interlacer in the standards converter. If the deinterlacer uses any nonlinear decision reordered to allow efficient runlength coding. The transform and the run-length coding are essentially transparent, but the quantizing is not. To minimize the visibility of the quantization process, many aspects of the signal are examined and used to drive the coding decisions. As with standards converters, these decision processes are highly proprietary and




Figure 8. Dual 3Gb/s signals using dual-link transport

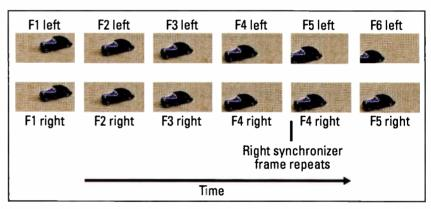


Figure 9: Independent synchronizers make separate frame repeat decisions.

making, for example to improve the performance with near-horizontal diagonal lines, the control circuits should be matched between the two channels.

Even the relatively simple process of aspect-ratio conversion has similar risks, as it includes a de-interlacer function.

#### Compression

3-D storage and recording is dependent on compression. Video compression works by transforming the video signal to a coding domain where different parts of the coded signal have very different sensitivities to distortion. The less sensitive parts are then heavily quantized and differ between manufacturers, as well as between equipment models. In the case of long-GOP compression, the phasing of the GOP sequence is essentially arbitrary, and there is no reason for two long-GOP encoders to use the same GOP sequence. (See Figure 10.) If long GOP compression is used for 3-D signal pairs, the GOP sequences should be synchronized. (See Figure 11.)

#### Conclusion

There are many processes in the passage of an image from the origination scene to the final display with the potential to alter the position or timing of an object in the image. For 2D images, viewers are relatively insensitive to small




Figure 10. Independent compressors with arbitrary GOP sequences Compressor 1 detects cut and forces new GOP Frame 12 Frame 1 Frame 2 Frame 1 Frame 2 Frame 3 Frame 12 Frame 1 Frame 2 Frame 3 Frame 4 Frame 5 Compressor 2 misses cut and continues with old GOP

Figure 11. Compressors start GOP aligned but make independent cut-detection decisions.

alterations, but for 3-D stereoscopic images, any differential distortions between the two channels can cause disturbing depth anomalies.

In some cases, such as optical distortion or time-code based recording and editing, careful use of highquality equipment will minimize the

> For 3-D stereoscopic images, any differential distortions between the two channels can cause disturbing depth anomalies.

risks. In the case of equipment that manipulates the geometry and timing of the signal, such as synchronizers, aspect-ratio converters, format converters and standards converters, significant errors can occur unless the equipment is specifically designed for 3-D signals.

When the function of the equipment is lossy compression, the decision-making circuits that choose which aspects of the image to keep and which to discard need to be tuned to the viewer's need for adequate depth information, as well as the spatial and temporal information that has been considered for 2D images.

Many of these processes operate with a higher level of quality and consistency when the source material is progressive.

A key element of the signal path is the transport through the production and post-production environment. Matched transport of a pair of 1.5Gb/s signals is enabled using a single 3Gb/s link. Transport of dual 1080p signals requires a method of matching a pair of 3Gb/s links. SMPTE ad-hoc group TC-32NF20 AHG Multi-link 3G is currently defining the standards for this and other uses of multiple 3Gb/s links.

Nigel Seth-Smith is strategic technology manager for Gennum.



# **Camera lens** image stabilization: Part 1

Vari-angle prism image stabilization delivers sharp images in portable HD lenses.

BY LARRY THORPE

reating stable and sharp images with an HD camera/lens combination requires that the optical image projected on the camera-image sensor remain spatially stable during exposure. Shooting video with a handheld or shoulder-mounted camera/lens can easily produce shaky pictures due to any number of inadvertent physical factors (i.e., shooting while walking or running, being jostled by a crowd, shooting from a motor vehicle, etc.). Shaky video can also result from plain old fatigue by the camera operator as well.

N5802W+

These visible tremors typically manifest themselves as a vibration frequency in the neighborhood of 1Hz. They will be compounded in amplitude, and extended in frequency, if the camera operator is walking or running while shooting. Even a tripod-mounted camera/ lens can produce a shaky image if it's mounted on flooring, or a tower, that is subject to vibration, or if the lens-camera system is subject to a blowing wind. Shooting handheld while riding on a motorcycle's back seat, from within an automobile or from within aircraft or boats, can all introduce variations in vibration amplitudes and frequencies.

The basis of image stabilization is to restore the image — in real-time to its correct spatial location on the camera image sensor system. Today, one can find three basic approaches to this: mechanical gyro-stabilized housings for the lens-camera system; electronic systems within the camera that move sensor readout or digital sampling of the video to counter the inadvertent displacement of the

Videographer Sam Allen used the Canon HJ15 image-stabilization lens to shoot the Pikes Peak International Hill Climb, an annual automobile and motorcycle hillclimb to the summit of Pikes Peak im Colorado. Photo courtesy Kevin Koszlowski.

CAMERA LENS IMAGE STABILIZATION

optical image on the camera sensor; and optical correction within the lens itself.

# Optical stabilization for a portable HDTV lens

There were three motivations behind Canon's consideration of incorporating a built-in optical stabilization



The new HJ15ex8.5B portable HDTV lens features an enlarged front-end barrel that houses a complete VAP-IS system, including optics, controller and electronics.

> system into a portable HDTV production lens:

> • The very nature of HDTV — namely, large-screen portrayal of

high-resolution imagery — will benefit from elimination of even a small degree of image shake that can blur that imagery.

• The 2/3in HDTV image format is an internationally standardized lenscamera interface. Thus, any 2/3in HD lens can mount on any of the 2/3in HD cameras made by all of the world's professional camera manufacturers. A 2/3in HD lens with builtin image stabilization will remove image unsteadiness from any associated camera regardless of manufacturer. Using appropriate lens mount converters, the same 2/3in lens can also benefit the professional 1/2in and 1/3in camcorders.

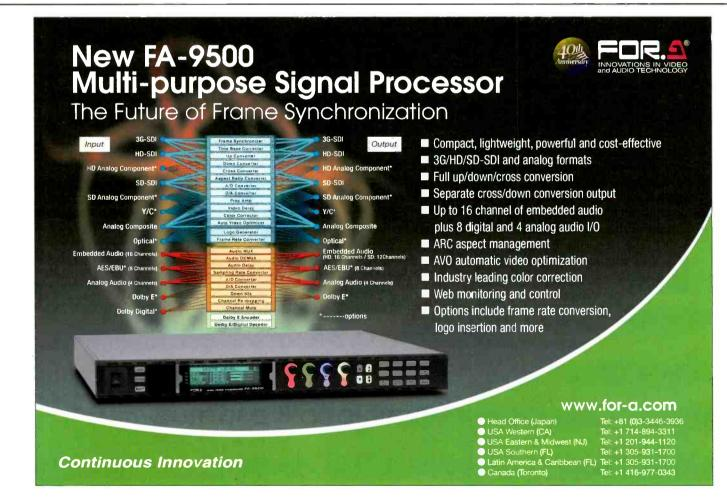
• By making the correction in the lens, both the main camera video output and the separate video portrayed in the camera viewfinder are stabilized.

The company has pioneered two primary approaches to built-in

optical stabilization in a lens. In both, special sensors detect any physical motion of the lens, and, in turn,

By making the correction in the lens, both the main camera video output and the separate video portrayed in the camera viewfinder are stabilized.

this electronic information is used to control an optical element so placed that it introduces a counter deflection to the original disturbed light rays,



thereby restoring the lens output optical image to its intended spatial location on the camera image sensors. The two optical technologies are quite different and are respectively known as vari-angle prism image stabiliza-

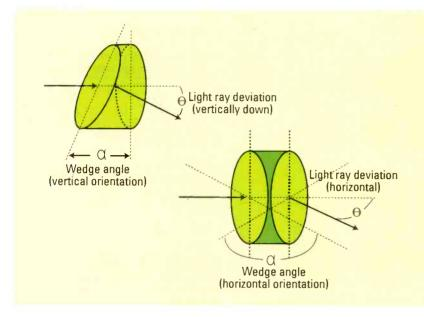


Figure 1. Shown here are the optical principles of a classic fixed glass wedge prism.

tion (VAP-IS) and shift-lens image stabilization (Shift-IS).

The new 2/3in HJ15ex8.5B portable HDTV lens incorporates optical stabilization based upon vari-angle prism technology. This article describes that technology.

# Principle of vari-angle prism optical stabilization

The central concept underlying inlens optical stabilization entails the placement of an optical element within the main light path of the overall lens system. This optical element has the ability to dynamically deflect light rays in a manner that counters the inadvertent deflection of those light rays caused by physical disturbances and vibrations. A wedge prism constitutes such an optical element.

Wedge prisms come in many forms. Figure 1 shows two classic variants on a fixed wedge prism.

# **Re-Defining Media Archive Workflow** LTO-5 Video Archiving Recorder: LTR-100HS



The LTR-100HS uses the latest generation of Linear Tape Open (LTO) drive technology, enabling a manaced media migration path and open file system for a simplified long-term video archive system. With its massive 1.5TB capacity (50 hours @ 50Mbps) the LTR-100HS can be used for production libraries, proadcast archives or program distribution and exchange.

#### www.for-a.com

 Head Office (Japan)
 USA Western (CA)
 USA Eastern & Midwest (NJ)
 USA Southern (FL)
 Latin America & Caribbean (F Canada (fcronto) Tel: +81 (0)3-3446-3936 Tel: +1 714-894-3311 Tel: +1 201-944-1120 Tel: +1 305-931-1700 Tel: +1 305-931-1700 Tel: +1 416-977-0343

**Continuous Innovation** 



CAMERA LENS IMAGE STABILIZATION

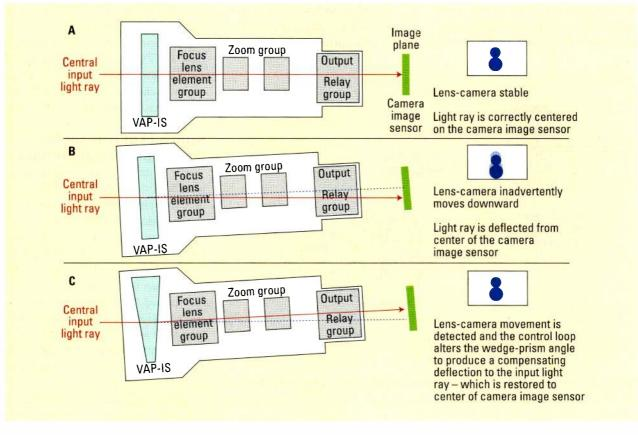


Figure 2. Outlined here are the sequential actions from: (a) stable lens-camera status, to (b) moment of a physical perturbance, followed by (c) the correcting counter action of the VAP-IS system.

A light ray passing through these glass prisms incurs a deflection of amount Theta degrees, which is proportional to the wedge angle Alpha. Designing a wedge prism that can be adjusted both horizontally and vertically in real time constituted the core design task in the development of the

## Designing a wedge prism that can be adjusted both horizontally and vertically in real time constituted the core design task in the development of the VAP-IS system.

At the top of the figure, the design is such that the entrant light ray will be deflected down by a fixed angle Theta. The bottom shows a horizontally-oriented wedge prism that will deflect the light ray in the horizontal direction.

If the angle Alpha can be made variable — in both the horizontal and vertical directions — then a dynamic control of the main light ray deflection can be implemented. VAP-IS system. Before examining details of the entailed technologies, it is useful to first understand the basic correction mechanism offered by a variable wedge prism.

# The correcting action of the VAP-IS system

The implementation of VAP-IS technology places the variable wedge prism at the optical input port of the lens system — directly in front of the focusing element group. Thus, the prism directly intercepts all of the light rays passing through the "entry pupil" of the lens. The manner in which the prism corrects for image shake or vibration is simply explained with reference to three sequential steps outlined in Figure 2.

The top image illustrates conditions when the lens-camera system is stable in terms of any physical motion. The Vari-Angle Prism is not moving, so it imparts zero deflection to these light rays. Thus, all of the light rays entering the lens system are focused and accurately positioned on the camera image sensor. The drawing shows the central light ray correctly positioned on the center of the imager.

The center drawing in Figure 2 shows the momentary condition at the instant there is a physical jolt, jiggle, or vibration to the lens-camera system. Immediately, the light rays projecting from the lens are displaced on the image sensor. Compensating for this displacement, however, are three core miniature electronic components that are built into the lens itself. They include motion detectors, a microcomputer and actuators. All are central to the VAP-IS control system.

When the light rays are bent, the motion detectors in the lens instantaneously signal the microcomputer that

When the light rays are bent, the motion detectors in the lens instantaneously signal the microcomputer that such a physical disturbance has taken place.

such a physical disturbance has taken place, and between them, they describe the nature of that disturbance. The microcomputer, in turn, makes high-speed calculations under control of a sophisticated algorithm and transmits a related control signal (via driver circuits) to a pair of actuators that are gripping the vari-angle prism.

As indicated in the bottom drawing of Figure 2, these actuators physically "squeeze" the variable prism with high rapidity. This action implements the desired variation in the prism wedge angle that introduces the instantaneous adjustment of the angle of refraction of the light rays passing through the prism. Optical position sensors continuously sense and report back to the microcomputer on the correction angle of the prism, thus closing a feedback loop that drives toward zero error.

Larry Thorpe is the national marketing executive of the broadcast and communications division of Canon.

# Complete ATSC Mobile DTV Transmission Solutions.



Using the field-proven ATSC Mobile DTV Multiplexer and Axciter Digital Modulator, Axcera can easily upgrade your existing digital transmitter to carry Mobile CTV service.

Axcera's ATSC Mobile DTV systems provide broadcasters with a comprehensive and cost-effective solution. Designed from the ground up to the ATSC Mobile DTV specification (A/153), it is built to meet the needs of even the most demanding system implementation.

To learn more about Axcera's ATSC Mobile DTV transmission solutions visit: www.axcera.com/ATSCMobileDTV

Visit Us at NAB 2010, Axcera Booth SU2908 April 11-14 at the Las Vegas Convention Center to see a live demonstration of our ATSC Mobile DTV solutions

Call Us Today at 1-800-215-2614 or Email: sales@axcera.com to Learn More! www.axcera.com







# Master control and channel branding

Stereoscopic 3-D is stretching the requirements of today's master control.

BY JAMES GILBERT

aster control technology has changed significantly over the last few years to support the ever-increasing demands being placed on master control operators. Switching itself has been an area of extensive development in automation technology yielding advanced devices that automate routing changes and require little or no operator intervention. With the exception of live events, most master control functionality is driven by automation. In most master control environments, one or two operators are busy 24 hours a day to guarantee the uninterrupted operation of channels. They are faced with the often daunting task of monitoring the quality and accuracy of each


channel, which can number from one to hundreds, ensuring that the transmission conforms to regulations, overseeing the operations' response to equipment problems and preparing content for future distribution.

This article will look at the issues surrounding stereoscopic 3-D playout in relation to master control — particularly the positioning of stereoscopic graphics and the real-time possibilities. It will examine these concerns in the wider context of the relationship between modern master control technologies and channel branding.

With the increasing proliferation of new TV channels, master control technology must fulfill a new role: allowing all that is mentioned above plus the ability to facilitate the costeffective increase of channel count even for small broadcasters. In order to satisfy this new brief while also allowing cost-effective yet highly dynamic channel branding, master control units must be able to provide this branding across those channels without requiring separate devices.

#### **Early adopters**

Added to all this is the more recent arrival of stereoscopic 3-D. Stereoscopic 3-D is an interesting proposition for the broadcast industry, particularly arriving as it has against a backdrop of only slowly improving overall economics. On the one hand, it is to be celebrated as genuine innovation; on the other, a realistic approach has to be taken in terms of market penetration and shortShown here is an ESPN master control operator using a Pixel Power BrandMaster master control switcher to brand World Cup 3-D telecasts last summer.



to-medium term revenues throughout the chain. It would be extremely rude not to celebrate the market-leading efforts of ESPN and BSkyB, but at the same time it was refreshing to see a more realistic overall market approach being adopted at IBC2010.

Stereoscopic television is currently much tried but not really tested. Stereoscopic must be viewed alongside a raft of other real changes in playout demands and workflows — particularly the need to reduce cost while increasing capabilities per rack unit.

The most obvious advantage is that stereoscopic television can be deployed throughout the playout chain with minimal technology upgrades. This is because it may be implemented by two signals being carried through the same HD chain rather than a single 2-D feed, though this can have ramifications with compression. But that's not the whole story. While the core technical challenges appear manageable based on what we know so far, from a creative perspective, there are some subjects that continue to need exploration and development. Innovation in the Multi-Screen World



Reveal the beauty of your content with real-time. HD restoration

> Archangel Ph.C - HD Using Snell's Emmy Award winning phase correlation technology, Archangel removes dirt, dust, grain, noise, scratch, flicker and instability from any SD and HD content more quickly and cost-effectively than any other solution.

Reduce costs
 Reuse content
 Restore image quality

#### snellgroup.com



Modular Infrastructure Conversion & Restoration Live Production Automation & Media Management Control & Monitoring

#### MASTER CONTROL AND CHANNEL BRANDING

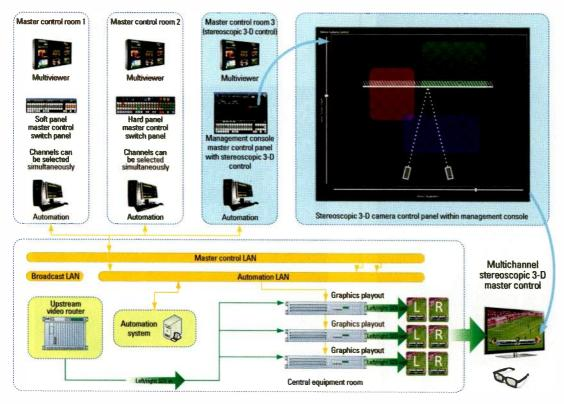


Figure 1. Stereoscopic playout channels may need additional control to manage depth.

Once you move from 2-D to 3-D, anything else that appears on-screen is also affected. In a prerecorded environment, this is not an issue for obvious reasons, but during a live broadcast, the situation is very different.

#### How to manage the Z-plane

While many of the issues and solutions lie at the production end of the spectrum, the introduction of dynamic/live graphics is not one of them. This poses a real challenge for broadcasters and playout providers as they are dealing with Z-plane positioning, a new and black art. So what does stereoscopic mean for the positioning of graphics both during a show/event or for branding purposes? How can broadcasters prevent clashes between 3-D on-screen "furniture" and video, and therefore significant disturbance to viewers?

There is an acknowledgement and understanding among graphics suppliers and broadcasters that overlay graphics — which are generally used in real time and are not those created in post production, though the same is true of those graphics created in post — have to be positioned so that they don't upset the live action, film or whatever the content happens to be. It's vital that they don't cause visual disturbance to the brain. In basic terms, less is more. Graphics need to be sympathetic to underlying content. Stereoscopic 3-D is not about flying saucers coming out of the screen; it has to be subtler than that, as broadcasters have recognized.

When broadcasting in 3-D, graphics have to be correctly placed in the Z-plane, and this can be a significant problem. The issue comes to the fore as the action moves from shot to shot, therefore altering the depth of field and the stereoscopic scope. Taking golf coverage as an example, if the operator doesn't position the graphics far enough forward, then during the long flight of the ball, it could end up in front of the graphics in the Z-space. But the viewer wouldn't actually see it in front of the graphics because they have been laid over the top. This would be disconcerting for the brain, as it would be seeing something that it has never seen in real life. For sports fans, los-

ing sight of the ball would be annoying. So as the video image moves in the Zplane, the graphics must either move too or be in a fixed position that will allow the flight of the ball to be captured undisturbed. It's going to take some innovative thinking to make the best use of graphics as an overlay in this environment.

#### **3D graphics**

3D graphics in a 2-D broadcast have been possible for a long time now, but in a stereoscopic 3-D space, the issues are different. When a

graphics artist designs and animates a 3D strap for some football scores, for example, where that is positioned in the Z-plane hasn't mattered at all in a 2-D broadcast. Whether you have the object a long, long way away and zoom in or very close and zoom out, the result for the viewer is similar. But when broadcasters start working in a 3-D stereoscopic world, where that "furniture" is placed in the Z-plane is important in relation to stereoscopic effect on the video that the graphics operator is placing the graphics over.

So how can broadcasters cope? Here are three possible ways that catering for this potential shot-by-shot variation can be achieved.

First, introduce some form of metadata into the broadcast stream — or as a separate file, a bit like a subtitle file — that has depth information. The graphics device can then use that depth information to position the graphics in the Z-plane so they don't look unsuitable. For this to be truly widespread and economic, there would need to be a global standardization effort, and that will take time. SMPTE is continuing work on its 3D Home Contents Master Standard project.

Second, analyze the incoming feed in real time and then make automatic adjustments based on that. Technology can achieve this, but it's expensive to incorporate into a graphics device and may well require a separate unit. This runs counter to another imperative across the industry: the reduction of the number of devices in the playout chain.

Finally — and this is likely to remain the most feasible solution for some time — operators will have to manually adjust the graphics in a master control environment on a shot-byshot basis. (See Figure 1.) Technology available today allows operators to adjust the graphics shot-by-shot in the Z-plane. Master control operators will need to be trained to do this, something that as a manufacturer we recognize. While it is a cost, it is also necessary to achieve the benefits of stereoscopic coverage.

There is another aspect to this that most people are only just beginning to think about, and that is the relationship between audio and stereoscopic 3-D. If the illusion of depth is being created, then the audio has to tie in with that illusion. If there are more distant objects, any associated audio will need to be quieter than that for objects further forward in order to enhance that depth of field. A typical example is a now-and-next graphic on-screen with an associated voice-over; that audio has to be in the same space as the graphic because it is the graphic that is "talking" to you. If there's then a graphic that flies in and a sound effect that goes with it, then that sound effect has to track the graphic in the Z-plane; otherwise, the viewer could be confused.

There are two consequences that

spring from the necessary increase in the complexity of master control systems. Master control must support an even wider range of functionality — switching, graphics, stereoscopic, audio — while not increasing operational or capital costs. The control of this increased level of functionality needs to be available to operators in a familiar yet flexible form, allowing them to seamlessly incorporate new operations and tailor the control options to meet their requirements.

With the advent of stereoscopic broadcasting, the requirements of master control are being stretched ever further. In today's broadcast environment, multifaceted functionality, high levels of integration and flexible control are essential ingredients of a modern master control system.

James Gilbert is joint managing director of Pixel Power.







n the world of mobile production vehicles, bigger is not always better. While the typical stateof-the-art 53ft tractor trailer certainly makes for a roomy work environment that can accommodate a large number of sources for a multicamera production, there are times when they aren't a good fit — either due to limited available space onsite or limited budgets.

Proshow, a Canadian equipment rental and production services company in Vancouver, B.C., has built a new HD 38ft rig that is proving its 30,000lb weight in gold. Using a Peterbuilt chassis, the truck was built by Gerling Associates as part of its Stallion series of production truck offerings.

## The smaller truck is about recognizing an unfulfilled market niche.

Cost was certainly a factor in deciding the size and equipment complement of the truck, but Tim Lewis, president of Proshow, said it was also about recognizing an unfulfilled market niche and listening to what its broadcast clients needed most.


Proshow got its start as an audio


equipment rental and service company, where it worked with many broadcasters in Canada. The company then expanded to include fly packs complete with a full complement of video gear (cameras, switcher, etc.) to help broadcasters like Global Television produce their annual telethons and other news segments. (The recent Winter Olympics in Vancouver made heavy use of its equipment during the month-long games last February.)

#### Smaller is (sometimes) better

The issue of a smaller truck came up time and again in conversations with current and prospective clients looking for an economical way to

# Proshow,





produce a live multicamera event without compromising on quality. Those discussions soon led to the design and build of Proshow's first truck, dubbed Prodigy. It was built in 2008 and designed for SD productions, with the expectation that an upgrade to HD was inevitable.

Sure enough, in the fall of 2009, Prodigy was upgraded to HD capability and began working on events like the WHL finals in the spring of 2010. The summer saw the signing of a new contract with Graystone Media for broadcasts of the University of Oregon Ducks football team. Proshow began covering every home game and some away games in 2010. As the team went forward winning all of its games For each Ducks home game, Proshow's truck helps produce a live pre-show, the actual game and a post-game show.

and moving into contention for college football's national title, ABC and ESPN were also on hand undertaking national broadcasts. The OSN games appeared on Comcast throughout the northwest United States

For each Ducks home game, Proshow's truck helped Graystone produce a live pre-show, the actual game and often a post-game show. Graystone produces the game for the Oregon Sports Network (OSN) to provide Ducks sports coverage. If ABC/ ESPN were carrying the game, OSN's production was rebroadcast up two hours later on Comcast.

# Larger productions with smaller gear

To accommodate the more complex live sports telecasts, some additional equipment, including new Canon 86X HD telephoto lenses, a second EVS replay server (for a total






The main production area features a new Sony MVS 8000 GSF HD video switcher and reconfigurable monitor wall complete with Marshall displays running Miranda Kaleido-Alto multiviewer software.

of 12 channels) and a Blackmagic Design Videohub (72 x 144 I/O) router, were installed on-board the newly refit ProdigyHD. A Sony MVS-8000GSF 2.5 M/E HD production switcher, eight Sony HXC-100 HD cameras on triax, a Yamaha digital audio console and an expanded number of Blackmagic mini signal converters were also added to increase its flexibility and ability to handle a variety of SD or HD projects.

The miniconverters are used to handle any of the numerous formats they work with at the different venues throughout Canada and the U.S. These include Blackmagic's new up/ down/crossconverters that are used to downconvert HD signals for displays on producer and program monitors outside the truck.

Always on the lookout for new, more efficient (and lighter) ways of doing things, the Proshow engineering crew controls the Videohub router via a new (free) app on an Apple iPad,



Proshow handles all types of live HD production with its new Prodigy truck. Here, the truck stopped in Chicago to capture a re-enactment of a historic college basketball game. Setup and take down time was greatly reduced due to the truck's smaller size and reduced crew.

which allows them to fully program the monitor wall and reroute sources as necessary from the tablet touch screen.

Because the inside of the truck is more crowded than larger trucks,

The company was careful to choose compact yet highly dense equipment that offered as many features as possible.

space efficiency was certainly an issue when installing the equipment. Lewis and Mark Fisher, Proshow's vice president of engineering (who led the



The engineering area of the truck features a Blackmagic Design Videohub HD-SDI router, numerous VTRs, RTS ADAM digital intercom platform and EVS XT[2] slow-motion replay systems.

# **Nevion's Flashlink Compact**

# Don't let the size fool you



The 1RU Flashlink Compact provides space-efficient E-O and O-E conversion with low power consumption, in models supporting 28 channels EO or OE, or 14 channels in both directions. This compact and powerful optical conversion module enables you to manage the latest video formats with quality over longer distances with ease and flexibility.

- Five different versions to fit your specific needs
- High density—up to 28 optical converters in only 1RU, drawing only 26W
- 80mm depth including hot-pluggable SFP-based optics
- Easy integration with third-party monitoring software

ussales@nevion.com (800) 515 0811 nevion.com











In the tape ops and Sony camera shading area, multiple feeds are iso recorded and archived for future storage by the client.

installation), were careful to choose compact yet highly dense equipment that offered as many features as possible. The truck includes only two 6ft high racks of terminal gear. The Videohub is used for all of the monitoring of the truck (including a battery of Marshall LCD monitors at the front of the Production area and elsewhere displaying different sized sources with Miranda Kaleido-Alto multiviewers). A separate Nevion Sublime (64 x 64) router handles the live production sources.

#### Filling in the gaps

Lewis said the goal for Prodigy was always to fill in the gaps left by the larger production companies, not compete with them. The OSN/



Shown here are the OCP panels for the Sony HXC-100 HD cameras, where shading and camera matching are completed prior to each production with a Sony BVM-L170 HD color grading monitor.

University of Oregon wanted to go HD this year for the first time, but didn't want to incur the expense of a larger rig and all that comes with it. The price and availability of Prodigy provided the perfect fit.

The Prodigy HD truck is now contracted to do a dozen Oregon Ducks basketball games this winter and the 2011 Ducks baseball season starting this spring, as well as this spring's track and field season. Graystone Media has also secured the truck for its coverage of the WHL on Fox Sports Northwest. The truck also is sometimes used as a "B" rig for larger production by companies like Dome

# DCTOPUS OCTOPUS 6

# Simply the News. Anywhere.

A new generation, **platform independent newsroom computer system** brings convenience of the latest technology to MacOS X, Linux and Windows users.

www.octopus-news.com



Productions (Canada) and Trio Video (Chicago).

Another benefit of a smaller truck, according to Lewis, is that Proshow doesn't have to have it working 200+ days a year (like the multimillion dollar large trucks) to make the business model work; they can arrive at a venue and be ready for crew call (referred to as "park and power") in only 30 minutes, about a third of the time it takes the larger trucks to do. After the game, the Proshow crew usually drives away about 90 minutes after the buzzer. As a result, the cost (fuel and crew expenses) to run the ProdigyHD truck is far less than its larger brethren.

Since after the Winter Olympics, the phone has not stopped ringing. Lewis chalks up the incredible interest to regional HD truck availability and having the right truck for the right price.

Michael Grotticelli regularly reports on the professional video and broadcast technology industries.

NAB UPDATE Brought to you by Broadcast High Period Special show preview and review. Focuses on news, products and technology for trade show attendees.

Subscribe today at www.broadcastengineering.com

# **Design team**

Proshow

Tim Lewis, president Mark Fisher, vice president of engineering

## **Technology at work**

Abekas HD ClipStoreMXc with four-hour drives AJA Video Ki Pro HD ProRes DDR FS1 frame syncs Blackmagic Design Videohub HD-SDI router Mini converters Canon HD lenses Chyron Duet HyperX<sup>2</sup> HD graphics system EVS XT[2] slow-motion servers Lance TDC-100 DDR controller Marshall Electronics 37in HD LCD multiviewer displays 20in HD monitors 17in guad-split monitors Miranda Technologies Kaleido-Alto HD multiviewers Nevion Sublime router X/Y programmable panels **RTS ADAM-CS intercom** Sachtler tripods Sony HXC-100 HD triax cameras BVM-L170 HD color grading monitor MVS-8000GSF multiformat HD production switcher Tektronix WFM5000 waveform/vectorscope Yamaha M7CL digital audio console

## Tempest<sup>®</sup>2400: Wireless Intercom With The Most Options



A truly flexible and scalable wireless intercom system that can grow with you as your communication needs change.

With Tempest<sup>®</sup>2400, you make the choices:

- 2- or 4- audio channel systems for more lines of communications
- Multi-Modes of Operations for greater user capacity at any given time: Ncrmal, Split or Shared Mode
- Easy set up and use allows you to spend more time on production



For wireless intercom with the most options, choose **Tempest2400**. **www.clearcom.com** \*Tempest is a registered trademark of CoachComm, LLC. Clear-Com is a registered trademark of HM Electronics, Inc.

**NEW PRODUCTS & REVIEWS** 

# **Harris Selenio**

# The media convergence platform simplifies mulitdistribution workflows.

BY STAN MOOTE AND JOHN MAILHOT

roadcasters are in the midst of a giant transition — from creating and distributing one version of one channel to one delivery system, to delivering multiple versions of multiple channels through many delivery systems. The simple days of a single analog channel are gone forever.

Today's viewers expect their content over every delivery platform appropriately branded, edited and conformed. This puts broadcasters in the curious position of having to determine the best formats and distribution techniques for each channel on each delivery system. Call it multiplatform or multiscreen delivery, today's broadcasters are challenged with the same moving targets



The Selenio media convergence platform combines traditional baseband video and audio processing, compression and IP networking features — all in a single, space-saving 3RU frame.

of providing more and more different types of program feeds all in different formats.

Additionally, there is the challenge of fitting these new tasks into existing workflows. Technology aside, broadcast operations typically are governed by strict organizational and management responsibility domains. Which department holds the responsibility for reformatting and distributing in all these different formats?

#### **Problem solved**

To address these new challenges, Harris has developed a media convergence platform that simplifies your multidistribution workflows and signal flows. The Selenio media convergence platform combines traditional baseband video and audio processing, compression and IP networking features — all in a single, space-saving 3RU frame. A GUI based on Microsoft Silverlight technology simplifies in more detail. A broadcaster has three programming channels prepared for distribution: two HD entertainment channels and an SD news/weather channel. Outputs are required for an ATSC terrestrial transmitter, local cable headends, IP mobile feed for the ATSC M/H system, internal

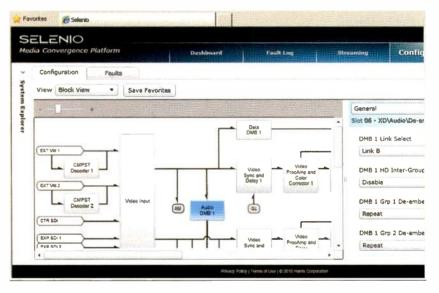


Figure 1. Selenio's web-based GUI uses Silverlight technology to simplify monitoring and configuration.

the management and monitoring aspects, and keeps the configuration process workflow-oriented by following a series of graphical block diagrams instead of being weighed down with user manuals and bespoke commands. (See Figure 1.)

The media convergence platform quickly aligns broadcasters with the moving targets of the multimedia explosion for audio/video, analog/ digital, baseband/broadband and, most importantly, the high-quality signal processing and compression for which Harris is well known.

#### **Case study**

Let's look at an example application

monitoring IP feeds and Internet distribution feeds. To complicate things further, various audio configurations exist for the different feeds.

Using traditional equipment, with a degree of redundancy, 45 separate functional items are required. This includes frame syncs, video format/ aspect convertors, Dolby E decoders, MultiMerge processors, loudness processing, and a variety of video and audio compression encoders and multiplexers. IP processors, Ethernet switches and redundancy management controllers round out the rack infrastructure. A total of 25 rack units, more than 130 cables and around 2500W of power are

# **BroadcastEngineering** ® SPECIALIZED TRAINING

# GIVE YOUR EMPLOYEES THE TRAINING THEY NEED TO CLIMB THE LADDER OF SUCCESS!

Does your staff need training on the latest technology? Can't afford to send them to expensive seminars? *Broadcast Engineering*'s Specialized Training Corporate Subscriptions provide the solution

*Broadcast Engineering* has assembled key and knowledgeable instructors to prepare *e* catalog of video, broedcast, satellite, engineering and operational courses for station and production staff. These courses are designed to provide tutorial, non-product training on the basics and intricacies of videc, audio, and basic electronics.

Best of all—courses are self-paced and accessible from any computer at any time! Students can start and stop the courses at their leisure. All that's required is a standard internet connection and computer audio.

Our catalog has scmething for everyone. Some courses are designed for newly-hired and less-trained employees. Other courses provide an engineer-level tutorial. There will be courses appropriate for any level of training you may need! Enjoy courses such as IT for Engineers, Satcom, Intro to Video Compression and many more.

# **BENEFITS OF A CORPORATE SUBSCRIPTION:**

- Provides low cost training. No travel, housing or overtime pay required.
- Ensures a standard basic level of training for all employees.
- Provides a refresher course to current staff.
- Helps employees keep pace with the times and technology.
- Use the courses to prepare key staff for promotions to new duties.
- Material is industry targeted and thus useful in preparing for SBE certification (though not designed for any specific SBE certification test).
- Authors are brcadcast engineers, consultants and industry-specific experts with more than 100 years of combined experience.
- New courses are continually being developed. Let us know if there are specific course topics you'd like us to develop and cover!

For a complete catalog of current courses, or more information on purchasing your corporate subscription, please contact: Steven Bell at 91 3-967-7221 or steven.bell@penton.com.



TRAINING DOESN'T COST, IT PAYS!

**NEW PRODUCTS & REVIEWS** 

typical for this approach. Configuration, management and monitoring of all this equipment present an additional operational challenge.

Taking the functional convergence mindset of Selenio, all these functions are consolidated into a high-density integration platform, as shown in Figure 2. Space, power, cabling and operational complexity are reduced by 75 percent. There is no reason to waste the equipment cost, real estate and doubling of functions when the sensible alternative is finally at hand.

#### **Benefits**

Looking at the complex requirements for each delivery platform illustrates the advantages of taking the convergence-platform approach:

• Signal preparation preparation: Video and audio signals from the plant arrive as HD-SDI but over fiber due to the distance involved. The fiber needs to be terminated, the signals synchro-

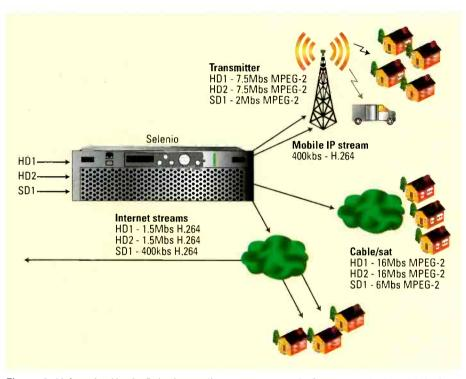


Figure 2. Using the Harris Selenio media convergence platform, a typical multiplatform system is reduced from 25RU to 3RU.

nized to plant timing and static delay adjustment applied to the audio to compensate for the plant. The video requires format conversion and ARC for some delivery systems, as well as the associated reformatting of the captions and other ancillary information in the video signal.

• Audio preparation: HD network programming typically has 5.1 audio; the local newsroom produces stereo only, and syndicated content is all over the map. Playout and master control use Dolby E to facilitate the multichannel audio. At this end of the chain, the Dolby E must be decoded to PCM. A MultiMerge algorithm is used to create a consistent 5.1 upmix of the audio, and also a stereo downmixed version; these are each subsequently loudnessmanaged for CALM-act compliance. Visual Description Service audio is also processed for each program.

\* OTA transmitter feed: A heavily compressed statistical multiplex is used to fit the two HD signals and one SD signal into the ATSC modulator, while leaving room for a mobile service. The HD programs for the OTA transmission are crossconverted to 720p to optimize picture quality at this highcompression ratio. MPEG-2 encoding with Dolby Digital audio is used.

• OTA mobile transmission feed: The mobile feed is also created, including downconversion of the source video and downmixing of the 5.1 audio into stereo. CALM-compliant loudness control is applied on all audio signals



**NEW PRODUCTS & REVIEWS** 

in this transmission multiplex. This feed uses H.264 video encoding and AAC audio.

• *CATV headend feed:* The delivery to the local cable operator is not constrained by the same bandwidth limitations as the OTA transmitter. Many stations today create an alternative multiplex for delivery to cable headends, with a lower compression ratio. In our example, while the HD programming on the OTA channels is in 720p, the cable delivery is in 1080i format.

• *In-plant monitoring feed:* In the old days, an analog in-house CATV was used so everybody in the building could watch the air signals. Now that PCs and LANs have invaded the facility, an IP version of the feed, suitable for decoding on desktop PCs, is another version to be generated from the TX room.

• Internet distribution feed: Increasingly,

a live feed of the station is streamed for online viewers. H.264 video with AAC audio also is used for this feed.

A complete redundancy architecture is enabled by consolidating all of the processing into the media convergence platform. Every element of the air chain can be backed up 1:1 or 1:N as appropriate, and management of redundancy changeovers is accomplished through the convergence platform. Further, the media convergence platform exports a unified management interface, including a unified dashboard suitable for operations monitoring. Alarms and alerts are clearly displayed, identified down to interfaces and modules.

#### A tool for the 22<sup>nd</sup> century

The media convergence platform provides savings of space, power, cabling and operations monitoring/management complexity. This example clearly illustrates the TCO savings of the convergence platform mindset: 2500W to 600, 25RU to 3RU, and 131 cables to 14.

Similar savings are documented at other workflows in the plant, including content acquisition/prep and signal processing for newsrooms and remote feeds. The Selenio media convergence platform is designed to be the next generation of infrastructure for the 22nd century television operation.

Stan Moote is vice president of business development, and John Mailhot is director product architecture at Harris Broadcast.





**NEW PRODUCTS & REVIEWS** 

# **RadiantGrid Platform** The system integrates file processing into an efficient and automated workflow.

#### BY KIRK MARPLE

oday broadcasters are challenged more than ever before when it comes to handling file-based content. They are faced with dispensing it to various distribution formats such as on-demand, online and for purchase on iTunes, all with less staff. This makes it difficult when trying to ensure that content is consistent with the appropriate file format and to identify problems when they arise.

The current solution that many broadcast outlets employ involves different hardware and software pieces linked together as needed with each working independently of one another instead of as one cohesive unit. This setup makes it hard to troubleshoot when issues arise because it is hard to identify where in the chain the problem started. It also affects the processing power of the server farm because multiple software programs are competing for the processing power of the workflow's servers, which slows down process of each.

# Integrated new media automation

RadiantGrid has developed an integrated new media automation platform that will take a file through all the processing required from when it leaves the nonlinear editor (NLE) up to the broadcast trafficking system. This latest version of the RadiantGrid Platform offers quality control modules, as well as video processing by Cinnafilm and audio processing by Linear Acoustic, which are integrated into the platform and controlled from one central GUI.

Incorporating multiple processes under one platform interface helps eliminate inefficient workflow and automate the process. Because multiple processes are handled concurrently and the GUI visually illustrates what stage of the workflow a file is in, less staff involvement is required.

#### Integrated quality control

At ingest, files are arranged into a form that is optimal for the transcoding stage. Files are broken down or demuxed into essence formats. Mezzanine streams are created from the source media, which are optimal for transcoding. Prior to being transcoded into the desired formats, the platform's quality control module checks the file for A/V issues before moving it on to the transcoding queue. If there is a problem with the file, it is quarantined for user interaction. This helps to further automate the process in that those files with issues are placed aside, allowing the rest to pass through the queue. Quarantining questionable files allows users to prioritize those files for manual processing.

Because Cinnafilm and Linear Acoustic are part of the process, audio and video processing are now integrated into the platform. If there is a problem (for example, with the frame rate or audio levels), it can immediately be rectified without having to take the file out of the workflow. A similar quality control and quarantine process is performed post transcode to ensure issues did not arise during the transcoding process.

# Optimized resource management

The RadiantGrid solution is able to provide faster processing because it uses its server farm. It allows users to customize how many servers are being used for preparation processing (quality control, audio and video processing), transcoding and metadata indexing.

In a typical workflow, there are usually more files coming in than need to be transcoded at one time. Broadcasters could, for example, designate five of their nine servers to handle all quality control and preparation processing while the rest would handle transcoding. The server sees these processes as separate queues and handles them independently so neither process is slowed down.

# Integrated video and audio processing

Some users may want to continue using A/V processing offered by other vendors. RadiantGrid has been working with several manufacturers to integrate their processing into its platform. Cinnafilm's Dark Energy can perform grain and noise management, pulldown removal and frame rate conversion. The Linear Acoustic solution lets users correct for loudness, upmix and downmix audio files, and transcode to a variety of file formats. This helps broadcasters maintain proper audio levels and visual elements without having to move a file in and out of different software programs.

As content volumes grow larger, old-fashioned architectures can no longer efficiently manage the workload. Yesterday's solutions require more staff involvement, which increases both delay and cost. The RadiantGrid solution integrates file processing into an efficient and automated workflow, which increases throughput and maintains high quality, all while lowering staffing costs.

Kirk Marple is president and chief software architect of RadiantGrid Technologies.

# BROADCAST ENGINEERING: B.E. IN THE KNOW!



Broadcast Engineering's not just in your mailbox. It's online. It's in your inbox. It's on your mp-3 player. It's delivering all of the industry's latest news, technology, and updates in the format you choose, and providing the solutions, training, and answers you need to help you get the job done right.

Visit us online at http://broadcastengineering.com to sign up for the FREE coverage you need to keep on top of the latest developments.

- US/Canada Edition World Edition Podcasts Essential Guides broadcastengineering.com Broadcast Engineering E-zine
- E-newsletter Suite Webcasts NAB Special Report IBC Product Source Digital Reference Guide

# **BroadcastEngineering**

It's Your 360-degree Connection to the World of Broadcasting.



# **Elemental Server**

ABC launches an iPad news application using the file-based video processing system.

he ABC Player for the iPad launched with much fanfare and success. Building on this success, ABC set out to develop a dedicated ABC News application for the iPad, designed to provide a rich, interactive end-user experience in which text and video work together to inform and entertain. The free application's debut targeted an installed base of more than 3 million iPad users.

# Background: ABC'S expansive video assets

As new media platforms proliferate, content producers like ABC are increasingly challenged to supply archived and first-run video for playback in a variety of formats on a wide range of devices over bandwidthconstrained networks. When a new device like the iPad is introduced into the market, large content providers must be prepared to convert video assets for compatible format and display. But formatting and display are only part of the equation.

Today, multiple copies, and therefore multiple transcodes of the same content, are needed to deliver the highest possible quality experience on a wide array of devices.

#### **Smart video delivery**

Adaptive bit-rate streaming is literally seamless in that the video consumer does not need to adjust settings to cope with variability in network conditions. Bit-rate changes occur as both network and client resources fluctuate while maintaining smooth delivery of streaming video without buffering or other interruption.

Adaptive bit-rate streaming to the iPad, therefore, requires not only conversion of existing content to a variety

#### BY LISA EPSTEIN

of display resolutions and bit rates optimized for the device, but also requires a mix of files to be available for real-time stream switching. To achieve this, content providers must convert heart of the system is patent-pending software that harnesses the power and programmability of modern graphics processing units (GPUs). By harnessing the power of the GPU, the time

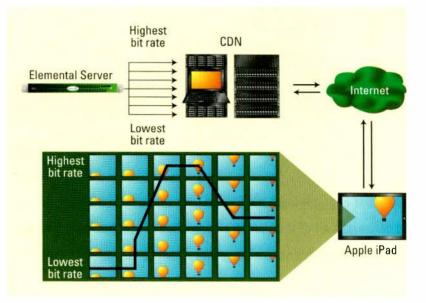


Figure 1. Dynamic stream switching improves the user experience when network bandwidth is constrained.

video assets to new file formats across a range of settings rather than relying on a single encoded file to address all network and client conditions before delivering to a CDN.

#### Under the hood

In the case of the iPad, ABC must encode and segment years of video into the fragments required for Apple's HTTP adaptive streaming protocol. To meet this challenge, ABC deployed Elemental Technologies' Elemental Server into its production workflow. (See Figure 1.)

Elemental Server is a file-based video processing system that performs high-speed video transcoding for multiscreen video applications. At the required for video processing and conversion is greatly reduced.

The Linux-based system is designed to perform transcoding. The key functions include decoding, video processing and conversion, and file formatting. It offers universal input support and can accept a broad range of incoming file formats and core codecs, including Apple ProRes 422, MPEG-2, VC-1 and MPEG-4. It provides advanced preprocessing, including inverse telecine and motion-adaptive deinterlacing, noise reduction, and color correction. Image insertion is also available. Other video processing functions include antialias scaling, scene change detection, MPEG-2 deblocking and



temporal frame rate conversion. Video conversion can be performed using a variable, average or constant bit rate with options for single or multipass encoding.

Supported codecs include H.264, VC-1 and MPEG-2. Converted files can be wrapped in a variety of containers for Flash or Windows Media, or in an MPEG-2 transport stream. Media can also be formatted 10-second segments. Each input file is formatted to five outputs — 700k: 652k video + 48k audio; 500k: 452k video + 48k audio; 300k: 252k video + 48k audio; 150k: 118k video + 32k audio; and 64k: 36k video + 24k audio (JPEG overlay + audio).

The system significantly streamlines content conversion for the iPad with a substantial increase in transcoding efficiency compared with existing

The system's flexibility allows effective conversion of video for the iPad today and ensures support for video delivery standards and protocols such as HTML5 and WebM in the future.

for adaptive bit-rate protocols, including ISMV for Smooth Streaming, F4V for Flash Media Server, or m3u8 for Apple Adaptive. Cable-Labs-compliant streams are also an available option.


Elemental Server also addresses the Apple App Store requirement to use the m3u8 file extension as well as to provide a 64kb/s bit stream for all video apps. Files are generally either 640 x 360 or 480 x 360, 24fps, with a 48 GOP size and incremented in solutions. Built-in presets for the iPad eliminate the need for customized encoding settings and save operator time. The performance available with a single encoding system reduces the number of units required for largescale transcoding, therefore lowering operations cost and overhead.

In addition, the system's flexibility allows effective conversion of video for the iPad today and ensures support for video delivery standards and protocols such as HTML5 and WebM in the future. Its massively parallel architecture can easily handle the processing required to transcode simultaneous inputs and outputs in real time. With Elemental Server, ABC can convert more than 20 640 x 360 or 480 x 360 files in real time for ondemand adaptive bit rate streaming.

Elemental Server merges the performance benefits of a massively parallel hardware platform with the versatility and forward compatibility of intelligent software to give video publishers and distributors unmatched price/performance for video compression. By harnessing the power of graphics processors, it offers greater density and throughput than other solutions. The system delivers simultaneous, faster-than-real-time conversion of multiple HD and SD video streams across an array of devices, including TVs, PCs, tablets and mobile phones. HE

Lisa Epstein is senior marketing manager of Elemental Technologies.





## **TECHNOLOGY IN TRANSITION**

**NEW PRODUCTS & REVIEWS** 

# MPEG-2, MPEG-4 and JPEG 2000 encoding

JPEG 2000 offers advantages, but at high bit rates.

PEG and JPEG encoding of video content have been around for a long time now. It seems hard to believe, but the first product tests for MPEG-2 encoding began in the mid-1990s, with the standard adopted in 1996.

MPEG-2 is sometimes misunderstood in fundamental ways. It is both a compression system and a description of the transport stream that carries the content. MPEG-2 was developed to overcome some of the shortcomings of the MPEG-1 standard, which included limitations in audio to two channels, no support and BY JOHN LUFF

And MPEG-1 was developed to deliver narrowband content to fit in a T-1 link, or within the bandwidth of a CD-ROM. We moved beyond those requirements a long time ago, so a review is necessary. For a comparison of compression standards, see Table 1.

#### **Review of MPEG**

MPEG-1 and MPEG-2 make use of discrete cosine transform (DCT) to compress the content. By converting from the spatial to the frequency domain using DCT, and then normalizing and quantizing the coefficients that result, the considerable

## MPEG-2 is sometimes misunderstood in fundamental ways. It is both a compression system and a description of the transport stream that carries the content.

poor results with interlaced signals, and support only for 4:2:0 encoding. Each of these limitations proved critical to enabling professional use and to a degree affected deployment of consumer applications as well. redundancy in video content can be squeezed to allow lower bit rates. Other techniques are also used, including run length encoding to further improve performance.

The most important point is that

what is thrown away is hopefully content we don't miss. The analysis of the content is based on good science that is founded on the psychophysics of human vision. For instance, we don't see detail as well in the presence of motion, so we can eliminate that redundant information. Compression choices are made by hardware designers based on tests done with expert viewers in a controlled environment and increasingly with automated test equipment that replicates the results that expert testing returns. The standard defines the bit stream a decoder must be able to decode, but in fact doesn't talk about how to achieve the bit stream.

The MPEG-2 transport stream provides a method of transmission of single or multiple programs, each with multiple audios, closed captions and other data types. The ATSC standard is based strongly on MPEG-2 for compression and transmission, with extensions that customize it for the needs of terrestrial transmission.

It is important to remember what the system was designed to do "a priori." Compression is expensive, so decoders can be cheap and easy to deploy. Early HD encoders for

	Compression	Precision	Color coding	Latency	GOP	Motion	Us	es
MPEG-2	DCT	8 bit	4:2:0-4:2:2	Low to long	One to many	Motion- compensated	Broadcast / production	Consumer/ professional
AVC	DCT	8-12 bit	4:2:0-4:4:4	Long	One to many	Motion- compensated	Mobile ATSC/ production	Consumer/ professional
JPEG 2000	Wavelet (DWT)	8-14 bit	4:2:2	Low	One	N/A	Transmission/ digital cinema/stills	Professional
Dirac	Wavelet (DWT)	10 bit	4:2:2	Low	One	N/A	Production	Professional

Table 1. Compression comparison

**NEW PRODUCTS & REVIEWS** 

the ATSC system cost \$250,000. Now consumer camcorders have MPEG-2 (or AVC) HD compression built into devices, costing 25 percent of the price 15 years ago.

High-quality encoding is still more expensive, but keep in mind that the results are short of astounding. We routinely send SD content in less than 2Mb/s and HD in less than 12Mb/s for end-user applications. Equally important, the transport stream developed in the 1990s is just as good today, serving MPEG-4 and JPEG 2000 applications as well. With MPEG-2 does, plus many additional tools that can further improve the coding efficiency and reduce bit rates for equivalent quality.

MPEG-4 Part 10, in which we are primarily interested in broadcast systems, still uses DCT compression, but allows variable block sizes, multiple reference frames for motion prediction, and the ability to code single blocks as intra (I) or predictive (P) data. Other significant improvements developed after MPEG-2 were loaded into the standard, like increased precision in

## At the high end, JPEG 2000 is quite a different beast. It does not use the same tools as any of the MPEG flavors, but instead uses wavelet compression.

suitable error correction, we now send MPEG content through noisy RF environments; IP networks; and over fiber, copper and WiFi, successfully. Many people entering the production industry are more comfortable with MPEG video than baseband signals, which seem almost arcane.

Though not a subject for quick review, it is worthwhile to note that none of this comes for free. The MPEG-LA (Licensing Authority), a patent pool, holds more than 600 patents from more than 20 companies and universities, many of which have expired. The negotiations over the patents took longer than the development of the technology. Today, MPEG-2/4 (H.264/MPEG-4 Part 10/AVC) covers transmission and storage of bit rates from well below 1Mb/s to over 400Mb/s.

Though using MPEG-2 can produce great results, the technology is much older than the standard adopted 15 years ago. The MPEG-4 standard, and particularly Part 10 (also known as AVC, Advanced Video Coding and H.264 for the ITU standard number) offers all that motion prediction (one-quarter picture element, or PEL), more effective entry coding using context-adaptive binary arithmetic coding (CABAC) and context-adaptive variable-length coding (CAVLC).

In an important way, AVC supports the modern needs of the industry for increased quality at higher bit rates. Support of better pictures; 4:2:0, 4:2:2 and 4:4:4 chroma subsampling; and increased sample precision ranging from 8 bits to 14 bits per sample were added, which has extended the application space to include production for a wide range of uses and archival storage. The results can be astounding, with decoded pictures indistinguishable from original material.

Of course, higher quality is also available at low bit rates, and much of the content we watch on the Internet is H.264 coded as well. Like MPEG-2, AVC has long latency, which is problematic for many live broadcast uses. Latency can be reduced substantially by using higher bit rates and I-frame only coding, but with higher transmission bandwidth.

#### **JPEG 2000**

At the high end, JPEG 2000 is quite a different beast. It does not use the same tools as any of the MPEG flavors, but instead uses wavelet compression. This offers interesting advantages, but not low bit rates. Wavelets can allow lower resolution outputs to be extracted from a higher bit rate stream without recoding. The need to have a separate system generate and store thumbnails may not be necessary. Similarly, an HD stream can be used to directly extract an SD output.

In general, errors are less visible because by the nature of the compression, they are spread across the image rather than being evident in small areas of the screen. JPEG 2000 offers high bit rates for high-quality applications, as much as 960Mb/s; image maps up to 4096 x 2304; and frame rates to 120Hz. It should be no surprise that it is the basis of the Digital Cinema standards adopted worldwide.

In addition, it can offer excellent quality at moderate bit rates for mezzanine compression use in broadcast facilities. A system using wavelet compression similar to JPEG 2000 was developed by the BBC and is known as Dirac. Other broadcasters have adopted JPEG 2000 in part due to extremely low coding/decoding latency.

MPEG-2 dominated the market for nearly a generation. It might not be reasonable to expect the next dominant compression format to last that long.

John Luff is a broadcast technology consultant.



#### **NEW PRODUCTS**

**NEW PRODUCTS & REVIEWS** 

#### Neutrik

#### powerCON TRUE1



AC power connector is designed for 16A, 250V; features IEC 60320 breaking supply, and inlet and outlet couplers for easy daisy-chaining of equipment; provides for high-density requirements with a duplex chassis connector; available for selftermination or as a ready-made cord set, with over-molded cable connectors, that offers IP65 protection class IP65.

#### 704-972-3050; www.neutrik.com



Digital wireless monitor system consists of M4R belt-pack diversity receiver and M4T half-rack transmitter; features digital RF modulation, two or four channels of 24-bit/48kHz digital audio, analog or digital inputs and mixing interface; operates in the license-free ISM band of 902MHz-928MHz and has a throughput latency of 1ms for analog inputs and less than 0.5ms for digital; M4R receiver features a user-friendly interface with highresolution, backlit LCD and membrane switches, as well as four-channel mixer; M4T transmitter features transmission power of 200mW, locking XLR connectors for up to four channels of analog or digital (AES/EBU) audio sources, highresolution, backlit LCD and large membrane switches.

#### 800-821-1121 www.lectrosonics.com

#### Silentium AccoustiRACK Active

Soundproof cabinet provides up to 30dB sound reduction, which translates to a 96 percent elimination of environmental noise; leverages active noise control to eliminate outside noise; provides 8kW of heat dissipation by allowing free air movement and heat exchange with the outside of the unit while maintaining a dust-free environment.

#### 469-429-5350; www.silentium.com

#### Ross Video

One-MLE production switcher features 12 external multidefinition SDI inputs, a 10-input multiviewer, SD/HD operation, six internally generated sources, three keyers, two 2-D DVEs, input frame synchronization for untimed sources, internal SD-to-HD conversion, four internal media stores for stills and animations, UltraChrome chroma keyer, internal reference generator with three independent outputs and 100-event memory system with MemoryAI.

**CrossOver Solo** 

CRESCENT

MaxBlox

#### 613-652-4886; www.rossvideo.com

#### Apantac

Line of signal-processing solutions includes 1 x 8 reclocking distribution amplifier, SDI-to-HDMI/DVI converter with looping outputs and an SDI de-embedder with integrated 1 x 2 SDI distribution amplifier; distribution amplifier accepts one SD/HD/3G-SDI input, provides equalization and reclocking, and distributes the signal to eight outputs; supports resolutions up to 1920 x 1080p and can deliver eight 3G sources up to 140m away; SDIto-HDMI/DVI converter has an integrated 1 x 2 distribution amplifier that supports two reclocked SDI outputs; converts an incoming SD/HD/3G-SDI signal into and HDMI or DVI signal; includes embedded AES or analog audio monitoring outputs; 3G-SDI de-embedder decodes and extracts 16 channels of embedded audio signals and outputs them to eight AES or 16 analog discrete audio outputs.

503-616-3711; www.apantac.com

#### BTX Technologies

Solderless termination system reduces installation time and cost by eliminating the need for soldering or crimping; features sled-type bottom to allow connectors to slide, snap and lock into the MaxBlox CD-MX915H hood for a secure cablemount connection; family includes HD15, D89, S-video and 3.5mm connecters, as well as BTX-MXRCA screw-terminating RCA panel-mount connector; requires only a strip tool and screwdriver.

#### 800-666-0996; www.btx.com

#### **Wohler Technologies**

Eight-channel audio monitor supports Dolby E, Dolby Digital (AC-3), Dolby Digital Plus, 3G, HD-SDI, SD-SDI, AES/

EBU and analog signal sources; processes embedded Dolby D, E, Digital Plus and AES audio with metering and alternate undecoded Dolby, AES and analog inputs; features complete downmixing capabilities; design provides optimally focused sound for operators in an ultra-near-field environment of 1ft-3ft; enables a higher SPL for the operator while reducing overall ambient sound and adjacent-bay crosstalk.

#### 510-870-0810; www.wohler.com



LED Fresnel light offers beam control of 10 to 70 degrees; features instant dimming from 100 percent to zero with no noticeable color shift; provides manual focus and dimming control via camera lens-style ergonomic controls; runs on 10VDC-20VDC sources or via an AC power adapter.

#### 818-752-7009; www.litepanels.com

#### MultiDyne

ComNet

SL-2150

L-band fiber-optic signal conversion module based in a standard one-third of a rack enclosure takes power from either a 12V brick adapter or any source in a range of 9VDC-24VDC; also available in 1RU and 3RU kits; provides low carrier-to-noise ratio, linear performance and ultra-wide dynamic range; features 950MHz-2150-MHz to optical fiber signal conversion, up to 50km range using DFB optics, 9dB RF gain from FTX to FRX, 20dB noise figure and LNB power up to 400mA.

#### 877-685-843-963 www.multidyne.com

ComWorx CWGE9MS

Managed Ethernet switch provides seven 10/100/1000TX ports as well as two 1000Mb/s ports, which are standard RJ-45 electrical ports or can be configured for fiber-optic media by using the selectable, optional ComNet SFP modules in the SFP port; features IGMP snooping v1/v2 for multicast filtering, IGMP query v1/v2 and X-ring technology, which provides a redundant network path in the event of a failure on the network.

#### 203-796-5300; www.comnet.net


#### AMP1-E8-MDA-3G

#### NEW PRODUCTS

**NEW PRODUCTS & REVIEWS** 

#### **NewTek**

#### TriCaster TCXD850 CS



Hardware control surface for the TriCaster TCXD850 HD portable live production system provides a physical connection to the 24-channel system's functions and effects; provides illuminated push buttons, twist knobs, a T-bar and three-axis joystick to control the TCXD850; features intuitive control layout, virtual input rows, new utility row, utility bus delegate, live virtual set controls, media player controls, positioner controls, transition controls, one-button streaming and one-button recording.

#### 800-862-7837; www.newtek.com

#### **Element Technica**

Camera-specific 3-D rig designed for use with RED EPIC digital cinematography cameras accommodates full-sized PL and PV prime lenses, as well as smaller zooms; provides a full 5K-3-D beam-splitter system weighing as little as 36lbs and featuring interocular and convergence control; allows recording of interocular, convergence and lens metadata; integrates with same cine-style lens control that is also available with Quasar, Pulsar and Neutron 3-D rigs; available constructed of aluminum or magnesium; Atom Pro Kit integrates multiplexing, sync and powerconditioning electronics into the Atom to eliminate those external components from the rig.

Atom

**MENOS** 

#### 323-641-7327 www.elementtechnica.com



Cloud-computing graphics creator simplifies, streamlines and facilitates the graphics creation workload across many users in a broadcast operation; integrates into existing or Chyron-based workflow; includes high-resolution maps, 3D charts, financial quotes and a virtually unlimited set of tools for topical news graphics creation; provides prebuilt templates for quick creation of graphics for multiple outlets, including websites, mobile devices and print publications.

#### 631-845-2000; www.chyron.com





Networking system used to exchange multimedia content over satellite allows operators to share video and audio material among several sites scattered across a large geographical area; incorporates fast, costeffective technologies for media exchange with a complete range of tools to facilitate coordination and communication among personnel across the network; investment costs in DSNGs can be shared through use of the OpenDSNG platform, which allows broadcasters to equip and use a DSNG on both the MENOS network and existing legacy TV contribution networks.

#### 203-323-0042; www.newtec.eu



Mini hub enables users to connect a FireWire 800 device plus a FireWire 400 device to a computer simultaneously through a single FireWire 800 port; two FireWire peripherals, such as external drives, DV camcorders, webcams and audio interfaces, can be concurrently connected and used; supports one bus-powered device on either port; requires no power adapter and no driver software; works with all manufacturers<sup>3</sup> FireWire peripherals.

#### 949-587-3500; www.sonnettech.com

# Technomad Schedulon 3.0



Updated playback and recording system retains flexible options for instant, manual playback of user-loaded audio from a front-panel screen and push-button knob, while improving the automatic playback functionality through down-tothe-second scheduling; features a nearly 200 percent increase in data transfer speeds, updated user interface, ability to record and play back WAV audio, 2GB of storage and internal power backup option; can function as the audio source for a single PA system or can be used to feed audio to large-scale paging/BGM systems.

#### 617-275-8898; www.technomad.com



# A PENTON MEDIA PUBLICATION BroadcastEngineering

Editorial Director: Brad Dick, brad.dick@penton.com Editor: World Edition: David Austerberry, editor@bradcastengineeringworld.com Managing Editor: Susan Anderson, susan anderson@penton.com Assoc. Editor: Anglela Snell, angela snell@penton.com Assoc. Editor: Andrew Ward, andrew.ward@penton.com Sr. Art Director: Michael J. Knust, mike knust@penton.com Art Director: Michael J. Knust, mike knust@penton.com Technical Consultants: Computers & Networking – Brad Gilmer Digital Video – Aldo Cuonini

Legal – Harry C. Martin New Technology – John Luff Industry Watcher – Anthony Gargano New Media – Craig Birkmaier

Group Publisher: Wayne Malden, wayne madden@penton.com Sr. Marketing Manager: Kim Davidson, kim.davidson@penton.com Dir., Online Product Development: Dean Muscio, dean.muscio@penton.com Production of Production: Carlos Lugo, carlos.lugo@penton.com Production Manager: Kathy Daniels, kathy.daniels@penton.com Classified Ad Coord.; Sarah Maxey, sarah.maxey@penton.com Audience Development: Kirs Cunningham@penton.com Group Show Director/LDI: Sharon Morabito, sharon.morabito@penton.com



New York, NY 10011 Chief Executive Officer: Sharon Rowlands, sharon.rowlands@penton.com

#### MEMBER ORGANIZATIONS Sustaining Member of:

Society of Broadcast Engineers

Member, American Business Media; Weinber, Brachtetlauof, The Missouri Association of Publications

BE US/Canada SUBSCRIPTION RATES: Free and controlled circulation to qualified subscribers. Non-qualified persons may subscribe at the following rates (subject to change): USA and Canada one-year subscription (12 issues) \$99. Outside the USA and Canada \$116. Customer service can be reached at: broadcastengineering@pbinews.com or by calling 866-505-7173 or 847-763-9504

BE World SUBSCRIPTION RATES: Free and controlled circulation to qualified subscribers. Non-qualified persons may subscribe at the following rates (subject to change): USA and Canada one-year subscription (12 issues) \$94. Outside the USA and Canada \$110. Customer service can be reached at: troadcastengineering@pbinews.com or by calling 866-505-7173 or 847-763-9504

ARCHIVES AND MICROFORM: This magazine is available for research and retrieval of selected archived articles from leading electronic databases and online search services, including Factiva, LexisNexis and Proquest, For microform availability, contact National Archive Publishing Company at 800-521-0600 or 734-761-4700, or search the Serials in Microform listings at napubco.com.

REPRINTS: Contact Penton Reprints to purchase quality custom reprints or e-prints of articles appearing in this publication at 888-858-8851. Website: www.pentonreprints.com. Email: reprints@pentonreprints.com

**PHOTOCOPIES:** Authorization to photocopy articles for internal corporate, personal, or instructional use may be obtained from the Copyright Clearance Center (CCC) at 978-750-8400. Obtain further information at copyright.com.

PRIVACY POLICY: Your privacy is a priority to us. For a detailed policy statement about privacy and information dissemination practices related to Penton Media products, please visit our Web site at www.penton.com.

EDITORIAL and BUSINESS OFFICE: Penton Media, 9800 Metcalf, Overland Park, Kansas 66212 • 913-341-1300 • penton.com

Copyright 2011, Penton Media, Inc. All rights reserved.

#### Thomson Video Networks Sapphire



Transport stream server provides highperformance MPEG physical I/O, scalable storage capacity and a various set of control interfaces; enables operators to record, store and play back multiple streams; features support for SD and HD content with MPEG-2/4 video, frame-accurate capture and ingest, frame-accurate and seamless multichannel playout, remultiplexing capabilities, support for in-band (SCTE 35) or out-of-band (GPI) triggers, advanced asset management, and scalable storage with RAID security; supports multichannel playout, TV on-demand and media archival, time delay, near VOD, store and forward, ad insertion, and ingest.

877-605-5622 www.thomson-networks.com

#### OCZ Technology Group RevoDrive X2



PCIe SSD card upgrades the original architecture of the RevoDrive to deliver speeds of up to 740MB/s and up to 120,000 IOPS; eliminates the SATA II bottleneck and leverages a PCIe x4 interface to exploit the full potential of current flash technology; uses an onboard RAID 0 design, as well as employs four SandForce-1200 controllers to maximize data access and bandwidth; bootable to ensure quicker startup and load times; available in capacities from 100GB to 960GB.

#### 408-733-8400 www.ocztechnology.com



70 broadcastengineering.com | February 2011

#### NEW PRODUCTS

**NEW PRODUCTS & REVIEWS** 

#### **Telegent Systems**

Analog mobile TV receiver incorporates Telegent's Picture Vivid Engine, which delivers improvements in picture stability and clarity for high-motion video; reduces power consumption by one-third relative to industry standards; available in 6mm by 6mm package; eliminates need for external crystal; features hardware-based controls for brightness, contrast, hue and saturation, as well as an adaptive audio filter that optimizes the filtering of unwanted audio content and delivers an increase in maximum output volume level; designed around a common pinout that delivers forward compatibility to future analog and digital mobile TV receivers.

#### EEG

**TLG1123** 

Caption decoder/VANC monitor card provides all of the functionality of EEG's DE285 HD caption decoder/VANC monitor, a VANC monitoring solution that combines HD-SDI overlay of closedcaptioning, audio measurements and key broadcast metadata with a powerful, browser-based VANC analysis tool; live monitoring features include VANC packet presence detection and sorting, highly customizable pause-and-resume triggers and fully automated packet logging; available in a single, modular frame card.

#### 516-293-7472; www.eegent.com

**Hosa Pro Microphone Cables** 

#### 408-523-2800; www.telegent.com

#### Hosa Technology

Microphone cables feature 20AWG oxygen-free copper conductors, conductive PVC, a 90 percent oxygen-free copper braided shield and 6.8mm outside diameter jacket; include Neutrik REAN connectors, which have silver-plated contacts, zinc die-cast housing, quadrangle design, chuck-type strain relief, rubber boot kink protection and robust locking latch; standard configurations available in 3ft, 5ft, 10ft, 25ft, 50ft and 100ft lengths; hi-Z configurations available in 5ft, 10ft and 25ft lengths.

#### 714-522-8878; www.hosatech.com

#### DE1285 HD

#### Petrol Bags

Digibag



Semi-hard cushioned camera bag is designed in black 900D and ballistic nylon fabrics to safeguard a video-enabled DSLR camera and important accessories; features a top flap that opens extra wide for instant access, contoured upper section to fit a DSLR camera with the lens attached and hinged floor of the upper section that contains twin pockets; two levels of removable internal dividers secure contents and create pockets for storing accessories; additional features include an ergonomic carrying handle, padded shoulder strap and dual-directional, easy-glide zippers.

#### 845-268-0100; www.petrolbags.com




#### for an inside take on the industry's hottest topics

*Broadcast Engineering* has launched an exciting new weekly dialog called *Brad on Broadcast*. Editorial Director, Brad Dick, hosts the blog and offers his viewpoints on key industry issues and those most affecting the magazine's readers. From technology to budgets, from competition to industry cutbacks, Brad tackles them all—and invites your feedback.

Armed with 18 years as a broadcast engineer and more than 20 years as a *Broadcast Engineering* editor, Brad Dick understands the challenges and needs that technical managers and engineers face. He's been on the front line, sclved problems and learned from the experiences. Now he's sharing those thoughts in a weekly blog.

#### Tune in to become a part of this critical industry conversation. http://blog.broadcastengineering.com/brad

# **PRODUCTS & SERVICES SPOTLIGHT**



## **CLASSIFIEDS**

# For Sale

**Acoustics First**<sup>®</sup> Toll-Free 888-765-2900 Materials to Control Sound and Eliminate Noise™ http://www.acousticsfirst.com

#### Lithium-Ion Batteries for Professional Video Cameras and Camcorders



17.601



JULIE.DAHLSTROM@PENTON.COM

#### Help Wanted

#### CHIEF ENGINEER

LeSEA Broadcasting World Harvest Radio WHRI located in Pineland, SC is accepting resumes for full-time Chief Engineer. Experience with maintenance of high power shortwave transmitters, HF curtain antennas and high power HF antenna switching systems and transmitter cooling systems is required. Experience with ABB SK-55 500KW transmitters, Harris SW 100 transmitters, large power generation equipment, and C-band satellite receive system is desirable. Duties include preventive maintenance, component level troubleshooting, spare parts ordering, and supervision of operators and engineers. Please send resume and salary requirements to: HR@lesea.com



#### **Help Wanted**

#### **Television Remote Engineer -**EIC

IMS Productions, one of the industry's leading mobile television companies, has an opening for a qualified Engineer in Charge. Engineer should have extensive knowledge in Grass Valley Kalypso and Kayenne switchers, RTS ADAM intercom systems, Calrec and Yamaha Audio consoles, Chyron Hyper X 3, N Vision routers, with Jupiter control and Sony HDC cameras. Applicant must also have a large system overview as we cover major sporting and entertainment events nationwide and abroad. Engineer must have the equivalent of an associate's degree in applied electronics with a minimum of 3 year's mobile television experience as an EIC. Above all, the applicant must be a self-starter with good work ethics, great attitude and the ability to work under pressure. If interested please email resume to Robby Greene at rgreene@brickyard.com or mail to IMS Productions at 4555 W. 16th St., Indianapolis, IN 46222.

### AD INDEX

Broadcast Engineering is not responsible for errors in the Advertisers Index.

	Page #	Advertiser Hotline	Website Address
AJA Video	13	800-251-4224	aja.com
ATTO Technology Inc	27	716-691-1999	attotech.c
Avid Technology	3	800-949-AVID	avid.com/r
Avitech	26	877- AVITECH	avitechvid
Axcera	47	800-215-2614	axcera.cor
Axon Digital Design	17	301-854-6557	axon.tv
Blackmagic Design	5	408-954-0500	blackmagi
Clear-Com Communication Systems	s57	510-496-6600	clearcom.
Cobalt Digital	34	800-669-1691	cobaltdigi
Dell Inc	15	1-877-939-3355	dell.com/s
Ensemble Designs	19	530-478-1830	ensemble
ESE	51	310-322-2136	ese-web.c
Evertz Microsystems Ltd	IBC	877-995-3700	evertz.com
EVS Broadcast Equipment	35	973-575-7811	evs.tv
For. A Corporation of America	44, 45	714-894-3311	for-a.com
Front Porch Digital	31		fpdigital.c
Litepanels	16	818-752-7009	litepanels.
Miranda Technologies Inc	9	514-333-1772	miranda.co
NAB Show 2011	29		nabshow.c
NCS Industries	65	877-299-4614	ncsind.con
Nevion	55	800-515-0811	nevion.cor
Newtek Inc	10-11	210-370-8000	newtek.co
Octopus Newsroom	56		octopus-ne
Omneon, now part of Harmonic	21	866-861-5690	omneon.co
			spectrumd
Phabrix Ltd	69	800-645-5104	leaderusa.
PlayBox	BC	404-424-9283	playbox.tv
Riedel Communications	23, 41	818-241-4696	riedel.net
Rohde & Schwarz	7		rohde-sch
Snell Group	49		snellgroup
Solid State Logic	IFC	212-315-1111	solidstatel
Sony Creative Software Inc	33		sonycreati
			software.c
Stagetec USA	60	888-782-4391	stagetec.c

Streambox.....61

Utah Scientific.....25

800-251-4224	aja.com
716-691-1999	attotech.com
800-949-AVID	avid.com/mmm/interplay
877- AVITECH	avitechvideo.com
800-215-2614	axcera.com
301-854-6557	axon.tv
408-954-0500	blackmagic-design.com
510-496-6600	clearcom.com
800-669-1691	cobaltdigital.com
1-877-939-3355	dell.com/smb/imagine
530-478-1830	ensembledesigns.com
310-322-2136	ese-web.com
877-995-3700	evertz.com
973-575-7811	evs.tv
714-894-3311	for-a.com
	fpdigital.com
818-752-7009	litepanels.com
514-333-1772	miranda.com/itx
	nabshow.com
877-299-4614	ncsind.com
800-515-0811	nevion.com
210-370-8000	newtek.com/be
	octopus-news.com
866-861-5690	omneon.com/
	spectrumdelivers
800-645-5104	leaderusa.com
404-424-9283	playbox.tv
818-241-4696	riedel.net
	rohde-schwarz.com
	snellgroup.com
212-315-1111	solidstatelogic.com/c10
	sonycreative
000 700 4004	software.com/food
888-782-4391	stagetec.com
206-956-0544	streambox.com
800-453-8782	utahscientific.com

## SALES OFFICES

**US/CANADA** WEST George Watts III (360) 546-0379; Fax: (360) 546-0388 georgeww3@aol.com

EAST Emily Kalmus (312) 840-8473; Fax: (913) 514-6301 emily.kalmus@penton.com

INTERNATIONAL EUROPE **Richard Woolley** +44-1295-278-407 Fax: +44-1295-278-408 richardwoolley@btclick.com

#### ISRAEL

Asa Talbar Talbar Media +972 (77) 562-1900 talbar@talbar.co.il

#### JAPAN

Mashy Yoshikawa Orient Echo, Inc. +81-3-3235-5961; Fax: +81-3-3235-5852 mashy@fa2.so-net.ne.jp

#### ASIA PACIFIC

Tan May Ling InterAct Media & Marketing +65 9623 1405; Fax: +65 6265 3000 tmling@singnet.com.sg

#### **CLASSIFIED ADVERTISING**

Julie Dahlstrom (312) 840-8436 Fax: (913) 514-3684 julie.dahlstrom@penton.com

#### REPRINTS

Penton Reprints 888-858-8851 www.pentonreprints.com

#### LIST RENTAL SERVICES Marie Briganti

MeritDirect (877) 796-6947 mbriganti@meritdirect.com

#### **Customer Service:** 913-967-1707 or 800-441-0294

Broadcast Engineering, February 2011, Vol. 53, No. 2 (ISSN 0007-19S4) is published monthly and mailed free to qualified persons by Penton Media, Inc. 9800 Metcalf Ave., Overland Park, KS 66212-2216. Periodicals postage paid at Shawnee Mission, KS, and additional mailing offices. Canadian Post Publications Mail Agreement No. 40612608. Canada return address: Bleuchip International, P.O. Box 25542, London, ON N6C 6B2. POSTMASTER: Send address changes to Broadcast Engineering, P.O. Box 2100, Skokie, IL 60076-7800 USA. CORRESPONDENCE: Editorial and Advertising: 9800 Metcalf, Overland Park, KS 66212-2216 Phone: 913-341-1300; Edit. fax: 913-967-1905. Advert. fax: 913-967-1904. © 2011 by Penton Media, Inc. All rights reserved.



# **Net neutrality** Broadcasters must understand its implications.

#### BY ANTHONY R. GARGANO

uring the recent yearend lame duck session of Congress, the FCC adopted a set of rules aimed at assuring open access to the Internet. After adoption of the rules, known widely as net neutrality, FCC Chairman Julius Genachowski said, "For the first time, we'll have enforceable rules of the road to preserve Internet freedom and openness."

What possible controversy could there be with rules that are intended to provide a level playing field to developers and to ensure unfettered Internet access both for those availing themselves of Internet-provided services and those companies providing those Web-based services? Welcome to Washington, D.C., where no potential political controversy stone is left unturned.

Ostensibly, net neutrality assures equal access for users and service providers alike by imposing rules on the pipe owners — such as Comcast, Cox, AT&T and Verizon — that essentially preclude them from being arbitrary and discriminating in throttling back the bit rates of the services flowing through their pipes.

With a straight party line vote by the commission, it seems that neither political party was entirely happy with the rules as adopted. Claims on one side that the rules did not go far enough and left too many loopholes were offset by claims on the other side that the FCC overreached its authority and was imposing unnecessary controls over business.

Complicating matters even further, the rules adopted by the FCC treat wired Internet access somewhat differently from wireless. Incoming Speaker of the House John Boehner, R-OH, has already gone on the offensive. He stated that the new net neutrality rules "will hurt our economy, stifle private-sector job creation, and undermine the entrepreneurship and innovation of Internet-related American employers." He went on to say that "the new House majority will work to reverse this unnecessary and harmful federal government power grab."

On the Senate side, Minority Leader Mitch McConnell, R-KY, has vowed to lead the fight in the Senate "to push back against new rules and regulations." So, the battle over net neutrality will be an interesting one to watch over this congressional session.

## The mind boggles at the havoc that could be created by the handful of owners who control all of the nation's broadband pipes.

For the broadcaster, this battle over access and delivery speed of Internetsupplied content has wide-ranging implications. We live in an era of increasing consolidation of media and new media. News Corp., for example, owns newspapers, broadcast and cable networks, a stations group, and satellite delivery of both owned and nonowned broadcast and cable channel content. Comcast owns sports franchises and cable networks; with 23.6 million cable customers in 39 states and 15.9 million high-speed Internet customers, it is the largest provider of such services in the country. Comcast has consummated its deal with GE to take over control of NBC Universal.

In our new media age, Web delivery of both expanded and repurposed news and magazine show content for the broadcaster has become increas-

ingly more important and is not insignificant to advertising revenue. In the broadcaster's own version of a perpetual motion machine, smart station managers increasingly use content to drive website traffic and use website traffic to drive on-air viewership. As Apple/iTunes, Google TV and a myriad of other such Internet-based television delivery services get their business models together, in the future, the Internet will take on an even larger role in the delivery of broadcast station content. Another nascent television delivery vehicle, mobile DTV, is still in the business model formative stages, and some of those models envision a tie-in to the Internet.

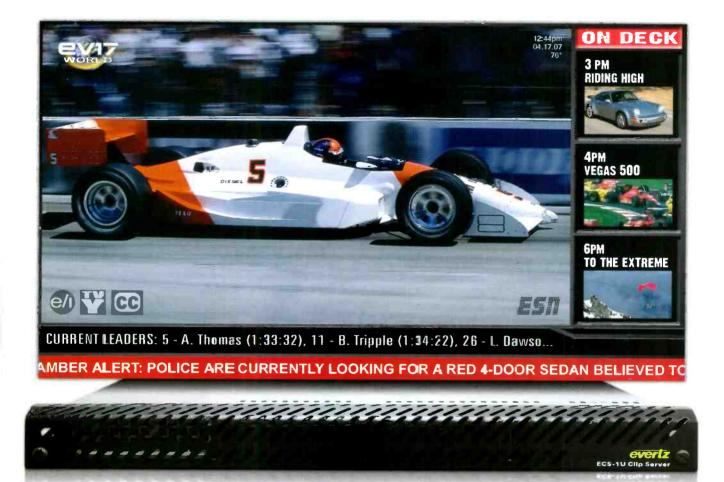
The mind boggles at the havoc that could be created by the handful of owners who control all of the nation's broadband pipes. Not that any have done so in the past, nor have any even threatened to do so, but it is easy to imagine a scenario where the intended "level playing field" goes askew.

This year will be interesting for net neutrality. Congressional leaders are on record to overturn the rules. Some broadband pipe owners are already making lawsuit rumbles. Net neutrality will be in the courts and in Congress; the outcome is certain to affect broadcast revenue streams. Broadcasters need to follow the net neutrality happenings, understand the issues and strategize accordingly.

Anthony R. Gargano is a consultant and former industry executive.



# Media Clip Server from Evertz<sup>®</sup>



# Media Playback Made Easy

#### **APPLICATIONS:**

- High performance clip player for play-out applications
- Storage and playback of synchronized KEY+FILL content
- Play-out of looping promotional content
- Commercial insertion / substitution
- Emergency content play-out
- Generation of animated 'side panel FILL' for up-converters

#### **FEATURES:**

- High density 1RU media clip server (HD-SDI or SD-SDI outputs)
- Dual channel decode for KEY+FILL applications
- Scalable storage with front accessible drives
- Full support for .mxf, .gxf, .mov, and .ts file formats
- Full support for MP2 and H.264 decoding
- VDCP control



See Us At NRB 2011 - Booth #1013

US West Coast Sales 818.558.3910 LAsales@evertz.com


New York Sales newyorksales@<u>ever</u>tz.com

Washington DC Sales ertz.com 703.330.8600 desales@evertz.com UK Sales +44 118 935 0200 uksales@evertz.com South-East Europe Sales '+385-1-2059-32'5 <u>SEeurope</u>sales@evertz.col Dubai'Sales 011-971-50693-0204 middlæeastsales@evertz.com Asia Pacific Sales +852±2850-7989 asiapacificsales@evertz.com



# From a Single Channel Playout Server to a Multi Channel Turnkey Broadcast Centre

It's All in a PlayBox



- Single and Multi Channel Playout Automation with interactive CG and Graphics
- Traffic Management 
   Media Asset Management and Archive 
   Newsroom System
- Remote Redundant Playout 
   Ad Insertion and DPI
   Time Shift
- IPTV and Internet TV Solutions
- Available in HD / SD and DVB (ASI/IP)

General Sales Contacts: sales.usa@playbox.tv • Website: www.playbox.tv

• PlayBox UK +44 1707 66 44 44 • PlayBox Bulgaria +359 2 9703050 • PlayBox Romania +4 031106 5115

• PlayBox Turkey +90 216 3379402 • PlayBox Germany +49 22411691717 • PlayBox Adria +381 113117286

• PlayBox Albania + 355 44 80 45 52 • PlayBox USA +1 404 424 9283 • PlayBox Asia Pacific +6012 2880760

• PlayBox India +91 9811913333

