


www.americanragionistory.com

Compact, clean and capable



If you're thinking the best — think ADM.

Contact ADM Technology, Inc.

Home Office: 16005 Sturgeon Roseville, Michigan 48066 (313) 778-8400, TLX 23-1114

West Central Sales: (817) 467-2990

West Coast Sales: (415) 664-2400

East Coast Sales: (313) 778-8400

Rocky Mountain Sales: (801) 486-8822

It's hard to believe that so many outstanding features could be packaged in a compact, desk-top audio console. But we did it. The new ADM 1600 Series II sets new standards for versatility and capability.

This new console is available with up to 16 discrete inputs, 4 submaster and 2 master outputs. Along with a host of optional modules, the 1600 is perfectly matched to today's production and broadcast environments. And, like all ADM consoles, it is manufactured to the highest quality standards and backed by an exclusive 5-year warranty.



Pinzone 8200 Satellite Receiver

Performance PLUS Versatility



PERFORMANCE?

- . 7.0 dB TRUE DYNAMIC C/N THRESHOLD!
- ٠ 11 dB NOISE FIGURE (12 dB MAX!)
- DUAL CONVERSION BEST IMAGE REJECTION •
- **HIGH PERFORMANCE SWITCHABLE AFC** .
- STAND ALONE OR W/SEPARABLE DOWNCONVERTER
- MEETS EIA RS-250B STANDARD FOR END-TO-END TELEVISION RELAYS
- NOISE-FREE RECEPTION AT 3 to 5 dB LOWER C/N THAN CONVENTIONAL L-D RECEIVERS
- ONE SWITCH CONTROL ADAPTS CIRCUITRY FOR DIRECT INTERFACE TO ENCRYPTION DECODERS!
- FULL 30 MHz I.F. BANDWIDTH AND 8.4 MHz VIDEO BAND-WIDTH PRIOR TO FINAL SUBCARRIER FILTERING
- STUDIO QUALITY PERFORMANCE AND RELIABILITY

VERSATILITY? JUST TAKE ONE LOOK!

- 24 CHANNEL FREQUENCY AGILE
- DETENT AND MANUAL TUNING •
- AUTOMATIC LNA SELECTION
- **BUILT-IN 4 GHz COAXIAL SWITCH!**
- FULL FUNCTION METERING - SIGNAL STRENGTH AND **CENTER TUNING**
- LNA POWER THROUGH THE COAX OR BNC CONNECTOR INVERT VIDEO SWITCH
- FULL REMOTE CONTROL CHANNEL AND LNA SELECTION TWO EASILY CHANGED PLUG-IN SUBCARRIER DEMODS ۲
- WITH AUTO-PRIORITY SELECT CIRCUITRY

OUTPUTS: Video (2) 1 V PP 75Q Composite 1 V PP 750 Audio (2) + 4 dBm 6000 Headphone 0-1.5 V HHZ 115 VAC/230 VAC opt; 20 watts POWER-STD 19" RACK MOUNE, 5 1/2" H x 14" D SIZE

COMPLETE!

21-DAY DELIVERY

COMPLETE TVRO SYSTEMS AVAILABLE, Delivery in 3 to 5 weeks. Featuring:

3.7 and 5.0 meter PRODELIN dishes. 6.0 and 7.0 meter dishes **DEXCEL Low Noise Amplifiers and** CABLEWAVE feed lines and coax.

CALL (304) 296-4493 and ask for Basil!

PINZONE COMMUNICATIONS PRODUCTS, INC. 10142 FAIRMOUNT RD. • NEWBURY, OHIO 44065 • (304) 296-4493

Circle (2) on Reply Card



The journal of broadcast technology

February 1982 • Volume 24 • No. 2

- 6 FCC update
- 8 News
- 10 Business

Animation and videographics

- 12 Real time animation and videographics at ABC By Bebe F. McClain, president, B.F. McClain Productions, Asheville, NC, and Max Berry, director of Audio Video Systems Engineering, American Broadcasting Companies, New York, NY
- 36 Digital videographics at KRON-TV By the KRON staff
- 48 Electronic animation and videographics By Carl Bentz, technical editor, and Bill Rhodes, editorial director


Other features

- 58 Tailoring test equipment to your needs By Gary A. Breed, chief engineer, WCBU-FM/WTVP-TV, Peoria, IL
- 68 Transmitter plant efficiency By Donald L. Markley, facilities editor, D.L. Markley & Associates Inc., Consulting Engineers, Peoria, IL
- 76 Equipment and service from a dealer's viewpoint By Bebe F. McClain, president, B.F. McClain Productions, Asheville, NC
- 80 Waveguide improves transmission line efficiency By Richard E. Fiore, president, Comark Communications Inc., Southwick, MA
- 81 Ac power distribution for optimum performance By J. B. Pickard, AM products development manager, Harris Broadcast Products, Quincy, IL
- 82 Spec Book supplement
- 83 People
- 85 Index of advertisers
- 86 Classified ads

Copyright 1982, by Intertec Publishing Corporation. All rights reserved. Photocopy rights: Permission to photocopy for internal or personal use is granted by Intertec Publishing Corp. for libraries and other registered with Copyright Clearance Center (CCC), provided the base fee of \$2.00 per copy of article is paid directly to CCC, 21 Congress St., Salem, MA 01970. Special requests should be addressed to Cameron Bishop, publisher.

ISSN 0007-1994.

BROADCAST ENGINEERING (USPS 338-130) is published monthly by Intertec Publishing Corporation, 9221 Quivira Road, P.O. Box 12901, Overland Park, KS 66212-9981. Postmaster, return form 3579 to the above address.



THE COVER illustrates some of the graphics created on the electronic videographics system developed at the TV facilities of the American Broadcasting Company, New York. An article describing the features and capabilities of this unique system appears in this issue. Note: The lower right graphic lists highlights of this issue, presented on the ABC system.

NEXT MONTH we will focus on NAB '82/Dallas. The March issue will contain extensive pre-convention coverage, complete with maps, exhibitor locations, and exhibitor/product listings. Additional technical articles will be included as space permits.

⁶I want the world. Consistent .05% corner registration and full auto-setup of up to 96 cameras on computer command."



Don't want much, do you?

Dynamic registration not just at dead center but at all four corners. Plus 2-minute auto-setup of all those cameras. You're asking for some smart camera system, networks

Well, Hitachi heard you, and has created an outright *genius* the Hitachi SK-110 Camera System.

The computer registration capabilities of this camera system

produce pictures of a clarity and resolution previously unheard of.

AUTO

SETUP

And you get auto-setup at the push of just one button, and zero reference, too, where the computer sets the green channel and compares blue and red to it with absolute precision.

The SK-110 is not only self-correcting, but self-diagnostic as well. It gives both video screen display and hard copy printout; can be hooked into the CRT for control room monitoring.

There's a high-performance contour corrector; 5 automatic setup modes including quick check; 5 data files; so many other unique features an ad can't begin to tell you about them.

The ultimate Hitachi SK-110. Contact the broadcast video division at any of the offices listed below. Hitachi Denshi America Ltd., 175 Crossways Park West, Woodbury, NY 11797 (516) 921-7200. Offices also in Chicago (312) 344-4020; Los Angeles (213) 538-4880; Atlanta (404) 451-9453; Cincinnati (513) 489-6500; Dallas (214) 233-7623; Denver (303) 344-3156; Seattle, (206) 575-1690; and Washington, D.C. (301) 459-8262.

Circle (3) on Reply Card



All Wireless Microphones Are Not Created Equal

This One is a Telex

Wireless mics aren't new, and sometimes it seems as if all systems are basically the same. However, Telex and its Turner and Hy-Gain divisions have combined their 100 years of cumulative experience in microphone, antenna and rf development to produce a DUAL DIVERSITY WIRELESS SYSTEM THAT COSTS AS LITTLE AS SINGLE ANTENNA INSTALLATIONS. The FM receiver can be operated with one or two antennas. When two antennas are used, a unique automatic phase summation network (patent applied for) provides superb dual diversity reception.

The Telex wireless sounds as good as a hard wired mic, offers plenty of options and is economically priced. If you're interested in a wireless system that is more than equal-write us today for full specifications.

Quality products for the audio professional TELEX COMMUNICATIONS, INC. 9600 Aldrich Ave So. Minneapolis MN 55420 U.S.A. Europe 22 rue de la Légion-d'Honneur. 93200 St. Denis France Circle (4) on Reply Card



Editorial and advertising correspondence should be addressed to: P.O. Box 12901. Overland Park, KS 66212-9981 (a suburb of Kansas City. MO): (913) 888-4664. Circulation correspondence should be sent to the above address. under P.O. Box 12902.

EDITORIAL

Bill Rhodes, Editorial Director Carl Bentz, Technical Editor Rhonda L. Wickham, Managing Editor Karen Arnhart Booth, Associate Editor Mary Thornbrugh, Editorial Assistant Tina Thorpe, Editorial Assistant Pat Blanton, Directory Editor

ART

Dudley Rose, Senior Art Director Joy Viscek, Art Director

TECHNICAL CONSULTANTS

John H. Battison, Antennas/Radiation Dennis Ciapura, Technology Howard T. Head, FCC Rules Donald L. Markley, *Facilities* Art Schneider, A.C.E., *Post-production*

CORRESPONDING ASSOCIATIONS

American Society of TV Cameramen Association for Broadcast Engineering Standards National Association of Broadcasters National Radio Broadcasters Assn.

CIRCULATION

John C. Arnst, Director Evelyn Rogers. Manager Dee Manies, Reader Correspondent

ADMINISTRATION

R. J. Hancock, President Cameron Bishop, Publisher

ADVERTISING

Mark Raduziner, Marketing Coordinator Mary Birnbaum, Production Manager

Regional advertising sales offices listed near the Advertisers' Index.

Member. American Business Press



Member Business Publications Audit of Circulation



BROADCAST ENGINEERING (USPS 338-130) is published monthly by Intertec Publishing Cor-poration. 9221 Quivira Road. P.O. Box 12901. Overland Park. KS 66212-9981. Postmaster. return from 3579 to the above address.

BROADCAST ENGINEERING is edited for corporate management, engineers/technicians and other station management personnel at commercial and educational radio and TV stations. mercial and educational radio and 1V stations, teleproduction studios, recording studios, CATV and CCTV facilities and government agencies, Qualified persons also include con-sulting engineers and dealer/distributors of broadcast equipment.

SUBSCRIPTIONS: BROADCAST ENGINEERING is mailed free to qualified persons in occupa-tions described above, nonqualified persons may subscribe at the following rates: United States, one year, \$25; all other countries, one year. \$30. Back issue rates. \$5. except for the September Buyers' Guide issue, which is \$15, Rates include postage. Adjustments necessitated by subscription termination at single copy rate Allow 6-8 weeks for new subscriptions or for change of address. Controlled circulation postage paid at Shawnee Mission, KS

1982. All rights reserved.

Intertec Publishing Corp

A picture worth a thousand hours.

Everything about our new video animation system is designed to save you many hours of costly production time. This means you can now use animation for perhaps the very reason you never used it before . . . time.

Now, topical animation can be produced quickly to accompany news, sports, weather or similar short deadline projects. Then, when you have more time, use the AniVid System for more entertaining station or advertising production.

Besides having time on your side, you'll also enjoy full color, broadcast quality first generation animation on video tape. Suddenly you have all the advantages of film animation with the time and cost savings of video tape.

Altogether, it's everything you would want in an animation system. The AniVid System consists of a microprocessor based VTR Controller, a three tube color camera, and a full featured animation stand.

The system accepts any kind of artwork from pencil tests, cel artwork, three dimensional subjects, animatics, pixillation, timelapse, titling, still storage and filmograph to computer generated graphics.

For further information contact Animation Video, Convergence Corporation, 1641 McGaw, Irvine, CA, USA, 92714, (714)549-3146, TWX (910)595-2573.



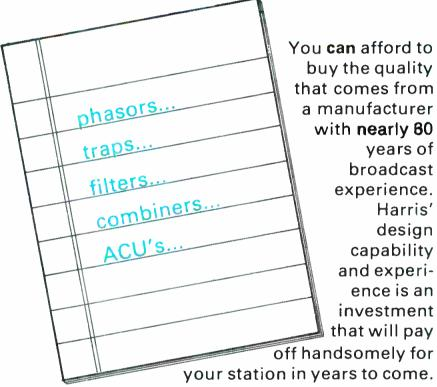
Circle (5) on Reply Card



Test signal requirements deleted

The commission has deleted its test signal standards and accompanying mandatory transmission requirements for remotely controlled TV stations, allowing those stations to choose their own measures for complying with signal transmission standards. The action came in response to a petition by the American Broadcasting Companies Inc. ABC proposed changes in the specific vertical interval test signals (VITS) for remotely controlled stations. The commission then proposed to delete the signals and accompanying requirements.

HARRIS HAS THE RF NETWORK YOU NEED!



Harris can supply any type of RF network needed by AM broadcasters. First we analyze your special needs. Then we design and build the equipment for peak performance and reliability at a competitive price.

For more information, contact Harris Corporation, Broadcast Products Division, P.O. Box 4290, Quincy, Illinois 62305-4290. 217-222-8200.



6 Broadcast Engineering February 1982

voluntary coop

Operator Licenses issued In January, the commission began

cause harmful interference.

General Radiotelephone

licensees or the public.

issuing General Radiotelephone Operator Licenses. The license, formerly known as the Radiotelephone Second Class Operator License, will be issued to individuals who qualify by passing the required examinations. No change has been made to the examinations, which are the same ones that have been used for the Second Class License.

Comments in this proceeding con-

firmed the FCC's perception that re-

taining specific VITS requirements

burdened licensees without benefiting

Under the new rules a station can

choose the kind, timing and length of

its test signal, as long as it does not

Outstanding Radiotelephone First and Second Class Operator Licenses remain valid until they expire. Upon renewal, holders of these licenses will be issued General Radiotelephone Operator Licenses.

Emergency shutdown rules adopted

The FCC has adopted rules that permit its Field Operations Bureau to shutdown temporarily equipment that interferes with other communications facilities and threatens the safety of life or property. This authority applies to equipment licensed under Part 74 of the rules covering various secondary broadcast services that share frequencies and will be limited to the rarest and most extreme circumstances.

At an open meeting last October, the commission declined to adopt a Broadcast Bureau proposal that would have given the commission authority to order equipment shutdowns in situations where the licensee could not or would not correct problems that threatened life or property. However, on circulation several commissioners expressed confusion concerning the vote taken at the meeting. As a result, the commission voted to adopt the Broadcast Bureau's original proposal.

The rule proposal came in the wake of an interference problem that threatened space shuttle communications last April. In that case, the commission had enough time to seek the voluntary cooperation of the users of interference-causing equipment. However, the agency is concerned about situations in which it might be necessary to act on a moment's notice to eliminate harmful interference to vital communications. The chief of the commission's Field Operations Bureau will administer the rule under delegated authority.



SE Fatte

TILLER MANIFORD

Motion sensing and CMOS logic control this spillproof 101/2" transport, smoothly and positively. All functions are totally remote controllable with LED's indicating the operating mode.

For automated programming, an optical infrared sensor permits continuous cycling or rewind-to-start with clear leaders. Automatic Cue Release (AQR), provides simplicity of cueing and facilitates easy editing.

This powerful two-speed, three-motor transport operates over a wide range of 120/240 line voltages and features the Magnecord 3000 HSM tape drive, a virtually indestructible polyurethane drive belt and pressure roller. Modular plug-in boards assure the fast service broadcasters require. And, of course, Magnecords are made in the U.S.A. so parts are readily available.

With automation in mind, the 3000 represents a new generation of tape transport, but with the same rugged design and dependability you've come to expect from Magnecord.

Quality Products for the Audio Professional



TELEX COMMUNICATIONS, INC.

9600 Aldrich Ave Sol, Minneapolis, MN 55420 U.S.A Europe 22, rue de la Légion d'Honneur, 93200 St. Denis, France

Circle (7) on Reply Card

news

studioproven pickups

Don t compromise true hi-fi phono cartridge performance to get the ruggedness required for professional use. Shure offers four cartridges designed to take the use and abuse to which professional phono cartridges are regularly subjected. These cartridges

are designed specifically for professional studio, broad cast, disco and mobile sound use

SC39 Series (SC39ED, SC39EJ, SC39B)

Three cartridges engineered to provide undistorted playback on even the hottest" records, with enough durability for the most demanding backcuing and slip-cuing operations, Features include. SIDE-GUARD stylus deflector to prevent accidental damage to the shank assembly. MASAR" stylus tip to minimize noise build-up and cue-burn on lacquer masters. often played records, or 45 s pressed on sub-standard vinyla lever-operated STYLUS GUARD for unparalleled stylus protection when not in use and incredibly flat frequency response through the mid-high bands



A proven, durable performer designed for use on the heaviest and most rugged tone arms which require a tracking force of 4 to 5 grams. Easily visible stylus aids cuing. Rigid stylus shank stands up to abuse.



Videoprint technology used to capture events



John Cool, chairman of Image Resource, with a magazine that carried videoprints.

In order to cover the Reagan assassination attempt last spring, the April 13 issue of Time magazine carried a videoprint taken off of CBS newstape. Time was the first major magazine to use such advanced technology. The videoprint is the bridge between the TV news camera and the printed press.

The Time photo showed James Brady lying on the pavement. Since that time, many publications have carried videoprints of major international events.

- The July 25 edition of TV Times carried Royal Wedding videoprints taken off of ITV News videotape.
- Pacific Communications in Australia used the videoprint system to capture the wedding pictures from satellite TV for the Australian newspapers.
- Time-Life in New York and Telidon in Montreal are using videoprint to obtain photographic reproductions from the new teletext electronics news service.

The videoprint is a photograph of the material displayed on the videoscreen, which is generations above the quality of off-the-screen photography. Because of its ability to be used with either computer or TV signals, the videoprint has applications in electronic news and TV coverage of sports, as well as the computer graphics and medical fields.

The Videoprint System was developed by Image Resource Chairman John Cool and Leon Levinson, former Technicolor scientist, by combining electronic, photographic and chemical technologies. This combination solved the problems of color fade out and raster-lining caused by off-thescreen photography.

For more information regarding the Image resource Videoprint System, contact Image Resource Corp., 2260 Townsgate Road, Westlake Village, CA 91361; (805) 496-3317.

FCC grants MultiVisions direct access to foreign satellites

The Federal Communications Commission recently gave conditional approval to a petition filed by Visions. a multipoint distribution service company in Anchorage. AK. requesting direct access to international satellites. The decision, which has not yet been finalized, will enable Visions and its affiliated cable operation. MultiVisions, to streamline the satellite delivery-reception process and obtain special programming on a more cost-effective basis.

By obtaining authorized user status. MultiVisions Inc. will become the only independent pay TV system in the United States with direct access to international satellites.

Visions formally filed the authorized user status petition on May 1, 1979, seeking approval to receive transmissions from Canada's ANIK satellites. After two years of legal maneuvers involving several communications companies, the FCC concurred with the favorable opinion of the US State Department and granted conditional approval.


When the FCC finalizes petition approval. MultiVisions will have the opportunity to obtain special programming from foreign suppliers, thereby increasing the standard programming fare for subscribers.

Busignies Award presented to Forster

The Radio Club of America, the pioneer radio communications society of the United States, recently presented its new Henri Busignies Memorial Award to William H. Forster, vice president and product group manager for Telecommunications and Electronics of International Telephone and Telegraph Corporation.

The memorial award presented for substantial contribution to the advancement of electronics for the benefit of mankind, honors one of the Radio Cluh's most illustrious directors, Dr. Henri Busignies, ITT chief scientist emeritus, who died recently.

The 1981 award to Forster recognizes his work in coordinating international research, personal contributions in radar, TV and communications system design, and for semiconductor component development.



Does the Revox PR99 remind you of something?

It should

It's inexpensive to buy, easy to maintaih, practical, reliable, made in West Germony, and built to keep on going through years of demanding use.

No gadgets, no frills. Merely a solid machine equipped with everything a professional needs to get the job done efficiently –and with high quality results.

What's more, the PR99 now comes in three versions: all-steel consale, transport case

with snap-off cover, and rack mount. All three may be ordered with the new monitor panel: speaker, amp, volume control, and track selector.

Other features include: • Die-cast chassis • Precision machined headblock • Balanced line in and out switchable far calibrated or uncalibrated mode • Servo-controlled capstan motor • Edit mode switch • Tape dump • Self-sync • Choice of 3.75/7.5 ar 7.5/15 ips • Remate control and vari-speed available. In short, the PR99 is so versatile, so dependable, and so downright sensible that you could almost call it a "volkscorder." Except, well...the shape isn't quite right.



Studer Revox America, Inc. 1425 Elm Hill Pike, Nashville, TN 37210 (615) 254-5651 Offices: Los Angeles (213) 780-4234 New York (212) 255-4462 Canada: Studer Revox Canada, Ltd.



Call us collect at (916) 635-3600 or get in touch with your Ramko sales representative-today.

When we say that our products are engineered for your bottomline, we mean it.

BAMKO Ramko Research, 11385-A Folsom Blvd, Rancho Cordovs, California 95670 (916) 635-3600

Circle (10) on Reply Card

Get rid of unwanted noise from carts and transmission systems. **R** With dbx Type II Noise Reduction, you get a full 40 dB increase in dynamic range. The new dbx Model 140 provides two chan-**90**^{*} nels of encoding and two channels of decoding–usable separately or simultaneously. Provision for Jensen output transformers. Active balanced inputs and other good stuff. See your dbx Pro dealer, or write for complete technical information. lanufacturer's suggested retail price.



Model 140 Type II Noise Reduction System

dbx, Incorporated, Professional Products Division, 71 Chapel St., Newton, Mass. 02195 U.S.A. Tel. (617) 964-3210, Telex: 92-2522. Distributed in Canada by BSR (Canada) Ltd., Rexdale, Ontario.



Circle (11) on Reply Card

business

A noteworthy event at the recent SMPTE convention (coverage of which was presented in the January issue of BE), occurred off the exhibit floor. Visitors to the Digital Video Systems' hospitality suite were told of the company's recently acquired financial backing that has permitted its expansion.

Digital Video Systems makes changes

Digital Video Systems Inc. has completed the first steps in a major program of transition. John Lowry, company president and chief executive officer said that the changes were essential to the planned evolution from a small company into a corporate organization able to take advantage of emerging technological and market opportunities.

In September the company sold a sizable block of its privately-owned shares to an international multibillion dollar investment group that seeks out and supports companies committed to growth. The investment group includes many companies that are wellknown-international banks, insurance companies and pension funds.

The infusion of new capital has allowed Digital Video Systems to add top industry experts in engineering and marketing to its team and to bring in professional management expertise to head various departments. The company also promoted those employees who had demonstrated exceptional qualities.

The following people joined the company or were reassigned: Dr. Keith Lucas, vice president of Engineering; Philip O. Smith, vice president of Finance; David M. Codling, sales manager for North America: James O. Moneyhun, manager of the company's Los Angeles facility; Robert W. McAll, manager of Advanced Systems Development; Steven F. Lawrence, manager of Customer Service; Joseph S. Gerkes, manager of Market Development; Harry Glass, Northeast regional sales manager; Jack Wood, Southwest regional sales manager: and David Comstock, Southeast regional sales manager.

In September the company opened its Buffalo factory service and distribution center to improve service response time. This is being followed by the establishment of a Los Angeles facility focusing on the needs of the Hollywood production community.



Creative editing made simple with ACE.

Whether you edit fast for the late-breaking news, or creatively for those difficult assignments, all editing commands are right at your fingertips with ACE, Ampex Computerized Editing.

With ACE, you're in control. Choose from three human interfaces: two traditional keyboards, Dedicated or ASCII, both with programmable soft keys, or Ampex's unique TouchScreenTM. You simply touch a particular command on the CRT screen and edit. It's that simple.

But ACE's human engineering doesn't stop there. A convenient joystick complements all three editing controllers for precise human interaction. Finding edit points is a snap. And ACE's modular design lets you re-configure your system economically as your needs change.

Let ACE expand your creativity. And give you all the

editing control you need to orchestrate a wide variety of editing jobs. Call your Ampex representative, or write Ampex Corporation, Audio-Video Systems Division, 401 Broadway, Redwood City, CA 94063 (415) 367-2011. Sales, spares and service worldwide.

AMPEX TOOLS FOR TOMORROW

Ampex Corporation • One of The Signal Companies **5** Circle (12) on Reply Card



www.americanradionistory.com



One of three CBG rooms at ABC. (Front to back), Mark Bernardo, operator, works with David Kelley, production assistant, on space shuttle graphics while co-author Max Berry looks on.

Real time animation and videographics at ABC

By Bebe F. McClain, president, B. F. McClain Productions, Asheville, NC, and Max Berry, director of Audio Video Systems Engineering, American Broadcasting Companies, New York, NY

Whoever said there is nothing new under the sun certainly had not seen ABC's Character/Background Generator, usually referred to as the CBG.

This microcomputer-based color TV graphics generator, which combines a character generator with a real time animation machine, uses a raster format and high speed disc technology to produce a new level of sophisticated graphics under the control of TV producers, artists and technicians. To say that it can replace film animation is similar to saying that a 7-course meal replaces a pot pie. Not only can the operator create text messages. geometric figures. lines. curves and complex animation sequences, and digitize any photograph or art work into a TV graphic but, using an electronic drawing board. he can integrate

freehand drawing into any picture and delete unwanted backgrounds from existing artwork or photos.

In trying to describe just what the CBG can do, one is tempted to try to discover what it cannot achieve.

The CBG is definitely a highly specialized system. It has capability similar to that of graphic devices presently on the market and most of that offered by film, but it has additional scope that is unique. It has managed to give ABC a special look-as witnessed by those viewing the election coverage, the Olympics. 20/20, and promos for news. sports. and other programs.

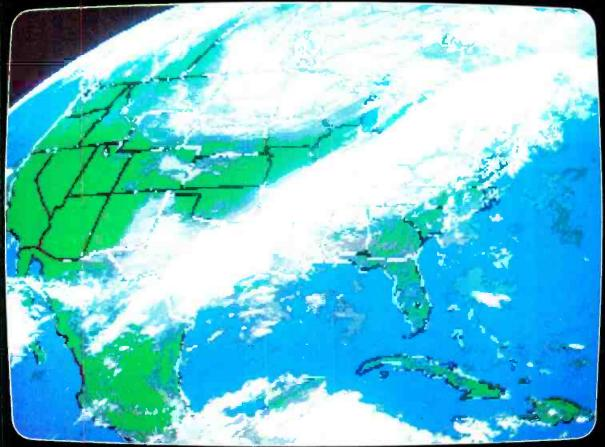
With the CBG, the graphic potentialities at ABC are almost endless. They are constrained only by the imagination of the producer, artist and operator, and the time that can be devoted to the creative task. Even though capability is constantly being increased, it would take years to exhaust the possibilities of the present device.

The ABC production people had asked the engineering department to devise an electronic graphics system to replace mechanical election result tallying boards. Instead of giving them the molehill they requested, one of the authors (Max Berry) gave them a mountain.

How the CBG evolved

Until 1972. televised election returns were displayed using solari boards. Generally, one person per three machines was needed to control the motors that changed the numbers displayed beside the candidate's name. When you consider that at that

Space, For The Future.



High resolution digital weather satellite data from . . Environmental Satellite Data Inc.

It's the data source of the future clean, crisp pictures — precise color enhancements — your choice of regional or national pictures from GOES east or west* ESD data is wowing viewers now in Dallas — Kansas City — Des Moines — Toledo — Detroit — Cleveland — and many other markets, large and small.

ColorGraphics Liveline Display

Over 85% of initial purchasers are receiving ESD data on ColorGraphics' displays . . . and now we are pleased to



SuperRadar by W/SI

formally announce that ESD has named our display "The Preferred Terminal" for broadcast television, and will market it as such!




High Resolution GRAPHICS

At one low price, the same display also provides national and regional remote radar — and exciting full-color GRAPHICS!

ColoRgraphics Weather Systems. Inc.

5727 Tokay Blvd. • Madison, Wisconsin 53705 • (608) 274-5786 Circle (13) on Reply Card

*January 1982



ABC News 1964 election headquarters with solari boards.

time there were 51 states, with hundreds of races for Senate, House and gubernatorial offices, you can imagine the space needed to house these boards and the personnel required to mechanically change them. Also, numerous cameras had to be employed for effective switching between the boards. The studio had to be set up three months in advance.

The production staff wanted the figures to be displayed using a computer. The ABC engineering department responded by devising a system

for the 1972 elections using computergenerated white numbers and characters that were matted over a blue slide.

It is interesting that the management insisted that the solari boards be set up and manned in case the computer, plus a back-up unit, failed. The Varian #1 computer worked like a dream, only once acting up enough to press the back-up Varian #2 into service. (Both are still in use at ABC.)

In 1974, the blue slide was replaced by an electronically generated background, and in 1976, an Arvin Still Store was incorporated, adding oval shapes that had been prerecorded and stored. These new backgrounds that framed the candidates' names proved inflexible. If recorded improperly, the candidate's name was off center or did not fit. It was obvious that for the '78 elections, more electronics were needed.

At this point, engineering approached a number of computer companies to design special hardware and software that produced multicolored geometric shapes and patterns that could be generated, modified and moved in real time.

A proposal from Dubner Computer Systems was accepted in 1977, and in 1978, the CBG-1 was used on the air. With a touch of a button, geometric

Compuvid introduces the greatest turn on since the invention of television. With the Nite Scan information system, late night viewers will be "turning on" your station for news shorts, weather, sports, advertising, etc.

TUBNON

The Nite Scan character generator utilizes "field proven" bubble memory technology with expandable non-volatle memory capacity. When regular programming is through for the night, don't let America turn you off...TURN ON NITE SCAN. Computer Video Systems 3678 West 2150 South, Unit 2 Salt Lake City, Utah 84120 (801) 974-5380/(800) 453-8822 See us about your titler needs, also.



"VIVE LA PEIRCE-PHELPS!"



TELEFRANCE USA, the French cultural and entertainment cable programming system, asked us to design and build their new video production facility in New York City.

We designed a system to fit in their available space. We chose the precise equipment to meet their budget requirements. And we had it completed when they needed it. TELEFRANCE said, "C'est incroyable! Merci!"

Now we'd like to do something **PEIRCE-PHELPS, INC.** special for you.



800-523-4682. In Pennsylvania, call 215-879-7171.

Circle (15) on Reply Card www.americanradiohistorv.com



Flickering torch graphic used in 1980 Winter Olympics.

shapes could be generated, moved. enlarged or shrunk using more than 500 colors. Also, maps could be used and manipulated in ways never seen before, including having one state seem to grow by zooming out from the map and filling the screen. As Robert Siegenthaler. executive producer of News Specials said, "It was a whole new ball game."

Not satisfied with the quantum leap, engineering asked the production staff to present a wish list concerning the infant generator. They replied with such requests as shortening the time interval (18 seconds) between the actual command for grow-a-state and when it appeared on the screen. Also, they wanted a full-blown character generator to be incorporated, with more fonts and more size control than was available on existing units.

ABC Engineering and Dubner responded with the CBG-2, the present machine that uses 2-color display planes that may be merged. The modification gave the producers what they wanted, and more.



Black and white camera is used to digitize photos and art work used by the CBG.

During the development period, engineering showed the CBG to several people at ABC News and Sports, including Roger Goodman, director of Production Development, who saw the possibilities presented by this amazing machine. By chance, he was occupied with a major project-the 1980 Winter Olympics. At that time, the ABC staff had the creative talent and the opportunity offered by the special event to fully use the machine that engineering had placed in their hands. Many of you will remember seeing the flickering torch, the international flags that were instantly called up, and the ski jumping in which the takeoff speed and the distance jumped were displayed with immediate computations of where

that entry stood in the competition. The operators were amazed that the CBG could store 52 flags that could be punched up as fast as characters.

Goodman said. "Had we known in 1978 and 1980 what the Dubner (CBG) would do, we wouldn't have spent the half million dollars we did on film graphics. We could have done 90% of it on the Dubner."

Capability of the CBG

As previously mentioned, the CBG is a character generator and a real time animation device in which individual frames can be created and then played back in real time, up to 60 fields per second, creating the illusion of movement. Obviously, the more frames produced, the smoother and more sophisticated the animation. The myriad combinations make it possible to create graphics for almost any purpose. But what is more significant is the fact that major or minor changes can be effected at any time without reconstructing the entire graphic, as must be done with film animation.


This capability was clearly demon-



The system's flexibility was shown when "Kentucky" was misspelled and was corrected in only 40 minutes.

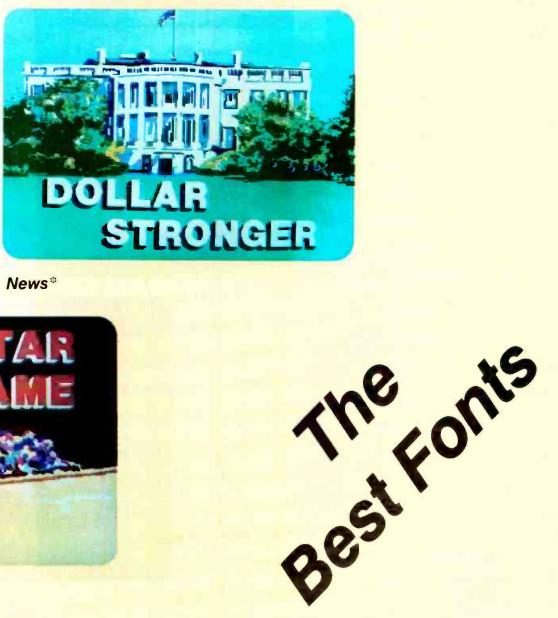


One line of the 525 lines of the video image can be isolated for graphic alteration.






Weathercaster ... Forecasting*



News*




orts*





391 CHIPETA WAY-RESEARCH PARK SALT LAKE CITY, UTAH 84108

801-581-5478 Circle (16) on Reply Card story.com *Actual Raster Photograph



THE \$250,000 CART MACHINE.

by Ray M. Kohfeld, President, Ramko Research

PhaseMaster, The industry's most advanced broadcast reproduction system.

From the beginning of the Phase-Master cart machine project more than two years ago, we were convinced there was an electronic solution to the problem of stereo phase stability. Consistent stereo reproduction and machine-tomachine compatability could be solved. We believed that for many crucial system parameters, performance could be achieved in a cart system that would meet or exceed the best reel-toreel machines.

What we didn't realize however, is that the development of the "ultimate" cart machine would cost over a quarter of a million dollars and take thousands of man-hours to accomplish. We finally achieved what we were after—no, what you were after—but not without some very trying times.

Early on, the goals were clear.

By employing leading-edge technology throughout each area of the tape system, we felt that the PhaseMaster could out-perform everything in the audio chain. Right on through the transmitter. The signal-to-noise, distortion and wow and flutter performance criteria had to rival reel-to-reel specs while retaining all the conveniences and benefits of the standard plastic tape cart. The major problems of tape skew and guidance had to be overcome in order to deliver a system which would, once and for all. take care of phase problems. This problem was judged by us to be absolutely critical for proper and consistent stereo reproduction. FM now, and AM just around the corner.

The final goal we set for ourselves was to design a cart system that offered automatic machine-to-machine compatability—an important benefit that to our knowledge no other reel-to-reel, cartridge machine or add-on processing system offers. We believe that it is a significant factor for the broadcaster to be able to pickup anyone's cart at random. record it on any PhaseMaster and then play it back on any PhaseMaster; the program material being precisely locked in-phase. Whatever the phasing of the original source, the signals will be automatically and faithfully reproduced. Ultimately, tape skew, chatter or even head misalignments would no longer be a problem.

Side-to-side stereo shift; holes in the mono mix or worse yet, reception; audio modulation due to tape chatter from the cart: major problems that we've lived with for years. You waste valuable time trying to get around it, cart manufacturers would like you to believe that it's solved in their carts, programming and management don't want to hear about it, and your audiences reach for the dial when your station doesn't sound good because of it.

To have introduced another cart ma-

chine that didn't solve all these persistent problems would have been negligent. To say the least, another mousetrap. As we've stated, the goals were clear from the onset, but not the solution(s).

Our attempts at phase correction: shortcuts aren't our way of doing things.

When we first looked at the problem, there existed only one other means of phase correction. This is an electromechanical approach which adjusts head alignment for each cart prior to the initial recording. Although this is certainly an improvement over what had existed (nothing), we felt it had many shortcomings. It can't correct phasing in real-time, the compatability factor is not high enough, it's overly complexsubject to breakdowns, and it adds valuable, additional time to a producer's already busy schedule of production.

What about stereo matrix?

Another approach which initially offered some technical promise at the outset was stereo matrixing. We went down this road early and discovered that a matrix system not only added unwanted electronic noise (something we were taking great pains to get rid-of) but it did very little to accomplish our goal of machine-to-machine compatibility. These fundamental drawbacks are inherent in this design approach and we eventually discarded it after many attempts to make it do things it just couldn't do.

Cross-correlation and signal injection: not the answers either.

After discarding the stereo matrix approach, we researched the viability of mixing timing signals onto the Left and Right audio tracks. This was closer to what we had in mind but detracted from the end result in that the audio had to be reprocessed which naturally degraded the high quality audio we were aiming for.

The third technique investigated was a cross correlation scheme that is essentially a form of probability theory with user adjustments. This also was eventually dismissed because of its inability to second-guess many complex waveforms and the necessity to readjust for various types of program material.

Although all of these approaches have some merit and have since shown up in the marketplace, the individual shortcomings were too much of a compromise of the promises to ourselves that we could do it better. Much better.

The answer! Perfect phase correction via the Q-track.

The elegantly simple and totally unique answer to the phase-stability problem came because of persistence and, at times, downright obstinence to not accept anything less than what we set out to achieve: picture perfect phase accuracy and stability—an ultimate, real-time correcting solution to the biggest problem the cart system serves up to every broadcaster.

The phasing (or more accurately, time base) correction system in the new PhaseMaster cart machines takes a sample of the upper (Left) audio channel, encodes it and then records it on the cue track without interference to any other information. Upon playback, the encoded signal is reconstructed and compared to its mate on the upper track so that we now have two identical signals to compare with each other. This has been the key. We are now able to compare apples to apples. Dissimilar information normally found in Left and Right audio is no longer a limiting factor. After these two identical signals are compared by a clever signature-determining circuit, a control signal is developed. Any time-base differences between these signals are applied via control signals to timing circuitry in both the Left and Right audio for correction. The result? Phase correction in real-time...measured in microseconds. The heads, the tape or both can be severely out-of-whack and the Phase-Master's phase compensating electronics don't care. The audio can be complex, sinousoidal or recorded only on one track.

You can record your program material on any PhaseMaster Record/Play machine and rest assured that it will reproduce exactly like the original source no matter it be across the hall or across the world.

Control instrumentation technology helped us find the solution and we're now preparing for patent application.

Compatability with your present system.

The new PhaseMaster also offers you compatability with all your present, previously recorded carts. An easy transition can be made at your own pace without having to rerecord your station's entire library. To state it simply. PhaseMaster now gives you a professional R/P system without the drawbacks you've grown accustomed to.

Last, but not least, the best mechanical design you've ever seen.

The deck is a 5/8" casting for stability, with a stainless steel cover plate for

wear-resistance and EMI shielding. A crystal-controlled D.C. servo motor insures timing accuracy to within $\pm 0.05\%$ and, practically no heat generation. The speeds are field selectable: 3%, 7%, and 15 ips.

Your carts are securely held in position by the edges to prevent distortion, using spring-loaded rollers. Insertion and withdrawal is smooth and positivefeeling. The machined head stack is rock stable, and we've included internal illumination for periodic inspections and maintenance. There are no microswitches to break or jam-and never any start-up wow because the motor is started by an optical sensor as you begin to insert the cart. To keep damaging heat away from the tape, the capstan is ceramic. And bearings have a longer life because the motor doesn't need to run continuously due to the cart sensing design and the ability of the motor to reach full speed by the time the cart is fully inserted. The pinch roller is engaged by an adjustable air-damped solenoid with a teflon coated plunger for fricton-free, quiet operation.

On the PhaseMaster R/P machine you get front panel switch selectable inputs; integral diagnostics for faster, easier maintenance; three cue tones are standard. An automatic 4½ digit timer is standard. Left/Right audio plus phase analysis solid-state meters, motor "outof-speed" and "already played" indicators are standard, too.

With the kind of performance we didn't compromise.

We've set new standards for wow and flutter: .04-.07%. The amplifier's signalto-noise is -65dB utilizing dynamic noise reduction without companding or expansion. Frequency Response is $\pm 1.0dB$. And, of course, there's balanced I/O's and a $\pm 25dBm$ output capability.

It's been worth the wait.

We call it the \$250,000.00 cart machine. That's what we invested on our bottom line to engineer a system that you can have for less than \$1,400.00.*


Call us collect at (916) 635-3600 or contact your Ramko sales rep for more information and a schedule of when you can have a free, two week trial of PhaseMaster—the industry's most advanced broadcast reproduction system.

*PhaseMaster playback machine. Prices subject to change without notice.

Engineered For Your Bottom Line.

BANKO

See us at NAB, booth 1909. © Ramko 1982 Ramko Research, 11355-A Folsom Blvd., Rancho Cordova, California 95670 (916) 635-3600 Circle (17) on Reply Card



Operator Mark Bernardo changes discs in the equipment rack of one of ABC's 10 CBGs.

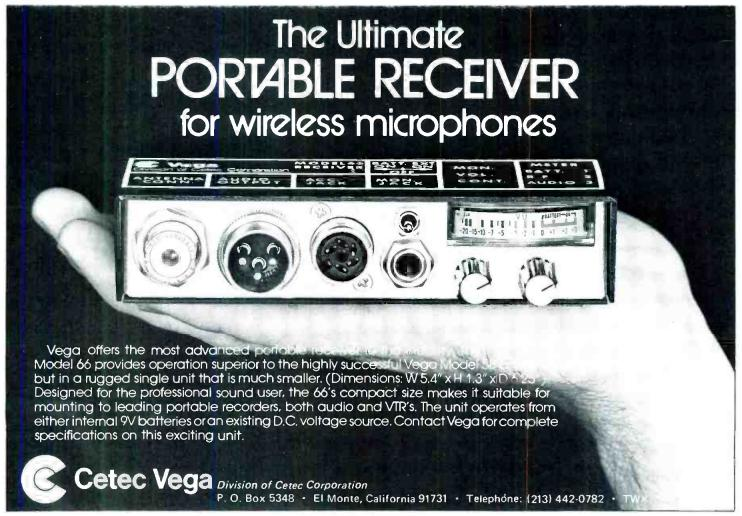
strated when CBG operator Mark Bernardo received a drawing from the Kentucky Derby outlining the clubhouse that framed the words "Kentucky Derby." After digitizing the drawing, coloring it and composing the promo spot, he realized that Kentucky had been misspelled as "Kentucy." With other systems, the work would have been scrapped and the drawing returned to the artist for correction, because the characters were stylized (not an available type face) and fit perfectly in the roof portion of the drawing.

Using the available programs of the

CBC, Bernardo was able to take the capital "K" in the word Kentucky, shrink it down, move the "c" and the "y" apart and electronically move the new "k" into its proper place. Then he was able to create additional portions of the roof on either side of the apex, open up the roof line and insert the new pieces. This process took 40 minutes.

In addition to the more than 200 type fonts available in the CBG, the operator is able to create any new font and place it into memory. Not only can the characters be popped on, but words also can be written across the screen as if a hand were writing. Photos and drawings placed under the black and white camera are digitized and appear on the screen. They can then be colored using combinations available from the CBG's pallet of colors.

Originally. 512 colors were available as opposed to the 64 on previous graphic generators used at ABC. Soon more than 4000 will be available. With the CBG, up to 64 colors can be used on one character or item in the picture, whereas only two coud have been used before. Anyone who has ever tried to color a face, with its numerous shades of flesh color, or tried to create the effect of colors gradually changing (for example. from



Circle (18) on Reply Card

THE MOST ADVANCED CHARACTER GENERATOR ISN'T JUST A CHARACTER GENERATOR!

The Dubner CBG is a fullfunctioned character generator with features you won't find anywhere else — like diagonal typing, colored edges and 3-D, two-color drop shadows.

But it's also a background generatori its background capability allows complete control of *every* dot in *every* line.



Animated logo: Beginning with a single image, a complete, multi-colored logo design unfolds on the screen.

You can choose from over 500 colors to create pictures of startling complexity and beauty — and recall them in a fraction of a second!

You can play back a sequence of pictures at up to 30 framesper-second and — without leaving your studio — produce animations that rival the most expensive post-production results. The CBG has proven its superior performance on many of the ABC-TV Network's productions, including *Wide World of Sports* and 20/20. You've seen the CBG's maps and vote boards on ABC's coverage of the most recent national elections, and the colorful flag displays the CBG created for the Winter Olympics in Lake Placid.

But that's not the end of the CBG's possibilities. It was designed to be expandable without hardware modifications. New effects and enhancements are constantly being developed which can be incorporated into your CBG by simply changing its program disk.



"Cut and Paste": Various images can be enlarged, reduced, repositioned, overlayed and recolored to produce complex graphics.

So, if you're in the market for an advanced character generator, why not get one that's a background generator as well, for about the same price! Check out the Dubner Character/ Background Generator, today!



Growing Images: On a static background, a new image grows and zooms forward, overlaying the original image.



Fort Lee, N.J. 07024 (201) 592-6500



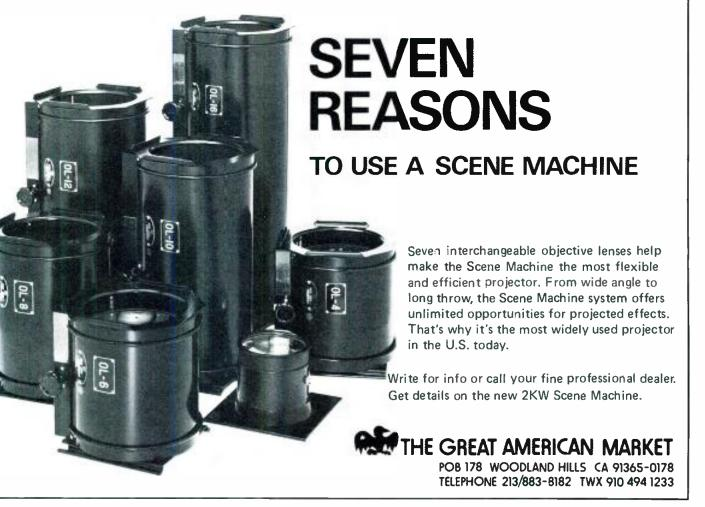
Syringe graphic series shows droplets changing into letters spelling the title of a 20/20 story.

purple to red to orange to yellow), knows that the availability of thousands of shades is not an extravagance, but a necessity.

Another feature of the CBG is the capability to isolate any one of the 525 lines. The cursor can be extended to span any one of the 525 lines, however the first 40 scan lines are not part of the usable screen area. Each scan line is 1024 pixels (picture elements) across, and any pair of these horizontal dots can be specified and altered. Producers can now sit with the operator, view the graphics created and make alterations with ease. For example, if the producer thinks that the characters of one word should be three lines taller, it can be accomplished with the push of a button.

Straight lines can be made to instantly appear by placing two dots where you wish the line to begin and end. A curve will result by adding a third dot above, below or to the side of the first two. Any geometric figure can quickly be created by defining the corner dots.

Items from two different pieces of art can be woven together to make one picture. That in turn can be woven with parts of a third, etc, until one graphic is made using pieces from dozens of sources. With the electronic drawing board, the operator can take the stylus provided and trace around one element of a picture, such as one face in a crowd scene, and drop out everything else, leaving only that one




Circle (20) on Reply Card


THE GUY WHO SAID "MONEY ISN'T EVERYTHING" PROBABLY DIDN'T HAVE YOUR JOB.

He probably didn't have a Marquee-2000 either. The Marquee-2000 Video Production Generator from BEI gives you an impressive list of standard features for only \$26,500. Call toll free 1-800-255-6226 for more details on the Marquee-2000.



Lin Kansas 913-764-1900 TWX 910-749-6401 Circle (21) on Reply Card









An animated sequence displays oil leaking out of a tanker. Oil leaks slowly out of the ship's hold while the words "Fumes & 0_2 " are superimposed on the tanker. The sequence ends with a small explosion that starts in the hold and zooms out to fill the screen, destroying the tanker.

Videographics

face. All types of freehand drawing can be done directly on the screen using the stylus.

Program graphics at ABC

The following are some concrete examples of how the CBG has been used to create the graphics that have given ABC its distinctive new look. 20/20

Each Monday when Donna Bedross, production assistant to Jan Rifkinson, producer/director of ABC News' weekly program 20/20, sits down to plan out the animated graphics that will be used for the opening teaser describing what subjects are to be covered that week, she reminds herself of Rifkinson's advice. "The overall objective of the graphics is to make the story clear to the viewer," he had said. "Try to design it so that a hearing-impaired person, who could only see the graphic, could understand the story." The crisp. bold, clean look of the 20/20 graphics reflects this attitude. Bedross has a better grasp of the capability of the CBG than most production assistants. because she used to be a CBG operator.

In describing the process of evolution for each week's graphics, Bedross tells how, after being given the list of the week's stories, she sits down at the CBG and tries a lot of different things. Because Rifkinson has a monitor that allows him to keep tabs on her work, he often phones her to make comments. She calls on the art department for existing graphics, uses UPI and AP photos and drawings, recalls parts of previous graphics from stored discs, takes items from books or does freehand drawings herself and then fashions portions of the graphics using the CBG programs to obtain a final sequence.

By Tuesday afternoon, she has created the five seconds of animation needed for the introduction of each of the four stories to be aired, plus any graphics needed for use in the individual segments.

Sitting at the keyboard reviewing her ideas with Rifkinson, she can make changes in any part of the graphic or she can update any fastchanging story right up to air time.

One of her most imaginative CBG animations was a syringe that, using plunger pressure, spills droplets one at a time that change into letters spelling the title of the 20/20 story about illegal drugs.

Another, concerning the danger of tanker oil spills, was an animated sequence depicting oil slowly leaking out of the ship's hold while the words



A graphic piano provided an introduction for a story on Liberace. Its keys appeared to move, an effect created by using a series of frames featuring the piano, darkening various keys, then playing the sequence back in real time.







With the system, names and titles can be made to zoom out in a straight line, or in a curve leaving streaks, or in a trail of smaller images behind, and buildings can be built on screen.

resolution. Superb colorimetry.

For a fast start, no other studio camera comes close to the HK-312. It comes air ready. Just unpack it and it'll give you superior performance the first time. And, it'll keep working. The HK-312 helped establish Ikegami's reputation for legendary reliability.

The HK-312 is also an extremely stable camera that doesn't require time consuming adjust-ment. Add the optional Emmy Award winning computer setup and you can trim your daily checkout time even more—to less than a minute. Computer setup that has already proven itself at many leading stations.

The HK-312 includes all the essentials for superior picture quality and performance. High

Plus an excellent signal-to-noise ratio. And with Ikegami Triax, you can extend the normal 600 meter cable length to 1500 meters with no compromise in picture quality.

One simple demonstration will show you why so many networks and leading independents are con-vinced that the HK-312 is the finest studio camera. To get started, contact Ikegami.

HK-312

Ikegami Electronics (USA) Inc., 37 Brook Avenue, Maywood, NJ 07607; (201) 368-9171 Northeast: (201) 368-9171 Uest Coast: (213) 534-0050 Southwest: (713) 445-0100 Southeast: (912) 924-0061 Canada; (201) 368-9179

Circle (22) on Reply Card



Protect yourself against the high cost of static

Electrostatic discharge, in addition to causing problems like the one above, can damage delicate electronic control and logic circuits. It takes so little voltage that you might not even feel the spark.

As little as 500 volts can send erroneous data, alter "memry", write incorrect data on a disk, or cause printers to run wild, throwing paper into the room. All of which means expensive service calls and even more expensive system down time.

Only 500 volts, yet you can easily generate over 12.000 volts of static charge just walking across a carpet. Even on a vinyl floor, 4000 volts is not uncommon.

The solution is simple

3M Brand Static Control Floor Mats can create an inexpensive "island of protection" around your delicate electronic equipment, harmlessly draining the static charge from operators and other personnel

For as little as the cost of a single static-related service call, you can say goodbye to all these problems.

3M Brand Static Control Floor Mats come in hard mats for easy movement of castered chairs, and soft mats for comfortable standing.

For information about how you can purchase 3M Static Control Floor Mats, call toll free

1-800-328-1300

(In Minnesota, call collect 612-736-9625.) Ask for the Data Recording Products Division.

3M Hears You...



Circle (23) on Reply Card 26 Broadcast Engineering February 1982

Videographics

"FUMES & O_2 " were superimposed on the tanker. It ended with a small explosion that started in the hold and zoomed out to fill the screen, destroying the tanker.

CBG graphics can be used as a matte into which live video is keyed, as was done with the introduction for a story on Liberace. A graphic piano complete with moving keys was used as a frame in which Liberace was seen playing on a nightclub stage. To make the keys appear to move, a series of frames were created, using the same graphic piano but darkening various keys. When played back in real time, alternating groups of keys appeared to be depressed.

Names and titles can be made to zoom out dramatically in a straight line, or in a curve leaving streaks. or in a trail of smaller images behind, and buildings can be built on screen.

Similar to the way in which an interesting magazine cover entices potential readers to delve into the contents, so do these introductory graphics that arouse the interest of viewers, keeping them tuned to 20/20.

Sports

Those watching the 1981 Kentucky Derby, or the related promotions during the preceding weeks, probably thought they were seeing film animation when they saw a cartoon horse and rider gallop across the screen. Actually this animated sequence was produced by digitizing seven different black and white drawings of a horse and rider in seven different galloping positions, coloring the individual parts of the image and playing all seven back in real time. making the horse seem to gallop across the screen with the jockey bouncing in the saddle. The CBG allowed the operator to select the playback speed and the size of the horse on the screen. This sequence was often matted over the live image of Churchill Downs.



Graphic scoreboard displays updated scores.









A seasonal promotion features a character named *Hambo* (he was first used to promote the Hambletonian Stakes harness race), who saws his way out of a pumpkin, releasing a bat carrying the ABC logo.

CONRAC

INNER VIEW 3: A closer look at Conrac Monitors

Comb Filter Separator: Resolution Solution at 3.58 MHz.

Conrac's Comb Filter Separator delivers the high resolution needed for today's high performance camera and taping equipment. It removes color information from the composite video signal without the luminance loss in the 3.58 MHz region produced by notch filters.

Conrac's Comb Filter takes advantage of spectrum interweaving to separate luminance from chroma, without reducing luminance bandwidth.

But the best part of Conrac's Comb Filter is that it gives you this improved picture clarity

without the drawback of conventional comb filters. Because, unlike conventional comb filters which exhibit heavy dot patterns in the luminance path, Conrac utilizes non-linear techniques to virtually eliminate these patterns around vertical and horizontal transitions.

Conrac Quality: Computer-controlled for the 80's.

The implementation of a failure analysis documentation system has become an essential new tool in

ADDER


AUTOMATIC DOT

SUPPRESS LOGIC

3:58 MHz TRAP

COMPOSITE -VIDEO INPUT

1H, D.L.



 Multiburst test signal with conventional bandpass and notch luminance/chrominance separator.

INVERTER

the quality factor. This system provides the capability of daily test analysis from four different product test and inspection areas. The net results are improvements in product quality and long term reliability.

Conrac Technology: Over 30 years of leadership.

Conrac's track record of technical innovations stretches back nearly three decades; and what we've learned since then goes into every monitor we make today. That is important to you because the more technology we pack into each monitor, the more performance you will receive from it.

Comb filter separator and computer-controlled



2. Multiburst test signal with Conrac's Comb Filter luminance/ chrominance separator.

VIDEO

PROCESSOR

quality are just two ways Conrac technology can save you time and money.

For the complete inner view of Conrac technology, call or write us today. Conrac Division, Conrac Corporation, 600 North Rimsdale Avenue, Covina, California 91722, Telephone (213) 966-3511, Telex: 67-0437.

Circle (24) on Reply Card

1. Luminance resolution using the conventional notch/filter separator.

8. Luminance resolution using the comb filter separator.

Residual dot patterns virtually eliminated, using dot suppression technique.

Split screen comparison of CRT display, with and without comb filter


Quality you can take for granted.



Orbits of the shuttle matted over the topographical map.



The next event graphic displays the shuttle and defines the present maneuver.



David Kelley, special events production assistant, holds a map supplied by NASA depicting all 84 orbits that had to be individually programmed into the CBG for the space shuttle graphics.

One use that ABC Sports makes of the CBG is for its NCAA scoreboard show where a computer helps organize all the team names and all the scores that are then transmitted to the CBG. The result is the familiar graphic scoreboard that displays the updated scores.

At the Indy 500, the CBG was used for the time trials. Each of the four times the car went around the track, the lap times were instantly compiled and converted into miles per hour and added to the graphic display on the screen.

The seasonal promotion during Halloween featured a character (affectionately referred to at ABC as Hambo because he was first used to promote the Hambletonian Stakes harness race) that sawed his way out of a pumpkin, releasing a bat carrying the ABC logo.

Special events

The two 1981 space shuttles provided opportunity to showcase the ingenuity of the programmers and the



Orbits of space shuttle being programmed using the 16 different orientations of the spacecraft.

efficiency of the CBG.

David Kelley, special events production assistant, recalls how he and Bernardo programmed all 82 orbits of the space craft. When you consider that a world map had to be broken up into three sections, and that the craft had to be pictured in 16 different positions to show it traveling across the screen in its orbit, you end up with 3936 individual frames to be programmed. It took about 200 hours of programming to give ABC the capability to pull up the exact position above the earth of the orbitor at any moment during the mission.

ABC was also the only network to offer complete graphic information concerning the next event, thanks to the CBG. A specially designed graphic displayed the orbitor and defined the present maneuver while two different clocks counted down the time until the next event and showed the mission elapsed time. The CBG can simultaneously count five clocks up or down.

According to Siegenthaler, the most demanding event, graphically, is election coverage. "It's a numbers game where we must do whatever we can to show who's winning," he said. "It's hard to overdo graphics in an election. The boxes and the colors are used to channel the eye. Graphics are only good if they deliver. And, we have to be able to call up and display information fast. Anything that takes over two seconds is too long."

The 1980 election coverage by ABC was a cornucopia of graphics inter-

Think of us as your mike expert.



The 635A – Perfect design from the start

The Electro-Voice 635A is probably the most widely used broadcast microphone currently available. Yet it was introduced back in 1967! There are microphone companies that haven't been around as long as the 635A! What makes a microphone continue to be the broadcasters' favorite after 15 years in the field?

The 635A was designed to be used anywhere. Its screw-machined steel case and mechanically nested parts set standards for durability and ruggedness that the competition still strives for. It was the first omnidirectional microphone designed to have a shaped, rather than flat. frequency response. A rolled off

bass response combined with a slightly rising high end make it perfect for vocal reproduction. And it was the first microphone of its type to feature an elastomer encased head capsule for reduced handling noise and additional protection from severe mechanical shock.

Despite all the technological advances in the broadcast, recording and sound reinforcement industries, the 635A continues to be the "audio man's screwdriver" - a microphone tool that can be used anytime, anywhere, for almost anything. When a product is designed right to start with, there's no need for it to become obsolete. All Electro-Voice professional microphones are designed with the same goal in mind. That's why people think of Electro-Voice as their microphone expert.



600 Cecil Street, Buchanan, Michigan 49107 In Canada

Electro-Voice Div of Guiton Industries (Canada) Ltd 345 Herbert St. Gananoque Ontario K7G 2V1 Circle (25) on Reply Card



Graphic used by ABC during the 1980 election coverage showed percentage of precincts reporting, the number of votes each candidate had received, and the percentage split.

twined with constantly changing computerized statistics supplied to the CBG. The most frequently displayed graphic exhibited the percentage of precincts reporting, the number of votes each candidate had received, and the percentage split. A unique

Reading this ad may solve your next audio problem

Solving audio problems is a daily requirement for the professional. Often, the solution requires the use of accurate test instruments, with a high degree of reliability.

The Spectra Sonics Model 510 Bandpass Filter and the Model 802 Signal Generator are the answer to your service requirements, permanent or portable. The battery powered units are accurate, reliable, compact, affordable, and easy to use.

feature of this graphic was that the faces of the candidates-Reagan. Carter and Anderson-appeared next to their totals. These were not real photos keyed in but images that were digitized by the CBG and woven into the graphic. The CBG alone was used

to generate this unusual box.

The digitized images, which could be moved as characters to any position, also appeared on other boxessuch as the voter poll where bars grew on the screen.

The growing states that, in 1978, had required 18 seconds to respond to command, took less than two seconds. Extensive use was made of this animation effect, as was the logo used for the promos and the actual coverage-the 80 vote. The words of this animated logo seemed to come together from hundreds of random pieces and from the phrase around a big red check mark.

Even the correspondents were framed by spectacular graphics, making the entire election coverage more graphically pleasing.

Hardware overview

The CBG-2 system includes an operator's keyboard, an operator's black and white monitor, two color monitors and an equipment rack, but the keyboard and monitors can be remote.

The keyboard of the CBG is similar to that of any character generator, but with many additional special purpose buttons. The black and white monitor displays the status of the CBG. relevant messages and diagnostic messages. One of the two color



Circle (26) on Reply Card

BARCO's new series Master Control Monitors:tailored to your needs

CTVM 3 Colour monitors.

In order to satisfy the variety of monitor applications the CTVM 3 series allows you to choose your colour monitor corresponding exactly to your specific wishes regarding screen size, CRT type, resolution, special facilities, decoders and mechanical construction.

- Screen sizes: 37 cm (15") or 51 cm (20") screen.

- Cathode ray tubes: delta gun shadow mask CRT or slot mask CRT.

Resolution (for delta gun): Standard, semi high or high resolution.
Versions:

The A version incorporates special facilities such as pulse cross mode, notch filter, split screen, RGB switches, RGBS output, R-Y and B-Y output.

B version: without special facilities. - Decoders: with an optional set of decoder printed circuit boards plugged in, the CTVM 3 accepts composite NTSC; PAL or SECAM signals (Combfilter or aperture correction optional on NTSC version). - Mechanical construction: conversion from cabinet to rack, VTR bridge, inwall or ceiling mounting is easily accomplished without dismantling the monitor through the optional special mounting kit.

TVM 3 monochrome monitors.

The BARCO professional monochrome monitors are measuring instruments for use in broadcasting, industrial and educational applications where quality and reliability are most required.

Facilities to be essential including colour subcarrier filter, pulse cross, size switch, remote control, internal/external sync. offer broadcast-oriented operating features and controls. As regards to the CRT a choice is offered between WA (6500°K illuminant D) and W (9.300°K) phosphors. Screen size and mechanical construction can be chosen as with the colour monitors.

ROHDE & SCHWARZ SALES CO. (U.S.A.) INC.

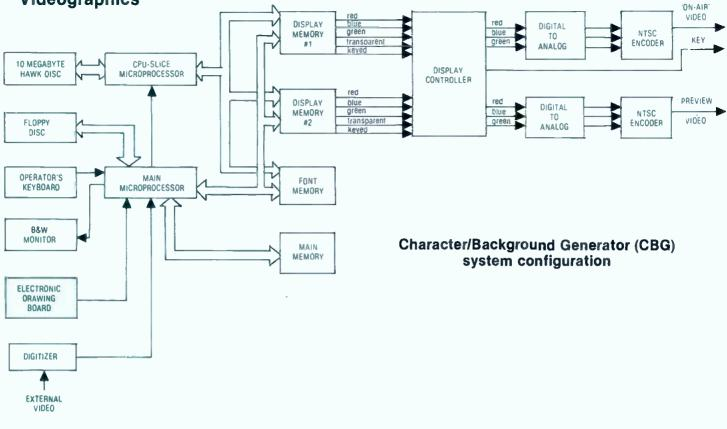
14, Gloria Lane, Fairfield, NJ 07006 Phone: (201) 575-0750 Telex: 133310

Sole representative for Barco Professional Video Systems Dep. in the United States.









The Character/Background Generator (CBG) is a microprocessorbased system designed to allow complete, flexible software control of the generation and display of broadcastquality color graphics. The accompanying block diagram shows the major elements of the system.

At the heart of the CBG is the main microprocessor. It is an Intel 8080-based 8-bit general purpose computer. In fact, with its 48k memory, keyboard, floppy discs, and black-and-white character display, it differs little from a typical home computer. The similarity ends there, for much of the CBG hardware is specialized.

The simplest element is font memory. This is a 64kbyte scratch pad memory critical for using the system as a character generator. Permanent storage of character data is on the Hawk disc drive. To speed message processing, selected fonts are read from the disc into font memory. Character data can then be rapidly transferred into the display memories as needed.

Considerably more complex are the two display memories where video pictures are built. Images are represented in run-length encoding, so that a 2-byte element specifies both the color and length of a line segment. This scheme, though awkward to manage from a software standpoint, pays dividends in memory usage. The efficiency of runlength encoding allows many

reasonably complex images to be

Technical aspects of the CBG

stored in each of the two 64kbyte display memories.

Color information is specified in a similar fashion. The run-length element contains only a color number. This number (zero through 63) indicates which color value in the 64position color palette is to be used. Each color can have eight different levels each of red, blue and green - a total of 512 possible colors. In addition, any color can be specified as being transparent and/or keyed.

The digital RGB levels from each display memory are sent to the display controller. The display controller routes the data from either memory to either or both of the video outputs. In addition, both planes can be sent to an output, with one or the other specified as the foreground. The background plane will be seen through any transparent colors on the foreground.

The equipment has the capability of rapid image switching. This led to the early development of simple animation. The early CBGs, however, were equipped only with floppy discs with small capacity and low speed that frustrated more sophisticated animation efforts. These restrictions were mainly swept away with the addition of the 10Mbyte Hawk disc and its high speed CPU-slice controller. Images can be read from the disc into display memory at a rapid enough rate to allow animations limited only by the total capacity of the disc, a limit of several minutes worth of fairly complex images. Display speed is increased by double-buffering the input in the two display memories: while the images in one memory are displayed, the other is filled with the next set.

The 2901-based CPU-slice microprocessor that is used to interface the Hawk disc has enhanced the CBG's capabilities. As can be seen from the diagram, it can access both display memories and the font memory, and is not limited to disc transfers. Although it is difficult to program, its tremendous operating speed makes the effort worthwhile.

The capabilities of the CBG system include a built-in digitizer. Any NTSC video signal can be converted to a run-length encoded digital image in a matter of seconds. The software can then be used to colorize and manipulate the image into many other forms. An electronic tablet is also part of the CBG. This device, which accurately measures the position of a pointer on a flat surface. enables the operator to paint on the TV screen. It can also be used to draw new pictures, or change old ones.

The CBG was designed as a general purpose computer with specialized hardware added for video display generation. This hardware was designed to allow the software to control the video image in the most effective manner.

Pick a number from 9 to 52!

You've just chosen the ideal DC voltage to phantom-power these new ATM electret microphones.

ATM11R

ATMIOR

ATM31R

ATM91R

1756/1

Introducing four "universal" phantom-powered electret microphones. Designed to work from external power, internal regulation automatically handles any voltage from 9 to 52 VDC without adapters, switches, or rewiring. Just plug in and enjoy. With current drain a mere 0.3 mA at 9 volts (4 mA at 12-52V) a 9V battery lasts thousands of hours, not just the 60 or 70 hours typical of other mikes.

When your power supply isn't available, or isn't enough, use ours. The new AT8501 Dual Battery Supply holds two 9V batteries. One to use, and one in reserve. Instant switchover and test LED eliminates guesswork. And spares are as near as the closest shopping center. Neat!

But convenience and versatility are just two of the advantages of the new ATM models. All-new electronics provide plenty of headroom inside the microphone with no more than 1% THD even when used in acoustic fields of 141 dB SPL. Which sets new standards for clean sound even close-up to big brass or inside a powerful drum kit.

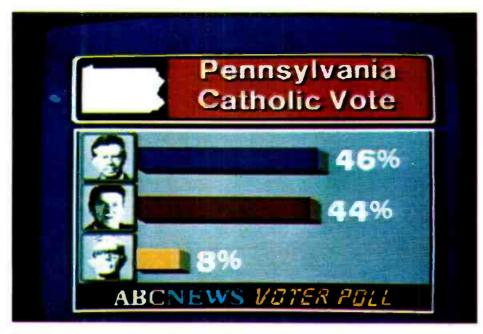
AT8501

And the sound you hear is wide-range and *musical*. Presence without peaks. Highs to 20.000 Hz but without a raspy "edge." Yet despite their responsiveness, these new ATM microphones have the "Road Tough" reliability proved so often on stage and in the studio.

Before you add another microphone, compare our sound, our convenience, our reliability, and our cost. Write for literature and list of nearby ATM microphone specialists. Get great sound. .right from the start! AUDIO_TECHNICA U.S., INC., 1221 Commerce Drive, Stow, Ohio 44224. (216) 686-2600.

Circle (28) on Reply Card

audio technica.



The voter poll graphic shows bars growing across the screen.





Graphics showing the "growing states" capability of the ABC system.



Graphic used as a logo during the 1980 election coverage.



During the 1980 election coverage, even the ABC correspondents were framed by graphics.

monitors is a preview monitor that displays the cursor and has safe zone lines while the other color monitor is an on-air monitor.

The equipment rack, the heart of the CBG, houses the microprocessor. memory boards, disc controllers. A/D and D/A converters, two encoders, sync generator and power supplies. A CDC/Hawk Disc Drive is mounted on the bottom of the rack and has one fixed platter and one removable platter.

The Control Data Corporation (CDC) Single Platter Disc holds five to 20 seconds of animation. depending on the complexity of the pictures. Up to 9999 text messages can be put on one of the high speed discs, or up to 500 pictures. Floppy discs can be used but are not necessary.

Several different programs are used in the CBG, each of which is named after the programmer who devised it. One program is called "Take it away Keith." Humorous retorts from the computer-such as "Huh?" when an operator makes an error-are typical.

Reaction to the CBG

The ABC management is pleased with the results obtained from the use of the CBG. It has been nine years since the 1972 elections when it was agreed to use a computer only if the mechanical solari boards were kept on full standby. That skepticism has now vanished and has been replaced with support and increased demands for more electronic graphics.

Today there is no doubt that the production operations people at ABC delight in this machine. Watching operators' hands fly across the keyboard and listening to their exclamations when it all comes together gives understanding to the words of Verne Pointer, vice president of Engineering, when he said, "The Character/Background Generator (CBG) is perhaps the most creative tool that we have placed in the hands of the artist and operator for a new and different look on the air since the introduction of the color slow-motion recorder in 1967."

ABC Engineering will be the first to tell you that there were many birth pains for the CBG. Aside from the many equipment problems involved in developing the hardware and the software there were also people problems. A new type of art work was required from the artists for the most effective digitizing. Producers and production assistants had to be oriented and convinced to replace old methods with the CBG. Operators had to be trained. But it was exciting and interesting-even when ABC had to send the New York State Police after one of the Dubner programmers during the Olympics. He had come to check out the units at Lake Placid. After he left to drive home one started acting up; but the police found him and turned him around.

The TV industry has indicated it is pleased with the CBG by honoring ABC with various awards such as the Gold Medal in the International Film and TV Festival in New York. Amy Sacks. director of Promotion and Program Development at ABC Sports, won this medal for her Hambletonian Stakes campaign created on the CBG that introduced the Hambo cartoon character.

Bill Carter. in his article that appeared in the Baltimore Sun, compared ABC's coverage of the space shuttle with that of the other networks.

"ABC's approach is so much more visual, so much more innovative, so much more production oriented. While others were giving America views of boring-looking people sitting at desks in space control in Houston. ABC was pumping up 3-color graphics that included the name for the next event, when it would take place and a running clock counting down to that time. That coverage can't be dismissed as pyrotechnics. It was exceptional television. It was better television."

And what does the future hold for the CBG? According to Roger Goodman, who is responsible for the graphic look of ABC News and Sports. "We haven't even scratched the surface of the capability of this machine or the ideas of the programmers. Believe me, it's going to be spectacular."



EINAGE Imagine, an incredibly versatile disc recorder which can animate, store stills, and record and playback in real time (30 frames per second) to single frame. Or, at the touch of a button, 24 frames per second for film transfer. Add to this full random access, with preview, of up to 500 images on line and the ability to pre-set 64 locations, standard serial digital interface, and a built-in frame by frame editing/ animation previewer.
□ That's Arvin/Echo's total production tool: The Image Maker. Whether your

requirement is to store still frames, produce exciting animation sequences or preprogrammed motion loops from 16 frames (or less) to 500 frames, this high band color recorder is capable of delivering direct or processed video. Rugged, reliable and portable, The Image Maker is the only


real time random access recorder which doesn't break the bank. Remember, Arvin/Echo has more video disc recorders operating in the broadcast field than any other manufacturer. Based on this unique experience, we have built The Image Maker to meet the rapidly changing challenges of the professional television industry. Its potential is limited only by your imagination.





Echo Science Corporation 485 E. Middlefield Road, Mountain View, California 94043 Telephone: (415) 961-7145, TWN: (910) 379-6499

Circle (29) on Reply Card



KRON-TV in San Francisco said it is the first TV station on the West Coast with an operational digital videographics system. The system, operated here by staff artist Norman Leong, provides the station's news and programming departments with tremendous flexibility, speed and creativity in its videographics, as well as limited animation.

Digital videographics at KRON-TV

By the KRON staff

Since the first image created on our digital videographics system (from Aurora Systems) sprang to life on KRON-TV-s Live on 4 at 4 newscast slightly more than nine months ago, our station's artists and producers have been discovering some of its uses and have realized that they have only scratched the surface of its capabilities.

Our San Francisco NBC affiliate, locally owned by Chronicle Broadcasting Company, is the first TV station in the country to be equipped with the sophisticated videographics and animation system, designed by Dr. Richard Shoup, president of Aurora Systems in San Francisco.

The all-digital system includes im-

age processing electronics. a central processor, disc storage units, the electronic pen and tablet, two RGB highresolution color monitors (one for the menu, the other a display canvas), and an NTSC monitor. The output from the system is standard NTSC compatible video. KRON's system configuration also features a display unit in the control room that allows simultaneous call-up of stored graphics for on-air use while other materials are being created at a design station in the graphics department.

This videographics system allows graphic artists, with a minimum of special training, to create a wide variety of images and animated effects in real time. Using only the pen, the artist can paint directly into the video image, edit and change the picture. colors and sizes. The system's speed and flexibility are valuable to KRON, because the station leads the market in airtime allotted to live local news. Its debut coincided with the premiere of Live on 4 at 4, which brought the station's local news to more than three hours per day.

According to Mike Ferring, KRON news director, "The Aurora system helps us produce sophisticated, lastminute graphics for our expanded newscasts. There's a snap and a sharpness to that straight-on-to-the-screen computer graphics image that's just beautiful. When we add animation, it delivers even more to the newscast and to the explanation of news stories."

Freelance artist Dave Patton said, "Our system allows an artist to create almost instantaneous graphics for late-breaking stories. On occasions when no film or video is available, a news producer no longer has to settle for talking heads. The story can often be demonstrated with animation."

Development and start-up

The idea for this special system was first presented to KRON by Ziggy

The color graphics appearing in this article were designed on the KRON system. Dave Patton, freelance artist, took photographs of the graphics using a Dunn Instrument Camera.



www.americanradiohistory.com

Superior reproduction. And it shows.

Maxell 3/4" U-Matic videocassettes have certain advantages that have made them the choice of professional users everywhere. Our specs will support our claims to superiority, but one picture is worth a thousand specs, so we invite you to see for yourself the superior chroma response, high resolution, exceptional picture clarity, image stability and low chroma noise that our tapes provide, even in slow motion or still-frame modes.


Maxell brings you as close to original picture clarity as you can get. Every time. And to make sure you also get the full advantage of our tape, we house it in our own high-precision cassette shells that will stand up to the roughest treatment and repeated playback. The internal mechanism is carefully designed to make tape travel in both directions smooth and dependable at any speed. And there's another distinct advantage you get with every Maxell U-Matic videocassette -- quality control. There are no stricter standards in the industry, so you are assured of the same high-quality performance from one videocassette to another, without exception.

To discover more about Maxell's professional advantages, call one of our Regional Sales Offices: Eastern Office, Moonachie, NJ (201) 440-8020 ■ Midwestern Office ■ Western Office, Los Gatos, CA (408) 395-1998, Des Plaines, IL (312) 296-1010.



The Professional Advantage

Maxell Corporation of America 60 Oxford Drive, Moonachie, NJ 07074 Circle (30) on Reply Card Stone, special projects producer. He introduced the station to Dr. Shoup, who had developed an early prototype at Xerox Laboratories. As Ron Near, production manager said, "We saw



The Medfly life cycle was animated.

the opportunity to get in on the ground floor of a new piece of TV technology. While the basic system was being designed, our staff artists were sitting down with the computer programmers to develop the operational capabilities of the machine."

The system was installed at KRON under a co-development agreement enabling Channel 4's production and engineering personnel to evaluate its capabilities. After four months of experimentation within the facility, the system went on-line at KRON.

The system offers great latitude of artistic styles and almost unlimited variety of on-air graphics. The main emphasis has been news graphics, not only because of the amount of graphics necessary, but because of the need for speed. The system's speed and limited animation have allowed the station to come up with dynamic, informative news graphics well before the competition could.

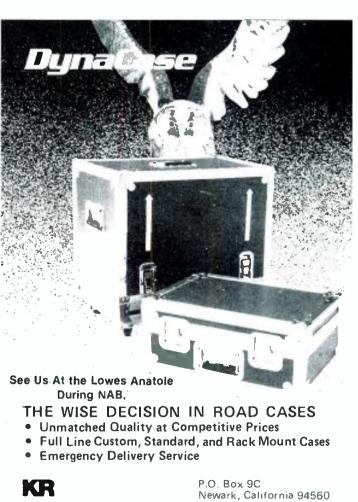
One of the system's most valuable applications surrounded the coverage of the Medfly infestation in the Bay Area. The system was used to animate the Medfly life cycle, using a colorful cross section of a peach. Three flies bored into the fruit to deposit their eggs. Maggots left the fruit, entered the soil and the adult flies emerged. Electronically designed maps illustrated the spread of the infestation and designated the quarantined and spraying areas with flashing lights.

Animation was also used to depict the effect of the air traffic controllers' strike, illustrating the complex traffic patterns over the Bay Area with aircraft animation. Other uses illustrated the recent Libvan air incident using a relief map and exploding planes, the eruption of Mount Etna in Italy, the spread of a Napa Valley fire, and the expansion of California off-shore oil drilling for a special Target 4 report.

Norman Leong, graphic artist, whose working day has been revolutionized by the system, had no previous computer experience. Still, he found the system easy to learn. Those who watch him demonstrate the system are amazed at his speed and dexterity. He said that the main problem was that everyone in the station wanted to use it, and there were limited hours in the day.

Warren Lamm, another graphic artist who has, at least in part, traded

VICTOR DUNCAN VIDEO Designed to meet your equipment needs ENG CAMERAS RENTALS SALES EFP SERVICE EPP TEST ACCESSORIES CHICAGO FD ENT ELECTRICAL SYSTEM DESIGN DALLAS LIGHTING DETROIT RECORDERS BENERATORS OPTICS EDITING \$0000 At Victor Duncan Video our facilites and business systems have been designed to meet your needs. Developed through more than twenty years of pro-tessional production experience, our Rental de-partments offer the very latest video equipment. And not just cameras and recorders, but the myr-iad of Support and accessories needed to keep your production on schedule. Our rental techni-cians have extensive field experience, not just "shell" experience, and can help provide rec-ommendations and alternatives for your equip-ment needs. Victor Duncan Video maintains the finest service in all three office locations. Simple tweaking and minor service lunctions can be rapidly performed saving you from costly down-time. Our routine, scheduled maintenance on all your equipment can prevent location breakoown and keep your equipment in top shape for each ment can prevent location breakd With three fully staffed offices in Chicago. Dallas and Detroit, you'll find Victor Duncan Video your most convenient Source for production equipme in the midweat and southwest. Our knowledgeable sales staff can provide prod Our knowledgeable sales start can provide prod-uct demonstration and comparison of the most Current production equipment available. In coop eration with the video engineering department, our sales consultants can also provide complete system design and installation provide complete guires (or your specific needs. For all your equipment needs, plug the Victor Duncan system into yours. It's designed to be a perfect fit, everytime. **Rentals, Sales and Service** 661 N. LaSalle, Chicago, IL 60610 (312) 943-7300 DALLAS 2659 Fondran, Dallas, 99 ----CHICAGO



Circle (32) on Reply Card

DALLAS 2659 Fördren, Dalles, TX 75206 (214) 369-1165 DETROIT 32380 Howard, Madison Hgls., MI 48071 (313) 589-1900

(415) 582-0844

Circle (31) on Reply Card

VICTOR DUNCAN. INC.

MANUFACTURING CO.

Announcing...the all new Philips LDK6 automatic camera.

A revolutionary design...it's a 'thinking' camera that is a generation beyond the smart cameras.

Think about that... then step into the future NAB when the LDK6 jour other world famous mem of the Philips camera fam

See the LDK6 at the Central Dynamics Exhibit plus new CDL and American Data switching equipment.



CENTRAL DYNAMICS CORPORATION The U.S. Broadcas(Company for CCCL COMINIPS CAmerican Data 900 Corporate Drive, Mahwah, NJ 07430 201-529-1550 Circle (33) on Reply Card

Still The Best Investment In A Professional Two Channel Tape Machine.

The Otarí MX-5050B

There's a very simple, straightforward reason the MX-5050B has become the world's best-selling professional tape recorder; value, If you were to ignore all of the production features, dismiss the six year track record for unsurpassed reliability, you would still discover that the "B" is the best performing machine for your money. When you shop around you'll find out that it's easy to spend a little less or a lot more, but very difficult to justify to yourself that you are aetting more. When you compare other machines, spec' by spec', you'll begin to see why there's more value in putting your money into an Otari. Spec's of course, don't tell the whole story. But, it's a damn good place to start your serious comparisons

To experience the full potential. and thus the value of any product you purposely put it to the test. After a few hours in the studio or on location. you can become painfully aware of the differences between a professional machine and those with a Hi-Fi heritage. Because Otari's only business is to serve the dedicated audio professional, you won't find cosmetic facelifts every couple of years; or, dredged-up product from another era that's labeled "Pro." At Otari we improve each product by subtle engineering refinements that make the basic product that much betterwithout fanfare and expensive model changes that you end up paying for. And the "B" is the embodiment of this philosophy. It's been around for three vears (5050 Series, 6 years) and we plan you'll keep it around a lot longer. If you're a knowledgeable audio person who already owns an Otari you'll know what we're talking about. If you're not, then it is well worth your time to review the Performance and Feature facts we've

detailed in this ad. If you're in the market for a fully professional, superreliable two-track, the time you spend to acquaint yourself with the "B" just might mean the difference between spending your money on a machine that will do for now —or deciding to make the investment in a basic creative tool that will pay you back handsomely in the years to come.



THE FACTS: PERFORMANCE.

- Overall Signal-to-Noise: 66 dB <u>unweighted</u> @ 520 nWb/m, 30 Hz to 18kHz.
- Dynamic Range: 72 dB <u>unw</u>eighted: 30 Hz to 18 kHz.
- Headroom: +24 dB. Maximum output: +28 dBm.
- Overall Frequency Response: 30 Hz to 22 kHz ±2.0 dB (15 ips @ +4 dBm).
- Playback Frequency Response: 31.5 Hz to 20 kHz ±2.0 dB (15 ips @ +4 dBm).
- Distortion: less than 0.7%, 1 kHz @ 250 nWb/m
- Crosstalk: greater than 55 dB, 1 kHz, adjacent tracks.
- Wow and Flutter: less than 0.05% (15 ips).
- Rewind Time: 90 seconds for 2500 feet.

Circle (34) on Reply Card

THE FACTS: FEATURES.

- Three switchable speed pairs: 15/71/2 or 71/2/33/4 ips (automatic equalization). NAB/IEC selectable equalization. Selectable +4 or -10 dBm output. D.C. servo capstan motor with $\pm 7\%$ varispeed control. Selective reproduce for overdubbing. Four heads: 1/2 track erase, record, reproduce, ¼ track reproduce plug-in assembly. Noise-free punch-in/outs; transport remote (optional). Built-in test oscillator Front panel adjustable bias and equalization.
- Choice of three alignment levels: 185, 250 & 320 nWb/m.
- Dump edit and tape lifter defeat: precision aligned; and indexed splicing block.
- Zero memory return
- 101/2" reel capacity, XLR connectors.
- Large, illuminated V. U. meters with adjustable peak-reading L.E.D. indicators.
- Independent Mic /Line mixing (20 dB pad).

THE FACTS: PRICE.

\$2,295.00 Suggested Professional Net.


Your nearest Otari qualified professional audio dealer has The New Workhorse in stock. Check-out for yourself why you should place your money on the MX-5050B. If your dealer shows you anything but an Otari, tell him, "No thanks, I'm only interested in making a sound investment."

Call us for the name of your nearest dealer



OTARI CORPORATION 2 Davis Drive Belmont, CA 94002 (415) 592-8311

© Otari Corp 1981







Over Easy® Compressor/Limiters

dbx. Incorporated. Professional Products Division, 71 Chapel St., Newton, Mass. 02195 U.S.A. Tel. (617) 964-3210. Telex: 92-2522. Distributed in Canada by BSR (Canada) Ltd., Rexdale, Ontario. dbx

Circle (35) on Reply Card

NO OVERLOAD. NO MATTER WHERE YOU USE IT.

In-studio or on-location from a whisper to the roar of a full-blown rock concert, nothing can overload our MD 421. *Nothing*.



ELECTRONIC CORPORATION 10 West 37th Street. New York. NY 10018 (212) 239-0190 Manufacturing Plant: Bissendorf/Hannover. West Germany © 1980, Sennheiser Electronic Corporation (N.Y.)

Circle (36) on Reply Card



A news map illustrated a Libyan air attack.


Digital videographics

pens, paste and scissors for the Aurora system stylus and menu, said that the greatest difficulty was communication. "The problem," he said. "is that many of those in the news department and elsewhere don't know what the system can do, so they don't know how and what to order, when and when not to ask for something. Basically, it's a problem of visualization and verbalization. There has to be an on-going educational process so that those who understand what the system can do share that knowledge with their co-workers.

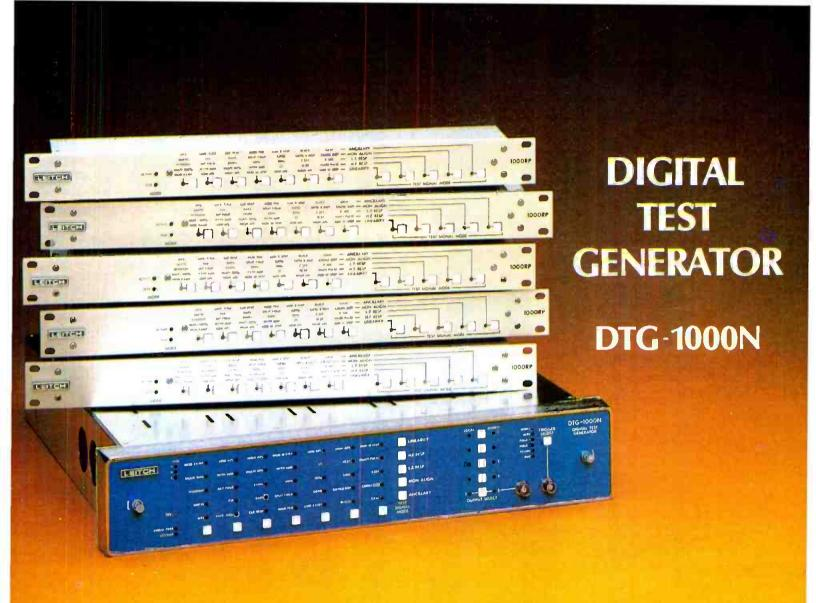
"The color is one of the neatest things about it. You can do your artwork and then fine tune the intensity, the hue and value to get exactly what you want. You can flip to black and white to check contrast, and you can also check to determine how much green, blue and red are in each individual color to further fine tune."

Lamm said that the system's visual menu, as opposed to text display or buttons on the tablet. is an advantage for first-time users. Other advantages of the system, perhaps taken for granted, include the ability of the artist to change designs often. The 2000-page library disc allows recall and updating of stored graphics, a great time saver. The capability of digitizing by video camera adds to the system's variety and speed.

One drawback of the system. however, is the limitation imposed on animation by a maximum of 32 dis-



A typical sports graphic.



- The DTG-1000N features five identical and independently microprocessor controlled 10-bit test signal data stores with precision D/A converters.
- Each data store contains 35 computer generated, standard and new test signals in EPROMs.
- Menu style listing of all available test signals on local and remote control panels together with full status indication makes test signal selection easy.
- Internal RS170A sync generator for genlock and accurate system phasing maintains zero SCH at all times.
- Five standard trigger signals can be locked to any test signal selection from data store #5 and retained in memory.
- Auto correlation of auxiliary trigger signals to data store #5.
- Power down memory.
- Remote control up to 1000 feet for each data store.




Progressive Concepts in Television Technology Circle (37) on Reply Card

Leitch Video of America, Inc. 825K Greenbrier Circle Chesapeake, VA 23320 Tel: [804] 424-7920 Telex II: 710 882 4342 Leitch Video Limited 705 Progress Avenue Scarborough, Ontario - M1H 2X1 Tel: [416] 438-5060 Telex: 065-25420

vww.americanradiohistorv.com

Digital videographics

solved frames per animation. If more than 32 changes, or frames, are required, a second page can be used, but that necessitates pre-production editing. And editing facilities are often jammed right before news time.



The first 30-second promotional spot created on the Aurora system was fashioned after a video game.

Leong said that at least double the animation steps currently available were needed.

Leong was also concerned about the pixel size on the system. The videographics systems by Quantel and Ampex have a smaller pixel and, therefore, smoother edges on curves and diagonals. Digital smoothing of edges was a tradeoff with animation, and Aurora opted to compromise in order to provide the greatest possible real time animation. Shoup and other Aurora designers are continuing to develop the system, bringing in new software, expanding its applications and addressing the limitations of animation frames and pixel size.

Other applications

In addition to the illustration of news events, weather maps and sports, KRON's system has been used for animated bumpers in children's programming, on-air promotional spots, public service show openings, and an upcoming 1-hour special on the life of naturalist John Muir.

A bumper created for the Kid Consumer segment of Just Kidding featured a full-screen dollar bill that comes to life. George Washington rolls his eyes and his bright red tongue darts in and out. The voice-over is: "There's nothing funny about money!"

For a fall presentation, Marilyn Storm, on-air promotion producer, created an animated NBC peacock. A full-screen station logo, a boxed 4 shrank to one-third its size, then a peacock ran out from the left, jumped on the box, spread his tail feathers, took on color, and became the famous NBC peacock with his tail pulsating in full color. Lamm created five pages of animation that were transferred to 34-inch cassette and edited. The animation lasted approximately five seconds until the tail began to pulsate. The animation on the tail page was looped and held five seconds more.

Storm later built a 30-second promo on the system with freelance artist Dave Patton promoting a Target 4 report titled Public Schools Fight Back. A video game was created in which a little schoolhouse is under attack by invaders, labeled Prop 13, Teacher Strikes, Student Violence, etc. The schoolhouse takes a lot of hits. The system registers the explosions: bricks fly off and disappear. The schoolhouse then proceeds to rebuild itself through Back to Basics Approach and Tougher Discipline, whereupon it fires on its enemies, destroying Low Test Scores and Student Violence. Just as it is beginning to win its battles, the schoolhouse is faced with More Trouble, a bank of invaders on the horizon, and is left dodging their missiles.

Storm said. "Patton had to build 15 separate pages of animation to accomplish all the action we planned. They were recorded on 1-inch tape directly from the system. Using the zoom feature, we recorded most of the pages full-screen first, then took closeups of the invaders and the schoolhouse. We also recorded some of the pages at differing speeds of animation.

"Although we created only 15 discrete pages, recording them both full-screen and close-up allowed us many more choices when we got to editing. This proved especially effective when we had a full-screen shot of a missile being fired, then took the close-up of the hit, and vice-versa."


More than 65 edits were used in building the 30-second promo. Moog synthesizer sound effects were edited in after the video was complete. Patton explained the significance of this first full 30-second animated promo designed on the system. "I spent two days from conceptual art to final product for what was a considerable amount of animation. It would have taken five times longer and cost maybe four times as much using film animation. Another advantage of creating animation on our system is that the designer or conceptual person has hands-on contact. In addition, the production people are much closer to the creative process and can change colors and other elements easily, getting exactly what they want."

Muir recounts the extraordinary life of John Muir, the legendary mountaineer greatly responsible for protecting the wilderness as national parkland. It was shot on location in Scotland, Yosemite and San Francisco, recorded exclusively on 1-inch tape. The special, which will be syndicated domestically and internationally, will air on KRON-TV in 1982.

Stone recreated Muir's handwriting on the KRON system to graphically link and date segments in an authentic manner. "The method," he said, "perfectly matched the man as Muir recorded his life in diaries. After deciding which events and vignettes we were going to depict, we took the phrases as he wrote them and scripted them onto the screen."

Other uses in Muir were for background and effects video. Electronically designed special effects were created—sometimes in combination with real video scenes—to show shooting stars in the nighttime sky, smoke effects, additional fog in a scene aboard a clipper ship and to

HITACHI **FP21 COLOR CAMERA SYSTEM**



- 2-FP21-3 Tube Saticon cameras 2-A10 x 11 BRW 10-1 lens power zoom F1.6 2-Operation panels with 50' camera cable 2-5" View Finders 2-1.T.E. Tripod sets H9PH, T6H, D6G 2-Lens drive kits
- 2-Battery-charger systems
- 1-PVM-8200T 8" color monitor

- 1-Triple 5" mono monitor WV-5203
- 1-M-67 Shure audio mixer
- 1-BPM-1 Burst Phase Meter
- 1-6114 Crosspoint production switcher
- 1-6006 Sync generator
- 1-528 Tektronic Waveform monitor
- 1-McMartin amplifier and speaker
- 3-Modular cases with covers

Modular three piece portable studio, packaged in protective cases with front and real hard shell covers. Single cable interconnect between modules for quick and simple set-up.

\$39,500 COMPLETE Price includes delivery, set-up and training. Standard manufacturers' warranty applies.



COMMUNICATIONS SYSTEMS DIVISION 3125 North Broad Street, Philadelphia, PA 19132

215-223-8200 Ask for John Neri or Ed Zwicker

Full line distributor for all Hitachi video products.

Circle (38) on Reply Card

The title of KRON's special, Muir, was illustrated by re-creating John Muir's own script.

Digital videographics

paint the aurora borealis.

"Clearly, in an historical recounting such as Muir," Stone said, "we wanted to avoid anything that appears electronically created. So what you see are some modified experimental uses which we think assist us in telling the story. Hopefully, they are acceptable within our format without betraying their debt to electronics. Many of these effects would not have been attempted prior to digital videographics due to time and cost factors."

Engineer Roy Trumbull said that the KRON videographics systems is only

a tool. "Just because you have the finest tools doesn't mean they'll be put to effective use," he said. "I feel there must be a strong commitment to being visual. Gone are the days of putting the art department under the staircase and budgeting for one set of water colors a year. Art deserves a strong voice in setting the visual impact of a station."

Ferring said that the station's next step will be to move into direct data entry for weather presentation, and then perhaps for other applications. He said that the staff was looking for ways of getting more creative graphics on the air.

Patton said, "The Aurora is a machine, not an artist. It requires creativity and imagination on the part of the user." He said he thought that the Aurora is revolutionary for TV graphics-not just because it is an animation device, but because it is a short-order animation device. "The hardware," he said, "isn't extraordinary, but the applications are. In a high technology business, the way we've been producing art is from a previous era. Digital videographics is allowing art to catch up with the rest of broadcast technology." П

Gel Aligned Slay Aligned with STL precision magnetic test tapes

These dependable tapes are used by broadcasters, recording studios, equipment manufacturers, governments and educators throughout the world. Widest variety...Alignment, Sweep, Pink Noise, Level Set, Azimuth and Flutter/Speed. Available on reels, in cartridges and in cassettes. Also, the Standard Tape Manual & the Magnetic Tape Reproducer Calibrator.

Phone for fast delivery or free catalog.



STANDARD TAPE LABORATORY, INC.

Circle (39) on Reply Card 46 Broadcast Engineering February 1982



Circle (40) on Reply Card

GET OFF THE BICYCLE AND GET ON THE BIRD

ONE UP ON THE WORLD IN SATELLITE RECEPTION.

Microdyne's satellite receiving systems expand program selection and minimize bicycled tapes. Our X-24 B-2 receiver and motorized 7-meter antenna system will enhance programming and advertising capabilities by opening the universe of satellite delivered programming to your market.

Microdyne's receiving systems are faster than tape and better than terrestrial. Our X-24 B-2 receiver offers superior electrical performance with applications in commercial

and public broadcast television stations, special events and

teleconferencing. It has the capability of multiple audio demodulation, remote control and automatic

1100 TVR (X-24) (B-2) polarity selection. Our motorized 7-meter antenna system simplifies satellite and program acquisition and complements the most sophisticated receiving system available. Microdyne also manufactures a Single Channel Per Carrier (SCPC) System for radio broadcast application.

For more than a decade, Microdyne has manufactured satellite communications systems. We are recognized as the leading manufacturer of satellite receiving systems in the broadcast industry and our expertise is used for government, military and corporate communications.

As a leader in the industry, Microdyne is one up on the world in technology, manufacturing and service.



P.O. Box 7213 / Ocala, FL 32672-0213 / (904) 687-4633 TWX 810-858-0307

7-Meter Motorized Mount Antenna

Circle (41) on Reply Card

A roundup of some current systems for broadcasters

By Carl Bentz, technical editor, and Bill Rhodes, editorial director

In recent years, there has been an almost exponential rise in interest in graphics systems tailored for television. Our September 1978 Buyers' Guide contained no separate category listings for this technology. In the October 1978 issue, we briefly covered part of this technology and referred to some accompanying advances oc-

curring in the computer graphics industry.

Since that time we have seen a rapid growth in videographics at both the NAB and SMPTE conventions. In fact, the SMPTE has devoted entire afternoon technical sessions to this subject, and the lecture halls were packed. **BE** has responded to this ris-

Videographics/animation directory

The **BE** September *Buyers' Guide* and our product files list a number of companies making electronic and mechanical systems available to broadcasters for creating videographics and animation systems for television. A mailing was made to these companies to obtain their latest product data and photos for this report. Not everyone responded because of pressures in preparing for NAB '82/Dallas.

The Buyers' Guide and file listings are repeated here along with a reader service number. If you would like to have literature from these companies, even though we may not have reviewed their products in this roundup, circle the appropriate numbers on the reader service card for more information.

Animation equipment

Animation Video, Division of
Convergence Corporation 320
Arvin/Echo Science
Corporation
Cromemco Inc
Forox Corporation
Interand Corporation,
Telestrator Division324
Logica
Lyon Lamb Video
Animation System
MPB Technologies Inc
NAC Inc
Symtec Inc
Texscan/MSI Corporation 330
Weathercaster Inc
Frank Woolley & Company332

Electronic graphics systems

Ampex Corporation
Animation Video, Division of
Convergence Corporation 334

Aurora Imaging Systems335 Logica
System
MCI/Quantel
MPB Technologies Inc339
McInnis-Skinner &
Associates
Symtec Inc
Texscan/MSI Corporation 342
Thomson-CSF
Video Associates Labs344
Weathercaster Inc

Weather display systems

Colorgraphics Weather
Systems Inc
Communitronics Ltd
Computer Video Systems
Inc
Information Processing
Systems of California
Inc
Logitek Electronic Systems
-
Inc
McInnis, Skinner &
Associates
Sperry Weather Systems 352
Technology Service
Corporation, Development
Labs Division
Weathercaster Inc
Weathermation Inc
Weather Services
Corporation

Another field, that of computer graphics, is, in many cases, far ahead of the broadcast applications in the art of electronic graphics. We have already heard from some companies that are looking at the broadcast field as an expansion market. You can watch NAB '82/Dallas for entry of some of these products and software. ing interest by adding categories to the Buyers' Guide and to its product files to cover this technology.

We know that people in the computer graphics industry view broadcasters' rising interest in electronic graphics/animation as an expansion market for their existing technology. Some of these companies plan to be at NAB '82/Dallas as new entries into the field. **BE** will report their progress and products in the March and June issues.

Electronic graphics systems

Preparing this report on current approaches to electronic videographics and animation systems, we first decided to feature the special system developed at ABC for its needs and to look at the operations at KRON-TV. Those systems are reported in other articles in this issue. We decided to follow up with a brief review of other general systems developed for broadcasters as listed in our Buyers' Guide and product files.

Not everyone responded to our mailing for latest data and photos on their companies' electronic videographics/animation systems because of pressure to prepare for NAB '82/Dallas. However, appropriate product data provided in response to this request are summarized in the following limited roundup. More information on these products, and on those products available from companies found in the accompanying listing, may be obtained by using the reader service card and circling the appropriate numbers.

Roundup scope

Graphics/animation systems fall into two general categories: computerassisted and moving image graphic art systems. The most prevalent is the computer-assisted graphic art system, which, with high speed recall techniques from disc memories, may produce animated sequences easily. Camera inputs are not required. Control and input data is generated via keyboards, graphics tablets or via databases for weather display systems.

Circuitry refinement leaves operator artistic talent as the limiting factor in electronically assisted videographics generation and animation. Gone are the man-hours needed for creating drawings for animated se-

Higher resolution is an important reason but did you know that EEV 30mm Advanced P8400 series Leddicons feature <u>all</u> these advantages?

- *Integral, variable light bias for minimal picture smearing under low light conditions
- * Unique anti-mic ophony mesh
- * Direct plug in replacements -no camera modifications

Please send me my free World Broadcast Systems Map. Brochure and full technical details of Leddicons for my application.
Name

Position
Company
Address

109/

Application





EEV, INC. 7 Westchester Plaza, Elmsford, NY10523, Tel: 914-592-6050, Telex: 646180 In Canada EEV Canada Ltd., 67 Westmore Drive, Rexdale, Ontario M9V 3Y6, 416-745-9494, Telex 06-989363 In Europe : English Electric Valve Co. Ltd., Chelmsford, Essex CM1 2QU, England, Tel. 0245 61777, Telex 851-99103 Registered Trademark for Leddicon Camera Tubes

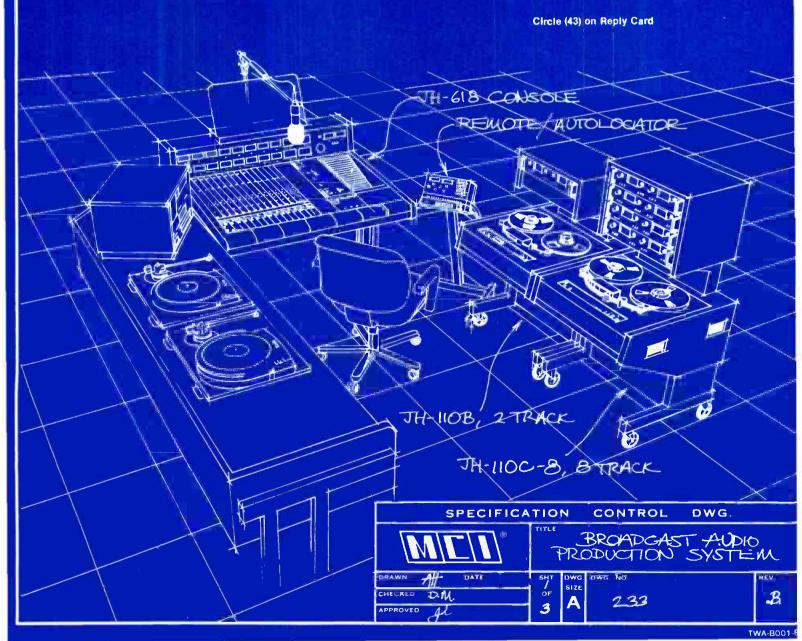
Circle (42) on Reply Card

www.americanradiohistory.com

Profitable in-house production starts with the right system. Designed by MCI.

Time was when you could get by on in-house production with a couple of beat-up tape recorders and a turntable. But audiences and advertisers of today are demanding more. And that means a total production system that allows you to do everything from overdubbing and track bouncing to live multitrack recording. Now the company that has equipped more award winning studios than any other has designed a Total Production Package priced within your budget. You get an 8-track recorder, 2-track recorder and a studio quality console with 10 microphone and 5 steleo line inputs. Plus remote control, an accurate spot timer, 10 programmable "search and find" memories, variable speed and dozens of other features designed to make your job easier and your product better. MCI even offers a comprehensive user training program in the creative use and the maintenance of this system.

Contact your neares! MCI dealer today about the quality design (and current price advantages) of MCI's new Total Production Package. Your advertisers will love you for it.



MCI's North American dealers

Audio Industries Corp. 1419 N. La Brea Ave. Hollywood, CA 90028 (213) 851-4111

Audiotechniques, Inc. 652 Glenbrook Road Stamford, CT 06906 (203) 359-2312

Commercial Electronics LTD. 1335 Burrard Street Vancouver, BC □ Canada V6Z 1Z7 (604) 669-5525

Control Technology, Inc. 2322 Davie Boulevard Ft. Lauderdale, FL 33312 (305) 792-7791

MCI, Inc./Nashville Office

Nashville Commerce Mall Suite B-9 1717 Elm Hill Pike Nashville, TN 37210 (615) 366-0333

Milam Audio Corporation 1470 Valle Vista Street Pekin, IL 61554 (309) 346-3161

Pacific Recorder and Engineering Corporation

11100 Roselle Street San Diego, CA 92121 (714) 453-3255

Pro Audio General Store, inc.

1378 N.W. 100th Avenue Coral Springs, FL 33065 (305) 752-0330

Pro Audio Systems

11057 8th Avenue N.E. Seattle, WA 98125 (206) 367-6800

Recording Studio Equipment Co. 18917 N.E. 5th Avenue North Miami Beach, FL 33 I60

(305) 949-8918

Southwest Professional Audio 1500 Summit Street Austin, TX 78741 (512) 443-4567

Studiotech Corporation

7033 Trans-Canada Highway Suite 208
St. Laurent, Quebec Canada H4T 1S2 (514) 336-5142

Studioworks 1018 Central Avenue Charlotte, NC 28204 (704) 375-1053

Tele-Tech Electronics LTD.

920 Dennison Street - Unit 11 Markham, Ontario Canada L3R 1C1 (416) 495-5646

For names and addresses of international dealers, contact MCI.



1400 W. Commercial Blvd. Fort Lauderdale, FL 33309 USA Telephone (305) 491-0825

Animation roundup

quences. Minute changes needed on a frame-by-frame basis for apparent motion may be made quickly. Color changes and images fitting a producer's storyboard are created at the touch of buttons, in a fraction of the time once needed. Applications include newscasts and weather presentations, as well as documentary or other productions. This group of more sophisticated systems are reviewed briefly as follows. The moving image group is covered in an accompanying article.

Robert Abel and Associates

Robert Abel and Associates use computer created and digitized video within the realm of its own software. The company's "review" system allows generated graphics to be combined with live action or other generated materials. Its efforts seen recently on sportswear commercials, the Abel equipment includes a modified version of the Evans and Sutherland Picture System. A graphics tablet with a DEC computer complement the system hardware with a picture memory of 64Kwords.

Circle (299) on Reply Card

Ampex Corporation

The Ampex Video Art System (AVA) places the artist in charge of more than 200 color choices, predrawn shapes and stored images ready for recolor or reorientation. Cut and paste modes augment a picture storage/retrieval capability that allows sequential playback of the artist's creative process. All functions are controlled from the drawing tablet, including titling, brush selection and paint medium, as well as "menu" choice selection.

Circle (300) on Reply Card

Aurora Imaging Systems

The Aurora Model 100 Digital Videographics System offers image resolution to 512H x 486V pixels. One of six display stations may operate at a time with a design station in use. Picture storage per system disc may include more than 100 typical pictures. Up to three additional disc drives are each capable of at least 200 images. Two to five seconds retrieval time is typical. Animation sequences, selected brush shapes, vast color selections, auto-generated geometric shapes and titling are possible. Inputs range from the keyboard to the graphics tablet to any video source.

Circle (301) on Reply Card

Colorgraphics Weather Systems Inc. The Colorgraphics equipment pack-

ages are intended for, but not limited to, weather related displays. Three different configurations are available. Winchester-type hard disc storage is used for up to 100 graphics, satellite or radar pictures for sequential presentation. More than 4000 color choices for land, water, grids, graphics and overlays are possible with the 400 x 256 pixel limits, currently being upgraded. Inputs are from a keyboard, disc, weather teletype service and graphics tablet. "SupeRadar" dial-up services from Weather Services International (WSI) give nationwide data. Ten different character fonts are included as well as a font generator.

Circle (302) on Reply Card

Computer Graphics Lab

Computer Graphics Lab Inc., a department of NYIT, offers the Images System. The system has a stated resolution of 32,768 x 32,768. Six painting modes provide various brush and paint styles. Dimensional, filtered and mirror images may be mixed with titling from the keyboard. A standard graphics tablet or inputs from a video scanning unit may also be used. The CPU, framestore and 8Mbyte system disc storage couple with 10Mbytes of removable storage.

Circle (303) on Reply Card

Cromemco Inc.

The Cromemco Inc. graphics system Model Z2H/GS is a specialized system developed from the company's Z-2H computer for broadcast use. The system has two floppy disc drives and an additional 11Mbytes hard disc capacity. 754 x 482 pixel resolution images include graphics tablet inputs and text materials via keyboard. Selection of color from 4096 choices, creation of artwork and control of record/recall of images may be made with the graphics pens. Two image planes allow almost instant recall of stored materials for animation purposes.

Circle (304) on Reply Card

Dubner Computer Systems Inc.

See "Real Time Animation and Videographics at ABC" on page 12 for information on the Dubner equipment.

Circle (305) on Reply Card

Echo Sciences

The Echo Sciences Image Maker uses 256 tracks per disc of floppy storage. Combining the advantages of the EFS-1A Frame-Stor and the Slo-Mo-1 systems, the Image Maker uses video from other sources with editing

Aurora Imaging Systems





Computer Graphics Lab

McInnis-Skinner & Associates





MediGraphics Inc.

Animation roundup

and speed control for animation. Resolution is source-dependent. Circle (306) on Reply Card

Information Processing Systems (IPS)

The IPS CGS-1000 Color Graphics System is intended to be an add-on to the IPS Weather Satellite Recorder. Non-weather users may still use any seven backgrounds and seven overlay colors from 4095 choices. The graphics computer handles 88Kbytes of memory. Included in the system are a bit-pad tablet, a colorizer and a timebase corrector. Handwritten notes and typed characters enhance illustrations.

Circle (307) on Reply Card

Interand Corporation

From Interand comes the Telestrator Pro-Forma systems. Graphic symbols or artwork may be added to other video. Also, animation may be created with an electronic stylus on the unit's monitor display screen. Information storage for the Pro-Forma Systems is on audiotape. Pro-Forma A handles up to 64 colors and a 12-symbol generator. Character generation is added with a 3M unit. Circle (308) on Reply Card

Logica

Logica Ltd. and Logica Inc., manufacturers of teletext related equipment, also offer the Flair System for graphics and animation use. From 256 colors and selected brush images a MPB Technologies Inc.




768 x 574 pixel resolution includes mirroring, overlays, autogenerated shapes and airbrush techniques. Floppy discs store 40 pictures typically with titling described as equivalent to dry transfer techniques. A second Logica system, Icon, increases resolution to 1024 pixels horizontally. Icon includes a keyboard with the tablet for control functions as well as totally positionable generated characters.

Circle (309) on Reply Card

MPB Technologies Inc.

MPB offers the Vista 80 Graphics System with animation by rapid successions of stills from individual element building techniques. A camera compose accessory is available for artwork on this 2-channel system. One channel with backgrounds may have the second channel of motion superimposed on it. Available either in a desktop or rack-mount system format, discettes provide storage of up to 985 pages of 180 characters. Two 94-symbol fonts may be used on each of the two channels independently.

Circle (310) on Reply Card



McInnis-Skinner & Associates Newscan works with a palette of 4096 colors, up to 256 at a time with 640H x 480V pixel detail. The Weathergraphics system may display charts, maps or graphics programmed into the system as well as materials entered via the graphics tablet. Interconnection to the FAA "604" weather circuit also provides an input. A keyboard allows control of this automated newsroom unit and its optional news and election reporting databases.

Circle (311) on Reply Card

Consistent Quality.

Select your routing switcher and distribution amplifiers as if your reputation depended on their stability ... because it does.


As you enter and re-enter your distribution system to produce a tape you discover the value of a truly transparent plant . . . one that stays transparent even when interchanging modules or re-configuring inputs and outputs.

Consider Dynair ... we've built distribution systems for 24 years and REALLY know the importance of consistent quality. We use over 40 pages to detail the facts about our System 21 video, audio, time code, tally and data switchers and their companion Series 5300 amplifiers. May we send them to you?

DYNAIR

5275 Market Street, San Diego, California 92114 Telephone: 714/263-7711; TWX: 910/335-2040

Circle (44) on Reply Card



Animation roundup

MediGraphics Inc.

MediGraphics markets the Patran-H Computer Graphics System. It can instantly produce solid color construction, perspective and x-ray views of three dimensional objects. Simple line drawings take on form with animation.

Circle (312) on Reply Card

Spectra Computer Systems

Computer resolution of the Spectra CT-1000 System is 512 x 512 lines.

Weather sensor inputs to the forecasting computer provide on-demand weather displays. A keyboard allows alphanumeric character generation. From the sketchpad, custom images are transformed to the screen in a color palette of 80 hues. Floppy and/or rigid disc storage systems are optional if data recall and animation effects are needed.

Circle (313) on Reply Card

Symtec Inc.

The Professional Graphics System PGS III from Symtec boasts a 412H x



When I first described to Electro-Voice engineers in a candy store." I told them that size was critical. Because broadcast

is often limited, the Sentry 100 had to fit in a standard 19" rack. and it had to fit from the front. not the back. But the mounting hardware had to be optional so that broadcasters who didn't want it wouldn't have to pay for it.

The Sentry 100 also had to be both efficient and accurate. It had to be able to be driven to sound pressure levels a rock 'n roll D.J. could be happy with by the low output available from a console's internal monitor amplifier.

The Sentry 100 also had to have a tweeter that wouldn't go up in smoke the first time someone accidentally shifted into fast forward with the tape heads engaged and the monitor amp on. This meant high-frequency power handling capability on the order of five times that of conventional high-frequency drivers.

Plus it had to have a 3-dB-down point of 45 Hz, and response that extended to 18,000 Hz with no more than a 3-dB variation.

Since it's just not practical for the engineer



to always be directly onaxis of the tweeter, the Sentry 100 must have a uniform polar response. The engineer has to be able to hear exactly the same sound 30° off-axis

as he does directly in front of the system.

I wanted the Sentry 100 equipped with a high-frequency control that offered boost as well as cut, and it had to be mounted on the front of the loudspeaker where it not only could be seen but was accessible with the grille on or off. I also didn't feel broadcasters should have to pay for form at the expense of function. The Sentry 100 had to be attractive, but another furniture-styled cabinet with a

fancy polyester or die-cut foam grille wasn't the answer to the broadcast industry's real needs.

And for a close I told E-V's engineers that a studio had to be able to purchase the Sentry 100 for essentially the same money as the current best-selling monitor system. I'm happy to report that we've achieved all

our objectives.



Market Development Manager. Professional Markets



Electro Voice: Div of Guillon Industries (Canada) Ltd I SL Gananoque: Ontano K7G 2V1

Circle (45) on Reply Card

480V pixel resolution image with up to 16 colors on any one line from a palette of 4096 choices. Typical configuration is for use with an Apple computer. Overlay text materials may be scrolled, rolled or moved with optional light pen system. Graphic generation on the screen with the Hi-Res Light Pen or from an Apple graphics tablet may be processed and compressed for transmission via telephone line if desired. Super and subscripts, scientific notations as well as custom or foreign fonts are easily generated.

Circle (314) on Reply Card

Technology Service Corporation (TSC)

TSC Weather Radar may display information from dial-up remote or live radar systems. Two color backgrounds combine with a 16-picture storage, time lapse storm motion analysis, 16 sector 2:1 zoom feature and selectively flashing precipitation levels for weather presentations. Display centering of a specific locale is possible as is a radar sweep line.

Circle (315) on Reply Card

Texscan/MSI

The Zgrass System from Texscan/MSI presents a continuously variable palette of 256 colors. Resolution to 320 x 204 2-bit per pixel displays may include a character font of upper and lower case. Brush stroke effects, repeated patterns and rotated images enhance closed image color filling, geometric patterns and expansion or shrinking of display screen segments. Brownout and power loss protection are provided.

Circle (316) on Reply Card


Thomson-CSF Broadcasting Inc.

Thomson-CSF products include the Vidifont IVA and Vidifont Graphics V systems. With the Vidifont IVA system, graphics composition is possible with a camera compose accessory. On the Graphics V, up to eight keyboards in operation simultaneously may control separate tasks. Complete character generator functions from the keyboard combine with a font compose module for composition from artwork or electronic synthesis, all in 4096 color choices. Design is possible from the keyboard or a freehand controlled bit-pad and stylus. Clear, fill, cut and paste instructions aid design before storage to double density floppy discs. Resolution in NTSC operation to 1088H x 483V pixels resolution in the character plane. Two character and two background planes may be independently stacked.

Circle (317) on Reply Card

OUR SWITCHER SPECS SPEAK FOR THEMSELVES

Following is a summary of test data compiled from the final test measurements made on a 50-input by 50-output audio/video switching matrix sold to Capital Cities' Houston outlet KTRK-TV. We invite comparison of these test results with our published specs and with the published specs of routing switchers manufactured by others.



50 x 50 KTRK MATRIX

800) 453-8782

			95th	Published
	Worst	Mean	Percentile	Spec
VIDEO				
Crosstalk @ 3.58 MHz	-63	71.1	65	-60 dB
Diff Gain	.05	.042	.05	0.1%
Diff Phase	0.1	.056	.08	0.12°
Diff Delay	1.0	.89	.95	± 1°
Freq Response	.05	.02	.05	±.12 dB
Hum & Noise	-79	-84.6	-80	-75 dB
Gain Uniformity, All Paths	.017	.006	.017	±.07 dB
Input Return Loss	46	51.2	46	40 dB
Output Return Loss	45	48.8	46	40 dB
AUDIO				
Crosstalk @ 20 KHz	-80	-84.7	-81	-75 dB
Hum & Noise THD 30 Hz - 20 KHz	88	-91.8	-90	-85 dBm
@ 0 dBm	.017	.011	.015	0.1%
@ +24 dBm	.24	.13	.17	0.5%
Gain Uniformity, All Paths	0.1	.044	.09	0.2 dB
Common Mode Rejection	80	88.3	83	70 dB

KTRK TEST DATA BREAKDOWN

Our routing switcher specs are the best in the industry—we test each matrix for conformity and we beat our own specs by comfortable margins.

TRY THAT ON YOUR GRASCOMFERNSAMDYNATEK SWITCHER!



2276 SOUTH 2700 WEST, SALT LAKE CITY, UTAH 84119 PHONE (801) 973-6840 TWX: 910-925-4037

Circle (46) on Reply Card

www.americanradiohistorv.com

Moving image systems

Moving image graphics systems involve use of an animation stand and a video camera connected to an editing/recording unit. Control of the animation stand and the recording equipment may be through a computerbased controller. Electronic graphics systems produce finished products more quickly. However, animation equipment not using electronic generation still finds use where art to video is needed with lower initial costs. Besides lower equipment costs, artist-created material overcomes the occasional complaint of finite pixel sizes of graphics generators.

Several manufacturers market systems, some involving a microprocessor animation controller. Of these, single frame accuracy, as well as multiple frame sequences, may be created with the AniVid system from Animation Video, a division of the Convergence Corporation, and the

Animation roundup

3M

Adding the 3M Camera Compose Accessory to the D-8800 System allows custom font creation. High speed playback from floppy discette storage offers animation effects from three to 20 pages per second. Eight colors may be selected for use with

VAS series from Lyon Lamb. Both companies provide x-y directional control and 360° rotation of the table. Video into the controller may be from a 3-tube camera or any other video source. AniVid indicates various mounting arrangements for different cameras. The VAS IV broadcast system brochure specifies an Ikegami camera, SMPTE time code is used with AniVid, while vertical interval frame code (VIFC) is the reference for VAS IV. Interfacing to a variety of editing 34-inch U-Matic or 1-inch Type C recorders is possible. The AniVid system includes a computer-controlled "InteLens" for image size determination. The VAS IV system uses VAS-CS 4-axis computerized motion control to change image dimensions. Although either system may be used for any level of video animation quality, Lyon Lamb's VAS series includes three other models for less exacting requirements.

font styles of varying heights, including Cyrillic, data processing, script and Spanish characters. Circle (318) on Reply Card

Weathermation

Weathermation offers the Environmental Satellite Data Inc., GOES image service. Satellite data, scaled into a TV raster of 240V x 360H elements, allows up to 16 display

The Forox Corporation also produces an animation stand, as was incidated in the product listing.


A novel approach to flow motion and repetitive movement is featured in the Frank Woolley & Company Inc. Motionmaster Polarmotion system and materials. The system uses a specially designed light box animation stand. A rotating light polarizer illuminates a transparency placed on the viewing surface. The transparency lincludes coloring and polarizing films for a variety of motion effects (swirl, flame, bands, wheels and others). The camera views the transparency with the resulting inexpensively created margue-effects or flowing motions for instructive or promotional sequences. The company's materials have been used on the Sesame Street production of the Children's Television Workshop, among others.

levels per element with color and luminance effects to designate various meterological conditions. The NOAA Geostationary Operational Environmental Satellite data provides visible and infrared imaging of the Western hemisphere approximately each half-hour with additional imaging from the polar-orbiting TIROS satellites.

Circle (319) on Reply Card



Look into a JVC ¾ TapeHandler: Now.



JVC has taken a close look at 3/4" Video Cassette Recording with an eye for what you've been looking for. Stability. Reliability. Gentle tape handling. Economy. The result is a full line of recorder/editors, full-function recorders, cost-efficient players, and microprocessor-based remote control units with utmost versatility, broad interfacing capability.

Take a look inside one of JVC's Tape-Handlers...the CR-8200U Recorder/Editor, the CR-6600U full-function Recorder with assemble-editing capability, or the CP-5500U Player with on-air quality...and you'll be amazed at what you don't see.

No pulleys. No belts. No idlers. Instead, a 7-motor direct drive system that keeps tape tension constant for smooth and reliable tape transport, reliable tape shuttling. A simplified tape threading mechanism for gentle tape handling. Brushless DC motors that directly drive the capstan, head drum, and reels to give stability and reliability.

To go with them, there's a choice of compact control units: the easy-to-operate RM-88U Editing Controller for precise timing of machine functions, the low-cosl RM-82U Editing Controller, and the RM-70U




Circle (47) on Reply Card

www.americanradiohistorv.com

Tailoring test equipment to your needs

By Gary A. Breed, chief engineer, WCBU-FM/WTVP-TV, Peoria, IL

At first glance, choosing test equipment for a radio station does not seem to be one of the most exciting management decisions to be made, but after some thought it seems to be a matter for serious consideration. On the assumption that you want the complement of test equipment for your station, there are a number of factors to keep in mind:



Circle (48) on Reply Card

- the capability of engineering personnel;
- the type of equipment to be maintained;
- the desired level of system performance;
- future plans: and
- financial considerations.

These items are in order of importance. Note that money is last on the list, but not because money is unimportant. Money matters should have been resolved when the other items on the list were established. (The most important item, the engineer's ability, is discussed in "Abolishing the First Phone: What Does it Mean to You?" later in this article.

Test equipment, an essential part of a station's facilities, should have its cost included when the technical aspects of a station's goals are considered. Too often, test equipment is overlooked and provides several thousand dollars of unexpected costs later on. More often, test equipment is the area in which costs are cut. A great deal of frustration is brought to the engineers who do not have the right tools and to everyone else, when maintenance and performance are lacking. A good engineer needs good equipment. Sophisticated equipment needs to be maintained in the proper manner. Top performance needs to be constantly evaluated, and any future plans should include all of the equipment necessary to carry them out. Test equipment must not be shortchanged or left to chance.

Test equipment selection

Consider several examples of the needs of some typical stations, from the smallest to the largest, in terms of their engineering requirements and priorities, and the way test equipment selection is made at each.

A small station in a small town:

The budget is carefully drawn. Profits are adequate, but not excessive. The owner/manager runs nearly every aspect of the station, except engineering, about which he may know little. His primary concern about engineering is that he meets FCC requirements and does not have too much equipment broken at the same time. After employing a few combo jocks and

Have an audio oblem? he solution!

When it comes to solving your audio expansion, equalizing and control problems, Shure offers a full line of equipment designed to handle your toughest assignments. Here's a sampling:







Need tone controls?

The M63 Audio Master® adds tone controls to any mixer (such as the Shure M67, M267, M68, M268, SE30). A must for broadcast operations over phone lines.

- Bass and treble tone controls
- Adjustable high- and low-pass filters

Got feedback problems?

The M610 Feedback Controller is specially designed to control feedback in PA systems. Also excellent in post-production rooms for eliminating unwanted background noise from broadcasts, tapes.

Octave filters centered at 10 key frequencies

Want "audio sweetening"?


The SR107 Audio Equalizer provides "audio sweetening" in post-production rooms for audio and video tapes, and room equalization for hotel, restaurant, church public address systemsperfect where rack space is at a premium.

Trying to boost a low-amplitude signal?

The M64 Stereo Preamplifier boosts low-level signals in broadcast, recording, editing, and signal routing applications.

- Accepts phono or tape input
- Low cost, very versatile

Write for our FREE Circuitry Catalog to get the full story on Shure's lineup of professional circuitry equipment.



The Sound of the Professionals*

Shure Brothers Inc., Dept. 67

222 Hartrey Ave., Evanston, IL 60204 In Canada: A. C. Simmonds & Sons Limited

Manufacturer of high fidelity components, microphones, loudspeakers, sound systems and related circuitry.

Circle (49) on Reply Card


NOW! CONTINENTAL'S



High performance. Offers you high fidelity, dynamic balance, good stereo separation, extremely low noise and distortion; excellent frequency stability. Easy installation. Low power consumption. Proven exciter. Available with fully automatic exciter and combiner control.

Write for brochure on 817R-1 Continental Electronics Mfg. Co. Box 270879 Dallas, Texas 75227

.



Circle (50) on Reply Card



Circle (51) on Reply Card 60 Broadcast Engineering February 1982

Test equipment

"engineers," he is convinced that is not the way to handle his situation. He arranges for the top technician at the local 2-way shop to come in part time to keep his station going. He hires a consulting engineer to do the annual audio proof. This station has chosen the simplest route for test equipment: None. A number of stations choose to leave all engineering responsibility, including test equipment, to outside contracts and consulting engineers. This removes the worry from the station

Abolishing the First Phone: What does it mean to you?

Many stations are experiencing a situation parallel to choosing test equipment: the selection of an engineer. Because the FCC abolished the First Class Radiotelephone License, and removed the requirement that any higher-class licensee be required to work on equipment, the broadcaster has one less criteria to judge a prospective engineer. Regardless of the pros and cons of the FCC ruling, and regardless of the argument that there were too many crash course memory methods of obtaining the First Phone, having the ticket was one of several basic criteria that a manager could use to establish the capability of an engineering applicant.

It seems appropriate to review the other criteria that one can use to judge the capability of an engineer. An applicant with a work record presents no problem. References speak for him. However, an entry-level position may be filled by a person with little or no on-the-job experience, and no past broadcast employers' references. The following aspects should be considered.

1) References: Personal character references are valuable in assessing the applicants' honesty in representation of themselves. Although there may be little judgment of technical ability, references are useful in creating a picture of the person as a whole.

2) Education: In these days of rapidly moving technology, the self-taught engineer is becoming scarce. In an engineering or technical school curriculum, it takes at least two years to learn the basics of electrical theory. Most 2-year technical school or junior college graduates have sufficient course work to equip them with the raw knowledge of electronics. Someone with two years or more completed toward an electrical engineering degree has been through the basics of electronics, math, physics and chemistry, providing a sound

foundation. That education needs to be followed with specific training, because education in specific broadcast technical aspects is *virtually nonexistent*. Few schools offer such a program. Although education is a good indicator of ability, there are Ph.Ds who do not know which end of a screwdriver to use. Don't rely solely on an applicant's education.

3) Experience: If there is any broadcast-related experience in an applicant's resume, you can assume that the person knows what equipment looks like and how it functions in an operational sense. Non-broadcast experience needs to be considered in its relation to technical work, problemsolving, mechanical ability and independent responsibility. A previous employer can give additional information on character, and perhaps a feeling for the potential of the applicant as an engineer.

4) Personal interview: A manager can make a judgment on the character and honesty of a job applicant, but it takes an engineer to *feel out* the raw talent and basic knowledge that an applicant has, and whether it is a good bet that he or she will make a good broadcast engineer. It is worth providing lunch and mileage money to a trusted engineer, or having a consulting engineer conduct a telephone interview and give his opinion.

In one important way, the abolition of the First Class License makes the job easier...the candidates need not be limited to those who have the license. The FCC now places the ultimate responsibility for all aspects of broadcast operation on licensee, including technical operation. Broadcasters should be careful and knowledgeable in their method of hiring engineers, whose responsibilities will include a number of technical functions that must be maintained in accordance with the FCC Rules and Regulations.

Editing starts with CMX

If you think you can't grow from absolute simplicity to total performance look at the world standard for editing.

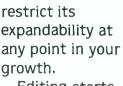
Editing starts with the CMX 340X because it performs exactly the same simple functions competitors' limited systems do. Two machine cuts editing, for instance, requires the same number of keystrokes. But for you that's only the beginning. The expandability of the 340X will not restrict its simplicity at any point in your growth.



CMX 340X keys are grouped conveniently, color coded. dedicated and easy to reach. That's one reason it's as easy to operate as most limited capacity editors.

Editing never ends with CMX because the 340X is the most expandable and sophisticated editing system in the world. All the new techniques in postproduction developed over its five-year

history have been added to the earliest 340X systems. The simplicity of the 340X does not



Editing starts with CMX because every 340X system installation includes basic

training in operation and maintenance. CMX has the world's largest staff of editing system specialists to keep you going. These experts are available to install and train you on new features as they become available.

Editing never ends with CMX because our staff editors provide complete 340X training that never stops. This training is supported by advanced seminars. newsletters. an editors' advisory panel. plus worldwide experience in post-production that only the editors at CMX

have.

Editing starts with CMX because it did. CMX built the first simple.

practical. computerassisted editing system

over ten years ago. Along with our original customers we



have continued to grow and to lead. While others have come and gone. CMX continues to be the world standard for editing. We have the ten-year track record to support you now

and in the future.

Editing never ends with CMX because your initial investment is protected from absolute simplicity to total performance. Before you invest in postproduction, look at the

difference in total investment between competitors' limited systems and CMX.

STNC ROLL

show "live" and

revise if necessary

PICTURE EDITING Time Code manipulations not necessary

The 340X has replaced many other systems: and every CMX user has stayed with us when he expanded his system. Editing never stops with CMX when editing starts with CMX.

Orrox Corporation 3303 Scott Blvd., Santa Clara, CA 95050 (408) 988-2000 Telex 910-338-0554/Chicago (312) 325-8488/Los Angeles (213) 980-7927/New York (212) 371-1122 International Representatives: Magna Techtronics, Australia/Totsu, Japan/Sight and Sound, Hong Kong/TeknoMerica, Mexico City/Arvid, Argentina/F.W.O. Bauch, United Kingdom/ Thomson, France/GTC, W. Germany/Video Promotion, Belgium/Communications Consultants, South Africa

GISMO

Provides

both position and speed control for

editing

Circle (52) on Reply Card

management, providing that a trustworthy, competent engineer is contracted. This arrangement works well for many stations. A major disadvantage is the possibility of being left high and dry if the outside services are ended and a temporary fill-in has little or no test equipment.

A successful small market or a smaller facility in a medium market:

Finances are sufficient to provide a decent salary for a combo man, or a competent part-timer, or even a fulltime engineer. They want to have a good quality sound and reliable equipment, but cannot justify going to the nth degree.

To support an engineer with the minimum in-house test equipment setup that will work well the following are necessary:

- a good analog multimeter. The Simpson 260 is almost a generic term for a VOM, but other quality units are available from B&K, Triplett, VIZ and Heathkit.
- a digital multimeter. Modern equipment needs more accuracy for many jobs than a VOM allows. The above VOM manufacturers make DVMs.

There are also well-known units available from Fluke, Dana, Keithley, Hewlett-Packard, Data Precision and Sencore.

- an oscilloscope with 5MHz bandwidth, preferably dual-trace, for AM, FM baseband, audio, and digital work. Good units are available at reasonable prices from Tektronix, B&K, Philips, Hitachi, Heathkit, Non-Linear Systems and Leader.
- a bench power supply, with 2A capacity and 0-36V output. Negative voltage output is desirable, as is a separate 5V regulated output. Many of the companies already mentioned for other equipment make power supplies. They are also easily home-built using readily available parts.
- an inexpensive logic probe or dip clip for digital IC troubleshooting. Add Global Specialties to the growing list of test equipment manufacturers as an additional source.
- a frequency counter, good to the highest frequency in use at your station: 108MHz for FM, 175 or 500MHz for RPU equipment and 950MHz for an STL. Accuracy should be good and calibration should be easy. The frequency

counter will pay for itself when used for monthly frequency measurements instead of an outside service. A receiver capable of tuning one of the WWV frequencies can be used to calibrate the frequency counter on a periodic basis. Because it is not needed for any other purpose (except perhaps AM harmonic checks), it can be borrowed, or maybe an inexpensive older receiver can be used. Avoid the small hand-held units; they often give up sensitivity or calibration stability in exchange for small size.

 audio proof-of-performance test equipment including an audio generator, a distortion analyzer and a calibrated attenuator (gain set). These units are available as separate units or as self-contained units combining all the test functions. Audio test generators with ultra-low distortion can be obtained from Hewlett-Packard, Tektronix, Genrad and Heathkit. Some models have built-in attenuators. Output levels should be at least +10dBm, and the attenuator should provide outputs from -80dBm to the maximum. If your digital multimeter has a decibel scale, the attenuator



62 Broadcast Engineering February 1982



HREE GREAT TO CLE ٨ The Sound Technology 1700 Series

Introducing three fast, accurate and easy-to-use Distortion Measurement Test Systems. All three deliver precise information for the audio professional. All three offer a multitude of features that make them indispensable tools for the engineer/technician.

TOA DISTORTION MEASUREMENT SYSTEM

NO TRO-NELLERS

Every system in the 1700 Series combines a flexible, ultra-low distortion sine-wave signal generator, a high resolution automatic-measuring THD analyzer, optional 1MD analyzer and an accurate A.C. level meter in one instrument. Not only will a 1700 analyzer clean up your act, it'll clean up your bench too.

THE FEATURES

 Fully automatic nulling circuitry that measures distortion as low as .0009%. In less than five seconds.

MODULATION DISTORTION

GENERATOR LEVEL dB

FREQUENCY

ATIC

- · A simultaneously tuned, balanced and floating oscillator that's capable of 10Hz to 110kHz. With three digit pushbutton frequency selection that's both repeatable and fast. And, adjustable from -90 to +26dBm with three precision attenuators in 10dB, 1dB and .1dB steps (with \pm 1dB vernier).
- You can measure signal-to-noise ratios with a 100dB dynamic range; floating sources from 30µV to 300 V; power in

Circle (55) on Reply Card

www.americanradiohistorv.com

either dBm or watts; push a button and reject hum and high frequency noise with built-in 18dB/octave filters (30kHz, 80kHz and 400Hz).

1710A

WHICH ONE IS BEST FOR ME?

For most applications, the 1700B will do a big job for very few dollars. With the 1701A you get ultra-low residual distortion spec's, higher output level and integral, selectable meter detection circuits. Both models are great for R and D, engineering maintenance or Q.C. The 1710A was specifically designed for the broadcast and recording industry. It's the only distortion analyzer available with balanced and floating outputs and RF1 shielding.

The 1700 Series Distortion Measurement Test Systems. Fully guaranteed for two years, parts and labor.

They're designed to be three great ways to clean up anyone's act.

S SOUND

OWER

TECHNOLDGY

1400 Dell Avenue, Campbell, CA 95008 (408) 378-6540 Telex: 357445

I		more information on how the ogy 1700 Series can help me	
1	NAME		1
	COMPANY		
	ADDRESS		
1	CITY	STATE	1
1	ZIP	PHONE	i
1 1 1 6	S SOUND TECHNOI	DGY Department 3004104	
Fe	bruary 1982	Broadcast Engineering	63

Test equipment

need not be of precise accuracy for proof measurements. Distortion analyzers are available from H-P. Tektronix and Krohn-Hite. Combined test packages can be purchased from Tektronix, Potomac Instruments. Sound Technology and Amher. Watch for proper $150/600 \Omega$ outputs and inputs (there are some units on the market designed mainly for hifi equipment servicing.) If size and weight are not of concern, this is a place to save money by getting used, older equipment from a good manufacturer.

- alignment test tapes and cartridges. NAB test tapes or those from Standard Tape Laboratory (STL) are widely accepted standards. Test tapes produced by tape equipment manufacturers are also acceptable.
- a test record, with frequency response, standard levels, vertical and lateral modes and dynamic tracking test bands. The NAB test record is most common, but there are others that are usable.

This list of test equipment will allow an engineer to perform most routine maintenance, repair, and performance measurements needed at any station. It is a complete in-house engineering shop. Of course, individual needs may vary. For example, if a consulting engineer does the annual audio proof, skip the audio test equipment and substitute a low-cost audio generator for routine troubleshooting. Also, specific applications may require some special test equipment. Stations with heavy use of RPU equipment may need wattmeters and a high-frequency oscilloscope. Directional stations may require RF impedance measuring equipment to keep tabs on the common point.

Major markets, top medium market stations and others that allow no compromises in quality, reliability and performance: Some of the additional equipment that a station needs to have when the best is the only acceptable way of doing business in all departments is listed as follows.

Audio test equipment

- wow and flutter meter;
 intermodulation distortion analyzer;
- audio sweep generator or multi-

function test sets with sweep, multiburst and automatic test operations;

- pink noise generator:
- audio spectrum analyzer;
- head flux (magnetic) meter;
- · sensitive ac voltmeters; and a
- tape tension gauge.

RF test equipment

- spectrum analyzer;
- impedance bridges for AM and VHF, with appropriate detectors. signal generators and accessories:
- oscilloscope, dual trace, triggered sweep, with 100MHz bandwidth:
- directional couplers, wattmeters for FM and RPU or 2-way maintenance:
- VHF FM deviation meter:
- signal generators with outputs available in microvolts for receiver testing: and
- specific custom test equipment from manufacturers.

Other equipment

- WWV receiver for test equipment calibration:
- precision voltage sources and other test equipment for the calibration of other test equipment;

REGISTER TODAY FOR THE SECOND ANNUAL WOSU BROADCAST ENGINEERING CONFERENCE

Sponsored by Ohio State University

and

BROADCAST magazine

July 20 through July 22

Speakers to include

Bill Rhodes, Editorial Director, Broadcast Engineering magazine Don Markley, Consulting Engineer John Reiser, FCC Irby Tallant, FCC Dick Cassidy, V.P. Engineering, NPR Walley Johnson, Director ABES

Here's a partial list of topics and papers to be covered:

Antenna Fundamentals Basic DA's DA Maintenance DA Proofs Antennas, FM and TV Seminar Cost: Only \$99.00 for three days (\$90 if paid by March 31)

For more details and information on room rates, call or write:

John Battison Director of Engineering Ohio State University/WOSU 2400 Olentangy River Road Columbus, Ohio 43210 Phone: 614-422-9678

Thermodyne is the only case you can repair in the field.

Let's face it, not everyone is going to handle your equipment with the same loving care you do. To them it's just another suitcase.

SHOK-STOP cases are designed to protect your equipment but occasionally you may lose a latch or hinge to someone's moment of carelessness. Don't panic. Your equipment will still be safe and secure and you can replace the hardware in just seconds.

To find out more about the incomparable SHOK-STOP case and our unique field repair kit, send us the quick response coupon or call us today at (213) 603-1976.

-- QUICK RESPONSE

Send me your latest catalogs and price sheet. I'm interested in cases for:

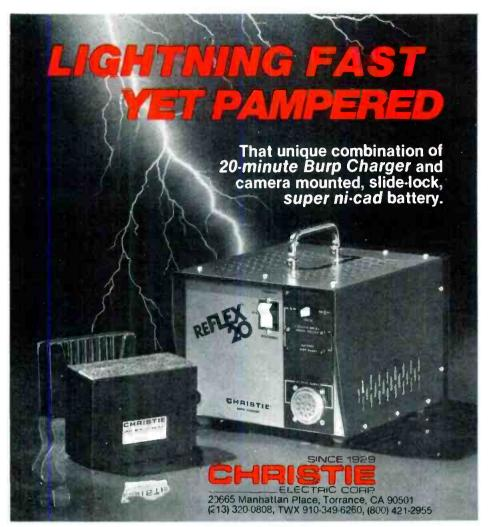
Call me. I need a price and delivery quote for these items:

Send to: THERMODYNE INTERNATIONAL LIMITED 20850 S. Alameda, Long Beach, CA 90810



Laurei and Hardy & Larry Harmon Pictures Corporation Licensed by Larry Harmon Pictures Corporation

Circle (57) on Reply Card



Circle (58) on Reply Card

NEW FM AND TV FIELD STRENGTH METER FIM-71

 Accurate - Direct Reading - Volts or dB ■ 45 MHz to 225 MHz - Continuous Tuning ■ Peak or Averaging Detector (switch selectable) ■ Wide or Narrow IF Bandwidth (switch selectable) ■ 20 dB or 60 dB Meter Range (switch selectable)
 AM or FM Demodulator (switch selectable) ■ Calibrated Dipole Antenna, Mounted on Case for Near-Ground Measurements or Removable for TASO Measurements ■ 140 dB Measurement Range (1 µV to 10 V) ■ 4½-Inch, Mirrored

Scale, Taut-Band Meter Front Panel Speaker Recorder Output Rugged, Portable Package Calibrated Signal Generator, 45 MHz to 225 MHz Battery or External Power Use as Signal Source/Selective Voltmeter for Insertion Loss Measurements of Filters, etc. Measures FM Harmonics to -80 dB



CONTACT US FOR DETAILS.

OTOMAC INSTRUMENTS 932 PHILADELPHIA AVE. SILVER SPRING, MD. 20910 (301) 589-2662

Circle (59) on Reply Card

www.americanradiohistory.com

Test equipment

- pulse generator for digital troubleshooting;
- · FM field-strength meter; and
- telephone line test sets for remote lines.

There are many small test sets, fixtures and special tools that are needed to keep specific pieces of equipment in top condition. Even the smallest stations will want a few of these items, such as head height gauges, tape strobe or turntable strobe discs and stylus tracking force gauges.

Some basic questions

To summarize, the process that precedes the final decision as to what test equipment is required to handle the needs of a specific station, we must return to the list of concerns at the beginning of this article.

One, does the amount and type of test equipment fit the needs of the engineering staff? Will a good engineer have equipment matching his capabilities, making him efficient, or will he be left wanting now and then? Will a combo man have a bench full of stuff he does not know how to use?

Two, do station programming and production needs require sophisticated equipment. or is the station equipped with more basic facilities? An investment in higher technology will require a parallel investment in personnel and supporting test equipment to keep it working as it should.

Three, does the station require the best performance to keep pace in a highly competitive situation, or is it a single-station market with no real competition? Does the station's financial situation match the desires for competitive performance and the effort and investment needed to achieve that performance?

Four, will the station be changing courses in the future? Is it management's intention to add features to the station operation such as remote capability, news 2-way systems, automation systems, additional production facilities or equipment replacement? Money might be saved by equipping the engineering test bench ahead of schedule, considering inflation.

Five, have the dollars required to purchase necessary test equipment been considered in all of the station's plans?

If you plan carefully, the right test equipment will be available to the engineering staff, making them worth more to the station because of their increased efficiency in keeping station equipment at the required level of performance and reliability.



Plug Better Sound Into Your Picture

The Dolby^{*} Cat. No. 221 or 255 module allows you to plug the benefits of a Dolby A-type noise reduction directly into your Sony[®] BVH-1000/1100 or Ampex[®] VPR-2 1" VTR* Operation is fully automatic. And at long last the audio performance of your VTR will rival that of professional audio tape recorders.

Dolby A-type noise reduction has been accepted for years throughout the world for high-quality tape recording and other audio transmission and storage media. It provides 10 dB of noise reduction from 30 Hz upwards, increasing to 15 dB at 9 kHz and above, without the audible side effects (such as noise modulation and with more conventional techniques. Dolby noise reduction can also lead to lower distortion, as it permits more conservative recording levels to reduce the risk of tape saturation.

Today wide audio bandwidth and low noise are becoming commonplace in many parts of the television origination/transmission chain. Contact us to find out how Dolby noise reduction can prevent the VTR audio track from being one of the weak links.

Circle (80) on Reply Card

*Outboard Dolby noise reduction units are available for use with virtually any other video or audio

DD Dolby

Dolby Laboratories Inc.

0

731 Sansome St. San Francisco, California 94111 415-392-0300 346 Clapham Road London SW9 9AP England 01-720-1111



Even the most sheltered observers should have realized by now that the cost of energy resembles a song by Johnny Cash: it is "high and rising." It does not seem likely that any significant technological breakthrough will cause a drastic reduction in the power bill for those who use copious amounts of electricity. This category would include most high-powered facilities, particularly those that operate high power TV stations.

Much has been written about routine ways in which energy con-

sumption can be reduced at a broadcast plant. These steps primarily involve using good common sense and reasonable maintenance techniques. For example, it is not a good energy conservation measure to allow tower lights to stay on 24 hours a day, simply because a photocell is inoperative. In a similar manner, if it is desired to maintain the heat inside the transmitting building during the winter months, the transmitter exhaust air should be used to the maximum practical extent for this heating function.

It makes no sense whatsoever to draw in outside air to cool a transmitter, which is then exhausted and at the same time to have a heating system in the operating huilding.

An additional waste of energy that is often overlooked is an inoperative antenna heater controller. Often the antenna heaters are turned on when the weather appears threatening and are left in the full "on" mode until about two days after the last cloud has disappeared from the area. A controller can be purchased for a







Circle #82 "Send Literature Only" Circle #83 "Have Salesman Call"


Versatile, Affordable Titlers From Video Data Systems





reasonable price and will minimize the amount of energy used and maximize the protection to your antenna system. A controller should be used that senses both precipitation and temperature. These units provide more reliability than depending upon an operator who may be miles away from the antenna site.

Transmitter building heat Many transmitting facilities are unattended. Also, a large percentage of transmitting buildings do not have any water inside the building. Silicon diodes do not have the demand for heat dissipation that mercury vapor rectifier tubes possessed. A modern aircooled transmitter can be expected to function at temperatures well below freezing without deterioration of performance. Therefore, the question of building heat should be given some consideration. It may be desirable to



BELAR CALL ARNO MEYER (215) 687-5550 ELECTRONICS LABORATORY, INC. LANCASTER AVENUE AT DORSET. DEVDN. PA 19333 · BDX 826 · (215) 687-5550 Circle (85) on Reply Card

leave the heater turned off except during periods of maintenance. In any case, thermostats should be reduced to their lowest setting while the building is unattended. Locations in which water-cooled transmitters are used, whether liquid or vapor type, must be carefully protected from freeze-up in the winter. Complex heating systems are necessary with safeguards and backup systems to ensure that freezing does not occur. However, this is a different problem than that of simply maintaining efficiency, and one that is more properly covered in discussions of transmitter plant design.


The largest energy consumer at most transmitting facilities is the transmitter itself. Depending upon the type of facility and the power level used, this may or may not be a profound realization. For example, a 250W transmitter will draw little power from the line and certainly will not justify any great amount of expenditure in an effort to reduce the power bill. For example, with AM and FM stations, the only reasonable tactic when buying a new transmitter is to evaluate the transmitter's anticipated power demands. This evaluation becomes more critical as the power level increases.

AM transmitters

For AM stations the most important factor is the anticipated power demand from the mains when the transmitter is operating under modulation. The power demand at zero modulation is only of academic interest, as this is far from the normal operating mode for AM transmitters. Yet 100% modulation under tone results in a greater energy demand than when the transmitter is operating with normal modulation. However, the tone-modulated power demand will be much closer to the operating power demand of the transmitter when heavily modulated with program material. Therefore, this specification is the one that would be of most concern.

Actual efficiency of the final amplifier stage in the transmitter is also only of interest to engineering. Management is not concerned with rather mundane things such as the size of the power bill and the coverage of some far away city. For this reason, managers normally expect to see the transmitter operating at the maximum allowable power and would prefer to see the power bill disappear completeHow waterself to be

Allow yourself to be introduced to the most flexible and sophisticated character generator in the industry. The Flexicaster's proven flexibility and performance makes it the only choice for system operators with foresight. Others will give you a choice of fixed stock formats with no capability of expansion. The Flexicaster grows with your needs.





3. What about applications? The Flexicaster fits to your needs. Remote access channels, weather programs, up to 15 channels controlled from one keyboard, newspaper computer interfaces, many software programs, external video interfacing, you name it. 2. No more frustrating hours of keyboarding. The Flexicaster's "one-key" operational simplicity makes it ideal for novice operators. Graphics and display features that others call optional are included in the basic system.



How about advertising displays? The Flexicaster can generate sales with its optional animated graphics system, and teleslide color slide inserter. For classified ads, no re-keyboarding is necessary with a newspaper computer interface.

High quality displays are basic to the Flexicaster. Graphic characters built into the software allow for creative and aesthetic programming. Character edging, upper and lower case, 8 character sizes, 8 background colors and completely flexible regions are just a few attributes awaiting you.

Make it easy on yourself. Get a flexible system today, for no frustrations tomorrow.

For Character Generators: 3855 South 500 West. Suite S Salt Lake City. Utah 84115 (801) 262-8475

For Canada: 2750 Pittleid St. Laurent: Quebec H4S 1G9 (514) 335-0152





For Test Equipment: 2446 N. Shadeland Ave. Indianapolis, Indiana 46219 (317) 357-8781

For Distribution Equipment: 2960 Grand Ave. Phoenix. Arizona 85061 (800) 528-4066

Circle (86) on Reply Card



The Most Cost-Effective Telecine Projector Available

The ATHENA 6000 is designed to meet professional requirements in NTSC. PAL and SECAM countries

- Automatically phaselocks to NTSC. PAL or SECAM field rates
- Unlimited hold time in still frame mode
- 1-2-4-6-8-12-24 frames per second, for ward or reverse totally without flicker
- Remote control option
 Two-year parts and
- workmanship warranty
- Modular assembly easy maintenance

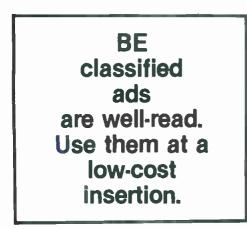
For more information confact

L-W INTERNATIONAL 6416 Variel Avenue Woodland Hills. California 91367 U S A Telephone: 213 348-8614





Circle (101) on Reply Card



Plant efficiency

ly. In an existing facility, not much can be done about the energy consumption of the transmitter itself other than to keep it carefully tuned to see that the overall efficiency is optimum.

When replacing an AM or FM transmitter at the higher power levels, it is wise to evaluate the power consumption of the equipment itself; not the final amplifier efficiency but the overall power demand of the equipment when operated at the rated power output. Once the transmitter is in place, no significant changes can be made to its efficiency. It should be realized that the manufacturer's attempt in the design stages of a piece of equipment is to cause it to operate as efficiently as possible. It is highly unlikely that a field modification by other than factory design personnel will cause any significant efficiency increase without resulting in unwanted side effects. Beware of the "shadetree" engineer who has a wonderful idea for adjusting the screen grid on your final amplifier to improve overall efficiency. Changes outside of the design area are more likely to result in such unwanted phenomena as shortened transmitter life and decreased overall bandwidth. If you are not a design engineer, do not try to change the design of an accepted product. Modifications of the transmitter may cause it to lose its type acceptance as specified in the FCC Rules and Regulations.

FM transmitters

FM transmitters carry only a single power demand rating. FM transmitters draw the same amount of energy from the line whether or not they are modulated. The total power resides either in a carrier or in a carrier and sidebands as the transmitter is modulated. That is why the plate current meter on a FM transmitter does not vary under modulation (if properly tuned). Again, the FM transmitters are normally designed for the optimum compromise between efficiency and bandwidth. Any significant changes in the final amplifier section to improve overall system efficiency are not advised.

The largest consumers of energy are TV transmitters, and in particular UHF TV transmitters. VHF transmitters still use vacuum tube technology in tetrode amplifiers. Most modern transmitters are only using tube-type amplifiers at the high-power levels with the low-power stages being transistorized and, in some cases. broadbanded. The area of UHF TV transmitters is where the greatest variation exists.

UHF transmitters

All high-power UHF transmitters use klystron amplifiers. These vary in that they may be of either 4- or 5-cavity design with either internal or external cavities and may be cooled either by liquid or vapor. This paper will not attempt to argue the advantages of one type of klystron over the other.

The earliest klystron amplifiers were external cavity types and were liquid and air-cooled. A big change in the industry occurred when internal cavity klystrons were introduced at the 30kW and then 55kW power levels. These klystrons came pre-tuned for the low, middle or high UHF channels. Some tuning was available externally in that the cavities could be adjusted for operation on the desired channel. However, coupling between cavities was not readily adjustable in an integral or internal cavity klystron system. External cavity klystrons offered the advantage of slightly greater adjustability in that both the tuning and coupling between cavities was adjustable in the field to optimize the performance on a given channel. However, this advantage of greater range of adjustment is accompanied by much more lengthy setup time to prepare the klystron for use. It cannot be disputed that the integral klystron is easier to place in service when it arrives at a transmitting facility. In a similar fashion, it cannot be disputed that the external klystron can be adjusted more critically for use on a particular channel in the field. However, the point of efficiency does vary somewhat.

In the use of integral cavity klystrons, an anode pulser was developed that switched the anode voltage to change the beam current during sync pulses. Effectively, the pulser switched the klystron between two different operating conditions in an attempt to conserve energy during those periods when less than maximum power output was required. This savings in energy also brought a new problem. It was necessary to include more pre-correction circuits in the transmitter exciter to reduce incidental phase modulation distortion caused by switching the klystron. This efficiency battle has continued between the internal and external klystron manufacturers to this date. It must be realized that efficiency should not be the sole criteria for evaluating klystron amplifiers. The ac-



Can you afford not to consider cost-effectiveness when purchasing a video editing system?





FACT: Price/performance. The Datatron Vanguard[™] delivers more editing power, for fewer dollars than any other system.

FACT: Speed of operation.

The Vanguard edits faster, with fewer keystrokes, and automates more functions than competitive systems. The Vanguard is simple to operate and easy to understand.

FACT: Reliability. The Vanguard works "out of the box" and keeps on working. Datatron has been building reliable editing systems since 1967. FACT: The Vanguard has standard features that others charge extra for i.e., Memory, List Management, Time Code Readers, and more... FACT: The Smart Scan[™] allows manipulation of time one thing money can't replace. Capable of edit

compression, expansion and motion effects.

FACT: Cost effectiveness may be an extra to others, but it's standard in...



Circle (89) on Reply Card

/544-9970 • TWX 910-595-1589

TUSTIN, CA 92



Plant efficiency

tual quality of the transmitted signal should still be given primary consideration. Techniques to improve efficiency should only be used when minimal degradation of the output signal is maintained.

Transmitter manufacturers have done an outstanding job over the years of improving exciter quality and the efficiency of the klystron amplifiers themselves. The advent of SAW filters and micro-electronics have combined to produce TV transmitters that have specifications approaching those advertised for video distribution amplifiers in the not-too-distant past. It is not unusual to look at the output of a 55kW transmitter and see difphase ferential and gain measurements that previously were thought to be acceptable at the output of the studio-to-transmitter link. However, beautiful exciters do not reduce the power bill.

Recent improvements

Some areas of recent development have caused improvement in klystron efficiency. Others appear to have great promise for the near future. Varian has developed a transformer for the output of klystron amplifiers that improves the efficiency of the klystron by optimizing the impedance match at the output coupling. Tests using the variable output coupler have demonstrated efficiencies as high as 59% while maintaining transmitter output characteristics within FCC minimum standards. This was done by using a considerable amount of correction for differential phase and gain errors in the exciter itself. On the other hand, other klystron manufacturers have been experimenting with anode pulsers on external cavity klystrons with some improved efficiency noted.

Perhaps the development that shows greatest promise for UHF TV transmitter efficiency improvement is the grid-modulated klystron. It appears that the industry may be coming full cycle and returning to TV transmitters that are modulated in the final amplifier section. Considerable work has been performed by Philips and Valvo to produce a klystron that is modulated by a grid electrode. Preliminary indications with this device indicate that amplifier efficiencies in the mid 70s should be realized in the near future. This is obviously a significant improvement over the low 40s of recent years. Although grid modulation of the klystron will require some additional RF filtering following the final amplifier, the

1-time cost of this RF plumbing should be more than offset by the savings in the power bill.

Amplifier efficiency improvement results in energy savings both directly and indirectly. The direct savings is in the obvious reduction of beam power supplied to the klystron amplifier. The indirect savings results from the reduction in the amount of waste heat that has to be carried from the transmitter in the form of hot water or steam. The reduction in the heat that must be dissipated permits smaller blowers and smaller pumps with a resulting reduction in the overall power bill. Also, the reduction in the beam power requirement permits smaller power supplies with a lower initial cost for the transmitting system itself.

In purchasing a new transmitter, the engineer should give careful study to the actual power demands of the equipment and the possibility of future changes to the equipment that might cause overall efficiency to be improved. Except in those cases in which the effective radiated power of the FM or TV station is at the maximum permitted value, no great savings can be accomplished by changing the transmission line size or type. Although it is possible by such changes to decrease the transmitter power output for a given effective radiated power, human nature dictates that management will ask to have the effective radiated power increased to the maximum allowed by the transmitter output capability. This author has never been asked by a licensee to design a more efficient plant while maintaining the same effective radiated power. Instead, the request has always been to get that one or two additional kilowatts of ERP with the hope that such a fractional increase might finally fill in the hole that the manager discovered 10 years ago in some distant suburb.

In existing transmitting facilities, energy conservation can best be accomplished by good maintenance and by maintaining the transmitting equipment in the best possible condition. The greatest improvement in plant efficiency can be effected at those times that new equipment is being purchased. However, it must be remembered that energy efficiency is not the sole criteria. The transmitter that will barely pass the proof is going to be a continuing headache for years to come, and the station manager will forget about the low power bill if the signal does not look or sound good or if his transmitting plant fails to be reliable.



Over 20 years of cartridge experience brings you the new Fidelipac Master Cart Π - the ultimate tape cartridge.

- Superior performance in any tape machine.
- Extremely low friction tape path for minimum wow and flutter and longest tape life.
- New front corner post for precise tape alignment and excellent stereo phase stability.
- Factory loaded with Fidelipac's exclusive HOT TAPE[®], for up to 8dB more output than standard tapes.

GET YOUR HANDS ON MASTER CART Π !



Circle (92) on Reply Card

NOW! **CONTINENTAL'S 1 KW AM**

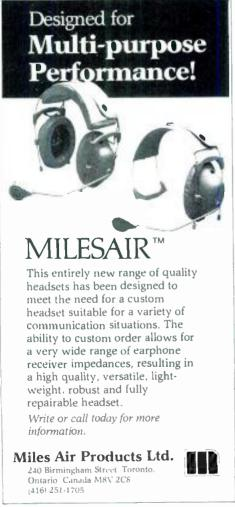


Pulse width modulation in an efficient 1 kW package; efficiency and reliability of a tube-powered final: clear. crisp sound of transformerless modulation; ready for AM stereo. Switch-mod system allows maximum modulation level at all power levels while providing costeffective operation.

Write for brochure on 314R-1: Continental Electronics Mfg. Co. Box 270879 Dallas, TX 75227 (214) 381-7161



Circle (93) on Reply Card





Circle (94) on Reply Card 76 Broadcast Engineering February 1982



Bob Cooper (left), sales manager, and Dan Mulhern, vice president of Cramer Video Inc., look over the company's equipment inventory, much of which is now sold into the broadcast market.

Equipment and service from a dealer's viewpoint

By Bebe F. McClain, president, B. F. McClain Productions, Asheville, NC

Many broadcasters who formerly bought much of their equipment directly from manufacturers have recently joined those traditionally preferring to buy from dealers. These dealers provide a wide array of equipment and all types of services including modifications and advice.

As specifications of so-called industrial video equipment approach that of broadcast gear. many broadcasters are turning to dealers servicing the industrial market with the newer, high quality industrial equipment. In many cases, they are finding that the line between industrial equipment and broadcast equipment has not only grown faint but has, in essence, disappeared.

The following comments were drawn from an interview with Bob Cooper, sales manager, and Dan Mulhern, vice president. Cramer Video Inc., Needham, MA. The company, serving both the industrial and broadcast markets, has a good vantage point from which to observe definite trends effecting the future of broadcasting. The main areas discussed were cameras, test equipment, processing equipment, audio equipment and editors.

Cameras

The use of moderately priced

cameras in the \$20.000 to \$40,000 range in broadcasting is not new. In the past, small market stations had to use these cameras. What is new is the use by large market stations and the fact that they are using the cameras in fairly good numbers. There are two basic reasons for these trends.

First, the requirements for ENG/EFP cameras has outgrown the news crew. From news to programming, including magazine format production, employees want their station to provide ENG gear to shoot location footage. The large stations did not bat an eye at spending up to \$70,000 for a good ENG camera when they knew that eight to 10 of these would satisfy the needs of the news department. But now they are concerned because they need four times as many cameras to supply the various departments.

Second, these cameras are being placed in the hands of younger. less experienced crews that are more artistically oriented, without the engineering background to run the complicated ENG equipment. Furthermore, they are not particularly interested in learning how.

These new cameras were designed for the high end industrial and educational market, which is populated by the same type of people. These cameras have more automatic cir-

ARRI HMI LIGHTS

HMI is the first new light since quartz halogen. ARRI HMI lights are also new: specifically designed to make the most effective use of the HMI bulb's efficiency.

By now it's common knowledge that a 4K HMI bulb puts out 102 lumens per watt at 5600 degrees Kelvin; whereas a tungsten bulb, filtered for daylight balance, puts out between 15 and 20 lumens per watt.

That's astounding efficiency. But that's the bulb's output. How much of that light gets onto the subject depends on the efficiency of the lamp-head. How many watts are drawn depends on the efficiency of the distribution system. HMI bulb efficiency has made it worthwhile to overcome the draw-



Connectors and switches on ARRI HMI ballasts are recessed. A yellow ground test button lights up if you have a good ground.

backs – notably flicker. ARRI hegan on that early. We've been making motion-picture lighting equipment since the Thirties. In the Sixties, we began experimenting with HMI's forerunner, Radium street lights. In 1972, we pioneered the use of HMI for filming, at the Olympic Games. But at the Olympics we were still plugging the new HMI bulbs into conventional lamp-heads designed for tungsten point sources. (HMI, of course, is an arc.) As Osram perfected the HMI bulb, one thing became obvious: Since efficient output was the HMI bulb's claim to fame, the delivery system must, above all, be as efficient as possible. That meant *new* lighting designs.

ARRI's engineers didn't have to adapt. Their new lamp-head designs take maximum advantage of the HMI bulb's characteristics. The ARRI 4K, for example, has a 19.7 inch diameter Fresnel lens. Most other 4K HMIs use a 14 inch. Peter Edwards is Supervising Lighting Director at CFTO-TV in Toronto; and he is Chairman of the Society of Television Lighting Direc-

4000W light shown here has 19.7 inch Fresnel lens with wire safety grid.

Yoke position is adjustable

altered center

of gravity.

for

Tube frame protects ignition housing, acts as floor stand. tors, Canada. He has won two Emmy Awards for lighting. He ran side-byside tests for CFTO of the ARRI HMI 4K and two other brands of imported HMI 4K lights. "At 40 feet and full flood position, the best of the other two measured 150 foot-candles; the ARRI measured 200 foot-candles; says Mr. Edwards.

IMAGING EQUIPMENT SINCE 1917 Circle (95) on Reply Card

500 Route 303. Blauvelt, New York 10913. (914) 353-1400. And 500 No. Victory Blvd., Burbank, California 91502. (213) 841-7070.

Canada: ARRI/NAGRA Inc., 6467 Northam. MissIssauga, Ont. L4V 1J2. (416) 677-4033.

ARRI HMI lights are available in the four standard AC configurations: 575W, 1200W, 2500W and 4000W, plus a 200W battery-powered unit. Shown here: the 4000W.

www.americanradiohistory.com



Write for brochure on 814R-2 Continental Electronics Mfg. Co. Box 270879 Dallas. TX 75227 (214) 381-7161



78 Broadcast Engineering February 1982

Equipment

cuits, so that setup is a matter of turning on the power switch with nothing more complex than pushing a white balance button. Many of the cameras selling for \$10,000 to \$20,000 today are technical spin-offs of those 5-yearold designs with the added benefit of having found, in the interim, a cheaper way to make a camera with similar quality.

Test equipment

The fact that these cameras make use of the automatic circuits to offer easy setup means that many pieces of sophisticated test equipment no longer have to accompany the crew into the field. The argument for making the cameras simpler to accommodate the technically less knowledgeable personnel also argues that they would not know how to use the field test equipment. The most sophisticated pieces of test equipment going into the field today are the portable battery operated units such as small waveform monitors and oscilloscopes. These are used to check gross camera operating parameters and levels to make sure that the signal is there.

In terms of overall test equipment, we are seeing a drop off in field use. However, the studio use of test equipment is being maintained.

Processing equipment

Because the automatic circuitry is used and superfluous test equipment is not dragged into the field. sometimes the resulting video needs some manipulation—such as correcting an improper white balance setting. In some cases where a scope was not used, the tape ends up with the levels too low because the iris was not calibrated.

Processing equipment includes a time base corrector, color corrector, audio equalizers and special parametrics to get rid of unwanted background noise. It has become increasingly more important to have good processing equipment.

Another use for this equipment is for the mixing of formats. Today, much ³/₄-inch footage is cut into recordings from 1-inch equipment. When those ³/₄-inch scenes are bumped up to 1-inch, they often need compensation.

For these reasons we have seen a sales upsurge in the area of processing equipment.

Audio

The audio that we are selling into the broadcast field tends to be of fairly good quality. There is definitely a preference for the rugged design. A good example is the AKG microphones that can stand a great deal of punishment. You can drive nails with them. Also many of them are field repairable. The AKGs have a field replaceable element.

We also see a greater degree of the portable battery-operated audio mixing equipment. Many people are using standard U-matic video equipment that has only two sound tracks. If one is given over to time code (as it nor-



Dan Mulhern, vice president of Cramer Video, at the SMPTE convention, inspects a new low priced industrial/broadcast camera.

mally is), that only leaves one audio program channel.

We used to be able to put program audio or closed microphone on one track and wild sound on the other and then mix them when we got back to the station. This is not possible anymore. Even in the so-called broadcast, or BVU type portable U-matic, people are finding that the third track designed for the time code is not adequate for the task for a number of reasons. Many are opting to put their time code information on one of the higher quality audio tracks. usually channel 2 if they are into the CMX system. This leaves only a single audio track to do the live mix. That requires some good andio monitoring if you are going to dump the field mix onto that single track of audio and then process it when you get back. It's either that or live with the audio mix that you do live in the field.

Editors

Editors are as important as everything else because we have gone to great pains in other areas to select items that are easy to use and fairly inexpensive. Yet with editors we are creating programs that are more sophisticated than the slapped together news shots cut half an hour before airtime and reduced from a 5-minute piece down to a 20-second spot. The editorial process for these special programs is much more complex. Often there are requirements to intercut field footage with studio footage, to do split edits, to sweeten the audio, and to add music under or voice over. These are things that cutsonly type systems-such as the Sony 440, the JVC RM-88 and the Panasonic equivalents can not handle. We see people using the simplicity of the front end equipment and bringing the necessary sophistication to the production process in the postproduction area. To do that, a lot of the broadcasters are turning to editors like the CMX Edge, which can guarantee them absolute color frame accuracy.


Broadcasters are making use of both internal and external transitional effects such as lap dissolves, wipes and keys, which are cumbersome, if not impossible, to do with standard editor controllers.

We find that broadcasters want the capability of such things as an edit decision list and an edit event bulk memory storage to prepare several different versions of the same basic program for evaluation and possible subsequent recutting. These new editors make that sort of manipulation much more feasible and efficient.

We also find broadcasters preferring the subjective simplicity of systems such as the CMX Edge that does not intimidate the less experienced or part-time editor. Many more people are wanting access to the editors at the stations. and there is little time for extensive technical training. The turnover rate is also something that the stations have to contend with, so they prefer editing equipment that is not too complicated or customized. And, of course, they are purchasing more editors because of increased production demands.

The bottom line, as far as the dealer is concerned, is that many of these items that were originally intended for the high end user and the educational community have found definite cost effective applications in broadcasting. Thus. more broadcasters are seeking out the video dealer to inquire about applications of this new equipment for television.





The SE/3 is a new-generation, programmable Switcher/Special Effects Generator that offers extremely sophisticated control, editing and effects capabilities at an astonishingly low price. The secret of both price and performance lies in a powerful microcomputer that replaces most of the digital logic found in other switchers, and in an innovative, transition-centered approach to the system architecture. Providing full computer control of all switching and effects, the SE/3 has 12 inputs, full BC crosstalk and distortion specifications and an RS-449 port for editing. Two-and-athree mix/effects amplifiers can simultaneously air five different sources and three wipe patterns without lockouts. It provides for the programming, storage (of up to 200 shots) and instant re-creation of any desired sequence of patterns, pictures and transitions.

A contact-closure editing interface is available for initiating any pre-programmed event. The slim-profile control panel (only $1\frac{3}{4}$ " deep) can be installed remotely from the main chassis for maximum flexibility. Yet the SE/3 costs only \$14,000.

Send for complete details.

An ECHOlab Signature Instrument



half separate pattern

generators and

Waveguide improves transmission line efficiency

By Richard E. Fiore, president, Comark Communications Inc., Southwick, MA

The typical approach for selecting a transmission line system for broadcast installations is to choose the most appropriate coaxial line size. Today, when every unnecessary kilowatt used is money wasted, it is important that the optimum transmission line is tailored to meet the needs of the system to obtain maximum efficiency. Calculations show that for UHF TV frequencies, which fall within 80% to 95% of the high frequency cut-off range of an applicable waveguide size, optimum attenuation characteristics can be obtained, while avoiding extraneous moding problems. This is particularly true of long, straight sections of waveguide such as a vertical tower run. Because there are no waveguide bends. twists or other asymmetrical components, the possibility of higher order modes is virtually nonexistent. Also, optimum impedance characteristics occur in this frequency spectrum because waveguide impedance variation becomes less susceptible to normal manufacturing tolerances.

A careful examination of technical aspects and economics of using waveguide instead of coaxial line will reveal that the only undesirable feature of waveguide on tall tower structures is that of additional wind loading. Just how much of a problem this really represents is debatable. because some tower manufacturers make a fuss over the use of waveguide. Others make no fuss at all. From a practical standpoint on a new tower installation, the difference in initial cost of waveguide vs. $(8^{3}/_{16}$ -inch and 9-inch) copper coaxial line will more than pay for any beefing up of the tower structure in the short term, and the greater efficiency of operation will delight the station owner in the long run.

An excellent example is born out by the use of WR 1400 waveguide for a vertical tower run designed for Channel 63. At the centerband frequency of Channel 63 (767MHz), the attenuation factors of the line sizes in question are:

	Theoretical dB/100'
$8\frac{3}{16}$ -inch DIA -75 Ω coax	.113
WR 1150 waveguide	.112
WR 1400 waveguide	.06

Various manufacturers' waveguide materials including Comark's WR 1500 and WR 1400 waveguides. exhibit optimum attenuation characteristics, as shown in Table I. For minimum wind loading considerations of those shown, WR 1400 should be the waveguide size used. By custom designing the

Table I.

waveguide run to the desired channel, maximum power transfer can be achieved with considerable monetary savings.

If the financial reduction associated with using waveguide is not convincing enough, consider that a properly designed and installed waveguide system will provide trouhle- and maintenance-free operation for many years at a lower purchase price than another type of transmission line of comparable power capability.

Based on percent efficiency, 8_{16}^{3} inch DIA coax and WR 1150 are essentially equal. However, WR 1500 waveguide computes to be 12% more efficient. For each 100kW of power generated on the ground level, 12kW more will be delivered to the antenna. The long term savings associated with this improvement in efficiency amounts to more than \$7500 per year based on national average energy costs (1980 power costs) and a 36% plant efficiency factor.

Waveguide exhibits the unique feature of decreasing attenuation with increasing operating frequency. Operating bandwidth is defined as a function of low frequency cut-off where:

$$\lambda_{CO} = 2 \text{ a (inches)}$$

$$f_{CO}(MHZ) = \frac{11,803}{\lambda_{CO}}$$
Waveguide
Cross Section
$$b = \frac{1}{2} \frac$$

The operating bandwidth of any given size waveguide is defined as:

- f_1 = Lowest frequency of operation
- f_2 = Highest frequency of operation

Plotting attenuation vs. operating frequency for any size waveguide that will operate between the frequencies of 470MHz to 800MHz. it is shown that for frequencies defined hy $f_1 = 1.50 \ \lambda_{CO}$ and $f_2 = 1.90 \ \lambda_{CO}$. then the attenuation characteristic will be minimum and not vary hy more than .01dB/100' between the limits of f_1 and f_2 . Table I lists the optimum size waveguide for minimum attenuation of frequencies contained in the UHF TV broadcast band.

Optimum	Operating Frequency		Theoretical Attenuation	
Dimensions	Low	High	Maximum	Minimum
WR 1600 a = 16" b = 8"	470MHz	650MHz	.07dB/100'	.05dB/100'
WR 1500 a = 15" b = 7.5"	580MHz	750MHz	.06dB/100'	.05dB/100'
WR 1400 a = 14" b = 7"	690MHz	800MHz	.06dB/100'	.05dB/100'

Ac power distribution for optimum performance

By J. B. Pickard, AM products development manager, Harris Broadcast Products, Quincy, IL

For many years, engineers have recommended that 3-phase power distribution systems should be closed delta or WYE configurations providing better radio and TV transmitter performance by helping prevent line unbalance. Operation with substantial voltage unbalance from line to line results in higher than normal signalto-noise ratio in the transmitter output signal, increased 3-phase transformer heating, and hot 3-phase motors.

Even a device as simple as a 3-phase motor should be operated from a power line in which the voltage is balanced within 1%. It takes only a 3.5% line unbalance to produce a 25% increase above normal temperature. A 5% unbalance will cause destructive temperature rises of 50% greater than normal.

Similar characteristics can be expected in the windings of a 3-phase power transformer inside a transmitter. Transformers and motors can be designed with extra safety features where thermal rise is limited to acceptable levels. However, in this case, other transmitter parameters cannot be made acceptable at a reasonable cost.

The most difficult parameter to meet with power line unbalance is transmitter noise performance. Most large transmitters use 6-phase or 12-phase high voltage power supplies. The energy storage capacitors are expensive to install and large stored energies make destructive faults inevitable. A good design will have sufficient energy storage capacitors to meet the specified signal-to-noise ratio, but not much more. When the equipment is then operated from an unbalanced line, the power supply ripple frequency will be twice the line frequency instead of six to 12 times. It becomes obvious that it would take three times as much energy storage to achieve the original performance goal.

How does a line unbalance occur? Rarely would a large commercial power producer generate unbalanced voltage, so we must look elsewhere in the system. Large single phase power users on a power circuit can cause uneven distribution of the line currents in the system. Uneven currents through balanced impedances will result in line-to-line voltage unbalance.

Another likely source of this problem can come from unbalanced impedances in the power distribution system. Unbalanced impedance will always be seen when an open delta 3-phase distribution system is used. Transformer design textbooks clearly show that voltage regulation of an unbalanced system is poor.

Figure 1 shows open and closed delta systems. The closed delta impedance looking into each terminal (A, B and C) is exactly the same. That is not the case in the open delta configuration. Depending on the impedances of the transformers in the open delta circuit, line voltage unbalance sufficient to impair satisfactory operation of the overall transmitter may result.

The only advantage of the open delta is lower cost, and this is partially offset by the fact that two transformers capable of .577 the total KVA are required instead of three .333 KVA transformers. Some broadcasters have experienced difficulties with open delta systems. However, when a third transformer was added to close the delta, the problems disappeared.

Another problem that can occur with an open delta system is caused by lightning and switching transients. When lightning strikes or heavy loads are switched on a power distribution system, high voltage transients are propagated throughout the system. Unbalanced impedances will enhance these transients and can cause transmitter damage, particularly to solid state rectifiers.

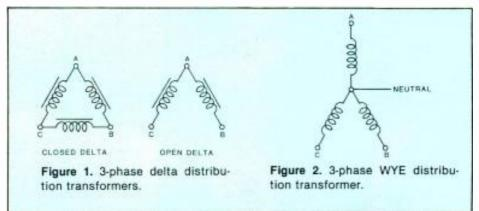
Many transmitters are located at the end of a long transmission line that is highly susceptible to transient phenomena. Devices such as metal oxide varistors are inexpensive and effective in reducing overvoltage spikes. These units are limited in the amount of energy that can be dissipated, but will handle very large currents if designed properly. You cannot take a direct lightning hit and still operate, but not many things will. Installation of a third transformer and transient protection devices, in some cases, have eliminated the difficulty of transients.

The WYE connected system is also considered a symmetrical form of 3-phase power distribution. All impedances are balanced as seen from each terminal (see Figure 2). It is important when using a WYE connected system that the fourth wire (neutral) is connected to the mid-point of the system as shown in the diagram. When this connection is made, it provides a path for the zero sequence currents as well as any harmonic currents that are generated due to the rectification of the secondary voltages.

Many transformers are supplied with all of the primary terminals available so that either a delta or WYE connection can be made. Table I shows the different line-to-line voltages that are available with this configuration.

In summary, both symmetrical power distribution systems are satisfactory because of their balanced impedances. Use either a closed delta or a 4-wire WYE system for maximum transmitter performance. Never use an open delta system just to cut costs—it could cost you dearly in the long run.

Table I. Typical line voltages with Delta or WYE.	
Delta connected	WYE connected
transformer	transformer
210	364
220*	380*
230	400
240*	415*
250	433
*Typical voltages	in some areas
of the world.	



Spec Book Supplement

By Carl Bentz

Editor's note: The following remarks are provided for updating your Spec Book. This entire page may simply be removed from this issue and added to your copy of the Spec Book.

AUDIO PROCESSOR

*The IMP3 processor is a product of Processing Plus. (Page 21)

*The Auto Gain Adjuster is a product of Comrex. (Page 22)

*Orban Associates Inc., Professional Audio Division, 645 Bryant St., San Francisco, CA 94107 should be included with other manufacturers. (Page 26) The Pro-Audio group provides equalizers, reverberation systems, sibilance controllers and stereo synthesis equipment.

AUDIOTAPE RECORDERS

*The MCI JH-24-16 is a 16-Channel system. (Page 32)

*The Otari 5050B equipment is available in two channels. The MTR-10 line includes a 4-channel model, MTR-10-4. MTR mastering recorder series includes a production-oriented model 90 for 2-inch, 16- or 24-channel. (Page 33)

*The *Studer* name applies to the A80VU equipment as well as A800-8-1 and A80RC-1. *Revox* produces the B77 and PR99 series equipment. (Page 33) *Studer* also produces the B67-2/2 ~ B67 Series. (Page 34)

SERVICE AND PARTS CENTERS

The following advertisers' service centers should be added to the listing. (Page 124)

Beaveronics Inc. 8 Haven Ave. Port Washington, NY 11050 516-883-4414

Tascam/Teac Corporation of America 7733 Telegraph Road Montebello, CA 90640 213-726-0303

Tascam/Teac Service 539 W. Golf Road Arlington Heights, IL 60005 312-640-6181

Tascam/Teac Service 63 Bergen Turnpike Little Ferry. NJ 07643 201-641-5600

Tascam/Teac Service 2706-A Kilihou St. Honolulu, Hawaii 96819 808-845-4512

Temtron Etectronics Ltd. 15 Main St. East Rockaway, NY 11518 516-599-6400 800-645-2300 Toll Free

Tennaplex Systems Ltd. 34 Bentley Ave. Ottawa, Ontario Canada K2E 6T8 613-226-5870

Thomson-CSF Broadcast Inc. 37 Brownhouse Road Stamford, CT 06902 Product Support Department 203-327-7700 Western Regional Office 1919 West Magnolia Blvd. Burbank, CA 91605 213-849-2188

Total Spectrum Manufacturing Inc 20 Virginia Ave. West Nyack, NY 10994 914-358-8820

US JVC Corporation 41 Slater Drive Glenwood, NJ 07407 201-794-3900

US JVC Corporation 1011 W. Artesia Bivd. Compton, CA 90220 213-537-6020

US JVC Corporation 2250 Lively Blvd. Elk Grove Village, IL 60007 312-364-9300

US JVC Corporation 407 Garden Oaks Blvd. Houston, TX 77018 713-694-0666

Utah Scientific 2276 S. 2700 West Salt Lake City, UT 84119 801-973-6840 800-453-8782 Toll Free

Videomedia Inc. 250 N. Wolfe Road Sunnyvale, CA 94086

TIME BASE CORRECTOR/SYNCHRONIZER

*The CVS516, CVS520 and CVS digital frame synchronizer are more properly the HVS516, HVS520 and HVS630, products of *Harris Video Systems*, a division of the *Harris Corporation*. (Pages 86, 87)

STL EQUIPMENT

*Farinon Video is a division of the Harris Corporation. The correct address is 1680 Bayport Ave., San Carlos, CA 94070.

*The Learning Industries, 180 McCormick Ave., Costa Mesa, CA 92626 also produces STL equipment.

EDITING CONTROLLER

The Edge is a product of the CMX/Orrox Corporation. Editing accuracy of the system is ± 0 frames. The Edge does not accomplish assemble edits. A printer EDL output is optional. The CMX-340X system from CMX/Orrox Corporation may control up to 32 devices, any eight of which are active at one time (1 record, 7 play). With an event storage of 999 events, the CMX-340X does not perform assemble edits.

CHARACTER GENERATOR

The following information should be added:

Manufacturer	Thomson CS	F Broadcast
Model	Vidifont IVA	Graphics V
Page FormatFont Dep	pendent	
Character Format Font Dep	pendent	
Inter-row Spacing Program	mable	*****
Character Resolution45nsec		48nsec
Proportional Spacing ,		Yes
Character Overlap Yes		Yes
Character Manipulation Individua	ally H and V	Individually H and V
ItalicizingYes		Yes
Surround EdgingYes		Yes
Drop ShadowYes		Yes
Edge Luminance-Color Selectab	le	Selectable
Color PalletteColor Ba	rs, Black, White	to 4096 Choices
Background ColoringBy Page,	Row, Partial Row	from 1TVL by 90nsec
Character ColoringColors o	r See-through	to 16 Quads of 3
Display Flashing		Infinite Controi
Tabulate Positions		Unlimited H and V
Auto CenteringLine and	Page	Line and Page
Roll Speeds8 and Pa	use	7, Pause, 2 Directions
Roll Window Selectab	le	Selectable
Crawl Speeds	use	7, Pause, 2 Directions
SubtitlingAuto Lov	ver Thirds	Auto Lower Thirds
Resident FontsMultiple		to 48 Fonts
Internal Page Memory 1 Page		Multiple Plane
Disc Memory Storage Floppy		Dual Density Floppy
Disc Drives	onal per Unit	2nd Optional per Unit
Worst Case Access 0.3 sec		0.5 sec Average
Edit ChannelYes. 2 Ou	utputs	Yes
Output Channels Dual Ava	ulable	Multiple
Colorizer/KeyerAdditiona	al Unit	Per Channel
Separate Keyboard Multiple,	Delegated	To 8 Simultaneously
Font Compose Input Yes as O	ption	Yes

Larry Finley has been named to the board of directors of Orrox Corporation (ASE-ORR). Finley is recognized as one of the world's leading authorities in the home videotape and disc industry, in both systems and software. In that regard, Finley was the founder of ITA, the International Tape/Disc Association.

Modulation Associates Inc. has announced the appointment of **Alan Lee Zimmerman** to its board of directors. Zimmerman is a specialist in corporate law. In 1980, he was appointed by the California State Bar Board of Governors to the Bar's Business Law Executive Committee.

Marcom has announced that **Doug Howland** has joined its staff as sales manager of the Southern California sales area, based in the Woodland Hills office.

Hitachi Denshi America Ltd. has announced that **Richard Alexander** has been appointed product/marketing services manager for the company's GP/FP series cameras, as well as its new VHS portable VCR. Before his appointment, Alexander served as sales manager for Adcom Communications.

David Parmelee has been named director of sales and marketing for Electronics, Missiles & Communications Inc. (EMCEE). In his new position, Parmelee will direct sales and marketing activities as well as coordinate advertising and convention work for the high technology TV company.

Convergence Corporation recently announced that Julian Hansen has been named vice president of Engineering. Hansen's duties include directing all engineering activities, including technical guidance in new product development. Hansen, who joined Convergence in April 1980, was promoted to vice president from the position of director of Engineering.

William R. Fitzgerald has been promoted to vice president/Programs for the Satellite Communications Division of Harris Corporation. Fitzgerald will be responsible for coordinating telecommunications projects for customers such as Argentina's telephone company, "Entel"; Martin Marietta Corporation; Atlantic Richfield Company; and users of private satellite networks. He was director of programs before his promotion.


One Pass Inc. has announced the vice presidential appointments of Larry Kingen and Tom Werner. Kingen presently is director of Sales and Marketing and Werner is in charge of Engineering, Research and Development. Both will continue with those responsibilities.

Gary Youngs has been named product manager for the Broadcast Division of Sony Video Products Company. Youngs will be responsible for the marketing and development of Sony's editing systems, timebase correctors and time code products for the broadcast industry.

Moseley Associates Inc. has announced the appointment of **David O. Fairley** as director of Engineering. Fairley was principal founder and vice president of Farinon Video Corporation, and was chief engineer heading development of their video product line.

Perfect Timing

MASTER CLOCK SYSTEMS



If seeing the same time on all your clocks is important, select **ES 192** - Line Frequency timebase, for only \$325.

If a guaranteed accuracy of three seconds per month is what you want, choose **ES** 160 -\$1,050.

How about <u>one</u> second per month? **ES** 160/1 -\$1,225.

Or National Bureau of Standards accuracy! ES 190 is synchronized to Radio Station WWV to provide a Master with unquestioned accuracy. \$1,225 with receiver and antenna.

For a Time/Temperature Master, ask for ES 196-\$766.

ESE Master Clock Systems are simple to Install. All Masters have a Serial Time Code output, able to drive twenty siave displays without buffering. Slaves range in size from .3" LED to 2" gas discharge displays, priced from \$158 to \$449.

IF YOU ALREADY HAVE A SYSTEM AND WANT TO EXPAND IT, get the **ES 167** Serial Time Code Generator (\$146), then add any number of our low cost slaves.

Many, many options and accessories are available. Ask us about them. Our brochure tells the whole story, but not for long. We keep adding new products.



professional services

		Why not run your
VIR JAMES P.C. CONSULTING RADIO ENGINEERS Applications and Field Engineering Computerized Frequency Surveys 4940 E. 39th Ave. Phone: (Area Code 303) 393-0468 DENVER, COLORADO 80207 Member AFCCE & NAB	STEIGER, MURRAY & ASSOCIATES INC. Broadcast Technical Consultants ANTENNA SYSTEM SPECIALISTS 6816 Westview Drive Cleveland, OH 44141 (216) 526-7187	business card here? Only \$32.00 per inser- tion.
RALPH E. EVANS ASSOCIATES CONSULTING COMMUNICATIONS ENGINEERS 216 N. Green Bay Road Suite 208 Thiensville, WI 53082 Phone: (414) 242-6000 Member AFCCE	R. L. HOOVER Consulting Telecommunications Engineer 11704 Seven Locks Road Potomac, Maryland 20854 301-983-0054 Member AFCCE	Frequency discounts available.
MIDWEST ENGINEERING ASSOCIATES Consulting Engineers 150 Wesley Hd., Creve Coeur, IL. 61611, 309-698-3160. Member AFCCE	G.A. GILBREATH ASSOCIATES INCORPORATED AUDIO/VIDEO BROADCAST CONSULTANTS 6357 LAWTON AVENUE LAS VEGAS, NV 89107 (702) 878-8313	Call 913/888-4664
SMITH and POWSTENKO Broadcasting and Telecommunications Consultants 2000 N Street, N.W. Washington, D. C. 20036 (202) 293-7742	LAWRENCE L. MORTON, E.E. And Associates Consulting Telecommunications Engineers AM, FM, TV and Low-Power TV Applications and Field Engineering Computerized Frequency Searches 1747 South Douglass Road, Suite D Anaheim, California 92806 (714) 634-1662	BROADCAST engineering Advertising Sales Offices NEW YORK, NEW YORK Joe Concert,
(702) 384-7811 L. E. NELSON CORP. LIGHTING FACILITY DESIGN CONSULTANTS 1209 PARK CIRCLE LAS VEGAS. NEVADA 89102 President	RADIO ENGINEERING CO. Box 4399 RR-1, Santa Ynez. CA 93460 CONSULTANTS ALLOCATIONS, INSTALLATIONS. FIELD ANTENNA & TYPE ACCEPTANCE MEASUREMENTS NORWOOD J. PATTERSON President (805) 688-2333	Phone: (212) 888-1977 4 West 58th St. New York, NY 10019 KANSAS CITY, MISSOURI Jan Winters, P.O. Box 12901, Overland Park, KS 66212 Phone: (913) 888-4664 LOS ANGELES, CALIFORNIA Herb Schiff, 3055 Wilshire Blvd., Suite 630 Los Angeles, CA 90010
D. L. MARKLEY & Associates, Inc. CONSULTING ENGINEERS 206 North Bergan Peoria, Illinois 61604 (309) 673-7511 Member AFCCE	McCLANATHAN & ASSOCIATES, INC. Consulting Engineers APPLICATIONS & FIELD ENGINEERING TURNKEY INSTALLATIONS – RADIO & TV DIRECTIONAL ANTENNA DESIGN P.O. Box 750 PORTLAND, OREGON 97207 Phone: 503/246-8080 Member AFCCE TWX 910-464-6112/Front!	Phone: (213) 387-0639 LONDON, ENGLAND John Ashcraft & Co., John Ashcraft 12 Bear Street Leicester Square, London WC2H 7AS England Phone: 930-0525 Telex: 895-2387 AMSTERDAM, HOLLAND John Ashcraft & Co., John J. Lucassen Akerdijk 150A, 1171 PV-Badhoevedorp,
COTONECTIC in: AM • FM • TV Translators/Low-Power TV Directories Allocation Studies/Antenna Design 13D2 18th St., N.W., Suite 502 Washington, D.C. 20036 (202) 296-4790	BROADCAST ENGINEERING SERVICE COMPANY TV-FM-AM Field Engineering – Emergency Maintenance – Turnkey Installation – System Design – Survey and Critique – Interim Maintenance or Chief Engineer B E S COMPANY 100 Star Trail New Port Richey, Fla 33553, 813-868-2989	Holland Phone: 0-2968-6226 Telex: 11640 TOKYO, JAPAN Sumio Oka International Media Representatives, Ltd., 2-29, Toranomon 1-chome, Minato-ku Tokyo 105, Japan Phone: 502-0656 TAIPEI, TAIWAN, R.O.C.
CHARLES F. KOCHER, P.E. Consulting Radio and TV Engineer Allocation Engineering Antenna Systems 27235 Berkshire Drive Southfield, Michlgan 48076 (313) 357-2304 Member AFCCE	RADIO CONSULTING ENGINEERS RADIO CONSULTING ENGINEERS STATION DESIGN AND SERVICE ELECTRDNIC PRODUCT DESIGN Edward A. Schober. P.E. 402 Tenth Avenue, Haddon Heights. NJ 08035 (609) 546-1841	Antony Liu Long Life Advertisement Agency Co. P.O. Box 17-134 Taipei, Taiwan. R.O.C. Telephone: (02) 561-6629 Cable: Photop Taipei NORWOOD, AUSTRALIA Williamson & Associates Pty. Ltd. P.O. Box 419 Norwood 5067, Australia Phone: 42-7074

IN OUR CONTINUING EFFORTS TO SERVE YOU...

From time to time, Intertec Publishing Corp. makes its subscriber lists available to carefully screened companies or organizations whose products, services, or information may be of interest to you. In every case, list users must submit their promotional material for approval. They may use the list only once.

No information other than name and address is ever divulged, although names may be selected by segments to which the particular offer might appeal.

We are confident that the majority of our readers appreciate this controlled use of our mailing lists. A few people may prefer their names not be used.

If you wish to have your name removed from any lists that we make available to others, please send your request, together with your mailing address.

Direct Mail Mgr. Intertec Publishing Corp. P.O. Box 12901 Overland Park, KS 66212



ad index

Ikegami Electronics Inc25
K-R Mfg
L-W International72
Leitch Video Ltd43
Lerro Electrical Corp45
MCI Inc
3M Static Control Systems26
Maxell Corp. of America
Microdyne Corp
R.K. Morrison Co
Nady Systems
Opamp Labs Inc
Otari Corp
Peirce-Phelps Video Systems 15
Pinzone Communications1
Polyline Corp
Potomac Instruments
Quantum Audio Labs58
Ramko Research 10,18-19
Rohde-Schwarz Sales Co 31
Sennheiser Electronic Corp42
Shure Bros
Sound Technology63
Spectra Computer Systems $\dots .17$
Spectrasonics
Standard Tape Laboratory46
Studer ReVox America9
Telex Communications Inc 4,7
Texscan Corp69
Thermodyne International Ltd65
Townsend Associates
US JVC Corp57
Utah Scientific55
Video Data Systems71
WOSU
Ward-Beck Systems LtdBC
Winsted Corp



classified

Advertising rates in Classified Section are 60 cents per word, each insertion, and must be accompanied by cash to insure publication.

Each initial or abbreviation counts a full word. Minimum classified charge, \$10.00. For ads on which replies are sent to us for forward-

ing (blind ads), there is an additional charge of \$5.00 per insertion, to cover department number, processing of replies, and mailing costs.

Classified columns are not open to advertising of any products regularly produced by manufacturers unless used and no longer owned by the manufacturer or distributor.

TRAINING

ELECTRONICS DEGREE by correspondence. Earn A.S.E.T., then B.S.E.T. Free catalog. Grantham College of Engineering, 2550 South La Cienega, Los Angeles, California 90034. 1-82-tfn

FCC GENERAL RADIOTELEPHONE operators license through cassette recorded lessons at home plus one week seminar in Boston. Washington, Detroit or Philadelphia. Our twentieth year teaching FCC license courses. Bob Johnson Radio License Preparation, 1201 Ninth, Manhattan Beach, Calif. 90266, Telephone (213) 379-4461. 8-81-tfn

SERVICES

ONE STOP FOR ALL YOUR PROFESSIONAL AUDIO REQUIREMENTS. Bottom line oriented. F.T.C. Brewer Company, P.O. Box 8057, Pensacola, Florida 32506. 7-71-tf

TAPE HEAD RE-LAPPING worn Audio heads recontoured for original performance \$25.00 per stack. (Ampex 350, 440) We quote on others. Morrison Company, 819 Coventry Road, Kensington, CA 94707 (415) 525-9409. 12-81-3t

HELIAX-STYROFLEX. Large stock – bargain prices – tested and certified. Write for price and stock lists. Sierra Western Electric, Box 23872, Oakland, Callf. 94623. Telephone (415) 832-3527. 1-73-tf

VIF INTERNATIONAL will remanufacture your Ampex or Scully (Ashland/Bodine) direct drive capstan motor for \$200. Average turn around time – 2-3 weeks. for details write P.O. Box 1555, Mtn. View, CA 94042, or phone (408) 739-9740. 1-82-81

TRANSMITTER TUBES REPROCESSED – Save 40 to 50%. 3CX2500, 4CX5000, 4CX15000 and many others. Write for details. FREELAND PRODUCTS CO., 3233 Conti St. N.O., La. 70119, (504) 822-9222. 6-79-tfn

BROADCAST CRYSTALS: for AM, FM or TV transmitters, frequency change, repair or replacement of oven types. Also vacuum types for RCA, Gates, Collins, CCA, etc. transmitters. High quality products, reasonable prices and better delivery! Oon't be without a spare crystal. Frequency change for FM and AM nomitors. Over 30 years in this business. Eidson Electronic Co., Box 3751, Temple, Texas 76501. Phone (817) 773-3901. 4-81-tfn

MISCELLANEOUS FOR SALE

VIDEO T-SHIRTS. TV DESIGNED, preshrunk T-Shirts. Our four designs are; "ENG" and Reg. Chart, "GLITCH", "RESOLUTION" and chart, and "VIDEO PEOPLE DO IT IN SYNC". \$8.50 each and \$2 handling. Send check and size to: AaRLO ENTERPRISES, 109 MINNA ST., SUITE 254, SAN FRANCISCO, CA 94105. 881-1fn

EQUIPMENT FOR SALE

USED FIDELIPAC CARTRIDGES, \$35.00 per 100, \$250.00 per 1000. CART MART, Box 50003, Fort Worth. TX, 76105. 9-81-6t

RAZOR BLADES, Single Edge. RALTEC, 25884B Highland, Cleveland, OH 44143. 12-81-12t

EQUIPMENT FOR SALE (CONT.)

COLLINS G7CPS-3E dual polarized high power 3 bay on 104.1. Used 2 years. Wideband, excellent for multistation use. Call 617-266-1111. 2-82-1t

CHYRON IV CHARACTER GENERATOR: Top condition, complete with colorizer, encoder and sync generator. Will consider lease with option to buy. (213) 361-4017. 2-82-1t

REMOTE VIDEO VAN – 1977 Ford High Cub Van, low mileage, very plush, 2 air conditioners, isolated power, removeable tracks, can be set up in many configurations, can accommodate cameras, Tape, etc. Also monitors and test equipment available. (213) 361-4017. 282-1t

ENG UNIT-79 4 WHEEL DRIVE Ford Bronco. Excellent condition. Equipment includes Tektronix 650 color mon. 528 waveform mon. Eight channel audio system and complete power. All mounted and wired. \$16,000. Also available with camera and tape machine as complete unit, call for price. Contact John Buchan Mobile Systems, 408-734-0834. 2-82-2t

AM FIELD STRENGTH METER: Potomac Instruments model FIM-21, mint condition, recent factory calibration. Call (215) 356-4700. 2-82-1t

UHF TV EXCITER: RCA MI-560382-B1 Visual Exciter and BTE-10C FM Exciter. Tuned to CH-43. With books, spare crystals and parts. Excellent condition. Call Rex Rickly at 216-845-6043. 2-82-2t

USED EQUIPMENT BARGAINS: RCA TT-10AL 11kW Transmitter; RCA TT-35 CHW w/driver chain & Diplexer just removed from service; GE Film chain; CVS 504B TBC; Envirozone Air Filters; Chyron III Character Generator; 12 to 15 Fonts; G/V 1400 Production Switcher W/D.S. Key; 3 Gates Criterion 80 Stereo PB and 1 Stereo Rec/PB carts. Call Ray LaRue, Quality Media Corp., (800) 241-7878. In GA (404) 324-1271. 1-82-11

REMOTE PRODUCTION CRUISER: Beautiful Crown chassis. carpeted, full AC, camera platform on roof, 1600 mi. on diesel & drive train, good tires and brakes, includes (5) GE PE-350 Cameras, working well, 3-10:1 & 2-18:1 Lenses, motorized reels & TV-81 cables, Grass Valley Sync & line gear, new color prog. monitors, 12X6 prod sw'r w/effects, 8X2 GE Audio, well designed & professionally built. \$130,000. Call Ray LaRue, Quality Media Corp., (800) 241-7878. In GA (404) 324-1271. 1-82-1t

EFP PRODUCTION VAN: Like new (2) Hitachi SK-70 Cameras; JVC ¼" Editing pkg; port ¾" VCR; CVS 504B TBC w/noise reduction; 3M-1114 sw'r; 3M-D3000 c. gen; complete 8-in. audio; patching-monitoring; custom platform and AC Generator in service now, excellent condition. Call Ray LaRue, Quality Media Corp., (800) 241-7878. In GA (404) 324-1271. 1-82-11

VTR's: RCA TR-70. Cavec (full, SS Rec Amps, DOC, \$22,000; RCA TR-80 updated, w/TBC ex-condx, low hours, \$9,000; RCA TR-22 Hi-Band, \$7,000: Ampex 1200B Amtec, Colortec, Auto Chroma, Vel Comp, RCO, DOC, \$22,000; IVC 870, \$500; Sony BVH 1000A, 750 hours, BVT 1000, SMPTE Bds \$39,000, Call Bill Kitchen, Quality Media Corp., (800) 241-7878. In GA call (404) 324-1271. 1-82-1t

> Your equipment for-sale ad gets quick results. Advertise in BE's classifieds.

FOR SALE: TWO RCA TK-44-B's. Good condition with lens & pedestals. \$45K or best offer. Call (312) 280-2200. 2-82-2t

EQUIPMENT FOR SALE (CONT.)

RCA 8C-7 DUAL/STEREO Console With BCM-2 Auxiliary Mixer. \$2150.00. Walt Lowery (919) 435-9400. 1-82-2t

USED BROADCAST TELEVISION EQUIPMENT. Hundreds of pieces wanted and for sale. Please call System Associates to receive our free flyer of equipment listings. (213) 641-2042. 1-82-6t

AM AND FM TRANSMITTERS to 5kW wanted. Any condition considered. (805) 684-7686. 832 County Dr., Ojai, CA 93023. 1-82-2t

MARCONI FILM CHAIN SYSTEM includes 10,000 capacity 16mm projector; 2 broadcast cameras; 2 slide projectors; waveform monitor; monitor; etc. Must sell, \$6500 – worth much more. Frank Didik, Box 133, Rego Park, N.Y. 11374. (212) 843-6839. 1-82-2t

WANTED TO SELL. FIGHT INFLATION! Your engineering and parts with our circuit boards result in economical circuits from line-amps to phono preamps. Build single circuit or entire mixer. Boards also fit in Collins IC Series module cans. Write for listing and prices. Barrett Electronics, Box 488, Havre, Montana 59501. 12-81-3t

WANTED TO BUY

INSTANT CASH FOR BROADCAST EQUIPMENT: Urgently need Transmitters, AM-FM TV; Microwave; Towers; WX Radar; Color Studio Equipment. Ray LaRue or Bill Kitchen, Quality Media Corp., (800) 241-7878. In GA (404) 324-1271. 1-82-11

\$500 REWARD FOR UHF TRANSMITTERS: For information which leads to our purchase of any UHF TV Transmitter. Call Ray LaRue or Bill Kitchen (800) 241-7878. In GA (404) 324-1271. 1-82-11

REQUIRED URGENTLY. Used 10kW AM transmitter preferably Collins (Rockwell) 820 E or Continental 316 F. Write or call collect. Winston Foster, c/o Radio Caribbean Ltd., P.O. Box 121, Castries, St. Lucia, W.I. Telephone (809) 455-3026. 1-82-21

WANTED: Pre-1928 radio equipment and tubes. August J. Link, Surcom Associates, 305 Wisconsin Ave., Oceanside, CA 92054, (714) 722-6162. 3-76-tf

HIGHEST PRICES PAID for 112 Phase Monitors and for clean. 12 year old or less, 1 KW and 10 KW AM Transmitters. All duty and transportation paid. Surplus Equipment Sales, 2 Thorncliffe Park Dr., Unit 28, Toronto, Canada M4H 1H2, 416-421-5631. 2-79-tfn

INSTANT CASH FOR TV EQUIPMENT: Urgently need transmitters, antennas, towers, cameras, vtrs, color studio equipment. Call toll free 800-241-7878. Bill Kitchen, Quality Media Corporation (in Georgia call 404-324-1271). 6-79-tfn

WANTED: Radio Transcriptions 16" E.T.'s any Eddy Arnold or other Country 15" or 12" Transcriptions. Will consider others. Interested in Radio Station Libraries to purchase, all speeds of records. Boyd Robeson, 2425 W. Maple, Wichita. Kansas 67213, (316) 942-3673, 722-7765 Ev. 9-80-tfn

WANTED: USED RECORDING EQUIPMENT of all ages and varieties. Mics, outboard, etc. Dan Alexander, (415) 441-8936. 1-82-6t

HELP WANTED

TELEVISION HELP WANTED – TECHNICAL: \$40,000 + FIRST YEAR GUARANTEED. Our company has grown so quickly in the past 5 years, we are in desperate need of a very special person who knows broadcast equipment intimately and has aggressive sales ability. We are diversifying into other areas and need someone to take over the equipment sales division. Responsibilities include sales of new and used broadcast equipment and further development of equipment sales division as business demands. We are a first rate company and believe in paying top dollar for the right person. Call Bill Kitchen, Quality Media Corp.. (800) 241-7878. 9-80-TFN

HELP WANTED (CONT.)

Field Service Engineers

The Grass Valley Group, Inc., a leading manufacturer of television broadcast equipment, is looking for people who want challenging professional positions. Openings exist in California and New Jersey.

These challenging positions combine chances for U.S. travel plus marketing and engineering career opportunities. Individuals with experience designing and/or maintaining television broadcast systems are required to provide after-sales support for our wide variety of complex systems.

Interested and qualified candidates are invited to send a resume in confidence to Sylvia Smith, The Grass Valley Group, Inc., P.O. Box 1114, Grass Valley, CA 95945. An Equal Opportunity Employer M/F/H.

The Grass Valley Group, Inc.

A Tektronix Company

HELP WANTED (CONT.)

ENGINEERS, TV Systems Engineers, Electronic Technicians, Technical Supervisors, Maintenance, Immediate openings, Experienced, Full time, Full benefits, plus Pension, Excellent salary plus commissions, Send resume to Technical Operations, Inc., P.O. Box 840, New Hyde Park, N.Y. 11040, or call Personnel Mgr. (516) 352-2238. 9-80-tfn

MAINTENANCE ENGINEER WANTED: Modern Videotape Production Facility is seeking a maintenance engineer. If you would like working in Colorado and qualify in the maintenance of Ampex 1" Type C videotape, CMX Editing Systems, Vital Squeezoom, and Hitachi Cameras contact Jerry Ebbers, Chief Engineer, Telemation Productions, Inc., 7700 East Iliff, Suite H, Denver, CO 80231, (303) 751-6000. 1-82-2t

ENGINEERING AND TECHNICAL SALES POSITIONS

We specialize in the placement of Technical Engineers with Television Stations, Cable TV, Satellite Programmers & Networks, Pay TV, Manufacturers, Industrial TV, CCTV, Production Houses & Dealers. Also, technical sales with Manufacturers & Dealers. All levels, positions & locations nationwide. Employers pay all fees - confidential, professional. Over \$3,000,000.00 in Salaried Positions Placed. Employee & Employer inquiries invited,

PHONE/RESUME - Alan Kornish (717)287-9635

106 new bridge center, kingston. pa. 18704

HELP WANTED (CONT.)

INTERNATIONAL SALES ENGINEERS

You can profit from the rapidly growing overseas sales of AM, FM and TV Transmitters manufactured by Singer Broadcast Products, and the related sale of RF accessories and studio equipment represented internationally by the Broadcast Division of Singer Products Company, Inc. We are looking for a Sales Engineer with a mimimum of 5 years experience selling radio and TV equipment. Fluency in Spanish helpful, as this job involves travel 25% of the time. We are located in the heart of residential Nassau County, close to major parkways and airports, and only 45 minutes from Manhattan. Please send resume with salary history, in confidence, to the Personnel Director.

SINGER PRODUCTS ATS MERRICK AVENUE. WESTBURY. NEW YORK 11590 TEL (516) 683-3000

ENGINEERING SUPERVISOR – WFUM-TV HAS an opening on its technical staff. Duties include supervising a small group of technicians; maintaining TV equipment; and training others in good engineering practices. Competitive salary, excellent benefits. The University of Michigan is a non-discriminatory/affirmative action employer. Send resume to: WFUM-TV. The University of Michigan-Flint, Flint, Michigan 48503, Attn: Guy Beverlin, Chief Engineer. 2-82-2t





Rapidly growing major Production and Post-production facility looking for CMX Editor with a minimum of 1 year experience. Salary commensurate with experience. Excellent benefits, and a Corporate commitment to continue as the top State of the Art Facility. Send resume to: National Video Center and Recording Studios, Inc., 460 W. 42 St., N.Y., N.Y. 10036 Att: Kathleen.

TRANSMITTER TECHNICIANS-Voice of America has career opportunities available for qualified transmitter technicians at VOA stations near Delano, California; Greenville, North Carolina; and Bethany, Ohio. Duties include operations/maintenance of high power VOA transmitters and related facilities on shift basis. Applicants must have 3-5 years recent "hands-on" experience in technical operation of broadcast, TV, or military fixed-station transmitters. U.S. citizenship required. Starting salary \$20,467. Full federal fringe benefits apply. Qualified candidates should send standard Federal application form SF-171 (available at U.S. Post Offices) to International Communication Agency, MGT/PDE, Washington, D.C. 20547. AN EQUAL OP-PORTUNITY EMPLOYER. 10-81-31

> Use BE classified ads

For
Better
Results
Use
Reader
Service

Card

BVH-500 We have one Brand new for immediate delivery \$37,600

-and-

SONY

One used w/AC adapter, Charger & Batteries \$25,000

FOR DETAILS. CALL PAUL WILSON 212-586-3690. Out of NYS call Toll Free 800-223-0622.



MPCS VIDEO INDUSTRIES, INC.

MPCS VIDEO CENTER BUILDING 514 WEST 57 STREET, NEW YORK, N.Y. 10019

HELP WANTED (CONT.)

TV MAINTENANCE TECH. ENGINEER: Experience with IVC 9000's. Ampex Quads, CMX Systems. Analog electronic animation equipment valuable. Career opportunity for someone with broad experience in maintenance planning and supervision. Salary commensurate with experience. Write in confidence to Dolphin Productions, Inc., 140 East 80 Street, New York, N.Y. 10021. 2-82-3t

MAJOR PRODUCTION FACILITY IN FLORIDA, is offering top salaries to experienced Maintenance Engineers. Work in a modern new facility with state-of-theart equipment. Contact: Robert Hemsky, Chief Engineer, (1-305-920-0800), 2040 Sherman Street, Hollywood, FlorIda 33020. 2-82-3t

VIDEO SALES – NEW YORK BASED DISTRIBUTOR of professional video products seeks outside salesman for New York City Metro Area. Position requires good working knowledge of professional equipment. Will consider technical type with ability to sell. Send resume to: Adcom Communications Inc., 555 West 57th Street, New York, New York 10019. 2-82-11

MAINTENANCE ENGINEER FOR GROWING post-production facility. Experienced only; familiar with 1", 2" and ¼" videotape recorders. CMX editing and switchers helpful. Send resume to Greg Reis, Edit/Chicago Video, 160 E. Grand Ave., Chicago, IL 60611. (312) 280-2200. 2-82-21

ASSISTANT CHIEF ENGINEER: Responsibilities include operation/training of the Maintenance Department, overseas equipment installation and repair. The qualified applicant should possess general class radio/telephone license. Prior transmitter and studio maintenance experience is preferred. We are a groupowned network affiliated VHF station. Send resume and salary requirements to: Personnel, KLTV-TV, P.O. Box 957, Tyler, Texas 75710. Equal Opportunity Employer. 2-82-2t

HELP WANTED (CONT.)

ENGINEERS WANTED FOR NEW YORK POST production facility. Requirements: ability to maintain stateof-the-art broadcast equipment including quads and 1" videotape machines; editing equipment; film chains, including the Bosch FDL-60; switchers; digital effects; computerized graphics; and audio consoles. Must have 4-5 years engineering experience, formal education in electronic or electrical engineering. **TECHNICIANS WANTED TO TRAIN AS ENGINEERS** in same facility. Requirements: ability to maintain ¾" VCR's; maintenance and repair of monitors; and ability to do circuit construction and wiring. **QUALIFIED APPLICANTS SEND RESUME** and saiary requirements to: J S L Video Services, Inc., Engineering Department, 25 West 45th Street, New York, New York 10036. 282-11

THE UNIVERSITY OF TEXAS HEALTH SCIENCE CENTER at San Antonio has an immediate opening for a Television & Electronic Control Technician. Candidates must be highly skilled in repair & maintenance of video tape recorders and color camera equipment. Should have 3 years experience in a television station or industrial television operation. Please send resume indicating salary history to: Personnel Office, U.T.H.S.C.S.A., 7703 Floyd Curl, S.A., TX 78284. Equal Opportunity/Affirmative Action Employer. 2-82-1t

CHIEF VIDEO ENGINEER: New York's largest nonprofit media equipment access center is seeking a self-motivated person to manage and upgrade maintenance/repair department. Facilities include; TV studio w/IKEGAMI cameras and chroma key; 16mm sound mix; ¼" video edit system w/TBC, CG, and switcher; Film to video transfer; and ¼" ENG units. 2-3 years experience w/above and some systems design experience; ability to supervise full and part time technicians; strong organizational skills. Excellent opportunity for person committed to growth of independent film and TV production. Salary negotiable; excellent benefits; equal opportunity/affirmative action employer. Send resume or phone: David Sasser (212) 673-9361. 2-82-1t

HELP WANTED (CONT.)

SYSTEM DESIGN ENGINEER – CCTV. Must be able to specify, design, supervise installation and de-bug top quality industrial CCTV systems. Experience required. SYSTEM ENGINEER – AUDIO VISUAL and PROFES-SIONAL AUDIO. Hands on experience with audio/ visual equipment a must. Digital knowledge helpful but not required. Responsibilities include complete job oversee and client interface. Both positions provide paid health, life insurance, vacation, etc. Please call collect 201-288-6130, Stylist Systems, Teterboro, N.J. 9-81-tfn


ENGINEER (TV): 1st class FCC license plus experience desired. Send resume to: WXXI Personnel Department, P.O. Box 21, Rochester, New York 14601. EOE. 2-82-1t

U OF ALASKA CENTER FOR INSTRUCTIONAL TELE-COMMUNICATIONS – OPERATIONS MANAGER: Responsible for daily operation of Learn/Alaska Instructional TV and audio conferencing networks; develop and maintain system for monitoring, evaluation and maintenance of technical performance of the two network receiving sites statewide; coordinate dept. activities with other units and functions; administer budgets. Applicants must have experience in the supervision of personnel, budget development, and administration; demonstrated knowledge of TV and audio systems and their operations. Extensive experience in broadcast or cable TV and audio conferencing is desired (ops. mgr. level). PRODUCER/DIREC-TOR: Write, produce, direct & edit instructional and public service film, TV, audio & photo programs and materials. Must have extensive knowledge of production techniques, treatment, script & storyboard formats, TV camera operation, audio & editing operations, production facilites mgmt. procedures and experience in media productions for rural audiences. Submit resume to Personnel Director, Community Colleges Rural Education & Extension, 2221 East Northern Lights Blvd.Rm. 135, Anchorage, AK 99504. AA/EEO. Resumes must be received by Feb. 26, 1982.

Se Necesita Director Técnico: La revista RADIO Y **TELEVISION** necesita un Director Técnico que tenga la habilidad de escribir y leer inglés fluentemente el V español para traducir terminología técnica. También debe tener amplios conocimientos sobre equipo de radiodifusión y teledifusión. Enviar las solicitudes conjuntamente con antecedentes profesionales y requisitos de salario a: Publisher, Radio y Televisión, P.O. Box 12901, Overland Park, Kansas 66212.


Want MORE Information on Advertised Products?

Just refer to the Bingo # beneath each ad. Circle the appropriate number on the Reader Service Card in the back of this issue. Complete the remaining information and mail! to fit your individual needs.



ASACA/SHIBASOKU

INTERCHANGEABLE MODULES—CUSTOMIZE YOUR SYSTEM -up to 38 different signals.



ASACA/SHIBASOKU TG-7 TV test signal generator is a main frame which accommodates interchangeable modules, and by using it together with these modules, it generates TV test signals which are used for the adjustment, testing and measurement of video equipment.

Features

- The sync signal generator contained in the main frame allows color lock and gen-lock with the VBS or sync with color burst.
- The model contains a built-in dual axis balanced modulator and this allows the chroma phase to be varied from 0.360⁰.
- The subcarrier oscillator is incorporated into an oven and its frequency stability is within ±5Hz.

- Independent output terminals provide video component, sync signal, color burst level signals to be connected to an external programmable attenuator, each output level can control with external signals independently.
- The main frame and plug-in modules are coupled with DC circuit and so there is no bounce from the signal selection.
- Switches provided on the front panel enable selection horizontal or vertical drive for a trigger pulse output.
- The maximum variety of test signals can be generated with the minimum number of modules.
- Optional IEEE-488 Bus unit provides automated program control.



ASACA/SHIBASOKU CORP. OF AMERICA 1277 RAND ROAD, DES PLAINES, IL 60016 Phone (312) 298-4380 • Telex 72-6351

Sales/Service 800-323-2498

Circle (1) on Reply Card

The dawning of a new era in wide screen sound technology by Ward-Beck

The second secon



First by Design.

Ward-Beck Systems Ltd., 841 Progress Avenue, Scarborough, Ontario, C Tel:(416)438-6550. Ward-Beck Systems Inc., 6900 East Camelback Road, Suite 1010, Scottsdale,

1 1- 1

www.americanradiohistory.com