

INIVERSAR

TERRY W DENBRCCK PUGAT SOUND AUDIO 5105 N 46TH TACOMA 46TH WA 98407

Can You Really Afford Less Than the Best?

ADM guarantees all our equipment for five years, including parts and labor. That's more than twice as long as anyone else in the industry.

Thousands of hours in testing and actual use convinced us we could safely guarantee ADM equipment for five years.

How much could that save you in the next five years in down time and repair costs?

ADM's 2442 Series II Consoles,

for television production and post production, provides the performance and quality demanded by Broadcast Engineers. Like all ADM consoles, they are designed and built to the standards that have established ADM as the leader in the industry.

The 2442 Series II console is configured for independent two studio operation, including two user-programmable studio speaker mute logic busses, two independent studio monitor matrices, two talkback outputs and two on-air indicators.

Design flexibility provides stereo panning, up to 168 pre-selectable inputs, 24 mixing channels, 4 submasters and 2 masters. Add to this ADM's painstaking quality control, the industry's only five year warranty and competitive prices.

ADM provides more where it counts. Can you afford anything less?

Contact ADM Technology, Inc. <u>The Audio Company</u> 1626 E. Big Beaver Road, Troy, MI 48084 Phone (313) 524-2100 TLX 23-1114



₩EST CENTRAL SALES (817) 467-2990 ₩EST COAST SALES (415) 945-0181

> MAIN OFFICE AND EAST COAST SALES (313) 524-2100

TECHNICAL BULLETIN • NO. 1 IN A SERIES

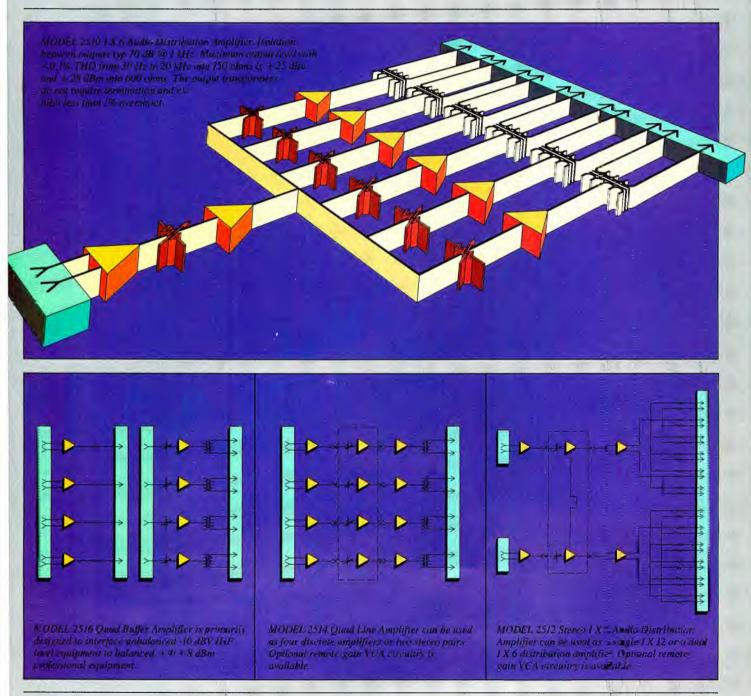
MODELS 2510 2512 2514 2516

SERIES 2500 AMPLIFIER SYSTEM

Introducing a series of super high-performance audio amplifiers designed to be part of a versatile three rackunit card-frame system. The Series 2500 will offer a variety of 20 plug-in amplifiers. The first four are featured in this bulletin.

Thorough circuit design coupled with industrial highgrade components assure unconditional stability and long-term reliability. A full-frame steel housing surrounds each amplifier for structural support and electrical shielding. Some of the exceptional specifications common to 2500 Amplifiers are: +28 dBm into 600 ohm loads from 30 Hz to 20 kHz all outputs driven; +32 dBV max input level; SNR > 100 dB; input CMRR typ 75 dB @ 50 Hz; 4 μ s rise time; max phase shift $+22.5^{\circ}$ @ 20 Hz, -22.5° @ 20 kHz; output source impedances of 80 ohms or less.

Interconnection to external equipment is simple and reliable via .025 square post terminations. This universally accepted technology is inexpensive and easy to install or modify.





For more information on the Series 2500 call or write.

RTS SYSTEMS, INC. PROFESSIONAL INTERCOMMUNICATIONS · PROFESSIONAL AUDIO PRODUCTS 1100 West Chestnut Street, Burbank, Californía 91506 · Phone 818/843-7022 · Telex 194855

Circle (148) on Reply Card

BROADCAS engineering

The journal of broadcast technology

May 1984 • Volume 26 • No. 5

25th ANNIVERSARY ISSUE

APPLYING TECHNOLOGY

- 24 Introduction, historical timetable and graph of industry growth
- Station profile 1959-1984: WNED-TV, Buffalo, NY 26 By Jon Herrington, director of engineering, WNED-TV, Buffalo, NY
- Station profile 1959-1984: KTHI-TV, Fargo, ND 30 By Roger Johnson, chief engineer, and Kathy McAllister, public relations director, KTHI-TV, Fargo, ND
- Station profile 1959-1984: KNDO-TV, Yakima, WA 32 By Hugh Davis, president, KNDO-TV, Yakima, WA
- Station profile 1959-1984: KOIT-FM, San Francisco, CA 36 By Michael Rush, chief operator, engineering, KOIT-FM, San Francisco, CA
- 42 Station profile 1959-1984: KMBI-AM, Spokane, WA By Gordon Canaday, chief engineer, KMBI-AM/FM, Spokane, WA
- 46 1959-1984: Moving with the industry By Jerry Whitaker, radio editor

DEVELOPING TECHNOLOGY

60 Introduction and time line of industry milestones

- 62 Milestones in the evolution of technology By the BE staff
- 82 Manufacturers' contributions to broadcast technology
- 86 Silver anniversaries for manufacturers
- 92 Then and now

AWARDING TECHNOLOGY

- 100 Introduction
- 100 Association/industry awards
- 144 The award receivers: Broadcasters
- 152 The award receivers: Manufacturers
- 160 Special merit awards

REWARDS OF TECHNOLOGY

- 164 Station/network growth
- 166 Rewards of technology
- 168 World communications By Carl Bentz, television editor

D	EP	ART	MEN	TS	

10


14

- 4 Associations 175 Spec Book contest 6 FCC update 176 **New products** Satellite update Index of advertisers 181 12 AM stereo update 181 **Classified ads** News
 - 184 Calendar
- 23 Editorial
 - 25 and still growing

[©]Copyright 1984, by Intertec Publishing Corporation. All rights reserved. Photocopy rights: Permission to photocopy for internal or personal use is granted by Intertec Publishing Corp. for libraries and otners registered with Copyright Clearance Center (CCC), provided the base fee of \$2.00 per copy of article is paid directly to CCC, 21 Congress St., Salem, MA 01970. Special requests should be addressed to Cameron Bishop, publisher.

ISSN 0007-1994. \$2.00 + 0.00

BROADCAST ENGINEERING (USPS 338-130) is published monthly by Intertec Publishing Corporation, 9221 Quivira Road, P.O. Box 12901, Overland Park, KS 66212-9981. Postmaster, return form 3579 to P.O. Box 12938 at the above address.



THE COVER this month commemorates BE's 25 years of continuous coverage of advancing technologies in broadcasting. We are proud of having provided this industry leadership, and we are even more proud of the many friendships we have developed over the years. This issue is dedicated to our readers, a salute to the industry's growth during the past quarter-century.

Coming events

May 30-June 2 American Women in Radio and Television 33rd Annual Convention, Chicago, IL

June 3-6

National Cable Television Association (NCTA) Annual Convention, Las Vegas, NV

June 10-15

Broadcasters Promotion Association (BPA) 27th Annual Seminar and Broadcast Association, Las Vegas, NV

June 24-27 **CCBA** Convention

Aug. 26-29 NAB Radio Programming Conference, Atlanta, GA


September/October LPTV East

Sept. 6-8 Southern Cable TV Association, Atlanta, GA

Sept. 16-19 NRBA Annual Convention, Los Angeles, CA

NEXT MONTH:

- New equipment trends: NAB-'84
- Broadcast transmitter maintenance
- Buying the ultimate editor
- Video editing systems update



associations



Responses given to legislation

Reacting to changes in federal broadcasting legislation announced by communications minister Francis Fox, Canada's private broadcasters welcomed a broader definition of "broadcasting," which they say brings new technologies like satellite-fed master antenna TV systems (MATV) under the same basic rules as broadcasting and cable.

Donald Brinton, CAB chairman, and president of CanWest Broadcasting Ltd., Winnipeg, said the CAB has pressed for this long-needed amendment to ensure that all segments of the Canadian broadcasting system will be regulated on an equitable basis.

Responding to other elements of Bill C-20, Brinton said the CAB favors the CRTC having a wider power to exempt certain classes of broadcasting undertakings from licensing, provided that such exemptions are discussed first at a public hearing.

Brinton also said it is reasonable for the government to have the power to issue broad policy directives to the CRTC, because this will ensure that elected representatives will be responsible for initiating major changes in the industry. He said, however, that stronger safeguards are needed, particularly regarding directives concerning specific licensing decisions of the commission.

CAB members have expressed disappointment that the revised broadcasting legislation has not provided for longer broadcasting license terms to replace the current 5-year terms. "Not only would the security of a longer license period be more attractive to private investors,' Brinton said, "but also the CRTC's administrative workload would be reduced significantly."



AM SCA supported

In a formal filing of comments with the FCC, NRBA has urged expanding the permitted use of the AM carrier signal to any broadcast and non-broadcast purpose. Although NRBA acknowledges that there may be technical reasons why the AM SCA does not perform in the same manner as FM and television, it said in its comments that by removing the restrictions currently imposed upon the use of AM carrier signals, the commission would at least be giving AM stations the opportunity to compete with FM and TV facilities for the services that can be provided by AM subcarrier operations. 25

BROADCAST®

Editorial and advertising correspondence should be addressed to: P.O. Box 12901, Overland Park, KS 66212-9981 (a suburb of Kansas City, MO); (913) 888-4664. Telex: 42-4156 Intertec OLPK. Circula-tion correspondence should be sent to the above address, under P.O. Box 12937.

EDITORIAL

Bill Rhodes, Editorial Director Carl Bentz, Television Editor Jerry Whitaker, *Radio Editor* Nils Conrad Persson, *Electronics Editor* David Hodes, *Video Editor* Miguel Chivite, International Editor Fred Ampel, Audio Editor Rhonda L. Wickham, Managing Editor Karen Arnhart Booth, Associate Editor Jane Cigard, Editorial Assistant Tom Cook, Editorial Assistant Julie Woods, Editorial Assistant Pat Blanton, Directory Editor

ART

Kevin Callahan, Art Director James Sen Clark, Senior Graphic Designer

TECHNICAL CONSULTANTS John H. Battison, Antennas/Radiation Blair Benson, TV Technology Blair Benson, TV Technology Dennis Ciapura, Technology Dane E. Ericksen, Systems Design Howard T. Head, FCC Rules Wallace Johnson, FCC/Bdct. Engineering Donald L. Markley, Facilities Harry C. Martin, Legal Robert J. Nissen, Studio/Communications Hugh R. Paul, International Engineering Richard Rudman, Spectrum Management Art Schneider, A.C.E., Post-production Elmer Smalling, III, Cable Systems Vincent Wasilewski, Communications Law CORBESPONDING ASSOCIATIONS

CORRESPONDING ASSOCIATIONS American Society of TV Cameramen Assn. for Bdct. Engr. Standards National Association of Broadcasters National Radio Broadcasters Assn.

CIRCULATION John C. Arnst, Director

Evelyn Rogers, Manager Dee Manies, Reader Correspondent

ADMINISTRATION R. J. Hancock, President

Cameron Bishop, Publisher Eric Jacobson, Associate Publisher

ADVERTISING

Dee Unger, Advertising Supervisor Mary Birnbaum, Production Manager

Member, American Business Press Member, Business Publications Audit of Circulation



∛BPA

BROADCAST ENGINEERING (USPS 338-130) is published monthly by Intertec Publishing Cor-poration, 9221 Quivira Road, P.O. Box 12901, Overland Park, KS 66212-9981. Postmaster, return form 3579 to P.O. Box 12938 at the above address.

form 3579 to P.O. Box 12938 at the above address. **BROADCAST ENGINEERING** is edited for cor-porate management, engineers/technicians and other station management personnel at commer-cial and educational radio and TV stations, teleproduction studios, recording studios, CATV and CCTV facilities and government agencies. Qualified persons also include consulting engineers and dealer/distributors of broadcast enuinment equipment.

SUBSCRIPTIONS: BROADCAST ENGINEERING is SUBSCRIPTIONS: **BROADCAST ENGINEERING** is mailed free to qualified persons in occupations described above. Non-qualified persons may subscribe at the following rates: United States, one year, \$25; all other countries, one year, \$30. Back issue rates, \$5, except for the September Buyers' Guide issue, which is \$15. Rates include postage. Adjustments necessitated by subscrip-tion termination at single copy rate. Allow 6-8 weeks for new subscriptions or for change of ad-dress. Controlled circulation postage paid at Shawnee Mission, KS.



©1984. All rights reserved. Intertec Publishing Corp.

ADVERTISING SALES OFFICES

NEW YORK, NEW YORK Joe Concert, Phone: (212) 682-6630 Stan Kashine Phone: (212) 687-4128 630 Third Ave., Eighth Floor New York, NY 10017

SANTA MONICA, CALIFORNIA

Herbert A. Schiff, Schiff & Associates 1408 Santa Monica, CA 90401 Phone: (213) 393-9285

KANSAS CITY, MISSOURI Jan Winters, P.O.Box 12901, Overland Park, KS 66212 Phone: (913) 888-4664


AMSTERDAM, HOLLAND John Ashcraft & Co., John J. Lucassen, Akerdijk 150A, 1171 PV-Badhoevedorp, Holland Phone: 0-2968-6226 Telex: 18406 HARKE NL

NORWOOD, AUSTRALIA Hastwell, Williamson, Rouse Pty. Ltd. P.O. Box 419 P.O. Box 419 Norwood 5067, Australia Phone: 332-3322 Telex: AA87113

LONDON, ENGLAND

John Ashcraft & Co., John Ashcraft, 12 Bear Street Leicester Square, London WC2H 7AS England Phone: 930-0525 Telex: 895-2387

TOKYO, JAPAN Haruki Hirayama Haruki Hirayama EMS, Inc., Sagami Bldg., 4-2-21, Shinjuku, Shinjuku-ku, Tokyo 160, Japan (03) 350-5666 Cable: EMSINCPERIOD Telex: 2322520 EMSINCJ



Two Leaders with an important following.

Check the racks of the industry's leaders, and you'll find Leader instruments. At ABC, Sony Broadcast, Reeves, Zenith, HBO, RCA, A.F. Associates, Group W, ATC, Midwest Corporation, and NBC, to name a few...where quality is paramount, Leader has been their choice.

You could pay more for others. But you'll get more from Leader.

For instance, our half-rack LBO-5860A Waveform Monitor is the only one that lets you select

ACTUAL SIZE

lines 14-21 (fields 1 and 2) from the front panel. And there's an L model that shows you lines 7-21 for coding information, too. Our halfrack LVS-5850B Vectorscope is the perfect mate, with selectable, electronically-generated targets* that can be read from across the room. Electronically-generated targets also provide the highest level of measurement accuracy, even if you misalign the CRT center dot. It also has an internal etched graticule, and gives a VITS display with strobe input.

More than just competitively priced.

The convenience of viewing both vector and waveform displays simultaneously gives you uninterrupted monitoring capability.


Top broadcasters rely on Leader quality. It's backed by a two-year warranty (including CRT's) and factory service depots on both coasts. Ask for a catalog of our waveform monitors, vectorscopes, signal generators and other instruments; an evaluation unit, and the name of your nearest "Select" Leader distributor.



the

difference. 380 Oser Avenue Hauppauge, New York 11788 Regional Offices: Chicago, Dallas, Atlanta, Los Angeles, Boston In Canada call Omnitronix Ltd. (514) 337-9500

Instruments Corporation



New FM assignments proposed

In May 1983, the commission adopted rules establishing new separation requirements for FM stations (Docket 80-90). The rules permit the assignment of Class A allocations on the 60 Class B and Class C channels, and increase the number of station classes from three to six.

In an omnibus rulemaking notice issued in mid-March, the FCC proposed FM assignments to 684 specific locations to implement its Docket 80-90 ruling. The proposed locations are ones where the commission believes service is needed and where allocations are feasible under the new separation standards.

Parties interested in communities not on the list may submit counterproposals during a 60-day comment period ending May 14, 1984. A counterproposal must demonstrate a conflict with one or more proposals on the FCC's list, comply with all other current allotments and include a statement of interest in applying for the channel. Also, the counterproposal must indicate the category of need (in other words, first local service, first full-time local service, minority service or public radio service).

Applications for the new assignments will not be accepted until completion of the rulemaking in late 1984 or early 1985. The commission announced that applications for newly assigned frequencies will be accepted on a staggered basis to avoid a mass filing, and has requested comments on how such a procedure should be implemented. Alternatives include accepting applications by geographic region, alphabetical listings, community size or channel number. Comments also have been requested on giving daytimers preferences for the new assignments, or at least removing the diversity demerit they normally would suffer should they apply for FM facilities in their own communities. Comments on these issues are due May 14, 1984.

Also, the commission has advised all Class B and Class C stations that they must file applications by March 1, 1987, proposing facilities that meet or exceed minimum requirements for

their classes or be downgraded to lower classes with less separation protection. The commission has amended its FM allocation rules by establishing a 3-year, 10-mile protective buffer zone around existing Class C stations currently operating with antenna heights of less than 300 meters (984 feet) above average terrain. The buffer zone will be provided only during the 3-year period ending March 1, 1987, and will enable affected Class C stations to have a sufficient area within which to relocate, if necessary, to upgrade facilities and avoid downgrading to a lower class.

Station totals released

The commission has announced the following totals for broadcast stations licensed as of Feb. 29, 1984:

10011300 03 01 1 00. 25, 1504.				
AM radio	4740			
FM radio	3551			
FM educational radio	1140			
UHF commercial TV	340			
VHF commercial TV	535			
UHF educational TV	173			
VHF educational TV	111			
UHF low power	71			
VHF low power	192			
Total radio	9431			
Total TV	1422			

Class IV power increase approved On March 15, 1984, the FCC amended its rules to permit an increase in the maximum nighttime power of Class IV stations from 250W to 1000W in most cases.

To implement the change, the commission will use an Order to Show Cause procedure requiring the majority of stations that operate nondirectionally with a power of 1kW daytime to show cause why their licenses should not be modified to specify nighttime operation with 1kW. Unless a station objects, its license will automatically be so modified. Stations opposing the modification will continue to operate with their present powers and the Show Cause Order will be dismissed on the commission's own motion.

For stations operating with less than 1kW daytime or operating directionally, the normal 2-step application procedure will be followed. Applications for power increases will be considered minor changes to allow more expeditious processing.

The new rules will not be effective until necessary agreements are finalized with Canada and Mexico. In the meantime, the Show Cause Orders will be sent to affected licensees, and applications can be filed by directional and underpowered Class IVs.

Deregulation of remote control proposed

The FCC has proposed amending its rules governing remote-control operations of AM, FM and TV broadcast transmitters. The new rules would retain only those minimal requirements necessary to ensure that stations comply with certain statutory requirements, operate efficiently within the terms of their authorizations and avoid interference to other stations.

The revised rules also would delete all references to the type of control and telemetry circuitry for remotecontrol systems. Any type of communications circuit, including wire lines, microwave, optical fiber, laser beam, infrared light or broadcast subcarriers, could be employed under the proposed rules. Stations also would be able to incorporate their regular program STL circuits into their remotecontrol systems.

The proposed rule amendments include the following specific changes:

• Program or other dedicated circuits to the transmitter site can be incorporated into the remote-control system to prevent loss of service if the normal remote-control on/off circuit fails.

• The requirement that TV stations operating by remote control have devices that automatically turn off the transmitter within one hour of an uncorrected telemetry failure would be deleted. Instead, the use of remote control would have to be discontinued if a telemetry failure were not corrected within three hours.

• Remote-control functions will be required only for transmitter adjustments that must be made manually on a daily basis to maintain the transmitter operating power or modulation characteristics, unless automatic means are provided to maintain these operating parameters at the transmitter site. If automatic controls are not provided, remotecontrol operation would have to terminate when an operator cannot adjust the transmitter to operate within the required maximum power or modulation limitations.

• AM stations required to change their operating power or directional antenna patterns must terminate remote-control operations immediate-Continued on page 175

OUR BEST WORK ALWAYS GOES UNNOTICED


GVG distribution amps don't get noticed, but that's the way we like it. Sure we want you to use our DA'S. We just don't want you to notice them once they're installed.

It's called transparency. Noise and distortion so low you don't even know they're in the loop. And all our DA's are that way. Every one.

No matter what your distribution requirements are, turn to our 3400 Series, the broadest line of DA's available. Whether you need variable delay adjust, cable equalization to over 3000 feet, regenerative DA's, or any other mode of video flexibility, Grass Valley Group has the right distribution amp for you.

Why not call the nearest Grass Valley

Group regional office listed below. Tell them you want to see our 3400 Series distribution amps for the last time.



THE GRASS VALLEY GROUP, INC.

P.O. BOX 1114 GRASS VALLEY CALIFORNIA 95945 USA + TEL (916) 273-8421 TWX 910+530+8280

A TEKTRONIX COMPANY

Offices: Eastern Regional: 499 Thornall St, Edison, NJ 08817, (201) 549-9600 • Southeastern District: 1644 Tullie Circle N.E., Ste 102, Atlanta, GA 30329 (404) 321-4318 • Midwestern Regional: 810 West Bristol St, Elkhart, IN 46514 (219) 264-0931 • Northwestern District: 3585 North Lexington Ave, Ste 238, Arden Hills, MN 55112 (612) 483-2594 • Southwestern District: 316 Seminary South Office Bldg, Fort Worth, TX 76115 (817) 921-9411 • Western District: 1032 Elwell Court, Ste 244, Palo Alto, CA 94303 (415) 968-6680 • Western Regional: 21243 Ventura Blvd, Ste 206, Woodland Hills, CA 91364 (213) 999-2303



BVP-3 configured as camera/recorder; BVW-3 with BVV-1 Betacam recorder.



BVP-3, CA-3 Adapter & 10' cable to BVU-110 ³/₄-inch portable VTR.



THE ONLY THING WON'T SHOOT IS


Folk wisdom would have you believe that nothing can be all things to all people.

Obviously, those folks were not familiar with the Sony BVP-3. A camera whose broad appeal (in terms of image quality, price, weight and size) is equaled only by its exceptionally wide range of applications.

To start with, for those of you who shoot with a typical camera/cable/VTR configuration, the Sony BVP-3 offers an untypical choice: Record composite video on any ³⁄₄" or 1" system. Or component video on our own highly regarded ¹⁄₂" Betacam[™] format. With up to 30' of cable in between. Step into the studio with a BVP-3 equipped with our new CA-30 Adapter and you can lay up to 1,000' of multicore to your Camera Control Unit. Or add a Digital Command Unit and stretch over a mile of Triax between your camera (or cameras in genlock) and the control truck. The exact same Digital Command Unit also includes all the necessary interfaces for a microwave, telephone modem and radio link. For those situations where no amount of cable can be used.

And, of course, you can always couple the BVP-3 to a Sony Betacam Recorder and get the absolute ultimate in compact, lightweight,

Sony Broadcast Products Company, 1600 Queen Anne Rd., Teaneck, NJ 07666. © 1984 Sony Corp. of America. Sony is a registered trademark and Betacam is a trademark of Sony Corp.



BVP-3, CA-30 Adapter, Digital Command Unit & 5,000' Triax to Camera Control.







FHE SONY BYP-3 YOUR BUDGET.

film-style ENG/EFP shooting systems. NOT JUST MORE CAMERA CONFIGURATIONS, MORE CAMERA PERFORMANCE. Still, for all its flexibility, the BVP-3's strongest point remains its reasonability. Because what you're getting is the state-ofthe-art camera. At a base price of just \$20,000.* A price that includes the image-making abilities of the Sony-perfected ²/₃" mixed-field Diode Gun tubes with their incomparable resolution, registration, S/N ratio and balance. The lightweight, heavy-duty camera body. The automatic setup and operational functions.

The built-in microphone. And all the rest. Plus, you're getting a camera system that

can grow with you. Becoming a camera/ recorder one day, a studio camera the next.

In fact, any way you configure it, in performance, flexibility, price, size, you name it, the Sony BVP-3 is a camera worth looking into.

Which is easy enough to arrange. In NY/NJ, call (201) 833-5350; in the Northeast/ Mid-Atlantic (201) 833-5375; in the Midwest (312) 773-6046; in the Southeast (404) 451-

7671; in the Southwest (214) 659-3600; in the West (213) 841-8711.



*U.S. list price (includes camera head with tubes and viewfinder).

Satellite orrespondent By John Kinik, satellite correspondent

Fairfax County dilemma

Fairfax County, VA, an affluent suburb of Washington, DC, will be the focus of attention over the next few years because of an interesting situation developing with regard to how its residents will receive expanded TV services. Three delivery modes will be competing in this case for the first time in the United States: cable and two direct broadcasting satellite (DBS) modes-C-Band and medium power Ku-Band.

Fairfax County has awarded a CATV construction contract with a schedule for projected completion of installation for the majority of households by 1987. The first test milestone was missed last month by such a large margin that serious questions have been raised about the probability that the project will be completed even close to schedule. This pattern is similar to the slow pace of construction of cable systems in recent years in other major urban areas, and may be a valid indicator of cable's incapability for competing in the future against satellite delivery, which does not require major construction projects.

The situation presents a unique opportunity for satellite delivery to demonstrate its capabilities to a major Eastern test market. Cable has flourished in the past eight years, primarily in the Sun Belt and Western regions of the country, where TV services were inadequate. The cable industry grew rapidly because of the availability of high quality distant signals from satellites. Construction was not a major problem, because most of the Sun Belt and Western urban areas were eager to have cable installed, and presented few impediments to the cable companies' construction practices.

Eastern urban areas can be a much more difficult arena for cable, however, because of established zoning laws concerning aesthetics, construction limitations, and access to private property. Fairfax County is a particularly tough case on all counts. Residents that have been serviced are complaining about sloppy construction work in their yards and ugly junction boxes on the streets, while the remaining residents wonder when they will receive service, based on the current pace of construction. The situation is ripe for some form of direct satellite delivery to provide the signals, at least in the interim period until cable construction is completed.

Satellite delivery options

All cable signals currently are carried on C-Band satellites, but there are indications that the major cable signals may be switched over to medium power Ku-Band satellites in approximately two years. There are compelling technical and business reasons for this change that are based on two primary facts:

- the reduction in size of receiving antennas to the 1m diameter range, making roof-top installations feasible; and
- the capability for bypassing all terrestrial delivery modes.

The first prototype medium power Ku-Band DBS contender, the United Satellite Communications Inc. (USCI) system, went on the air in November 1983, and was introduced to the Washington, DC, area in February. USCI offers five channels, including two movie channels, a sports channel and two variety channels. USCI is well-positioned to capture part of the 1.5 million TV households in the uncabled Washington area market, which includes Fairfax County.

As the first DBS service, USCI's package is expensive for individual households. Basic service involves a \$300 installation fee plus a \$40 monthly charge for the service. Other options include outright purchase of the receiving antenna and electronics, with a corresponding reduction in the monthly service charge. Either way, the cost of the USCI service is high enough that only the most dedicated videophiles are being attracted.

The costs associated with starting

up a DBS company are enormous, even for a company similar to USCI, which is using existing satellites, rather than launching its own satellites. A large number of subscribers are required before a DBS service can break even, and the high cost of initial service works against reaching that point. USCI recently has tried to secure an additional \$40 million in financing, indicating that its survival through 1984 is by no means assured.

USCI is in itself an important test case for DBS, and it is being watched carefully by Home Box Office (HBO), Satellite Television Corporation, and all of the other proposed DBS system players. How well, or how poorly, USCI does in the Washington marketplace will determine much of the strategy to be followed in the future by the new DBS networks as they plan to compete with cable and the major broadcasters. Because Fairfax County is one of the most affluent suburbs in the region, with high standards for aesthetics, it may well be a pacesetter for future concepts in TV delivery to homes in major metropolitan areas that presently are not cabled, and perhaps even to areas that are cabled but must accommodate the new competitive delivery modes. In fact, the situation in Fairfax County may create the need for a type of hybrid system that uses a combination of satellite delivery and minicable systems, perhaps even down to the level of groups of several homes, to satisfy all of the requirements. These requirements are as follows:

- availability of service;
- low cost of service per household; and
- neighborhood aesthetic considerations.

One can readily visualize the possibility of well-camouflaged antenna installations feeding small groups of homes, with a complete range of channels available from all satellites, both C-Band and Ku-Band (medium power and high power). In Fairfax County an alternative to cable is needed, but the average backyard C-Band antenna (so popular in the Sun Belt Continued on page 175

GET BEHIND THE CAMERA THAT'S OUT IN FRONT

THE IKEGAMI HL-79E

The HL-79E, Ikegami's crowning technological achievement intinues to run ahead of all other cameras in its class.

That's why more and more top-of-the-line EFP camera buyers e getting behind the winner. Only by seeing this remarkable cama in action can it be fully appreciated.

Just how great is this camera? To begin with, it is the culmination all that has gone into creating the legendary 79 Series cameras, e reference standard of the broadcast industry for both ENG and FP applications.


HL-79E features – Dynamic Detail Correction, Chroma Aperture orrection, Highlight Aperture Correction and Auto Contrast Comession. Plus the HL-79E offers superior contrast range, S/N ratio, gistration accuracy, resolution, viewfinder performance and more.

Available accessories include the ADC-79E Auto Set-Up Unit ind the RDC-79E Remote Control—both digitally interfaced. The L-79E is compatible for use with existing HL-79A and HL-79D Triax ind Multi-core cable base stations, lenses, power supplies, VTR ables, and other accessories.

The HL-79E is part of the great and proud family of Ikegami oducts serving many satisfied users worldwide. For a complete emonstration of Ikegami Cameras and Monitors, contact us or visit our local dealer.



≥gami Electronics (U.S.A.), Inc., 37 Brook Avenue, Maywood, NJ 07607 East Coast: (201) 368-9171 ■ West Coast: (213) 534-0050 ■ Southeast: (813) 884-2046 Southwest: (713) 445-0100 ■ Midwest: (314) 878-6290





Researchers release marketplace study

A recently completed survey of the AM stereo marketplace showed that the Harris transmission system was the favorite choice of responding broadcasters. The survey, conducted by the New York City representative firm of McGavren Guild Radio, polled the 79 stations on the National Radio Broadcasters Association's list of AM stereo facilities (as of last fall, when the survey began) for a view of how the "marketplace decision" was being implemented.

Of the 36 stations responding to the McGavren questionnaire (45% return), half reported installation of the Harris AM stereo system. Second on the list was the Kahn Communications system, with 33%. (See Table I.)

Responding stations reported no significant changes in format when converting to AM stereo. Little change also was reported for the stations' target demographics and programming. The survey showed that 39% of the responding stations heavily promoted their change to stereo operation through on-air announcements, contests, giveaways or outsidemedia advertising. An average of 47% of the stations said they used AM stereo radios for giveaway promotions.

Virtually all (93%) of the stations returning the questionnaire cited the low availability of AM stereo radios in the marketplace as a problem.

Survey data was based on information gathered in late 1983, and therefore may not accurately reflect the current state of the industry. The number of AM stations that have converted to stereo operation, or that have announced plans to do so, has increased substantially in recent months.

McGavren Guild Radio is now conducting a national study on the impact of AM stereo. The first phase of the project—involving 900 persons aged 12-54 in nine markets across the country—will consist of interviews with radio listeners. In the second phase, AM stereo receivers will be placed in selected households across the country, and the subjects' listening habits will be monitored.

Sherwood announces new receiver Sherwood Electronics has intro-

Table I.					
	AM stereo transmissi				
	results from the McGa	avren Guild			
	Radio survey.				
	Q	% Systems			
		Reported			
	Company	Installed			
	Harris	50			
	Kahn Communications	33			
	Motorola	15			
	Magnavox	3			

duced a new AM stereo automobile receiver keyed to the Motorola C-QUAM transmission system. The radio features scan tuning with digital read-out, up to 10 preset tuning positions, a local/distant sensitivity switch, an MOSFET front end, separate bass and trebel controls, and audio preamplifier output ports.

A company spokesman said the decision to build a single-mode receiver was based on the performance, compatibility, availability of cost-effective decoder ICs, and the entry of General Motors and Chrysler into the market with the same (C-QUAM) system.

In addition to the AM stereo section, the new Sherwood receiver includes FM stereo and cassette systems with switch-selectable front-panel Dolby B noise reduction.

Delco radios available

Motorola has reported that Delco AM stereo radios (designed to receive Motorola's C-QUAM transmission method) can be purchased from all GM dealers and from AC-Delco sales and service centers, for installation at the dealerships or AC-Delco shops. For persons who already have GM cars (certain models apply) with 1983 or 1984 radios, dealers or service centers can participate in a Delco upgrade program that allows trade-in compensation on the standard radios.

Various models of 1982-1984 GM cars can be retrofitted with the C-QUAM Delco receiver, if desired. The radios can be purchased directly from dealers or AC-Delco shops and will fit in the automobiles.

The new Delco 2000 series AM stereo/FM stereo radio features allelectronic tuning with two bandwidths, four AM and four FM preset positions, a digital clock, extended AM band high frequency response and improved audio output stages. 25



LETTERS...WE GET LETTERS. Our AM Stereo Customers Are Talking.

Recently, CRL sent a questionnaire to all of our AM stereo customers. They were not asked to include their call letters, and a return envelope was provided to maintain confidentiality. We asked them to comment on features that they especially liked. Here's what our customers had to say:

"Simple to use; does what it promises"

"Mono loudness control and easy stereo set-up. Wide range of settings for fine tweaking."

"Easy to set up and adjust. Doesn't need constant care."

"Like asymmetry and stereo enhance controls."

"Matrix and stereo enhance."

"Four band limiters, optional L + R, L – R output, low pass filters, stereo enhance. Hi frequency E.O."



"Especially like the sound, limiting, and stereo enhancement controls."

"Four band compression, easy set-up, limiting."

"Very low distortion and noise. Very flat response."

"like the light-handed control and unprocessed sound."

Improve your mono signal now and be ready for stereo with the CRL AM2S or AM4S. Prices start at \$3700. You're invited to hear this great new unit for yourself on our **FREE** two week trial plan. Call **BOB RICHARDS** for complete information at **800-535-7648.**

DON'T JUST OPTIMIZE ... MAXIMIZE WITH CRL AUDIO PRODUCTS.



THE PROCESSING SPECIALISTS

Circuit Research Labs, Inc.

2522 W. Geneva Dr. 🗖 Tempe, Arizona 85282

800-535-7648

602-438-0888

*These customers have asked us not to publish their call letters because they consider CRL Processors a competitive advantage. Circle (8) on Reply Card ELECTRONIC TUBES

All major brands at the lowest prices.

Transmitting, receiving, camera and cathode ray tubes, sockets, chimneys, capacitors and related components in stock for immediate delivery worldwide.

AMPEREX • CEI • EIMAC • GE • HITACHI • ITT JRC • MACHLETT • RCA • RAYTHEON • SYLVANIA TOSHIBA • VARIAN • WESTINGHOUSE

Calvert set new standards by supplying components with factory-backed guarantees at the lowest prices. We ship within 24 hours of order acceptance.

NEW CUSTOMERS.... WE ACCEPT TELEPHONE ORDERS. Inquire about our convenient Net 30 terms. We give special attention to new accownts and will expedite opening your account.

COAST TO COAST TOLL FREE NUMBER: To call NJ office: 800-526-6362 (except from HJ)

CALVERT 🖃 ELECTRONICS, INC.

One Branca Road, East Rutherford, NJ 07073 201-460-8800 • TXW 710-939-0116 • Telex 4990274



Circle (11) on Reply Carc

tory.com

According to Ed Williams, NAB staff engineer, the FCC is saying that if you put a signal at 15,734Hz, then you must put stereo information in the format that will be spelled out in an FCC OST technical document to be released soon. The remaining baseband is open for whatever other purposes broadcasters may wish. In effect the FCC has protected receivers that look for a pilot subcarrier at 15,734Hz, and that will then open up and expect to find a stereo signal in conformance with the EIA recommendations and FCC specifications.

The second audio program (SAP) channel is unspecified at this time, Williams said. It does not seem that protection has been afforded, per se. But, Williams said he believes that once receivers are in use and stations are operating with the recommended system, the SAP will become, as such, a defacto standard. Current subcarrier rules state that interference with a properly operating receiver is to be avoided. If a "properly operating receiver" means one designed to pick up a subcarrier at frequency X, then those working with other transmissions that result in an interference on frequency X would be requested to cease and desist.

The decision does not preclude the use of other stereo systems in the marketplace, as well as other TV subcarrier activities. Because the industry-involved EIA recommendation resulted from several years of intense industry studies and tests, one would expect the majority of receiver manufacturers to proceed with the Zenith/dbx plan. If predicted timetables are correct, high end receivers with stereo decoding circuitry should be available by mid- to late-summer. Adapter systems probably will be on the market in the fall. Stereo transmissions can be expected to be available when the receivers are marketed.

Williams said that stations considering multichannel transmissions should be aware of several items involved in the conversion to stereo. Among these, a different aural exciter will be required. Although many stations probably could benefit by replacing current exciters, they should remember that not only the second audio channel, but also a third SAP capability should be included. Speculations are that second-language broadcasts will be of interest, which most likely will use the SAP facility.


Also involved with the transmitter is the need to make sure that ICPM levels are within the required range that will be announced in the FCC documentation. In general, a good tuneup job on the transmitter is in order, if one expects the new mode of operation to be a success.

STL considerations also must be kept in mind. Stereo and SAP will require two additional microwave subcarriers. Appropriate monitoring equipment is needed, as well as the extra switching capability at master control. Production plans may require additional audio distribution equipment and cabling within the studio facility.

During the announcement session, the commission also discussed the must-carry issue. It was decided that the must-carry arguments should be remanded to a new NPRM, which has yet to be written. Must-carry is to be considered separately.

> Broadcast Engineering's "Help Wanted" ads are well-read. Call today to place your low-cost ad.

NO ONE WATCHES TELEVISION CLOSER THAN TEKTRONIX.



www.americanradionistory.com

TEK PRODUCTS

SEE IT, SYNC IT, SAVE IT, TEST IT...GET A CLEARER



Tek's new waveform/vector monitor saves space, power consumption and cost. Both dc power and battery pack options are ava lable. It's ideal for mobile vans and field applications.

Extremite 410 S suscentioned a

110-S Frame Synchronizer

(Above) Now joined by Tek's new 118-AS Audio Synchronizer that eliminates lip sync problems! It provides a practical solution to the audioto-video delay causec by four-field memory video synchronizers. The 118-AS features wide dynamic range, low distortion and automatic and manual delay correction.

1980 Automatic Video Measurement Set

EPI BATHER PALY

(Ecp center) Tek's Answer System permits continuous, unattended monitoring of all your incoming and outgoing viceo feeds. It generates complete reports automatica ly, alerts you when measurements exceed specified imits, and can be programmed to meet your changing needs.



COWER

Tek's newest product for television: — new measurement capabilities detailed on the fo lowing page. Take a look!

BEHIND THE SCENES IN QUALITY TELEVISION

PICTURE OF YOUR SIGNAL WITH TEKTRONIX!





Tektronix 244: Istan

249 8211112

1000

Tektonix

2445 Portable Oscilloscope TV System (Left) Tek's state-of-the-art 150 MHz, 4-channel portable scope now offers a TV option with backporch clamp, display and readout of any line or field. Also available: a fullyprogrammable GPIB option. Behind the sets, the programming, the glamor of television, success still depends on signal quality.

No one gives you better tools for measuring and maintaining video signal quality—quickly, consistently, confidently—than Tektronix.

For more than 30 years, Tektronix technology has stayed a step aheac to help you so ve problems in color television. Whether you're broadcasting live feecs from a bike race in northern California ... or sending signals via satellite to thousands of television stations around the world --our products are helping you get a clearer picture of the video signal.

Tek nstruments give you broad test and measurement capabilities. They are accurate, easy to operate, and compatible with other broadcast equipment. Above all. Tektronix television products continue to meet the broadcast industry's needs. Take it from us: no one watches television closer than Tektronix



Circle (12) for Literature for 494 Circle (13) for Literature for 2445 Circle (14) for Literature for 1740 Circle (15) for Literature for 118-AS

494/494P Spectrum Analyzer (Abover An unprecedented value!

Counter frequercy accuracy, baseband through microwave coverage arc unique HELP mode to guide less experienced users. Store up to nine displays and ten set-ups in nonvolatile memory. Portable and rugged, the 494 is backed by a three-year watranty!



THE NEW TEKTRONIX 1750: HEADS OFF PROBLEMS YOU DIDN'T KNOW YOU HAD...UNTIL IT WAS TOO LATE!

Our new 1750 signal monitor gives you a unique, dynamic display of SCH phase relationships.

You can see at a glance if a video signal is properly SCH phased...or just as easily, compare two signals for color frame matching.

Hit-or-miss SCH phasing may have been tolerated in the past—but now it's costing you time and money every day.

The Tektronix 1750 can help you regain control. By maintaining consistent SCH phase ... or by seeing potential problems *before* a glitch occurs, you'll avoid the frustration of multiple passes and enjoy getting it right the first time. Saving time saves you money and makes the best use of your valuable resources.

SCH phase, of course, isn't the only parameter you need to keep on track, and SCH display is only part of the 1750's comprehensive signal monitoring capabilities. At the push of a button it also displays vector mode... or waveform mode, enhanced by digital line selection through the vertical interval ... or R-Y/sweep mode for easy interpretation of differential phase distortions.

Whether used for monitoring video in production and editing



Correct SCH phase relationship is clearly displayed on the 1750 when dot on the calibration circle is aligned with the vector on the -x axis.



This 17-degree offset, indicating a 17degree SCH timing error, would be impossible to perceive on an ordinary waveform monitor display.

environments, or for making fast and accurate measurements during equipment maintenance, the 1750 Series is a new benchmark for comprehensive performance in both NTSC (1750) and PAL (1751) standards.

A compact 5.25 inch package, mechanically interchangeable with many other "half-rack" packages, allows



Dot placement on the +x axis indicates an error in the color frame matching of two signals.

easy installation in new or existing facilities.

If you see the advantages of comprehensive signal monitoring, you'll like what you see in the 1750.

For more information on this or other Tek television products, or for the number of your nearest Tek sales office, call our toll-free information service today: (800) 547-1512. In Oregon, (800) 452-1877.

U.S.A., Asia, Australia, Central & South America, Japan Tektronix, Inc., P.O. Box 1700

Beaverton, OR 97075

Europe, Africa, Middle East Tektronix Europe B.V. Postbox 827 1180 AV Amstelveen The Netherlands Telex: 18312-18328

Canada

Tektronix Canada Inc. P.O. Box 6500 Barrie, Ontario L4M 4V3 Phone 705/737-2700



Circle (18) for Literature



AM STEREO is smart for your station ... and good for your bottom line

C-QUAM® Stereo Exciter and Monitor from Delta Electronics

AM Radio is the foundation the broadcast industry was built on. It made radio broadcasting a major media force only to lose listeners to the high fidelity sound of stereo.

NOW is the time to regain those listeners.

NOW is the time for AM STEREO from Delta Electronics.



Delta's ASE-1 EXCITER (top) and ASM-1 Modulation Monitor. FCC Laboratory tested and type-accepted.

It's the sound

Delta's C-QUAM Stereo System gives you the full-fidelity AM Stereo sound your station must have to compete on the airwaves. With our AM Stereo System, the advantage FM enjoyed is gone. Your AM Stereo signal has the clear, clean, high-quality sound rivaling FM.

It's to your advantage

Now, the advantage belongs to you. Your AM signal travels farther, reaching more listeners than comparable FM transmitters. You already know how far your signal carries. Just think how many more listeners you can have with AM Stereo. And more listeners means a greater market share, and that means more advertising revenues and profits. Not to mention an enhanced station value.

Get the Delta advantage

The Delta advantage puts you in a leadership position. Our C-QUAM Stereo System has been FCC laboratory tested and type-accepted. Our C-QUAM Stereo System works the way it should so you know it will work trouble-free.

What you get from our C-QUAM Stereo System is the superior AM Stereo technique. Your AM Stereo signal is 100% compatible with *all* existing AM receivers and multimode technology stereo receivers.

All listeners hear clear, clean, low distortion AM. And your AM Stereo signal sounds better to your monaural AM listeners tool

Where are the receivers?

The receivers are ready now! The C-QUAM decoder is now being built into receivers of leading manufacturers industry-wide.

Delco Electronics is building and installing its AM Stereo receiver in new Buicks. Names like MacIntosh Labs, Sherwood Electronics, Chrysler Corporation, Concord Electronics and SamSung Electronics are just a few of the manufacturers committed to C-QUAM Stereo receivers.

The listeners are there and ready to listen to your AM Stereo station. Don't disappoint them.

Should I go Stereo?

In a recent study on radio into the 1990's, AM Stereo was identified "... as a critical technological factor" and its "... potential to reduce current fragmentation tendencies" can play a significant role in the future of radio broadcasting.*

Do it now!

Don't wait. Get your share of the market as C-QUAM AM Stereo from

Delta Electronics sets new standards for AM broadcasting.



Delco Electronics' C-QUAM receiver.

Delta is ready *now* to put *you* onthe-air with AM Stereo.

*Ted Bolton Associates, The Critical Issues Report Radio From 1984-1990, February 1984, Philadelphia, PA. Audience fragmentation tendencies were overwhelmingly identified as the number one critical issue facing today's radio broadcaster. C-QUAM is a registered trademark of Motorola, Inc. Manufactured under license from Motorola, Inc.



5730 General Washington Drive • P.O. Box 11268 • Alexandria, Virginia 22312 Telephone: (703) 354-3350 • TWX: 710-832-0273 • Telex: 90-1963 **25** and still

growin

When the presses turned out the May 1959 issue of **Broadcast Engineering**, the broadcast industry already was firmly established. From its infancy, **BE** pledged to monitor and report the technical side of broadcasting. Through the ensuing 25 years, **BE** has continued its vigil of radio and TV technological achievements. As the industry has grown, so has **Broadcast Engineering**, both toward a common goal: improved communications.

There have been few dull moments in 25 years, for keeping up with legislative changes and technological advancements has been exciting and challenging. The foundation of radio broadcasting, AM, after being pressured by FM and then FM stereo, is poised for a possible resurgence, if the marketplace decides on the matter of stereo. Even data transmissions are proposed on AM carriers.

FM and FM stereo have advanced steadily, pausing only slightly to consider and reject the concept of 4-channel sound. Continuing design efforts have led to higher quality sound capabilities, but not all broadcasters agree on how to implement these advances. Subsidiary services, both aural and data, offer additional activities for FMers, including reading services, background music, paging, utility management and even text services.

Changes in television range from the camera through the transmission system to the receiver, with recent thoughts devoted to an all-digital operation. Improved pickup devices, integrated circuitry and miniaturization now allow TV cameras to go anywhere at any time. Computer-age techniques applied to video processing have arrived at a new studio picture quality and unprecedented visual effects. Component video from the camera through processing to playback develops cleaner color and noise-free images. Combined with new recording techniques, new head designs, reduced particle sizes of magnetic oxides and resulting higher data packing densities, today's magnetic medium lends itself to a variety of applications. Optical recording also has become a reality for video and audio with laser technology. For the home viewing screen, an assortment of approaches for improved images are being demonstrated and critically examined.

Terrestrial transmission methods have become less ac-power consumptive for given output levels, and new frequencies for land-based systems have been assigned to broadcast communication purposes. ENG, STL, MDS, LPTV, ITFS, STV, SMATV and CATV are acronyms that have sprung up to describe new services battling for a share of the lucrative communications market. Satellite relays, now common daily occurrences, come not only from our nation's capital and major trade centers, but also from around the world. And viewers watched in awe as the ultimate ENG coverage recorded man's assault on outer space. Even our solar system has been shrunk in size by the pictures, experiments and knowledge gained by probes to the planets and their satellite moons.

Soon we may expect even more changes in TV viewing. Stereo audio, or multiple language sound for TV transmissions, coupled with improved definition images on a wider screen, relayed directly to homes via satellite, could be only a year or two away. We face becoming more familiar with terms such as DBS, MAC, HDTV, 3-D TV, EDTV and Ku-Band, to fully understand what awaits us just around the technological corner.

For the staff at **BE**, tracking and reporting on broadcast industry technical advances has been exciting and challenging. Throughout the past 25 years, we have witnessed and reported dynamic changes as they reshaped broadcasting, and many of the technical highlights from those years are recaptured in this issue.

During the next decade and beyond, as broadcasting continues its thrust into an all-digital operation, **BE** will be there to report the industry's advances. The transitions will not be without difficulties or hardships, but if we work diligently toward common goals, the way of the future can be smoothed considerably.

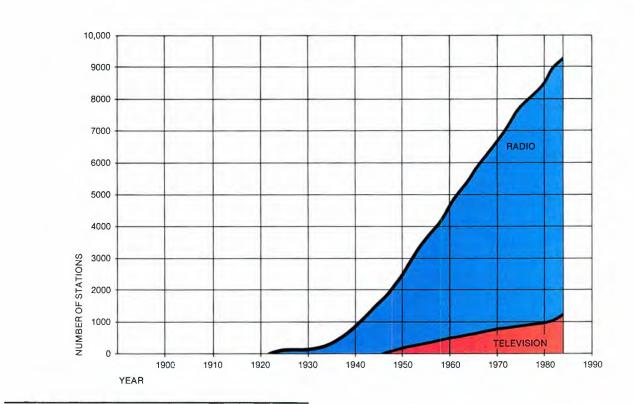
From a modest beginning in 1959, **BE** has grown steadily in the scope of its service, with distribution now into 110 countries. Also, **BE** has a version translated into Spanish, *Radio y Televisión*, that is published six times annually, and a version translated into Chinese that is published annually. When you consider that these magazines all go to qualified readers, we have a lot of friends around the world.

It is to these hosts of friends, many of whom have contributed to our pages over the years, that we dedicate this special *Anniversary Issue*. We could not have achieved our goals without you. And, we look forward to facing the challenges of the future with you.



Applying technology

From the 1890s, when Heinrich Hertz first sent and received radio waves, to the present, an amazing amount of progress has been made by radio and TV engineers and scientists. We take for granted today what was considered science fiction just a decade or two ago. The route from the primitive spark-gap transmitters to the present state-of-the-art has been charted by the pioneering efforts of many, as shown by the timetables. Industry growth is illustrated by the graph. In the following section on Applying Technology, we look at the more recent progress made by several radio and TV stations across the country. These broadcasters signed on in 1959, the same year **BE** began publication. Their history is a summary of the broadcast industry's growth and development in the last quarter of a century. From the early days of make-do equipment lashups to the present high technology, computer-controlled wonders, their story is the story of our industry.



Major industry milestones

Radio

Heinrich Hertz sends and receives radio waves.

Marconi receives first trans-Atlantic radio signals.

Doc Herrold makes first successful radio broadcast at San Jose, CA.

First practical radio telephone communications system constructed by Bell Labs. 920 KDKA-AM airs the world's first scheduled broadcast from Pittsburgh.
927 Farnsworth transmits first electronic TV

Farnsworth transmits first electronic TV picture.

WGY-TV, Schenectady, NY, transmits 40-minute stage production. Federal Radio Commission established.

FCC established as a permanent regulatory agency.

Armstrong begins 50kW experimental FM station at Alpine, NJ.

GE demonstrates FM broadcasting for mobile communications. GE inaugurates FM broadcasting in Schenectady, NY.

1928

1934

1939

935

FM broadcast band moved to 88-108MHz. Arthur C. Clarke suggests geosynchronous satellites for communications.

First taped US radio network program airs, featuring Bing Crosby.

AM transmitter remote control authorized by FCC.

Broadcast Engineering founded. Audio cartridge recording system introduced at NAB by Collins Radio.

GE pioneers stereophonic FM transmission.

FM stereo transmission system approved by FCC.

Telstar I, first communications satellite, begins operation.

Instant random-access cartridge machine introduced at NAB by IGM.

First microprocessor used in broadcast equipment.

TEAC introduces reel-to-reel audio recorder with dbx noise reduction.

TEAC introduces cassette audio deck with dbx noise reduction.

TEAC introduces PCM digital audiodisc.

Mutual Radio Network and National Public Radio begin operation by satellite (analog).

FCC issues the "marketplace" decision on AM stereo.

FCC issues 80-90 decision on FM radio. Use of FM subcarriers deregulated by FCC. Network radio distribution (ABC, CBS, NBC, RKO) via satellite using digital encoding.

Major industry milestones

V1510

1942 FCC authorizes commercial TV stations. 1950

956

1959

1961

1962

1963

Installation of first CATV system begins.

Videotape recorder introduced by Ampex. Broadcast-quality all solid-state TV camera developed.

Broadcast Engineering founded.

Ampex SloMo Disc developed. Color TV VTR demonstrated at NAB/Washington. First Western viewing of live television from USSR on BBC (Moscow welcome for Yuri Gagarin).

First trans-Atlantic telecast by satellite (Telstar I).

TV transmitter remote control begins. ITFS service established by FCC. Electronics line-store (625-405 and 405-625) standards converter developed (BBC).

971

972

1978

1979

1982

1964 Character generator system introduced. RCA videotape cartridge developed. Intelsat organization formed. TV camera placed on board Ranger 7 explorer to moon. TEAC provides slow-motion color video playback system for NHK coverage of 1964 Olympics. First TV program automation system installed. 1965

"Early Bird" (Intelsat I) launched, first international communications satellite.

1968 CBS uses a portable minicam for political convention coverage.

1970 PBS network established.

> U Format introduced by Sony/TEAC and JVC.

Time base corrector introduced by Consolidated Video Systems. Teletext experiments begin in United Kingdom. BBC develops "Sound-in-Syncs" digital encoding system for audio-video combining.

1973A Format 1-inch VTR shown by Ampex.

1974 First microprocessor used in broadcast equipment.

975 B Format 1-inch VTR shown by Bosch.

1976 C Format 1-inch VTR shown by Sony at NAB/Chicago. World's first digital PAL TV transmission by satellite (Intelsat IV).

1977 PBS begins operation by satellite.

> Teletext experiments begin at KSL-TV in Salt Lake City. NHK experiments with HDTV via satellite

relay. NHK begins multiple audio channel television in Tokyo. Digital VTR demonstrated.

B Format and C Format portable VTRs with battery power shown. B Format and C Format for VTRs accepted by SMPTE and ANSI.

1981 Beta Format (Sony) and M Format (Matsushita, Panasonic, RCA and Ikegami) introduced for ½-inch VTRs. 1/2-inch Plumbicon (Philips) and Saticon ¹/2-inch Plumbicon (Philips) and Saticon (NHK) introduced. HDTV demonstrated in United States at SMPTE/Los Angeles by Compact Video/Imagevision. Digital video sampling frequency selected as 13.5MHz for worldwide use. ZDF, Rohde & Schwarz and Siemens introduce multiple audio channel television in Berlin in Berlin. TEAC develops optical laser write/read disc system.

> Low power TV service established by FCC. First LPTV station begins operation in Bemidji, MN.

1983 Digital TV receiver shown by ITT-

Intermetall in Germany. Multiple audio channel TV system selected by EIA for United States; FCC approval pending.

Ku-Band satellite transmissions for broadcast tested at NAB and during space shuttle launch.

Station profile 1959 - 1984:

WNED-TV, Buffalo, NY

By Jon Herrington, director of engineering, WNED-TV, Buffalo, NY

On March 30, 1959, WNED-TV/ Channel 17 went on the air from a small building located behind the studios of WIVB-TV, Buffalo, NY. Operated by the community-based Western New York Educational Television Association WNED-TV's sign-on marked the beginning of public broadcasting in New York state.

After a few months' operation in the makeshift facilities adjacent to WIVB-TV, WNED-TV moved to the top of the Hotel Lafayette in downtown Buffalo. A General Electric 12.5EW transmitter supplied the signal to viewers of western New York state and southern Ontario, Canada.

A look at the master control room of 25 years ago would reveal a DuMont frequency monitor, tube-type sync generators (which needed adjustment daily), a GE audio board and switcher, and an assortment of monitoring equipment. Source equipment included two black-and-white film chains, which consisted of an RCA 33mm projector and an Eastman Kodak 16mm projector that sent their images through a prism block to the black-and-white camera. At that time, all television was black-and-white, so SCH-phasing and color-phasing were not of concern to the operating engineer. Instead, the engineer on duty's main concern was to stay on the air and make certain that the vacuum tubes on older equipment did not fall out of their vertically mounted sockets.



The 1960 WNED-TV master control room, which contained the transmitter and switching equipment, is shown. Note the video monitors mounted above the transmitter.



Shown is a portion of the WNED-TV master control room as it was in 1960 with the original film chains. The station's Ampex 1000B tape machine can be seen in the background.

In the WNED-TV studio in 1959 were two General Electric 3-inch orthicon cameras with turret lenses. These black-and-white cameras were a big challenge, not only to the engineers, but also to camera operators and directors. If the camera operator did not keep the camera moving, the image would burn itself into the orthicon tube-even after just a few seconds on a fixed shot. This problem later was remedied by orbitors mounted on the side of the camera. The turret lenses also were replaced with Varatol zoom lenses.

In 1960, WNED-TV acquired its first videotape machine, an Ampex 1000B. This was an exciting moment because the station then had a means of recording programs for playback at a later date or time. As the station grew, so did local taping. This created a new problem for engineers: back-to-back airing of prerecorded videotape programming. Because WNED-TV had only one videotape machine, engineers had to pre-cue and physically mark the tape, pull the reels off the machine and stack the programs in the proper order to be played. Operators then would make a "quick change" of tape reels during a program break. At the end of the night, there would be large piles of program tapes on the floor, all needing to be rewound and returned to their respective tape boxes.


Editing of videotape, when required, was done physically – not electronically. Physical splicing was accomplished by using a solution called Edivue Diluent, which when applied



WNED-TV's master control room is shown as it is today.



The interior of WNED-TV's remote truck, built by the station's engineering staff, is shown.



IBL's unique titanium diaphragm and "Diamond Surround" bring new purity and consistency to high frequency response.

IT TOOK JBL SCIENCE, A NITROGEN EXPLOSION, AND PURE TITANIUM TO GIVE YOU PERFECTED HIGH FREQUENCY SOUND.

High frequency sound has always fought with the technology that brings it to the ear. The driver diaphragm has been most vulnerable, pushed to the breaking point, unable to hold uniform frequency response.

JBL scientists decided to fight back. They exploded nitrogen into a remarkable metal, pure



titanium, encircling their unique diaphragm with a vibrationabsorbing "Diamond Surround," so revolutionary it warranted its own patent.

The result? A diaphragm that delivers and sustains a power and purity to high frequency response never before approached in the industry.

Perfecting titanium technology is just one of innumerable ways in which JBL science is re-shaping the quality of sound. From driving your studio monitors in a demanding final production mix, to critically evaluating in detail actual on-air signal quality, JBL audio systems are focused on the most exacting demands of the broadcast professional. To find out which system is designed to meet your specific requirements, contact your authorized JBL professional products dealer today.

> JBL Incorporated, 8500 Balboa Boulevard P.O. Box 2200, Northridge, CA 91329 U.S.A



JBL/harman international ©JBL INCORPORATED, 1984

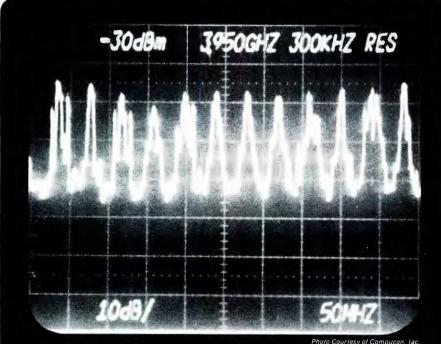
to the videotape enabled the editor to see the frame pulses and vertical pulses (which had to be matched for proper splicing).

In 1969 the station began broadcasting in color with a new 55kW GE transmitter and a GE TY-106B helical antenna. By this time, WNED-TV had retired the Ampex 1000B deck and acquired two Ampex 1200 quad machines. This gave the station the capability for recording and playing back color videotape. Because the station had no color cameras, however, it still was not capable of originating local programming in color. In 1969

WNED-TV acquired its first remote broadcast truck. which contained four Visual black-and-white cameras and one Ampex 1100 tape machine.

The '70s saw rapid growth for WNED. In 1973 the station moved into renovated studios, and a year later went all-color with five Fernseh color cameras, two RCA TK-28 film chains, five Ampex AVR-2 tape machines and an all-colorized remote van.

In 1976 WNED-TV's board of trustees approved the purchase of two radio stations, WEBR-AM and WNED-FM, which began operating as news and public broadcasting outlets.



THE PROBLEM

Radio Frequency Interference. Your horizontal transponders are being eaten up by RFI in the 3.950 GHz band. Levels as shown would be difficult to filter and require shielding.

THE SOLUTION

RFI Shielding™ and Edge Treatment.™ Proprietary edge and shielding designs optimize the diffractive and absorptive qualities of lightweight, cost effective materials in modular configurations.

THE SOURCE

VSC Corporation. VSC off∋rs RFI Shielding ™ and Edge Treatment[™] in a variety of configurations for C Eano Transmit and Receive applications. Write or call Terry Lynch at VSC. Telephone (505) 869-2922.

© 1984 VSC

Box 9340 International Airport Albuquerque, New Mexico 87119



1978 brought another major change, as WNED-TV switched to satellite operation with its own receive-only earth station, allowing the reception of PBS programming via satellite. During the same year, WNED-FM went to stereo operation and aired the first simulcast with WNED-TV of a live concert with full stereo sound. WNED-TV/FM continues to simulcast locally produced stereo programs and stereo programs received by satellite via a Digital Audio for Television (DATE) system.

In 1979, WNED-TV entered the era of 1-inch videotape machines with the purchase of five Ampex VPR-2 video recorders.

1980-1982 were busy years at the station. The parent corporation changed its name to the Western New York Public Broadcasting Association, reflecting the organization's involvement in both radio and television. WNED-TV built a CMX video editing suite consisting of a CMX-340X computer editor interfaced to a Grass Valley 1600-1X switcher, a Ward-Beck audio board, an Ampex MM-1200 multitrack audio deck, several Sonv BVU-800 34-inch tape machines and three Ampex VPR-2 tape machines. The studio cameras were replaced with three Ampex BCC-10 color cameras with teleprompters.

During this time, WNED-TV also built a custom 29-foot remote truck equipped with five Fernseh KCU-40B cameras, one Ikegami HL-79 handheld camera, a Grass Valley 1600-7G switcher, a Chyron RGU-2 character generator, a McCurdy audio board and three Ampex 1-inch tape machines. One of the things that made the editing suite and remote truck unique was that all design and construction was done by the station's own engineering staff.

Today, WNED-TV owns eight translators in Cattaraugus County that improve Channel 17's signal in the southern tier of New York state. A plan is in the works to increase the station's transmitter power from 55kW to 110kW and to build a new tower and transmission facility. The tower will be 1278 feet tall (pending FAA approval) and will support the transmitting antenna for Channel 17 and the newly acquired Channel 23. The FCC awarded WNED-TV the Channel 23 license in December 1983, and plans call for the new facility to be operational by mid-1985. The parent corporation also has applied for instructional TV fixed service (ITFS) channels.

As technology continues to change, so will WNED-TV. The next quartercentury promises to bring as much challenge and growth as the first.

Circle (18) on Reply Card

When You're Racing Against The Clock, Tascam Works as Hard and Fast as You Do.

t TASCAM, we know the pace demanded of you and the additional demand you're making on your audio systems. And we've built the professional equipment you need to put you out in front. We know the last thing you need with a deadline rushing at you is audio equipment that slows you down.

We designed our rugged 58 recorder/reproducer to handle rapid, high-torque tape shuttling with exacting precision and troublefree dependability. Built to take the most rigorous production schedules. the 58 is the industry's first 1/2" 8-track with the performance capabilities and engineering depth of a 1'' machine. Microprocessor 3-motor servo control moves you quickly and cleanly to the point you're after, and stops on the dime. Our unique Omega Drive ensures smooth, consistent tape

path stability, keeping tape from stretching no matter how often you start and stop. And tape to head contact is uniformly precise across all 8 tracks.

The 58 links your work to a complete TASCAM system. Our hard-working 500 Series mixers give you the speed you need with fast signal routing, logical, easyto-use board layouts. and broad creative flexibility.

When you're ready for layback, our 2-track 52 offers you exceptional mastering capabilities. This durable deuce features the same superb control and SMPTE-interlock accuracy as the 58, with equally outstanding audio performance.

For less elaborate production needs,

our 4-track 44B keeps SMPTE up to speed for fast editing. Or integrate it as a stereo layback machine from our 48 or 58. Use our

42 for mono mastering plus code.

The best way to get the best of a relentless deadline is to get your work down to a system. A TASCAM system. Ask your dealer for full details or write TASCAM, TEAC

Professional Division, 7733 Telegraph Road, Montebello, CA 90640, (213) 726-0303.

Copyright 1984-TEAC Corporation of America

Compatible with

+ 4 dBm systems.





TASCAM's complete SMPTE-compatible audio system puts you ahead of demanding deadlines.

Circle (19) on Reply Card

Station profile 1959 - 1984:

KTHI-TV, Fargo, ND

By Roger Johnson, chief engineer, and Kathy McAllister, public relations director, KTHI-TV, Fargo, ND

KTHI-TV began operation in the fall of 1959 from a 400-foot transmitting tower near Sabin, MN. In the early days, KTHI's studio and control room facilities were shared with another local TV station. This dual operation severely limited competitive live programming between the stations. And, because most of the control room equipment was shared, live programming on each station had to be aired at different times during the day.

KTHI's early equipment included a 5kW DuMont transmitter, a 6-bay RCA superturnstile antenna (30kW ERP), and a variety of DuMont, RCA and Sarkes Tarzian products.

In 1962, new investors bought KTHI, then known as KXGO, along with a Grand Forks, ND, TV station. Their plan was someday to build one full-power station that could serve Fargo, ND, Grand Forks and most of eastern North Dakota and northwestern Minnesota. In 1963, the new owners separated from the dualstation facility and moved all equipment to the transmitter site. There, space was so tight that the announce booth and restroom were the same room! Plans quickly were made to construct a studio complex in Fargo and a transmitting facility in Blanchard, ND.

Growing up


The station's improvement program included the construction of a 2063-foot transmitting tower. The huge structure, built by Kline Iron and Steel, began to take shape in the summer of 1963. When completed, KTHI's tower was the tallest manmade structure in the world—a record the station held until 1975. It was common in those days for a steady stream of visitors to stop by the transmitting site on weekends. When riding on the tower's 2-man elevator, you can view thousands of acres of the richest farmland in the world.

The tower project was completed in the spring of 1964, when a new General Electric TT-51B transmitter and a 3-bay helical antenna were installed at the site.

The Fargo studio center was equipped with an EMI production/master control switcher and an Ampex VR-1100 videotape recorder. The VTR was all solid-state, but the



Shown is KTHI-TV's master control/production control room as it was in 1968.



KTHI's master control room is shown as it is today. An American Data 3111 switcher is the heart of the system. rest of the equipment still used vacuum tubes, requiring daily setup (and weekly visits from an electronic parts supplier for bags full of tubes).


Although the network provided programming in color for some time, local color did not arrive at KTHI until the late '60s-first in film, then tape, and finally, live studio cameras. The equipment used included an RCA TK-26 film chain, an RCA TR-1 videotape recorder and Norelco PC-60 studio cameras.

Modernizing

By 1979, the time had come to rebuild the station's equipment inventory. KTHI first added 1-inch tape to the 2-inch open-reel and cart



KTHI's production control room is where most live programs and specialized productions are done.





AGFA-GEVAERT 4950 275NORTH STREET, TETERBORO N.J. 07608 (201) 288-4100 Circle (20) on Reply Card



KTHI-TV's tape room houses the station's 1-inch, 2-inch cartridge and cassette tape recording equipment. Machines in this room can be accessed by the master control room or the production control room.

machines used for years in the industry. A second 1-inch machine followed in 1980. The next year brought a Thomson-CSF Mark IV A character generator and Thomson-CSF 7 F studio cameras. A third Ampex VPR-80 1-inch machine was added to the equipment inventory in 1982, in addition to a CDL 6-S production switcher and an American Data 3111 master control switcher. A Dynair routing switcher also was added, which meant no more fighting at the patch panel for routing priority. RADAC weather radar was installed as well, along with a weather room and complete color graphics.

1982 also saw revolutionary changes at the Blanchard transmitting site. Late in the year, a new RCA TTG-35H transmitter was installed and new air conditioning equipment was added to the facility. With the change came a reduction in vacuum tube use at the transmitter from 100 to just two, and only one tuned stage.

Something to celebrate

This year KTHI celebrates 25 years in the TV industry. Through years of development and hard work, the station has grown into a competitive force in its market. Along with advanced technical equipment and expanded production facilities, the station has aggressively sought out quality programming. Remote broadcasts have become increasingly important to the station. Local sports remotes have included complex pickups for the network and coverage of the NCAA Hockey Championships at Lake Placid, NY.

Numerous accomplishments throughout the last 25 years have made KTHI a highly regarded station today, with an on-air appearance that is something to celebrate.

Station profile 1959 - 1984:

KNDO-TV, Yakima, WA

By Hugh Davis, president, KNDO-TV, Yakima, WA*

KNDO-TV/Channel 23 began operation in October 1959 in Yakima, WA. Since then, an amazing amount of progress has been made in the industry as a whole, and at this station in particular. Compared with today's standards, the equipment and programming in the early days were primitive.

During the late 1950s and early 1960s, many UHF TV pioneers that had invested millions of dollars in facilities lost it all in the unpredictable and risky broadcasting band above Channel 13. With comparatively smaller coverage patterns, many UHF stations could not compete for advertising revenues and were forced into bankruptcy after only a few months of operation.

In 1959 equipment from TV stations that had gone dark (as they said in those days) was available from manufacturers through repossession at a fraction of the original cost. It was



Transmitter installation work is done at KNDO-TV in preparation for station signon. The UHF transmitter is an RCA model, as are the frequency and modulation monitors on the left.

through a repossession sale, in fact, that KNDO could afford the equipment needed to go on the air.

In the summer of 1959, I took a U-Haul truck to Kalispel, MT. There I met the area RCA sales representative and the local sheriff, who removed a padlock from the studio door so that we could load the truck with equipment. That is how I bought the original studio cameras, lighting and terminal equipment for the station. The transmission equipment came to KNDO-TV through similar means. The station bought its antenna from a bankrupt South Carolina station and its transmitter from a dark UHF facility in Texas.

^{*}The author has been with KNDO-TV since it signed on the air 25 years ago.

THE SHAPE OF THE KLYSTRON YOU USE DETERMINES YOUR OPER ATING COSTS.

Integral Cavity Klystron EEV External Cavity Klystron How are you shaping up on reducing your UHF transmitter operating costs? Not as well as you should be if you aren't yet using EEV external cavity klystrons.

The latest external cavity klystrons from EEV are achieving major savings for an increasing number of users.

With compatible drivers enabling efficiencies



well above 40% compared to as low as 30% on some integral cavity installations, EEV klystrons are saving as much as 55 kW on beam power – and efficiencies above 60% are achievable with Beam Control Device (BCD) operation.

EEV was first to produce a high power (45-58 kW) wide band external cavity klystron to cover the whole UHF TV spectrum. What is more, instead of 6 different tubes, now only one is needed for either water or vapor cooled applications. This also applies to EEV's medium (30 kW) and low power (15 kW) klystrons – which all means a substantial saving in spares inventory! All this adds up to a package which could pay for

All this adds up to a pack itself within three years and is easy to install. Simple on-site tuning of these alumina ceramic external cavity klystrons allows greater efficiency than the pre-tuned integral types.

This is why we believe EEV external cavity klystrons are the shape of things to come.

If you'd like to know more, call us today.




EEV Inc, 7 Westchester Plaza, Elmsford, NY 10523, USA. Tel: 914 592 6050. Telex: 6818096. EEV Canada Ltd, 67 Westmore Drive, Rexdale, Ontario M9V 3Y6. Tel: 416 745 9494. Telex: 06 989 363. EEV, Waterhouse Lane, Chelmsford, Essex CM1 2QU, England. Tel: 0245 261777. Telex: 99103.



Circle (21) on Reply Card





Ikegami HK-322 Automatic Color Camera Makes Midwest Picture Perfect

The Midwest M-40 Series is the most advanced family of mobile teleproduction units available today. Up to 47 feet of unparalleled technical

and creative capability. Field-proven Ikegami cameras are chosen as the basic building block of the system. The HK-322 Fully Automatic Color Camera is in keeping with Midwest's "no compromise" design philosophy: Quality, Reliability and Versatility.


The HK-322 sets the standard for picture resolution, signal-to-noise ratio and registration accuracy. Full computer set-up takes much of the hassle out of preparing for remote telecasts. A Midwest M-40 Series mobile unit equipped with Ikegami color cameras is the current benchmark for quality in the television industry.

So, if you're in the market for a world class mobile unit, contact Midwest. We will design a system specifically to your requirements.

Because, at Midwest, we only put in the best parts, like the Ikegami HK-322.



in all the best parts



Grass Valley 1680 Production Switcher...Key To Midwest Mobile Unit

Ē

At Midwest, we design our units with the flexibility to handle the most complex creative requirements with ease and still produce the highest quality results. The heart of Midwest's M-40 Series teleproduction units, and the key to their tremendous versatility, is the Grass Valley 1680 Production Switcher.

As the successor to the famed 1600 Series, Grass Valley's new 1680 has a lot to live up to. But thanks to a host of design innovations, the 1680 meets the challenge and has almost twice as much production power as the 1600. With up to 24 Inputs and 3 Mix Effects Systems, it's a big hit with Directors. Editors like it for its control flexibility, Engineers for its reliability and Managers for its value. Since the 1680 is a basic component of Midwest's M-40 Series, they all like our mobile units for the same reasons.

So, when you're ready for that large mobile unit, come to Midwest. We can create one designed for your specific needs that will give you the best possible results.

Because, at Midwest we only put in the best parts, like the Grass Valley 1680.



CORPORATION Mobile Unit Group One Sperti Drive Edgewood, KY 41017 606-331-8990

Cincinnati, OH Bi 606-331-8990 61 Columbus, OH Ni 614-476-2800 66 Dayton, OH Ci 513-298-0421 30 Cleveland, OH Vi 216-447-9745 81 Pittsburgh, PA W 412-364-6780 30 Detroit, MI C 313-689-9730 77 Indianapolis, IN A 317-251-5750 41 Louisville, KY M 502-491-2888 33 Lexington, KY Ta Go6-277-494 8

Bristol, TN 615-968-2289 Nashville, TN 615-331-5791 Charleston, WV 304-722-2921 Virginia Beach, VA 804-464-6256 Washington, DC 301-577-4903 Charlotte, NC 704-399-6336 Atlanta, GA 404-875-3753 Miami, FL 305-592-5355 Tampa, FL 813-885-9308

Call Toll Free 800-543-1584 (In Kentucky 606-331-8990) Circle (22) on Reply Card

Continued from page 32

Finally, after a lot of hard work and a fair amount of luck, the equipment was ready to go. It was a Wednesday night—Oct. 15, 1959—and KNDO-TV hit the air in time to carry the Wednesday Night Gillette Boxing Match. Much to my surprise, everything worked.

There were many people at the time who thought that building a second station in Yakima was akin to insanity. I remember being told that the station would not last six months. It survived, though, often with the help of other broadcasters who lent a helping hand when it was needed. Shortly after KNDO-TV made it on the air, I found myself taken under the wing of a crusty old broadcaster—the late Dick Dunning—who managed KHQ-



The reader-board sign in front of the KNDO-TV studio is shown as it was on the station's sign-on night. The first program broadcast by the station was the Wednesday Night Gillette Boxing Match.



The KNDO-TV studio is shown as it is today. The station is tied via a 2-way microwave link to a sister station 90 miles away in Tri-Cities, WA. The link is used for news, program and data transfers.

TV in Spokane, WA. Dunning taught me a phrase that I have never forgotten: "The income has got to be more than the outgo."

It is hard to believe that KNDO has been broadcasting for 25 years. In some ways, much of the fun of the early days has gone out of the business, but, on the other hand, it is comforting to know that the equipment will operate properly on a daily basis.

KNDO-TV's studios today are a far cry from the old days. The studio complex and corporation headquarters building is located in Yakima and the transmitter plant is on Ahtanum Ridge, south of town. The station operates on Channel 23 with an effective radiated power of 500kW (maximum). A sister station, KNDU-TV, is located 90 miles away, and the two are tied together by a 2-way, 9-link microwave relay system. This relay chain is used for 2-way transmission of video, audio and intercommunication (voice, teletype and computer data) traffic.

The future holds a number of challenges for KNDO-TV and KNDU-TV. Multichannel TV sound will mean more microwave subcarriers, stereo audio consoles, multichannel video/audio tape recorders and transmitter changes. Increased use of satellite systems for program interconnection is certain, as is teletext service. It will be exciting to see what happens next.

Station profile 1959 - 1984:

KOIT-FM, San Francisco, CA

By Michael Rush, chief operator, engineering, KOIT-FM, San Francisco, CA

Broadcasting has undergone some major technological changes in the past 25 years, and it seems to be a never-ending task to stay one step ahead in this high-tech revolution. KOIT-FM in San Francisco takes pride in being on the cutting edge of these new technologies. The station has seen major changes in the past quarter-century, and it will see still more in the future.

KOIT went on the air in 1959 with a limited 7-hour/day operating schedule. Its studio and transmitter were located at Mount San Bruno. The station's effective radiated power (ERP) was 9kW. KOIT, which had a classical music format, had just one full-time employee, Burt Case, who is still with the station in the capacity of assistant chief operator.

1968 was the year that KOIT began broadcasting in stereo. It also was the year the station raised its ERP to 50kW. The station in 1972 started a slow process of switching program formats from classical to beautiful music. The operating day also was expanded to 16 hours.

In 1974, KOIT made two major moves. The transmitter was relocated to Mount Sutro above San Francisco, and new studio facilities were built in the city. The move to Mount Sutro required that KOIT reduce the ERP to 33kW. A new RCA BTF-40E1 transmitter was installed to feed an RCA panel antenna.

The station was sold to Bonneville International Corporation in 1976, and the operating day was expanded to 24 hours. A year later KOIT started its high-tech climb. New studio facilities were constructed in San Francisco's Transamerica Pyramid Building, and automation was introduced to daily operation. The automation system was a custom-built design capable of controlling 20 different audio sources in stereo. Two new air production studios were built around Sparta Centurion-2 consoles, and all tape equipment was replaced with ITC cartridge and reel-to-reel decks.

In 1980, KOIT began another slow evolution of program formats-this time from beautiful music to easy



20-kHz bandwidth

< 0.925% harmonic distortion

Transformer balanced inputs and outputs

Delay from & to 340, 680, 1365, or 2048 ms - 1300s (stereo) 0 to 680, 1365, 2731, or 4096 ms - 1300 (mono)

+ 24-dBm input/output level



Your video devices should communicate with an audia delay unit that precisely* compensates for video delay, holding lip sync.

The Model 1300 does just that - with any video device you own or expect to own. The Model 1300's advanced engineering provides transparent audio processing and conforms to the 16-bit standard, offering the highest quality broadcast audio even when your signal is passing through a series of delay processors.

The Lexicon Model 1300 has been evaluated and approved by ABC, CBS, and NBC network laboratories and is in use at all three facilities. For more information call or write Lexicon.

"Hysterises prevents video sampling alone from doing the job – for more technical information call or write for our Delay Synchronizer Applications Note. Circle (23) on Reply Card www.americaniradionistory.com Lexicon designed and manufactured converter subassembly with 16-bit linear PCN encoding and 48-kHz sample rata

Software-based input control module that measures video timing differences or recogn zes pulse widths, RS422, or a variety of other sync protocols

Lexicon, Irc. 60 Turner Street Waltham, MA 02154 USA (617) 891-6790 Telex 923468 Export: Gotham Export Corporation New York, NY 10014



SAW devices with mass appeal.

Now you can enjoy all the benefits of acoustic wave technology at the lowest possible price, thanks to the mass production capabilities of Signal Technology Ltd., our sister company in Swindon, England. Their fully automated production facility includes 100% computer testing and special assembly equipment that can produce up to 2,000 finished devices per hour (that's one device every two seconds).

Available from Andersen

These devices are distributed in the U.S. and Canada by Andersen Laboratories. We have SAW devices for all international broadcasting standards at common IF frequencies, as well as low band VHF filters. Many devices are available from stock. Just call Don Lowcavage at (203) 242-0761.



Andersen SAW products are available in the United Kingdom and Europe through our sister company, Signal Technology Ltd., Swindon, Wiltshire, UK.





KOIT-FM's transmitting antenna is located on the fifth level of San Francisco's Mount Sutro tower, just below the TV antenna superstructure. listening. A year later the station began replacing the tape decks in the automation system with MCI machines.


1982 saw a new address and a satellite system for KOIT. The first four months of the year were spent building new studios and offices near Union Square in San Francisco (the present location). At the heart of each studio was a Pacific Recorders BMX-14 audio console. Cartridge decks were updated with Pacific Recorders TOMCAT machines. which feature the MaxTrax head configuration. 1982 was also the year that KOIT began using Bonneville's Satellite Music Service for most of the broadcast day. The automation system ran everything on the air with only a few problems. Another project completed in 1982 was a studio-totransmitter-link (STL) system to the transmitter site at Mount Sutro.

1983 was a busy year for KOIT's engineering staff. Early in the year, the station purchased and installed a Continued on page 42





The impressive battery of equipment in the KOIT-FM automation/equipment room contains virtually all hardware needed to run the station.



Tell CELWAVE your communications needs. We're the successor to Phelps Dodge, new as a company but rich in experience and advanced technology.

Dedicated exclusively to the design and manufacture of communications equipment, CELWAVE continues the Phelps Dodge tradition of total value and dependability.

You'll find these qualities in base station antennas of every type, all built to produce the superlative, year-in, year-out performance of our world-renowned Stationmaster[™] and Super Stationmaster.[™]


Value and dependability are also built into our FM and educational antennas, marine and vehicular antennas, duplexers for marine and land mobile communications, and transmitter combiners and receiver multicouplers.

CELWAVE. The bright new name with the Phelps Dodge heritage. Talk to us. We communicate clearly.

Route 79, Marlboro, NJ 07746 * Tel (201) 462-1880 * TWX (710) 722-3861 In Europe: Frejasvej 30 DK-3400, Hillerød, Denmark * Tel (02) 26 36 36 Telex 42164 PDHMP DK

Circle (25) on Reply Card

CELWAVE...We invite you to share our inheritance GSA Contract # GS00K8401S0188



Challenger Productions, Inc. 5727 S. Garnett Tulsa, Oklahoma 74146

(918) 250-7376



www.americamadionistory.com

Continued from page 38

new ERI transmitting antenna on the Sutro tower. Bonneville also purchased an AM station to complement KOIT-FM, which meant new construction. A new Harris 9003 automation system was installed to take over duties on FM so that the older automation system could be used on the AM station. The Harris system controls nine TOMCAT cart decks, four MCI reel-to-reel decks and four IGM Instacarts.

New studio facilities also were built to accommodate the new station. At the heart of the main FM control room is a Pacific Recorders BMX-10 audio console. Source machines include nine TOMCAT cart machines, six of which are under control of the automation system. For remotecontrol functions, a Moseley MRC-1

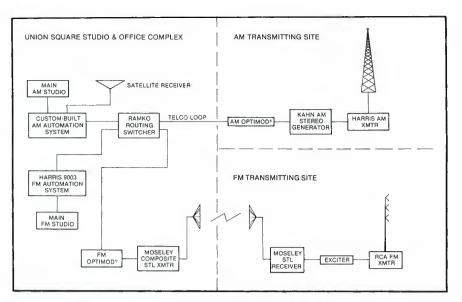


Figure 1. The block diagram of KOIT-AM/FM's audio chains. Note the centralized location of the routing switcher unit, which permits versatility in source equipment and control room configuration.



KOIT-FM's control room is equipped with a live-assist automation system and standard audio source gear.

microprocessor-based system was installed to handle both transmitter sites. Audio distribution within the studio facility is accomplished with a Ramko Research routing switcher and backup patch bay.

Presently two projects are under way at KOIT-AM/FM. A Kahn AM stereo system is being installed and a translator project is nearing completion for improved FM fringe-area reception.

The future holds many exciting new possibilities for radio broadcasters. KOIT is dedicated to maintaining a state-of-the-art facility, which is the only way to remain competitive in today's marketplace.

Station profile 1959 - 1984:

KMBI-AM, Spokane,WA

By Gordon Canaday, chief engineer, KMBI-AM/FM, Spokane, WA

KMBI-AM and sister station KMBI-FM serve the Pacific Northwest from Spokane, WA. The stations are owned and operated by the Moody Bible Institute of Chicago and provide noncommercial, listener-supported programming.

The roots of KMBI-AM go back to June 1959, when the station-then known as KCFA-signed on at 1330kHz, daytime. At that time it was owned by a group of local businessmen. The equipment chosen for the station came from the Gates Radio Company in a package deal. The transmitter was a BC-5P (5kW), which is still in use. It has been operating faithfully since '59 with few breakdowns, especially since its high voltage rectifier tubes #8008 were replaced with solid-state rectifier stacks. The Gates studio equipment consisted of a Yard console, 16-inch transcription turntables, Sta-Level audio processor, and frequency and modulation monitors. Three Ampex model 601 tape decks were used for reel-to-reel recording.

Not long after beginning operation, the owners decided to research the possibility of directional nighttime operation. An engineering study was conducted and an application to modify the station license was filed with the FCC by March 1962. It later was retracted, however, when a pend-

Dorrough Program Level Meter



Simultaneous Display in LED Form of the Peak Amplitude and Average Persistence of the Complex Audio Waveform. Model 40-A

Effective Monitoring for Equal Loudness in AM-FM-TV.

DORROUGH ELECTRONICS

5221 Collier Place Woodland Hills, CA 91364, USA Telephone: (818) 999-1132

Available in smaller size for console mounting.

Circle (26) on Reply Card

www.americanradiohistorv.com





All components available separately.

The Sennheiser Telemike Electret Microphone System.

Its unique modular design provides all the flexibility and precision of a collection of separates-from omni to super cardioid, spot to shotgun, telescopic boom to tie-clip lavalier.

All, at a fraction of the price of comparable separates.

And all, with the most advanced electret technology available: our unique backelectret.

See your Sennheiser dealer for details. And capture it all.



© 1982, Sennheiser Electronic Corporation (N.Y.)

Circle (28) on Reply Card

ing 10kW Canadian license on 1330kHz in nearby Calgary, Alberta, was discovered.

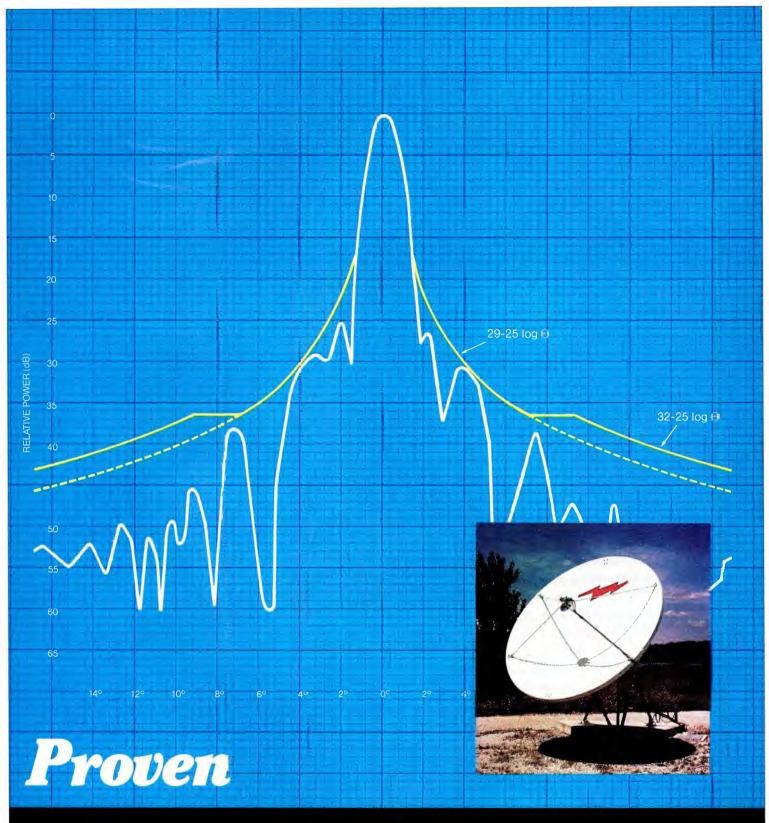
The setback was disappointing, but proved to be fortunate in the long run for the owners because it forced KCFA to look toward FM as a medium of greater coverage. By April 1968, KCFA-FM was on the air from Washington state's Mica Peak, the first of four FM stations to locate there. This 5200-foot mountain provided excellent coverage for the station and reduced operating costs considerably. Because of the increased elevation, the effective radiated power was set at 56kW and the supporting tower needed for the antenna was just 100 feet high.

Other factors were not so favorable, however. The transmitting site was 25 miles from the studio, and there was no line-of-sight path from the studio to the transmitter, thanks to a 3500-foot mountain (Krell Hill). Soon discovered were snow depths of 8-10 feet during the winter, poor local utility service, RFI problems with nearby Air Force and FAA sites, and even a porcupine that fed on brake line hoses during maintenance nights.



The 5200-foot KMBI-FM transmitting site is shown.

The solution to the STL path problem was a sharp dogleg consisting of a single 15kHz telephone company line that fed a Marti Electronics tube-type STL transmitter. A Marti remotecontrol unit was used for the FM transmitter, using a one-of-a-kind control/fail-safe uplink. The KCFA engineer designed (and Marti built) a supersonic filtered system that sent control tones down the 15kHz Telco



"Proven" means that the new Andrew 4.5 metre receive-only earth station anterna has been thoroughly evaluated on our autimated test range. Far-field range testing probides essential proof of antenna performance. As can be seen in the pattern range data shown above, 2° performance is available today. This 4.5 metre antenna will minimize acjacent satellite interference. It's 4 GHz patterns surpass FCD requirements—for 2° satellite spacing—enacted in August 1983.

The 4.5 metre antenna embodies the same quality and state-of-the-art technology characteristic of all Andrew products. Patented beam shaping feed technology and superb reflector surface accuracy produce high gain and ∈xcellent pattern control. Segmented ref ectors are utilized for efficient handling and low shipping costs. Rugged metal construction throughout.

Prove it to yourself. Call or write Andrew for full 360^c measured pattern data and complete specifications in Bulletin 1295. Andrew Corporation, 10500 West 153rd Street, Orland Park, IL 60462. Telephone (312) 349-3300 Telex: 25-3897.





Shown is the newly remodeled KMBI control room.

program line at frequencies as high as 35kHz. The system worked!

The transmitter building housed a CCA 20,000D FM unit with a tube-type exciter. The antenna was a 6-bay Collins 37-CP. Transmitter return telemetry was sent to the studio via a Marti 26MHz remote pickup system.

In 1973, KCFA was sold to Moody Bible Institute, and on July 1, 1974, KMBI-AM/FM signed on the air, this time as non-commercial stations. The new owners, armed with a healthy new-equipment budget, launched a 4-year improvement program that purged tube-type equipment from the stations and ushered in the era of solid-state. The effort's initial phase included the purchase of four Scully 280 tape recorders, QRK turntables, CBS processors, Belar monitors, a McMartin B-910 FM exciter, and Hewlett-Packard and Tektronix test equipment.

Transmitter telemetry return then was switched over to the SCA channel, primarily because the chief engineer could not make the 26MHz remote pickup unit transmitting antenna survive the howling winters of the 5200-foot mountain-top. The FM transmitter also was replaced. A new CSI T20F took over for the aging 3-tube CCA transmitter (heavily modified by now) and suffering strange oscillations, low power output and arc-overs that continually punctured the PA blocking capacitor. Control room and studio remodeling were involved in the next phase of the improvement program. In addition to the equipment already purchased, a new stereo console from Audio Products, an ITC 3-D cart player and two Technics SP-10MkII turntables were ordered and installed.

The last phase of the improvement project focused on the STL system and much-desired stereo programming on FM. The tube-type microwave had become a nightmare, and doing the proof with a limiter located between the studio and transmitter presented a few challenges. The old system was replaced with a 2-hop path using Moseley PCL-505-Cs. An Optimod 8000A and Belar FMS-1 stereo monitor provided the ingredients to go stereo. A TFT 7610 remote control completed the modernization work.

Since that time, two more technical milestones have been reached by KMBI. In 1982, satellite receiving equipment was installed to pick up the Moody Broadcasting Network and other feeds. A small-scale automation system also was installed during '82 using three Studer Revox PR-99 playback decks and a custom-built programmable sequencer. The tapes are divided into solo, group and instrumentals, and provide no duplication of programming for an entire month.

KMBI is proud of its technical plant. The station has kept pace with the state-of-the-art, and intends to stay there.

1959 - 1984:

Moving with the industry

By Jerry Whitaker, radio editor

We have detailed in the foregoing series of Station Profile articles the growth of several radio and TV stations over the last quarter-century. To round out our examination of Applying Technology in this special **BE** Anniversary Issue, we conducted a survey of all radio and TV stations that signed on during 1959. A list of those stations, with broadcasters who participated in our questionnaire, is shown in a sidebar. We thank the station engineers and managers who answered the survey questions, giving us a perspective on the progress of our industry over the last 25 years. To all stations shown in the sidebar, we issue our congratulations on their silver anniversary observances.

Continuously broadcasting for 25 years is not unique-many stations have been in operation for 50 years or more. Still, as we observe our silver anniversary, it seems appropriate to feature stations in our survey that are marking a similar event.

Survey results

By 1959, most of the valuable major market radio and TV frequencies already had been claimed. Examining the sidebar shows that the majority of stations are outside the Top 50 markets. Of the radio stations responding to our questionnaire, the vast majority (virtually 100%) were



Shure's new FP31 Mixer takes a big weight off your shoulders.

Introducing the most innovative field production mixer of its kind. Shure's FP31. You won't find another mixer this small with these features, dependability and ease of operation.

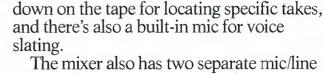
The FP31 measures only $6^{5/16''} \ge 5^{5/16''} \ge 17/8''$, and weighs just 2.2 pounds! Incredibly, it offers the same important features as much larger mixers. Plus, a few of its own.

Every channel has a mic/line level and a low-cut filter switch. And to prevent over-

load distortion, there's a builtin limiter with adjustable threshold.

The FP31 can be powered by two internal 9-volt batteries, or from an external 12-volt source. A green LED flashes to remind you that the mixer is on. Phantom and A-B power are also provided to operate lavalier and shotgun microphones.

A slate tone can be laid



outputs for 2-camera shoots and a tape output to feed a cassette. For monitoring, there are two stereo headphone jacks—one ¹/₄-inch and one for miniplugs. The FP31's rugged nylon carrying case allows you easy access to every mixer function and lets you piggyback the mixer on your

VCR or other equipment. For ENG, EFP and film use, Shure's FP31 has everything you need to make your mix a perfect success. Coming from a mixer this small, that's quite an accomplishment.

For more information on Shure's FP31 Mixer, call or write Shure Brothers Inc., 222 Hartrey Ave., Evanston, IL 60204, (312) 866-2553.



THE SOUND OF THE PROFESSIONALS[®]...WORLDWIDE Circle (30) on Reply Card commercial operations, and more than 50% of those stations were affiliated with one of the major radio networks. TV stations responding to our survey were, on the other hand, about evenly split between commercial and public (non-commercial). Of the commercial TV stations returning our form, all were affiliated with a network.

Questions on the survey concerned the use of program automation, satellite interconnection, stereo operation, color broadcasting, electronic newsgathering (ENG) and remote transmitter control. Staff size change from 1959 to the present also was addressed. The questionnaire's goal was to gain insight into the timetable for implementing technology at broadcast facilities during the last 25 years. Tabulation of the results shows an advance of technology that generally can be divided into decades. (See Table I.)

1960-1969

From the standpoint of broadcast

*Because of the statistically small number of TV stations participating in the survey, drawing any hard conclusions from the available data is risky. Further, because most of the stations in the survey *universe* are located in small radio and TV markets, the results may not be entirely representative of the broadcast industry as a whole.
 Table I.

 The implementation of new technology during the last 25 years.*

1959	Median staff size: radio = 7 TV = 12
1960	
1961	
1962	
1963	
1964	
1965	Median year local stations began color operation
1966	
1967	
1968	Median year stations began remote-control operation of transmission
	equipment
1969	Median year FM stations began stereo operation
1970	
1970	
1972	
1973	
1974	Median year radio stations began using program automation equipment
1975	nooran year raale eratione began being program aaronation ogapment
1976	
1977	
1978	Median year TV stations began ENG operations
1979	
1980	
1981	
1982	
1983	Median year stations began using satellites on a regular basis
1984	Median staff size: radio = 15 TV = 63

Continued on page 53

Now Your Station Can Try An Eventide H949 Harmonizer® FREE For 30 Days...With No Obligation.

LIMITED TIME OFFER

For some time, we've been telling you why your station should own an Eventide H949 Harmonizer. Hundreds of stations have gotten the message. But if you're still ''on the fence''... here's the offer you've been waiting for. Order an H949 Harmonizer from an authorized Eventide dealer by May 31, 1984. Try it for thirty days at your station. If you don't agree that the H949 is the most versatile audio production tool you've ever used...just send it back to your dealer and tear up the bill.*

• WHY YOU SHOULD TAKE US UP ON THIS OFFER

We're sure that once you get your hands on an Eventide Harmonizer, you'll find it irresistible. The H949 is a complete audio special effects department in a single box. Pitch change

capabilities create new voices instantly. You can get variable delays, echo and reverb effects. Double tracking and chorus effects are available. For really way out sounds, there's time reversal and infinite repeat. The H949 is a super flanger, too. And the H949 can do more than one effect at a time. Combinations of the various effects, as well as variable mixes and recirculation of output/input let you create an infinite number of new vocal, musical and sound effects.

IT'S A TIME COMPRESSION SYSTEM, TOO

Best of all, the H949 is a complete audio time compression system. You get the audio time compression and expansion capabilities of competitive single-purpose units costing well over twice as much. You can even control a VTR, by adding our • BRINGS OUT YOUR STAFF'S CREATIVITY

economical PTC960 control module.

When your station's H949 trial begins, you'll find that the Eventide Harmonizer brings out the creativity in people from every department at your station. The sales manager will discover an enticing tool for local commercial production. A clever air personality can create a whole roster of new characters. Your station's promotion director will have a field day, creating really distinctive promos, intros and custom

jingles. News directors even use the H949 to protect the identities of confidential sources, by altering their voices. And the music director can use the H949 to create custom music mixes, even altering tempos.

DON'T MISS OUT

This thirty day no obligation free trial offer must end on May 31, 1984. So, if you've been reading our ads, and thinking about getting an Eventide H949 for your station, now's the time to act. Contact your Eventide dealer, or call Eventide for more information.

*Offer limited to licensed U.S. radio and television stations, valid upon receipt of purchase order. Unit if returned must be in as-new condition, in original packing. Customer pays shipping. Trial offer limited to one unit per station.



One Alsan Way Little Ferry, N.J. 07643 (201) 641-1200

Circle (86) on Reply Card

These new ADC distributors are ready to take your next order as fast as you can turn the next two pages

They're fully stocked with everything from state-of-the-art pre-wired audio and video patch panels, and related accessories including the new ADC Humbucker. And they're ready to

ALABAMA

Gray Communications Consultants 209 Oxmoor Circle, Suite 708 Birmingham, AL 35209 205/942-2824

ARKANSAS

Gray Communications Consultants 5105 McClanahan Drive, Suite J-1 North Little Rock, AR 72116 501/758-3234 (AR WATS only 800/482-1185)

CALIFORNIA

American Video Products 615 South State College Blvd. Fullerton, CA 92631 714/525-5772

West Coast Audio 1951 Gardena Avenue Glendale, CA 91204 213/502-1980

Yale Electronics

6616 Sunset Blvd. Hollywood, CA 90028 213/465-3186

Hoffman Video 800 West Pico Blvd. Los Angeles, CA 90015 213/749-3311

Pacific Radio 1351 Cahuenga Blvd. Los Angeles, CA 90028 213/462-1392 Broadcast Marketing Associates

2211-C Fortune Drive San Jose, CA 95131 408/946-2236

FLORIDA

Gray Communications Consultants 1031 N.W. 91st Terrace Gainesville, FL 32601 904/378-2896 Gray Communications Consultants 1657 N.W. 79th Avenue Miami, FL 33126 305/591-3637 Midwest Corp. 3331 N.W. 82nd Avenue Miami, FL 33122 305/592-5355 Pro Audio General Store 2480 S.E. 52nd Street Ocala, FL 32671 904/622-9058 (FL WATS only 800/342-0186) Gray Communications Consultants 1605 South Bumby Avenue Orlando, FL 32806 305/896-7414 Gray Communications Consultants 5401 Southern Comfort Blvd. Tampa, FL 24336 813/885-1411 Midwest Corp

6302 Benjamin Road, Suite 403 Tampa, FL 33614 813/885-9308

GEORGIA

Grav Communications Consultants 404 Sands Drive Albany, GA 31705 912/883-2158 Midwest Corp. P.O. Box 888759 Atlanta, GA 30356 404/457-4300 Gray Communications Consultants 3684 Clearview Avenue Doraville, GA 30340 404/455-3121 Pro Audio General Store 1805 Kimberly Drive Marietta, GA 30060 404/425-0630 Allied Broadcast Equipment 4405 Mall Blvd., Suite 314 Union City, GA 30291 404/964-1464

ILLINOIS

Pro Audio General Store 746 Cyprus Lane Carrol Stream, IL 60188 312/231-7120 Allied Broadcast Equipment 5095 N. Elston Chicago, IL 60630 312/794-0224

AVC 747 Church Street, Suite A6 Elmhurst, IL 60126 312/279-6580

INDIANA

Midwest Corp. 8455 Keystone Crossing, Suite 101 Indianapolis, IN 46140 317/251-5750 Allied Broadcast Equipment 635 South "E" Street Richmond, IN 47374 800/428-6954

KENTUCKY

Midwest Corp. 1 Sperti Drive Edgewood, KY 41017 606/331-8990 Midwest Corp 2035 Regency Road Lexington, KY 40503 606/277-4994 Midwest Corp. 1804 Cargo Court Louisville, KY 40299 502/491-2888

LOUISIANA

Gray Communications Consultants 5441 Pepsi Street New Orleans, LA 70123 504/733-7265

ADC/Magnetic Controls Co.

Circle (31) on Reply Card

deliver. Fast.

MARYLAND Midwest Corp 4720 B Boston Way Lanham, MD 20801 301/577-4903 Peirce Phelps

you can get connected.

12288 Wilkins Avenue Rockville, MD 20852 301/984-7979

MASSACHUSETTS

Professional Recording & Sound 1616 Soldiers Field Road Boston, MA 02135 617/254-2110 Lake Systems 55 Chapel Street Newton, MA 02160 617/244-6881 Midwest Corp. 1328 Wheaton Avenue Detroit, MI 48084 313/689-9730

MINNESOTA

AVC 2709 East 25th Street Minneapolis, MN 55406 612/729-8305

MISSOURI Antech Labs

11118 Olive Street Road St. Louis, MO 63141 314/962-5656

NEW MEXICO

Dyma Engineering, Inc. 367 Main Street S.E. Los Lunas, NM 87031 505/865-6700 NEW YORK Martin Audio-Video Corp.

423 West 55th Street New York, NY 10019 212/541-5900 Univisions 2011 Teall Avenue Syracuse, NY 13206 315/437-0301

NORTH CAROLINA

Midwest Corp. 2848 Interstate 85 S. Charlotte, NC 28208 704/399-6336

OHIO

Midwest Corp. 7500 Wall Street Cleveland, OH 44125 216/447-9745 Midwest Corp. 4410 Westerville Road Columbus, OH 43229 614/476-2800

PENNSYLVANIA

Turn the next two pages. Then give your

nearest ADC distributor a call and see how fast

Peirce Phelps 490 S. St. John Church Road Camp Hill, PA 17011 717/761-0240

KASS Electronics Distributors 2502 Township Line Road Drexel Hill, PA 19026 215/449-2300 Lerro Electric Corp. 3125 North Broad Street Philadelphia, PA 19132 215/223-8200 Peirce Phelps 2000 North 59th Street Philadelphia, PA 19131

215/879-7171 Mīdwest Corp. 535 Rochester Road Pittsburgh, PA 15237 412/364-6780

TENNESSEE

Gray Communications Consultants 115 Spence Lane Nashville, TN 37210 615/883-9175 Midwest Corp A7-156 Space Park South Nashville, TN 37211 615/331-5791

TEXAS

Television Systems 2419 Rutland Drive Austin, TX 78758 512/837-1769 Allied Broadcast Equipment 1201 East 15th Street, Suite 309 Plano, TX 75074 214/423-8667

VIRGINIA

Alpha Audio 2049 West Broad Street Richmond, VA 23220 804/358-3852 Midwest Corp. 1395 Air Rail Avenue Virginia Beach, VA 23455 804/464-6256

WASHINGTON

Allied Broadcast Equipment 1112 South 344 Street, Suite 312 Federalway, WA 98003 206/927-4337

WEST VIRGINIA

Midwest Corp 300 First Avenue Nitro, WV 25143 304/722-2921

PRE-WIRED JACKFIELDS

In front...

Your engineering staff has more important things to do than soldering patch panels. That's why you'll find a big advantage in ADC's 100% prewired Pro-Patch™jackfields and Ultra-Patch™panels. Featuring ADC's new split cylinder contacts, these units allow for fast, reliable, hassle-free installation.

Fully assembled, computer tested and ready to hook up, Pro-Patch and Ultra-Patch completely eliminate labor intensive soldering or crimping operations.

In fact, hooking up to the back of a Pro-Patch unit is




Pro-Patch jackfields and Ultra-Patch panels cut installation time from hours to minutes and allow circuit or normalling configuration changes in seconds.


almost as easy as plugging into the front. Just a push on a special hand tool bares a wire, locks it into a split-cylinder contact inside an insulated housing and trims off excess length.

🛿 Рас-Ратсн

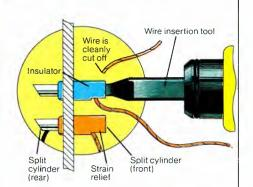
Since their introduction last April at NAB, Pro-Patch jackfields and Ultra-Patch panels have appeared in virtually every segment of the Broadcast industry.



READY TO PLUG IN.



and back.



ADC's unique split-cylinder system features contacts that will accept 22,24 or 26 AWG solid or stranded wires. The cylinders are housed in plastic insulating modules and are recessed to virtually eliminate shorting at the contacts. Both sides of the contact have two-wire capability providing for four gas-tight terminations per contact. The cylinders are also rated for a minimum 100 cycles and are easily replaceable. Triple strain reliefing is provided on all units. Pro-Patch and Ultra-Patch — as well as many custom configurations incorporating the split-cylinder contacts — are fast setting the stage for a new industry standard of wire termination.

For more information on these truly state-of-the-art audio patching systems — or our over 300 other standard audio and video patching systems write or call ADC Magnetic Controls Co., 4900 West 78th Street, Minneapolis, Minnesota 55435, (612) 893-3000.

Custom orders welcome.



ADC Magnetic Controls Co. 4900 W. 78th St., Minneapolis, MN 55435

Circle (32) on Reply Card

ADC'S NEW SELF-NORMALLING COAX JACK:

Delivered faster for less without leaving performance behind

In the past, many engineers felt that a 12-plus week wait was the price one paid for a reliable coax jack.

But the self-normalling, multi-purpose ADC SJ2000 has changed all that. SJ2000 gives superior performance without the delays. Or the expense.

The SJ2000 has the features you want: nickel or gold plating, terminating or non-terminating versions, and you can purchase it individually or loaded in panels.

What the SJ2000 doesn't have is a high price tag. That's because ADC



manufactures most of its own parts, employing the latest CAD/CAM technology.

Our high volume manufacturing capabilities also let us deliver from stock, either from our distributors or Minneapolis order center.

Check our claims yourself. **To order, just call**

(612) 893-3010.

Custom orders are welcome.

ADC's New Humbucker only \$95.00 list

It will reduce up to 60dB of ground induced hum.

Plus the price is less and the delivery fast. Call (612) 893-3010 for details.





ADC/Magnetic Controls Co. 4900 W. 78th St. Minneapolis, MN 55435

Circle (33) on Reply Card

Continued from page 48

equipment, this was the decade of color television, stereo FM and remote transmitter control. Stations responding to our survey reported that during the mid- to late-'60s most conversion work was accomplished, and operation under the recently authorized new modes begun.

The color TV conversion process often was slow, as local stations replaced or modified pickup, playback and transmission equipment one piece at a time. By the early 1960s, the switch to color programming was gaining steady momentum, led primarily by NBC-TV. By the fall of 1965, almost all of NBC's prime time schedule was produced on color film. CBS was a year behind in reaching that point, and ABC followed in the 1967 season. Our survey puts the median conversion date for first local color TV transmission at 1965.

The conversion of FM radio stations to stereo operation was, according to the survey, a lengthy process that spanned most of the decade. In 1959, the National Stereophonic Radio Committee was established to examine the proposed FM stereo systems and submit a final recommendation to the FCC. Tests were conducted in the summer of 1960 over KDKA-FM in Pittsburgh, with receivers set up in Uniontown, PA. The system of stereo transmission proposed by the General Electric Company and the Zenith Corporation was adopted, and operation under the new mode of broadcasting was authorized to begin on June 1, 1961. **BE's** survey, however, indicates that it was not until 1969 that most stations converted to FM stereo. The delay in implementing the new technology presumably was because of the lack of profitability of FM broadcasting at that time.

During the decade of the '60s, many stations converted to remote-control operation of their transmitters. Advances in digital technology helped this process along greatly. Station coverage-area improvement and studio facility relocation are two of the reasons for increased interest in remote-control operation during the '60s. Our survey shows that the median year for stations switching to remote operation was 1968.

1970-1979

With color television, stereo FM and transmitter remote control in full swing, broadcasters looked for more efficient methods of operation during the 1970s. Radio station program

automation became feasible from a technical standpoint during the decade, and managers saw in automation a way to improve the on-air sound and reduce staffing requirements. Many of the AM and FM stations responding to our survey reported the installation of an automation system for program control during the '70s. Earlier attempts (some dating back to 1959) were made at program automation, but it was not until digital circuitry had been perfected that the system controllers were "smart" enough and versatile enough to handle sophisticated program formats. The **BE** survey puts the median conversion date at 1974.

The '70s also ushered in a milestone in TV broadcasting-ENG. News reporting "live from the scene" became commonplace on the evening TV newscast as ENG began to grow and mature. 1978 was the median date (according to our survey) for local ENG operation.

1980 to the present

The '80s are marked by the development and growth of satellite interconnection networks. Nearly all radio and TV stations responding to the **BE** survey indicated that they had installed satellite equipment between

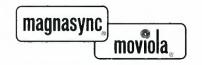
IF YOU WANT EXTRAORDINARY TRANSFERS OF YOUR 16/35mm PRINTS — WITHOUT BREAKING THE BANK — START WITH A SUPERIOR FILM TO VIDEO TRANSFER PROCESS — VIDEOLA® REMEMBER!!! IT'S YOUR MONEY

Videola[®]... the video Moviola[®]... is a new and different system for transfer of 16mm or 35mm film to broadcast-quality videotape.

Use of the unique Flickerless Prism® optical system allows a smooth *continuous* film motion, and produces a video image consisting of picture frames being *dissolved* one into the next. The transfer is completely independent of television synchronization and scanning rate, so the film can be transported at any speed while the video image remains sharp and clear, with no sign of flicker, jitter or frame lines.

Operating controls are human-engineered for flexibility and operating convenience, and include settings for brightness and color correction.

Film is protected from damage through the use of recessed surfaces in all critical areas, and through the use of an exceptionally gentle transport mechanism. Tension-sensing arms control the action of the torque motors for smooth, even acceleration and braking of films up to 3,000 feet in length.





5539 Riverton Avenue North Hollywood, CA 91601 (213) 763-8441 Cable: MAGNASYNC Telex: 67-3199 MAGNA/MOVIO Circle (34) on Reply Card East Coast Factory Authorized Distributor LAUMIC CO., INC. 306 E. 39th Street, New York, NY 10016 (213) 889-3300 — Bill Kradelman 1980 and the present. The median date for this activity was 1983. This leap in technology has reshaped the face of network radio, and television is not far behind.

Staff size

The questionnaire results on TV and radio station staffing levels showed predictable jumps between sign-on in 1959 and the present. TV stations reported a 5-fold increase in staffing levels during the last 25 years, from a median count of 12 persons in '59 to a median count of 63 persons in '84. Radio stations reported a much lower growth rate of just more than 2-fold. The median radio station staff in 1959 totaled about six persons, while the 1984 median count was 15 persons.

Comments

As part of the **BE** survey, comments were solicited from the selected stations on the progress of broadcasting over the last 25 years, and what the next decade may hold for the industry. The general tone of the comments received was positive, if somewhat cautious. A sampling of the comments follows:

• "The average TV viewer's appetite for innovation has grown enormously, absorbing technical advances as quickly as they roll off the production lines. A broadcaster has to adapt quickly to the changing technologies, especially those that affect the on-air image, or be left in the dust."

• "I have been actively working in broadcasting for 31 years and in that time I have seen television go from a medium only the wealthy could afford to one that covers almost 100% of the country's homes and is watched more than seven hours every day. During the growing years, television was both good and bad, but there has been enough good so that now, more than any other medium, the nation depends on television for most of its information."

• "CATV will continue to siphon viewers from the three networks, but I feel the local stations with their strong news and public affairs programming will not only survive, but continue to dominate all TV viewing."

• "Advances in technology and increased competition have created new opportunities and new challenges. The business has changed dramatically, but it is still exciting, interesting and important."

• "For so many years, you couldn't give FM away, and today it is the predominant medium. Advances in receiver technology and format choices made the difference."

• "For small market radio, survival will depend on service to the local community. There is no competition from the outside metros in this category."

• "The growth of FM audience shares is now leveling off, as quality AM stereo comes into its own. The future of small market broadcasting will be based on technical quality, program quality and local community service. Some facilities, regrettably, are in deplorable condition, and are likely to remain so until their audiences have disappeared."

• "As history has proved, it is important for stations to serve their local communities. The ability to operate more efficiently in an atmosphere of increased competition is a must."

• "I foresee a rebirth of AM radio as a powerful voice in this nation in the coming years. The change can be accomplished by offering quality signals, excellent programming and having a desire to win."

• "Until somebody finds a way to drag cables to all automobiles, boats, airplanes and bikes, radio will still be in there informing, entertaining and selling."

Continued on page 58

Until now, no component video system on Earth has been complete.

Shintron 390. The world's first and only component video switcher and editor-interface.

Now your M-format, BetaCam, or Quarter-Cam tapes can receive the full range of editing, effects, and other post-production techniques used on standard NTSC materials. Never possible before, because there was no such thing as the Shintron 390.

The Shintron 390 is the first switcher that can handle the three separate video component channels simultaneously; for M-format (Y, I, and Q), BetaCam (Y. R-Y, and B-Y), and for general purpose (R,G,B). It can be driven by time code, and its special Convergence port along with a standard RS-422 port permit direct interface with most professional editors. And, its two independent microprocessors make it smart enough to perform a wide variety of intelligent, programmable functions.

The Shintron 390 is the missing link. Without it, no component video system is complete. Call now for more information.

Shintron 390 lets you mix, wipe, key, edit, and post-produce component video tapes with the same flexibility of NTSC systems.

SHINTRON

SHINTRON Company, Inc.: 144 Rogers Street, Cambridge, MA 02142/Tel: (617) 491-8700/Telex: 921497 Shintron Europe: 198 Avenue Brugmann, 1180 Brussels, Belgium/Tel: 02-347-2629/Telex: 61202 Circle (116) on Reply Card



WHO SAYS YOU CAN'T AFFORD GREAT ART?

The 3M Paint System delivers just about all the goodies that the expensive paint systems do. 28 brush styles. Control of hue, luminance and saturation. Cycling cl colors for the illusion of animation. And a 16:1 zoom, among many other features

We even offer a few things the expensive machines don't offer.

Like more than 16 million color possibilities. Yet the 3M Mode BFA Paint System is only \$31,995. And that's about \$70,000 less than those other paint systems. For more information about the 3M Paint System, call _s coll-free at 1-800-328-1008. Broadcasting and Related Products Division/3M.



3M hears you ...



The Nearest Thing to



a Custom Made VTR.



Even if you could have your VTRs custom-made to fit your needs and facility, you really don't need that luxury. Now Ampex offers so many VPR-80 configurations and accessories that it's almost like having your VTRs custom-made. And all the choices are priced affordably.

There's a VPR-80 for any job in any studio, editing suite or remote truck. Along with all the options, many VPR-80 features are standard, such as AST automatic scan tracking, microprocessor-based dual-cue editing, and many more. You also get the bonus of Ampex service and support, unequalled anywhere in the world.

It's easy to match your individual needs and budget with the VPR-80 that fits best. Call your Ampex sales engineer for the details you need to make a decision.



Atlanta 404/491-7112 • Chicago 312/ 593-6000 • Dallas 214/960-1162 • Dayton 513/254-6101 • Los Angeles 818/240-5000 • Louisville 502/239-6111 • New York/New Jersey 201/825-9600 • Salt Lake City 801/487-8181 • San Francisco 415/367-2296 • Seattle 206/575-0156 • Washington, DC 301/ 530-8800

Stations celebrating 25 years of operation

These radio and TV stations are observing their 25th year of broadcasting in 1984. Stations participating in the BE survey are shown in bold type.

	Alabama
WAAY-TV	Huntsville
WAHR-FM	Huntsville
WBSA-AM	Boaz 10/1/59
WKXX-FM WMLS-FM	Birmingham
WPRN-AM	Sylacauga Butler
111 DUT-200	
	Arizona
KHIL-AM	Wilcox
KUAT-TV	Tucson
	Arkansas
KBHC-AM	Nashville 5/59
KBJT-AM	Fordyce Brinkley
KBRI-AM KCCB-AM	Corning
KCCL-AM	Paris
KPWR-TV	Little Rock
KTPA-AM	Prescott
	California
KACE-FM	Inglewood
KBIG-FM	Los Angeles
KDFM-FM	Walnut Creek
KDON-FM	Salinas
KDUO-FM	Riverside
KEZY-AM	Anaheim
KFJC-FM	Los Altos
KFMB-FM	San Diego Bakersfield
KHIS-AM KHNY-FM	Riverside
KHSJ-AM	Hemet
KJAZ-FM	Alameda
KLHT-FM	San Francisco
KLVE-FM	Los Angeles
KKGO-FM	Los Angeles 2/18/59
KKHI-FM	San Francisco
KOLA EM	San Francisco 3/59 San Bernadino 6/59
KOLA-FM KOME-FM	San Jose
KPFK-FM	Los Angeles
KQAK-FM	
	San Francisco
KROY-FM	Sacramento
KROY-FM KTRT-AM	Sacramento Truckee
KROY-FM KTRT-AM KUNA-FM	Sacramento Truckee San Luis Obispo
KROY-FM KTRT-AM KUNA-FM KVIE-TV	Sacramento Truckee San Luis Obispo Sacramento 2/21/59
KROY-FM KTRT-AM KUNA-FM KVIE-TV KWIN-FM	Sacramento Truckee San Luis Obispo Sacramento 2/21/59 Lodi
KROY-FM KTRT-AM KUNA-FM KVIE-TV KWIN-FM KXFM-FM	Sacramento Truckee San Luis Obispo Sacramento 2/21/59 Lodi Santa Maria
KROY-FM KTRT-AM KUNA-FM KVIE-TV KWIN-FM	Sacramento Truckee San Luis Obispo Sacramento 2/21/59 Lodi Santa Maria Sacramento
KROY-FM KTRT-AM KUNA-FM KVIE-TV KWIN-FM KXFM-FM KZAP-FM	Sacramento Truckee San Luis Obispo Sacramento 2/21/59 Lodi Santa Maria Sacramento Colorado
KROY-FM KTRT-AM KUNA-FM KVIE-TV KWIN-FM KXFM-FM KZAP-FM KIIX-AM	Sacramento Truckee San Luis Obispo Sacramento 2/21/59 Lodi Santa Maria Sacramento Colorado Fort Collins
KROY-FM KTRT-AM KUNA-FM KVIE-TV KWIN-FM KXFM-FM KZAP-FM	Sacramento Truckee San Luis Obispo Sacramento 2/21/59 Lodi Santa Maria Sacramento Colorado
KROY-FM KTRT-AM KUNA-FM KVIE-TV KWIN-FM KXFM-FM KZAP-FM KIIX-AM	Sacramento Truckee San Luis Obispo Sacramento 2/21/59 Lodi Santa Maria Sacramento Colorado Fort Collins Lakewood
KROY-FM KTRT-AM KUNA-FM KVIE-TV KWIN-FM KXFM-FM KZAP-FM KIIX-AM	Sacramento Truckee San Luis Obispo Sacramento 2/21/59 Lodi Santa Maria Sacramento Colorado Fort Collins
KROY-FM KTRT-AM KUNA-FM KVIE-TV KWIN-FM KZAP-FM KIIX-AM WLIR-FM WHCT-TV WMMM-AM	Sacramento Truckee San Luis Obispo Sacramento 2/21/59 Lodi Santa Maria Sacramento Colorado Fort Collins Lakewood Connecticut Hartford
KROY-FM KTRT-AM KURA-FM KVIE-TV KWIN-FM KXFM-FM KZAP-FM KIIX-AM WLIR-FM WHCT-TV	Sacramento Truckee San Luis Obispo Sacramento 2/21/59 Lodi Santa Maria Sacramento Colorado Fort Collins Lakewood Connecticut Hartford
KROY-FM KTRT-AM KUNA-FM KVIE-TV KWIN-FM KZAP-FM KIIX-AM WLIR-FM WHCT-TV WMMM-AM	Sacramento Truckee San Luis Obispo Sacramento 2/21/59 Lodi Santa Maria Sacramento Colorado Fort Collins Lakewood Connecticut Hartford Westport
KROY-FM KTRT-AM KUNA-FM KVIE-TV KWIN-FM KZAP-FM KIIX-AM WLIR-FM WHCT-TV WMMM-AM	Sacramento Truckee San Luis Obispo Sacramento 2/21/59 Lodi Santa Maria Sacramento Colorado Fort Collins Lakewood Connecticut Hartford Westport New Haven 3/9/59
KROY-FM KTRT-AM KUNA-FM KVIE-TV KWIN-FM KZAP-FM KIIX-AM WLIR-FM WHCT-TV WMMM-AM WYBC-FM WAMA-AM WBSS-AM	Sacramento Truckee San Luis Obispo Sacramento 2/21/59 Lodi Santa Maria Sacramento Colorado Fort Collins Lakewood Connecticut Hartford Westport New Haven 3/9/59 Florida Clearwater Pompano Beach 5/8/59
KROY-FM KTRT-AM KURA-FM KVIE-TV KWIN-FM KZAP-FM KIIX-AM WLIR-FM WHCT-TV WMMM-AM WBC-FM WAMA-AM WBSS-AM WHYM-AM	Sacramento Truckee San Luis Obispo Sacramento 2/21/59 Lodi Santa Maria Sacramento Colorado Fort Collins Lakewood Connecticut Hartford Westport New Haven 3/9/59 Florida Clearwater Pompano Beach 5/8/59 Pensacola
KROY-FM KTRT-AM KURA-FM KVIE-TV KWIN-FM KZAP-FM KIIX-AM WLIR-FM WHCT-TV WMMM-AM WYBC-FM WAMA-AM WHYM-AM WKIZ-AM	Sacramento Truckee San Luis Obispo Sacramento 2/21/59 Lodi Santa Maria Sacramento Colorado Fort Collins Lakewood Connecticut Hartford Westport New Haven 3/9/59 Florida Clearwater Pompano Beach 5/8/59 Pensacola Key West
KROY-FM KTRT-AM KUNA-FM KVIE-TV KWIN-FM KZAP-FM KIIX-AM WLIR-FM WHCT-TV WMMM-AM WHSC-FM WAMA-AM WHYM-AM WHYM-AM WHZZ-AM	Sacramento Truckee San Luis Obispo Sacramento 2/21/59 Lodi Santa Maria Sacramento Colorado Fort Collins Lakewood Connecticut Hartford Westport New Haven 3/9/59 Florida Clearwater Pompano Beach 5/8/59 Pensacola Key West Tallahassee
KROY-FM KTRT-AM KUNA-FM KVIE-TV KWIN-FM KZAP-FM KIIX-AM WHIR-FM WHCT-TV WMMM-AM WYBC-FM WAMA-AM WHYM-AM WKQE-AM WLIZ-AM	Sacramento Truckee San Luis Obispo Sacramento 2/21/59 Lodi Santa Maria Sacramento Colorado Fort Collins Lakewood Connecticut Hartford Westport New Haven 3/9/59 Florida Clearwater Pompano Beach 5/8/59 Pensacola Key West Tallahassee Lake Worth
KROY-FM KTRT-AM KUNA-FM KVIE-TV KWIN-FM KZAP-FM KIIX-AM WHIR-FM WHCT-TV WMMM-AM WYBC-FM WAMA-AM WSS-AM WHYM-AM WKQE-AM WLIZ-AM WPOM-AM	Sacramento Truckee San Luis Obispo Sacramento 2/21/59 Lodi Santa Maria Sacramento Colorado Fort Collins Lakewood Connecticut Hartford Westport New Haven 3/9/59 Florida Clearwater Pompano Beach 5/8/59 Pensacola Key West Tallahassee Lake Worth West Palm Beach
KROY-FM KTRT-AM KUNA-FM KVIE-TV KWIN-FM KZAP-FM KIIX-AM WHIR-FM WHCT-TV WMMM-AM WYBC-FM WAMA-AM WHYM-AM WKQE-AM WLIZ-AM	Sacramento Truckee San Luis Obispo Sacramento 2/21/59 Lodi Santa Maria Sacramento Colorado Fort Collins Lakewood Connecticut Hartford Westport New Haven 3/9/59 Florida Clearwater Pompano Beach 5/8/59 Pensacola Key West Tallahassee Lake Worth West Palm Beach Pompano Beach
KROY-FM KTRT-AM KURA-FM KVIE-TV KWIN-FM KZAP-FM KIIX-AM WHCT-TV WMMM-AM WYBC-FM WAMA-AM WHQE-AM WKQE-AM WKQE-AM WRD-AM WRBD-AM WRSEB-AM	Sacramento Truckee San Luis Obispo Sacramento 2/21/59 Lodi Santa Maria Sacramento Colorado Fort Collins Lakewood Connecticut Hartford Westport New Haven 3/9/59 Florida Clearwater Pompano Beach 5/8/59 Pensacola Key West Tallahassee Lake Worth West Palm Beach Pompano Beach Cocoa Beach 6/22/59 Sebring
KROY-FM KTRT-AM KURA-FM KVIE-TV KWIN-FM KZAP-FM KIIX-AM WLIR-FM WHCT-TV WMMM-AM WHSS-AM WHYM-AM WHYM-AM WKIZ-AM WKQE-AM WLIZ-AM WRD-AM WRBD-AM WRBD-AM	Sacramento Truckee San Luis Obispo Sacramento 2/21/59 Lodi Santa Maria Sacramento Colorado Fort Collins Lakewood Connecticut Hartford Westport New Haven 3/9/59 Florida Clearwater Pompano Beach 5/8/59 Pensacola Key West Tallahassee Lake Worth West Palm Beach Pompano Beach Cocoa Beach 6/22/59
KROY-FM KTRT-AM KURA-FM KVIE-TV KWIN-FM KZAP-FM KIIX-AM WHCT-TV WMMM-AM WYBC-FM WAMA-AM WHQE-AM WKQE-AM WKQE-AM WRD-AM WRBD-AM WRSEB-AM	Sacramento Truckee San Luis Obispo Sacramento 2/21/59 Lodi Santa Maria Sacramento Colorado Fort Collins Lakewood Connecticut Hartford Westport New Haven 3/9/59 Florida Clearwater Pompano Beach 5/8/59 Pensacola Key West Tallahassee Lake Worth West Palm Beach Pompano Beach Cocoa Beach 6/22/59 Sebring Fort Lauderdale
KROY-FM KTRT-AM KURA-FM KVIE-TV KWIN-FM KZAP-FM KIIX-AM WHCT-TV WMMM-AM WYBC-FM WAMA-AM WHQE-AM WKQE-AM WKQE-AM WRD-AM WRBD-AM WRSEB-AM	Sacramento Truckee San Luis Obispo Sacramento 2/21/59 Lodi Santa Maria Sacramento Colorado Fort Collins Lakewood Connecticut Hartford Westport New Haven 3/9/59 Florida Clearwater Pompano Beach 5/8/59 Pensacola Key West Tallahassee Lake Worth West Palm Beach Pompano Beach Cocoa Beach 6/22/59 Sebring
KROY-FM KTRT-AM KUNA-FM KVIE-TV KWIN-FM KZAP-FM KIIX-AM WHCT-TV WMMC-FM WHCT-TV WMMC-FM WAMA-AM WBS-AM WHYM-AM WKIZ-AM WKIZ-AM WKIZ-AM WKIZ-AM WRBD-AM WRBD-AM WRBD-AM WRBD-AM WRB-FM WBBK-AM	Sacramento Truckee San Luis Obispo Sacramento 2/21/59 Lodi Santa Maria Sacramento Colorado Fort Collins Lakewood Connecticut Hartford Westport New Haven 3/9/59 Florida Clearwater Pompano Beach 5/8/59 Pensacola Key West Tallahassee Lake Worth West Palm Beach Pompano Beach Cocoa Beach Pompano Beach Cocoa Beach Pompano Beach Pompano Beach Cocoa Beach Coco
KROY-FM KTRT-AM KURA-FM KVIE-TV KWIN-FM KZAP-FM KIIX-AM WLIR-FM WHCT-TV WMMM-AM WHZ-FM WAMA-AM WHZ-AM WHZ-AM WKIZ-AM WKQE-AM WLZ-AM WSEB-AM WSEB-AM WSEB-AM WSHE-FM WBBK-AM WLAW-AM	Sacramento Truckee San Luis Obispo Sacramento 2/21/59 Lodi Santa Maria Sacramento Colorado Fort Collins Lakewood Connecticut Hartford Westport New Haven 3/9/59 Florida Clearwater Pompano Beach 5/8/59 Pensacola Key West Tallahassee Lake Worth West Palm Beach Pompano Beach Cocoa Beach 6/22/59 Sebring Fort Lauderdale Georgia Blakey Lyons 3/12/59 Lawrenceville
KROY-FM KTRT-AM KURA-FM KVIE-TV KWIN-FM KZAP-FM KIIX-AM WHCT-TV WMMM-AM WYBC-FM WAMA-AM WYBC-FM WAMA-AM WHZ-AM WKQE-AM WKQE-AM WKQE-AM WRBD-AM WRBD-AM WRBD-AM WRBC-FM	Sacramento Truckee San Luis Obispo Sacramento 2/21/59 Lodi Santa Maria Sacramento Colorado Fort Collins Lakewood Connecticut Hartford Westport New Haven 3/9/59 Florida Clearwater Pompano Beach 5/8/59 Pensacola Key West Tallahassee Lake Worth West Palm Beach Pompano Beach Cocoa Beach 6/22/59 Sebring Fort Lauderdale Georgia Blakey Lyons 3/12/59 Lawrenceville Columbus
KROY-FM KTRT-AM KUNA-FM KVIE-TV KWIN-FM KZAP-FM KIIX-AM WLIR-FM WHCT-TV WMMM-AM WHCT-TV WMMM-AM WHZ-FM WAMA-AM WHZ-AM WHYM-AM WKQE-AM WHZ-AM WFOM-AM WRD-AM WSEB-AM WSEB-AM WSEB-AM WSHE-FM	Sacramento Truckee San Luis Obispo Sacramento 2/21/59 Lodi Santa Maria Sacramento Colorado Fort Collins Lakewood Connecticut Hartford Westport New Haven 3/9/59 Florida Clearwater Pompano Beach 5/8/59 Pensacola Key West Tallahassee Lake Worth West Palm Beach Pompano Beach Cocoa Beach 6/22/59 Sebring Fort Lauderdale Georgia Blakey Lyons 3/12/59 Lawrenceville Columbus Rockmart
KROY-FM KTRT-AM KURA-FM KVIE-TV KWIN-FM KZAP-FM KIIX-AM WHCT-TV WMMM-AM WYBC-FM WAMA-AM WYBC-FM WAMA-AM WHZ-AM WKQE-AM WKQE-AM WKQE-AM WRBD-AM WRBD-AM WRBD-AM WRBC-FM	Sacramento Truckee San Luis Obispo Sacramento 2/21/59 Lodi Santa Maria Sacramento Colorado Fort Collins Lakewood Connecticut Hartford Westport New Haven 3/9/59 Florida Clearwater Pompano Beach 5/8/59 Pensacola Key West Tallahassee Lake Worth West Palm Beach Pompano Beach Cocoa Beach 6/22/59 Sebring Fort Lauderdale Georgia Blakey Lyons 3/12/59 Lawrenceville Columbus

коно-ам	Hawaii Honolulu
KOHO-AM	Idaho
KSPD-AM	Boise
KSRA-AM	Salmon
WAKO-AM	Illinois Lawrenceville
WCGO-AM	Chicago Heights
WICD-TV	Champaign 4/24
WMET-FM	Jerseyville 10/11 Chicago
WRMS-AM	Beardston
WXRT-FM	Chicago
	Indiana
WFTE-AM WFWQ-FM	Lafayette Fort Wayne
WWCM-AM	Brazil
WYCA-FM	Hammond
	lowa
KDIN-TV KOUR-AM	Des Moines
KOUN-AIM	Independence
KKAN-AM	Kansas Phillipsburg
KLOE-TV	Goodland
KUDL-FM	Merriam
	Kentucky
WBGN-AM	Bowling Green
WEZJ-AM WGOH-AM	Williamsburg Grayson 6/1/59
WMTL-AM	Leitchfield
WSGS-FM	Hazard
	Louisiana
KEPT-FM	Shreveport
WLBI-AM WVIE-TV	Denham Springs
	New Orleans
WKTJ-AM	Maine
WMER-AM	Farmington Westbrook
WQDY-AM	Calais 7/4/59
	Maryland
WLTT-FM	Bethesda
WTTR-FM	Westminister
	Massachusetts
WHAV-FM WVBF-FM	Haverhill Farmingham
WFMK-FM	Michigan East Lansing
WILX-TV	Onondaga
WMVN-AM	Ishpeming
WPBK-AM	Whitehall
WQTK-AM WTOM-TV	St. Johns Cheboygan
KDWB-AM	Minnesota St. Paul
KEYL-AM	Long Prairie
KGHS-AM	International Fails
KLFD-AM	Litchfield East Grand Forks
WABG-TV	Mississippi Greenwood
WELZ-AM	Belzoni
WNSL-FM	Laurel 3/59
WXTN-AM	Lexington
	Missouri
KAOL-AM KPLR-TV	Carroliton 4/18/5 St. Louis
KYRO-AM	Potosi 2/22/59
KXTR-FM	Kansas City
	Montono
	Montana
KGVW-AM KURL-AM	Belgrade Billings

KYSS-AM

Missoula 6/27/59

KGO KIMB KNC KRES KSNI WEN WKB 8/27/59 4/59 1/59 WDV **WNB** KAVE KBIM **KDAZ** KKBH KRRF KYVA WAU WBF WBN WBZ WEC WF7 WLIP WNE WOT WPX WRN WSE WET WGA WGH WHK WKS WPN WOO WSM KDDI **KTHI** WBN WCP WDM WEL. WIOI WLV WMP WOX WPB WPT WQO WRR WSR WTTI WTU s WWC 8/14/59 кмо KOEI KOKI KRK^{*} WAY 59 WCT WDA WDA WGR WHY

	Nebraska	
KGOR-FM	Omaha	WARV
KIMB-AM	Kimball 1/13/59	
KNCY-AM	Nebraska City 6/28/59 Superior	WAGI-
KRFS-AM KSNK-TV	McCook	WGOO
		WNOK
	New Hampshire	
WENH-TV WKBK-AM	Duram 7/5/59 Keene 5/30/59	KBFS-
		KCCR
	New Jersey	KJAM-
WDVL-AM	Vineland Wildwood 11/25/59	KKLS
	New Mexico	WBNT
KAVE-TV	Carlsbad	WLIJ-
KBIM-FM KDAZ-AM	Roswell Albuquerque	WRKM
KKBK-AM	Aztec	
KRRR-AM	Ruidoso	KBAN
KYVA-AM	Gallup 7/15/59	KCTA-
	Name Manda	KDLF-
WAUB-AM	New York Auburn	KEGL-
WBFO-FM	Buffalo	KHBR
WBNR-AM	Beacon	KIKK-F
WBZA-AM	Glens Falls	KKAS-
WECW-FM	Elmira	KKOL-
WEZG-AM	North Syracuse	KNFM
WLIR-FM	Hempstead 10/59	KNFO
WNED·TV	Buffalo 3/30/59	KRBE-
WOTT-AM	Watertown	KXOI-/
WPXY-FM WRNY-AM	Rochester Rome	KVLG-
WRNT-AM	Baldwinsville	
VVJEN-AIVI		WSNC
WETC-AM	North Carolina Wendell-Zebulon	
WGAS-AM	South Gastonia	WCW
WGHB-AM	Farmville 12/12/59	WGAT
WHKY-FM	Hickory	WHEC
WKSK-AM	West Jefferson	WMBC
WPNC-AM	Plymouth	WMN/
WOOW-AM	Greenville	WNLB
WSMY-AM	Roanoke 5/1/59	WNW2
	North Dakota	WSGN WSW\
KDDR-AM	Oakes	WVOV
KTHI-TV	Fargo 10/11/59	www
	Ohio	
WBNS-FM	Columbus	КМВІ
WCPZ-FM	Sandusky	KNDO
WDMT-FM	Cleveland	KPLZ-
WELA-FM	East Liverpool	KRPM
WIOI-AM	Portsmouth	KYXX-
WLVQ-FM WMPO-AM	Columbus Middleport-Pomeroy	
WINF O'AM	2/28/59	WBUC
WOXY-FM	Oxford	WQBE
WPBF-FM	Middletown	
WPTO-TV	Dayton	WEKZ
WQOD-FM	Youngstown	WERZ
WRRM-FM	Cincinnati	WNW
WSRD-FM	Youngstown	WSJY.
WTTF-AM	Tiffin 12/19/59 Dayton	WTME
WTUE-FM WWOW-AM		WVTV
monai		KXTP-
	Oklahoma	
KMOD-FM KOED-TV	Tulsa Oklahoma City 1/1/59	WGSX
KOKH-TV	Oklahoma City	WPRN
		WZNT
	Oregon	
KRKT-AM	Albany	
	Pennsylvania	
WAYZ-FM	Waynesboro	
WCTX-FM	Palmyra	
WDAC-FM WDAS-FM	Lancaster Philadelphia	
WGRP-AM	Greenville	-
WHYL-FM	Carlisle	1
WHYW-FM	Braddock	Editor's n
WQEX-TV	Pittsburgh	This lis Broadcas
WTTC-AM	Towanda	TV statio
WWSH-FM	Philadelphia	

atl	on
RV-AM	Rhode Island Warwick
GI-FM OG-AM OK-FM	South Carolina Gaffney Walhalla Columbia
S-AM R-AM M-AM S-AM	South Dakota Belle Fourche Pierre 2/4/59 Madison 12/3/59 Rapid City
NT-AM J-AM KM-AM	Tennessee Oneida Shelbyville Carthage
AN-AM A-AM F-AM BL-FM SR-FM K-FM SR-FM SS-AM DL-AM M-FM SE-FM SE-FM G-AM	Texas Bowie Corpus Christi Port Neches Fort Worth Hillsboro Houston Austin Silsbee El Paso Midland Waco Houston Crane La Grange
NO-FM	Vermont Barre 10/13/59
WM-FM AT-AM EO-AM BG-AM NA-FM LB-AM WZ-AM GM-FM WV-AM OV-AM WV-FM	Virginia Williamsburg Gate City Stuart Williamsburg Gretna 2/28/59 Rocky Mount Richmond Staunton Pennington Gap Danville Charlottesville
BI-AM DO-TV Z-FM PM-FM X-FM	Washington Spokane 6/59 Yakima 10/15/59 Seattle Tacoma Seattle
UC-AM BE-FM	West Virginia Buchannon Charleston
KZ-FM TI-FM WC-FM JY-FM MB-AM TV-TV 'P-AM	Wisconsin Monroe Milwaukee Madison 2/29/59 Fort Atkinson Tomah Milwaukee Duluth
SX-FM RM-FM NT-FM	Puerto Rico San Juan San Juan 4/1/59 San Juan
s note:	

note: isting is based on the 1983 sting Yearbook of radio and 25ons.

Part of your best work may never get past your camera tube.

SATICON II

PLUMBICON

What you see is not always what you get. The character and quality of your pictures are dependent to a significant degree on the camera tubes you use.



With high performance Saticon* II tubes, you can expect distinctively cleaner, clearer and sharper pictures. The reason lies in Saticon II's newly improved photoconductor. Developed through computer-aided processes, this thin glassy film allows the light to pass through without color diffusion or distortion. The end result is high resolution,

distortion-free color, very low lag, high sensitivity and depth of modulation. Highlight memory (without red trail) is also significantly reduced with Saticon II.

With Plumbicon[™] tubes, the polycrystalline structure of the photoconductor causes diffusion of incident light. The

*Used by permission of trademark owner,

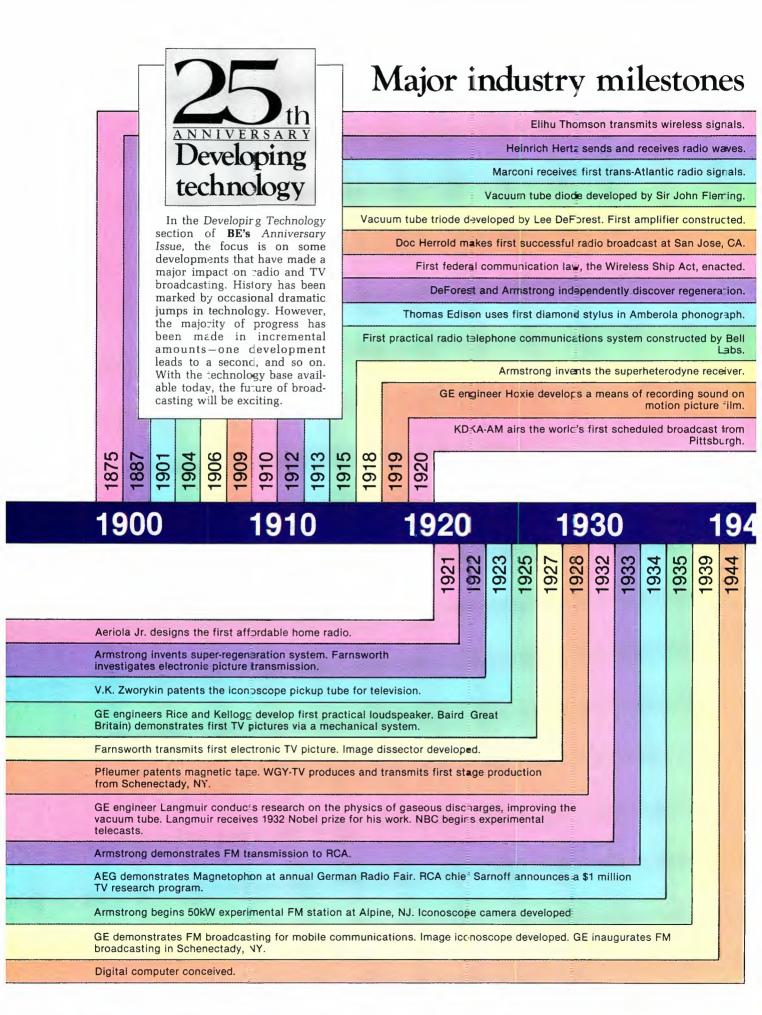


Plumbicon photoconductor is three times thicker than Saticon II's, which limits its resolution.

Make sure your best work gets past your camera and on the air by specifying high performance Saticon II camera tubes in your original equipment and for tube replacements.

For our guide to camera tube selection, contact your RCA distributor or write to RCA Camera Tube Marketing, New Holland Avenue, Lancaster, PA 17603. Or call (800) 233-0155. In Penna., phone (717) 397-7661. Overseas, contact RCA Brussels, Belgium. Sao Paulo, Brazil. Sunbury-on-Thames, Middlesex, England. Paris, France. Munich, W. Germany. Hong Kong. Mexico 16 DF, Mexico.





					Imag	ge ort	hico	n dev	elope	d. Or	r and	Mu	llin	brin	ig Ge	erman	n mag	gnetic	tape	tech	inolog	gy ba	ck fro	om Eu	rope	-
Transistor Effect demonstrated at Bell Labs.												and the second s														
	Film production for TV begins.																									
	Rectangular kinescope developed. Vidicon developed. Installation of first CATV system begins. Wireless microphone demonstrated.																									
	Videotape recorder introduced by Ampex. Broadcast-quality all solid-state camera developed.																									
					Videotape recorder introduced by Ampex. Broadcast-quality all solid-state camera developed.																					
					Broadcast Engineering founded.											mile the same										
	GE pioneers stereophonic FM transmission. Electron beam recording demonstrated. Color TV VTR demonstrated at NAB/Washington. Ampex SloMo Disc developed.																									
																Firs	t trar	ns-Atl	antic	telec	ast b	y sat	ellite	(Tels	tar I).	
												Ch	hara											e cart insta		
												-		"	Early	Bird	," firs	st inte	ernati	onal				s sate Intels		
													~						PAL	SEC/	AM st	anda	rds a	nnoui	nced.	
10	~			m	(0)	2	6			**	10	2	-	~									nch F	onver Plumb levelo	icon	
1945	1947	1948	1950	953	1956	1957	1959	1961	1962	1964	1965	1967		1968												
1												Ľ						1.55								
	1	95	0				1	96	i 0					1	97	0				1	98	0				1990
															71	2	3	4	5	9	17	8	6	31	33	
U Fo	ormat	introd	lucec	by S	iony/T	EAC	and	JVC.	-					_	1971	1972	1973	1974	1975	1976	1977	1978	1979	1981	1983	
	text e								n. Tim	ne ba	se co	rrec	tor									A		-		
AF	ormat	1-incl	n VTF	R sho	wn by	/ Amp	oex.																			
	t micr						cast	equip	ment	. ²/₃-ir	nch P	lum	bic	on d	levelo	oped.										
B Format 1-inch VTR shown by Bosch. TEAC introduces reel-to-reel audio recorder with dbx noise reduction.																										
C Format 1-inch VTR shown by Sony at NAB/Chicago. TEAC introduces cassette audio deck with dbx noise reduction.																										
PBS	begir	ns op	eratic	on by	satell	lite.					_	_									_					
NH	text e begin onstra	ns mu																			у.					
	ormat io beg								SMF	TE a	nd Al	NSI.	Mu	utual	Rad	lio Ne	etwor	'k and	l Nati	onal	Publi	с				
Radio begin operation by satellite (analog). Beta Format (Sony) and M Format (Matsushita, Panasonic, RCA and Ikegami) introduced for ½-inch VTRs. First space shuttle launched. ½-inch Plumbicon (Philips) and Saticon (NHK) introduced. HDTV demonstrated in United States at SMPTE/Los Angeles by Compact Video/Imagevision. Digital video sampling frequency selected as 13.5MHz for worldwide use. ZDF, Rohde & Schwarz and Siemens introduce multiple audio channel television in Berlin. TEAC develops optical laser write/read disc system.																										
Inte	vork r metal idcast	ll in G	ierma	iny. N	lultip	le aud	dio c	hanne	VTI	syste	em se) usi lect	ing ed	digi by E	tal fo	ormator US	t. Dig . Ku-E	ital T Band	V rec satel	eiver lite tr	show ansm	n by iissio	ITT- ns fo	r		

Milestones in the evolution of technology

By the BE staff

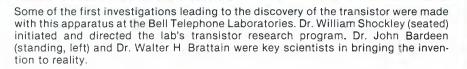
The invention of the vacuum tube diode by J. Ambrose Fleming in 1904 and the triode vacuum tube amplifier by Lee DeForest in 1906 launched radio into a new era. Early experimental stations took this new technology and began developing their own tubes using in-house capabilities, including glass blowing. As the young electronics industry began to grow, vacuum tubes were produced in great quantity and standardized (to a point), making it possible for the new technology to grow immensely.

In December 1947, Dr. William Shockley of Bell Laboratories changed the course of history by demonstrating to his colleagues a newly

Shown is the first point-contact-type transistor, assembled on Dec. 23, 1947, at Bell Laboratories. The device amplified electrical signals by passing them through a solid semiconductor material – the same basic operation performed by present-day junction transistors.



Courtesy of AT&T Bell Labs

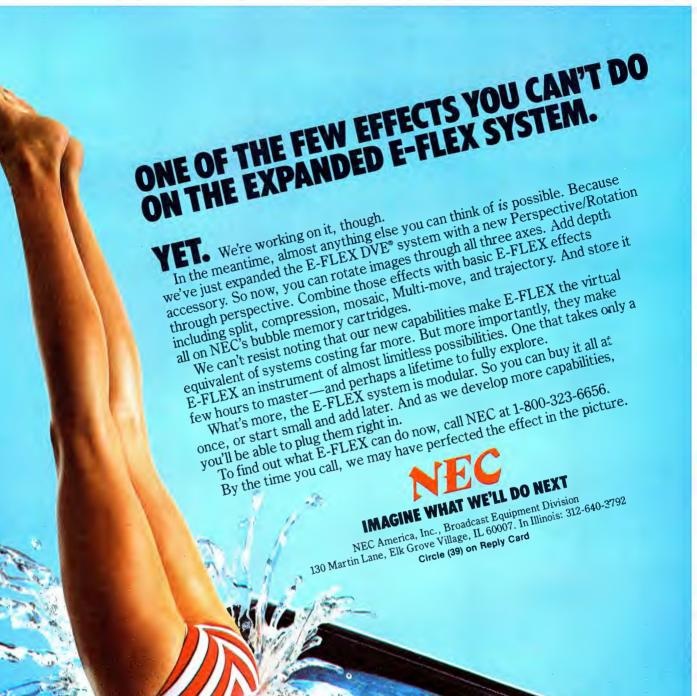


IF YOU TOOK THE PLUNGE INTO THE GRASS VALLEY MARK II DVE NOW YOU CAN ADD THE E-FLEX PERSPECTIVE/ ROTATION ACCESSORY:

Call us for details— 1-800-323-6656

IMAGINE WHAT WE'LL DO I

NEC America, Inc. Broadcast Equipment Di 130 Martin Lane Elk Grove Village, IL 6 In Illinois: 312-640-379 Circle (38) on Reply C





Contact Us Now For Complete Details And Descriptive Literature.

932 PHILADELPHIA AVE. OTOMAC NSTRUMENTS SILVER SPRING, MD. 20910 (301) 589-2662

Circle (92) on Reply Card

discovered device that exhibited what he called the transistor effect. From this demonstration and a later one at the Bell Labs in New York City on June 30, 1948, sprang one of the most important inventions of the 20th century—the working transistor. For their development efforts, Bell Telephone scientists John Bardeen, Walter H. Brattain and Shockley received the Nobel Prize in physics in 1956.

The transistor launched a new era in science and technology. Advances in transistor junction construction and miniaturization have led to devices such as the integrated circuit (IC), microprocessor, large scale integration (LSI) IC chip and very large scale integration (VLSI) IC chip.

Broadcasters and broadcast equipment manufacturers have been eager to implement this new technology because of the compactness, reliability, flexibility and efficiency that it affords.

Television

The development of TV broadcasting dates back to the 1920s and two men, Philo T. Farnsworth and Vladimir Zworykin, who spent their lives perfecting the new technology. As early as 1923, Zworykin, then working for Westinghouse, demonstrated the first pickup tube that permitted all-electronic television. His first device, the iconoscope, consisted of a thin aluminum-oxide film supported by a thin aluminum film and coated with a photosensitive layer of potassium hydride. With this crude camera tube and a CRT as the picture reproducer, Zworykin had the essential elements for electronic television.

Continuing his pioneering work, Zworykin developed an improved iconoscope eight years later that employed a relatively thick, 1-sided target area. He had, in the meantime, continued work on improving the quality of the CRT and presented a paper on his work to the Eastern Great Lakes District Convention of the Institute of Radio Engineers (IRE) on Nov. 18, 1929. The presentation attracted the attention of David Sarnoff, then vice president and general manager of RCA, leading to Zworykin joining RCA Victor in Camden, NJ, where he was made director of RCA's electronics research laboratory. By 1931, with the iconoscope and CRT well-developed, electronic television was ready to be launched-and Sarnoff and RCA were ready for the new industry of television.

In 1922, Farnsworth, another pioneer in developing television, concluded that mechanical TV systems were doomed to failure and that an electronic means was the way of the future. By 1927, he had achieved his *Continued on page 68*

The Studer for Tomorrow's Teleproduction

Introducing the A810 stereo recorder with center track SMPTE code...from Studer, the world leader in audio recording equipment.

Stereo + SMPTE Code on 1/4" Tape

This is the one recorder made to meet your demand for better quality stereo audio for video productions. With a Studer A310 you can produce state-of-the-art audio tracks, then use any SMPTE-based synchronizing/editing system to lock the A810 to your VTR's

You don't need a 4-track recorder. You don't need 1/2" tape. And you dor. "t have to program offsets into your synchronizer.

It's all pcssible because the A810's optional center-track SMPTE code system uses a separate set of code heads, working in conjunction with a microprocessor controlled digital delay. The separate heads assure codeto-audio crosstalk rejection of better than 90 dB And the digital delay automatically compensates for the tape travel time between code and audio reads at all four tape speeds.

Total Microprocessor Control

The on-board CPU controls all A810 transport functions, all audio status switch r.g., and all audio parameter settings. Design flexibility lets you program the A810 to dc what you want is to do. A zero locate and one autolocate position are fixed, but three additional "soft keys" may be programmed for a variety of functions, including up to three more locate positions and two different edit

modes. All autio parameters (bias, level, EQ) are set digitally and stored in memory, with memory storage for two different formulations at all four speeds. After initial set-up, you can switch to your alternate tape simply by pushing a button.

External Computer Control

With the optional serial interface, you can control all transport and audio functions with your personal computer (RS232) or with any device conforming to the forthcoming EBU/SMPTE standard (RS422 modified).

Studer Performance and Reliability

Using all-new electronics with advanced phase compensation circuits, the A810 delivers audio performance that is – compared to most other recorders – just short of phenomenal. And, as with all Studer products, the A810 is made from solid components and assembled with Swiss precision.

Get your production room ready for tomorrow's stereo audio. Call today for the location of your nearest Studer dealer.


JEJJJ



Studer Revox America/1425 Elm Hill Pike/Nashville, TN 37210/(615)254-5651

Circle (40) on Reply Card www.americanradiohistory.com

NOW YOU TERRIFIC FOR




You can search the tape manufacturing facilities from Toledo to Transylvania and you'll go bats trying to find a ³/₄" videotape that'll render pictures like the new Sony K-Series.

In the deep recesses of the Sony labs, our scientists have discovered the secret to long life. No longer will multigenerations draw the color out of your production. This is due in part to Sony's exclusive signal retention binder. It keeps the signal on the tape under the most demanding uses, even extreme temperature fluctuations.

The tape formulation is equally unique. Sony K-Series features Vivax[™] magnetic particles, which are smaller than chrome oxide particles, and give you more information on the tape than ever before. So you start out with more vivid, lifelike pictures. Demons like dropouts, which have a nasty habit of puncturing holes in your video, have been dramatically reduced. As is the case for modulation noise. And the Sony K-Series has the highest color

Sony Tape Sales Company, Sony Drive, Park Ridge, New Jersey 07656. @ 1984 Sony Corp. of America. Sony and U-matic are registered trademarks and Vivax is a trademark of Sony Corp.

CAN LOOK GENERATIONS.



signal-to-noise ratio in the industry. This new Sony U-matic[®] tape is also distinguished by a smoother tape surface. It reduces headwear. So you not only increase your tapes' usability, but your tape recorder's as well.

And there's one other significant factor to consider. After close examination of videotape, we've discovered one thing is consistent: the inconsistency of tape. This is a problem you won't have to face with Sony K-Series. The millionth one you buy will be a mirror image of the first.

So if you're looking for a U-matic tape that gives you better pictures that last longer, look for the one designed for the run and rerun and rerun and rerun. New K-Series from Sony.



Continued from page 64

first successful transmission and applied for his first TV patent. In 1930, the 34-year-old Farnsworth received his patent, and in the following year entertained Zworykin in his California laboratory.

Farnsworth's original broadcast included the transmission of graphic images, film clips of a Dempsey/Tunney fight and scenes of Mary Pickford combing her hair from her role in the Taming of the Shrew. This pioneering broadcast set in motion the progression of technology that would lead to commercial broadcast television 20 years later.

In his early systems, Farnsworth could transmit pictures with 100- to 150-line definition at a repetition rate of 30 lines per second. By 1939, Farnsworth held many patents for television, and through the mid-1930s remained RCA's fiercest competitor in developing new technology. In many ways, the image dissector pickup tube developed by Farnsworth, who worked for a time at the Philco Corporation, was unable to match the quality of RCA's iconoscope. In other ways, however, it exhibited superior performance.

Farnsworth died in 1971 and is credited only slightly for the giant industry that he helped create.

General Electric also played an early role in the development of television. In 1926, Ernst Alexanderson, a young engineer at the company, developed a mechanical scanning disc for video transmission. He gave a public demonstration of the system two years later. Coupled with the GE experimental TV station, WGY (Schenectady, NY), Alexanderson's system made history on Sept. 11, 1928, by broadcasting the first dramatic program on television. It was a 40-minute play titled, The Queen's Messenger. The program involved two characters performing before three simple cameras.

Tape recording

Before the Germans developed their Magnetophon tape recorder in the mid-1930s, recording technology was strictly a laboratory science. Near the end of the war, several of the recording machines and reels of recording tape were obtained by Allied forces. Two of the Magnetophons were returned to the United States after the war and were the basis for early development of the audiotape recorder.

John Mullin, in the US Army Signal Corps at the time, first saw the Magnetophon at a makeshift radio station outside the bombed-out town of Frankfurt, Germany. Mullin was impressed with the device's wide dynamic range and remarkable audio



Courtesy of AT&T Bell Labs

Shown is the first point-contact transistor (Bell Labs code number 1A) to find commercial use in the United States. Although announced to the public in 1948, it was 1952 before transistors similar to this one assumed an active role in the Bell System communications network.



fidelity. After he returned to the United States, Mullin modified the Magnetophon and demonstrated its capabilities to Bing Crosby. Mullin remembers the historic encounter:

"The most unforgettable moment in my life was the one when I stood before my Magnetophon tape recorder and pressed the Playback button for the first time in the presence of Bing Crosby, John Scott Trotter, and Bing's producers, Bill Morrow and Murdo McKenzie. Everything was at stake. By invitation I had been present with my colleague, Bill Palmer, to record the first radio show of the 1947-'48 season in the NBC/ABC studio complex in Hollywood. And now we were to hear the result of our efforts and be judged by perhaps the most critical ears in the world of radio and recording.

"Prior to our invitation to come to

Starting in 1931, AEG engineers in Berlin began developing the Magnetophon tape recorder (a dc-bias machine) while BASF chemists produced the first modern iron-oxide tape formula. The discovery of ac bias recording in 1939-'40 led to regular on-air use of the Magnetophon on German radio by 1941. Shown at Radio Kiel in 1942 is an AEG K-4 deck similar to the two machines brought back to San Francisco by John Mullin in 1946. Mullin's machines inspired Ampex to produce the first successful US professional audiotape recorder in 1948.

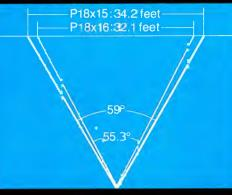
Hollywood from San Francisco to record, and possibly, just possibly, to edit our tape into a complete show, the producers had looked into every alternate means of recording sound that showed any promise of success. Mostly, these boiled down to variations of disc recording methods and photographic sound-on-film systems. I am sure ABC held out little hope for



advancing the optical state-of-the-art so far forward that new standards must be considered.

The Canon P18 x 15 BIE offers the widest angle of any broadcast television zoom lens: 59° plus incredible edge-toedge sharpness, fidelity and sensitivity throughout its 18X range.

Every one of these superb lenses will be suppied with both 1.5X and 2X built-in extenders and a pattern projector. Options include manual, semi-servo or full servo operation.



versatile studio lens ever made, setting new standards for years to come.

P18 x 15 BIE F2.1 for 30mm Cameras* KEY SPECIFICATIONS

- Focal length: Max. Relative

 - Aperture:
- Angular Field of 59° x 45.8° at 15mm View: 3.6° x 2.7° at 279mm

Capon Paxisale

- 1:2.1 (15-218mr) 1:2.7 at 270mm

15-270mm

Minimum Object 0.6 meter (2 feet) Distance:

* A so available PV18 x 1 BIE F1 6 for 25mm Cameras







Optics Division

Canon USA, Inc., Head Office: One Canon Plaza, Lake Success, N.Y. 11042 (516) 488-6700 Dallas Office: 2035 Royal Lane, Suite 290, Da.las, Texas 75229 214) 620-2641 Chicago Office: 140 Industrial Drive, Elmhuiss, III. 60126 (312) 833-3070 West Coast Office: 123 Paularimo Avenue East, Costa Mesa, Ca. 92626 (214) 979-5000 Canon Canada, Inc., 3245 American Drive, Mississauga, Ontario L4¥188, Canada (416) 678-2730

Circle (41) on Reply Card

© 1983 Canon U.S.#., Inc.



"The tape came up to speed, then, opening theme-Crosby: Blue of the Night; applause; introductory patter-Crosby and Carpenter; song-Crosby: My Heart is a Hobo; applause.

"Murdo McKenzie signaled me to 'cut.' I pressed the Stop button. There were surely no more than two seconds of silence, which seemed more like minutes to me, and then a shower of compliments. One small machine, one of a pair, side-by-side on a makeshift table—the only two of their kind in the United States arranged to record and reproduce magnetic tape with such remarkable fidelity—had, in a listening demonstration lasting almost exactly five minutes, upset the entire future of sound recording in this country."*

Videotape recording

While work continued on perfecting audiotape recording, the TV side of broadcasting was growing up. In the early 1950s, Ampex Corporation engineers began work to open up a new frontier-videotape recording. In less than a decade, recording technology advanced from a high frequency limit of 20kHz to video magnetic frequencies ranging to 5MHz or higher.

The development of the videotape recorder was the product of years of hard—and at times inspired—work by a 6-man engineering team at Ampex. At times progress was slow, and the project was put on the shelf more than once.

At the beginning of the effort in 1951, the concept of the video recorder system involved the use of three tape heads mounted on the surface of a drum, scanning in an arcuate fashion the surface of a 2-inch-wide tape. The tape-to-head speed was to be about 2500ips (with the tape moving at 30ips). This speed proved to be impractical, however, and eventually was set at 1500ips. Designers hoped the system would give dependable recording frequencies as high as 2.5MHz. Progress was slow in the early months of the project, but in October 1952 engineers were able to demonstrate an almost unrecognizable picture that still was promising enough to maintain management's enthusiasm in the video recording project.

By March 1953, a second machine had been built using four heads mounted on the plane face of the drum (instead of three). An amplitude modulation system was used in the recorder and a switching arrangement

*Reprinted from the article, "Discovering Magnetic Tape," by Mullin, which appeared in the May 1979 issue of **BE**.

Continued on page 74

HIGH PERFORMANCE

Video Equalizing Amplifier VEA-662



This wideband, six-output amplifier is the latest addition to our comprehensive line of distribution equipment. It features differential input,

soft backporch clamping and easily set, continuously variable equalization from zero up to 300 meters (1000 feet) of Belden 8281 or equivalent coaxial cable. Delay trim and common mode hum null controls are also provided. A unique feature of this ultrastable, low power amplifier is a removable sub-module which contains the operational controls for gain and equalization. This allows instant, adjustment-free amplifier substitution.

Here are some prominent SPECIFICATIONS

Input

Return loss	> 54 dB to 5 MHz
	> 46 dB to 10 MHz
Common mode rejection .	> 60 dB to 1 kHz
Outputs	
Return loss	> 40 dB to 5 MHz
	> 36 dB to 10 MHz
Output isolation	
Signal (3.58 MHz)	> 48 dB
	< 0.05 dB/load at 10 MHz
	< 0.15°/load at 3.58 MHz
Output DC	$< \pm 25$ mV at back porch

Timing

Delay..... 25.4 ns (32.7° at 3.58 MHz) Adjustment range..... typically 6° at 3.58 MHz

Power Requirements

Total power

dissipation < 2 W

Performance

Frequency response	< ±0.02 dB to 5 MHz
	$< \pm 0.1$ dB to 10 MHz
	+0 -0.2 dB at 15 MHz
	typically -0.6 dB at 20 MHz
Differential phase	< 0.1° 10% to 90% APL
Differential gain	< 0.2% 10% to 90% APL
H tilt	< 0.25%
V tilt	< 0.25%
S/N ratio	> 70 dB to 20 MHz
	(rms noise/0.714 V)
	unweighted

Equalization

Range	(
Response	E
	t

0 - 300 m (0 - 1000 ft) Belden 8281, Northern Electric 728, or equivalent $< \pm 0.05$ dB to 5 MHz $< \pm 0.15$ dB to 10 MHz typically -0.2 dB at 15 MHz typically -1.0 dB at 20 MHz

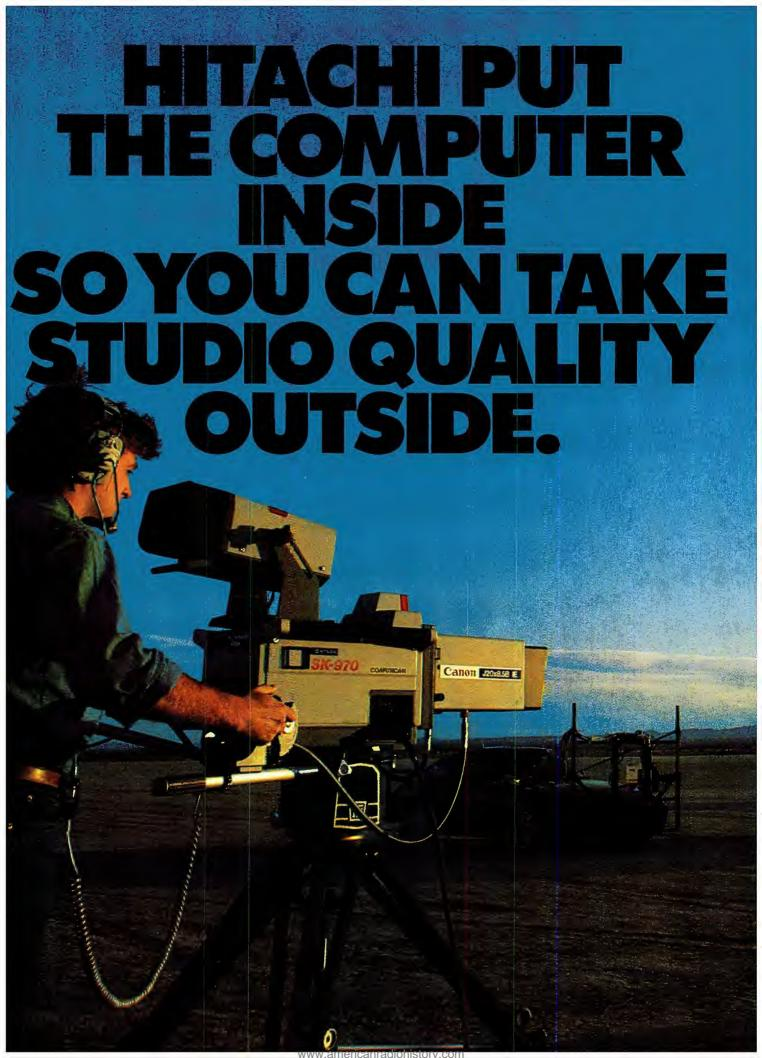
Compare price and performance . . . *then give us a call.*

Leitch Video of America, Inc. 825k Greenbrier Circle Chesapeake, VA 23320 Tel.: (804) 424-7920 Telex II: 710 882 4342



Leitch Video Limited 10 Dyas Road Don Mills, Ontario M3B 1V5 Tel.: (416) 445-9640 Telex: 06 986 241

Circle (43) on Reply Card



You're shooting the big one. A national political convention. The World Series. Or the most ambitious car commercial ever taped on location.

Until now, either you run the risk of ruining your best studio cameras in the field. Or go with your best field cameras and risk falling short of the quality you're looking for.

Well, agonize no longer. Hitachi's new Computacam[™] is here. The first video camera with an on-board computer that sets up automatically in just 2 minutes including the green channel. And that delivers big camera studio performance at virtually any location. Because the computer in Computacam gives you total control.

POWERHOUSE COMPUTER IN A 55-POUND PACKAGE.

With the Hitachi Computacam SK-970, you don't set up cameras one by one using an external computer—which can waste all kinds of expensive time on a multi-camera shoot. And which means you can lose automatic set up on *all* your cameras if the external computer should ever go down.

Your least experienced cameraman can balance all your Computacam cameras perfectly with the push of a button. Each camera has a built-in diascope. And each computer has data files that correct for everything from light to lenses. These files even "remember" conditions if you should ever have to reshoot. Yet all these electronics come in one small, incredibly rugged package.

Most important, the computer in Computacam is the *only* one that can store data to correct for registration errors caused by lens zooming and focusing. And it's the *only* computer that dynamically compensates for temperature so you'll know your picture's centered in either a blazing desert or a blinding snowstorm.

PLUMBICONS AND OTHER PLUMS FOR PERFECTIONISTS.

For all its finesse in the field, don't forget you're also getting a *great* studio camera in Computacam SK-970. That comes with either Plumbicon® or Saticon®

Circle (44) on Reply Card

A(;HI

high-performance pickup tubes that provide up to 700 lines of horizontal resolution. This means picture quality that can open up whole new markets.

Computacam is the beginning of a whole new family of cameras. We already have an EFP shoulder-mount version the SK-97—that also has an on-board computer and the same technical features you get in the SK-970.

What will it cost you to have the camera for all places and all seasons? Put it this way. Even with a 7-inch viewfinder and a wide array of lenses, it's a whole lot cheaper than the finest motor car. And you'll be getting the same order of performance.

Only Hitachi has Computacam. And it's not excessive to say it's the next generation of video cameras.

For more information, contact Hitachi Denshi America, Ltd., Broadcast and Professional Division, 175 Crossways Park West, Woodbury, NY 11797. (516) 921-7200. Offices also in Chicago, Cincinnati, Dallas, Denver, Seattle, Atlanta, Los Angeles and Washington, D.C.

Continued from page 70

selected the proper heads during rotation of the drum. The capstan motor was driven directly from the 60Hz line frequency and the high speed drum motor was driven by a power amplifier whose input was the fifth harmonic of that signal (300Hz). A reference drum motor speed signal was recorded on the tape along with the video information and used during playback to provide drum motor power amplifier control.


In September 1954, after periods of inactivity, the VTR project was recommended in earnest, with several

New frontiers in IC design

AT&T, through its research arm, Bell Laboratories, has been a driving force in the development of new semiconductor products. In less than 40 years, semiconductor technology has grown from a single, crude junction transistor to microcomputers on a chip.



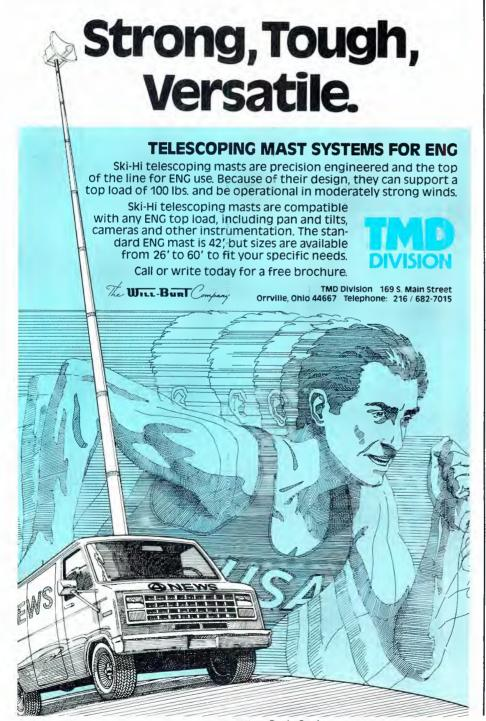
Today an experimental, interactive computer-based system is helping Bell Labs design engineers lay out and examine new integrated circuits on a color graphics display terminal. The circuit's various layers are shown in different colors, and the engineer easily can modify the design by using the computer system's comprehensive software package. Bell Labs has used other advanced computer-aided design techniques for such complex circuits as an echo-canceler chip that improves transmission quality on satellite circuits. The echo-canceler chip contains 35,000 transistors and replaces about 350 separate integrated circuits.



New photoresist coatings developed at Bell Labs could lead to integrated circuits with perhaps more than 1 million elements per device. The simple steps of the process may allow today's standard optical lithography equipment to create circuit features less than a micron wide.



IC design work is being aided today by laser technology. Precisely timed pulses as short as 30 millionths of a billionth of a second (30 femtoseconds) are used as tools to investigate ultrafast electronic processes in the materials from which integrated circuits are made.



Circle (45) on Reply Card

THE TECHNOLOGY THAT REVOLUTIONIZED VIDEO

STILL STORE HAS COME TO AUDIO

THE COMPUTER BASED DIGITAL AUDIO STORAGE SYSTEM WHICH PROVIDES INSTANT RANDOM ACCESS TO COMMERCIALS, NEWS ACTUALITIES, STATION ID'S AND MUSIC FROM WINCHESTER HIGH DENSITY DISK DRIVES.

From the company that brings you Neumann, EMT and Telefunken.
COTHAM
AUDIO CORPORATION
741 Mechington Street, New York, NY 10014 (010) 741 7411 Telew 100000 OTULLANUM

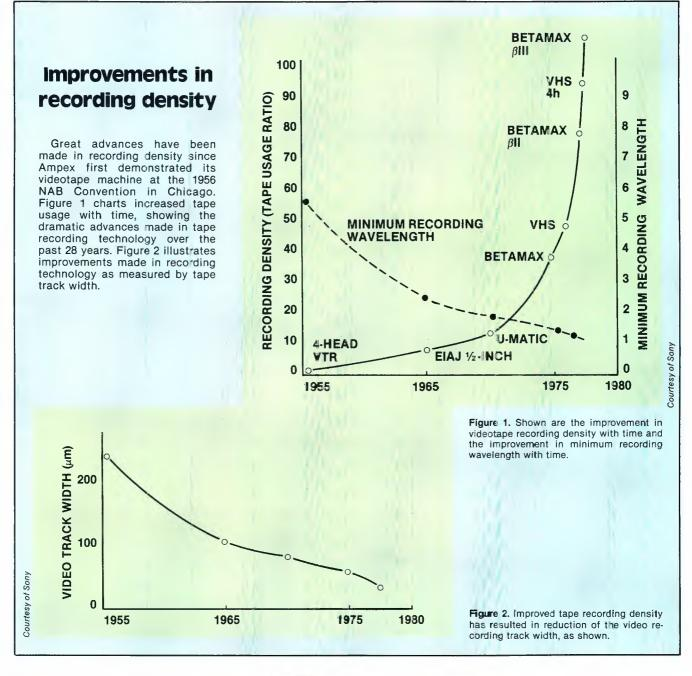
741 Washington Street New York, NY 10014 (212) 741-7411 Telex: 129269 GTHM NYK

IN THE FOREFRONT OF AUDIO TECHNOLOGY FOR OVER 25 YEARS. Circle (46) on Reply Card

May 1984 Broadcast Engineering 75

TM


www.americanradiohistorv.com



significant technical changes. Instead of the arcuate sweep configuration, engineers changed to a geometry that became standard in the late 1950s in which the tape wrapped transversely around the rotating head drum. Consequently, the video information was written across the moving tape in straight lines. An automatic gain control also was developed to compensate for amplitude fluctuations of the rotating head recording system.

Creating the head assembly was a monumental task. Engineers had to develop a head unit that met stringent mechanical and electrical specifications. Complicating the process were the high centrifugal forces that the head assembly faced during operation.

In December 1954, the first picture was demonstrated using the new



In this 1947 photo, engineer Mullin (left) shows his modified Magnetophon tape recorders to Murdo McKenzie, Bing Crosby's technical producer. Mullin's ability to edit on his high fidelity German recorders without generation loss created a sensation in American broadcasting. Mullin's machines later inspired the Ampex model 200.

IN 1994, YOUR STATION IS SURE TO HAVE ONE FAMILIAR FACE.

The compact console version of the legendary OTARI 5050 "B" is built to be around for many years. It's the 1/4" twochannel professional machine that has been designed with the performance, features and flexibility a broadcaster needs --- today and well into tomorrow. The rugged MARK III-2 has three-speed

capability (field-selectable in pairs of 7.5/15 or 3.75/7.5 ips) with \pm 7% vari-speed, dynamic braking for gentle tape handling, and it's the only machine in its price category that's available with a full-tunction autolocator. The MARK III-2 also features an external machine control interface connector for use with SMPTE time code-based synchronizers or the autolocator. Front panel record calibration adjustments, two-frequency oscillator and an extra 1/4-track playback head are just a few of the helpful production features we've built in.

After you compare features, performance and price, you can feel comfortable making an investment in the machine that's built for the real world.

Circle (47) on Reply Card

We're confident of our new MARK III-2. And you can be too. Contact your nearest dealer who

represents The Technology You Can Trust. Otari Corporation 2 Davis Drive

Belmont, California 94002 (415) 592-8311 Telex: 910-376-4890







Above, Ampex chief engineer Harold Lindsay checks out the first American professional audiotape recorder, the model 200. This machine was first used by ABC in 1948. The rugged design of the model 200, and financial and political support from Crosby, turned industry skepticism about magnetic recording into widespread confidence - almost overnight.

Crosby's influence on American broadcast technology extended to television, as well as radio. The first promising VTR experiments took place at the Crosby Enterprises Electronics Division under chief engineer Mullin. At right, this 1951 fixedhead longitudinal recorder pulled tape at 100ips. With an 8000-foot-long reel of tape, 16 minutes of program material could be recorded. RCA-led by Harry Olson-and the BBC-under P.E. Axon-also used fixed-head recording systems and high tape speeds. None of the machines, however, reached production.



Mullin checks a section of tape from the Magnetophon machine used to record Crosby's first shows for radio broadcast in 1947. For comparison, to his left is a modern, multitrack professional audio recorder.



The world sees more through than through any other lens

That 7 of every 10 video cameras used to shoot the '84 Winter Olymp c Games in Sarajevo were equipped with Angenieux lenses shouldn't surprise you. Or that the COPAN O ympics were shot with 39 Angenieux lenses. After all, Angenieux was the first v deo lensto send pictures from the moon anc is still NASA's prime cho ce in space. Obviously, reliability is a major factor in choosing Angenieux. But, there's much more.

Innovation for one thing. Angenieux has never believed in leaving well enough alone. We invented the retro-focus design and the finest practical zoom lens.

We have a lifelong commitment to optical superiority in everything we des gn and make. That's why cameramen. broadcasters and major studios consistently look to Angenieux to enhance their images.



Americas Miami, FL 33156 Tel. (305) 595-1144 Telex 80-8425

190 Don Park Road Markham, Ontario L3R-2V8 Tel. (416) 475-5454

CONTACT THE FOL_CWING ANGENIEUX BROADCAST SALES OFFICES Remainder of World

Corp. of America

Opticam S.A Case Postale 91 1211 Geneva 17, Switzerland Tel. (22) 362266 Telex 27670-Opti-CH

Circle (48) on Reply Card

FOR MORE INFORMATION ON OUR WIDE RANGE OF PRODUCTS

www.americanradiohistory.com

Courtesy of 3M

Capture sound at its purest.

Hold a seashell to your ear and hear nature's pure and natural sound. Compare it to the final sound produced by a Neve. You'll begin to understand why Neve is far and away the most respected name in audio mixing.

The Neve sound is so pure and natural, one might suspect that nature herself had a hand in the design. Perhaps. Not every engineering achievement can be explained away. There are mysteries in nature, just as there are mysteries man-made. Some suggest that Neve's unique Formant Spectrum Equalizers account for its unparalleled sound by taking into account the psycho-acoustic properties of voice and music while satisfying the critical demands of balance engineers. Others claim it's superior technical performance, novel circuitry, or high quality components.

All agree on one thing: To capture sound at its purest, aspire to Neve.

For further information, call us, or write.



RUPER I NEVE INCORPORATED: Berkshire Industrial Park, Bethel, Connecticut 06801 (203) 744-6230 Telex 969638 • 7533 Sunset Blvd., Hollywood, California 90046 (213) 874-8124 Telex 194942 • RUPERT NEVE OF CANADA: UTD. represented by: Manta Electronics Group, 204 King St. East, Toronto, Ontario M5A 1J7 Canada (416) 868-0513 Telex 06-986766 • Sonotechnique, 2585 Bates, Suite 304, Montreal, P.Q.H3S 1A9 Canada (514) 739-3368 Telex 055-62171 NEVE ELECTRONICS INTERNATIONAL, UTD: Cambridge House, Melbourn, Royston, Hertfordshire, SG8 6AU England Phone (0763) 60776 RUPERT NEVE GmbH: 6100 Darmstadt Bismarckstrasse 114, West Germany Phone (06151) 81764.

Circle (49) on Reply Card

STANTON PROFESSIONAL QUALITY

THE PBR Series SUPER LIGHT-WEIGHT **ANNOUNCER'S EARPHONES**



Stanton Magnetics, an internationally renowned manufacturer of audio equipment, introduces the PBR Series Announcer's Earphone. This earphone offers superb sound reproduction receiver while providadapto ing a comfort-L.

able, compact design. It is perfect for listening in a variety of applications-i.e.,



on camera studio work, communication equipment, dictation machines, or for the hearing impaired.

Stanton's stateof-the-art earphone is built with the strictest quality control standards that assure the users of total reliability and ruggedness. It



is available in three different impedances and comes with a variety of cord types and plug sizes. Each earphone includes a button receiver, nylon ear loop, rubber ear tip, metal ear adaptor and 5' cord.


For further information contact: Stanton Personal Communications Division 200 Terminal Drive, Plainview, N.Y. 11803



Circle (50) on Reply Card Broadcast Engineering May 1984 80



In February 1956 Charles Ginsburg and his engineering team showed their almostperfected VTR to Ampex management. Ginsburg (left) is shown leading the demonstration. The managers gave the R&D team a standing ovation after viewing the results of its work.



The historic first broadcast via videotape was the CBS airing of the Douglas Edwards and the News program on Nov. 30, 1956, from New York City. CBS Television City in Hollywood, shown, replayed the broadcast three hours after it was received on the West Coast. CBS engineer John Radis stands at the controls of the Ampex VRX-1000. In the following months, NBC and ABC followed the CBS lead. Note the racks of support electronics (on the left) for the tape transport.



Members of the Ampex videotape recorder R&D team pose around the prototype Mark IV VTR that changed TV broadcasting. Ampex built 16 Mark IV production prototypes in 1956-'57-calling them VRX-1000-before beginning production of the VR-1000 in 1957. Shown (from the left) are: Fred Pfost, Shelby Henderson, Ray Dolby, lex Maxey, Charles Ginsburg (team leader) and Charles Anderson.

www.americanradiohistory.com

Presenting the Major Maintenance Tool for Dynair's Series 10 Compare the cost effectiveness: Switch definition signals.

Right. A feather duster.

OUTPUT

We first placed the Series 10 audio/video switching systems in the field four years ago. Today, most are still maintenance-free. Unless, of course, you count dusting the buttons.

DYNAIR SERIES 10

Nobody's perfect. But we're close.

In fact, this solidly reliable, solid-state Series 10 switching system is virtually transparent to broadband signals. And the specifications we publish are not "typical" or best case. They are guaranteed, off-the-shelf minimums.

Study them. Then consider your installation. The Series 10 uses a single coax cable for control. That's only one economy.

- The Series 10 switches both standard and high
- A 72-hour battery protects the memory.
- The "in use" status of each channel is constantly displayed.
- Up to four levels of switching are available, including video and multiple video, audio and multiple audio, audio-follow-video and time code.

The Series 10 is also flexible.

Select local or remote control. Panel or desktop operation. Or both. You can start with a single level, then add levels and controls with ease.

All this, and it's almost maintenance free. Ask us for a specification booklet.

Feather duster optional.

DYNAIR

5275 Market Street, San Diego, California 92114 Telephone: (619) 263-7711; TWX: (910) 335-2040

Circle (51) on Reply Card

geometry and modified electronics. In the words of Charles Ginsburg, leader of the Ampex research team, "It took a great deal of faith and understanding to be optimistic in the face of some rather gross shortcomings in the reproduced picture." The decision then was made to attack the video recording process from a different perspective.

A recording system using vestigial sideband frequency modulation was proposed to replace the amplitude modulation technique. In January 1955, the first pictures were seen using the FM video recording system. A few months later, the engineering team gave a convincing demonstration to the Ampex board of directors. Although the resolution was extremely low (the system bandwidth was somewhat less than 1.5MHz) and the video monitor had to be modified to compensate for horizontal instabilities generated by the system, the images produced by the recorder were good enough to persuade management that work should continue.

Development progressed with a number of changes and improvements in the recording system. Vacuumcontrolled tape tension was introduced to the unit, and a radical redesign of the tape heads (going to a sandwich-type of construction) was made.

Finally, in early February 1956, the engineering team put on a demonstration for what was supposed to be a small Ampex management group. About 30 company people showed up, however, for the historic event. Ginsburg remembers the demonstration this way:

"For all of us on the engineering project, this was the most dramatic demonstration we were to make. The guests arrived, were seated, a few words were spoken to the effect that we would show them what we had produced and the machine was put in the playback mode to reproduce a program we had recorded an hour earlier.

"We then announced that we would record a sequence and immediately play it back. We recorded for about two minutes, rewound the tape and pushed the *Playback* button. Completely silent up to this point, the entire group rose to its feet and shook the building with hand clapping and shouting. The two engineers who had done more fighting between themselves than the rest of the engineering crew combined, shook hands and slapped each other on the back with tears streaming down their faces."

A crash program followed the demonstration, with introduction of the machine to the industry scheduled for the NAB Convention in Chicago, just six weeks away. After further improvements on the system, the Mark IV (as it then was known) was disassembled for shipment to Chicago. Once reassembled at the convention center, final trimming and adjustments were made. After the surprise Ampex demonstration of videotape recording to the convention, "Pandemonium broke loose and Ampex was flooded with orders," Ginsburg said. The era of videotape recording had arrived.

Editor's note:

Ginsburg's comments and other information contained in the videotape section of this article were taken from the Ampex Corporation publication, *The Birth of Videotape Recording*, by Ginsburg. A copy of the publication is available by writing the Ampex Museum of Magnetic Recording, Ampex Corporation, 401 Broadway, Redwood City, CA 94063. Ginsburg is vice president of advanced technology planning for Ampex.

Ampex. EMMY's were awarded to Ampex by the National Academy of Television Arts and Sciences in 1957 for development of the first practical videotape recorder and in 1967 for development of highband color videotape recording.

Manufacturers' contributions to broadcast technology

Many manufacturing and engineering companies have made significant contributions to broadcast technology over the past 25 years. During this time, there has been a steady march toward the production of equipment with greater versatility, better reliability, smaller size, lower power consumption and easier maintenance than before; the goal of broadcast engineering manufacturers for decades. This drive for product improvement and better market position has pushed the industry ahead in many ways. As Broadcast Engineering observes its 25th anniversary, it recognizes some of the manufacturers that provided information and products to the industry in 1959. Table I shows companies that had editorial coverage in the first issue of BE. Table II lists companies that ran advertisements in the magazine during 1959.

Table I.

Equipment manufacturers* that had editorial coverage in the first issue of **Broadcast Engineering**, May 1959.

Ampex

Cetec Antennas (Jampro) Cetec Broadcast (Schaffer) Continental Electronics (Collins) Fairchild Instruments General Electric Harris (Gates) Honeywell Kahn Communications Kliegl Brothers Eastman Kodak Philco RCA 3M

*Original company name in parenthesis.

Table II.

Some of the major manufacturers* that ran advertisements in **BE** during 1959.

AKG Acoustics

Ampex Blonder-Tongue Labs Cetec Antennas (Jampro) Conrac Continental Electronics (Collins) Elcom-Bauer (Bauer) Hughey & Phillips Kahn Communications Nagra Magnetic Recorders Premier Metal Products RCA Sprague Electronics

*Original company name in parenthesis.

Save \$10,000 every year for 20 years with the new Harris 60 kW UHF transmitter!

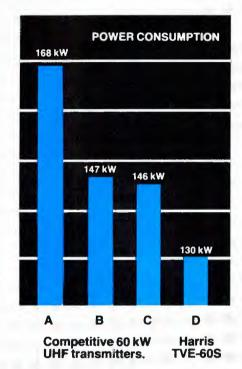
The new Harris TVE-60S is the most efficient 60 kW UHF-TV transmitter on the market today. And that translates directly into improved bottom line results for your operation.

With the TVE-60S, you can actually save an average of \$10,000 annually* on your power bills. Multiply this by the average 20-year life of a transmitter, and you come up with a \$200,000 savings! Without considering inflation.

How We Got There

The very latest in high power UHF technology has been incorporated into the TVE-60S. For instance, a single Varian 5-cavity VKP-7550 "S" Series klystron is used for full 60 kW visual power output.

This new integral-cavity klystron is an improved, ultrahigh-efficiency version of the Varian VA-950 Series that has been field proven in hundreds of UHF transmitters worldwide.



When operated with a variable visual output coupler and a mod anode pulser—both supplied as



standard in the TVE-60S—the new klystron provides visual beam efficiencies ranging from 63% to 68%.

Add to this an aural klystron coupler and an efficient vapor phase heat exchanger, and you have a 60 kW transmitter with power consumption of 130 kW or less. No other UHF transmitter in this power range comes close.

No Performance Sacrifices

There has been no sacrifice of performance for high efficiency. The MCP-2U visual exciter, with its Quadrature Corrector and unique, adjustment-free VIDEO SAW filter, provides unmatched color specifications and highest reliability. Also, the TVE-60S is designed for TV stereo, teletext and other services.

For complete information on the new TVE-60S, or the 120 kW and 240 kW versions, write or call: Harris Corporation, Broadcast Transmission Division, P.O. Box 4290, Quincy, Illinois 62305. 217/222-8200.

*Figured from the National Average Power Cost as published in "Electric Power Monthly", based on a 20-hour broadcast day, and compared with the published power consumption specification (as of Feb., 1984) on the next closest competitive 60 kW UHF transmitter. Comparisons in chart based on published specs as of Feb., 1984.

Circle (52) on Reply Card



Whatever your imaging application—medical or industrial diagnostics, broadcasting or CCTV, surveillance or robotics—Amperex is eager to work with you.

The resources available to you at our Slatersville, Rhode Island facility include our Research and Development and Applications Engineering Departments. Both are integrated with a "super clean" Class 100 manufacturing plant. In addition to offering a broad range of imaging devices, Amperex is continuously developing new technologies and adapting existing

products to the specific needs of our customers.

The Amperex reputation as an image maker is based on supplying the right products for all your imaging needs. For more information call or write Imaging Products Group, Amperex Electronic Corporation, Slatersville, Rhode Island 02876. (401) 762-3800. A North American Philips Company. Outside the U.S.A. contact: Philips Electronic Components and Materials Division, 5600 MD Eindhoven, The Netherlands.



Amperex Imaging Products ... we see things your way.

Electro-magnetic coil assemblies.

Vidicon tubes—low cost general purpose to fiber optic special window types.

Newvicon[®]high-sensitivity camera tubes for low light and 1 micron IR imaging.

High Resolution Diode Gun Plumbicon[®] camera tubes for diagnostic imaging.

Pyroelectric DTGFB vidicon tube with 8-14 micron sensitivity for thermal imaging and 24-hour surveillance.

Solid state thermal imaging devices for 3-5 micron and 8-13 micron applications.

The ima

pak

Image intensifier tubes including microchannel plate and proximity focused types.

> Diode Gun and Triode Gun Plumbicon[®] camera tubes for color or general purpose imaging.

> > Circle (55) on Reply Card

selver anniversaries for manufact

In "Manufacturers' Contributions to Broadcast Technology" **BE** acknowledged manufacturers that still supply equipment to broadcasters and that were promoted or ran ads in our 1959 issues. Here **BE** takes a brief look at two companies founded in 1959 that thus are celebrating silver anniversaries also this year: the Grass Valley Group on the West Coast and Panasonic on the East Coast. **BE** staff members have visited both companies' facilities in the past year.

Grass Valley Group (GVG)

Nestled in the heart of what once was the gold-mining frontier of California, the Grass Valley Group has evolved into a dynamic and progressive organization dedicated to serving selected communications markets. Founded by Dr. Donald Hare, the company initially was intended for R&D and consulting purposes, mainly in the audio field. However, in 1964 the problems and needs of a local TV station turned GVG's attention to video. Solving that problem in one week launched the company onto a growth path in high technology video equipment.

With staff skills and manufacturing capabilities strongly rooted in audio and video, the company is qualified to handle a wide range of communications needs. Most recently, this includes developing equipment for the laser (optical) communications field.

Visitors are first amazed at the setting of GVG's facilities. It is more like a campus, or think tank, than a progressive manufacturing operation. Buildings are set among towering pines, some designed at odd angles to avoid destroying the natural surroundings. Meandering paths connect various buildings, most of which are hidden from each other by trees or hills.

As a complement to the outdoor environment, GVG's management has created an environment within the company that allows its talented people to retain individuality and yet achieve high productivity. The results of this atmosphere are shown on productivity charts on the company's bulletin boards. The charts detail a dynamic, productive organization. (GVG policy prohibits publication of exact figures.) The charts are posted to let employees track their production and service.

Another aspect about the company that visitors find interesting is the corporate attitude concerning quality. Quality is considered vital by every employee—in work habits, in design, in manufacturing and in the environment. So intense is the attention to quality at every level of the company that no formal department called "Quality Control" is needed.

Highlights of the company's growth are detailed in a sidebar.

Panasonic

1959 also marks the founding of the Matsushita Electric Corporation of America (MECA). A number of companies operate under this corporation, including the Panasonic Industrial Company, which was highlighted in our April 1984 issue. Brand names associated with MECA are as follows: Panasonic, Technics, Quasar and RAMSA.

Behind MECA nestles a giant in-Continued on page 90

Highlights of GVG's growth

1959: Dr. Donald Hare, Ph.D., arrived in Grass Valley, CA, and incorporated the Grass Valley Group for research and development of audio electronic products. The company began with six employees.

1960: Cinerama took the GVGdeveloped audio systems into 70 of its US theaters. Deliveries on these systems continued through 1961.

1961: The company purchased 80 acres of land six miles outside of Grass Valley. (Today GVG sits on a 310-acre tract of land.) The first manufacturing and administrative building occupied 5000 square feet. Equipment shipments increased more than 250% over the previous year.

1963: GVG began developing video equipment.

1964: The company supplied ABC with its model 700 clamping amplifier for political convention coverage in San Francisco's Cow Palace.

1965: The company introduced the 700 series video DAs at its first NAB appearance. Plans already were under way for developing the 900 series.

1966: Shipments increased to more than 250% over 1965.

1967: The 900 series video distribution equipment line was almost completed. GVG began issuing stock in the company.

1968: The company's first advertisement ran in a trade publication (**Broadcast Engineering**), announcing its series 1400 production switchers. Approximately 300 units were sold in the next four years.

1969: The company's stock was listed for the first time on the American Stock Exchange.

1970: The 1800 series of routing switchers was shipped to ABC in

New York. The APC2000 automation system was introduced and the Borderline generator became a GVG product.

1971: The company exhibited for the first time at international events such as the IREE and Montreux symposiums. At these shows, the 1400-11 and 1400-12 production switchers were introduced.

1972: The first installation of the APC2000 automation system took place. A 2400 machine control system went to NBC in New York.

1973: The 1600 series production switchers replaced the 1400.

1974: The company merged with Tektronix, Beaverton, OR.

1976: The GVG exhibit at the NAB convention became a "complete TV studio" for the first time.

1978: The Effects Memory (E-MEM) production system, the 3240 video processor and the 440 series routing systems were introduced.

1979: This was a tremendous growth year with employee count reaching 650 by the year's end. The 300 series, 3230 isophasing amplifier, 3256A sync generator and 410 audio routing switcher were new offerings.

1959-1979: Growth nearly 25% per year. Employment rose from six to 679.

1980: Grass Valley Group went to the Winter Olympics with fiber-optics.

1982: GVG instituted a distributor program.

1983: The Horizon System was introduced at the annual NAB convention.

1984: Dubner Computer Systems acquired as wholly owned subsidiary. Employment grows to more than 900.

The brightness you need to show it big

General Electric Professional Large Screen Video Projection

With General Electric's exclusive sealed light valve and sealed Xenon lamp system, in both color and monochrome General Electric Professional Large Screen Video Projectors, you can depend on sharp pictures from 2 to 25 feet wide. New high brightness models allow the room lighting viewers need to take notes and refer to written material.

The color projectors reproduce every color accurately, with the convenience of inherent color registration. General Electric's exclusive single gun, single optical path light valve system eliminates the need for manual color convergence.

Portable and flexible, the projectors are being used for a wide variety of applications, including front and rear projection. Our applications experts will tell you whether yours can be added to the growing list, which includes:

Education: Medical, dental, engineering, computer science instruction.

Business: Sales meetings, industrial training, product presentations, real-time display of computer-generated data, teleconferences.

Aerospace and Defense: Situation displays, simulator training.


Entertainment: Theatre television, closed-circuit TV events, overflow crowds, special effects.

Television Production: Backgrounds for news programs, special effects, data display, program previewing.

Call or write: General Electric Company, Projection Display Products Operation, Electronics Park 6-206, Syracuse, NY 13221. Phone: (315) 456-2152. TWX 710-541-0498.



NEWS BACKGROUND at KBTV-TV, Denver, is displayed by General Electric PJ5055 Talaria projector.



SELL-OUT CROWDS at Fiske Planetarium, Boulder, watched live NASA transmission presented by General Electric projector.

GE Professional Large Screen Television Projector Specifications

Model	Light Output in Lumens			Resolution* in TV Lines		Input Power Req.			
	Open Gate Min.	Modulated TV, Min.	Modulated TV, Typ.	per Picture Height Max. Max. Volt- Min. Horiz. Min. Vert. Watts Amps	Scan Standards***	Video Input**			
PJ 5050	1000	500	650	750	300	1100	1550	525 li./60 fps; 625 li./50 fps	(1)
PJ 5055	2000	1000	1300	750	300	1750	2600	525 li./60 fps; 625 li./50 fps	(1)
PJ 5800	500	250	300	750	600	900	1350	875 lines/60 fps	(2)
PJ 5850	1000	500	600	750	600	1100	1550	875 lines/60 fps	(2)
PJ 5855∆	2000	1000	1200	750	600	1750	2600	875 lines/60 fps	(2)
PJ 5100	500	250	300	750	650	900	1350	1023 lines/60 fps	(2)
PJ 5150	1000	500	600	750	650	1100	1550	1023 lines/60 fps	(2)
PJ 5155∆	2000	1000	1200	750	650	1750	2600	1023 lines/60 fps	(2)
MONOCH	ROME PRO	JECTORS							
PJ 7000	900	600	750	800	400	900	1350	525 lt/60 fps; 625 lt/50 fps	(3)
PJ 7050	1500	1000	1250	800	400	900	1350	525 li./60 fps; 625 li./50 fps	(3)
PJ 7055	3000	2000	2400	800	475	1100	1550	525 li./60 fps; 625 li./50 fps	(3)
PJ 7800	900	600	750	800	650	900	1350	875 lines, 60 fps	(3)
PJ 7850	1500	1000	1250	800	650	900	1350	875 lines, 60 fps	(3)
PJ 7855	3000	2000	2400	800	650	1100	1550	875 lines, 60 fps	(3)
PJ 7100	900	600	750	800	750	900	1350	1023 lines, 60 fps	(3)
PJ 7150	1500	1000	1250	800	750	900	1350	1023 lines, 60 fps	(3)
PJ 7155	3000	2000	2400	800	750	1100	1550	1023 lines, 60 fps	(3)

*Resolution measurements made with wide-band monochrome video input. **Video Input Key (1) NTSC or RGB Standard. NTSC/PAL/SECAM Switchable as Option, (2) RGB, (3) Wide-Band monochrome. ***For use at other scanning rates, contact General Electric Projection Display Equipment Operation for special application/model information. Projector line voltage 105 to 132v or 190 to 260 volts 50/60 Hz except those marked (Δ) above, which are 190 to 260 volts 50/60 Hz only.



Circle (56) on Reply Card

YOUR WORLD The whole show builds to a series of quick cuts. But building those cuts isn't a quick process. So you take it back and forth ... frame by frame ... over and over. Through endless passes-and endless points of view. But in the end, what you really have to trust are your own eyes.

And your instincts. And your tape.

Photographed at VCA Teletronics, New York City. 1984 3M Co. "Scotch" is a registered trademark of 3M."

We know vou need a

Sould

videotape that can take the punishment of relentless editing. So we've taken the number one 1-inch tape in the world-our own Scotch® 479-and topped it. With



Scotch 480. With the same excellent electromagnetics as 479. The same superior dropout performance. And the same laser-tested consistency. But with 480, we've made a tape that's still more rugged-capable of retaining original picture quality even after 1000 edit passes from the same pre-roll point. With less than 11/2

dB loss. Without stiction. And with the backing of Scotch engineers just a call away. Scotch 479 and 480. Two of the tapes that make us...number one in the world of the pro.

Circ e (57) on Reply Card



Continued from page 86

dustrial complex, Matsushita Electric Industrial Company Ltd. (MEI) of Osaka, Japan. Started in 1918 by Konosuke Matsushita, with an idea for a unique electrical socket and an investment of \$50, MEI now has grown into one of the 50 largest international companies. It produces more than 14,000 different kinds of products, employs more than 125,000 people worldwide, and has 46 manufacturing plants and 34 sales companies. World sales from this operation exceed \$16 billion annually, with net income for 1983 exceeding \$774 million.

MECA, from its modest beginnings in 1959, has shown remarkable growth. Some of the highlights along the way, especially for the Panasonic line, are contained in a sidebar. As the company's product line grew, so did MECA. From an initial 3-man sales office, the company has grown to employ more than 7000 people; operate six sales companies, seven manufacturing facilities and one service and engineering company; and log more than \$2.8 billion in sales annually. Overall, that works out to an average productivity sales figure of \$400,000/employee. However, some MECA operations report productivity sales figures more than double that of the company as a whole.

Highlights of MECA's growth

1959: Matsushita Electric Corporation of America (MECA) established.

1961: Panasonic selected as a brand name.

1975: Headquarters moved from New York City Pan Am building to facilities in Secaucus, NJ.

1976: MECA established Panasonic Company. Quasar Electronics Company was purchased.

1978: RECAM and other systems inventions listed. Applied for patents.

1979: Design goals established. Matsushita began hardware development.

1980: Matsushita working model of FM/FM chroma recording system, M Format, tested and accepted. Compression/expansion chroma system rejected. RECAM prototype shown to NHK. RAMSA introduced in the United States as the MECA professional audio line.

1981: RECAM working system consisting of recording cameras, studio recorder/players and an

edit controller shown at NAB and Montreux shows. First systems delivered.

1982: NAB and SMPTE, *complete* M Format system products became available. Format documents for interchangeability specifications submitted to SMPTE. Panasonic Industrial Company formed. Broadcast Group expanded.

1983: MVP-100 Multifunction Video Playback cart machine prototype shown at NAB. Preproduction model shown at SMPTE. Customers on back order. Transmission over microwave for ENG. Interfaces available to all manufacturers' edit controllers. Thirty-minute tape for 30-minute programming demonstrated at SMPTE show.

1984: New Technology Products Group formed Jan. 1; Panasonic Broadcast Products included. Production model of MVP-100 Multifunction Video Player shown at NAB. Immediate deliveries available. MECA celebrates its 25th anniversary.



These are impressive statistics. However, they are merely the results of success, not the means. When we visited Panasonic early this year, we got a brief insight into its operation. The keys to MECA's business success were similar to those found earlier in our tour of GVG's facilities.

Final comments

It was a pleasure to visit with GVG and MECA and to meet their people and see their operations. Although they differ in many ways, they have similarities:

• First, their corporate concerns include a strong sense of responsibility for creating a favorable work environment for employees.

• Second, staff members seemed to take an inordinate amount of pride in the quality of products offered to the company's selected markets.

• Third, there was visible dedication by employees to excel in serving customers.

These corporate characteristics are assets for all manufacturers, no matter what anniversary they are celebrating.

Editor's note:

BE, celebrating its 25th anniversary, salutes GVG and MECA as they do likewise. For other manufacturers also celebrating silver anniversaries, send details and we will prepare a follow-up piece.

Circle (132) on Reply Card

MAKING GOOD? ...THAT'S TOO BAD!

If make-goods have become a fact of life at your station, it's probably time to talk to someone from Utah Scientific about automating your onair operation.

Here are some important facts about our Station Automation Systems:

Built around the Utah Scientific MC-500 Series Master Control Switcher—the only switcher specifically designed for automation.

Distributed processing throughout—where hardware failures are an inconvenience, not a catastrophe.

Interfaces directly with your business service computer—no manual entry required.

Generates media pull lists, FCC log and business service reconciliation.

Bar code reader available for direct entry of machine names and media numbers. Also interfaces with TCR-100 bar code reader.

Machine control interface included.

Also automates off-line operations such as network and satellite delays and feeds.



1685 West 2200 South, Salt Lake City, Utah 84119 TOLL FREE (800) 453-8782 PHONE (801) 973-6840 TWX: 910-925-4037

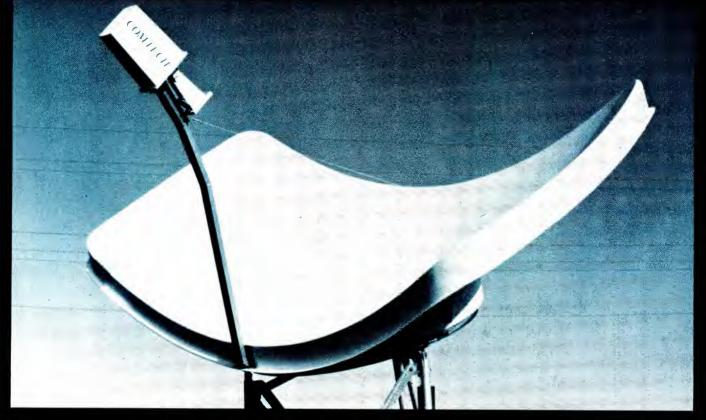
Circle (58) on Reply Card

www.americanradiohistorv.com





Comtech's Full Offset Antenna



At last. A small licensable antenna for KU and C-BAND

Here's a unique one-piece antenna design with an innovative offset feed that makes the "Offsat" the <u>only</u> antenna in its size category capable of exceeding <u>all</u> FCC specifications for 2° spacing. Comtech's "Offsat" is the intelligent response to the new stricter requirements and it has the surface talerance necessary for KU band.

This fresh approach to the 2° spacing dilemma has one important advance over compet tive systems: It works now and will work in the <u>future</u> – you can install the "Offsat" today and be set for tomorrow.

The idea is simple. The width of 5.5 meters creates the



very narrow beamwidth needed to meet and exceed the 1983 FCC requirements. The offset feed assures zero signal blockage, totally eliminating feed support reflections. A reflector height of just 8 feet allows easy, one-piece shipping. The "Offsat" is available for uplink and downlink applications in EL/AZ, polar or transportable configurations.

This rarge-tested licensable transmit/receive antenna will make economical business data communications a realiry. Fina out more by contacting Comtech Antenna Corporation at 3100 Communications Road, St. Cloud, Florida 32769 **[305] 892-6111.**

TAKING THE LEAD IN SATELLITE ANTENNA SYSTEMS CONTECH Antenna Corporation A subsidiary of Comtech, Inc.

Circle (60) on Reply Card

www.americaniaoionistory.com

ULTIMATTE CORPORATION

is proud to be a significant part of the video industry's innovative growth and





ON IT'S

25th Anniversary

ULTIMATTE CORPORATION 18607 Topham St., Reseda, CA 91335, USA • Phone 818/345-5525 • Telex 662453

Circle (53) on Reply Card





Studio source and control equipment has changed dramatically in the last quarter-century. Audio control boards and video switchers have become more compact, more versatile and more userfriendly. Shown is a 1959 model Gates Radio Gatesway audio console (above), compared with the Harris Micro-Mac microprocessor-controlled audio board.





Video monitoring equipment has seen dramatic changes during the past quarter-century. The large (and heavy) picture monitors of the late '50s and early '60s used vacuum tubes by the dozen. Today's monitors are easier to use, more stable and offer more features than engineers could have imagined in 1959. Solid-state and digital technologies have made these advances possible. Another difference between the 1959-era monitor and types available today is the incorporation of unencoded RGB inputs to accommodate the growing use of computer-generated signals. Shown is a Conrac CF-21 color monitor available in 1959 (above), compared with a new Conrac 6200 19-inch RGB/NTSC color monitor.



Harris Wavestar[™]...

The most reliable UHF slot antenna ever designed... because it's waveguide!

The Harris Wavestar is the only slotted waveguide UHF antenna now available... the ultimate in simplicity. No center conductor. No bullets. No insulators. Fewer parts mean fewer problems. And that means less off-air time and lower maintenance costs.

Additional advantages of waveguide over coax antennas include higher power handling capabilities and greatly increased safety margins.

The Wavestar pattern performance is excellent by any standard. A highly circular omnidirectional pattern is available, as are directional patterns. All Wavestar antennas provide the smooth elevation patterns necessary for high signal strength and minimum ghosting over the entire coverage area.

The Wavestar is a low windload design for tower top or side mounting. High mechanical strength and rigidity minimize picture variations caused by wind sway.

Every Harris antenna is completely assembled and tested at the ultra-modern Harris antenna test range. The range is located in an area far from the pattern-distorting clutter of urban development. Situated atop a high bluff, with test transmitters located up to 5000 meters away on flat, unobstructed bottom lands, the range offers ideal conditions for testing, approaching the "free space" situation of an installed antenna.


Here, azimuth and elevation patterns are verified with the most accurate and sophisticated test instruments available translating the theory of a calculated pattern into the reality of actual antenna performance.

You can depend on Wavestar for top reliability. And you can be confident that your Wavestar antenna will be thoroughly tested by Harris to meet your exact pattern requirements.

Contact Harris Corporation, Broadcast Transmission Division, P.O. Box 4290, Quincy, Illinois 62305-4290. 217/222-8200.



Circle (61) on Reply Card





The effect that videotape recording technology has had on the broadcast industry over the last 25 years is immense. By 1959, Ampex and RGA were producing the fruits of their 1957-'58 technology exchange – RCA's color knowledge for Ampex's spinning head and FM signal processing technology. Ampex introduced Intersync with the VR-1000B (above left) in 1959 and the 10-10 color kit. VTRs of today, such as the Ampex



VPR-3 (above right), offer features and flexibility thought impossible only a few years ago. For example, the VPR-3's vacuum-controlled tape transport can go from 500ips *fast forward* or *rewind* to a fully locked-up video image in less than a second—providing fast instant-replay operation for sporting events, such as the 1984 Olympics.

SOUND REPUTATION.

AKG has been providing television and radio broadcas engineers with the right microphones to meet their demanding requirements.

New AKG has developed three new professional micro phones all built with AKG reliability and studio quality sound.

These three low-noise condenser microphones meet very specific needs: the C-53 cardioid for hand-held vocals speech pick-up, the C-567 mi ature lavalier for uncarny "liv intelligibility

and the C-568 sho shct-gun for that extended

reach" with switchable rol off to eliminat rumble and w noise.

For a sound reputation . . . cho



77 Selleck Street Stamford, CT 06902 203/348-2121

www.americanradiohistory.com

© AKE 1984 () Akustische und Kino-Geräte GmbH Austria

The maximum for the minimum

In designing the HK-302, Ikegami kept the frills —and the price—to a minimum while maximizing the performance. And that helps keep a moderate equipment budget from interfering with first-quality program origination.

However, staying with the basics doesn't mean sacrificing advanced technology. The HK-302's highly efficient optical system coupled to 2/3" low capacitance diode-gun Plumbicon* tubes and high transconductance FET pre-amps celiver sharp, low noise pictures (S/N 57cB) with excellent colorimetry. And the compact camera head includes a full range of operational automatics to ensure consistent signal quality.


Built-in test, maintenance and operational features are integral parts of this camera's "basics" as well. A comprehensive test pulse system lets you adjust the video with the pick-up tubes off or removed. Complete monitoring circuitry and a broadcast quality syna generator with genlock are also standard features.


To add to the versatility of the HK-302, use the Ikegami automatic highlight compression option. It ensures highly detailed pictures even in high contrast scenes.

With the HK-302 you don't have to mortgage your station to afford prime time performance. So if you re looking for the maximum in studio production capability with a minimum of cost and maintenance, lock over the Ikegami HK-302. For complete information and a demonstration, contact Ikegami.

Ikegami HK-302

Ixegami Electronics (LSA) Inc., 37 Brook Avenue, Maywood, NJ 07607; (201) 368-9171 Northeast: (201) 368-9171 🗋 West Coast: (213) 534-0050 🗋 Southwest: (713, 445-0100 🖨 Southeast: (912) 924-0061 🚍 Canada: (201) 368-9179







Some of the most dramatic advances in broadcast equipment design have come in transmitting equipment. Most remarkable have been the reduction in physical size and increase in system efficiency and reliability. Shown is a 1959-vintage Gates Radio Company BC-1J 1kW AM transmitter and associated monitoring equipment (left), compared with a Harris SX-1 all-solidstate 1kW AM transmitter, which uses a microprocessor for control and diagnostic functions.



With McCurdy's Extended Range Meter

 Accurate, self-contained unit in only 3.5 inches of standard rack for simultaneous mount space.

 Input sensitivity from -50 dBm to +30 dBm

in 2 dB steps. Bridging and matching balanced inputs. Balanced monitor

measurements. Get performance and peace of mind in the McCurdy tradition with the SA-14023 Extended

and line outputs. Optional PPM Meter

Range meter.


McCurdy Radio Industries

108 Carnforth Rd., Toronto, Ontario, Canada M4A 2L4 Tel: (416)751-6262 Telex: 06-963533 1051 Clinton Street, Buffalo, New York 14206 Tel: (212)772-0719

Circle (63) on Reply Card



Courtesy of Harris



Transmitters that once filled an entire wall (or even an entire room) can now be placed in one corner. They run cooler, quieter and often can switch around a problem stage on their own. Shown is a Collins Radio Company 21E/M 5kW/10kW AM transmitter in production during 1959 (above), compared with a Continental Electronics 315R-1 5kW AM transmitter manufactured today.





The new Optimod-AM: Who needs it?

Simple: Any AM broadcaster who is fighting the increasing competition from FM, the new video services, and the high audio quality of consumer discs and cassettes. The second-generation Optimod-AM Model 9100A can deliver strikingly good sound quality at the output of common, everyday AM radios—sound quality which the average consumer is likely to prefer in the car because the AM signal doesn't suffer from the classic FM problems (like multipath bursts, signal dropouts, and "picket-fencing").

There are already hundreds of 9100A's on the air in every format. They are giving some of the toprated majors their competitive audio

edge—and giving smallmarket stations majormarket sound quality. This sound is not only loud—it is also outstandingly clean, open, and free from the processing artifacts which say "We're only AM" to your audience. These stations have already decided that they needed the Optimod-AM edge...in stereo or mono. They knew that they couldn't afford any less in a world where the rules have changed and where second class audio just doesn't cut it anymore. MADISON. WI

UACKSONVILLE, FI.)

FAU

USTA, ME

Who needs Optimod-AM? Probably you. Your Orban Broadcast Products dealer can give you the technical details. Or write or call us.

Orban Associates Inc. 645 Bryant Street San Francisco, CA 94107 Toll Free: (800) 227-4498 In California: (415) 957-1067 Telex: 17-1480



ORBAN PROCESSING KEEPS YOU COMPETITIVE

Circle (64, or Reply Car

from B & K-PRECISION





Model 1251 \$995

- Generates standard NTSC color bars with or without -IWQ signal; five step linear staircase (with high or low chroma); dot, cross-hatch, dot-hatch, center cross and 8 raster patterns
- Multiburst—stepped, full field and variable
- External video input modulates rf or i-f carrier outputs
- Crystal controlled rf, i-f, NTSC sync
- 4.5MHz audio intercarrier modulation; selectable 1kHz, 3kHz or external

The B&K-PRECISION 1251 is a true NTSC standard generator designed for color broadcast, CATV and industrial applications. Its simple operation makes it a time-saving tool for aligning and trouble-shooting video tape recorders as well.

The quality, capability, dependability and precision of the Model 1251 equal or exceed that of much more costly generators.

Prove it for yourself. See your local B&K-PRECISION Distributor for immediate delivery.



Circle (145) on Reply Card 100 Broadcast Engineering May 1984

Awarding technology



Awards for technical achievements in broadcasting and production form a vast collection of tributes to outstanding efforts by people and organizations in our industry. Organizations bestowing these awards include the NAB, SMPTE and AES associations; the Montreux Television Symposium; the National Academy of Television Arts and Sciences (New York, the EMMY); and the Academy of Television Arts and Sciences (Hollywood, the EMMY).

BE contacted every major source of awards, all industry manufacturers and all networks, requesting details on awards given or received for technical achievements in broadcasting, with special emphasis on awards during the past 25 years. Stemming from this research, this report summarizes awards given by associations and organizations to broadcasters, production facilities and manufacturers. It also includes a spotlight on manufacturers' awards to their staff members. Some awards were excluded because their main contribution was not related to broadcasting, and others because the award presenters did not provide details.

Association/industry awards



From 1950 to 1981, the Canadian Association of Broadcasters (CAB) bestowed the Col. Keith S. Rogers Engineering Award, an award offered by Canadian General Electric through the CAB. In 1982, the award was replaced by the CAB Gold Ribbon Award.


Rogers Engineering Award

This award was created in memory of Col. Keith S. Rogers, a broadcasting pioneer who constructed the first mobile wireless station in a Canadian military camp. He also was honorary president and vice chairman of the CAB.

The award was given to the station or individual most successfully developing engineering or technical ideas to improve service in technical terms or to extend existing services.

Gold Ribbon Award

The CAB Gold Ribbon Award for Engineering Achievement honors AM, FM or TV member stations, networks or group stations that, during the past year, have successfully developed engineering or technical ideas, methods or systems to improve operator techniques in Canadian private broadcasting. The award also may be given to an individual for engineering leadership in a closely related industry. To date there has been only one winner. In 1982, CHED in Edmonton, Alberta, was honored for developing a fully automated on-air system.





SPECIFICATIONS

TOTAL HARMONIC DISTORTION (T.H.D.) Less than 0.1% at +4dB *output, 20Hz to 20kHz (all Faders and controls at nominal) HUM & NOISE (20Hz to 20kHz) Rs = 150 ohms (INPUT GAIN "- 60") - 128dB Equivalent Input Noise (E.I.N.) -95dB residual output noise: all Faders down. -80dB (84dB S/N) PGM Master volume control at maximum and all CH PGM assign switches off. -64dB (68dB S/N) PGM Master volume control at maximum and one CH Fader at nominal level. -73dB (77dB S/N) STEREO Master Fader at maximum and all CH STEREO level controls at minimum level. -64dB (68dB S/N) STEREO Master Fader at maximum and one CH STEREO level control at nominal level. (70dB S/N) ECHO SEND volume at maximum and all CH ECHO volumes at minimum level. - 80dB - 75dB (65dB S/N) ECHO SEND volume at maximum and one CH ECHO volume at nominal level. CROSSTALK 70db at 1kHz: adjacent Input. - 70db at 1kHz: Input to Output. MAXIMUM VOLTAGE GAIN (INPUT GAIN "-60") 74dB: MIC IN to PGM OUT. PGM ECHO 70dB: MIC IN to ECHO SEND. 24dB: TAPE IN to PGM OUT. 74dB: MIC IN to C/R OUT. C/R 34dB: ECHO RETURN to PGM OUT. 24dB: 2 TRK IN to C/R OUT. 14dB: PGM SUB IN to PGM OUT. **STUDIO** 74dB: MIC IN to STUDIO OUT. STEREO 74dB: MIC IN to STEREO OUT. 24dB: 2 TRK IN to STUDIO OUT. 24dB: TAPE IN to STEREO OUT. 34dB: ECHO RETURN to STEREO OUT. CHANNEL EQUALIZATION ± 15 dB maximum HIGH: from 2k to 20kHz PEAKING. MID: from 0.35k to 5kHz PEAKING. LOW: from 50 to 700 Hz PEAKING. HIGH PASS FILTER - 12dB/octave cut off below 80Hz. OSCILLATOR Switchable sine wave 100Hz, 1kHz, 10Hz PHANTOM POWER 48V DC is applied to XLR type connector's 2 pin and 3 pin for powering condenser microphone. DIMENSION (W x H x D) 37-1/2" x 11" x 30-1/4" (953 mm x 279.6 mm x 769 mm) Hum and Noise are measured with a – 6dB/octave filter at 12.47kHz; equivalent to a 20 kHz filter with infinite dB/octave attenuation. *OdB is referenced to 0 775V RMS Sensitivity is the lowest level that will produce an output of - 10dB (245mV), or the nominal output level when the unit is set to maximum gain. · All specifications subject to change without notice

The specs speak for themselves. But they can't tell you how natural, logical and easy the RM1608 is to work. All the controls and switches are logically arranged to help you get the job done quickly and accurately.

And in the tradition of Yamaha's sound reinforcement mixers, the RM1608 sets new standards of reliability as well as ease of operation. For complete information, write: Yamaha International Corporation, P.O. Box 6600, Buena Park, CA 90622. In Canada, Yamaha Canada Music Ltd., 135 Milner Ave., Scarborough, Ont. M1S 3R1.



Circle (65) on Reply Card

Table I.

Recipients of the Col. Keith S. Rogers Engineering Award.

1950: J.O. Blick, CJOB, Winnipeg.

1951: CJOB/CKRC/CKY, Winnipeg, in recognition of their outstanding community action during the Winnipeg flood.

1952: George Chandler, CJOR, Vancouver, for activity enhancing the stature of broadcast engineering technical development in Canada.

1953: Glen Robitaille, CFPL, London, for contribution as chairman of the Central Canada Broadcasters Technical Committee.

1954: William Forst, CKOM, Saskatoon, in recognition of his pioneering efforts in the field of unattended operation of broadcast transmitters.

1955: CFOR, Orillia/CFJB, Brampton/CHUM, Toronto, in recognition of their outstanding community action during Hurricane Hazel.

1957: CJON-TV, St. John's, Newfoundland, in recognition of its pioneering work in the use of TV satellite transmitters.

1958: W.E. Jeynes, CHCH-TV, Hamilton, in recognition of his contribution to the technical advancement of television, for the development of an inexpensive special effects generator for TV picture mixing.

1961: Glen Robitaille, CFPL, London, in recognition of his contribution to the advancement of radio broadcast automatic programming.

1962: Clive Eastwood, CFRB, Toronto, in recognition of his efforts through the CAB Engineering Committee and the Canadian Radio Technical Planning Board Broadcast Committee in the development of FM multiplex stereo standards.

1963: W.B. Smith, D. of T., for his outstanding work in encouraging improvements in the technical side of broadcasting in Canada.

1967: R. Turnpenny, CHFI, Toronto, for radio engineering activity carried out under his general direction, including technical planning and the operation of an exemplary technical system at CHFI on 680Hz.

1970: CFAM/CHSM, Altona-Steinbach, Manitoba, for an innovative remote-control and telemetry system designed by chief engineer John Pauls, assisted by Walter Lindenbeck.

1971: Conrad Lavigne, CFCL, Timmins, for setting up the mid-Canada TV system to serve northern Ontario.

Continued on page 106

ECONOMY AND RELIABILITY



16 CHANNELS EACH, STATUS AND TELEMETRY 16 RAISE AND 16 LOWER **COMMAND LINES** SETUP DATA BACKED **UP AUTOMATICALLY**

ADAPTS TO ANY INTER-

MRC-1600

Already the top-selling Microprocessor Remote Control, the MRC-1600 offers flexibility and reliability in a highly economical package. The MRC-1600 provides 16 status channels, 16 telemetry chan-


nels, and 16 raise/lower relay-isolated command channels. In case of a temporary power-down of either terminal, all setup data is stored at both Control and Remote Terminals to avoid memory loss. Plug-in modules allow the MRC-1600 to be used with almost any interconnection network, including 2- or 4-wire telephone line, subaudible, FM subcarrier, or a combination of these.

Status inputs may be set to alarm on rising, falling, rising and falling waveforms, or muted completely. Each telemetry channel can be calibrated in one of four modes: power, indirect power, linear, or millivolt. Upper and lower telemetry limits may be set or disabled independently. In operation, telemetry data is checked against these limits. Exceeding these limits enables visible and audible alarms. Data needed to bring telemetry back within limits is automatically displayed when an operator acknowledges an alarm.

The MRC-1600 has full control fail-safe features and maintains special channels to monitor data link conditions and A/D ratios. A maintenance override mode continues to update status and telemetry data while locking out command signals from the Control Terminal.

2 YEAR WARRANTY On all Moseley, MRC series, Microprocessor Remote Controls, MRC-2- MRC-1- MRC-16nn MRC-2- MRC-1-**CONNECTION NETWORK ALL TELEMETRY LIMITS MAY** Microprocessor Kemote Lontrols, MRC-2, MRC-1, MRC-1600 **BE SET OR DISABLED INDEPENDENTLY** For further information. please contact our Marketing Department ELEY ASSOCIATES, INC. A Flow General Company . Santa Barbara Research Park 111 Castilian Drive . . Goleta, California 93117 (805) 968-9621 . Telex: 658-448 . Cable: MOSELEY Circle (66) on Reply Card

Why Panasonic Recam "The Making



When Dino De Laurentiis and producer Raffaella De Laurentiis got together with director David Lynch to film Frank Herbert's classic science fiction novel, "Dune," they knew it wouldn't be easy. But it wasn't just the eight sound stages, desert locations, a cast of up to 20,000 people and a crew of 900. Perhaps Raffaella De Laurentiis said it best: "Dune is the most technical picture ever made."

That's why it was no surprise that Panasonic Recam was selected to record "The Making of Dune". The reasons: Recam's picture quality and technology. After all, Recam had already made headlines by recording ABC Sports' momentous ascent of Mt. Everest which was broadcast on "The American Sportsman." And "Benji," the new CBS television series, is also being recorded by Recam.

was selected to shoot of Dune."

David Lynch Director of "Dune."

Panasonic helped capture all the action from "Dune" on Fecarits 1/2-inch format Anich will atter be transferred to 1-inch for television broadcast. All made possible by Recards incredible YIQ M-format picture quality.

You can see "The Making of Dune"

in 1984. But you don't have to wait ur ti ther to see Recam. Cail your nearest Panasonic regional office: Nortneast: (201) 348-7620 Midwest: (312) 981-4826 Southeast: (404) 925-6835 Southeast: (214) 258-6400 West: (714) 895-7200.



Continued from page 103

1972: Western Broadcasting, Vancouver, for developing, manufacturing and marketing an improved stereo tape cartridge unit for FM broadcasters.

1973: Ernie Rose, CHAN/CHEK-TV, Vancouver, who, despite bitter winter conditions at mountain-top sites, established in only 4½ months four microwave TV rebroadcasting stations to serve the Caribou and Prince George areas.

1975: Gordon Kyle/Greg Jardine, CKXL, Calgary, designers of a futuristic computer-assisted programming system for the station.

1976: CKXL, Calgary, for station automation efforts.

1978: Radiomutuel, to Denis Dion for development of automatic transmission site control and logging system.

1979: Mid-Canada.

This silver-plated trophy, retained by the winner of the Col. Keith S. Rogers Memorial Engineering Award, symbolizes the dependence radio and TV stations have on engineering and technical personnel. It features upstretched hands, holding an electronic tube. Winners' names are engraved in a metal band around the wooden base.





The Gold Ribbon Engineering Award was created by the CAB to honor outstanding achievements by association members.

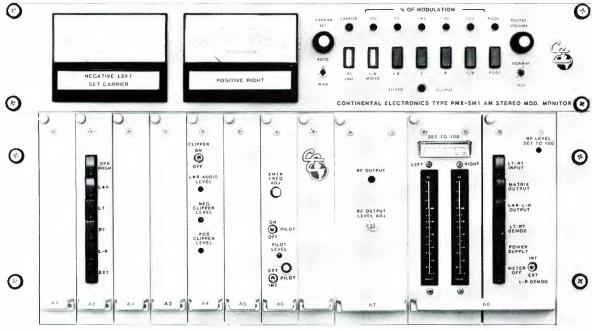


Among the industry's most publicized and prestigious awards are the EMMY Awards. Although they are not part of the aired ceremonies, technical achievements are honored with EMMY statues and Citation plaques or certificates. Two different organizations can, and do, give EMMY Awards: on the East Coast, the National Academy of Television Arts and Sciences (NATAS), and on the

1977-1978. The first EMMY Award is given for outstanding achievement in the science of TV engineering. Shown (from left) are: Renville McMann (Thomson-CSF, for digital noise reducer); J. Kenneth Moore (CBS, for digital noise reducer); John Cannon (president, NATAS); and John Bull (PBS, for technical development of the PBS satellite).



Your winning combination for AM Stereo



Is AM Stereo ready to move up?

Market-place decisions notwithstanding, the recent introduction of receivers able to decode signals from any of the four systems in use today makes it easier for broadcasters to move ahead with AM Stereo plans.

Which system is #1?

The PMX (Magnavox) System was first selected by the FCC to be the Industry Standard for AM Stereo. We established the system's viability during the 1979 NAB Show. The politically-inspired "market-place" decision hasn't affected the technical performance of the PMX System one bit.

Hearing is believing.

With the PMX System, AM Stereo music sounds like FM Stereo music. So it makes for higher listener appeal and better numbers: For audience and the bottom line.

The Winning Combination

Our Type 302A Exciter, developed for the PMX System, and our new Type PMX-SM1 AM Stereo Modulation Monitor give you a superior package for AM Stereo broadcasting.

We've built a world-wide reputation for high-quality AM transmitters that offer unmatched on-air reliability with complete transparency.

Ultimately, the day-to-day operation of your AM Stereo System will depend upon equipment and service.

We stand on our track record of providing the best of both.

If you're considering AM Stereo, or if you just want more facts, give us a call. You can't lose.

Continental Electronics Mfg. Co. PO Box 270879 Dallas, Texas 75227. Phone: (214) 381-7161



Circle (68) on Reply Card

Table I.

NATAS EMMY Engineering Award recipients. 1948: Charles Mesak, Don Lee Television, for Phasefader.

1949: Harold W. Jury, KTSL, Los Angeles, for the synchronizing coordinator

that allows superimposition from more than one location.

1950: Orthogram TV amplifier by KNBH-NBC.

1954: NBC, color TV policy and Burbank Color-John West (best technical achievement).

1955: RCA tricolor picture tube (best engineering technical achievement).

1956: Development of videotape by Ampex and further development and practical applications by CBS; dual entry (best engineering or technical achievement).

1957: Engineering and camera techniques on *Wide Wide World*-NBC (best engineering or technical achievement).

1958-1959: Industry-wide improvement of editing of videotape as exemplified by ABC/CBS/NBC (best engineering or technical achievement).

1959-1960: The new General Electric supersensitive camera tube, permitting colorcasting in no more light than needed for black and white (best engineering or technical achievement).

1960-1961: Radio Corporation of America, Marconi's Wireless Telegraph Ltd., English Electric Valve Ltd., for the independent development of the 4½-inch image orthicon tube and camera (outstanding engineering or technical achievement).

1961-1962: ABC videotape expander (VTX) slow-motion tape developed by ABC, Albert Malang, chief engineer, Video Facilities (outstanding engineering or technical achievement).

1965-1966: Stop Action Playback, MVR Corporation and CBS; and Early Bird satellite, Hughes Aircraft and Communications Satellite Corporation (individual achievements in engineering development).

1966-1967: Plumbicon tube, N.V. Philips Gloeiiampenfabrieken; and highband videotape recorder, Ampex Corporation (individual achievements in engineering development).

1967-1968: British Broadcasting Corporation, for the electronic field-store color TV standards converter (outstanding achievement in engineering development).

1968-1969: Eastman Kodak, for the ME-4 process (outstanding achievement in engineering development).

1969-1970: Apollo color television from space – for the conceptual aspects, an EMMY Award was presented to the Video Communications Division of NASA; and for the development of the camera, an EMMY Award was presented to Westinghouse Electric (outstanding achievement in engineering development).

1970-1971: The Columbia Broadcasting System, for the development of the color corrector that can provide color uniformity between TV picture segments and scenes shot and recorded under different conditions at different times and locations; and the American Broadcasting Company, for the development of an open-loop synchronizing system that enables the simultaneous synchronization of any number of color programs from remote locations (outstanding achievement in engineering development).

1971-1972: Lee Harrison III, for the development of Scanimate, an electronic means of generating picture animation (outstanding achievement in engineering development).

1972-1973: Sony, for the development of the Trinitron, a picture tube providing good picture quality in color TV receivers; and CMX Systems, a CBS/Memorex company, for the development of a videotape editing system using a computer to aid the decision-making process, store the editing decisions and implement them in the final assembly of takes (outstanding achievement in engineering development).

1973-1974: Consolidated Video Systems, for the application of digital video technique to the time base corrector; RCA, for its leading role in the development of the quadraplex videotape cartridge equipment; and the Telecopter, to John D. Silva for the conception and expertise, and to Golden West Broadcasters for its realization (outstanding achievement in engineering development).

1974-1975: Columbia Broadcasting System, for spearheading the development and realization of the electronic newsgathering system; and Nippon Electric Company, for development of digital TV frame synchronizers (outstanding achievement in engineering development).

Continued

DIGITAL AUDIO DELAY BLEEPMATE® 675111 SILEEPMATE® 675111 \$1285 \$1625 NAB Sale

Now you can buy this solid-state simplicity for hundreds less than many tape delays cost.

Comex's new Bleepmate-675/II a simple yet sophisticated, fixed, 6-second solid-state delay, has no moving parts (so technical and on-air talent aren't bothered by endless tape/head upkeep). And the 675/II has a broad ± 1dB, 20Hz to 7.5KHz response. Its low price makes systems redundancy practical too.

- · Limited offer.
- Call or write now.
- Sale ends 6-30-84

Comex Systems 2 Columbia Drive Amherst, N.H. 03031 (603) 889-8564 Telex 953120



Call TOLL-FREE 800-874-2127 for your full-color brochures & ENGINEERING CORPORATION PACIFIC RECORDERS on TOMCAT, BMX, ABX, STUDIO CABINETRY systems or

ABX — This new WORLD-CLASS OPERATIONS console is the first console designed for production requirements of radio broadcasting. In 18, 26, and 34-input sizes, the ABX provides the positive attributes of BMX in a 2, 4 or 8-TRACK production configuration. With additional busses, 2-MIX/MULTITRACKING, SLATE/OSCILLATOR, multi-studio TALKBACK, 4 SENDS/RETURNS, tull metering, 4 telephone MLX-MINUSES and much more, the ABX is unique.

MX — The undisputed leader rair audio consoles. Exacting and construction y performance quality. optimal performance quality. Modularity combines user-friendliness with maintainability. Source machines control is standard in 10, 14, 18, 22 and 26-input consoles of on

00000 00000 00000

1

380

-

888

ator

.

ETELET

0

.

EEE

DADADADADE

TOMCAT — The preeminent cartridge recorder and reproducer, offering supurb reproductive quality. Matrix, 71/2 and 15 IPS, MONO/STEREO, 3 tones and tault detection are standard.

RIAL

-

West Coast, the Academy of Television Arts and Sciences (ATAS).

To complete this report, **BE** contacted both organizations. The ATAS agreed to send data, but did not do so. John Cannon, NATAS president, supplied the data reported here. Note that the NATAS was formed in 1948, and the ATAS was formed in 1977, accounting, in part, for the spread in data for various awards reported.



1981-1982. David J. Fenton (right) of Rank Cintel receives his company's Special Citation for its development of the Digiscan frame store for the flying spot telecine system from Cannon.



1981-1982. Hans Groll (left) of Robert Bosch receives the Special Citation for his company's development and implementation of CCD telecine technology from Cannon.

Continued

1975-1976: Sony Corporation, for the U-matic videocassette concept; and Eastman Kodak, for the development of Eastman Ektrachrome video news film (outstanding achievement in engineering development).

1976-1977: General Electric Company, for the first application of the vertical interval reference (VIR) signal system to TV receivers (outstanding achievement in engineering development).

1977-1978; CBS, for the development of the digital noise reducer (Renville H. McMann Jr. and J. Kenneth Moore); PBS Engineering, for the technical development of the Public Television satellite; and Thomson-CSF Laboratories, for the development of the digital noise reducer (outstanding achievement in the science of TV engineering).

1978-1979: Ampex, for the development of the compatible 1-inch Type C Format; and Sony Video Products Company, for the development of the compatible 1-inch Type C Format (outstanding achievement in the science of TV engineering).

1979-1980: Panasonic, for the introduction of digital techniques for the production of video special effects; and Nippon Electric, Quantel Ltd. and Vital Industries, individually, all for the development and implementation of digital techniques for the production of video special effects (outstanding achievement in the science of TV engineering).

1980-1981: Ikegami Electronics, RCA, CCSD and Video Systems, individually, all for the development of digital computer techniques for the automatic alignment of color TV studio cameras; CBS, for the original concept, assisting in the development and on-air use of the first digital electronic still-store system; and Ampex, for the engineering development of the first digital electronic still-store system (outstanding achievement in the science of TV engineering).

1981-1982: Eastman Kodak and Fuji Film, individually, both for the research and development of a new film technology that led to the introduction of the new high speed color negative film (outstanding achievement in the science of TV engineering).

Table II.

NATAS EMMY Engineering Special Citation recipients. **1968-1969:** Columbia Broadcasting System, for the development of the digital control technique used in the Minicam miniaturized TV color camera.

1969-1970: Ampex, for the development of the HS-200 color TV production system.

1970-1971: General Electric, for the development of the portable earth station transmitter that has provided the only means of getting color TV pictures of Apollo splashdowns and recoveries via satellite to the mainland for worldwide distribution to the viewing public; and Stefan Kudelski, for his design of the Nagra IV recorder.

1971-1972: Richard E. Hill and Electronic Engineering Company of California, for the development of a time code and equipment to facilitate the editing of magnetic videotape; and National Broadcasting Company, for the development of the Hum Bucker, which provides a practical means to correct a picture transmission defect commonly encountered on remote pickups.

1974-1975: The Society of Motion Picture and Television Engineers (SMPTE), for the technical development of the universal videotape time code.

1975-1976: Tektronix, for leadership in development of equipment for verifying TV transmission performance in the vertical interval.

1978-1979: The SMPTE, for the standards work associated with the compatible 1-inch Type C videotape format.

1980-1981: Marconi Electronics, for engineering innovation in the design and development of a system for the automatic alignment of color TV studio cameras.

1981-1982: Rank Cintel, for its research and introduction of the Digiscan frame store for the flying spot telecine system; Robert Bosch Fernsehanlagen Company GmbH, for development and the implementation of the CCD telecine technology; British Broadcasting Corporation, Research Department, for the early development and research work on the CCD scanner telecine technology; and Arthur C. Clarke, for his early theory, studies and writings concerning the possibility of stationary satellite transmission to large areas of the earth.

HE'S ALLYOU NEED TO START YOUR MARCONI FULLY DIGITAL TELECINE!



He's 5½ going on 6 and he isn't a genius. But the Marconi Line Array Telecine B3410 doesn't need a genius.

Unlike other telecines, the Marconi B3410 is fully digital. That means, among other things, it can deliver full performance within two minutes from the time you switch on. It does not require

tweaking or day-to-day adjustments, and there is no registration drift or tubes to replace. The stability of its electronics is simply superb! Once it's started, you'll appreciate the Marconi B3410 for its fully digital processing and CCD image sensors that provide an extraordinarily true video picture. Moreover, the Marconi B3410 has a light bias facility that resolves dark areas of the film. It converts into all international standards and interfaces with all available color correctors.

APA "

For more information on specifications and the cost of the Marconi B3410, call us in New Jersey (201) 767-1000 or in California (213) 466-5066.

A.F. ASSOCIATES INC.

ADVANCED SYSTEMS AND PRODUCTS FOR THE VIDEO INDUSTRY AFA PRODUCTS DIVISION 100 STONEHURST COURT, NORTHVALE, NJ 07647

Circle (71) on Reply Card

Continued

1982-1983: Ampex, for the engineering development of the first transparentquality real time digital effects system with off-axis rotation, true thirddimension perspective and ultrasmooth motion, which made multiple-pass operation possible without signal deterioration; the European Broadcasting Union, for achieving a European agreement on a component digital video studio specification based on demonstrated quality studies and for its willingness to subsequently compromise on a worldwide standard; the International Radio Consultative Committee of the ITU (CCIR), for providing the international forum to achieve a compromise of national committee positions on a digital video studio standard and to achieve agreement within the 1978-'82 period; RCA CCSD Video Systems, for its pioneering efforts in the development of an electronic hand-held recording camera and the development of a system for newsgathering on videotape using a single integrated unit containing camera, recorder and battery; SMPTE, for its early recognition of the need for a digital video studio standard, its acceptance of the EBU proposed component requirement and for the development of the hierarchy and line lock 13.5MHz demonstrated specifications, which provided the basis for a world standard; 3M, for pioneering the development of the first industry-accepted videotape; Xerox, for its pioneering support of research leading to the development of the first electronic graphic creative system; Mel Sater, for his contribution to the development of the first industry-accepted videotape; and Richard Shoup, for his concept and development of the first electronic graphic creative system, which has led to the importance of videographics in television today.

Table III.

ATAS Engineering Award recipients. These awards are presented to an individual, company or organization for developments in engineering that are so extensive an improvement on existing methods or so innovative that they materially affect the transmission, recording or reception of television.

1976-1977: An EMMY to American Broadcasting Company for leadership in establishing circularly polarized transmission to improve TV reception; and a Citation to Varian Associates for improving the efficiency of UHF klystrons.

1977-1978: An EMMY to Petro Vlahos of Vlahos-Gottschalk Research Corporation for the invention and development of the ULTIMATTE video-matting device; and a Citation to the Society of Motion Picture and Television Engineers for expeditiously obtaining industry agreement on the 1-inch Type C continuous field helical recording standards.

1978-1979: An EMMY to Ampex for developing its automatic scan tracking system for helical videotape equipment; and a Citation to Magicam for developing real time tracking of independent scenes.

1979-1980: An EMMY to National Bureau of Standards, Public Broadcasting Service and American Broadcasting Company for their development of the closed-captioning-for-the-deaf system; a Citation to David Bargen for the development of the 409 and TRACE computer program used in off-line videotape editing; a Citation to Vital Industries for its pioneering development of digital manipulation technology; and a Citation to Convergence for the videotape editing systems using a joystick control, as incorporated in its CS-100 videotape editing system.

1980-1981: An EMMY to Rank Cintel for outstanding achievement in engineering development of the Mark III Flying Spot Telecine.

1981-1982: An EMMY to Hal Collins for video editing system; an EMMY to Dubner Computer Systems for the CBG videographics/animation/character generator/paint system; and a Citation to Chapmans Studio Equipment for the development of the Crane System.

1982-1983: An EMMY to Eastman Kodak, for the development of the high speed film 5294-7294 with color negative film imprint quality; a Citation to Ikegami Electronics and CBS, for the engineering development of the EC-35 camera; and a Citation to Ampex for the development of the ADO digital effects unit.



In one of the most unusual settings in history, astronauts and broadcasters congratulate each other at EMMY functions in 1968, held in Carnegie Hall. Astronaut, (from left) Eugene A. Cernan, Thomas B. Stafford and John W. Young received EMMY awards for their spectacular color telecasts from the Apollo 10 space mission. Representing CBS are Joseph A. Flaherty (center), general manager, Engineering and Development, CBS Television Network, and Renville H. McMann Jr., vice president, Engineering, CBS Labora-tories, Stamford, CT. McMann, who helped make the astronauts' mission successful, was instrumental in the development of the color conversion system used to bring live color TV coverage from the Apollo 10 voyage to a world audience. For this leadership, CBS received the engineering EMMY Award in 1970-1971.

At the meeting shown, CBS received the first-ever Special EMMY Citation for engineering development. CBS was honored for the development of the Minicam Mark VI hand-held broadcast camera system that used advanced computer techniques to improve live color telecasts of sporting news events, adding a new degree of mobility to TV coverage. This flexible system, weighing approximately 50 pounds with its companion electronics backpack, produced color pictures with the same quality as studio cameras weighing as much as 200 pounds. For his leadership in this development, Flaherty generally has been acknowledged to be the father of ENG.



10th International Broadcasting

Convention

21-25 September 1984

IBC 84 will be held at the Metropole Conference and Exhibition Centre BRIGHTON UK

The TECHNICAL PROGRAMME of papers by specialist authors and discussions will cover new technologies including satellite, cable systems and other developments for sound, television and related information services.

The IBC EXHIBITION complementing the technical sessions will have the latest professional broadcasting equipment on display and demonstration by leading world manufacturers.

The SOCIAL PROGRAMME during the Convention will include a Reception and a special Ladies Programme of talks and demonstrations and visits to places of interest.

FURTHER INFORMATION can be obtained by returning the reply coupon below.

The IBC Secretar Savoy Place, Lon	riat, The Institution of Electrical Engineers, adon, United Kingdom WC2R 0BL. Telephone: 01 240 1871	IBC 84
Please send furthe	er details of IBC 84 to:	
Name	Position	
Company/Organi	sation	
Address		

www.americanradiohistory.com

Montreux Symposium

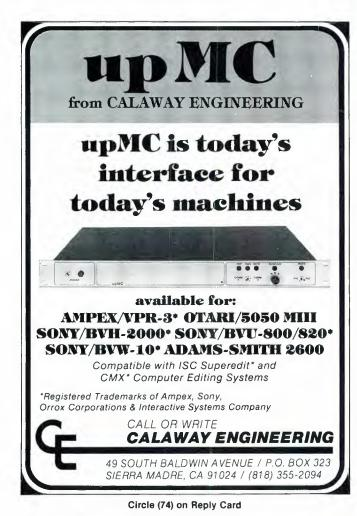
From a modest beginning in 1961, the International TV Symposium and Technical Exhibition of Montreux, Switzerland, has grown steadily to become one of the world's most important meetings for TV technology.

Since its second meeting, the symposium has been holding awards presentation programs recognizing outstanding TV technical developments. The early awards, which honored 42 industry leaders, were designated Montreux Citations. At the 10th Montreux Symposium in 1977, the Citation became the Montreux Achievement Gold Medal, which honors a specialist's outstanding achievement in developing new techniques or equipment that have significantly improved TV engineering.

A special committee, headed by E. Castelli of Rome, grants the award. The committee comprises eight TV ex-



Ryo Takahashi (center), the 1983 Montreux Achievement Gold Medalist, with Takashi Fujio (left), NHK Technical Research Laboratories, and Masahiko Morizono, deputy president, Sony Corporation.



EUROPE'S #1 SELLER Now available in America

For broadcast, video editing, location sound recording, and submixing.

AMEK

Broadcast/Video

Production Mixer

The BC01 has a variety of

input and output modules

including mono and stereo

mic-line channels, and ster-

anced. Standard configura-

tions are 8/4 and 12/4; mono

and stereo channels may be

mixed in the same chassis.

eo line channel, all bal-

BC01

The smaller chassis is 19" rack-mounting format. Options available include Audio following video, VU and PPM metering, individual channel cart trig-

gers, and a meter hood into which may be fitted limiters and a Pre-fade listen speaker. The

BC01 may be 110/220 mains or battery powered, a battery compartment being included in the chassis.

To find out more about the BC01 or to arrange a personal demonstration, contact us at (213) 508-9788 for the name of your nearest AMEK dealer.

AMEK CONSOLES, Inc. U.S.A. 11540 Ventura Boulevard Studio City, California 91604 (213) 508-9788

AMEK SYSTEMS & CONTROLS, Ltd. Islington Mill, James Street Salford M3 5HW, England 061-834-6747 Reply Card

Circle (75) on Reply Card

Microtime synchronizers. The features you want. The prices you can afford.

S–230. A TBC that synchronizes. A synchronizer that time base corrects. In a 3½" high, 27 lb. package. The S-230 synchronizes and time base corrects external signals such as network, ENG, microwave, satellite and remote stud o feeds. And because it contains an infinite window TBC, it works with all 1/2" and 3/4" heterodyne VTR formats, with or *without* capstan servos.

The Auto Mode switching feature samples incoming signals and automatically selects the correct mode, TBC or synchronizer. The 8 bit, 4X subcarrier digital design and microprocessor-directed memcry mean high reliability and transparent performance. Full frame memory allows manual selection of Field 1. Field 2 or Full Frame Freeze. Operatorselectable automatic freeze detectors permit controllable response to fading signals. All for only **\$13,950.**



S–130. The most full frame synchronizer for the money. Like the S–230, it features a

Circle (76) on Reply Card

microprocessor subroutine that provides ease of maintenance and confidence testing. The S-⁻30 synchronizes external signals such as network. ENG, microwave, satellite and remote studio feeds, and is ideal for the new Harmonically Related Carrier (HRC) designs in CATV applications. Only **\$10,990.**



A Subsidiary of ANDERSEN GROUP 1260 Blue Hills Ave., Bloomfield, CT 06C02. (203) 242-4242. TWX 710-425-1165.



WE WROTE THE BOOK ON TIME CODE

EECO designed the first practical time code editing system in 1967. We pioneered video editing by helping establish SMPTE/EBU time code standards and by engineering the first SMPTE/EBU time code generators and readers.

More recently, we contributed to the SMPTE/EBU recommended practice for vertical interval time code (VITC) and developed microprocessor-based editing equipment using VITC.

The industry leader, we offer a full line of precise and reliable time code generator and reader components. Easily interfaced to your studio equipment, all of our products are available from our Authorized Distributors.

And, when we say "we wrote the book on time code"—we mean it. For your FREE copy of our famous time code handbook, call our Video Products Customer Service Depart-



ment, (714) 835-6000 Ext. 419, or write EECO Incorporated, 1601 E. Chestnut Ave., P.O. Box 659, Santa Ana, CA 92702-0659.

Ask for the time code book and the name of your nearest EECO Authorized Distributor.



Computer Controls For Video Production

Circle (72) on Reply Card


The Penny & Giles <u>Feel</u> in a Rotary Fader. from Penny & Giles continue a tradition of incomparable performance, matchless quality, total reliability. They'll give you the same level of excellence you've come to expect with Penny & Giles' linear faders. **Discover a new standard**

of rotary action. Nothing approaches the

technology of Penny & Giles' new rotary faders: • Ultra-smooth rotary action • Mono or stereo (optional) • Maintenance-free • Fully sealed construction • Up to eight outputs per fader • Audio, linear or pan pot taper • Detents and switches (optional) For the complete story on Penny & Giles' new rotary fader, call or write:

Pennv & Giles

perts from seven countries. The 1983 Gold Medal was awarded to Ryo Takahashi, retired from NHK Japan, for his pioneering work in HDTVsteering its research and developing its potential.



(1961-1975)

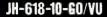
Fred P. Adler **Eugene Aisberg** Noel Ashbridge G. A. Boutry George H. Brown Walter E. Bruch Allen B. DuMont Erik Esping Donald G. Fink Walter E. Gerber Charles P. Ginsburg J. Groszkowski J. Haantjes Georges Hansen Charles J. Hirsch August Karolus M. J. Krivosheev Bernard D. Loughlin R.D.A. Maurice Claude Mercier Werner Nestel Joseph Polonsky Maurice Ponte Hans Pressler Hans Rindfleisch David Sarnoff Fritz Schroeter P. V. Shmakov Isaac Shoenberg V. I. Siforov Josef Sliskovic F. Howard Steele V. L. Svoboda Kenjiro Takanayagi **Richard Theile** Georges Valensi Hidetsu Yagi Vladimir K. Zworykin J.L.E. Baldwin M. Morizono Henri Mertens **Daniel Sauvet-Goichon**

As seen at NAB, Las Vegas.

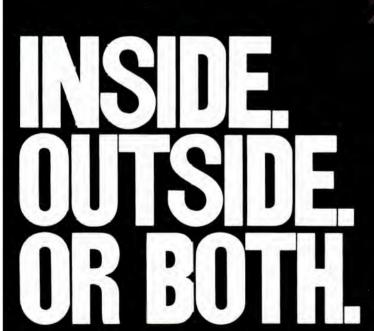
Compare and there's no comparison.

Nothing compares with Penny & Giles' world-famous smooth-as-glass feel. These totally new rotary faders

1640 Fifth Street, Santa Monica, CA 90401 · Phone: (213) 393-0014 · Telex: 652337 Circle (73) on Reply Card



1.9 1.0



MCI's years of experience building the world's finest consoles has led us to the development of two new console configurations designed specifically for broadcast audio production. On the road, take studio performance with you in the new JH-800 compact console with user programmable broadcast signal flow, built-in communications functions and 12 mic or line inputs. Back in the

studio, make creative productions possible with our JH-618 console in its broadcast configuration with 10 mic inputs and five stereo line inputs.

Inside and outside, Sony Broadcast has the answer...with aud o equipment from MCI. The choice of today's professionals.


Call Sony Broadcast in New York/New Jersey at (201) 368-5085; in Chicago at (312) 860-7800; in Los Angeles at (213) 841-8711; in Atlanta at (404) 451-7671; or in Dallas at (214) 659-3600.

MCI products are also available at: Control Technology, Inc., Ft. Lauderdale, Florida (305) 587-2716; Pro Audio General Store, Coral Springs, Florida (305) 752-0330; Pacific Recorders & Engineering Corp., San Diego, California (619) 453-3255; or Bennett Engineering Associates, Inc., Mercer Islanc,

Washington (205) 232-3550.



JH-800




HANNAY REELS GET YOU IN AND OUT FAST.

Save precious seconds in setup, tear-down time. Just pick up the durable, lightweight Hannay Portable Cable Reel, and go. When the story's in the can, direct rewind makes pickup easy. And the Portable Cable Reel is compact to take up minimal storage space.

It's the newest addition to our complete line of cable reels, for an even bigger selection of unlimited sizes, shapes and capacities to choose from.

When it comes to getting in and out fast, no other reel is "remotely" as efficient as a Hannay Reel!



The Montreux Achievement Gold Medal

(1977-present)



The 10th Symposium marked the first time that a special gold medal was awarded to a recipient for outstanding technical achievement in the field of television. Selected by the award committee were John Baldwin (United Kingdom) and Claude Mercier (France).

Baldwin is the head of the video and color section of independent Broadcasting Authority's experimental and development department. Under his direction the laboratory developed the digital intercontinental conversion equipment (DICE), which made possible 2-way exchange of TV programs between 625/50 and 525/60 color TV systems, without appreciable loss of quality.

Mercier is the former technical director of the ORTF, the French National TV Network. His contributions include guiding TV broadcasting developments in Europe and generating basic planning methods for satellite broadcasting. He also served for many years as chairman of the EBU's technical committees.

Subsequent Gold Medal winners are as follows: 1979, J. A. Flaherty, CBS, New York, for the development of the concept and operational implementation of electronic newsgathering (ENG); 1981, Richard Taylor, Quantel Ltd., Great Britain, for the development of INTELLECT, an interactive real time image processing system for use in broadcast television; and 1983, Ryo Takahashi, NHK, Tokyo, for envisioning the potential of high definition television (HDTV) and steering its research and development.



The National Association of Broadcasters (NAB) presents a number of awards to individuals in recognition of outstanding achievements. Among these are the Distinguished Service Award, the Grover C. Cobb Award and the Engineering Achievement Award.

This final award is of special interest because it represents NAB's highest recognition of technical attainment. Past recipients of this award are world-renowned for their outstanding contributions to advancing broadcast technology. These recipients are listed in Table I. (Note that these awards themselves are celebrating their 25th anniversary, just as **Broadcast Engineering** is.)

As announced in our March and April 1984 issues, Otis S. Freeman, director of engineering, Tribune Broadcasting Company, will receive the 1984 Engineering Achievement Award at NAB-'84/Las Vegas. Among Continued on page 130

Improved sensitivity and system range, with ultralow noise.

Cetec Vega's top-of-the-line PRO PLUS R-41 and R-42 wirelessmicrophone receivers have quickly become the worldwide standard of excellence. Overall quality of the PRO PLUS wireless system is equal to wired microphone systems, with respect to dynamic range, signal-to-noise ratio, distortion, etc. *We invite your comparisons*. Check these features of the new, improved PRO PLUS receivers:

• GaAsFET front end.

Provides the highest achievable sensitivity for maximum system range. Also incorporates a highperformance helical filter.

Lowest distortion.

0.25% maximum, 0.15% typical.

• Measurably the highest signalto-noise ratio and widest dynamic range.

Quiet as a wire. With DYNEX II (a new standard in audio processing), SNR is 101 dB (108 dB A-weighted). System dynamic range is 133 dB including transmitter adjustment range, from input for maximum nondistorting gain compression to noise floor.

- "Infinite gain" receiver. Improved performance in the critical threshold region, superior handling of multipath conditions, better SNR, and constant receiver audio output level.
- **Professional audio circuits.** Output is adjustable from +20

dBm to -60 dBm in four ranges. Also featured are selectable phasing and 0.2-watt independent headphone amplifier.

• **True dual-receiver diversity.** The R-42 diversity system is the most reliable method to avoid dropouts. The R-41 nondiversity receiver has all of the other features of the R-42.

PRO PLUS wireless-microphone systems achieve the highest performance possible with today's advanced technology.

Write or call for further information and location of your nearest dealer: Cetec Vega, P.O. Box 5348, El Monte, CA 91734. (818) 442-0782.

... the professional's wireles

The best wireless gets even better.





THE FIRST NAME IN FILM



Introducing video tape with the quality, dependability, consistency, and backup service you expect from Kodak.

The virtues that have made Eastman Kodak Company the first name in film are now yours in new Eastman professional video tape.

A world leader in imaging technology for more than a century brings you a brand of video tape so good that we stake our reputation on it.

So can you. Because Eastman professional video tape offers you a unique combination of benefits. **Quality.** Try our video tape and experience its quality. You'll see that Eastman professional video tape meets the same stringent performance standards that characterize all Eastman products.

Dependability. Establishing a reputation for reliability takes time and commitment. Our record speaks for itself. To satisfy your need for dependability, our products are made to our own demanding specifications.

Consistency. As the world's leading manufacturer of photographic film, Kodak appreciates the critical impor-

tance of video tape product consistency. Therefore, Eastman video tape is manufactured according to our strict uniformity requirements.

Technical service. You can count on our field force of skilled sales and engineering representatives to help you get the most from Eastman video tape products.

Availability. You don't have to wait for Kodak to set up shop. We already operate a worldwide marketing network. And a dealer organization also will soon be ready to supply you with Eastman pro-

IS THE NEW NAME IN VIDEO TAPE



fessional video tape...when and where vou need it.

You have the option of professionalquality and broadcast-quality Eastman professional video cassettes in both 1/2-inch (VHS and Beta) and 3/4-inch (U-Matic, standard and mini) cassette sizes. Broadcast-quality I-inch tape (helical "B" and "C" format) is scheduled to be available in mid-1984. We offer an excellent selection of video cassettes and video tapes for use with NTSC as well as PAL/SECAM TV systems.

Now is the time for you to discover what the new name in professional video tape can do for you. To learn more, contact your Kodak sales and engineering representative.

ATLANTA (404) 351-6510 CHICAGO (312) 654-5300 DALLAS (214) 351-3221 HONOLULU (808) 833-1661 MONTREAL (514) 761-3481

NEW YORK (212) 930-7500 SAN FRANCISCO (415) 928-1300 TORONTO (416) 766-8233 HOLLYWOOD (213) 464-6131 VANCOUVER (604) 926-7411 WASHINGTON DC (703) 558-9220

Overseas, call the local Kodak company.

Motion Picture and Audiovisual Markets Division, Eastman Kodak Company, 343 State Street, Rochester, NY 14650

Circle (79) on Reply Card



EASTMAN Professional Video Tapes



Continued from page 126

ABC's Julius Barnathan (left) receives the 1982 Engineering Achievement Award at NAB-'82/Dalias from Tom Keller, NAB senior vice president, Science and Technology.



THE ONLY FULL CAPABILITY VIDEO NOISE METER Model UPSF2

VIDEO-STÖRSPANNUNGSMESSER VIDEO NOISE HETEF UPSF2



 DUAL-STANDARD: μP automatically determines standard (525/625 lines), identifies it on the display, and performs the appropriate measurement.

 Measurement Domain: Full-field, any individually selected line, any individual 'spot" (4 µs x 10 lines)

IEEE-488 (GPIE) Bus Compatible

 Video Level Measurement: Luminance-bar amplitude, or individual test-points selectable in steps of 1 ps (range: -500 to +1500 mV)

• Noise Measurement: Luminance (peak or rms) or Chrominance (AM or ϕ M). Range: 0-80 dB referenced to 714 mV (525 lines), 700 mV (625 lines), or actual luminance-bar amplitude.

Send for our new catalog



13 Nevada Drive, Lake Success, N.Y. 11042 • (516) 488-7300 • Telex 96-0072

Circle (80) on Reply Card

Distinguished Service Award

Before a packed house of friends and colleagues, Vincent T. Wasilewski, former NAB president, received the NAB's Distinguished Service Award, the industry's highest honor, at NAB-'83/ Las Vegas.

The award, established in 1953, is presented to a person who has made "a significant and lasting contribution to the American system of broadcasting by virtue of a singular achievement or continuing service for or on behalf of the industry."

As reported in our March and April 1984 issues, this year's award winner is Elton H. Rule, vice chairman, American Broadcasting Companies, New York. The roster of recipients for the NAB Distinguished Service Award is shown in Table I.

Table I.

Distinguished Service Award recipients. 1953: David Sarnoff 1954: William S. Palev 1955: Mark Ethridge* 1956: Robert E. Kintner 1957: Herbert Hoover 1958: Frank Stanton 1959: Robert W. Sarnoff 1960: Clair R. McCollough 1961: Justin Miller* 1962: Edward R. Murrow 1963: Bob Hope 1964: Donald H. McGannon 1965: Leonard H. Goldenson 1966: Sol Taishoff 1967: Chet Huntley/David Brinkley 1968: Lowell Thomas 1969: John Fetzer 1970: Rosel Hyde 1971: Neville Miller* 1972: Billy Graham 1973: Ward Quaal 1974: Richard W. Chapin 1975: George B. Storer 1976: Julian Goodman 1977: Harold Krelstein 1978: J. Leonard Reinsch 1979: Jack Harris 1980: Arch Madsen 1981: Donald Thurston 1982: Walter Cronkite 1983: Vincent T. Wasilewski* 1984: Elton H. Rule

*Former NAB president.

Continued

Fidelipac announces Dynamax[®] broadcast tape.

Here's Dynamax.[™] A new brand of brilliant audio tape, formulated to satisfy the special requirements of the broadcast professional.

It was too tough for outside suppliers to consistently meet our rigid specifications for lube tape. And there was simply no way we would compromise the quality of our product.

So, we built a brand new manufacturing facility, and had each piece of production equipment designed to our own specs. Now we can monitor and control the manufacture of every inch of tape we put in our cartridges.

The result is dazzling. Dynamax broadcast tape sounds great. And Fidelipac cartridges loaded with Dynamax will give you 10,000 plays or more. Better than twice that of any other tape available.

You be the judge. Test it yourself.

We'd like to send you a sample Master Cart[™] loaded with Dynamax. Just circle our number on the reader response card in this magazine, or write to us at the address below.



Fidelipac Corporation 🗆 P.O. Box 808 🗆 Mocrestown NJ 08057 🗆 U.S.A. 📮 609-235-3900 TELEX. 710-897-0254 🖸 Toll Free 800—HCT TAPE

"Dynamax" trademark applied for.

Circle (81) on Reply Card



Edward O. Fritts (left), NAB president, presents Vincent T. Wasilewski, former NAB president, with the 1983 Distinguished Service Award.



his many accomplishments are leading the move to mount the transmitting facilities tower on top of the World Trade Center to improve broadcast transmission in New York, and developing gen-lock to allow pictures to incorporate a signal from a remote location.



Keller (left) presents the 1983 Engineering Achievement Award to Joseph A. Flaherty of the CBS Broadcast Group.



Joining Flaherty (left) at the NAB-'83/Las Vegas award reception (from left) are: Hartford Gunn of Satellite Technology Corporation, guest speaker at the 1982 NAB awards luncheon; Wallace Johnson of Moffet, Larson & Johnson, recipient of the 1981 Engineering Award; and Robert Flanders of McGraw-Hill Broadcasting, recipient of the 1979 Engineering Award.

Grover C. Cobb Award

The Cobb Memorial Award was created in 1975 by the NAB Television and Radio Political Education Committee to honor Grover C. Cobb, former NAB senior vice president for government relations. It is given annually to a broadcaster or public servant who demonstrates unusual dedication to improving broadcasting's relationship with the federal government.

Last year's recipient, Jack Rosenthal, president, Broadcast Division, Harriscope Broadcasting Corporation, received the Eighth Annual Grover C. Cobb Memorial Award at NAB-'83/Las Vegas.

Previous winners of the Cobb Award were former Sens. Sam Ervin of North Carolina and John Pastore of Rhode Island; Sen. Robert Packwood (R-OR); the late Thad Sandstrom, prominent Kansas broadcaster; David C. Adams, former NBC board chairman; Everitt H. Erlick, senior vice president and general counsel, American Broadcasting Companies; and the late William Carlisle, longtime NAB vice president.

As this issue goes to press, the NAB is announcing this year's award winner: Peter Kenney, NBC Washington (retired).

How Boston took advantage of us.



Boston is the home of a wealth of history: Paul Revere, the Boston Tea Party, and Harvard University. But respect for all that tradition didn't stop WNEV-TV from seeking equipment from other than the traditional suppliers.

After a thorough examination of the transmitters available today by the station's Engineering group led by Karl Renwanz, Vice President of Engineering and Operations, WNEV-TV decided to take advantage of the sophisticated simplicity of Larcan's Model "F" transmitter. They chose a pair of 30 kW TTC30000FH transmitters in parallel, backed up by a single TTC30000FH.


In today's competitive environment, a station such as WNEV-TV needs the performance and reliability that is designed into every Larcan transmitter. It also needs the back up and commitment to the business which Larcan, a company that specializes in RF, can provide.

Increasingly broadcasters in large and small markets are joining the new tradition by taking advantage of Larcan's Model "F" transmitters. Find out what it can do for you by contacting:


LARCAN COMMUNICATIONS EQUIPMENT INC.

6520 Northam Drive Mississauga, Ontario Canada L4V 1H9 Telephone (416) 678-9970 Telex 06-968055 In the USA: Lewis F. Page 14440 Cherry Lane Court Suite 201 Laurel, Maryland 20707 Telephone (301) 490-6800









1233 Rand Road, Des Plaines IL 60016 (312) 298 - 5300

Circle (83) on Reply Card




 Table I.

 Recipients of the NAB Engineering Achievement Award.

1959: John T. Wilner, vice president, Engineering, Hearst Corporation, Baltimore.

1960: Commissioner T.A.M. Craven, FCC.

1961: Raymond F. Guy, consultant.

1962: Ralph N. Harmon, vice president, Engineering, Westinghouse Broadcasting, New York.

1963: Dr. George R. Town, dean of engineering, Iowa State University, Ames, IA.

1964: John H. DeWitt Jr., president, WSM, Nashville, TN.

1965: Edward W. Allen Jr., chief engineer, FCC.

1966: Carl J. Meyers, senior vice president and director of engineering, WGN Continental Broadcasting, Chicago.

1967: Robert M. Morris, staff consultant, engineering department, American Broadcasting Companies.

1968: Howard A. Chinn, director, general engineering, CBS Television Network, New York.

1969: Jarrett L. Hathaway, senior project engineer, NBC Television Network, New York.

1970: Philip Whitney, general manager, WINC, Winchester, VA, and supervisory engineer for Richard F. Lewis radio stations.

1971: Benjamin Wolfe, vice president, Engineering, Post-Newsweek Stations, Washington, DC.

1972: John M. Sherman, director of engineering, WCCO, Minneapolis.

1973: A. James Ebel, president, president and general manager, KOLN-TV/ KGIN-TV, Lincoln, NE.

1974: Joseph B. Epperson, vice president, Engineering, Scripps-Howard Broadcasting, Cleveland.

1975: John D. Silva, director, research and development, Golden West Broadcasters, Los Angeles.

1976: Dr. Frank G. Kear, consulting engineer, Washington, DC.

1977: Daniel H. Smith, senior vice president, Engineering, Capital Cities Communications, Philadelphia.

1978: John A. Moseley, president, Moseley Associates, Goleta, CA.

1979: Robert W. Flanders, vice president and director, Engineering, McGraw-Hill Broadcasting, Indianapolis.

1980: James D. Parker, staff consultant, telecommunications, CBS Television Network, New York.

1981: Wallace E. Johnson, executive director, Association for Broadcast Engineering Standards, Washington, DC.

1982: Julius Barnathan, president, Broadcast Operations and Engineering, American Broadcasting Companies, New York.

1983: Joseph A. Flaherty, vice president, Engineering and Development, CBS Broadcast Group, New York.

1984: Otis S. Freeman, director, Engineering, Tribune Broadcasting, and senior vice president, Engineering, WPIX, New York.

Editor's note:

BE adds its congratulations to this distinguished group for its dedication to broadcasting. Many of these recipients have contributed over the years to editorial and industry news in BE.

DATATEK MAKES THE DIFFERENCE IN QUALITY-RELIABILITY-PERFORMANCE!

Industry-leading technical performance.

For example, maximum audio output is +30dBm without requiring transformers and noise is over 105cB below maximum output.

Inherent reliability.

For example, the D-2000 avoids putting multiple inputs and outputs on a common PC board, and avoids reliance on a central microprocessor system. Instead, each input and each output bus is on individual plug-in modules and each output bus has its own independent m croprocessor control system. A fault therefore can only affect one input or one output and not the entire system.

Expansion Capacity to 500x500 Systems, with Lp to 8 control levels. There since need to specify initially the ultimate matrix size.

TTREATERS RECEIPTING

בוסום במבבוסופנגאומוגגאומו מונים פוס ממש

ENERY REPORT OF REPORT OF

REAL PROPERTY AND A STREET AND A

2-B.

ានស្ថារខ្មែរស្ថារដែលស្ថារដែល

Large Selection cf Control Panels.

For example, there are over 30 different standard control panels, including individual pushbuttor, keypad, alpha numeric and CRT matrix status display. Datatek can also design control panels for special requirements. Control is over a single coax line.

For More Information, Write or Call:

DATATEK

121 Brand Read, Mountainside

D-2000 ROUTING SWITCHERS Circle (85) on Reply Card



The National Radio Broadcasters Association (NRBA) does not give an award dedicated to engineering achievements. However, it does give the Golden Radio Award for broadcasting, and it participates in the Armstrong Awards presentations.

In past issues, **BE** has presented some of the Golden Radio Award recipients. In our December 1978 issue on page 62, NRBA president Jim Gabbert is shown presenting the award to Rep. Lionel Van Derlin for his courageous efforts toward maintaining a free radio broadcast system. In our November 1979 issue on page 22, Eric Severeid, celebrated news commentator, is shown receiving the award in recognition of pioneering years in radio news reporting and analysis.

More recent Golden Radio Award recipients include the following: 1980-Gene Autry, for his pioneering efforts in broadcasting, as an entertainer and station owner; 1981-Gordon McLendon; 1982-Paul Harvey, radio news commentator; and 1983-Walter Cronkite, CBS news commentator. Earlier winners include Lowell Thomas, Sol Taishoff and Harold Kassens.

As previously mentioned, the NRBA also participates in presenting the Armstrong Awards. The Armstrong Memorial Research Foundation was organized by friends and associates of Maj. Edwin H. Armstrong (1890-1954), whose revolutionary inventions included FM radio. The foundation strives to honor Armstrong's memory by perpetuating the principles that guided him in a life devoted to the perfection of electronic communications. This standard led the foundation to establish the Armstrong Awards in 1964 to encourage and reward quality standards in radio broadcasting.

The Armstrong Awards are given for excellence and originality in creating and presenting AM and FM radio programs of the greatest possible benefit to the audience to which they are directed. These awards are the only one of their kind exclusively for radio. They are administered by the foundation, which is based at Columbia University, where Armstrong made many of his discoveries. NRBA executive vice president Abe Voron is on the foundation's board of directors. The traditional award categories are



Eric Severeid (left) receives the 1979 Golden Radio Award from Sis Kaplan, newly elected NRBA president, in recognition of his pioneering years in radio news. In his acceptance address, Severeid recounted the hardships and physical dangers in the early years of reporting, and told how hungrily the world awaited news from reliable reporters. Helping Kaplan present the award is Robert Herpe, NRBA chairman of the board.



Wayne Hetrich, senior engineer, NPR.

Music, News, News Documentary, Public or Community Service, Education, and Creative Use of the Medium. Also, from time to time awards are presented for Technical Achievement in Broadcasting. The following entries are from data submitted by respondees other than the Armstrong Foundation, which did not submit material.

• In 1972, Renville H. McMann Jr. received the Armstrong Medal (through the Radio Club of America) in recognition of his "outstanding contributions to the application of communication techniques to TV systems."

One of today's leaders in television, McMann was associated with Armstrong in his early years in broadcasting. McMann worked initially at Armstrong's experimental radio station in Alpine, NJ, and later at the Hartley Research Laboratory at Columbia University, a laboratory financed by Armstrong. In 1952, McMann moved on to the field of television, first with NBC and later (in 1955) with CBS.

• According to National Public Radio records, Wayne Hetrich, senior engineer, NPR, received the 1980 Armstrong Award for "significant research toward implementation of major developments in the state-of-the-art broadcast electronics technology." Hetrich was cited as a pioneer in radio technology for designing and implementing a cost-effective, high quality, multiple-channel satellite distribution system, the first created for a radio network.



One of the world's smallest digital still stores is also one of the largest.

Introducing "Snapshot" from MCI/Quantel. Only 12¼ inches high by 19 inches—including removable cartridge Winchester disk drive!

Snapshot is not only the smallest of MCI/Quantel's DLS 6000 series units—it's one of the smallest digital still stores in the world.

Snapshot lets you capture pictures from live asynchronous feeds, store up to 400 of them with titles, and replay them on demand. You can prepare and edit sequences or stacks of sequences. And you can search by title.

Need more? You can increase Snapshot's storage to 1,600 pictures. Or you can upgrade it to a DLS 6020 with on-air cuts and dissolves. Or upgrade it further to a DLS 6030, the most powerful still store available with production effects that bring an exciting look to your stills.

If that's not enough, you can integrate up to seven Snapshots or other DLS 6000 series units as workstations into our Central Lending Library (CLL). Now you can store over 10,000 stills at each



workstation and have simultaneous access to 100,000 more from the CLL. Plus unlimited off-line storage on disc cartridges or videotape.

You can even include MCI/ Quantel's Paint Box as one of the workstations. So you can create the finest electronic graphics ever seen in television and have them instantly available for on-air use as well as library storage.

So whether you want a small system or a big system, Snapshot is the place to start.

Call your local MCI/Quantel office for more details. Or get in touch with us directly at 415/856-6226. Micro Consultants, Inc., P.O. Box 50810, Palo Alto, California 94303.

MCI/Quantel and "Snapshot" are trademarks of Micro Consultants, Inc.

MCI/QUANTEL

The digital video people.

Circle (87) on Reply Card




The National Society of Professional Engineers (NSPE) gives awards in a wide range of engineering disciplines. In 1983, 10 awards were given. Of these, the development of the automated field operations and services (AFOS) will be noted here.

With the completion of the AFOS, the United States enjoys almost instantaneous weather communications. AFOS allows communication in less than 30 seconds between any two National Weather Service stations. The new system combines minicomputers with graphic display consoles, and increases the rate of communication by 30 times-from 100 to 3000 words/minute.

The backbone of this computerized network is a nearly 12,000-mile-long, telephone-quality dedicated line. This network connects more than 200 Weather Service offices, including 12 river forecast centers, throughout the United States. These stations serve as entry points for the closed-loop system. Each station can receive and store data and forecasts, retrieve information from anywhere along the line, and disseminate information across the country.

AFOS was designed by the National Weather Service, National Oceanic and Atmospheric Administration, and US Department of Commerce. Ford Aerospace and Communications was the prime contractor for the system. It was nominated for an achievement award by the Cincinnati Chapter of the Ohio Society of Professional Engineers.



Circle (88) on Reply Card

PICK A VIDEO SYSTEM. ANY ONE!

Chances are we've already done one just like it! The fact is, we've designed, fabricated and installed video systems of every size and configuration—from ENG vans to large mobile production systems, from insert stages to multicamera production studios, from 3/4" editing rooms to state-of-the art post-production suites,

film-to-tape facilities, videotape duplication centers, satellite network playback facilities, etc.

That's why more and more production



and post-production companies, broadcasters, cable operators, corporate users and advertising agencies have come to rely on us—for our experience and engineering knowhow, and our ability to get the job done on schedule.

And they know it makes good economic sense, too. Because while we're doing what we

do best, they can concentrate on doing what they do best!

So pick a video system. And then call us, today!

A.F. ASSOCIATES INC.

ADVANCED SYSTEMS AND PRODUCTS FOR THE VIDEO INDUSTRY AFA SYSTEMS DIVISION 100 STONEHURST COURT NORTHVALE NJ 07647 (201) 767-1000

Circle (89) on Reply Card

Progress Medal recipients. 1959: Harold E. Edgerton, for high speed photography.

1960: Otto H. Schade Jr., for technical contributions to the progress of engineering phases of the motion picture and TV industries.

1961: Cyril J. Staud, for research and development that resulted in significant advances in the development of motion picture and TV technology.

1962: Frank G. Back, for work resulting in the successful development and use of the zoom lens.

1963: Arthur C. Hardy, for pioneer work in motion picture sound recording and later work on the theory of color reproduction.

1964: Rudolf Kingslake, for many contributions, improvements and inventions in the field of geometrical optics and lens design.

1970: Peter C. Goldmark, for contributions to the TV industry and the record industry, and for the development of the electronic video recording system.

1971: Rodger J. Ross, in recognition of his energies in the improvement of films made for television, the adoption of sound engineering practices in TV film operations, and the continuing education of TV and film personnel.

1973: Wilton R. Holm, for contributions to progress in several technologies in the motion picture and TV field.

1975: W.T. Wintringham, in recognition of the broad spectrum of his technological contributions to progress in the motion picture and TV fields.

1977: E. Carlton Winckler Sr., in recognition of his outstanding career since the early 1930s as a lighting consultant to theatrical and TV productions, and for contributions toward the improvement of color TV programming through the use of proper lighting techniques.

1978: Robert E. Gottschalk, for engineering developments for the Panaflex camera and other equipment.

1979: Donald G. Fink, in recognition of his many years of continuous and significant contributions to the TV field as an engineer, author and editor.

1981: Daan Zwick, in recognition of his extensive research into the image structure properties and emulsion design of color films. Also, for his leading role in the development of national and international standards for color film intended for television, and in developing test materials for telecine alignment.

1982: Frank Davidoff, in recognition of his outstanding contribution to the motion picture and TV industries, for his work in directing and motivating the development of a sound technical approach to digital video specifications.

1983: Dr. Ray M. Dolby, for his contributions to theater sound and his continuing work in noise reduction and quality improvements in audio and video systems. Also, in recognition of Dolby as a prime inventor of the videotape recorder.

Table II.

David Sarnoff Gold Medal recipients. **1959:** W.R.G. Baker, for work as chairman of the National Television System Committee.

1962: Pierre Mertz, for development of a mathematical theory of scanning in television and for studies of the effects of noise and echoes on the quality of TV pictures.

1963: Henry N. Kozanowski, for engineering accomplishments in the field of television and for his sustained drive to improve the quality and practical operation of TV studio and film camera equipment.

1964: Robert G. Neuhauser, for contributions to the development of new techniques or equipment contributing to the improvement of camera tubes and the engineering phases of television.

1965: Alfred C. Schroeder, for contributions to the fundamental concepts and decisions that have gone into the development and refinement of color picture tubes and the NTSC color system.

1966: Dr. Edward F. de Haan, for contributing many fundamental concepts and refinements in the development of photoconductive camera pickup tubes.

1967: Alda V. Bedford, in recognition of his contributions to the development of black-and-white and color television.

1969: Peter C. Goldmark, for continuing stimulus and contributions in the conception, development and usage of significant innovations in television, video recording, and the application of TV technology in the fields of aerospace, education, printing and medicine. *Continued*

The Society of Motion Picture and Television Engineers (SMPTE) is devoted to advancing the technologies of the film and TV industries. Over the years, the society has implemented a number of special awards to recognize the contributions of individuals and organizations whose efforts have significantly furthered these technologies.

Certain practices and rules are common to all the awards. Award committees consist of five honorary, fellow or active members of the society appointed annually by the president and confirmed by the board of governors. The Journal Award committee is appointed by the editorial vice president. Membership in the society is not a prerequisite for an award. Awards are presented by the president at the national conference of the society following approval of the award by the board of governors.

The Progress Medal is the society's premier medal award. The Agfa-Gevaert Gold Medal, the Eastman Kodak Gold Medal, the John Grierson International Gold Medal Award, the Journal Award, the Herbert T. Kalmus Gold Medal, the Outstanding Service to the Society Award, the Photo-Sonics Achievement Award, the Photo-Sonics Achievement Award, the Alexander M. Poniatoff Gold Medal Award, the David Sarnoff Gold Medal and the Samuel L. Warner Memorial Award recognize achievement in special fields of accomplishment.

Progress Medal Award

This award recognizes outstanding technical contributions to the progress of engineering phases of the motion picture and/or TV industries. Table I is a partial listing of Progress Medalists from 1959 to the present. This listing deletes those whose works were limited mainly to motion picture contributions, thus emphasizing progress in television and advances in technical photography that might be adapted to facets of TV production.

Alexander M. Poniatoff Gold Medal

This award recognizes outstanding technical excellence of contributions in the research or development of new techniques and/or equipment that have contributed significantly to the advancement of audio or TV magnetic recording and reproduction.

The committee awards the medal to an individual. A development or invention in which a group has participated is considered only if the individual to be honored has contributed the basic idea or has contributed substantially to the development of the idea. Preference is given to work that has reached completion

EIMAC 1934–1984 Supporting Broadcasting for 50 years

50 years of quality and dependability from Varian EIMAC.

EIMAC's tradition of high quality and dependability was firmly established in 1934 and continues on in 1984. Stringent manufacturing standards and controls, plus EIMAC's exclusive, longterm warranty reduces transmitter downtime and eliminates excessive operating overhead.

EIMAC backs its quality products with the industry's most comprehensive warranty program:

Warranty time for each EIMAC tube type is specified in writing and runs from the industry standard of 1,000 hours or 12 months to as high as 10,000 hours and 24 months.

Specific warranties for some popular tube types are:

4CX5000A 10,000 hours/24 months 4CX10,000D 10,000 hours/24 months 4CX15,000A 10,000 hours/24 months 4CX35,000C 10,000 hours/24 months 3CX2500A3 5,000 hours/12 months 4CX1500A 5,000 hours/12 months 5CX3000A 5,000 hours/12 months

Fourteen other EIMAC types have these extended use-time warranties. Specific warranties for each tube type are available from the Varian EIMAC worldwide sales organizations.

In all cases, EIMAC tubes are 100% warranted to be free of manufacturing defects. And, don't forget, EIMAC has a "carcass credit" return program for real savings on replacement tubes.

Compare EIMAC's 50-year record of outstanding performance. We guarantee EIMAC products will be here tomorrow for today's applications. More information is available on EIMAC tubes and warranty program from Varian EIMAC, or any Electron Device Group worldwide sales organization. See your distributor or contact Varian EIMAC today.

11/EN

EXCELLENCE

Varian EIMAC 301 Industrial Way San Carlos, California 94070 Telephone: 415+592-1221

Varian EIMAC 1678 S. Pioneer Road Salt Lake City, Utah 84104 Telephone: 801•972-5000



Continued

1970: Charles H. Coleman, for many original inventions, in particular for time domain electronic signal correction, making possible direct recovery of color signals for videotape, and for the conception and development of highband color videotape recording, now accepted throughout the world as standard in TV broadcasting.

1971: Walter Bruch, for contributing to the development of the PAL system for color TV broadcast transmission, now standardized in many countries, and for his continuing efforts toward the improvement of color television.

1972: Peter Rainger, for his pioneering development of all-electronic TV standard conversion techniques, with numerous other important contributions to TV technology.

1973: Arch C. Luther Jr., for major contributions to magnetic video recording, including development of the broadcasting industry's first quadruplex videotape cartridge recording system, and for contributions to the national and international standardization of quadruplex recording.

1974: Joseph A. Flaherty, for major contributions to the planning of complex network TV production centers, to the evolution of electronic newsgathering techniques, including the use of highly mobile color TV equipment and to the concept of computer-controlled videotape editing systems.

1975: John L.E. Baldwin, for his personal contributions and as leader of the team that developed the first operational field-store TV standards converter using digital processing techniques.

1976: Adrian B. Ettlinger, for contributions to the application of computers to on-air TV station switching control; for conceiving the application of videodisc stop-action systems to sports broadcasts; and for contributions to computer control of studio lighting systems and videotape editing systems.

1977: Renville H. McMann, for pioneering work in TV signal digital noise reduction, image enhancement, color masking, and encoded signal color correction; for his leadership in the development of the first high quality portable color camera and many other contributions to TV technology.

1978: Masahiko Morizono, for his leadership and engineering achievements in the development of TV electronic newsgathering (ENG) equipment, especially in the development of portable helical-scan VTR systems with associated versatile editing capabilities.

1980: Maurice Lemoine, in recognition of his leadership in and technical contributions to digital equipment design that have led to the introduction of digital time base correctors for several videotape recorders and, more recently, to the achievement and public demonstration of high quality videotape recording.

1981: Takashi Fujio, for leadership and significant engineering contributions to the continuing development of a high definition television system and related technologies.

1983: Frank Davidoff, for his efforts in liaison with the European Broadcasting Union as chairman of the SMPTE Task Force on Component Digital Coding. Also, for his past contributions in TV signal synchronization; for specifications of the 4-field color signal, particularly with respect to SC/H-phase relationships; and for the design of a successful Rubidium standard, wire-lock, synchronizer for remote TV signals.

within five years of the date of the award.

Past winners include the following: 1982-Ray M. Dolby, for advancement of magnetic sound and video recording, particularly for his work in the design and application of noise reduction systems for use in sound recording; and 1983-Michael O. Felix, for contributions to the advancement of magnetic video recording. Felix analyzed and implemented the principles of highband recording systems, resulting in a quantum improvement in the quality of color video recordings.

The Presidential Proclamation

This award recognizes individuals of outstanding status and reputation in motion picture and TV industries worldwide. Awards thus far are as follows: 1982-Norman R. Grover, in recognition of his technical leadership in the CBC and for his many years of support in SMPTE activities; and, also in 1982-Carlo Terzani, for his leadership in expanding the interchange of technical information between the European Broadcasting Union and SMPTE, thereby increasing opportunities for achieving compatible worldwide TV standards.

David Sarnoff Gold Medal Award

This award recognizes outstanding contributions in the development of new techniques or equipment that have contributed to the improvement of engineering phases of television, including theater television. Preference is given to developments or inventions likely to produce the widest and most beneficial effect on, or improvement in, television. Past winners are listed in Table II.

Special mentions

While preparing this issue, we uncovered historical factors not easily covered in the established categories initially set up for this issue. Back issues of **BE** and responses to our call for historical data were the sources of this information. This special mention section reports these tidbits of history.

Angenieux

For historical highlights, Angenieux records the following "firsts" for its organization:

1950: First Retrofocus lens.

1956: First zoom lens industrially produced in the world, a 4X zoom lens for newsgathering. Continued

IN SEARCH OF EXCELLENCE.

Long before it was a popular management theory, broadcasters were searching for excellence. Excellence of Sound.

The search is still on, but the goal is now within the reach of every FM broadcaster.


The 695 is an exciter without equal . . . in quality sound . . . in versatility . . . and in value. Any type of distortion you can name (THD, TIM, IMD) is less than .025 percent. This isn't an environmentally controlled lab figure, but rather one that is measurable over the operating temperature range of the equipment. Moreover, noise is so low that it's virtually impossible to measure.

QEI's 695 offers features that the competition has never even dreamed of. A peak counter with LED display, modulation measurements on the front panel, and a measurements grade linear demod built in. It is synthesized, has wideband circuitry, a 3-color LED bar graph for modulation display, a 10-position meter, and many other features that are best described in our new brochure.

For more information on QEI and the 695 Exciter just write or call us. You'll see why our search for excellence has produced the best value on the market today.

QEI Corporation

One Airport Drive DP.O. Box D Williamstown, NJ 08094 D (609) 728-2020



Circle (93) on Reply Card

Continued

1960: First zoom of 10X range for expanded TV news work.

1964: NASA chose Angenieux lenses to equip its Ranger missions, the world's first TV lenses to perform in the outer space environment. (Between 1964 and 1984, NASA selected Angenieux TV zoom lenses for all space TV missions.)



1983: Francois Mitterand, president of France, presents the French Excellence in Quality Workmanship Award to Jean Moret, general manager of Angenieux.



1983: Bernard Ollagnier, director of marketing for Angenieux, presents Jack Lang, French minister of culture, with the highest quality zoom lens ever produced by Angenieux.

1969: The first man on the moon, television through Angenieux.

1976: Skylab TV coverage.

1980: The largest zoom range ever developed, the 42X lens was selected for the 1980 Olympic Games.

1981-1984: NASA space shuttle television for science, mission monitoring and public television through 21 special wide-angle, space-qualified Angenieux zoom lenses.

1983: The Pan American Games, in Venezuela, selected Angenieux zoom lenses.

1980: SMPTE receives RTS award





At its annual convention in 1980, the SMPTE received an award from the Royal Television Society (RTS) of Great Britain for its outstanding society services. Phil Sidey (left) of the BBC addressed the luncheon gathering, praised the SMPTE activities and delivered the award to Robert Smith, SMPTE president. The award was a miniature replica of the Emitron camera that served the BBC from 1936-1954. TV pioneer Vladimir Zworykin visited the convention at this event. SMPTE officers showed him the award that they had received from the RTS. Zworykin, thinking that it was his award, promptly made off with it. He returned it, of course, but the incident added a touch of humor to the occasion. 25

The award receivers: Broadcasters

BE asked the various networks to provide a list of their awards, especially those for advancing the technology of broadcasting. The following is a tabulation of their responses, according to their records, reported as received (with available pictures). Special notes are included in cases in which **BE**'s records differ from those of the networks.



1982. ABC's Julius Barnathan (left) receives honorary Ph.D. from Gallaudet College for his pioneering efforts in providing closed captioning to the hearing impaired.



Y WAY YOU MIX IT!

Your choice of:

5 INPUT MODULES

I'S YOUR CHOICE..

Mic/Line Equalized Mono Input - Transformerless, or Microphone Input Transformer; 4 to 1 Stereo Mix, or 1 of 4 Stereo Select Line Input, and a 4 Input Mic Mixer (not shown).

8 CHANNEL ASSIGNMENT MODULES

2 Channel, Mono or Stereo Source: Stereo PGM/AUD Channels, 4 Channel, Mono or Stereo Source, and 8 Channel Mono or Stereo Source. These Modules can also be used for re-assignment of Sub-master Outputs.

9 FADER MODULES

VCA Mono Fader, VCA Stereo Fader, VCA Dual Group Master Fader, Top Position Mono or Stereo Faders, Mono or Stereo Faders, and Mono or Stereo Faders with Start-Stop Switch.

7 OUTPUT GROUP MODULES

Echo Fader with Mono Output, Mono Output, Stereo Output, Cue/Reverb Output and Output Equalizer, 4 Channel Program/Tape Monitor Mixer, and 4 Channel Bus/Film Composite Mixer.

Whatever your need or application - Film, Recording, Live Sound, Fixed Installation, Broadcast Production or Post Production, the 248 Component Series from QUAD EIGHT/WESTREX can be configured to suit your exact requirements.

www.americanradiohistory.com



INTERNATIONAL HEADQUARTERS

quad eight/ Westrex

11929 Vose Street, North Hollywood, CA 91605 U.S.A. Telephone: 818-764-1516 Telex: 662446

Circle (94) on Reply Card

QUAD EKGHT/WESTREX LTD. Unit 1, Fairway Drive, Greenford, MIDDX UB6 8PW U.K. Telephone: (01) 578-0957 Telex: 923003 As with all the major networks, ABC has applied new technologies in many areas to produce radio and TV programming for worldwide use. As a result, ABC has received numerous industry awards, many of which are for its programs. Table I highlights only those awards ABC received that dwell on technical accomplishments, and is limited to awards received since 1979.



The history of the BBC is rich in innovations in broadcast technology and programming. When **BE** staff members were in China, we discovered that many Chinese people learned their English from BBC radio broadcasts. When we toured stations in England, we noted that the British take special pride in two areas: the quality of the delivered signal, and innovative techniques to improve radio and television.

Among its many technological innovations, the BBC lists the information in Table II as engineering achievements over the past 25 years. Also during this 25-year period, the BBC received numerous engineering awards. Table III shows the BBC's record of these industry recognitions (excluding awards for papers).



1984. The BBC receives its third Queen's Award to the Industry, presented jointly to the BBC Engineering Directorate and the IBA's Engineering Division for their pioneering work on the development and transmission of teletext. Shown (from left) are: Peter Rainger, BBC deputy director of engineering; Bryce McCrirrick, director of engineering; and Lord Hamilton of Dalzell, who presented the award. Rainger first laid the framework of the teletext system in 1970 and became one of the co-patentees in 1972.

Table I.

ABC technology awards. **1979:** Commendation from the National Fraternal Society of the Deaf for efforts to adapt TV programming for the hearing impaired.

1980: ABC, PBS and the National Bureau of Standards shared a 1980 Primetime EMMY in the 32nd Annual Awards competition (ATAS) for designing program captions for the hearing impaired.

1981: ABC honored at the National Theatre of the Deaf Salute to Hearing Actors of America for its efforts with closed captioning for the hearing impaired; Julius Barnathan received New York ATAS Governors Award for "spanning more than a decade in response to the problems of the deaf and hearing impaired and their need to experience the full potential of television in words as well as pictures"; and Roone Arledge honored with the Distinguished Achievement Award from the Journalism Alumni Association of the University of Southern California, for being a pioneer in the creative use of broadcast technology.

1982: Barnathan received 1982 NAB Engineering Award; two special assignment reports on ABC's *World News Tonight* won National Society of Professional Engineers' Electronic Media Awards; Barnathan received honorary Ph.D. from Gallaudet College for "his significant contributions to deaf people through the development and use of closed captioning"; and ABC received Virginia Hood Memorial Award from Rockland County Association for the Hearing Impaired of New York.

1983: Roone Arledge received IRTS Gold Medal for many years' innovation; ABC honored by six major deaf-service organizations for providing closed-captioned television; ABC received Connecticut Association of the Deaf's Gold Hand Award for closed captioning; ABC received Alexander Graham Bell Award for providing closed captioning; and *The American Sportsman—Triumph on Mount Everest* won an EMMY for innovative technical achievement for microwave transmission from the summit of Mount Everest (David Breshears, Randy Hermes, Allan Weschler, John Wilcox, Nick Pantelakis, Peter Pilafian and Steve Marts).

Table II.

BBC engineering achievements (1959-1984).

1959: First use of Cablefilm system (slow speed scanning) to transmit film for television over trans-Atlantic telephone cable; and optical field-standards converter used to produce 525-line videotape of Western Summit Conference held in Paris.

1960: BBC Television Centre opened. At that time, it was one of the few buildings in the world designed solely for TV production.

1961: First Western viewing of live television from Russia; BBC viewers saw Moscow welcome for Yuri Gagarin, world's first *spaceman*.

1963: Electronics line-store (625-405 and 405-625) standards converter developed.

1964: New service (BBC 2) opened on UHF 625 lines (black and white).

1965: TV apparatus for the rectification of inferior film (TARIF) equipment introduced to improve color rendering of televised films.

1967: Digitally coded signals (for engineering use) introduced into the vertical blanking interval of the TV waveform; the BBC coordinated *Our World*, an exchange of programs from 40 different countries around the world; first regular color transmissions in Europe began on July 1, from Wimbledon, using the PAL system; and first program use of the world's first electronic field-store standards converter for trans-Atlantic color television via "Early Bird" communication satellite.

1968: More advanced versing of the electronic field-store standards converter brought into service in time for the Mexico Olympic Games.

1970: Digital video transmission over Post Office waveguide; and ANCHOR electronic character generator introduced into service.

1971: Digital video transmission over STC optical fiber; first public demonstration of digital sound recording using multitrack heads; and demonstration of the world's first stereophonic digital audio stationary-head tape recorder.

1972: Sound-in-Syncs (a digital method of conveying the sound component of the program within the vision waveform) brought into service, thus obviating the need for separate sound lines; and PCM 13-channel transmission system introduced to carry high quality stereo sound programs between studios and transmitters.

1973: First demonstration of monochrome 625-line solid-state telecine (512-element photo-diode array).

1974: CEEFAX (BBC's teletext system) introduced into regular service; and first demonstration of digital TV recording (at IBC). Continued

MAYBE YOU'D USE WITH GREATER FR VIRELESS QUENCY IF TO CHOOSE FREQUENCIES.

INTRODUCING THE WIRELESS MICS YOU CAN USE ANYWHERE

THEM RECRYSTALED. Wireless mics were invented for people who are constantly on the go. Unfortunately, the only place wireless mics seem to be constantly going is back to the lab for a different frequency.

Which is why Sony developed this new VHF wireless system. It has a circuit that can synthesize frequencies built right into it. So all you do is turn the units on, select a frequency, and you're ready to go. Anywhere. One mic. Two. Up to 24. In simultaneous operation.

And since the entire system is based on frequency synthesis, chances are your Sony wireless mic dealer will always have the frequencies you want.

1984 Sony Corp. of America. Sony is a registered trademark of the Sony Corp., Sony Drive, Park Ridge, N J. 07656.

On hand, not in a catalog. EXTRAORDINARY PERFORMANCE AT A SURPRISINGLY

ORDINARY PRICE. Still, the best part of the story is how this system sounds. After all, Sony designed it to the same standards as its UHF system, the wireless system ABC

chose to take to the 1984 Games. So its specs are duly impressive-dynamic range: greater than 90 dB; frequency response: 100-15,000 Hz; S/N ratio: greater than 60 dB.

You can also eliminate drop-out by using the system's true space diversity receiver. And the entire system is AC/DC operable. Yet the Sony VHF

wireless mic system is priced right in line with all the wireless mics you're used to seeing (or not seeing because they're out getting their crystals changed again).

So, whether you've been dragging your feet about going wireless, or have already gone and are going crazy with frequency problems, one thing is clear. There's never been a better way to cut the cable.

> Just visit the Sony wireless mic dealer in your area, or contact your nearest Sony Professional Audio regional office. In the North, (201) 368-5000; in the South, (615) 366-0333; in the Midwest, (312) 773-6000; in the West, (213) 537-4300. And see the reception you'll get.

SONY Professional Audio







STABLE — RELIABLE **AFFORDABLE**



Renew your subscription today.

Continued

1975: The BBC's first Monitoring and Information Centre entered service at Kirk O'Shotts in Scotland.

1976: First program use of near instantaneously companded audio multiplex (NICAM), which allows a reduced bit rate to be used for the digital transmission of sound programs, without decreasing quality; and world's first digital PAL TV and digital audio transmission by satellite (Intelsat IV over Indian Ocean).

1978: Demonstration of solid-state 625-line broadcast-guality color telecine.

1979: 4-field TV standards converter (ACE) entered service.

1980: Electronic zone plate introduced to measure temporal as well as spatial frequency characteristics of TV systems.

1981: The BBC mounted the biggest-ever outside broadcast coverage, seen in 74 countries, during the Royal Wedding of Prince Charles and Lady Diana Spencer.*

1982: First public broadcast of high quality still pictures on CEEFAX; first transmission of TV signals over optical fiber link between two 625-line TV studio centers using the internationally agreed coding standard; and first broadcast of live TV program with instant teletext subtitles for the hearing impaired using Palantype system. (See also 1981, above.)

1983: Telesoftware service introduced (programs for home computers transmitted on teletext pages); and first program use of 68Mbit/s bit rate reduction system.

*BBC records do not reflect another technology landmark at this event. BE records show that this is the second time in history that the transmission contained real time subtitling for the hearing impaired. The first such transmission occurred in 1980 at President Reagan's inaugural address.

Table III. BBC engineering awards.

1950: Karl Heinrich Gyr and Heinrich Landis Commemorative Prize of the IEE to Martin Weston for the electronic zone plate.

1964 and 1968: Geoffrey Parr Award of the Royal Television Society to Peter Rainger for TV standards conversion.

1967: EMMY to Rainger for TV standards conversion; Geoffrey Parr Award to Eric Rout for TV standards conversion; and Pye Award to R.E. Davies for TV standards conversion.

1968: Geoffrey Parr Award to Bill Wood for TV apparatus for the rectification of inferior film (TARIF); and SMPTE Commendation to Wood for TARIF.

1969: Queen's Award to Industry for TV standards conversion.

1972: David Sarnoff Gold Medal to Rainger for developments in electronics; J.J. Thomson Premium of the IEE to Rainger and Rout for TV standards conversion; and Geoffrey Parr Award to Chris Dalton and Richard Sanders for Sound-in-Syncs.

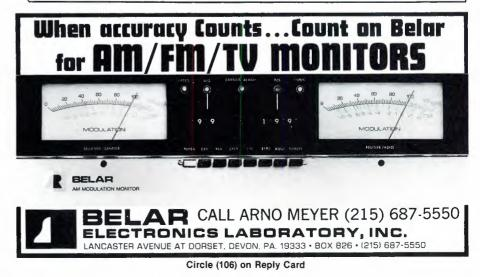
1974: Queen's Award to Industry for Sound-in-Syncs; IERE Clark Maxwell Premium to V.G. Devereux for digital television; and Geoffrey Parr Award to John Shelley for transmitter automation.

1975: Karl Heinrich Gyr and Heinrich Landis Commemorative Prize to R.A. Belcher for audio measurement.


1976: Geoffrey Parr Award (joint award) to the BBC/IBA/BREMA team responsible for the published specification for teletext; and BKSTS President's Award to A.H. Jones for digital TV recording.

1979: Phil Berkeley Award of the BKSTS to Sanders for film and TV technology.

1983: Queen's Award to Industry jointly with the IBA for teletext.



Swiss Audio: Precision



On designing a cassette transport to meet 2" mastering standards.

As an audio professional, you probably work with several tape formats. But your demands for reliability and performance are always the same.

In designing a transport for the Studer A710 and the Revox B710 MKII cassette decks, our engineers worked with the same principles established for our professional open reel decks. No cost-cutting compromises were permitted. For example, the Studer Revox cassette transport is built on a die-cast aluminum alloy chassis, not on stamped metal. This is the only way to assure precision machining and long term stability.

Four direct drive motors handle your cassettes smoothly and gently. Two quartzlocked, Hall effect capstan motors keep wow-and-flutter down to a conservatively rated 0.05% (DIN weighted). Two additional DC reel motors, both servo regulated and microprocessor controlled, provide constant speed fast winding, automatic startof-oxide cueing, and motion sensing for positive tape protection.

No sleds allowed. Most other cassette decks use a sled mechanism to insert the heads into the cassette shell. The free play inherent in this design often contributes to azimuth misalignment.

In the Studer Revox design, a die-cast headblock pivots upward on two precision (0.001 mm tolerance) conical bearings and

locks into a solid 3-point mount. Because the headblock always locks into exactly the same position, absolute azimuth stability is assured.

One transport, two decks. This remarkable transport can be found in only two tape decks, the Revox B710 MKII and the Studer A710. Features shared by both units include 3 head design, internal 24 hour clock for programmable operation, tape type sensor, Dolby™ B and C noise reduction, plug-in modular PC boards, optional remote control, and adjustable headphone output with ample amplification.

<u>A710: The Studer Version.</u> This deck offers professional line level inputs and outputs, with output levels adjustable from -3 to +14 dBu. It also has calibrated input and output levels, XLR connectors, and a rack mount flange standard.

B710 MKII: The Revox Version. The lower priced B710 MKII has front panel mike inputs, mike/line mixing, and an optional infrared remote control.

For the long run. The Studer A710 and Revox B710 MKII are built for consistent, dependable performance. Hour after hour. Year after year. The kind of performance you expect from the world's most respected name in audio recording.

For more information on Studer Revox cassette decks, contact: Studer Revox America, 1425 Elm Hill Pike, Nashville, TN 37210, (615) 254-5651.





Revox B710 MKII Circle (98) on Reply Card



For many years CBS, through its powerful combination of network operations and laboratories, has formed a dynamic organization spearheading new technologies for broadcasting-new equipment and new standards. Almost no facet of broadcasting has not been touched upon by this duo, and the awards that CBS has received are tributes to the organization and its people.

Table IV.

Some CBS awards. 1956: EMMY Award for development and application of Ampex videotape.

1968-1969: EMMY Citation for the development of digital control techniques used in the Minicam miniature color camera.

1970-1971: EMMY Award for development of the color corrector.

1972-1973: EMMY Award to CMX Systems, a CBS/Memorex Company, for the development of a videotape editing system using a

computer to aid the decisionmaking process, store the editing decisions and implement them in the final assembly of takes.

1974-1975: EMMY Award for spearheading the development and realization of the electronic newsgathering (ENG) system.

1977-1978: EMMY Award for the development of the digital noise reducer.

1980-1981: EMMY Award for the original concept, assisting in the development and on-air use of the first digital electronic still-store system.

1982-1983: Primetime EMMY Award for engineering and development, in conjunction with Ikegami Electronics, of the EC-35 electronic camera.

A partial listing of the CBS awards are shown in Table IV. In addition to awards presented to CBS as an organization, the CBS staff has separately received professional recognition through society awards. Table V shows major awards of this type.



Individual awards/CBS. **1954:** SMPTE Journal Award to Richard S. O'Brien, managing director, planning, Engineering and Development, CBS Broadcast Group, for his paper, "CBS Color-Television Staging and Lighting Practices."

1974: SMPTE David Sarnoff Gold Medal for progress in TV engineering to Joseph A. Flaherty, vice president, Engineering and Development, CBS Broadcast Group.

1979: Montreux Symposium Achievement Gold Medal to Flaherty for the development and operational implementation of ENG.

1983: NAB Engineering Award to Flaherty.



NBC has received technical awards stretching back more than 33 years, which are listed in Table VI.



CALL 800-231-5870

(Texas Alaska, Hawaii call collect 713-782-4592)

for the name of your Logitek Instant Action dealer.


itek Electronic Systems, Inc.

When It Has To Work Right

Circle (95) on Reply Card

Buying an AM, FM or SW transmitter?

Let's talk company, product and price.



Long live our transmitters.

Today there are over 2,000 Wilkinson transmitters in operation around the world. Many of these have been in continuous operation since 1964.

The reason for this long life is simple. Simple, proven design. Simple straightforward construction. And simple maintenance and repair.

A good company gets better.

When TTC bought Wilkinson Electronics, back in 1981, we acquired a company with a good transmitter line, satisfied customers worldwide, and an expanding market. Since then, we've moved the company to a modern new facility in Colorado, increased production capacity, improved reliability, and basically, made a good company even better.

Call us for price.

We recognize that price is a very important specification of any transmitter. That's why we will quote you on any size order, anywhere in the world, in one week or less. So whether you're buying a new transmitter, a replacement transmitter or a standby transmitter, we'd like to talk with you. Just call (303) 465-4141or TWX: 910-938-0396.



Wilkinson Radio Division

Circle (99) on Reply Card

www.americanradiohistory.com

2360 Industrial Lane Broomfield, Colorado 80020 (303) 465-4141 TWX: 910-938-0396

00



than new cassettes, and custom loading lets you save even more by getting exactly the length of tape you need. Both 3M Color Plus or Agta 297 MB Videotape available. Contact:



Table VI.

NBC technical awards. 1951: EMMY, technical achievement, for the Orthogram TV amplifier by KNBH-NBC.

1952: EMMY, Special Achievement Award, to Jack Burrell of KNBH for the development of an independent TV transmission mobile unit.

1955: EMMY, best technical achievement, to John West of NBC for color TV policy and Burbank Color; and EMMY, best engineering effects, to Robert Shelby for 4-quadrant screen (1954 national election coverage).

1958: EMMY, best engineering or technical achievement, for engineering and camera techniques on *Wide World*.

1959: EMMY, best engineering or technical achievement, for industry-wide improvement of editing of videotape as exemplified by ABC/CBS/NBC.

1980: Sports EMMYs, special classification of outstanding program and individual achievement, to Jerry Caruso and Harry Smith, creators of the radio frequency golf cup microphone on the *Bob Hope Classic*.

1981: NATAS Sports EMMY for the louma camera crane used in the *Friday Night Fights.*

1982: NBC Technical Excellence Award to Jerry Caruso.

1983: CART Directors Award to NBC Sports, which televised the first race sanctioned by Championship Auto Racing Teams (CART) in March 1979.

1983: OTC Power Team, Bearings – Harry Billheimer, director, scenic services, NBC-TV Network, was honored with the plaque for making creative use of a hydraulic lift system, a Ram hydraulic unit for moving the *Go* game show sets from the warehouse to the stage and back, quickly and easily, reducing time and manpower.



National Public Radio (NPR) established the Edward E. Elson Award in 1979 to recognize individuals who have made outstanding contributions to the public radio system.

Wayne Hetrich, NPR's senior engineer for research and development, was the 1983 recipient of this award. Hetrich was honored for his significant contributions to public radio's satellite program distribution system.

Hetrich, who joined NPR in 1971, is the architect of the network's satellite



Wayne Hetrich, recipient, 1983 Edward E. Elson Award.

system. He was responsible for the design of small satellite earth terminals capable of multichannel, high quality, high fidelity sound.

Hetrich also is a recipient of the Armstrong Awards.

The award receivers: Manufacturers

A fascinating aspect of broadcasting is the cooperation between broadcasters and manufacturers of equipment used in stations. Whether the initial idea for a new piece of hardware (or software) comes from a broadcaster or from a manufacturer is almost irrelevant. What is significant is that the

final product usually is the result of a cooperative effort between the broadcaster(s) and the manufacturer to produce exactly the type of system that meets a broadcaster's needs.

For this reason, **BE** makes a concerted effort for the major conventions (especially for the NAB show) to clarify the status of what is new: prototype, experimental, production run, etc. Furthermore, for experimental setups and prototypes, **BE** tries to establish when production runs/ shipments are anticipated.

For their part in developing new technology for broadcasters, many manufacturers have received industry awards. In preparing this issue, **BE** asked all manufacturers in the industry to tabulate their awards and provide graphics as appropriate. The following information is a compilation of responses. Other manufacturers have received awards, but did not respond to our inquiry, and thus are not included.



For its leadership in perfecting pickup tubes for TV cameras, Amperex has received two awards: 1966-SMPTE's David Sarnoff Gold Medal to Dr. E.F. deHaan for development of the Plumbicon^M-and other contributions to the advancement of photoconductive TV camera pickup tubes; and 1967-EMMY from NATAS for development of the Plumbicon camera tube.



From its rich tradition of serving the audio and video industries, including broadcasting, Ampex filed the longest list of industry awards for equipment and technology development, as shown in Table I.



1957. The Ampex engineering team that developed the first practical videotape recorder poses with two early versions of the machine and the EMMY awarded to Ampex.



1957. Charles P. Ginsburg, who led the Ampex engineering team that developed the first practical videotape recorder, poses with the EMMY awarded to Ampex by the ATAS.

Table I. Ampex-awards.

1957: EMMY from the Academy of Television Arts and Sciences (ATAS) for development of the first practical videotape recorder.

1961: Oscar from the Academy of Motion Picture Arts and Sciences (AMPAS) for the advanced multipurpose theater sound system (Todd-A-O).

1967: EMMY from the National Academy of Television Arts and Sciences (NATAS) for development of highband color videotape recording.

1979: EMMY from the NATAS for co-development of Type C helical-scan broadcast format; EMMY from the ATAS for development of automatic scan tracking (AST) technology; and Geoffrey Parr Award from the Royal Television Society for development of AST technology.

1981: EMMY from the NATAS for development of first digital video (still-store) production system.

1983: EMMY from the NATAS for development of Ampex Digital Optics (ADO) system; a Citation from the ATAS for development of the ADO system; and a Monitor Award from the Videotape Production Association for development of the ADO system.

LZR PUTS YOU IN CONTROL OF YOUR LIGHTING SYSTEM. LIGHTHESIZER

- FULL MANUAL CONTROL
- DUAL MEMORIES
- THREE POWERFUL CONTROL ZONES INTERCONNECT
- 120 PRESETS, SUBMASTERS
- IMMEDIATE ACCESS TO ALL FUNCTIONS
- RECORDS COMPLEX 'LOOKS' INSTANTLY
- CONTINUOUS LED ACTIVITY DISPLAY
- EASY TO LEARN, OPERATE
- WORKS FAST, FEELS GOOD, DOES MORE
- A BETTER CONTROL SYSTEM FOR TV, CONCERT, LIVE PERFORMANCE!



Circle (102) on Reply Card May 1984 Broadcast Engineering 153



1979. Ampex received three prestigious awards: an EMMY from the NATAS for co-development of the Type C format; an EMMY from the ATAS honoring the development of automatic scan tracking (AST) technology; and the Geoffrey Parr Award from the Royal Television Society, also for the development of AST technology.



1979. Donald V. Kleffman (left) of Ampex accepts an EMMY for co-development of the Type C format from the NATAS.



1983. One of three awards given to Ampex for development of the Ampex Digital Optics (ADO) system was this EMMY from the NATAS. Shown (from the left) are: Charles Steinberg, executive vice president, Ampex; John Bloomfield, engineering project leader for ADO; John Cannon, president, NATAS; Mark Sanders, vice president and general manager, Audio-Video Systems Division; and Roy H. Ekrom, Ampex president and CEO.

Aurora Systems

BE first became acquainted with Dr. Richard Shoup, founder of Aurora Systems, through his early papers at SMPTE conventions. Those papers described a system used to produce spectacular, animated graphics for NASA missions. Later, after he founded his company, Shoup provided several graphics for **BE** covers, either directly or through his customers.



1983. Dr. Richard Shoup (right) receives an EMMY from John Cannon, NATAS president, for the "concept and development of the first electronic graphics system."

Robert Bosch

Founded in 1929, Robert Bosch GmbH is celebrating its 55th year of service as **BE** celebrates its 25th anniversary. From Bosch's records, Table II lists awards received in recognition of technical development for television.

In addition to these awards, Heinrich Zahn was elected as a Fellow of the SMPTE in 1978, and cited for his contributions to helical VTR recording.

Table II. Bosch awards.

1981: Geoffrey Parr Award from the Royal Television Society to Dieter Poetsch for work on the FDL 60, the first telecine with CCDS; Richard Theile Gold Medal by Fernseh- und Kinotechnische Gesellschaft E.V. (FKTG) to Frithjof Rudert for early color TV developments and participation in PAL standardizations; and Agfa-Gevaert Gold Medal to Heinrich L. Zahn for the mechanical design of TV equipment.

1982: Richard Theile Gold Medal to Hans R. Groll for pathfinding work in the field of German TV broadcast studio technology; Rudolf Urtel Prize by the Fernseh- und Kinotechnische Gesellschaft E.V. (FKTG) to Dr. Ulrich Reimers for scientific and technical work in TV and cinematic engineering; and EMMY Citation (1981-1982) from the NATAS to Robert Bosch for exceptional work in TV technology.



Cinema Products has received awards as shown in Table III.

154 Broadcast Engineering May 1984

Table III.

Cinema Products awards. **1968:** Class II Scientific/Technical Award by the Academy of Motion Picture Arts and Sciences for the silent pellicle reflex conversion of the Mitchell BNC.

1971: Class III Scientific/Technical Academy Award for the design and engineering of the J-4 Joystick servo zoom control; and Class III Scientific/Technical Academy Award for the design and engineering of a lightweight crystal-controlled motor for the hand-held ARRI 2C 35mm camera.

1978: Class I Scientific/Technical Academy Award (the first such Oscar granted by the academy in 10 years) shared with inventor Garrett Brown for design and development of the STEADICAM film/video camera stabilizing system.



Five alarm hotel fire, 400 guests, three competitors and one news editor who eats cigars for breakfast.

Don't trust it to ordinary video tape.



Get it fast. Get it right. Get it done.

The pressure in this business is extraordinary.

BERIDOX

Which is why Fuji gives you professional video tape that can take anything you can throw at it.

Consider the latest advance in Fuji technology: the ³/₄ inch H521BR U-matic video cassette. It gives you the absolute minimum number of dropouts possible—less than 4 per minute. Its video and color S/N ratio are boosted up to +2dB over the outstanding specs of our H521.

Superior back-coating technology and precision-engineering ensure that Fuji stands up to all the punishment dished out in the editing room. In fact, stop-motion capabilities increase to over 180 minutes. And Fuji's smoother, denser BERIDOX coating makes sure your tape heads suffer less abrasion than ever before.

To find out more about the new ³/₄ inch H521BR and the other extraordinary video tapes we make, all you have to do is a very ordinary thing.

Just call Fuji.



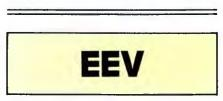
© 1984 Fuji Photo Film U.S A , Inc., Magnetic Products Div., 350 Fifth Avenue, NY, NY 10118



1978. On stage during the ABC-TV live telecast of the 50th Academy Awards presentation, operator Mayo Partee demonstrates the Oscar-winning Cinema Products STEADICAM system with NEC's MNC-71CP video camera, as Smokey DePetro follows him with portable microwave transmitter an Academy Awards telecast first.

Dubner Computer Systems

According to Dubner, the company has received only one technical award, an EMMY received jointly with ABC for the development of its videographics generator. A story on this system, with cover, appeared in BE's February 1982 issue, seven months before the EMMY was awarded.




The year 1961 marks the Silver Jubilee celebration of British Television. It is also a significant year for EEV because the company received an EMMY, the first company outside the United States to be so honored.



1982. ABC and Dubner Computer Systems jointly receive the Primetime EMMY Award for their outstanding engineering development related to the Dubner CBG-2 videographics generator. Shown at the ceremonies (from the left) are: Max Berry, director, Audio Video Systems Engineering, ABC; John Mitchell, president, ATAS; and Harvey Dubner, president, Dubner Computer Systems.

EEV's roster of awards is as follows: 1961-EMMY Award for development of the 41/2-inch image orthicon TV camera pickup tube; and 1968-Queens Award to Industry for development of the image isocon.



Winsted

space-saving tape or film IOVAB

> Organized, efficient storage for all types of film and videotape. Sliding cabinets move effortlessly on lowprofile tracks for easy access and maximum storage capacity in limited space. Available in a variety of designs and sizes, with 5" to 36" depths, to suit your special storage needs. All steel construction.




Circle (97) on Reply Card

SIMPLICITY. **RELIABILITY.** STANDARDIZATION.

3 WORDS THAT SUM UP THE SECRET OF OUR SUCCESS

CSI manufactures a complete line of broadcast equipment. AM and short wave transmitters up to 300,000 watts. FM transmitters from 10 to 50,000 watts. We also manufacture a complete line of reliable and efficient phasing equipment built to your specification and design. Our time proven technology and innovative designed equipment is being used worldwide.



For more information call or write.

18248 EAST ROGERS CIRCLE BOCA RATON, FLORIDA 33431 PHONE (305) 994-6511 TWX 510-953-7603

ILCS INC



1961. EEV receives the EMMY Award for its pioneering role in the commercial development of the $4\frac{1}{2}$ -inch image orthicon TV camera tube.



Because of its dedication to broadcasting over the years, it is difficult to encompass the scope of Harris Broadcast Division's contributions to broadcasting. Its records show that in 1974, Consolidated Video Systems (now the Harris Video Systems operation) received the EMMY Award for development of digital video techniques applied to the time base corrector. Also in 1974, Consolidated Video Systems received a Special Achievement Award from the International Industrial Television Association (ITVA) for its TBC development.



1974. The EMMY Award is presented to Consolidated Video Systems for digital video techniques applied to the time base corrector.

Fuji Photo Film

The year 1984 is a significant one for Fuji as well as for **BE**. As **BE** celebrates its 25th anniversary, Fuji is enjoying a similar celebration for the 25th anniversary of its first magnetic products and the opening of its first US office in New York City. Furthermore, this marks the 50th anniversary of the founding of the parent company in Japan. Fuji's sponsorship of the 1984 Summer Olympics adds even more meaning to this special year.

Fuji's records unveil the following awards for technical developments: 1982-the EMMY Award and Oscar Award for technical achievements in developing ultrahigh speed color negative film, becoming the first company to receive these top honors from both motion picture and TV industries; and 1982-the SMPTE Herbert T. Kalmus Gold Medal Award to Hiroto Ueda for his role in the development of Fuji's negative and positive photographic materials.

1982. Ueda (right) receives the SMPTE Kalmus Gold Medal from Charles Anderson, SMPTE president, for his efforts in developing color films.



1982. In September Hiroto Ueda (right) of Fuji Photo Film received the EMMY from John Cannon, NATAS president, for his contribution in developing color negative and positive materials. In March, Fuji won an Oscar for the same achievement, becoming the first company to earn these top honors from both the motion picture and TV industries.



JVC Company of America

In recognition of the development of its low cost professional video camera, JVC received the 1983 ITVA Technical Achievement Award. Dan Roberts, vice president, Professional Video Division, accepted the award for JVC.



1983. Lexicon receives the Video Production Association's Monitor Award for Engineering Achievement in recognition of its contributions to digital processing and for the introduction of its time compressor. Shown receiving the award (from the left) are: Ronald P. Noonan, president, and Charles Bagnaschi, vice president and director of engineering.



For its contributions to digital audio signal processing, and for the introduction of its model 1200 time compressor, Lexicon received the 1983 Video Production Association's Monitor Award for Engineering Achievement.



NEC reports that it has received the following awards: 1975-an EMMY Award for engineering excellence for the development of TV frame synchronizers (NEC's FS-10 frame synchronizer was introduced at the 1974

and so do thousands of others

Rodney Kobayakawa uses

SONEX a little differently...

Just Listen - 1. You might even say that Rodney Kobayakawas use is off-the-wall. He lines the ceiling of KGMB-TV's remote video ruck with SONEX. "Controls the Figh ambient noise ... Close peaker mounting caused problems with sound orientation...and ney look so nice! White audio-iles match the chrome ook of ouquipment." He's the Audio Engineer at KGMB, Honolulu.

USTOLIER SATISFACTION

2. "Musicians are always impressed by your SONEX products." Dennis Scott of Chelsea Entertainment Organization, who won a Grammy in 1981 for Sesame Country, an album featuring Crystal Gayle, Loretta Lynn, Glen Campbell and the Muppets.

3. "Takes the 'ping' out of hard walls" Don Bachmeier, KFYR-TV, Bismarck, N.D. uses SONEX on wheeled, portable panels to kill voices on adjoining news sets.

4. "Delighted with SONEX's effectiveness...pleasing aesthetics... audio professionals notice reduced standing waves...increased soundproofing." Sherrie Thomas, Producer, recording studio for the General Conference of Seventh-Day Adventists, Washington, D.C.

5. "Gooc!...in radio station's master centrol and production mom." Craig Fakenstine, WJCF, Morgantewn, W.V.

Pictures Go speak louder than words.

When we asked our customers to show us how they used SONEX, we weren't surprised to hear that SONEX did the job. We knew that SONEX's special acoustical foam - with its sculptured anechoic design - absorbs sound successfully. What really amazed us was the number of different SONEX applications they showed us* See (and hear) for yourself: Wherever sound is the problem, SONEX is the solution.

SONEX is manufactured by Illbruck/usa and distributed exclusively

to the pro sound and A/V Get all the facts by calling or writing:



Acoustic Products for the Audio Industry

*SUBMITTED BY FIRST GROUP OF SONEX PHOTO CONTEST WINNERS

Circle (108) on Reply Card

NAB show in Houston) and 1980-an EMMY for outstanding engineering achievement for developing the DVE system, the first digital special video effects system on the market. First introduced in 1977, NEC's Digital Video Effects system developed out of the pioneering work done by NEC in frame synchronizers and digital video technology.





1979. 3M receives the Maker of the Microphone Award. Oliver Berliner (left), grandson of Emile Berliner, presents the award to Marshall Hatfield, vice president of what then was the 3M Mincom Division.



Sony

In recent years, Sony has accelerated its attention to the broadcast industry, especially in digital video technology. As a result, Sony has played a prominent role in **BE's** conference reports in the United States, Canada, England and Switzerland. For its many and varied achievements, Sony has received the awards listed in Table IV.



1979. Sony received an EMMY Award, jointly with Ampex, for its part in the development of a compatible 1-inch Type C videotape format. Shown at the ceremonies (from the left) are: John Cannon, president, NATAS; Masahiko Morizono, then managing director, Sony Video Products Division; Kiochi Tsunoda, then president, Sony Corporation; and Robert Wussler, chairman, NATAS ceremonies.

Table IV. Sony awards.

1973: EMMY Award from the NATAS for development of the Trinitron color TV system.

1976: EMMY Award from the NATAS for the U-matic videocassette concept and design.

1978: SMPTE David Sarnoff Gold Medal Award to Masahiko Morizono for engineering achievements in developing ENG equipment, especially for a portable helical-scan VTR system.

1979: EMMY Award, jointly with Ampex, for the engineering development of the 1-inch Type C videotape format. An additional engineering citation was presented to the SMPTE for overseeing the establishment of technical standards of compatibility between the VTR designs from both companies.

The 3M Company, as one of the pioneers in magnetic tape development in the United States, dates back to early works of John T. Mullin and Bing Crosby's first broadcast recordings on tape. Two of 3M's awards for its efforts are as follows: 1979-Maker of the Microphone Award; and

1983. John Cannon (center), NATAS president, presents an EMMY to Edoardo Pieruzzi (right), vice president of 3M's Magnetic Audio/Video Products Division, for the company's pioneering the development of videotape. George Hegg, group vice president of 3M's Memory Technologies Group, looks on. 1983-EMMY for pioneering the development of videotape.

3M received the Maker of the Microphone Award for outstanding contribution to the world of sound. Specifically, the division was commended for its development of a practical digital audio recording system with electronic editing and discmastering interface.

The award is a trophy presented in memory of Emile Berliner, who invented the microphone, the disc record, the disc record player (gramophone) and the method of mass producing discs from a single master record.

Special merit awards

There is a class of honors in broadcasting that deserves special consideration, one that gets little attention from the press but means so much to recipients. This class of awards is given by manufacturers to their staff members in recognition of outstanding technical achievement.

In preparing for this Anniversary Issue, initially we did not plan to include these awards. Consequently, we did not specifically ask manufacturers to provide this type of information. Thus, this section is not intended to provide comprehensive coverage of these awards. Rather, only information submitted in the course of preparing this issue is included.

Character Generators High reliability.

The CG-4721 is the latest character generator designed and manufactured by PESA. If all our products are of high reliability, what can we say about out latest product? Would very high reliability suffice?

These are the characteristics of CG-4721, PESA's Character Generator.

 Resolution: 50 ns in horizontal and one line in vertical.

- 126 characters per source.
- 16 pages of internal memory with 16 lines per page and 32 characters per line.
- Floppies have a storage capacity of 8 sources of maximum size or 140 pages.
 - A repertoire of 112 colors

for characters, backgrounds and edges.

 Character shading extensible into all four quadrants with variable depth.

Its price is a surprise. PESA, always within its field of Professional Electronics, also manufactures complete Television Networks, Transmitters and TV Transposers, News Service Centers, Production and Post-Production Studios, TV O.B. Vans, Professional Video Equipment and TV Monitors. For its high reliability, PESA can be trusted.



Albalá, 12. Madrid-17, SPAIN Phone 204 70 32. Telex: 43203 PIHE E. Cables: PIELESA, P.O. Box 35015.

Electronics and Data Systems Division of INI.

Circle (109) on Reply Card

www.americanradiohistorv.com

YOUR RECORDS ARE STILL DIRTY!

The only professionally accepted method of record cleaning employs a powerful fluid, a special brush, and a 100% effective vacuum. Nitty Gritty now offers such a system that is designed to meet the demands of your radio station

The Nitty Gritty PRO is the only available professional record cleaner that simultaneously washes and vacuums dry both sides of a record. It takes just 60 seconds per disc \$599 each.



Amperex Electronic Corporation

In 1983, Amperex honored Dr. N.V. Rao, technical manager, Imaging Products Group, with a bronze plaque for his invention and development of the diode-gun pickup tube for TV cameras. The plaque reproduces Rao's patent No. 4,388,556, for which application was made in 1977 and granted in June 1983.

The first production diode-gun was introduced at NAB-'78/Las Vegas. It immediately revolutionized the TV broadcast industry because of its improved resolution, lag performance, handling of highlights and dynamic range.



1983. Dr. N.V. Rao (left), Amperex, receives a bronze plaque from vice president L.A. Arpino for being awarded a US patent for development of the diode-gun TV camera pickup tube. In the background is the "super clean" room where the Plumbicon™ tubes are manufactured.





1984. Of the RCA team that helped create San Francisco's famous Mount Sutro broadcast tower, these men still work at RCA. Shown (from left) are: John W. Barbour, who served as program manager; Douglas J.H. Frank, the mechanical design engineer who integrated the antennas, transmission lines, etc., with the tower; and Ralph Pschunder, who developed the mathematical program for seismic disturbances with respect to the tower. They are holding their David Sarnoff Award Medals.

In July 1983, the staff at the Mount Sutro tower in San Francisco celebrated the 10th anniversary of the completion of that monumental broadcasting facility. **BE** featured a picture of the tower on the cover of its September 1983 issue, and briefly reported the history of the tower's development.

It is noteworthy that this tower still stands as an example of outstanding engineering achievement. Many organizations contributed to the tower's design, planning and constructiontasks that strained engineering and manufacturing capabilities because of designs that were at the leading edge of technology.

In recognition of its staff's exceptional contributions to this engineering marvel, RCA awarded wall plaques to those who participated on the team that erected the Mount Sutro tower. The plaques read: "For outstanding team effort in the conception, design, analysis, development, and installation of an array of television and FM antennas on a single tower serving the San Francisco Bay area." Members of the team also received the RCA David Sarnoff Award Medal, RCA's highest engineering award. Team members included John W. Barbour, Douglas J.H. Frank, Ralph J. Pschunder, Richard L. Rocamora, Matti S.O. Siukola and Henry W. Westcott. 25

LPTV: THE **COST-EFFECTIVE SOLUTION**

Higher gain and renowned reliability mean greater economy · fewer drive stages,

• reliable operation. Thomson-CSF's high-power expertise now for low-power transmitters, too!

THOMSON-CSF Components Corporation - Electron Tube Division | 301 Route Seventeen North | RUTHERFORD, NEW JERSEY 07070 | Tél. (1.201) 438-23-00 | TWX: 710 989.7286



COMPONENTS FOR SUCCESS

 Brazil
 Camada
 France
 Baymany
 Lanited Kingdom
 Italy
 Spain
 Sweden
 Japan

 SÃO PAULO
 OTTAWA
 BOUL OGNE-BILLAMCOURT
 MÚNCHEN
 EASINGSTOKE
 ROMA
 MADRID
 STOCKHOLM
 TOKYO

 Tel (11) 542 4722
 Tel. (613) 236 36 28
 Tel (11) 604 81 75
 Tel. (89) 78 79.0 TH. (256) 29.155
 Tel. (5) 638 14 58
 Tel (11) 405 16 15
 Tel (108) 63 50 60
 Tel (12) 236 463 46

Circle (147) on Reply Card

25_{th} Rewards of technology

Station/network growth

The formation of national networks and their growth through advertising revenue is an exciting chapter in the history of broadcasting. The growth and prosperity of networks was linked tightly with the number of potential affiliates, as shown in Figure 1.

The giant RCA organization was the first company to recognize that the development of broadcast technology

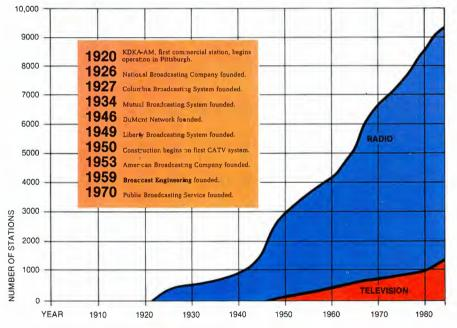


Figure 1. Chart of station/network growth.

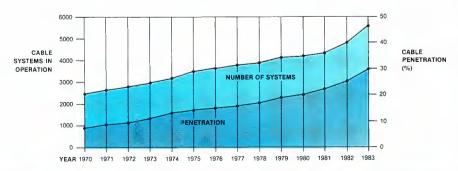


Figure 2. The growth of CATV services since 1970. Note the dramatic increase in cable penetration within the last decade.

and management of broadcast services could best be performed by an independent organization. Accordingly, RCA set the trend in network formation by creating the National Broadcasting Company in 1926. The Columbia Broadcasting System (CBS) was formed a year later.

In 1934, the Mutual Broadcasting System was created to serve the increasing number of radio stations in existence at that time. During the 1940s, two additional radio networks were founded, the DuMont Network and the Liberty Broadcasting System. They played an important role in the broadcast industry of their time, but later bowed to the giant networks and their well-established affiliates.

In 1943, Edward J. Nobel bought the NBC Blue Network (one of two radio networks operated by NBC) and renamed it the American Broadcasting Company. In 1953, the company was merged with Paramount, and ABC-as we know it today-was born.

The development of satellite technology has made possible the creation of many new radio and TV networks, including CNN, RKO, Bonneville and NPR. Satellites also have reshaped the concept of a network from a complex wire-connected system to a simple point-to-point group of affiliates that picks off feeds from various channels or satellites as needed.

The satellite age also has greatly expanded the influence of CATV systems. Although cable television has been around since 1950, its impact on broadcasting has been felt only within the last decade. As Figure 2 shows, cable penetration has increased from just more than 11% in 1973 to 30% in 1983. Much of this growth can be traced to the increased program services offered by super stations and specialty networks formed on the basis of satellite interconnection.



MAGNA-TECH THE SOUND HEARD AROUND THE WORLD

Magnetic Film Recorders and Reproducers for Television and Film Sound Post-Production

TYPE 9-F

MICRO PROCESSOR BASED DIGITAL COUNTER

AND

SMPTE/EBU EDIT TIME CODE GENERATOR AND READER



Frame rates of 24, 25 and 30 frames are selectable from the front panel with the 30 frame dropframe and non-dropframe selectable.

Counter automatically converts from footage/frames to meters to Hours/Minutes/Seconds/Frames.

Input either 2-phase TTL level with 90 degree phase shift or TTL level pulses and FWD/REV signal.

Telephone (212) 586-7240

Tach pulse generated serial time code in SMPTE/ EBU format.

Selectable frame rate 24, 25, 30 frames with dropframe selection for NTSC.

Time code input for jam preset or time code readings.

Output of counter is 32 bit BCD or BCD.

MAGNA-TECH ELECTRONIC CO., INC. 630 Ninth Avenue, New York, N.Y. 10036

Telex 126191

Circle (117) on Reply Card

Cables "Magtech"

(117) on hoply cald

May 1984 Broadcast Engineering 165

www.americanradiohistory.com

Rewards of technology

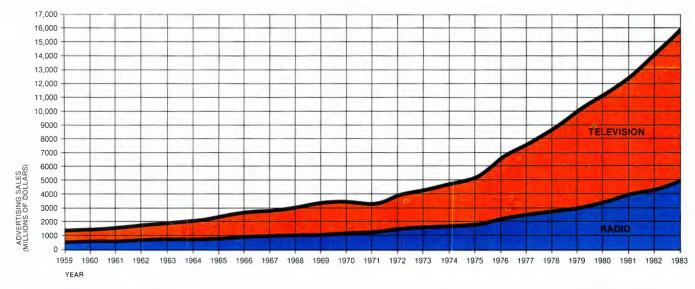


Figure 1. The growth of advertising revenue over the last 25 years. Note the dramatic increase in TV income since 1975.

*Radio advertising sales based on data from the Radio Advertising Bureau.

Table I. Growth trends in television.

1959

1983

% Change

When Broadcast Engineering was founded in 1959, the amount of advertising money spent on broadcasting was just more than \$2 billion annually, as shown in Figure 1. At that time there were 4153 radio stations and 609 TV stations on the air. Last year, combined radio and TV advertising sales amounted to slightly more than \$21 billion, while the number of stations had risen to 9407 (radio) and 1414 (television).

Thus, over the period in which Broadcast Engineering has been serving the industry, the number of stations on the air has increased by a factor of two, while advertising revenues have jumped by a factor of more than nine. The data presented in Figure 1 show a dynamic, healthy industry.

Growth: The byword in television

Taken over the period of about 24 years, or roughly 1959-1983, the TV industry has done little but grow. Excluding sales of black-and-white receivers, only per-year decreases have occurred in some areas shown in Table I. Data to create the table were provided by the FCC and the Television Bureau of Advertising.

Growth: The byword in radio During the past 25 years, the radio

industry has grown in numbers and

			0	
TV stations (total)	510	14011	174.7	
Commercial (full power)	510	862	69.0	
VHF	433	531	22.6	
UHF	77	331	329.9	
Educational		287		
VHF		114		
UHF		173		
Low Power ¹		3091		
VHF		242		
UHF		67	•••••	
US households (X1000)	51,150	84,940	66.1	
TV households (X1000)	43,950	83,300	89.5	
Multiset homes (X1000)	4200	45,400	980.9	
Color set homes (X1000)	250	73,890	29,456.0	
TV receivers in homes (X1000)	48,500	148,910	207.0	
TV receivers sold (X1000)	6368	16,406 ²	157.6	
Monochrome	6278	4922 ²	(-21.6)	
Color	90	11,4842	12,660.0	
Advertising in US				
Total ad dollars (millions)	11,270	66,580 ²	490.8	
TV ad dollars (millions)	1529	14,329²	837.1	
Station finances				
Revenues (millions)	725.4	4948.6 ³	528.1	
Expenses (millions)	535.1	3623.0 ³	577.1	
Incomes (millions)	190.1	1325.6 ³	596.6	
Viewing hours	(In 1976)			
Average hours/day per TV	6.3	7.03	11.6	
household per year	0.0	1.00	11.0	
Includes off-air, CATV and VCR reconcelectronic games).	rding times, b	out not VCR	viewing and	
¹ The number of LPTV facilities varies per data sou ² Based on 1982 totals. ³ Based on 1980 totals; revenues include total time incomes before federal income tax.		sions plus talent	and program sale	es;
incomes before rederar income tax.				
		-		
ww.americanradiohistorv.com				

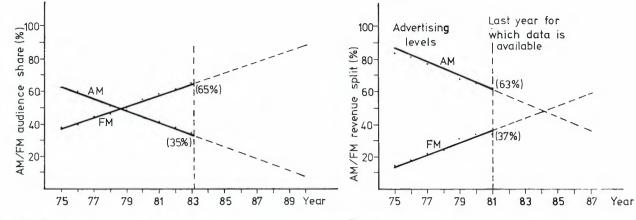


Figure 2.

Figure 2. The growth of FM audience vs. AM audience, showing the dramatic shift in listener preference over the last eight years, and projections of what the future may hold.

Figure 3. The division of AM vs. FM advertising dollars. If our linear projections are correct, the turning point for the radio industry will come during this year.

influence. Radio continues to be a strong advertising and entertainment medium, with an estimated 470 million radio sets currently in use in the United States. That number is up 47% from the 1970 figures and calculates to about 5½ radios per household. The Radio Advertising Bureau estimates that listeners (male and female ages 12 and up) spend an average of almost 3½ hours per day with radio. Men aged 18-24 spend the most time with radio, at just more than four hours per day.

The radio industry has seen in the last decade an unusual turnaround in the public's listening habits. As Figure 2 shows, there has been a steady trend of audience shares away from AM radio and toward FM. There are many reasons for this change, the most obvious being the improved audio quality available from stereophonic FM transmission.* Advertising sales also have followed the move of audience shares from AM to FM, as Figure 3 shows. Most readers can remember when FM radio was treated as a stepchild. It was a long, hard climb, but FM has now grown up.

*See the **BE** *Editorial*, "AM Radio: Where Do We Go From Here?", February 1984, page 10.





www.americanradiohistory.com

UNIVERSAL SURGE PROTECTOR FOR ALL LINE VOLTAGES!

Never obsolete! Unique resettable strapping protects on all power systems—even 3-phase—if you should change line voltage. "On" all the time, to protect constantly. Immediate shipment. Quantity discounts. Money back guarantee. Order today.



CALL BILL JOHNSON 215/544-8879

EAGLE HILL ELECTRONICS, INC. 41 Linden Avenue Rutledge, PA 19070



1506 Dell Avenue, Campbell, CA 95008 (800) 538-6894 • (408) 379-1881

Circle (121) on Reply Card



Just refer to the reader service # beneath each ad. Circle the appropriate number on the Reader Service Card in the back of this issue. Complete the remaining information and mail!



By Carl Bentz, television editor

The use of transoceanic cables continues to account for a significant part of international communications requirements. The greatest portion of world telecommunications, however, is carried via the INTELSAT global satellite system. More than two-thirds of international needs are linked through the multisatellite system operated by the 109-member-country International Telecommunications Satellite Organization (INTELSAT). The traffic load includes voice and data transmissions, as well as nearly all international TV transmissions. C-Band and Ku-Band frequencies are used in the system.

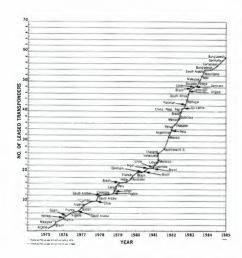


Figure 1. Growth of INTELSAT domestic transponder leases.

An example of growth in international communications can be seen in the capacities of the various types of satellites in the system or planned for the system. One INTELSAT IV-A satellite carried 6000 telephone circuits, plus a TV channel. The first INTELSAT V, launched in December 1981, increased the capacity to 12,000 telephone circuits with two color TV channels. INTELSAT VI satellites, planned to be launched and operational in 1986, will carry more than 30,000 telephone calls simultaneously with several TV programs. Some of the INTELSAT V satellites also are involved with the International Maritime Satellite Organization (INMARSAT). Four carry the Maritime Communications Subsystem (MCS), which has a capability of approximately 30 telephone calls, receiving from and transmitting to ships on L-Band frequencies, 1.6GHz area. Interconnections to the INMARSAT shore stations are handled through normal INTELSAT C-Band facilities.

Along with handling international needs, INTELSAT provides domestic services for individual countries. As of 1982, more than 20 countries used INTELSAT transponders to aid internal communications, particularly for governmental and educational reasons. India, in particular, has been progressive in using the facilities to transmit educational materials into remote areas to help raise its population's literacy and general educational level. The number of countries using INTELSAT domestic services is expected to be at least doubled by 1985 if demands for such services can be met.

Other operators

Space limitations in the Clarke geosynchronous orbit require coordination between INTELSAT and other operators. EUTELSAT, a Parisbased organization, intends to provide telecommunications, TV and business services primarily within Europe. Current agreements between EUTELSAT and INTELSAT run until 1988, when activities will be reviewed to see if needs and requirements still are being met.

Additional coordination agreements are needed to cover transborder business and TV communications when the footprint of the satellite crosses international boundaries. Such a condition is well-known between the United States and Canada. Some satellites involved in US-Canadian agreements include the ANIK series; Advanced WESTAR I and II; SATCOM I-R, II-R, III-R and IV; SBS I, II and III; and WESTAR IV and V. Those agreements will be reviewed in 1987. 1982 agreements also cover future plans for the Australian AUSSAT system, the Japanese BS-2 operation, Luxembourg's LUXSAT, Switzerland's HELVESAT, the UK's UNISAT and Italy's SARIT.

A further shrinking of the world is

communications

Book review: Ascent to Orbit

For thousands of years, men have sought their future in the starry sky. Now this old astrological superstition has at last come true, for our destinies do indeed depend upon celestial bodies, those that we have created ourselves. Arthur C. Clarke

Ascent to Orbit—A Scientific Autobiography, The Technical Writings of Arthur C. Clarke reveals many interesting facets about a man who could be described as being ahead of his time.

When Clarke suggested a global satellite system in "Extra-Terrestrial Relays" (Wireless World, October 1945), he said, "Many may consider the solution proposed in this discussion too far-fetched to be taken seriously. Such an attitude is unreasonable, as everything envisaged here is a logical extension of developments in the last 10 years."

He then said that if German A10 trans-Atlantic rockets had been fully developed, their velocity would have been more than half that required to place them into an orbit. The formal article followed a letter to Wireless World in February 1945 on the subject of the German V2 long-range rocket with a second stage for increased velocity as a means to do ionospheric research. An instrumented payload placed in orbit by the rocket could circle the earth perpetually outside the limits of the atmosphere and broadcast information as long as its batteries lasted. The operational life of the system could be prolonged with thermocouples and photoelectric elements, because the satellite would be in brilliant sunlight for half its orbit.

The letter ended predictively by "mentioning a possibility of the more remote future – perhaps half a century ahead." According to Clarke, "An 'artificial satellite' at the correct distance from the earth would make one revolution every 24 hours; i.e., it would remain stationary above the same spot and would be within optical range of nearly half the earth's surface. Three of the repeater stations, 120° apart in the correct orbit, could give TV and microwave coverage to the entire planet."

A memorandum to mutual friends of the British Interplanetary Society in May 1945 more fully explained how three satellites, provisionally located at 90° west longitude, 30° east longitude and 150° east longi-tude, would be interlinked by a microwave beam to transmit information for worldwide coverage. "Assuming the use of a frequency of 3000Mc," he wrote, "a reflector only a few feet across would give a beam so directive that almost all the power would be concentrated on earth. Arrays a meter or so in diameter could be used to il-Continued

The DA-5000P Distribution Amplifier. Price and performance make it an <u>unbeatable</u> choice.

The DA-5000P Distribution Amplifier combines video and audio into one convenient cabinet.

Its single video input and single audio input both provide ten matched, isolated outputs.

Rack mountable, the DA-5000P is $1\frac{3}{4}$ inches high.

Additional units can be stacked to provide more outputs. Front panel screwdriver adjustments and test points provide level and high frequency compensation.

The video section features a 10 MHz bandwidth, $\frac{1}{2}^{\circ}$ differential phase with tilt and linearty figure of better than 1%. The DA-5000P retails for \$595.00 and is ready for delivery.

Dealer inquiries invited.

VIDEC SUU 10 North Lee • P.O. Box 26330 Oklahoma City, OK 73126 (405) 232-5808



Circle (122) on Reply Card

Continued

luminate single countries if a more restricted service was required." Small parabolas about a foot in diameter would be used for receiving at the earth end and would give "a very good signal-tonoise (S/N) ratio."

These papers, published in honor of the Marconi International Fellowship, an award that Clarke received in 1982, give credence to INTELSAT's name for Clarke as the father of satellite communications. He prefers the term godfather, however. A better understanding of the Clarke (or geosynchronous) orbit also is possible from reading the many items covering rocketry, astronomy and astronautics, as well as a predictive semitechnical survey of literature on the space elevator, from Advances in Earth Orientated Applications of Space Technology, 1981.

Of interest also is reflective humor from an address to the United Nations (May 17, 1983) for World Telecommunications Day. In his keynote comments, "Beyond the Global Village," Clarke recalls the story when news of Bell's telephone reached the United Kingdom, "The chief engineer of the British Post Office noted that Americans have need for the telephone, but we do not. We have plenty of messenger boys ... " And a second story tells of an enthusiastic mayor of an American city who "thought the telephone was a marvelous device and ventured the prediction, 'I can see the time,' he said solemnly, 'when every city will have one.'

Clarke said he thinks that "the long-heralded global village is almost upon us, but it will last for only a flickering moment in the history of mankind." As our satellite communications system grows, he said, "Before we even realize that it has come, it (the village) will be superseded – by the global family."

As you read each of the articles in Ascent to Orbit with accompanying recently written introductory prefaces, gaining insight into the man behind 2001: A Space Odyssey and 2010: Odyssey Two, Clark continues his work in space science and physics. Much of his personal communications from the University of Moratuwa, Colombo, Sri Lanka (where he serves as chancellor), is handled via a Kaypro II computer, modem and the Indian Ocean satellite. He admits that, although he has preached the advent of a communications-united world, he remains amazed at our progress.

Editor's note: This 240-page book, published by John

Wiley & Sons, New York, is now available.



An unusual test of speed through the INTELSAT system occurred on July 20, 1982, in conjunction with ground-breaking ceremonies for INTELSAT's new home in northwestern Washington, DC. From the building site, a signal was uplinked via a portable COMSAT earth station to the satellite system. C-Band and Ku-Band circuits were involved as the signal proceeded around the world, uplinked and downlinked through the 16-satellite system to the Jamesburg, CA, earth station site. Then the signal was directed to retrace its path back through the system, finally arriving at the building site to activate an automatic-relay-detonated ground-breaking explosion. All went well, with the total time in traversing the 395,000-mile distance coming in at just less than three seconds.

The new INTELSAT headquarters building is scheduled for completion in October, and at press time is on schedule. Based on a pod-atrium concept, the building is designed to make effective use of natural illumination. Extensive use of new technology in heat recovery and heating/cooling load minimization is expected to reduce significantly energy costs for the building. Heat generated during daytime hours by computers, lights and other equipment will be stored, then used for heating the building at night. Also included in the plans is a computercontrolled energy management system.

INTELSAT Business Service

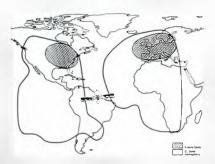


Figure 1. INTELSAT IBS C-Band coverage from 53° west longitude is shown by the unshaded circled areas on the map. Ku-Band spot beams, indicated by the striped areas, are steerable over a wide range that could include the West Coast of North America.

During the September 1983 board of governors' meeting, a new range of business services was approved by INTELSAT, and initiated one month later. Totally digital in format, INTELSAT Business Service (IBS) is planned eventually to operate with small earth stations located on or near a customer's premises. Video, teleconferencing, high/low speed facsimile, high/low speed data, packet switching, voice telephony, electronic mail, telex and other communications modes are among its capabilities.

The service will be worldwide through cross-connections on board modified INTELSAT V-B satellites planned for launch in 1986. Information through an onpremise uplink in Chicago, for example, could be received simultaneously in London and Berlin via Ku-Band, while Lagos, Nigeria, and Caracas, Venezuela, would receive the C-Band. Interconnections through other satellites in the INTELSAT system would expand the coverage via C-Band to the Pacific and Indian Ocean areas.

Point-to-point and point-tomultipoint services are possible, as well as full connectivity. Depending on the requirements, individual bit streams of 64kbit/s, 128kbit/s and 256kbit/s handle low/medium speed data transfer, facsimile and digital voice needs. Bulk-rate bit streams of 1.544Mbit/s and 2.048Mbit/s rates are suitable for full-color, fullmotion video teleconferencing, etc.

The service was initiated on Oct. 1, 1983, in response to demands for it between the United States and Europe. Currently handled by existing satellites, the service eventually will be handled by higher powered satellites placed at 53° west longitude, 40.5° west longitude and 18.5° west longitude. Primary areas to be served by the system will be the United States, Europe and the Middle East.

INTELSAT expects worldwide IBS demand to reach a 43.5Mbit/s capacity in 1984-1985. Growth of IBS operation by 1990 is predicted to reach 275Mbit/s.

The satellites used by INTELSAT and other communications organizations are not alone in the sky. Also in geosynchronous orbit are various systems for NASA and government security purposes, among others. Additional satellites are circling the earth in nonequatorial orbits. One such series of satellites is used for the hotline between Washington and Moscow. Because the non-Clarketype units are not in the geosynchronous orbit, they must oscillate between the Northern and Southern Hemisphere to stay in orbit. A series of these satellites is used so that one of the group is always available for emergency communications.

Another major use of non-Clarke type satellites is for weather and geological purposes. Primarily in polar orbits, these systems are used by NOAA and other weather organizations, as well as geological groups, to study the meteorological patterns for weather predictions. Through such systems, research is done to detect petroleum and other resources.

now provided by a US-to-Australia link for Sydney's Channel 7. Carried via COMSAT World Systems, an INTELSAT subsidiary, the link is the first use of multiplexing two TV signals through one transponder for international transmissions.

DBS activities

The advent of DBS services in the United States, Japan and Europe has caused some countries to express concern about transborder reception. The concern is mainly political, particularly in Europe, where the satellite signal spills well beyond the small geographic areas of individual countries. An additional discussion topic involves international copyright on some program material that might be transmitted through the satellites into other countries.

DBS became a reality in late 1983 when United Satellite Communications began using ANIK C-II to relay the service for the United States. Eight other organizations currently hold permits to launch DBS services, with most expected to begin operation in 1986. Some people believe that too quick an initiation of DBS transmissions will endanger the potential implementation of new TV technologies, including HDTV and enhanced or extended definition television. The much-discussed multiplexed analog components (MAC) systems are of major interest for DBS operations. The use of C-MAC, developed by the UK's Independent Broadcasting Authority (IBA), is still in question, however. At one point it was thought that C-MAC could be a standard for European DBS activity, but French and German objections have been voiced regarding C-MAC, and an extended PAL format also is under consideration.

For American activities, a B-MAC format is being considered. The B-MAC concept, stressed heavily by

Digital Video Systems, a subsidiary of Scientific-Atlanta, will offer video without subcarrier-caused interference. Also available with B-MAC are up to eight digital audio channels, videotex/teletext data, message services, and enhanced or high definition imaging, along with tiering and subscriber addressability for Pay TV purposes. Although the integrated circuitry for the B-MAC system is expected to be available by late 1984, decisions on the new format must be made soon if implementation is to be possible by the 1986 launch date suggested by various DBS proponents.



Circle (123) on Reply Card

An out-of-this-world news conference via the spaghetti network

Dec. 5, 1983, will remain an important date in the annals of communications as having one of the most involved conference calls. Linked for the event were President Reagan from the White House in Washington, DC; West German Chancellor Helmut Kohl, at a conference in Athens, Greece; three astronauts aboard the orbiting Columbia space shuttle; and journalists in The Hague, Brussels, Bonn, London, Geneva, Paris and Rome. Also listening in was the European Space Agency in Cologne, West Germany.

Spearheaded by the US Information Agency Television and Film Service, with four days notice, the linkup involved five communications satellites, multiple earth stations, several video standards conversions and language translations. According to Jim Davis, head of USIA-TV's Technical Division, hundreds of technicians and thousands of miles of cable also were needed to produce the masterpiece. (See Figure 1.)

In cooperation with the ERT Network in Athens, satellite links were ordered from Athens to the Indian Ocean satellite, then to the INTELSAT ground station in Raisting, West Germany, in the Bavarian Alps. Conversion from PAL to NTSC was made before the signal was linked to the Atlantic Major One satellite and downlinked to the COMSAT station in Andover, ME, then sent via land and microwave circuits to the USIA-TV headquarters in Washington, DC. Live translationsfrom German to English were added for the signal to the White House.

Meanwhile, pictures from the Spacelab cameras, sent to NASA's TRDSS satellite and received at White Sands, NM, were converted from a fieldsequential format to NTSC, uplinked to SATCOM F1-R and received again at the NASA Johnson Spaceflight Center in Houston, from which the signal was relayed via land and microwave circuits to the USIA office and the White House.

Pictures and sound from the Oval Office were sent to the USIA location via a CBS press pool camera, combined with pictures from Greece and Spacelab, and

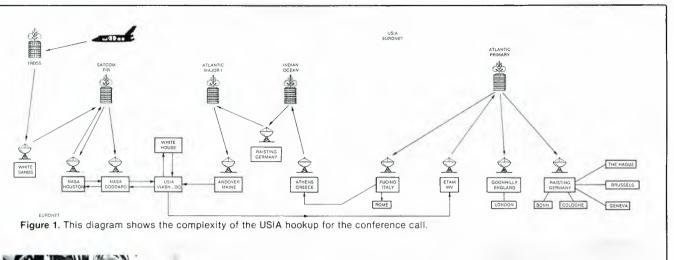
sent to the COMSAT station at Etam, WV, for uplinking to the INTELSAT Atlantic Primary satellite. One downlink went to London, another to Raisting, West Germany, for distribution through to Frankfurt, West Germany, to the US European diplomatic missions via land circuits, while another downlink was received at the Fucino, Italy, earth station, converted to 625-line SECAM and passed through the European Broadcasting Union circuits to Athens, allowing Kohl to see and hear Reagan and the astronauts.

The only tense moment resulted from Kohl's tight time schedule, complicated by a storm front that hampered his helicopter landing at the TV studio in Athens. All turned out well, however, when the program began exactly at 9:30 a.m. EST, with both heads of state appearing *live* on camera at 9:45 a.m. Reagan's comment that "this is one heck of a conference call" described the connection aptly.

Editor's note:

Information for this sidebar is courtesy of Steven Friedman, USIA Television and Film Service.








From the Oval Office, President Reagan talks live to West German Chancellor Helmut Kohl (left monitor) and orbiting Columbia space shuttle astronauts (right monitor) during the WORLDNET program.

Affordable Random Access Video Cart Systems Cost effective, modular, and expandable

TBC. A transite Directory Reading Casselises are loaded randomly into any empty deck. They rewind automatically to the head and the directory, contain- ing a 4-digit reel ID number with precises start and finish times of each segment according to their location with reference to SMPTE time code is read into memory. The status indi- cating ID found and VTR location is displayed on the remind. Bend for Brochure Matter Systems Corp 1983	Automatic Directory Reading Cassettes are loaded randomly into any empty deck. They rewind automatically to the head and the directory, contain- ing a 4-digit reel ID number with precise start and finish times of each segment according to their location with reference to SMPTE time code is read into memory. The status indi- cating ID found and VTR location is displayed on the terminal. Send for Brochure Lake Systems Corporation, 55 Chapel Street, Newton, MA 02160 617/244-6881			Multi-Event Program in a d Disc Drive. The computer identifies searches out, and activates tape segments to be cued and aired in the order scheduled. Lease Plans Available
--	--	--	--	---


Circle (176) on Reply Card

The map shows the WORLDNET system inking Washington with Central America, South America and the Caribbean (ARNET); Geneva, London, Paris, Rome, Bonn, The Hague, Brussels, and occasionally Stockholm (EURONET); the Middle East and Near East; and the Pacific, Far East and Africa.





Acting as the hub, the USIA-TV control room linked the White House, ERT Greece, the Columbia Space Shuttle and seven European locations, including the European Space Agency headquarters in Cologne, West Germany.



February 15, 1984

IMPORTANT LEGAL NOTICE

SENNHEISER ELECTRONIC CORPORATION (N.Y.) is the exclusive United States importer and trademark owner of electronic equipment bearing the name SENNHEISER and/or the marks ≈ 🖊 ≈ and = 🖊 = . In order to protect both ourselves and our customers, we have filed today lawsuits in the United States District Court for the Eastern District of New York seeking damages, recovery of illegal profits and injunctions against two companies who have improperly imported and distributed our products. We have also alerted the United States Customs Service to intercept and seize all unauthorized imports. In sum, SENNHEISER ELECTRONIC CORPORATION (N.Y.) intends to vigorously protect its valued name and reputation.

Sennheiser Electronic Corporation (N.Y.) 48 West 38th Street • New York, NY 10018 • (212) 944-9440

Circle (128) on Reply Card

Spec Book contest



Collins

On March 2, 1984, with the few incorrect responses removed, a **BE** staff member reached into a large box that contained the multitude of correct entries to pick a winner. Marv Collins, chief engineer for KFI-AM/KOST-FM, Los Angeles, was the lucky person. The prize for properly identifying each product item on the cover of the 1983 Spec Book was a Sony CDP-101 digital compact disc player. Collins said he was enjoying the unit and was particularly excited about being the winner because he had begun building a library of compact discs even before entering the Spec Book contest.

In broadcasting since 1954, Collins has seen many changes occur. He has been involved in one of the latest major changes, with KFI-AM, a 50kW clear-channel station, being one of the pioneering AM stereo stations in the Los Angeles area. He said he has received calls about the stereo and its sound quality from as far away as Hawaii and Oregon. KFI-AM first used Harris equipment, but because of planned promotional activities changed to Motorola when the FCC temporarily removed approval from the Harris system.

FCC update

Continued from page 6

ly upon any failure that prevents the changes from being made from the remote-control point.

• Finally, under the proposed rules stations would be permitted to establish remote-control points at any location under their control that is accessible at all times.

The FCC said that although the proposed rules would give licensees much greater flexibility in the design and operation of their transmitting facilities, deficiencies in design, operation or maintenance of remote-control systems will not be accepted as an excuse for violations of a station's license or of technical regulations.

Satellite update

Continued from page 10

and West) is out of the question for aesthetic reasons alone, and the individual home roof-mounted Ku-Band antenna is questionable for cost reasons alone, so the situation may necessitate a reasonable compromise, which may become the model for future urban delivery systems.

Perfect Timing

MASTER CLOCK SYSTEMS



If seeing the same time on all your clocks is important, select **ES 192L**-Line Frequency timebase, for only \$341.

If a guaranteed accuracy of three seconds per month is what you want, choose **ES** 160 -\$1,103.

How about one second per month? ES 160/1-\$1,286.

Or National Bureau of Standards accuracy! **ES 190** is synchronized to Radio Station WWV to provide a Master with unquestioned accuracy. \$1,286 with receiver and antenna.

ESE Master Clock Systems are simple to install. All Masters have a Serial Time Code output, able to drive twenty slave displays without buffering. Slaves range in size from 4" LED to 2" gas discharge displays, priced from \$166 to \$471.

IF YOU ALREADY HAVE A SYSTEM AND WANT TO EXPAND IT, get the **ES 167A** Serial Time Code Generator (\$153), then add any number of our low cost slaves.

Many, many options and accessories are available. Ask us about them. Our brochure tells the whole story, but not for long. We keep adding new products.



new products

Color weather displays



Alden Electronics offers three display systems. The C2000R color radar system receives and displays color weather radar pictures from the government remote radar weather display system (RRWDS) transmitters. The C2000S color satellite system displays satellite pictures and weather graphics, such as temperature charts and surface maps. The C2000R/S color weather system receives RRWDS radar, weather graphics and satellite pictures. All systems feature RGB, NTSC, RF outputs and gen-lock inputs for on-air synchronization.

Circle (400) on Reply Card

Megohmmeter

The HV15 from Hipotronics tests electrical apparatus and cable. Features include a regulated output to prevent meter fluctuation, an input line stabilizer to provide accurate readings by minimizing meter fluctuations caused by line changes, and continuously variable test voltage control from 0-15kV.

Circle (401) on Reply Card

Electronic flash system

Toko America of Skokie, IL, offers the PM-900 electronic flash video system. Manually or automatically triggered, the PM-900 uses a strobe and high resolution color imaging device, captures and holds the desired image in a digital frame memory, and displays the frozen image on an RGB video monitor.

Circle (402) on Reply Card

Computer standards converter

The Cox Electronics Ltd. CVP100 allows recording of computer-generated images to either 625- or 525-line standard signals.

Circle (405) on Reply Card

Gitzo fluid heads

Karl Heitz makes available the 580 fluid head 5 for cameras up to 50 pounds and the 680 fluid head 6 for cameras up to 100 pounds. Each offers 100% fluid panning and 100% fluid vertical tilts (45° front and 45° rear), plus adjustable counterbalance. They may operate from $-75^{\circ}F$ to $390^{\circ}F$.

Circle (406) on Reply Card

New usage

AT605 audio insulators from Audio-Technica, used to isolate phono turntables from acoustic feedback, may also help prevent laser pickup mistracking in CD players. Each insulator consists of four round energy absorbers, each of which is a multistage vibration/shock absorption device encased in a brushed chrome housing.

Circle (404) on Reply Card

Graphics character generator



The K100 Chromafont from Knox Video Products features a font memory that has the capacity for more than five full multiple-size, proportionally spaced fonts that can be mixed on the screen and individually colored, underlined and flashed. Fonts are loaded into the K100 with plug-in modules.

Circle (403) on Reply Card

TV sync test generator

The Philips Test & Measuring Instruments (PTMI) PM5634's monochrome output signal has variable horizontal frequency in steps of 1% to 8% above or below the nominal frequency. The picture on the screen indicates whether the applied frequency is nominal, below or above nominal.

Circle (407) on Reply Card

Console

The Raven from Harrison Systems consists of a 40-position mainframe that accommodates 36 input modules. It is supplied with 28 input modules and three master modules. A console expansion kit including four input modules, a 4-input module motherboard section and a power cable is available.

Circle (410) on Reply Card

Radio communication receiver



Marconi Instruments' Eddystone 1650 may call up features with a single keying action. It covers the 10kHz-30MHz frequency range in synthesized 5kHz steps. Seven bandwidths can be made available.

Circle (408) on Reply Card

Teletext system

A full-channel teletext system from Jasmin Electronics Ltd. has 16,000. pages of information and gives access in 16ms. Maximum access time is 1s/1000 pages. Systems may be designed and installed to buyers' specifications.

Circle (409) on Reply Card

Keypad generator

The Visual Information Institute 2501 multiple scan rate keypad generator allows horizontal sync and timing parameters to be entered by keypad. Non-volatile storage is provided for up to 69 separate raster structures. Circle (411) on Reply Card

Still-frame converter

EECO has announced the AVC-300 still-frame audio/video converter. A compression technique allows up to 10 seconds of audio to be stored into a single video frame on interactive discs. Voice, music and sound effects may accompany still-frame or fullmotion video for slide, filmstrip and text screen presentations.

Circle (412) on Reply Card

SCAMP modules

Audio + Design offers the S30 expander/gate and S31 compressor/ limiter. The S30's features include hold circuit, log/anti-log release network, 60dB attenuation range and preemphasis in side chain. The S31 offers ratios of 1:1 to 20:1 (continuously variable), separate limiter threshold, side chain access and computer control mute input.

Circle (413) on Reply Card



Lifesaver 8 Hour Quac (above) charging a Pre 2017 12 and 14, and two Pro Pa 2015. Also accepts Pro Pac 60 and Euper D batteries.

enterlande Pro free 20

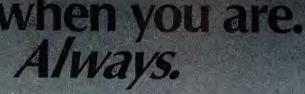
Lifesaver 8 Hour Single.

antogauer

lifesaver

antorbauer

Lifesaver Fast Charger. One hour charge for Pro Pac 13, 14, Pro Pac 90 or 30/13 Battery Belt.



DE DEQ ON E

- Lifesaver logic circuit* safely maintains fully charged NiCad batteries until you are ready to use them...batteries are kept on Lifesaver chargers for weeks or even months with no self-discharge or damaging heat build-up.
- Lifesaver increases battery life...only Lifesaver with its unique third stage pulse process maintains a fully charged battery without the destructive effects of a conventional maintenance trickle charge.
- Lifesaver chargers automatically cycle through three charge routines...quick or fast, equalizing and Lifesaver Maintenance modes.
- Lifesaver 8 Hour Quad is four chargers in one... up to four batteries can be charged simultaneously and independently in any combination... LED charge display at each position. *Patent Pending

Call or write for our illustrated Lifesaver brochure and the name of your local dealer.

7

The quality standard of the video industry.

Anton/Bauer, Inc.
One Controls Drive, Shelton, CT 06484
203-929-1100
Circle (130) on Reply Card

www.americanradiohistory.com

		ない
0000000	0.c	

The video/audio switching system from Kaitronics is a new version of the VAS-MK II switcher and the AM8000 audio mixer, in 5¼ inches of rack space. Vertical interval switching for eight video inputs, with automatic level selection of mic or line audio follows, allows 1-button preview or program feed. The VAS and AM-8000 are stand-alone pieces of equipment. Circle (414) on Reply Card

Combiner



The E-Flex combiner with line chroma-key from NEC America is an option that combines the video outputs and key signals of two separate E-Flex systems, enabling the special effects editor to treat their combined output as one video output with one key signal. It includes a digital line chroma-key adapter and digital mixerkeyer.

Circle (415) on Reply Card

Record cleaning system

The Nitty Gritty PRO features double hemicylindrical lips for simultaneously scrubbing and vacuuming both sides of a record, capstan record drive, fibrous cloth lip liners, solid wood cabinetry with internal rubberization and optional acrylic dustcover. Each PRO comes with a pint of PURIFIER 2 record cleaning fluid, which contains a degreaser, static neutralizer, algaeside, mild detergent and wetting agent.

Circle (416) on Reply Card

Videocassette rewinder

The 619 from Audico features plugin modules that allow users to rapidly interchange between U-matic, VHS and Beta cassettes. Sixty-minute U-matic cassettes are rewound in less than two minutes.

Circle (417) on Reply Card

Wow-and-flutter meter

The 1035 from *B&K*-Precision/Dynascan Corporation features a built-in 4-digit frequency counter; pushbutton selection of JIS, NAB, CCIR and DIN measurement standards; crystal-controlled oscillators for 3kHz and 3.15kHz signals; and auxiliary output jacks to hook up oscilloscopes and strip chart recorders.

Circle (421) on Reply Card

Backgrounds

Studio Props offers a 60-inchdiameter background, available in nine shades, that collapses and fits into a 22-inch-diameter pouch. The fabric is crease-resistant and lightabsorbent.


Circle (422) on Reply Card

RF transfer standard

Weinschel Engineering's 1807 houses a temperature-stabilized feedthroughtype bolometric power standard, PIN attenuator/modulator and switch. The 1807 provides additional stability for the power standard test port, which facilitates the use of a torque wrench to ensure connector repeatibility.

Circle (423) on Reply Card

Updated radio automation



IGM Communication's updated and improved Instacart offers new features, including the following: 12-, 24-, 36- or 48-cartridge capacity; mono or stereo; NAB or IBA specifications; wide track heads as an option; microprocessor-controlled front panel that opens for service; touch pad switches for manual operation; and new modular power supplies.

Circle (418) on Reply Card

Audio noise/level meter

The Valley People Advantage model 310 offers isolated, balanced, trans-Amptm differential inputs; 10Hz-100kHz wideband filter; 20Hz-20kHz multiple-pole filter; 400Hz-20kHz multiple-pole filter; "A" weighting filter; CCIR weighting filter; average detector response; RMS detector response; peak detector response; dual-scale analog meter; full-scale range select; detector output; and pre-



amplifier output/return. Circle (425) on Reply Card

Camera platform



The Cartop from Birns & Sawyer attaches and detaches quickly with selfadjusting supports that fit any roof contour, and evenly distributes the load. It can handle two operators and equipment.

Circle (424) on Reply Card

Audiotape recorder



The LJ Scully LJ-12 features three advanced microprocessors that digitally control the transport and analog audio signals; non-volatile memory of CAL/EQ/BIAS settings; glass-bonded ferrite heads; gold-plated connectors; lifetime Hall-effect transport switching; SMPTE compatibility; and 4-speed operation variable from 3-36ips in 0.01 increments.

Circle (419) on Reply Card

Synthesized signal generators

Texscan offers the SSG-1000, which covers from 10Hz-1GHz, and the SSG-2000, which covers from 10Hz-2GHz.

Circle (420) on Reply Card

25

Why this magazine and more than 750 others let us go over their books once a year.

Some magazines, we're sorry to say, keep their readers undercover. They steadfastly refuse to let BPA (Business Publications Audit of Circulation, Inc.) or any other independent, not-for-profit organization audit their circulation records.

We think the reason is obvious: These magazines are less than proud of the quantity and quality of their readers.

On the other hand, over 750 publications (like this one) belong to BPA. Once a year, BPA auditors examine and verify the accuracy of our circulation records.

This audit provides the name, company, industry and job title of every reader each publication reaches. The information helps advertisers to determine if they are saying the right thing to the right people in the right place.

It also helps somebody else important: you. Because the more a publication and its advertisers know about you, the better they can provide you with articles and advertisements that meet your informational needs.

BPA. For readers it stands for meaningful information. For advertisers it stands for meaningful readers. Business Publications Audit of Circulation, Inc. 360 Park Ave. So., New York, NY 10010.

We make sure you get what you pay for.

professional services

VIR JAMES P.C. CONSULTING ENGINEERS Applications and Field Engineering Computerized Frequency Surveys 3137 W. Kentucky Ave. – 80219 (303) 937-1900 DENVER, COLORADO Member AFCCE & NAB	STEIGER, HURRAY & ASSOCIATES INC. Broadcast Technical Consultants ANTENNA SYSTEM SPECIALISTS 6816 Westview Drive Cleveland, OH 44141 (216) 526-7187	EVANS ASSOCIATES CONSULTING TELECOMMUNICATIONS ENGINEERS AM-FM-TV-CATV-ITFS-LPTV SATELLITE 216 N. Green Bay Road Thiensville, Wisconsin 53092 Phone: (414) 242-6000 Member AFCCE
R. L. HOOVER Consulting Telecommunications Engineer 11704 Seven Locks Road Potomac, Maryland 20854 301-983-0054 Member AFCCE	ATLANTIC RESEARCH CORPORATION Jansky & Bailey Telecommunications Consulting Member AFCCE 5390 Cherokee Avenue Alexandria, Virginia 22314 (703) 642-4000	FCC DATA BASE Datawopid AM • FM • TV • LPTV • MDS • Tower Location/Height • Allocation Studies 1302 18th St., N.W. Suite 502 Washington, D.C. 20036 (202) 296-4790 800-368-5754
D. L. MARKLEY & Associates, Inc. CONSULTING ENGINEERS 206 North Bergan Peoria, Illinois 61604 (309) 673-7511 Member AFCCE	SULMAR SYSTEMS ENGINEERING PO BOX 530. BELMONT MASSACHUSETTS 02178 ELECTRONIC DESIGN CONSULTANTS IMAGE PROCESSING. DIGITAL VIDEO. MICROPROCESSORS (617) 862-6358 JOSEPH J. SULMAR	Radio Consulting Engineers RADIO CONSULTING ENGINEERS STATION DESIGN AND SERVICE ELECTRONIC PRODUCT DESIGN Edward A. Schober, P.E. 402 Tenth Avenue. Haddon Heights, NJ 08035 (609) 546-1841
RADIO ENGINEERING CO. CONSULTANTS NORWOOD J. PATTERSON BOX 420 SANTA YNEZ CA 93460 (805) 688-2333 Serving Broadcasters over 35 years	ENTERPRISE ENGINEERING P.C. Consulting Engineers F.W. Hannel P.E. P.O. Box 9001 Peoria, Illinois 61614 (309) 691-4155 Member AFCCE	SINCE 1952 MSI Tel. 201-627-7400 MICROWAVE SERVICES INTERNATIONAL, INC. SATELLITE AND TERRESTRIAL SYSTEMS CONSULTANTS • ENGINEERS • CONSTRUCTORS FREQUENCY COORDINATORS VICTOR J. NEXON, PE 266 W. MAIN ST. PRESIDENT DENVILLE, NJ 07834 MEMBER AFCCE
BROADCAST ENGINEERING SERVICE COMPANY TV-FM-AM Field Engineering – Emergency Maintenance – Turnkey Installation – System Design – Survey and Critique – Interim Maintenance or Chief Engineer B E S COMPANY 100 Star Trail, New Port Richey, Fia. 33553, 813-868-2989	SMITH and POWSTENKO Broadcasting and Telecommunications Consultants 2000 N. Street, N.W. Washington, D. C. 20036 (202) 293-7742	John Aalto, P.E. Consulting Engineer TELEVISION PRODUCTION AND POST PRODUCTION SYSTEMS (213) 664-9790 1755 North Dillon Street Los Angeles, CA 90026
Dr. Jeremy K. Raines, P.E. Consulting Electromagnetic Engineer Antennas, arrays, parasilics, top loading, guy wires, and reradiating obstacles analyzed using the method of moments. 13420 Cleveland Drive Potomac, Maryland 20850 (301) 279-2972 Member AFCCE	T & G OPTICS, INC. 71-01 INGRAM STREET FOREST HILLS, NY 11375 COMPLETE REPAIR SERVICE FOR COLOR TELEVISION CAMERA BEAMSPLITTER OPTICS, LENSES, COATINGS, MULTIPLEXER MIRRORS, FILTERS AND PROJECTORS: WRITE OR CALL GERALD PINCUS (212) 544-8156 twen- ty four hour service with pleasure.	BLAIR BENSON Engineering Consultant TV Systems Design and Operation 23 Park Lane Norwalk, CT 06854 203-838-9049
VIDEOCOM SATELLITE ASSOCIATES SATELLITE UPLINKING FROM <u>ANY</u> LOCATION 502 Sprague Street Dedham, MA 02026 Director of Telecommunications	SELLMEYER & KRAMER, INC. CONSULTING ENGINEERS J.S. Sellmeyer, P.E., S.M. Kramer, P.E. AM FM TV MDS ITFS LPTV CATV APPLICATIONS • FIELD ENGINEERING P.O. Box 841 Mckinney, TX 75069 (214) 542-2056	Consultants Television Motion Picture Theatrical Lighting • Rigging Facility Design • Programming 72 County Road • Tenafly, New Jersey 07670 201-567-6664
Why not run your business card here? Only \$50.00 per insertion. Frequency discounts available. Call 913/888-4664	Reconfirm your involvement in the broadcast industry! Renew your subscription today.	Use BE classified ads

ad index

ADC Magnetic Controls	49-52
ADC Magnetic Controls	C,113-114
A.F. Associates	.111,139
AKG Acoustics	96
Agfa-Gevaert	31
Alpha Audio	159
Amek of America	122
Amperex Electronic Corp	85
Ampex Corp	3,56-57
Ampex Corp Anderson Laboratories, Inc	38
Andrew Corp	45
Angenieux Corp. of America	78
Anton/Bauer, Inc	
Asaca/Shibasoku Corp.	
of America	64
Audio + Digital	
B & K Precision Dynascan	
Corp	0,115-116
Belar Electronic Labs	148
Bittree	162
Broadcast Video Systems	148
C.O.A.R.C	152
CSI Electronics Inc	
Caloway Engineering	
Calvert Electronics Inc	16
Canon USA Inc.	69
Celwave	
Cetec Antennas	
Cetec Vega	127
Circuit Research Labs, Inc.	12
Comex Systems	109
Comrey Corp	100
Comrex Corp.	
Comtech Antenna Corp.	90
Continental Electronics Mfg.	
Co.	107
Co	107
Control Concepts	.113-114
Control Concepts Crosspoint Latch Corp	. 113-114
Control Concepts Crosspoint Latch Corp Datatek Corp	.113-114 184 135
Control Concepts Crosspoint Latch Corp Datatek Corp Delta Electronics	.113-114 184 135 22
Control Concepts Crosspoint Latch Corp Datatek Corp Delta Electronics Dilor Industries	.113-114 184 135 22 167
Control Concepts Crosspoint Latch Corp Datatek Corp Delta Electronics Dilor Industries Dorrough Electronics	.113-114 184 135 22 167 43
Control Concepts Crosspoint Latch Corp Datatek Corp. Delta Electronics Dilor Industries Dorrough Electronics Dynair Electronics, Inc.	.113-114 134 135 22 167 43 81
Control Concepts Crosspoint Latch Corp. Datatek Corp. Dilat Electronics Dilor Industries Dorrough Electronics Dynair Electronics, Inc. ECD Industries Inc.	.113-114 135 22 167 43 81 156
Control Concepts Crosspoint Latch Corp. Datatek Corp. Dilat Electronics Dilor Industries Dorrough Electronics Dynair Electronics, Inc. ECD Industries Inc. EECO, Inc.	.113-114 184 135 22 167 43 81 156 124
Control Concepts Crosspoint Latch Corp Datatek Corp. Delta Electronics Dilor Industries Dorrough Electronics Dynair Electronics, Inc. ECD Industries Inc. EECO, Inc. EECV, Inc.	.113-114 184 135 22 167 43 81 156 124 33
Control Concepts Crosspoint Latch Corp Datatek Corp Delta Electronics Dilor Industries Dorrough Electronics Dynair Electronics, Inc ECD Industries Inc EECO, Inc EEV, Inc ESE	.113-114 184 135 22 167 43 156 124 33 175
Control Concepts Crosspoint Latch Corp Datatek Corp Delta Electronics Dilor Industries Dorrough Electronics Dynair Electronics Inc ECD Industries Inc EECO, Inc ESE ESE Eagle Hill Electronics	.113-114 184 135 22 167 43 81 156 124 33 175 168
Control Concepts Crosspoint Latch Corp Datatek Corp. Delta Electronics Dilor Industries Dorrough Electronics ECD Industries Inc. EECO, Inc. EEV, Inc. ESE Eagle Hill Electronics Eastman Kodak	.113-114 184 135 22 167 43 156 124 175 168 128-129
Control Concepts Crosspoint Latch Corp Datatek Corp Delta Electronics Dilor Industries Dorrough Electronics ECD Industries Inc ECO Industries Inc EECO, Inc ESE Eagle Hill Electronics Eastman Kodak Electrex	.113-114 135 22 167 43 81 156 124 33 175 168 128 168 29 90
Control Concepts Crosspoint Latch Corp Datatek Corp. Delta Electronics Dilor Industries Dorrough Electronics ECD Industries Inc. EECO, Inc. EECO, Inc. ESE Eagle Hill Electronics Eastman Kodak Electrex Electro Industries	.113-114 184 135 22 167 43 81 156 124 33 175 168 128 .128-129 90 .115-116
Control Concepts Crosspoint Latch Corp Datatek Corp Delta Electronics Dilor Industries Dorrough Electronics ECD Industries Inc EECO, Inc. EECO, Inc. ESE Eagle Hill Electronics Eastman Kodak Electrex Electro Industries Eventide, Inc.	.113-114 184 135 22 167 43 156 124 33 175 168 124
Control Concepts Crosspoint Latch Corp. Datatek Corp. Dila Electronics Dilor Industries Dynair Electronics, Inc. ECD Industries Inc. EECO, Inc. EEV, Inc. ESE Eagle Hill Electronics Eastman Kodak Electrex Electro Industries Eventide, Inc. Fidelipac Corp.	.113-114 184 135 22 167 43 156 124 33 175 168 128-129 90 115-116 48 431
Control Concepts Crosspoint Latch Corp. Datatek Corp. Dila Electronics Dilor Industries Dynair Electronics, Inc. ECD Industries Inc. EECO, Inc. EEV, Inc. ESE Eagle Hill Electronics Eastman Kodak Electrex Electro Industries Eventide, Inc. Fidelipac Corp.	.113-114 184 135 22 167 43 156 124 33 175 168 128-129 90 115-116 48 431
Control Concepts Crosspoint Latch Corp. Datatek Corp. Dila Electronics Dilor Industries Dynair Electronics, Inc. ECD Industries Inc. EECO, Inc. EEV, Inc. ESE Eagle Hill Electronics Eastman Kodak Electrex Electro Industries Eventide, Inc. Fidelipac Corp. Fuji Photo Film USA General Electric Video	.113-114 184 135 22 167 43 156 124 33 175 168 128-129 90 115-116 48 48 48 48 48
Control Concepts Crosspoint Latch Corp. Datatek Corp. Dila Electronics Dilor Industries Dynair Electronics, Inc. ECD Industries Inc. EECO, Inc. EEV, Inc. ESE Eagle Hill Electronics Eastman Kodak Electrex Electro Industries Eventide, Inc. Fidelipac Corp. Fuji Photo Film USA General Electric Video	.113-114 184 135 22 167 43 156 124 33 175 168 128-129 90 115-116 48 48 48 48 48
Control Concepts Crosspoint Latch Corp. Datatek Corp. Delta Electronics Dilor Industries Dynair Electronics, Inc. ECD Industries Inc. EECO, Inc. EECO, Inc. ESE Eagle Hill Electronics Eastman Kodak Electrex Electro Industries Eventide, Inc. Fidelipac Corp. Fuji Photo Film USA General Electric Video Gotham Audio Corp. Grass Valley Group, Inc.	.113-114 184 135 22 167 43 81 156 124 33 175 168 128-129 90 .115-116 48 131 155 75
Control Concepts Crosspoint Latch Corp. Datatek Corp. Delta Electronics Dilor Industries Dynair Electronics ECD Industries Inc. EECO, Inc. EECO, Inc. ESE Eagle Hill Electronics Eastman Kodak Electrex Electro Industries Eventide, Inc. Fidelipac Corp. Fuji Photo Film USA General Electric Video Grass Valley Group, Inc. Great American Market 148	.113-114 184 135 22 167 43 81 156 124 33 175 168 128 .128-129 90 .115-116 48 90 .115-116 48 31 75 7 3,153,162
Control Concepts Crosspoint Latch Corp Datatek Corp Delta Electronics Dilor Industries Dynair Electronics, Inc ECD Industries Inc EECO, Inc EECO, Inc ESE Eagle Hill Electronics Eastman Kodak Electre Electro Industries Eventide, Inc Fidelipac Corp Fuji Photo Film USA General Electric Video Grass Valley Group, Inc Great American Market Hannay Reels	.113-114 184 135 22 167 43 81 156 124 33 175 168 124 33 175 90 115-116 90 115-116 75 7 3,153,162 76
Control Concepts Crosspoint Latch Corp Datatek Corp Delta Electronics Dilor Industries Dynair Electronics, Inc ECD Industries Inc EECO, Inc EECO, Inc ESE Eagle Hill Electronics Eastman Kodak Electre Electro Industries Eventide, Inc Fidelipac Corp Fuji Photo Film USA General Electric Video Grass Valley Group, Inc Great American Market Hannay Reels	.113-114 184 135 22 167 43 81 156 124 33 175 168 124 33 175 90 115-116 90 115-116 75 7 3,153,162 76
Control Concepts Crosspoint Latch Corp. Datatek Corp. Delta Electronics Dilor Industries Dynair Electronics ECD Industries Inc. EECO, Inc. EECO, Inc. ESE Eagle Hill Electronics Eastman Kodak Electrex Electro Industries Eventide, Inc. Fidelipac Corp. Fuji Photo Film USA General Electric Video Grass Valley Group, Inc. Great American Market 148	.113-114 184 135 22 167 43 156 124 156 124
Control Concepts Crosspoint Latch Corp. Datatek Corp. Delta Electronics Dilor Industries Dynair Electronics, Inc. ECD Industries Inc. EECO, Inc. EECO, Inc. ESE Eagle Hill Electronics Eastman Kodak Electrex Electro Industries Eventide, Inc. Fidelipac Corp. Fuji Photo Film USA General Electric Video Gotham Audio Corp. Grass Valley Group, Inc. Great American Market Hannay Reels. Harris Corp. Hitachi Denshi America, Ltd.	.113-114 184 135 22 167 43 156 124 33 156 124 33 156 124 33 175 90 90 90 115-116 75 75 75 75 75 75 75 75
Control Concepts Crosspoint Latch Corp. Datatek Corp. Delta Electronics Dilor Industries Dynair Electronics, Inc. ECD Industries Inc. EECO, Inc. EECO, Inc. EEV, Inc. ESE Eagle Hill Electronics Eastman Kodak Electrex Electro Industries Eventide, Inc. Fidelipac Corp. Fuji Photo Film USA General Electric Video Gotham Audio Corp. Grass Valley Group, Inc. Great American Market Hannay Reels Hatnis Corp. Hitachi Denshi America, Ltd. Howe Audio Productions, Inc.	.113-114 184 135 22 167 43 156 124
Control Concepts Crosspoint Latch Corp. Datatek Corp. Delta Electronics Dilor Industries Dynair Electronics Inc. ECD Industries Inc. EECO, Inc. EEV, Inc. ESE Eagle Hill Electronics Eastman Kodak Electrex Electro Industries Eventide, Inc. Fidelipac Corp. Fuji Photo Film USA General Electric Video Gotham Audio Corp. Grass Valley Group, Inc. Great American Market Hannay Reels Harris Corp. Hitachi Denshi America, Ltd. Howe Audio Productions, Inc.	.113-114 184
Control Concepts Crosspoint Latch Corp. Datatek Corp. Delta Electronics Dilor Industries Dynair Electronics Inc. ECD Industries Inc. EECO, Inc. EEV, Inc. ESE Eagle Hill Electronics Eastman Kodak Electrex Electro Industries Eventide, Inc. Fidelipac Corp. Fuji Photo Film USA General Electric Video Gotham Audio Corp. Grass Valley Group, Inc. Great American Market Hannay Reels Harris Corp. Hitachi Denshi America, Ltd. Howe Audio Productions, Inc. IBC '84	.113-114 184
Control Concepts Crosspoint Latch Corp. Datatek Corp. Delta Electronics Dilor Industries Dynair Electronics ECD Industries Inc. EECO, Inc. EECO, Inc. EEV, Inc. ESE Eagle Hill Electronics Eastman Kodak Electrex Electro Industries Eventide, Inc. Fidelipac Corp. Fuji Photo Film USA General Electric Video Gotham Audio Corp. Grass Valley Group, Inc. Great American Market Hannay Reels. Harris Corp. Hitachi Denshi America, Ltd. Howe Audio Productions, inc. IBC '84. ICM Video Ikegami Electronics Inc.	.113-114 184 135 22 167 43 81 156 124 33 175 168 124 33 175 68 .128-129 90 .115-116 48 131 155 75 7 3,153,162 72-73 121 169 197
Control Concepts Crosspoint Latch Corp Datatek Corp Delta Electronics Dilor Industries Dynair Electronics Inc ECD Industries Inc EECO, Inc EECO, Inc ESE Eastman Kodak Electro Industries Electro Industries Eventide, Inc Fidelipac Corp Fuji Photo Film USA General Electric Video Grass Valley Group, Inc Great American Market Hannay Reels Harris Corp Hitachi Denshi America, Ltd Howe Audio Productions, Inc IBC '84 ISC '84 INC	$\begin{array}{c} .113 \cdot 114 \\135 \\22 \\167 \\43 \\81 \\156 \\124 \\33 \\175 \\168 \\124 \\33 \\175 \\90 \\ .115 \cdot 116 \\48 \\131 \\155 \\7 \\75 \\7 \\75 \\77 \\73 \\126 \\83,95 \\72 \cdot 73 \\14 \\121 \\169 \\27 \end{array}$
Control Concepts Crosspoint Latch Corp. Datatek Corp. Delta Electronics Dilor Industries Dynair Electronics ECD Industries Inc. EECO, Inc. EECO, Inc. EEV, Inc. ESE Eagle Hill Electronics Eastman Kodak Electrex Electro Industries Eventide, Inc. Fidelipac Corp. Fuji Photo Film USA General Electric Video Gotham Audio Corp. Grass Valley Group, Inc. Great American Market Hannay Reels. Harris Corp. Hitachi Denshi America, Ltd. Howe Audio Productions, inc. IBC '84. ICM Video Ikegami Electronics Inc.	.113-114 184

Larcan Communications	
Equipment Inc	133
Leader Instruments Corp	5,113-114
Leitch Video Ltd.	40.41
Lexicon, Inc.	
Logitek Electronic Systems, I	nc. 150
3M Professional Audio/Video	
MCI/Quantel	137
Magnasync/Moviola Corp	53
Magna Tech Electronics Co.,	
Inc	165
McCurdy Radio Industries Microprobe Electronics	98,IBC
Microtime, Inc.	123
Midwest Corp.	
Modular Audio Products	
R.K. Morrison	168
Moseley Associates, inc	103
NEC America, Inc.	62,63
Rupert Neve	
Nitty Gritty Record Care	
Opamp Labs	00
Otari Corp.	
PESA	
Pacific Recorders and	
Engineering	109
Panasonic Corp.	104-105
Penny & Giles Perrott Engineering	
Polyline Corp.	134
Potomac Instruments	
Precision Echo	138
Products International Inc	117-118
Q.E.I	143
Quad Eight/Westrex	145
RCA Camera Tube Marketing	
RTS Systems, Inc	
Savannah Luggage Works	148
Scientific-Atlanta	15
Sennheiser Electronics Corp.	
Shintron Electronics Co. Inc.	
Shure Brothers Inc	47,119-120
Shively Laboratories	
Sony Ćorp8-9,66 Standard Tape Laboratory, Inc	-67,125,147
Stanton Magnetics	80
Studer ReVox	65.149
Surcom Associates Inc	134
TTC/Ampro Scully	172
TTC/Wilkinson	151
Tascam div TEAC Corp	
Tektronix, Inc	18-19,20-21
Tentel Thomson-CSF Components .	163
Trompeter Electronics	117-118
Ultimatte Corp	
Utah Scientific, Inc	91
VSC Corp.	
Varian EIMAC	
Videobyte	04
Ward-Beck Systems Ltd	BC
Will-Burt Co./TMD Div.	74
Winsted Corp	156
Yamaha	101,102

Broadcast Engineering's "Help Wanted" ads are well-read. Call today to place your low-cost ad.

classified

Advertising rates in Classified Section are \$1.00 per word, each insertion, and must be accompanied by cash to insure publication. Each initial or abbreviation counts a full word.

Each initial or abbreviation counts a full word. Minimum classified charge, \$25.00.

For ads on which replies are sent to us for forwarding (blind ads), there is an additional charge of \$25.00 per insertion, to cover department number, processing of replies, and mailing costs.

of replies, and mailing costs. Classified columns are not open to advertising of any products regularly produced by manufacturers unless used and no longer owned by the manufacturer or distributor.

TRAINING

ELECTRONICS DEGREE by correspondence. Earn A.S.E.T., then B.S.E.T. Free catalog. Grantham College of Engineering, 2500 La Cienega, Los Angeles, California 90034. 7-82-tfn

FCC GENERAL RADIOTELEPHONE operators license through cassette recorded lessons at home plus one week seminar in Boston, Washington, Detroit or Philadelphia. Our twentieth year teaching FCC license courses. Bob Johnson Radio License Preparation, 1201 Ninth, Manhattan Beach, Calif. 90266, Telephone (213) 379-4461. 8-81-tfn

SERVICES

ONE STOP FOR ALL YOUR PROFESSIONAL AUDIO REQUIREMENTS. Bottom line oriented. F.T.C. Brewer Company, P.O. Box 8057, Pensacola, Florida 32506. 7-71-tf

HELIAX-STYROFLEX. Large stock – bargain prices – tested and certified. Write for price and stock lists. Sierra Western Electric, Box 23872, Oakland, Calif. 94623. Telephone (415) 832-3527. 1-73-tf

TRANSMITTER TUBES REPROCESSED – Save 40 to 50%, 3CX2500, 4CX5000, 4CX15000 and many others. Write for details. FREELAND PRODUCTS CO., Rt. 7, Box 628, Covington, LA 70433. (504) 893-1243. 6-79-tfn

RENTAL EQUIPMENT



MISCELLANEOUS FOR SALE

COPPER – Broadcasting's largest stock of strap, softdrawn wire, ground screen, flyscreen. All sizes. 317-962-8596. Ask for copper sales. 4-84-4t

EQUIPMENT FOR SALE

RCA TK-44 CAMERAS. Five complete chains with lenses, pedestals, consoles and monitoring equipment. Many spare accessories and cable. Take all five and a crane will be included. Contact Wendell Wyborny VP/CE, KRIV-TV, Houston, (713) 626-2610. 5-84-1t

WARD-BECK R1200 AUDIO CONSOLE. Brand newnever even unpacked! Includes 12 M490F stereo hilevel inputs, 3 M497 masters, 2 M495 monitor modules, 1 M479 dual auxiliary, cue amp, talkback amp, and power supply. Fully wired for module insert switchers and complete with all documentation. Present factory price \$17,095-asking \$14,500 and we ship. 202-686-2960. 5-84-1t

CHANNEL #40 RCA UHF FILTERPLEXER, Model MI-19086-F-40 for sale. Make offer. Contact Ben Miller, Director of Engineering, Trinity Broadcasting Network, P.O. Box "A", Santa Ana, CA 92711, (714) 822-2950... 5-84-2t

WE OVERSTOCKED on UHF loop antennas for promotion during our sign-on. Good quantity of UHF loop antennas for sale at our cost. Contact George Sandoval, (303) 831-8831. 5-84-31

EQUIPMENT FOR SALE (CONT.)

SHIVELY 6810FM 8-BAY ANTENNA, 90.1, new, \$4,000; new 240' guyed tower, \$4,900. (216) 493-7000, (216) 497-9000. 5-84-3t

SONY BVH-500A – 1" VTR with AC-500 power supply. Also, Ikegami HL-79A camera with accessories. Call (617) 738-0540. 5-84-1t

AMPEX VPR-2B MINT CONDITION, loaded console model with TBC-2B, Ast, Sync Head, Tektronix 528, 650A and 602 monitors. Machine has less than 1500 hours. All heads are new with less than 200 hrs. Machine retails new around \$80K, asking \$49,900.00, (615) 255-2792. 5-84-1t

IKEGAMI CAMERAS: HL-79A (4) with studio kits: Canon lens, 13x with 2x extenders (4); Triax adapter base stations (4), Make offer to: Tony Cuomo, 300 Rt. 17 N. Upper Saddle River New Jersey 07458. 5-84-1t

RCA TK-76C ENG CAMERAS. Very good condition. Four each. \$3800 each or less if you want two or more. Contact M. D. Smith, WAAY-TV, P.O. Box 2555, Huntsville, AL 205/533-3131. 5-84-1t

MICROTIME 2020 TBC – In box, with less than 100 hours use. Includes Drop-out-compensator option. \$4000. Call 804-253-0050. 5-84-1t

FOR SALE OR TRADE: 2 Otari MX505QXH4SH 10" reel to reel 4 channel taperecorders. \$1500/recorder. Call 303-753-0043 ask for Bob. 3-84-3t

WANTED TO BUY

WANTED: Pre-1923 radio equipment and tubes. August J. Link, Surcom Associates, 305 Wisconsin Ave., Oceanside, CA 92054, (619) 722-6162. 3-76-tf

HIGHEST PRICES PAID for 112 Phase Monitors and for clean, one kw or greater powered AM and FM Transmitters. All duty and transportation paid. Surplus Equipment Sales, 2 Thorncliffe Park Dr., Unit 28, Toronto, Canada M4H 1H2, 416-421-5631. 2-79-tfn

CAMERA CABLE, mini, for TK-44A. Also spares & remote panels. University of Akron, John Baker, (216) 375-7580. 5-84-1t

EMPLOYMENT SERVICES

WE PLACE **TV and Video Engineers** COAST TO COAST [All Levels, But Not Operators] ALL FEES PAID BY EMPLOYERS Phone/Resume *KEY SYSTEMS* Westminster Road Wilkes-Barre, PA 18702 Phone Alan Kornish at (717) 655-1458

HELP WANTED

OPERATING ENGINEERS wanted for fast growing 37th Market NBC Affiliate. Good benefits plus excellent southern location. Beach or mountains just two hours drive. 1-2 years experience as Tape Operator or Master Control Operator with General Class Lincense. Send resume and salary requirements to Director of Engineering, Durham Life Broadcasting Inc., P.O. Box 1511, Raleigh, NC 27602. 4-84-21

ALASKA BUSH PUBLIC BROADCAST TV & AM Station has an opening for a maintenance engineer. FCC General License and two years TV broadcast maintenance experience. Salary in the mid 20°s, DOE, housing option, great benefits. Contact Chief Engineer, KYUK, P.O. Box 468, Bethel, Alaska 99559, (907) 543-3131. EOE. Closing Date May 25th, 1984.

ASSISTANT CHIEF, TELEVISION ENGINEER

To maintain and operate state of the art TV studio and transmission equipment for a ITFS television broadcaster. Must be able to trouble shoot analog and digital to component level. Must know television production technique for both studio and remote. Please apply only if you have significant TV engineering experience. Starting salary \$27,000 or more depending upon experience. Excellent benefits including full health and dental, 22 days vacation, free tuition for self and spouse, etc. Please write immediately to Mr. Montgomery, Box 573, University of Cincinnati Medical Center, 231 Bethesda Avenue, Cincinnati, OH 45267.

5-84-1t

TV MAINTENANCE TECH/ENGINEER. Natural trouble shooter, good, fast digital/analog all round engineer. Good pay, low cost of living, exellent schools and clean air. Resume. J.R. Pearce, KPOM, Box 1867, Ft. Smith, AR 72902. 5-84-1t

NEW HAMPSHIRE PUBLIC TELEVISION – DIRECTOR OF ENGINEERING. New Hampshire Public Television seeks senior manager to overses \$815,000 budget, staff of 23, three transmitters (one VHF, two UHF), statewide microwave network, heavily utilized mobile unit and studio facilities. NHPTV is heavily involved in production and post-production for itself and outside clients. Requires demonstrated technical ability and a minimum of ten years broadcast experience and five years administrative and supervisory experience in commercial or non-commercial television. Director is responsible for all capital purchases, long term planning, grant applications, and will help design new studio facilities scheduled for completion in 1986. NHPTV is a growing organization which has just completed a \$2.2 million capital refurbishment with another planned in 1985-86. Headquarters are located in Durham, on the New Hampshire Seacoast, 65 miles north of Boston. Salary range: \$28,760-\$44,930 D.O.E. Send detailed resume to General Manager, NHPTV, Box 1100, Durham, NH 03824. Confidentiality will be honored. Deadline is April 23, 1984. AAVEOE.

Field Engineers

The Sony Broadcast Company, a world leader in professional broadcast television equipment, has highly visible opportunities in Los Angeles, Dallas, Atlanta, New York and Chicago for qualified engineers.

Successful candidates should have 5 years experience in television operations with emphasis on installing, maintaining and servicing a wide range of sophisticated microprocessor based broadcast equipment. A BSEE or equivalent experience is preferred.

Sony offers a competitive starting salary excellent benefits including matched savings, profit-sharing and dental plans.

For prompt consideration, send resume including preferred location and salary requirements to:

Dept. 609 Broadcast Engineering P.O. Box 12901 Overland Park, KS 66212

We are pleased to be an equal opportunity employer m/f/h/y



HELP WANTED (CONT.)

TELECINE MAINTENANCE ENGINEER needed to fill early evening shift. This unusual position requires a Rank Cintel maintenance background, basic design and fabrication experience. Excellent opportunity to participate in state of the art video projects. Reply to: Personnel Director, Image Transform, P.O. Box 7760, Burbank, CA 91505. 5-84-1t

TELECOMMUNICATIONS ENGINEER responsible for two video production facilities B.S. degree program. Small state college (1,000 students), beautiful northeastern Vermont. Additional responsibilities: Chief Engineer 3,000 watt FM stereo radio station; limited teaching duties. Qualifications: FCC 1st Class or General License, extensive experience "hands-on" maintenance ½" and ¾" video format, 3-tube broadcast quality video cameras, microwave systems, radio production/broadcast equipment. Bachelor's electrical engineering or equivalent. College-level teaching experience. Salary range \$16,000-20,000 for Coordinator II, Grade II, exempt position. Send letter application, resume, letters reference by May 28, 1984: Perry Viles, Dean of Academic Affairs, Lyndon State College, Lyndonville, VT 05851. EOE. 5-84-1t

MAINTENANCE ENGINEER. UHF-TV and production facility. Experience in all tape formats, cameras and other related equipment. Send resume to Christian Communications of Chicagoland, WCFC-TV, One North Wacker Drive, Chicago, IL 60606. E.O.E. 5-84-1t



ASSISTANT CHIEF ENGINEER. UHF-TV and production facility. Well-qualified in all areas of maintenance and administration. Willing to make facility tops in Christian broadcasting. Send resume to Christian Communications of Chicagoland, WCFC-TV, One North Wacker Drive, Chicago, IL 60606 E.O.E. 5-84-1t

BROADCAST MAINTENANCE ENGINEER for TV, AM, FM and production facility. Experience in the installation, maintenance and repair of the following is required: All broadcast format videotape recorders; Broadcast switching and terminal equipment; Digitally controlled studio cameras; and Digital video processing equipment. A thorough knowledge of digital logic is required. Also desirable are SBE certification, an FCC license and AM, FM and TV Transmitter maintenance experience. Area is a hunting and fishing paradise, just 30 miles from the beaches of the Gulf of Mexico. EOE. Send resume to Personnel Department, Tichenor Media System, Inc., P.O. Box 711, Harlingen, TX 78550. 5-84-1t

MAINTENANCE ENGINEER. Experience and general class license required. RCA equipment. WTVX-TV, P.O. Box 3434, Fort Pierce, Florida 33454. 5-84-1t

PASADENA CITY COLLEGE needs a Television Electronics Technician. Maintain and repair television radio and other audio equipment. Attractive benefits. Beginning salary range: \$1,745 to \$1,924 per month. Final date to file District application: May 1, 1984. Pasadena City College, 1570 E. Colorado Blvd., (818) 758-7388. EOE/AA. 5-84-1t VIDEOTAPE OPERATORS. The Christian Broadcasting Network, Inc., an evangelical Christian ministry, has immediate openings for Videotape Operators. Applicants must have at least four years experience as a videotape operator and a strong technical background including a thorough knowiedge of the television signal and its relationship to videotape. Current experience in 1", 2" and ¼" formats, including machine-to-machine editing, film-totape transfers and standards conversion is desired. If you feel led and want to serve, send resume in confidence to: Personnel Specialist, The Christian Broadcasting Network, Inc., CBN Center - Personnel Dept., Virginia Beach, VA 23463. CBN is an Equal Opportunity Employer. 5-84-1t

VIDEOTAPE EDITORS: The Christian Broadcasting Network, Inc., an evangelical Christian ministry, has immediate openings for Videotape Editors. Applicants must have at least four years experience in computer editing with overall experience as a senior operator or supervisor. A strong technical background, including a thorough knowledge of the television signal and its relationship to videotape, is necessary. Current experience in CMX 340, Convergence 103 & 104 systems desired. If you feel led and want to serve, send resume in confidence to: Personnel Specialist, The Christian Broadcasting Network, Inc., CBN Center – Personnel Dept., Virginia Beach, VA 24363. CBN is an Equal Opportunity Emplyer. 5-84-1t

MAINTENANCE ENGINEER – Catholic satellite network, located in Sun Belt. Broadcast experience and FCC license essential. Responsibilities include maintenance of TK-46 cameras, RCA 2" and 1" VTR's, Vital switching. Salary commensurate with qualifications. Send resume to Matt Scalici, EWTN, 5817 Old Leeds Road, Birmingham, AL 35210. 5-84-1t

TELEVISION ELECTRONICS TECHNICIAN: Two positions available immediately in college television facilities. Perform Video/Audio electronic maintenance and repair; operation of cable, studio and remote equipment. Minimum requirements: Two years of college or technical training in electronics or the equivalent; and, two years of job experience in corporate, cable or broadcast television. Salary range: \$21,000-\$23,000, plus excellent fringe benefits. Send letter of application and resume to: Mr. James Breault, Department of Telecommunications, Ferris State College, Big Rapids, MI 49307. Equal Opportunity Employer. 5-84-1t

FM STATION ENGINEER for 100kw FM stereo with STL. KPLZ, Seattle. Immediate opening, full-charge, hands-on engineer. Self-starter, 1st/general license, references. Top pay and benefits. Contact Clark at (206) 223-5703. 5-84-1t

MAINTENANCE TECHNICIAN – KBVO-TV, AUSTIN, TEXAS has career opportunity for quality oriented UHF maintenance technician. Excellent benefits and compensation with quality independent operation in the beautiful Central Texas Hill Country. Send resume to: Ernie Hartt C.E., KBVO-TV, P.O. Drawer 2728, Austin, Texas 78768, (512) 835-0042. E.O.E. 5-84-1t

TELEVISION MAINTENANCE ENGINEERS WTBS CNN

The leading news and sports satellite communications network has career opportunities for broadcast maintenance engineers. Openings are now available in Atlanta for engineers experienced in studio and ENG equipment maintenance. Turner Broadcasting System offers an excellent benefit and compensation program. Interested maintenance engineers may call (404) 827-1638 between 9 A.M. and 5 P.M., Eastern Time, Monday-Friday, or send resume in complete confidence to: TURNER BROADCASTING SYSTEM, INC 1050 Techwood Drive Atlanta, Georgia 30318

Attn: Jim Brown, Corporate Engineering TBS is an equal opportunity employer

TECHNICAL SUPERVISOR

A leader in the videocassette field is seeking a hands-on professional who can supervise the maintenance of video equipment. Position requires experience with Beta, VHS, U-Matic cassette formats and "state-of-the-art" Master playback VTR's.

This is an outstanding opportunity to move into a supervisory role and expand your potential in communications, motivation, judgement and analytical interpretation.

If you are ready to accept the challenge this position offers...send resume indicating current salary to:

Broadcast Engineering Dept. 608 P.O. Box 12901, Overland Park, KS 66212 Equal Opportunity Employer M/F

PROJECTS ENGINEER

Large international broadcasting corporation headquartered in Munich seeks applicant with BSEE degree and five years minimum experience. Must have a thorough understanding of broadcasting techniques. Knowledge of German language is desirable, though not absolutely necessary.

Duties include the development of complex electronic equipment for use in studios, master control, and ancillary office systems; evaluation of commercial technical equipment for integration into existing systems, and development of interface equipment or modifications; supervision of development, installation, and maintenance technicians. Must have background experience in audio, R.F., digital, and mechanical packaging techniques, as well as project planning and management.

Good remuneration, furnished housing, pension, vacation, and other fringe benefits are provided. U.S. citizenship required. Candidates should submit resume (no phone inquiries please) in confidence with salary requirement to: Personnel Dept., **RADIO FREE EUROPE/RADIO LIBERTY INC.,** 1201 Connecticut Avenue N.W., Washington, D.C. 20036

calendarı

May 19

Organized and sponsored by the Hollywood Section of the Society of Motion Picture and Television Engineers (SMPTE), an all-day tutorial seminar on audio aspects of post-production will be held at Paramount Studios, Glen Glenn Sound and Warner Hollywood Studios. It will cover technological advances in audio monitoring and digital recording techniques as they affect film and videotape post-production.

Seminar participants will attend lectures and live demonstrations by Hollywood's top audio engineers and technicians. Registration fees (including lunch, parking and transportation to all studio facilities) are \$35 for SMPTE members and \$45 for non-members. For more information, contact Jack Spring, c/o Eastman Kodak, 6706 Santa Monica Blvd., Hollywood, CA 90038–213-464-6131; or Howard La Zare, c/o Consolidated Film Industries, 959 N. Seward St., Hollywood, CA 90038– 213-462-3161.

May 23-25

The Eighth Annual Conference on Teleconferencing and Interactive Media will be held in Madison, WI. The program will report on the current status of and trends in teleconferencing, computer conferencing, videotex and other interactive systems. For more information, call 608-262-2569.

May

L. Matthew Miller Associates of New York will offer evening classes on basic video techniques and the use of video equipment. These include "The Basic Elements of Video"; "The Fundamentals of Video Production," which includes the proper use of cameras; and "Measuring Video," which covers waveform monitors and other instruments. For more information, contact Maia Nero at 212-741-8011.

July 17-19

The Fourth Annual WOSU Broadcast Engineering Conference will be held at the Fawcett Center for Tomorrow in Columbus, OH. Leading broadcast engineers and experts will present about 20 papers covering such topics as AM, FM, television, ITFS/MDS, LPTV, satellites, microwaves, maintenance and antenna systems. A joint SBE meeting, open to all registrants, will be held the evening of July 17.


This year a bound set of conference papers will be included in the registration fee of \$115, if received before June 1, and \$125 after that date. The fee includes seven meals and all coffee breaks. For more information, contact John H. Battison, director of engineering, WOSU Stations, 2400 Olentangy River Road, Columbus, OH 43210.

Sept. 16-19

The National Association of Broadcasters has canceled its annual Radio Programming Conference (scheduled for August in Atlanta) and will join the National Radio Broadcasters Association for the Radio Convention and Programming Conference in Los Angeles. Details are forthcoming.

EDITOR CONTROLLABLE PRODUCTION SWITCHER

32 PATTERNS • VARIABLE BORDERS • SOFT EDGE RGB CHROMA KEYER • DOWNSTREAM KEYER BLANKING PROCESSOR • AUTOMATIC FADER



OPTIONS: Genlock, Second Chroma Keyer

Full editor control with serial access is available with the plug compatible 7209. The 7209 is a microprocessor driven controller with bidirectional serial communication capability, (high speed recall and write). The "smart interface" option has several serial ports, and can communicate in all three standard Crosspoint Latch protocols. Options for the 6109 include, 99 sequence storage, battery back-up, printer output, very powerful human engineered editor interfaces.

6109 \$5,995. Basic 7209 \$3,000.

95 PROGRESS STREET • UNION, NJ 07083 (201) 688-1510 • TELEX 181160

6109

PERSONAL COMPUTER QUESTIONNAIRE

Broadcast Engineering is interested in learning the extent of personal computer (PC) use in broadcast and production facilities. Your responses will be summarized in a future issue of **BE**.

A. Present PC users:	9. How are you using the system?
 Is the computer owned Personally By the station What brand(s)/model(s)? 	 Payroll Inventory Transmitter records Equipment logging Production testing
2. what brand(s/model(s):	□ Automation titles □ Graphics □ Engineering □ Games
3. How many bytes of usable memory?	calculations Other:
4. Do you	10. Can the system interface \Box or is it interfaced \Box
Program it Use purchased software	to the station business or automation system?
5. If purchased software, for what functions?	11. Is more than one PC in use at the station? □ Yes □ No
6. Programming language?	B. Future PC users:
□ BASIC □ CP/M □ FORTH □ FORTRAN	12. If you are planning a PC purchase soon, what brands
ASSEMBLER Machine language Other:	are being considered?
7. Mass storage type?	13. Please indicate planned use in (9) above:
□ Cassette tape □ Disk	
Multidisk D Bubble memory	
8. Printer type?	Title:
Dot-matrix Letter quality Tractor-feed	Call letters (optional): THANK YOU!
BROADCAST	20 TV Station 30 Teleproduction Facility 21 AM Station 31 Microwave Relay Station or Satellite 22 FM Station Company 23 AM Station 20
1 IMPORTANT Do you wish to receive/continue to receive BROADCAST ENGINEERING FREE?	21 🖾 AM Station 31 🛄 Microwave, Relay Station or Sate lite
I IMPORTANT Do you wish to receive/continue to receive BROADCAST ENGINEERING FREE?	21 □ AM Station 31 □ Microwave Relay Station or Satellite 22 □ FM Station Company 23 □ AM & FM Station 32 □ Government 24 □ TV & AM Station 33 □ Consultant rEngineering or 24 □ TV & FM Station 33 □ Consultant rEngineering or 25 □ TV & FM Station 34 □ Dealer 26 □ TV AM & FM Station 34 □ Dealer 27 □ CATV Facility 28 □ Non-Broadcast TV including Glose Circuit TV including Glose Circuit TV including □ 28 □ Non-Broadcast TV including Glose Circuit TV including Glose Circuit TV including □ (Please specify) 31 If you checked 20 through 26 above, which of the following best describes your over-the-a station Community A Commercial C □ Religious E □
IMPORTANT Do you wish to receive/continue to receive BROADCAST ENGINEERING FREE? VPS No	21 □ AM Station 31 □ Microwave Relay Station or Satellite 22 □ FM Station Company 23 □ AM & FM Station 32 □ Government 24 □ TV & AM Station 33 □ Consultant (Engineering or 25 □ TV & FM Station 34 □ Dealer 26 □ TV AM & FM Station 34 □ Dealer 27 □ CATV Facility 28 □ Non-Broadcast TV including 28 □ Non-Broadcast TV including Other 29 □ Check of Q through 26 above, which of the following best describes your over-the-a station Check only one) A □ Commercial C □ Religious B □ Educational D □ Campus Low Frequency 4 □ Check the category that best describes your tifle (Check only one)
CONCERTING FREE? 1 IMPORTANT Do you wish to receive/continue to receive BROADCAST ENGINEERING FREE? 1 Ves No Your signature is required Date Please print or type: Name No	21 □ AM Station 31 □ Microwave Relay Station or Satellite 22 □ FM Station Company 23 □ AM & FM Station 32 □ Government 24 □ TV & AM Station 33 □ Consultant (Engineering or Management) 26 □ TV & FM Station 34 □ Dealer Distributor or Manufacturer 27 □ CATV Facility 28 □ Non-Broadcast TV including Close Circuit TV (CCTV) Other 28 □ Von-Broadcast TV including Close Circuit TV (CCTV) (Please specify) 31 If you checked 20 through 26 above, which of the following best describes your over-the-a station (Check only one) A □ Community B □ Educational A □ Commercial C □ Religious E □ Community President General Manager other than in charge of Engineering or Station Operation
CONCERTING FREE? Yes No Yes No Your signature is required Date Please print or type: Name Trie	21 □ AM Station 31 □ Microwave Relay Station or Satellite 22 □ FM Station Company 23 □ AM & FM Station 32 □ Government 24 □ TV & AM Station 33 □ Consultant (Engineering or Management) 25 □ TV & FM Station 34 □ Dealer Distributor or Manufacturer 26 □ TV AM & FM Station 34 □ Dealer Distributor or Manufacturer 27 □ CATV Facility 28 □ Von-Broadcast TV including Closeo Circuit TV including 0 ther
CONCERTING FREE 1 IMPORTANT Do you wish to receive/continue to receive BROADCAST ENGINEERING FREE? 1 Yes No Your signature is required Date Please print or type: No Name	21 □ AM Station 31 □ Microwave Relay Station or Satellite 22 □ FM Station Company 23 □ AM & FM Station 32 □ Government 24 □ TV & AM Station 33 □ Consultant (Engineering or Management) 25 □ TV & FM Station 34 □ Dealer Distributor or Manufacturer 26 □ TV AM & FM Station 34 □ Dealer Distributor or Manufacturer 27 □ CATV Facility 28 □ Von-Broadcast TV including Gloseo Circuit TV iCCTV) (Please specify) 31 If you checked 20 through 26 above, which of the following best describes your over-the-a station (Check only one) A □ Commercial C □ Religious A □ Commercial C □ Campus Low Frequency F □ Community B □ Educational D □ Campus Low Frequency F □ Munic pally Owned 4 Check the category that best describes your of ther than in charge of Engineering or Station Oberation Management and other Corporate and Financial Officials B □ Technical Manager or ther than in charge of Engineering or Station Oberation Management and other Corporate and Financial Officials B □ Technical Management & Engineering – Technical Director or Manager. Chief Engineer Other Engineering or Technical Titles C □ Operations & Station Manager Production & Programming – VP Operations Operation Manager Director
CONCERNING 1 IMPORTANT Do you wish to receive/continue to receive BROADCAST ENGINEERING FREE? 1 Important Do you wish to receive/continue to receive BROADCAST ENGINEERING FREE? 1 Important Do you wish to receive/continue to receive BROADCAST ENGINEERING FREE? 1 Important Do you wish to receive/continue to receive BROADCAST ENGINEERING FREE? 1 Important Do you wish to receive/continue to receive BROADCAST ENGINEERING FREE? 1 Important Do you wish to receive/continue to receive BROADCAST ENGINEERING FREE? 1 Important Street or too	21 □ AM Station 31 □ Microwave Relay Station or Satellite 22 □ FM Station 31 □ Company 23 □ AM & FM Station 32 □ Consultant rEngineering or 24 □ TV & AM Station 33 □ Consultant rEngineering or 25 □ TV & FM Station 34 □ Dealer Distributor or Manufacturer 26 □ TV AM & FM Station 34 □ Dealer Distributor or Manufacturer 27 □ CATV Facility 28 □ Non-Broadcast TV including □ Dealer 28 □ Von-Broadcast TV including □ Dealer 0ther
CONCERTING FREE 1 IMPORTANT Do you wish to receive/continue to receive BROADCAST ENGINEERING FREE? 1 Important to you wish to receive/continue to receive BROADCAST ENGINEERING FREE? 1 Important to you wish to receive/continue to receive BROADCAST ENGINEERING FREE? 1 Important to required 2000 Date Please print or type: Date Name	21 □ AM Station 31 □ Microwave Relay Station or Satellite 22 □ FM Station 31 □ Company 23 □ AM & FM Station 32 □ Consultant (Engineering or Management) 24 □ TV & AM Station 33 □ Consultant (Engineering or Management) 25 □ TV & FM Station 34 □ Dealer Distributor or Manutacturer 27 □ CATV Facility 28 □ Von-Broadcast TV including Closeo Circuit TV including 0 ther
CONCERTING FREE 1 IMPORTANT Do you wish to receive/continue to receive BROADCAST ENGINEERING FREE? 1 Important to you wish to receive/continue to receive BROADCAST ENGINEERING FREE? 1 Important to you wish to receive/continue to receive BROADCAST ENGINEERING FREE? 1 Important to required 2000 Date Please print or type: Date Name	21 AM Station 31 Microwave Relay Station or Satellite 22 FM Station 32 Company 23 AM & FM Station 32 Consultant rEngineering or 24 TV & AM Station 33 Consultant rEngineering or 25 TV & FM Station 34 Dealer Distributor or Manufacturer 26 TV & FM Station 34 Dealer Distributor or Manufacturer 27 CATV Facility 28 Non-Broadcast TV including Other
Characteristic Description 1 IMPORTANT Do you wish to receive/continue to receive BROADCAST ENGINEERING FREE? 1 Important Do you wish to receive/continue to receive BROADCAST ENGINEERING FREE? 1 Important Do you wish to receive/continue to receive BROADCAST ENGINEERING FREE? 1 Important Do you wish to receive/continue to receive BROADCAST ENGINEERING FREE? 1 Important Do you wish to receive/continue to receive BROADCAST ENGINEERING FREE? Your signature is required Date Please print or type: Date Name	21 AM Station 31 Microwave Relay Station or Satellite: 22 FM Station 32 Company 23 AM & FM Station 32 Consultant (Engineering or Management) 24 TV & FM Station 33 Consultant (Engineering or Management) 25 TV & FM Station 34 Dealer Distributor or Manufacturer 26 TV & FM Station 34 Dealer Distributor or Manufacturer 27 CATV Facility 0 ther

READER SERVICE CARD For issue of May 1984 – Use until September 1, 1984

www.americanradiohistorv.com



P.O. Box 12901 Overland Park, KS 66212

TV Editor

PLACE FIRST CLASS POSTAGE HERE

Which one advertisement in this issue was of most interest to you?

Advertiser's Name _____ Circle No. _____

Comments on this issue:



P.O. Box 12902 Overland Park, KS 66212-9981

After that date please contact manufacturer direct.	2 Please check the ONE type of facility or operation that best describes your business classification: 19 □ Low power TV station 29 □ Recording Studio 00 □ TV facility or operation 29 □ Recording Studio
PDOGDCGCT	20 TV Station 30 Teleproduction Facility 21 AM Station 31 Microwave Relay Station or Satellite
BROADCAST	22 E FM Station Company
engineering	24 🗇 TV & AM Station 33 🖂 Consultant (Engineering or
1. IMPORTANT. Do you wish to receive/continue to receive BROADCAST ENGINEERING FREE?	25 □ TV & rM Station Management) 26 □ TV AM & FM Station 34 □ Dealer Distributor or Manufacturer 27 □ CATV Facility
🗆 Yes 🔲 No	28 [™]) Non-Broadcast TV including □ Other Closed Circuit TV (CCTV) (Please specify)
	3 If you checked 20 through 26 above, which of the following best describes your over-the-air
Your signature is required Date	station: (Check only one) A (C Commercial C C) Religious E (C Community P) C (C) Religious E (C Community) P) C (C) Religious (C) C C C Religious (C) C C C C C C C C C C C C C C C C C C
Please print or type:	B □ Educational D □ Campus Low Frequency F □ Municipally Owned Check the category that best describes your title (Check only one)
Name	A Company Management – Chairman of the Board President Owner Partner Director Vice President General Manager (other than in charge of Engineering or Station Operation)
Title	Management) and other Corporate and Financial Officials B 1. Technical Management & Engineering – Technical Director or Manager. Chief Engineer
Organization or firm	Other Engineering or Technical Titles C C Operations & Station Management/Production & Programming – VP Operations Operation Manager/Director Station Manager Production Manager Program Manager News
Street or box.	Director and other Operations Titles
City State Zip	5 IMPORTANT: Check the statement that best describes your role in the purchase of major communication equipment components and accessories
Phone ()	Make final decision to buy a specific make or model Recommend make or model to be purchased
SAVE TIME: Use peel off address label for faster service.	Have no part in specifying or buying
SEND ME MORE INFORMATION about products or services I have circled	
1 2 3 4 5 6 7 8 9 10 11 12 13 14 15 16 17 18 19 20 33 34 35 36 37 38 39 40 41 42 43 44 45 46 47 48 49 50 51 52	53 54 55 56 57 58 59 60 61 62 63 64 FOR
65 66 67 68 69 70 71 72 73 74 75 76 77 78 79 80 81 82 83 84 97 98 99 100 101 102 103 104 105 106 107 108 109 110 111 112 113 114 115 116	117 118 119 120 121 122 123 124 125 126 127 128 FASTEP
129 130 131 132 133 134 135 136 137 138 139 140 141 142 143 144 145 146 147 148 161 162 163 164 165 166 167 168 169 170 171 172 173 174 175 176 177 178 179 180 193 194 195 196 197 198 199 200 201 202 203 204 205 206 207 208 209 210 211 212	181 182 183 184 185 186 187 188 189 190 191 192
257 258 259 260 261 262 263 264 265 266 267 268 269 270 271 272 273 274 275 276	245 246 247 248 249 250 251 252 253 254 255 256
289 290 291 292 293 294 295 296 297 298 299 300 301 302 303 304 305 306 307 308 321 322 323 324 325 326 327 328 329 330 331 332 333 334 335 336 337 338 339 340	309 310 311 312 313 314 315 316 317 318 319 320 I nave an immediate in-
353 354 355 356 357 358 359 360 361 362 363 364 365 366 367 368 369 370 371 372 385 386 387 388 389 390 391 392 393 394 395 396 397 398 399 400 401 402 403 404	373 374 375 376 377 378 379 380 381 382 383 384 dicated here. Please
417 418 419 420 421 422 423 424 425 426 427 428 429 430 431 432 433 434 435 436 449 450 451 452 453 454 455 456 457 458 459 460 461 462 463 464 465 466 467 468	i 437 438 439 440 441 442 443 444 445 446 447 448
481 482 483 484 485 486 487 488 489 490 491 492 493 494 495 496 497 498 499 500 513 514 515 516 517 518 519 520 521 522 523 524 525 526 527 528 529 530 531 532	
545 546 547 548 549 550 551 552 553 554 555 556 557 558 559 560 561 562 563 564 577 578 579 580 581 582 583 584 585 586 587 588 589 590 591 592 593 594 595 596	
RS	
After that date please contact manufacturer direct.	2 Please check the ONE type of facility or operation that best describes your business classification
After that date please contact manufacturer direct.	Please check the ONE type of facility or operation that best describes your business classification 19 □ Low power TV station 29 □ Recording Studio 20 □ TV Station 30 □ Teleproduction Facility 21 □ AM Station 31 □ Microwave Relay Station or Satellite
After that date please contact manufacturer direct.	Please check the ONE type of facility or operation that best describes your business classification 19 Low power TV station 29 Recording Studio 20 TV Station 30 Teleproduction Facility 21 AM Station 31 Microwave Relay Station or Satellite 22 FM Station 32 Government
After that date please contact manufacturer direct.	Please check the ONE type of facility or operation that best describes your business classification 19 □ Low power TV station 29 □ Recording Studio 20 □ TV Station 30 □ Teleproduction Facility 21 □ AM Station 31 □ Microwave Relay Station or Satellite 22 □ FM Station 32 □ Government 23 □ AM & FM Station 32 □ Government 24 □ TV & AM Station 33 □ Consulant (Engineering or 25 □ TV & FM Station Maragement)
After that date please contact manufacturer direct. BROBACAST encircles and a second	2 Please check the ONE type of facility or operation that best describes your business classification 19 □ Low power TV station 29 □ Recording Studio 20 □ TV Station 30 □ Teleproduction Facility 21 □ AM Station 31 □ Microwave Relay Station or Satellite 22 □ FM Station 32 □ Government 23 □ AM & FM Station 32 □ Government 24 □ TV & AM Station 33 □ Consultant (Engineering or Management) 25 □ TV & FM Station 34 □ Dealer Distributor or Manufacturer 27 □ CATV Facility 34 □ Dealer Distributor or Manufacturer
After that date please contact manufacturer direct. BROADCAST® ENGINEERING	2 Please check the DNE type of facility or operation that best describes your business classification 19 Low power TV station 29 Recording Studio 20 TV Station 30 Teleproduction Facility 21 AM Station 31 Microwave Relay Station or Satellite 22 FM Station 32 Government 23 FM S FM Station 32 Government 24 TV & AM Station 33 Consultant (Engineering or 25 TV & FM Station 34 Deater Distributor or Manufacturer 26 TV Am & FM Station 34 Deater Distributor or Manufacturer 26 TV Am & FM Station 34 Deater Distributor or Manufacturer 27 CATV Facility Other (Please specify)
After that date please contact manufacturer direct. BROBACAST encircles and a second	2 Please check the ONE type of facility or operation that best describes your business classification 19 Low power TV station 29 Recording Studio 20 TV Station 30 Teleproduction Facility 21 AM Station 31 Microwave Relay Station or Satellite 22 FM Station 32 Government 23 AM & FM Station 32 Government 24 TV & AM Station 33 Consultant (Engineering or Management) 25 TV & FM Station 34 Dealer Distributor or Manufacturer 27 CATV Facility 0 Other Closed Grout TV (CCTV) (Please specify) 3 If you checked 20 through 26 above, which of the following best describes your over-the-air station (Check only one) 1 Isolation 1
After that date please contact manufacturer direct. BROBACASSER CCCCCCCCCCCCCCCCCCCCCCCCCCCCCCCCCCC	2 Please check the ONE type of facility or operation that best describes your business classification 19 Low power TV station 29 Recording Studio 20 TV Station 30 Teleproduction Facility 21 AM Station 31 Microwave Relay Station or Satellite 22 FM Station 32 Government 23 AM & FM Station 32 Government 24 TV & AM Station 33 Consultant (Engineering or 25 TV & AM Station 34 Dealer Distributor or Manufacturer 26 TV A & FM Station 34 Dealer Distributor or Manufacturer 27 CATV Facility 34 Dealer Distributor or Manufacturer 28 Non-Broadcast TV including Closed Circuit TV (CCTV) Other (Please specify) 3 If you checked 20 through 26 above, which of the following best describes your over-the-air 26
After that date please contact manufacturer direct. BROBABABABABABABABABABABABABABABABABABAB	2 Please check the ONE type of facility or operation that best describes your business classification 19 Low power TV station 29 Recording Studio 20 TV Station 30 Teleproduction Facility 21 AM Station 31 Microwave Relay Station or Satellite 22 FM Station 32 Government 23 AM & FM Station 32 Government 24 TV & AM Station 33 Consultant (Engineering or Management) 25 TV & AM Station 34 Dealer Distributor or Manufacturer 27 CATV Facility 28 Non-Broadcast TV including Closed Circuit TV (CCTV) Other 28 I. Non-Broadcast TV including Closed Circuit TV (CCTV) Other Community 3 Tour Analy 26 Dealer Distributor or ver-the-air station Commercial C Religious E Community 3 Commercial D Campus Low Frequency F Municipality Owned 4 Check the category that best describes your title (Check only one) A Commounity D Campus Low Frequency F
After that date please contact manufacturer direct. BROBACASSER CONSTRAINT Do you wish to receive/continue to receive BROADCAST ENGINEERING FREE? Yes No Your signature is required Date Please print or type: Name	2 Please check the ONE type of facility or operation that best describes your business classification 19 Low power TV station 29 Recording Studio 20 TV Station 30 Teleproduction Facility 21 AM Station 31 Microwave. Relay Station or Satellite 22 FM Station 32 Government 23 AM & FM Station 32 Government 24 TV & AM Station 33 Consultant (Engineering or 25 TV & AM Station 34 Dealer Distributor or Manufacturer 26 TV A M & FM Station 34 Dealer Distributor or Manufacturer 27 CATV Facility 34 Dealer Distributor or Manufacturer 28 Non-Broadcast TV including Closed Circuit TV (CCTV) Other (Please specify) 3 If you checked 20 through 26 above, which of the following best describes your over-the-air station (Check only one) A Commercial C Religious E Community B Educational D Campus Low Frequency F Municribally Owned 4 <td< td=""></td<>
After that date please contact manufacturer direct. BROBACASSESSESSESSESSESSESSESSESSESSESSESSESSE	2 Please check the ONE type of facility or operation that best describes your business classification 19 Low power TV station 29 Recording Studio 20 TV Station 30 Teleproduction Facility 21 AM Station 31 Microwave Relay Station or Satellite 22 FM Station 32 Government 23 FM Station 32 Government 24 TV & AM Station 33 Consultant (Engineering or Management) 26 TV & AM & FM Station 34 Dealer Distributor or Manufacturer 27 CATV Facility 28 Non-Broadcast TV including Other (Please specify) 3 If you checked 20 through 26 above, which of the following best describes your over-the-air station (Check only one) A Community A Commercial C Religious E Community B<
After that date please contact manufacturer direct. BROBACASSESSESSESSESSESSESSESSESSESSESSESSESSE	2 Please check the ONE type of facility or operation that best describes your business classification 19 Low power TV station 29 Recording Studio 20 TV Station 30 Teleproduction Facility 21 AM Station 31 Microwave Relay Station or Satellite 22 FM Station 32 Government 23 AM & FM Station 32 Government 24 TV & AM Station 33 Consultant (Engineering or Management) 25 TV & AM Station 34 Dealer Distributor or Manufacturer 27 CATV Facility 34 Dealer Distributor or Manufacturer 27 CATV Facility 01ther Closed Circuit TV (CCTV) (Please specify) 3 H you checked 20 through 25 above, which of the following best describes your over-the-air station (Check only one) A Commercial C Religious E Community B Educational D Campus Low Frequency F Municipality Owned 4 Check the category that best describes your the Board President Owner Partner Director Vice President General Manager (other than in charge of Engineering or Station Operation
After that date please contact manufacturer direct. BROBACASSACE CONTROL CONTR	2 Please check the ONE type of facility or operation that best describes your business classification 19 Low power TV station 29 Recording Studio 20 TV Station 30 Teleproduction Facility 21 AM Station 31 Microwave Relay Station or Satellite 22 FM Station 32 Government 23 AM & FM Station 32 Government 24 TV & AM Station 33 Consultant (Engineering or Management) 26 TV & AM & FM Station 34 Dealer Distributor or Manufacturer 27 CATV Facility 28 Non-Broadcast TV including Closed Circuit TV (COTV) Other 28 Non-Broadcast TV including Closed Circuit TV (COTV) Other Community 3 Commercial C Religious E Community 4 Commercial D Campus Low Frequency F Municroally Owned 4 Check the category that best describes your title (Check only one) A Commonity B 5 Teleproduction Anagement - Chairma of the Board President Owner Partner Director Vice President General Manager (other than in charge of Engineering or Station
After that date please contact manufacturer direct. BROBACASSESSESSESSESSESSESSESSESSESSESSESSESSE	 2 Please check the ONE type of facility or operation that best describes your business classification 20 17 V Station 20 17 V Station 21 21 21 21 22 21 22 22 24 24 25 25 26 26 27 27 28 28 29 29 20 20 20 20 20 20 21 24 24 25 26 26 27 27 28 28 28 29 29 20 20 20 20 20 20 20 21 21 22 22 23 24 24 24 25 26 27 26 27 27 28 28 28 28 29 20 20 20 20 20 21 21 21 22 23 24 24 24 25 26 27 27 28 28 28 28 28 29 29 20 20 20 21 21 21 22 21 22 22 23 24 24 24 24 24 24 24 25 26 27 27 28 28 29 20 20 20 21 21 22 22 23 24 24 24 24 24 24 24 25 26 27 27 28 28 29 29 20 20 20 20 20 21 21 21 22 22 23 24 24 24 24 24 25 26 <
After that date please contact manufacturer direct. BROBADCASS ENGINEERING FREE? AMPORTANT Do you wish to receive/continue to receive BROADCAST ENGINEERING FREE? Yes No Your signature is required Date Please print or type: Name Title Organization or firm Street or box City	 2 Please check the ONE type of facility or operation that best describes your business classification Low power TV station TV Station Teleproduction Facility AM Station Teleproduction Facility AM Station The station Teleproduction Facility AM Station To company AM S FM Station Consultant (Engineering or Management) TV & AM Station Teleproduction regimeering or Management) TV & AM S FM Station TV & AM Station TV & AM Station Teleproduction regimeering or Management) TV & AM S FM Station Teleproduction of Manufacturer TO Carty Facility The station (Check only one) The commercial The class of the station of the following best describes your over-the-air Station (Check only one) Company Management – Chairman of the Board President Owner Partner Director Vice President General Manager (other than in charge of Engineering or Station Operation Management) and other Corporate and Financia Officials Technical Manager (other than in charge of Engineering or Station Operation Management) and other Corporate and Financia Officials Technical Management & Engineering Programming – VP Operations Operation Manager (Director Station Manager Program Manager News Director and other Operations Tries 5 IMPORTANT Check the statement that best describes your role in the purchase of major communication equipment components and accessories
After that date please contact manufacturer direct. BROBACASSESSESSESSESSESSESSESSESSESSESSESSESSE	2 Please check the ONE type of facility or operation that best describes your business classification 19 Low power TV station 29 Recording Studio 20 TV Station 30 Teleproduction Facility 21 AM Station 31 Microwave Relay Station or Satellite 22 FM Station 32 Government 23 AM & FM Station 32 Government 24 TV & AM Station 33 Consultant (Engineering or Management) 25 TV & AM & Station 34 Dealer Distributor or Manufacturer 27 CATV Facility 34 Dealer Distributor or Manufacturer 27 CATV Facility 0 Other (Please specify) 3 H you checked 20 through 226 above, which of the following best describes your over-the-air station (Check only one) A Commercial C Religious E Community B E doucational D Campus Low Frequency F Municipality Owned 4 Check the category that best describes your title (Check only one) A Commounty B E Commounty
After that date please contact manufacturer direct. BROBACASSE contended of the second	2 Please check the ONE type of facility or operation that best describes your business classification 19 Low power TV station 29 Recording Studio 20 TV Station 30 Teleproduction Facility 21 AM Station 31 Microwave Relay Station or Satellite 22 FM Station 32 Government 23 AM & FM Station 32 Government 24 TV & AM Station 33 Consultant (Engineering or Management) 25 TV & AM & FM Station 34 Dealer Distributor or Manufacturer 27 CATV Facility 28 Non-Broadcast TV including Closed Circuit TV (CCTV) (Please specify) 3 H you checked 20 through 26 above, which of the following best describes your over-the-air station (Check only one) A Commercial C Religious E Community 3 Techedry that best describes your title (Check only one) A Commonity B E doucational D C ampus Low Frequency F Municipality Owned 4 Check the category that best describes your title (Check only one) A C company Management – Chairman of the Board President Owner Partner Director
After that date please contact manufacturer direct. BROADCAST ENGINEERING FREE? Image: Margin and the receive/continue to receive BROADCAST ENGINEERING FREE? Image: Margin and the receive/continue to receive BROADCAST ENGINEERING FREE? Image: Margin and the receive/continue to receive BROADCAST ENGINEERING FREE? Image: Margin and the receive/continue to receive BROADCAST ENGINEERING FREE? Image: Margin and the receive/continue to receive BROADCAST ENGINEERING FREE? Image: Margin and the receive/continue to receive BROADCAST ENGINEERING FREE? Image: Margin and the receive/continue to receive BROADCAST ENGINEERING FREE? Your signature is required Date Yes Name Itile	2 Please check the ONE type of facility or operation that best describes your business classification 19 Low power TV station 29 Recording Studio 20 TV Station 30 Teleproduction Facility 21 AM Station 31 Microwave. Relay Station or Satellite 22 FM Station 32 Government 23 FM & M Station 33 Consultant (Engineering or Management) 26 TV & AM & FM Station 34 Dealer Distributor or Manufacturer 27 CATV Facility 28 Non-Broadcast TV including Closed Gircuit TV (CCTV) Other (Please specify) 3 If you checked 20 through 26 above, which of the following best describes your over-the-air station C ⊂ Religious E ⊂ Community B Educational D ⊂ Campus tow Frequency F ⊂ Municipality Owned 4 Check the category that best describes your title (Check only one) A Company Management – Chairman of the Board President Owner Panner Director Vice President General Manager (other than in charge of Engineering or Station Operation Management) and other Coronalization of the Station Operation Manager 8 Tachnical Management & Engineering – Technical Director or Manager News Director and other Operations Tities
After that date please contact manufacturer direct. BROBACASSESSESSESSESSESSESSESSESSESSESSESSESSE	2 Please check the ONE type of facility or operation that best describes your business classification 19 Low power TV station 29 Recording Studio 20 TV Station 30 Teleproduction Facility 21 AM Station 31 Microwave Relay Station or Satellite 22 FM Station 32 Government 24 TV & AM Station 33 Consultant (Engineering or Manufacturer 25 TV & FM Station 34 Dealer Distributor or Manufacturer 26 TV AM & FM Station 34 Dealer Distributor or Manufacturer 27 CATV Facility 28 Dealer Distributor or Manufacturer 28 Non-Broadcast TV including Other (Please specify) 3 If you checked 20 through 25 above, which of the following best describes your over-the-air station Check the category that best describes your station Over and the Board President Owner Partner Director Vice 28 Educational D Campus Low Frequency F Municipally Owned 4 Check the category that best describes your officials B Technical Management/Phanin in charge of Engineering or Station Operation
After that date please contact manufacturer direct. BROQADCAST ENGINEERING FREE? Yes No Your signature is required Date Please print or type: Name Title Organization or firm Street or box City Street or box City Street or box Street or box Street or b	2 Please check the DNE type of facility or operation that best describes your business classification 19 Low power TV station 29 Recording Studio 20 TV Station 30 Teleproduction Facility 21 AM Station 31 Microwave Relay Station or Satellite 22 FM Station 32 Government 23 AM & FM Station 32 Government 24 TV & AM Station 33 Consultant (Engineering or Manufacturer 25 TV & FM Station 34 Dealer Distributor or Manufacturer 26 TV AM & FM Station 34 Dealer Distributor or Manufacturer 27 CATV Facility (Please specify) 31 I you checked 20 through 25 above, which of the following best describes your over-the-air 31 you checked 20 through 25 above, which of the following best describes your over-the-air Station (Check only one) A Commercial C Religious E Community B Educational C Religious E Community A Commercial C Religious E Community
After that date please contact manufacturer direct. BROQADCAST ENGINEERING FREE? The power wish to receive/continue to receive BROADCAST ENGINEERING FREE? Yes No Your signature is required Date Please print or type: Name Title Organization or firm Street or box CityState	2 Please check the ONE type of facility or operation that best describes your business classification 10 Low power TV station 29 Recording Studio 20 TV Station 30 Teleproduction Facility 21 AM Station 31 Microwave Relay Station or Satellite 22 FM Station 32 Government 24 TV & & M Station 32 Government 25 TV & FM Station 34 Dealer Distributor or Manufacturer 27 CATV Facility (Please specify) (Please specify) 28 Non-Broadcast TV including Closed Circuit TV (CCTV) (Please specify) 29 The checked 20 through 25 above, which of the following best describes your over-the-air 310 Commercial C Religious E Community 8 Educational D Campus Low Frequency F Municipality Owned 4 Company Management – Chairman of the Board President Owner Partner Director Vice President General Manager (ther than in charge of Engineering or Station Operation Managerement) and other Operations Titles 5 5 MPDRTANT Check the statement that best describes your role in the purchase of major communication equip
After that date please contact manufacturer direct. BROQADATION about products or services in the product of the product	2 Please check the ONE type of facility or operation that best describes your business classification 19 Low power TV station 29 Recording Studio 20 TV Station 30 Teleproduction Facility 21 AM Station 31 Consultant (Engineering or Management) 22 FM Station 32 Consultant (Engineering or Management) 23 FM & Station 32 Consultant (Engineering or Management) 26 TV & AM & FM Station 33 Consultant (Engineering or Management) 26 TV & FM Station 34 Dealer Distributor or Manufacturer 27 CATV Facility CE Other (Please specify) 3 H you checked 20 through 25 above, which of the following best describes your over-the-air station (Check only one) A Community 37 Contront TV (CCTV) (Please specify) 3 H you checked 20 through 25 above, which of the following best describes your over-the-air station (Check only one) A 4 Check the category that best describes your title (Check only one) A Community 4 Check the category that best describes your role in the purchase of management) and other Corporate and Financia-Officiats
After that date please contact manufacturer direct. BROQADATANT Do you wish to receive/continue to receive BRDADCAST ENGINEERING FREE? Yes No Yes No Yes No Yes No Yer Date Please print or type: Date Name	 Plaze check the ONE type of facility or operation that best describes your business classification Low power TV station TV Station TV Station Teleproduction Facility AM Station TV & FM Station TV & FM Station TV & FM Station Company TV & FM Station Control TV (CCTV) CATV Facility Control TV including Control TV includi
After that date please contact manufacturer direct. BROQADACAST ENGINEERING FREE? Yes No Your signature is required Please print or type: Name Title Organization or firm Street or box City State Zip Phone () SAVE TIME: Use peel off address label for faster service. SEND ME MORE INFORMATION about products or services / have circled 1 2 3 4 5 6 7 8 9 10 11 12 13 14 15 16 17 18 19 20 3 34 35 36 37 38 39 40 41 42 43 44 45 46 47 48 49 50 51 55 56 66 77 68 69 70 71 72 73 74 75 76 77 78 79 80 81 82 83 84 97 98 99 100 101 102 103 104 105 106 107 18 109 101 11 112 113 114 115 115 129 130 131 132 133 133 135 135 137 138 139 140 141 142 143 144 145 146 147 148 141 151 166 167 168 169 170 171 172 173 747 75 76 77 78 79 80 81 82 83 88 97 98 99 100 101 102 103 104 150 166 107 18 109 111 1112 113 114 115 115 129 130 131 132 133 134 135 136 137 138 139 140 141 142 143 144 145 146 147 144 141 161 161 166 167 168 169 170 171 172 173 747 75 76 77 78 79 80 81 82 83 88 97 98 99 100 101 102 103 104 150 166 107 186 199 110 111 112 113 114 115 115 129 130 131 132 133 134 135 136 137 138 139 140 141 142 143 144 145 146 147 144 145 146	 Plaze check the ONE type of laciity or operation that best describes your business classification Low power TV station TV Station Teleproduction Facility AM Station Trive Station TV & M Station TV & AM Station TV & AM Station Consultant (Engineering or Management) Cost AV Facility Non-Broadcast TV including Closed Circuit TV (CCTV) If you checked 20 through 26 above, which of the following best describes your over-the-air station (Check only one) A Commercial C argoing that bast describes your tole in the guidential (Engineering or Management) C Check the category that bast describes, which of the following best describes your over-the-air station (Check only one) A Commercial C Religious E Community B C Educational D C Campus Low Frequency F Municipality Owned Check the category that bast describes your tole in the guident of the following on the follo
After that date please contact manufacturer direct. BROBACAST ENGINEERING FREE?	2 Please check the DNE type of facility or operation that best describes your business classification 19 Low power TV station 29 Recording Studio 20 TV Station 30 Teteproduction Facility 21 TW Station 31 Microwave Relay Station or Satellite 22 TW & Station 32 Consultant (Engineeting or Mangement) 23 TW & AM Station 32 Consultant (Engineeting or Mangement) 25 TV & FM Station 34 Dealer Distribution or Manufacturer 27 CATV Facility 28 24 Non-Broadcast TV including Closed Circuit TV (CCTV) Other Please specify) 3 If you checked 20 through 25 above, which of the following best describes your over-the-sir station (Check only one) A Community 4 Commercial C C Religious E Community 5 Educational D C Campus User Prequency F Municipally Owned 4 Commercial C Religious E Community 8 Educational D Campus User Prequency F Municipally Owned <td< td=""></td<>

www.americanradiohistorv.com

READER SERVICE CARD For issue of May 1984 – Use until September 1, 1984

PLACE FIRST CLASS POSTAGE HERE

Which one advertisement in this issue was of most interest to you?

Advertiser's Name _____ Circle No.___

Comments on this issue:



P.O. Box 12902 Overland Park, KS 66212-9981



Which one advertisement in this issue was of most interest to you?

Advertiser's Name _____ Circle No.___

Comments on this issue:



P.O. Box 12902 Overland Park, KS 66212-9981

WE LISTEN

The first step in communicating is listening. We communicate sound. We do it well-we've been listening since 1948 and continue to supply stateof-the-art consoles, intercoms, switchers and systems to the broadcasting media world wide. We listen not only to sound, but to the people who produce it. People like you. We provide inrivalled



performance, quality control, design, delivery and after sales service. Complete service. From an organization with everything at its fingertips.

Talk to us about your audio needs. Watch us listen... and listen to us perform. We deserve to be heard.



108 Carnforth Road, Toronto, Ontario, Canada M4A 2L4 Tel: (416)751-6262 Telex: 06-963533 1051 Clinton Street, Buffalo, New York 14206 Tel: (212)772-0719 Circle (1) on Reply Card

Significant Audio!

Destined to cover events of significance over the next few years, this custom Ward-Beck audio system will travel half way across the world before it reaches its permanent home at KGO-TV in San Francisco.

Designed in close collaboration with ABC engineers it is built to handle complex telecasts it wolving substantial numbers of timote alloto feeds. Right now it is warming up for the 15 4 Olympers



20.4 49.93

Ward-Beck Systems Ltd. 841 Progress Avenue, Scarborough, Ontario, Canada M1H 2X4. Tel: (416) 438-6550. Tlx: 065-25399.

anan anan